# **TENNESSEE**



### MEN'S BASKETBALL

13 SEC CHAMPIONSHIPS | 27 ALL-AMERICANS | 14 SEC PLAYERS OF THE YEAR | 53 NBA DRAFT PICKS

#### **#4/4 TENNESSEE VOLUNTEERS**

24-6 (11-6 SEC)

Head Coach: Rick Barnes (Lenoir-Rhyne, 1977) **Record at Tennessee:** 226-107 (.679) / 10th season Career Record: 830-421 (.663) / 38th season vs. South Carolina: 17-5 / 12-5 with Tennessee

# VS

#### SOUTH CAROLINA GAMECOCKS

12-18 (2-15 SEC)

Head Coach: Lamont Paris (Wooster [Ohio], 1996) Record at South Carolina: 49-47 (.510) / third season Career Record: 136-119 (.533) / eighth season vs. Tennessee: 1-4 / 1-3 with South Carolina

GAME 31 | TENNESSEE vs. SOUTH CAROLINA - Saturday, March 8, 2025 | 2 p.m. ET | Knoxville, Tenn. | Food City Center (21,678)

**BROADCAST INFORMATION** 



#### TV | SECN

Dave Neal, PxP Jon Sundvold, analyst

**VIDEO STREAM** 

WatchESPN.com, ESPN App

#### RADIO | Vol Network

Bob Kesling, PxP Bert Bertelkamp, analyst Tim Berry, engineer

**RADIO STREAM** 

SiriusXM 106 & 190, SXM App



GAMECOCKSONLINE.COM

#### **SERIES HISTORY**

**ALL-TIME:** 53-29 STREAK: Won 1

HOME: 31-10

**AWAY: 19-17** 

**FIRST MEETING:** 39-24 road loss (1/15/27)

NEUTRAL: 3-2

BARNES ERA: 12-5

**LAST MEETING:** 66-59 road win (3/6/24)

#### PROJECTED STARTERS (AVERAGES ARE FROM 2024-25)

#	Name	Yr.	Pos.	Ht.	Wt.	Hometown	PPG	RPG	APG	Other	Career Highs
2	Chaz Lanier	5th	G	6-5	207	Nashville, Tenn.	17.7	3.9	1.0	40.6 3P%	35p, 10r, 5a, 5s, 2b, 48m
	No. 5 in SEC in PPG; N	lo. 4 in	DI in 3P	M/gm	(3.40),	4+ 3PM in 13 GP; 2x U	SBWA P	OTW, 3	x SEC	POTW; 202	23-24 First Team All-ASUN
5	Zakai Zeigler	Sr.	G	5-9	172	Long Island, N.Y.	13.5	3.1	7.4	2.0 spg	26p, 9r, 15a, 5s, 2b, 40m
	No. 4 in DI in APG; UT	career	leader l	in STL	(239), I	Vo. 2 in AST (688); 2x S	SEC APG	leader	: '24 SE	C DPOY; 2	2x All-SEC (first-team '24)
7	Igor Miličić Jr.	Sr.	F	6-10	225	Rovinj, Croatia	10.1	7.3	2.3	47.3 FG%	26p, 16r, 5a, 3s, 5b, 44m
	10+ reb. 22x (8x at U1	T) and	15x D-D	); 13p/i	18r/5a i	in first SEC game (mo:	st reb. at	t UT sir	nce 3/2	3/14); 202	23-24 Third Team All-AAC
15	Jahmai Mashack	Sr.	G	6-4	202	Fontana, Calif.	6.0	4.1	1.4	1.6 spg	16p, 8r, 5a, 4s, 2b, 34m
	Leads all DI players i	with 7.	3 DBPI	4 in 20	024-25	; Baha Mar Champ. A	II-Tourn	. Team	; Chair	of SEC M	<u> 1BB Leadership Council</u>
34	Felix Okpara	Jr.	F	6-10	245	Lagos, Nigeria	7.8	6.5	0.3	1.8 bpg	16p, 15r, 2a, 4s, 5b, 35m
_	Shooting 58.9% from	field (	59 duni	ks); 2+	BLK 4	1x last two years (No. :	5 in DI);	Tied fo	r No. 1	0 on UT si	ngle-season BLK list (54)

#### THE MATCHUP

- Tennessee is 11-2 in its last 13 matchups with South Carolina, dating to 1/20/18. In that span, UT has been ranked 11 times, posting a 10-1 record.
- · The Vols are 6-1 in their last seven games versus the Gamecocks, with five wins by 20-plus and two by 40-plus. The six victories are by an average of 25.7 ppg.
- Since South Carolina joined the SEC in 1991-92, this is just the fourth time the two schools are not meeting multiple times in the regular season. They played just once each in 2020-21 (one game was canceled due to COVID-19), 2013-14 and 2012-13.
- Tennessee clinched the outright 2023-24 SEC regular season title in its last game versus the Gamecocks, posting a 66-59 road win on 3/6/24 behind 26 points from Dalton Knecht.
- After a 26-8 (13-5) year that included an NCAA Tournament trip, South Carolina placed No. 11 in the SEC preseason poll.
- Sophomore forward Collin Murray-Boyles leads the Gamecocks with 16.8 ppg and 8.4 rpg.

#### **NEWS & NOTES**

- · The Volunteers are playing backto-back unranked SEC teams for the first time in over a year, dating to a six-game stretch from 2/7/24 to 2/24/24.
- The last time Tennessee played a league game against a team with a sub-.500 record was 2/20/24 at Missouri, with this contest ending a 22-game streak.
- · Tennessee is seeking its ninth 25win season, including its sixth in the Rick Barnes era (all in the past eight years) and fourth in a row. It would be UT's third time reaching that mark in the regular season alone (27-4 in 2018-19 under Barnes and 28-3 in 2007-08).
- The Vols are also looking to finish top-four in the SEC standings for the seventh time in eight years, including the fifth in a row.
- UT will honor seven seniors after the game: Darlinstone Dubar, Jordan Gainey, Grant Hurst, Chaz Lanier, Jahmai Mashack, Igor Miličić Jr., and Zakai Zeigler.
- After 26 seasons together as the radio crew, dating to 1999-2000, this is the final home broadcast for Bob Kesling and Bert Bertelkamp.

#### **NEWS & NOTES**

- · With 830 victories, Rick Barnes is tied with Jim Phelan for No. 11 all-time (min. 10 years at DI level), just one behind Cliff Ellis and John Calipari for No. 10.
- · Barnes' 111 SEC wins are one shy of Hank Crisp for No. 18 in history.
- Zakai Zeigler needs 12 assists to break the UT single-season record of 227, set by Rodney Woods in 1974-75. The 12 assists would also give him 700 as a collegian and make him the fourth SEC player, including the second Volunteer-Johnny Darden had 715 from 1975-79-ever to hit that mark. He is just four assists shy of the SEC's single-season top 15 (220).
- Igor Miličić Jr., is eight points away from reaching 1,000. He would be the fifth auadruple-digit scorer on the Volunteers' roster.
- Tennessee's 195 victories over the last eight seasons (2017-25) rank ninth in DI. Only Gonzaga (236), Houston (234), Duke (212), Kansas (210), Purdue (203), Saint Mary's (198), Auburn (197) and San Diego State (197) own more. Drake (194) and Liberty (194) tie to round out the top 10

## **2024-25 SCHEDULE**

RECORD	24-6
SEC	11-6
NON-CONFERENCE	13-0
HOME	15-1
AWAY	6-5
NEUTRAL	3-0

	[12/12] #17/18 Indiana (EXH.)	L, 66-62 (SECN+)
N4	[12/12] Gardner-Webb	W, 80-64 (SECN+)
NIO	[12/12] at DV/ Lauiquilla	W 77 EE (ACCN)

N4	[12/12] Gardner-Webb	W, 80-64 (SECN+)
N9	[12/12] at RV/ Louisville	W, 77-55 (ACCN)
N13	[11/9] Montana	W, 92-57 (SECN+)
N17	[11/9] RV/ Austin Peay	W, 103-68 (SECN+)
N21	[11/9] vs. Virginia^	W, 64-42 (CBSSN)
N22	[11/9] vs. #13/14 Baylor^	W, 77-62 (CBSSN)
N27	[7/6] UT Martin	W, 78-35 (SECN+)

D3	[3/3] Syracuse+	W, 96-70 (ESPN)
D10	[1/1] vs. Miami%	W, 75-62 (ESPN)
D14	[1/1] at RV/RV Illinois	W, 66-64 (FOX)
D17	[1/1] Western Carolina	W, 84-36 (SECN+)
D23	[1/1] Middle Tennessee State	W, 82-64 (SECN)
D31	[1/1] Norfolk State	W, 67-52 (SECN+)

J4	[1/1] #23/RV Arkansas*	W, 76-52 (ESPN)
J7	[1/1] at #8/8 Florida*	L, 73-43 (ESPN2)
J11	[1/1] at Texas*	W, 74-70 (ESPN)
J15	[6/6] #23/23 Georgia*	W, 74-56 (SECN)
J18	[6/6] at Vanderbilt*	L, 76-75 (SECN)
J21	[6/7] #14/14 Mississippi State*	W, 68-56 (ESPN2)
J25	[6/7] at #1/1 Auburn*	L, 53-51 (ESPN)
J28	[8/8] #12/12 Kentucky*	L, 78-73 (ESPN)

F1	[8/8] #5/6 Florida*	W, 64-44 (ESPN)
F5	[4/4] #15/16 Missouri*	W, 85-81 (SECN)
F8	[4/4] at RV/ Oklahoma*	W, 70-52 (ESPN)
F11	[5/4] at #15/18 Kentucky*	L, 75-64 (ESPN)
F15	[5/4] Vanderbilt*	W, 81-76 (SECN)
F22	[6/6] at #7/7 Texas A&M*	W, 77-69 (ESPN)
F25	[5/5] at LSU*	W, 65-59 (SECN)

M1	[5/5] #6/6 Alabama*	W, 79-76 (ESPN)
M5	[4/4] at RV/RV Ole Miss*	L, 78-76 (ESPN2)
M8	[4/4] South Carolina*	2 p.m. (SECN)

Bold - home game (Food City Center; Knoxville, Tenn.)

- SEC game
- ^ Baha Mar Championship (Nassau, Bahamas)
- + SEC/ACC Challenge (Knoxville, Tenn.)
- % Jimmy V Classic (New York, N.Y.) [XX/XX] - Tennessee ranking

All times Eastern and subject to change

If you are viewing these game notes on a wifi-enabled device, click on any final score above to view the recap, highlights, pressers and more from that contest.

## WINNING WAYS

In the last eight years (2017-25), Tennessee paces the SEC in league victories (97) and league winning percentage (.683), plus is co-first in postseason victories (18). It sits a narrow second in total victories (195) and overall winning percentage (.730). In that span, UT has three SEC titles, claiming the regular season crown in both 2018 and 2024, plus the tournament title in 2022.

Over just the last four seasons (2021-25), the Volunteers co-lead the SEC in total victories (103), sit a close second in overall winning percentage (.752) and place co-second in both league victories (50) and league winning percentage (.704). More information can be found on Page 3.

# **QUICK FACTS**

#### **THE BASICS**

Location: Knoxville, Tenn. Founded: 1794 Conference: Southeastern

Enrollment: 38,728 Colors: Orange (PMS 151) & White

Nickname: Volunteers
Mascot: Smokey

Band: Pride of the Southland University President: Randy Boyd Knoxville Chancellor: Dr. Donde Plowman Faculty Athletics Rep: Dr. Matt Harris Director of Athletics: Dr. Daniel J. White Athletic Department Phone: 865-974-1220 Ticket Office Phone: 1-800-332-VOLS (8657)

#### **COURT FACTS**

#### **FOOD CITY CENTER**

Normal Capacity: 21,678

Record in Arena: 468-143 (.766), 38th season Record on Current Floor: 29-3 (.906), second season Largest Crowd: 25,610 vs. Kentucky (1/21/89) Largest Crowd at Current Capacity: 22,547 vs. Auburn (2/28/24)

# **MEDIA INFORMATION**

#### **CREDENTIALS**

Outlets interested in obtaining credentials to cover Tennessee basketball home games must apply for credentials via Sports Systems:

www.sportssystems.com/clients/seccredentials/

Applications for single-game credentials should be submitted at least five days in advance of the game(s) one plans to cover.

#### **COVERING PRACTICE**

Only select Tennessee basketball practices are open to the media. Contact Associate AD Alex Schwartz (alexschwartz@tennessee.edu) for dates and times. See Pages 348-349 of the UT Record Book for specific coverage guidelines.

#### **WEEKLY PRESS CONFERENCES**

Rick Barnes and select Tennessee players are typically available for interviews twice weekly during the season (in addition to postgame availabilities). For a particular week's schedule, please email Alex Schwartz (alexschwartz@ tennessee.edu).

# STRATEGIC COMMS. STAFF



ALEX SCHWARTZ
Associate AD of Strategic Comms.
C: 609-802-3674
O: 865-974-7501
E: alexschwartz@tennessee.edu

X/Twitter: @AlexJSchwartz



# PRESTON JONES Strategic Comms. Graduate Assistant C: 865-919-3300 O: 865-919-3300 E: pjones54@vols.utk.edu X/Twitter: @Preston Jones13



#### TENNESSEE ROSTER (NUMERICAL/ALPHABETICAL)

No.	Name	Pos.	Ht.	Wt.	CI.	Hometown / Previous School
2	Chaz Lanier	G	6-5	207	5th	Nashville, Tenn. / North Florida / The Ensworth School
3	Bishop Boswell	G	6-4	203	Fr.	Charlotte, N.C. / Myers Park
5	Zakai Zeigler	G	5-9	172	Sr.	Long Island, N.Y. / Our Saviour Lutheran School
7	lgor Miličić Jr.	F	6-10	225	Sr.	Rovinj, Croatia / Charlotte / Virginia / ProGenius Ulm (Germany)
8	Darlinstone Dubar	G	6-6	220	5th	Charlotte, N.C. / Hofstra / Iowa State / Scotland Campus (Pa.)
11	Jordan Gainey	G	6-4	190	Sr.	Tucson, Ariz. / USC Upstate / South Kent School (Conn.)
12	Cade Phillips	F	6-9	216	So.	Jacksonville, Ala. / Link Academy (Mo.)
13	J.P. Estrella	F	6-11	250	So.	Scarborough, Maine / Brewster Academy (N.H.)
15	Jahmai Mashack	G	6-4	202	Sr.	Fontana, Calif. / Etiwanda
21	Campbell Duncan	G	6-6	200	Fr.	Austin, Texas / Anderson
23	Grant Hurst	G	6-2	208	RJr.	Cleveland, Tenn. / UT Martin / Cleveland
24	Gavin Paull	G	5-11	158	Fr.	Austin, Texas / Westlake
34	Felix Okpara	F	6-11	235	Jr.	Lagos, Nigeria / Ohio State / Link Academy (Mo.)
35	Ben Linnemyer	G	6-6	205	Fr.	Columbia, Mo. / Link Academy
No.	Name	Pos.	Ht.	Wt.	CI.	Hometown / Previous School
3	Bishop Boswell	G	6-4	203	Fr.	Charlotte, N.C. / Myers Park
<u>3</u> 8	Bishop Boswell Darlinstone Dubar	G G	6-4 6-6	203	Fr. 5th	
	<u> </u>					Charlotte, N.C. / Myers Park Charlotte, N.C. / Hofstra / Iowa State / Scotland Campus (Pa.) Austin, Texas / Anderson
8	Darlinstone Dubar	G	6-6	220	5th	Charlotte, N.C. / Hofstra / Iowa State / Scotland Campus (Pa.)
8 21	Darlinstone Dubar Campbell Duncan	G G	6-6	220 200	5th Fr.	Charlotte, N.C. / Hofstra / Iowa State / Scotland Campus (Pa.) Austin, Texas / Anderson
8 21 13	Darlinstone Dubar Campbell Duncan J.P. Estrella	G G F	6-6 6-6 6-11	220 200 250	5th Fr. So.	Charlotte, N.C. / Hofstra / Iowa State / Scotland Campus (Pa.) Austin, Texas / Anderson Scarborough, Maine / Brewster Academy (N.H.)
8 21 13 11	Darlinstone Dubar Campbell Duncan J.P. Estrella Jordan Gainey	G G F G	6-6 6-6 6-11 6-4	220 200 250 190	5th Fr. So. Sr.	Charlotte, N.C. / Hofstra / Iowa State / Scotland Campus (Pa.) Austin, Texas / Anderson Scarborough, Maine / Brewster Academy (N.H.) Tucson, Ariz. / USC Upstate / South Kent School (Conn.)
8 21 13 11 23	Darlinstone Dubar Campbell Duncan J.P. Estrella Jordan Gainey Grant Hurst	G G F G	6-6 6-6 6-11 6-4 6-2	220 200 250 190 208	5th Fr. So. Sr. RJr.	Charlotte, N.C. / Hofstra / Iowa State / Scotland Campus (Pa.) Austin, Texas / Anderson Scarborough, Maine / Brewster Academy (N.H.) Tucson, Ariz. / USC Upstate / South Kent School (Conn.) Cleveland, Tenn. / UT Martin / Cleveland
8 21 13 11 23 2	Darlinstone Dubar Campbell Duncan J.P. Estrella Jordan Gainey Grant Hurst Chaz Lanier	G G F G G	6-6 6-6 6-11 6-4 6-2 6-5	220 200 250 190 208 207	5th Fr. So. Sr. RJr. 5th	Charlotte, N.C. / Hofstra / Iowa State / Scotland Campus (Pa.) Austin, Texas / Anderson Scarborough, Maine / Brewster Academy (N.H.) Tucson, Ariz. / USC Upstate / South Kent School (Conn.) Cleveland, Tenn. / UT Martin / Cleveland Nashville, Tenn. / North Florida / The Ensworth School
8 21 13 11 23 2 35	Darlinstone Dubar Campbell Duncan J.P. Estrella Jordan Gainey Grant Hurst Chaz Lanier Ben Linnemyer	G G F G G	6-6 6-6 6-11 6-4 6-2 6-5 6-6	220 200 250 190 208 207 205	5th Fr. So. Sr. RJr. 5th Fr.	Charlotte, N.C. / Hofstra / Iowa State / Scotland Campus (Pa.) Austin, Texas / Anderson Scarborough, Maine / Brewster Academy (N.H.) Tucson, Ariz. / USC Upstate / South Kent School (Conn.) Cleveland, Tenn. / UT Martin / Cleveland Nashville, Tenn. / North Florida / The Ensworth School Columbia, Mo. / Link Academy
8 21 13 11 23 2 35 15	Darlinstone Dubar Campbell Duncan J.P. Estrella Jordan Gainey Grant Hurst Chaz Lanier Ben Linnemyer Jahmai Mashack	G G F G G G	6-6 6-6 6-11 6-4 6-2 6-5 6-6 6-4	220 200 250 190 208 207 205 202	5th Fr. So. Sr. RJr. 5th Fr. Sth Fr.	Charlotte, N.C. / Hofstra / Iowa State / Scotland Campus (Pa.) Austin, Texas / Anderson Scarborough, Maine / Brewster Academy (N.H.) Tucson, Ariz. / USC Upstate / South Kent School (Conn.) Cleveland, Tenn. / UT Martin / Cleveland Nashville, Tenn. / North Florida / The Ensworth School Columbia, Mo. / Link Academy Fontana, Calif. / Etiwanda
8 21 13 11 23 2 35 15 7	Darlinstone Dubar Campbell Duncan J.P. Estrella Jordan Gainey Grant Hurst Chaz Lanier Ben Linnemyer Jahmai Mashack Igor Miličić Jr.	G G F G G G G	6-6 6-6 6-11 6-4 6-2 6-5 6-6 6-4 6-10	220 200 250 190 208 207 205 202 225	5th Fr. So. Sr. RJr. 5th Fr. Sr. Sr. Sr.	Charlotte, N.C. / Hofstra / Iowa State / Scotland Campus (Pa.) Austin, Texas / Anderson Scarborough, Maine / Brewster Academy (N.H.) Tucson, Ariz. / USC Upstate / South Kent School (Conn.) Cleveland, Tenn. / UT Martin / Cleveland Nashville, Tenn. / North Florida / The Ensworth School Columbia, Mo. / Link Academy Fontana, Calif. / Etiwanda Rovinj, Croatia / Charlotte / Virginia / ProGenius Ulm (Germany)
8 21 13 11 23 2 35 15 7 34	Darlinstone Dubar Campbell Duncan J.P. Estrella Jordan Gainey Grant Hurst Chaz Lanier Ben Linnemyer Jahmai Mashack Igor Miličić Jr. Felix Okpara	G G F G G G G F F F F	6-6 6-6 6-11 6-4 6-2 6-5 6-6 6-4 6-10 6-11	220 200 250 190 208 207 205 202 225 235	5th Fr. So. Sr. RJr. 5th Fr. Sr. Sr. Jr.	Charlotte, N.C. / Hofstra / Iowa State / Scotland Campus (Pa.) Austin, Texas / Anderson Scarborough, Maine / Brewster Academy (N.H.) Tucson, Ariz. / USC Upstate / South Kent School (Conn.) Cleveland, Tenn. / UT Martin / Cleveland Nashville, Tenn. / North Florida / The Ensworth School Columbia, Mo. / Link Academy Fontana, Calif. / Etiwanda Rovinj, Croatia / Charlotte / Virginia / ProGenius Ulm (Germany) Lagos, Nigeria / Ohio State / Link Academy (Mo.)

Head Coach: Rick Barnes

Overall Record: 830-421 (38th season)

Record at Tennessee: 226-107 (111-67 SEC) (10th season)
Associate Head Coach: Justin Gainey (fourth season, third as AHC)
Assistant Coach: Rod Clark (fourth season)

Assistant Coach: Gregg Polinsky (fourth season, third as AC)
Assistant Coach: Bryan Lentz (seventh season, first as AC)
Assistant Coach: Lucas Campbell (fifth season, first as AC)
Director of Basketball Ops.: Mary-Carter Eggert (10th season)

Director of Sports Performance: Garrett Medenwald (10th season) Athletic Trainer: Chad Newman (29th season)

Director of Video and Analytics: Luke Schapker (seventh season)

Assistant Director of Player Development: Riley Collins (first season)

Assistant Director of Player Development: Riley Collins (first season)

Assistant Director of Player Development: Riley Collins (first season)

Player Development Coordinator: Justin Caldwell (first season) Administrative Specialist: Janet Reynolds (22nd season) Graduate Assistant: Scott Daughtry (second second) Graduate Assistant: Isaiah Sulack (first season) Student Assistant Coach: Colin Coyne (first season)

#### **PRONUNCIATION GUIDE**

Darlinstone Dubar: DAR-lin-stone doo-BAR
J.P. Estrella: uh-STRELL-uh
Chaz Lanier: luh-NEER
Ben Linnemeyer: lin-UH-my-urr
Jahmai Mashack: juh-MY MAY-shack
Igor Miličić Jr.: EE-gore MILL-ih-chich
Felix Okpara: ock-PAR-uh
Zakai Zeigler: zuh-KY ZEE-glur
Garrett Medenwald: MAY-dihn-wald

#### **BREAKDOWN BY LOCATION**

Country: United States (13), Croatia, Nigeria State: North Carolina (2), Tennessee (2), Texas (2), Alabama, Arizona, California, Maine, Missouri, New York

#### **BREAKDOWN BY CLASS**

Fifth-Years: Two
Seniors: Four
Juniors: Two (one RS)
Sophomores: Three
Freshmen: Four





#### BY THE NUMBERS



Rick Barnes (830) is one of 16 DI head coaches to earn **800** wins, with **John Calipari** and **Bill Self** the only others who are active.



UT has appeared in 91 of the last 94 AP Top 25 Polls, including the past 77, the second-longest active streak in the nation.



Since 12/22/21, Tennessee is **21**-9 versus AP top-15 foes, including 11-6 against AP top-10 teams and 6-4 versus the AP top five.



Zakai Zeigler, the reigning SEC DPOY, is one of four (4) threetime All-SEC Defensive Team honorees in league history.

#### WINNING WAYS

- Over the last eight seasons (2017-25), Tennessee coleads all SEC programs in postseason victories (18), plus sits a close second in total victories (195) and overall winning percentage (.730). In that span, UT has three SEC titles (2018 and 2024 regular seasons, 2022 tournament).
- In that same span, the Vols are one of only two SEC teams with an overall winning percentage above .700, alongside Auburn (.743).
- Over SEC play across the same eight-year period, Tennessee (97-45; .683) is first in league victories and league winning percentage. Only Auburn (96-47; .671), Kentucky (96-46; .676) and Alabama (90-53; .629) are also at 85-plus wins and/or a .600 clip.
- In just the last four seasons (2021-25), the Vols own a 103-34 (.752) overall record. That is tied for the most wins and good for the second-best winning percentage in the SEC, matching Auburn (103-30; .774) in the former and trailing it in the latter.
- In that same four-year span, Tennessee (50-21; .704) is co-second, alongside Alabama (50-21; .704), in the SEC in both league victories and league winning percentage. It is behind only Auburn (53-18; .746).

#### RACKING UP RANKED VICTORIES...

- TOP 25: In the past four years (2021-25), Tennessee's 28 AP top-25 wins lead DI. Only Connecticut (26), lowa State (25) and Kansas (25) are within three.
   The next SEC school is four back (Alabama with 24).
- TOP 20: Tennessee is co-first in the nation with 24 AP top-20 triumphs over that span, tying Connecticut (24). Only Kansas (22) is even within four, while the nearest SEC program is five shy (Alabama with 19).
- TOP 15: The Volunteers lead DI with 21 AP top-15 decisions over those four years. Kansas (20) is the lone school within four, while the closest SEC team (Alabama with 16) five behind UT.
- TOP 10: Since 2021-22, Tennessee owns 11 AP top-10 wins, co-second in the SEC and co-fourth nationally, both alongside Kentucky (11). Only Connecticut (12), lowa State (12) and Kansas (12) have more. The 11 wins in that time are against #1 Alabama (2/15/23), #3 Kansas (11/25/22), #3 Auburn (2/26/22), #4 Kentucky (2/15/22), #5 Kentucky (3/12/22), #6 Arizona (12/22/21), #10 Texas (1/28/23), at #10 Kentucky (2/3/24), #5 Florida (2/1/25), at #7 Texas A&M (2/22/25) and #6 Alabama (3/1/25).
- TOP FIVE: In that same four-year span, UT has six AP top-five victories, tied with Arizona for the most in the country. Only six other schools have even four: Alabama (five), Iowa State (five), Florida (four), Gonzaga (four), Kentucky (four) and Purdue (four).

#### ...AND DOING SO EFFICIENTLY

- Tennessee, at 28-18 (.609), has the SEC's secondbest record versus AP top-25 foes over the last four seasons (2021-25). Auburn (19-12; .613) narrowly ranks first, while no one else has a mark over .515.
- The Vols are 24-13 (.649) against AP top-20 teams in that span, 11 games over the .500 mark. Auburn (15-9; .625) ranks second in the SEC, with no other team is above a .500 clip.
- UT is 21-10 (.677) versus AP top-15 foes in that time, also 11 games over .500. Auburn (11-7; .611) has SEC's the second-best winning percentage.
- At 11-7 (.611), the Volunteers have the best record in the SEC against AP top-10 foes over those four seasons. Kentucky (11-11; .500) is the only other team not above even a .400 mark.
- With a 6-5 (.545) figure, Tennessee is the only SEC

- program that owns a winning record versus AP topfive teams in that stretch. The only other team not under .500 is Florida (4-4; .500).
- The Volunteers, even with their excellent winning percentage, have played the fourth-most games (46) against AP top-25 foes of any SEC team in the last four years (2021-25). They trail just Texas (52), Oklahoma (50) and Alabama (47) in such outings. No other school is at even 40-plus.

#### SIX IN A ROW

- Tennessee has reached every NCAA Tournament since 2018. The six straight bids tie 2006-11 for the longest streak in program history. The Volunteers made five trips in a row from 1979-83.
- UT is tied with Houston and Kansas (due to a vacated appearance) for the fourth-longest active NCAA Tournament streak in the nation, trailing only Michigan State (26), Gonzaga (25) and Purdue (nine). Baylor and Colgate are next with five.
- The Vols' current streak includes three—2018, 2023 and 2024—of their 10 all-time Sweet 16 appearances and their second Elite Eight trip ever (2024).
- UT has earned a top-five seed in each of its six NCAA Tournament trips under Rick Barnes: No. 3 in 2018, No. 2 in 2019, No. 5 in 2021, No. 3 in 2022, No. 4 in 2023 and No. 2 in 2024.
- The Vols' No. 2 seed in 2024 matched 2019, 2008 and 2006 for their best position ever.

#### ONES TO WATCH

- Chaz Lanier and Zakai Zeigler, on 1/7/25, both made the John R. Wooden Award Midseason Top 25 Watch List. The only other school with two selections was Rutgers (Ace Bailey and Dylan Harper). Lanier then made the 2/11/25 cutdown for the Wooden Award Late Midseason Top 20 Watch List.
- Lanier and Zeigler, on 2/3/25, made the USBWA Oscar Robertson Trophy Midseason Watch List, one of seven teammate duos among the 50 selections.
- The two backcourt standouts, Lanier and Zeigler, were also both among the 30 players tabbed to the Naismith Trophy Midseason Team on 2/14/25.
- Lanier and Zeigler were both named Naismith "Starting Five" finalists, among five players selected at each of their respective positions. Lanier was tabbed a Jerry West Award finalist on 3/4/25, while Zeigler earned Bob Cousy Award finalist status on 3/3/25. Tennessee is the only school with a player on each of the two lists.
- Jahmai Mashack and Zakai Zeigler were both on the Naismith Trophy Defensive Player of the Year Watch List on 2/5/25. The group included just 15 names, with Tennessee the only school placing two on the list. Zeigler, a semifinalist the last two years, and Creighton's Ryan Kalkbrenner were the only players who made the Watch List for a third straight season.
- Chaz Lanier earned three Midseason All-America honors: second-team from FOX Sports and The Athletic, third-team from The Sporting News. The Athletic had Zakai Zeigler as an Honorable Mention.
- Chaz Lanier owns three SEC Player of the Week honors, the third Vol—joining Grant Williams (2018-19) and Dalton Knecht (four in 2023-24)—to do that in a season under Rick Barnes. He is also a two-time USBWA National Player of the Week. Lanier and Zakai Zeigler both have one AP National Player of the Week plaudit this season, while Zeigler also possesses one SEC Player of the Week distinction.
- Rick Barnes is among 25 finalists for the Skip Prosser Man of the Year Award, as announced 3/6/25.

#### **TOUGH TESTS**

- From 1/21/25 to 2/5/25, Tennessee played five straight AP top-15 opponents, a first in program history, and went 3-2. It had never before played even five consecutive AP top-25 foes before.
- The Volunteers' first six SEC home games, from 1/4/25 to 2/5/25, were all against AP top-25 squads. They posted a 5-1 record in those games.

#### PRESEASON PLAUDITS

- Zakai Zeigler was a Preseason First Team All-SEC pick from the media, alongside Auburn's Johni Broome, Florida's Walter Clayton Jr., Alabama's Mark Sears and Texas A&M's Wade Taylor IV.
- In addition, Zeigler was one of five individuals to earn votes for SEC Preseason Player of the Year, joining Sears (the designee), Broome, Taylor and Georgia's Asa Newell.
- This is the third year in a row Zeigler, a second-team choice in advance of both the 2023-24 and 2022-23 campaigns, garnered Preseason All-SEC honors from the media. He is the fourth such three-time selection in UT history, joining Allan Houston (first team in each of 1990-91, 1991-92 and 1992-93), Tony Harris (first team in each 1998-99, 1999-2000 and 2000-01) and Tyler Smith (second team in 2007-08, first team in both 2008-09 and 2009-10).
- The league's coaches also labeled Zeigler a Preseason First Team All-SEC choice, placing him alongside the same four players. It marked his third consecutive year receiving that distinction, the only such player in the league.
- Zeigler earned Preseason Second Team All-America plaudits from the Blue Ribbon Yearbook, with the other second-team choices Broome, Taylor, Duke's Cooper Flagg and Purdue's Braden Smith. Jay Bilas named him a Preseason Third Team All-American.
- After finishing as a Midseason Top 10 List selection last year, Zakai Zeigler was named to the Bob Cousy Award Top 20 Preseason Watch List this season. In addition, Chaz Lanier earned a spot on the Jerry West Award Top 20 Preseason Watch List.
- Zeigler was one of nine SEC players to earn a spot on the Naismith Trophy Preseason Watch List. He also made the Lute Olson POY Award Early Season Watch List, as did Darlinstone Dubar.

#### TENNESSEE TABBED THIRD

- Tennessee placed third in the SEC preseason poll, as voted on by a select panel of league and national media members.
- Only the two Yellowhammer State schools, Alabama and Auburn, finished above Tennessee in the voting.
- This is the third straight year the Volunteers took a top-three position in the preseason media poll, the only school that can make such a claim. Tennessee held the top spot in 2023-24 and indeed went on to win the league title. In 2022-23, UT took third-place in the voting.
- Tennessee has claimed a top-five spot in the preseason media poll seven consecutive years, dating back to the 2018-19 edition.
- The full SEC preseason poll is below:

7.

8.

Texas

Kentucky

Alabama Ole Miss 1. 2. Auburn 10. Mississippi State 3. Tennessee 11. South Carolina 4. Arkansas 12. Georgia 5. Texas A&M 13. Missouri 6. Florida 14. LSU

15.

Oklahoma

Vanderbilt

#### POLL PRESENCE

- Tennessee has played 233 games as a ranked team in the AP Poll in Rick Barnes' tenure, posting a 175-58 (.751) record. Over 69.0 percent of the Volunteers' 333 games since Barnes arrived in 2015-16 have come with the team ranked in the AP Poll, all since 2017-18 (233 of 267, 87.3 percent).
- UT is 154-53 (.744) while in the AP top 20 under Barnes, 123-40 (.755) while top-15, 97-31 (.759) while top-10, 49-15 (.766) while top-five, 25-3 (.893) while top-three and 14-2 (.875) while No. 1.
- The Vols are 36-26 (.581) in AP top-25 matchups under Barnes, including 28-19 (.596) with both teams in the top 20, 19-13 (.594) with both in the top 15 and 10-8 (.556) with both in the top 10.

#### **TOP-TIER TRIUMPHS**

- Tennessee is 42-41 (.506) against AP top-25 foes under Rick Barnes, including 26-14 (.650) in its past 40 such games (since 1/22/22).
- The Volunteers are 36-33 (.522) versus AP top-20 teams in Barnes' tenure, including 22-10 (.688) in their last 32 such affairs (since 1/22/22).
- UT is 28-26 (.519) against AP top-15 teams in the Barnes era, including 21-9 (.700) in its last 30 such games (since 12/22/21).
- The Vols own a 16-15 (.516) record versus AP top-10 foes under Barnes, including a 14-9 (.609) mark in their last 23 such contests (since 3/2/19) and an 11-6 (.647) tally in their last 17 (since 12/22/21).
- UT is 10-9 (.526) against AP top-five opponents in Barnes' tenure, including 6-4 (.600) in its last 10 such affairs (since 2/15/22). It is 8-2 (.800) versus AP top-five SEC teams, including 7-1 (.875) in its last eight such outings (since 3/2/19).
- The list of UT's top-five wins under Barnes is below:

	o topoo t		
DATE	OPPONENT	SITE	RESULT
Jan. 24, 2017	#4 Kentucky	Knoxville	W, 82-80
Dec. 9, 2018	#1 Gonzaga	Phoenix	W, 76-73
March 2, 2019	#4 Kentucky	Knoxville	W, 71-52
March 16, 2019	#4 Kentucky	Nashville	W, 82-78
Feb. 15, 2022	#4 Kentucky	Knoxville	W, 76-63
Feb. 26, 2022	#3 Auburn	Knoxville	W, 67-62
March 12, 2022	#5 Kentucky	Tampa	W, 69-62
Nov. 25, 2022	#3 Kansas	Bahamas	W, 64-50
Feb. 15, 2023	#1 Alabama	Knoxville	W, 68-59
Feb. 1, 2025	#5 Florida	Knoxville	W, 64-44

 UT has two Barnes-led exhibition wins over top-five foes: 99-80 vs. #2 Gonzaga in Frisco, Texas (10/28/22) and 89-88 at #4 Michigan State (10/29/23).

#### PARTICULARLY POTENT AT HOME

- Under Rick Barnes, Tennessee is 23-8 (.742) versus AP top-25 teams at Food City Center, including 18-2 (.900) in its last 20 such games (since 1/30/21).
- The Volunteers are 18-7 (.720) at home against AP top-20 teams in the Barnes era, including 14-2 (.875) in their last 16 such contests (since 1/30/21).
- Tennessee has a 15-5 (.750) mark when hosting AP top-15 squads under Barnes, including a 13-2 (.867) record in its last 15 such affairs (since 1/30/21).
- Barnes has led UT to a 9-1 (.900) ledger at home versus AP top-10 teams, with eight straight wins (since 3/2/19). That includes perfect marks against AP top-six foes (8-0) and versus SEC teams (7-0).
- UT is a perfect 6-0 when hosting AP top-five teams in the Barnes era (all since 1/24/17). The six straight wins are an SEC record, per ESPN, surpassing the mark of five by Kentucky in 1978-84 and 1956-59.
- The Vols won 12 straight home games against AP top-25 foes from 1/30/21 to 2/28/24. That is an SEC record, per CBS Sports, and the longest in DI since Kansas had 17 straight from 1/11/14 to 2/13/17. Nine of those victories were versus top-15 foes, with five against the top 10 and three over top-five teams.
- Tennessee is 20-5 (.800) in AP top-25 home matchups under Barnes, including 14-5 (.737) with both teams in the top 20, 9-2 (.818) with both in the top 15 and 5-0 (1.000) with both in the top 10.

#### TAKING DOWN THE TEAM AT THE TOP

- With its 68-59 home victory over top-ranked Alabama on 2/15/23, Tennessee became one of 17 DI schools with at least six wins over AP No. 1 teams.
- Rick Barnes has led the Volunteers to two of those victories, as UT won each of its first two matchups with the AP No.1 team during his tenure.
- The Vols, now 2-2 in such contests under Barnes, also beat Gonzaga, 76-73, on 12/9/18 in Phoenix.

#### NUMBER 800

- A 86-51 win over Texas A&M (2/24/24) gave **Rick Barnes** the 800th victory of his 37-year career. He is the 15th of 16 DI coaches all-time (min. 10 years in DI) with 800-plus wins.
- Barnes, John Calipari and Adolph Rupp are the only coaches to hit 800 while in the SEC. Cliff Ellis and Eddie Sutton did so after leaving the league.
- Just 24 coaches all-time, at any level, have hit 800 NCAA wins. Barnes, Calipari (Arkansas), Bill Self (Kansas) and Dave Holmquist (DII Biola) are the only four active members of that group.

#### NUMBER 200 x2 & 205

- With home wins over Norfolk State (1/2/24), Tarleton State (12/21/23), Georgia Southern (12/12/23), George Mason (12/5/23) and #10 Texas (1/28/23), Rick Barnes upped the number of current DI schools he has defeated as a head coach to 200.
- Barnes, who served as the head coach at two of those five schools, then topped Saint Peter's (3/21/24) and Creighton (3/29/24) in the NCAA Tournament to increase the mark to 202. Wins this season over Montana (11/13/24) and Middle Tennessee State (12/23/24) then increased that number to 204.
- In that same NCAA Tournament opener against Saint Peter's (3/21/24), Barnes hit another 200 mark, as he became the second coach to win 200 games at Tennessee.
- Meanwhile, in that same triumph versus Montana (11/13/24), Barnes earned his 205th win at UT to pass Don DeVoe for sole possession of second place on the program's all-time leaderboard.
- Banes is one of 19 coaches with 200-plus wins at two DI schools, just sx of whom are active. The full list can be found on page 24.

#### NUMBER 100

- In Tennessee's 66-59 victory at #17/16 South Carolina on 3/6/24 to clinch the outright 2023-24 SEC regular season title, Rick Barnes improved to 100-60 in SEC play. He became the 24th coach in league history to reach triple-digit conference wins.
- Barnes is the third coach to win 100 SEC games at UT, joining Ray Mears (182-76 in 15 years from 1962-77) and Don DeVoe (107-91 from in 11 years from 1978-89). DeVoe went 3-15 at Florida in 1989-90 to finish 110-106 in SEC competition.
- Among active SEC coaches, only Arkansas' John Calipari and Auburn's Bruce Pearl have more SEC victories than Barnes. Pearl's total includes a 65-31 in six years at the helm of Tennessee from 2006-11.

#### BEATING THE BEST

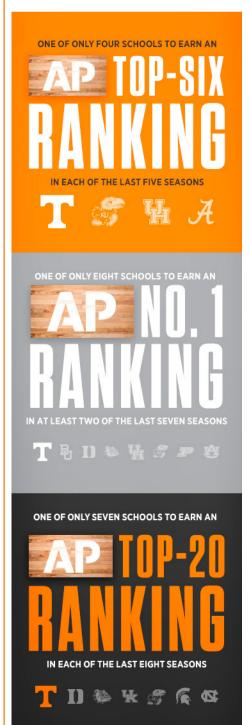
- Under Rick Barnes, Tennessee has 45 total victories over 14 (of the 37) NCAA champions: Arizona, Arkansas (8x), Baylor, Cincinnati, Duke, Florida (10x), Kansas (2x), Kentucky (11x), Louisville (2x), Maryland, North Carolina, NC State (2x), Syracuse (2x), Virginia and Wisconsin.
- The Volunteers also own non-conference wins during Barnes' tenure over schools such as Colorado, Creighton, Georgia Tech, Gonzaga, Illinois, Iowa, Memphis, Purdue, Texas, Wake Forest, Washington, West Virginia and VCU.
- In his 38 years as a head coach, Barnes owns 185 total wins over 28 (of the 37) programs with a national title. He has never met six of the other nine.

ONE OF ONLY TWO SCHOOLS TO EARN AN



N EACH OF THE LAST FOUR SEASONS





#### **FANTASTIC FIVE**

 In 2023-24, Rick Barnes, months after becoming a Naismith Memorial Basketball Hall of Fame first-time nominee, led his team to the DI NCAA Tournament for the 28th time, tying Bob Knight for fourth in history. Only Mike Krzyzewski (36), Jim Boeheim (35) and Roy Williams (30) have earned more bids.

#### 347 WEEKS IN THE TOP 25

• In 38 years as a head coach, **Rick Barnes** has led his teams to a total of 347 weeks in the AP Top 25 Poll, including 171 in the top 10 and 83 in the top five.

SCHOOL	TOP 25	TOP 10	TOP 5	TOP 2	HIGH
George Mason	0	0	0	0	NR
Providence	2	0	0	0	20
Clemson	34	14	6	1	2
Texas	180	84	40	14	1
Tennessee	131	73	37	10	1
TOTAL	347	171	83	25	

#### SCHOOL-BY-SCHOOL SUCCESS

- Providence, in a 23-season stretch from 1978-2001, earned a spot in the AP rankings just six times, a third of which came during Barnes' six-year stint.
- Clemson has earned a single-digit ranking in the AP Poll 11 times, all in Barnes' tenure. The Tigers did so nine times in 1996-97 (top-five four times, high of second) and twice in 1997-98 (both fifth).
- Texas had just one AP top-five ranking ever (1/25/82) before hiring Barnes, who guided it to 40 such spots across six different years. The Longhorns had 25 top-10 marks, all in 1978-79 and 1981-82, before Barnes led them to 84 over 10 separate campaigns.
- Tennessee earned 74 AP top-25 rankings and 28 AP top-10 nods in the 14 seasons before the 2015 arrival of Barnes, who has posted 131 and 73, respectively, at UT. The Vols' 37 top-five rankings under Barnes over double their full total (17) prior to his tenure, while their 10 top-two rankings are five times their total before his arrival (two).

#### **POLL VOLS**

- Tennessee has been in every AP Poll since the 2021-22 preseason rankings, 77 releases in a row, over doubling the prior program record of 37 (March 1999 to Feb. 2001.) The Volunteers have been top-10 in 47 of those 76, including top-five 23 times.
- UT's 77-week streak is the second-longest in the country, behind only Houston (103). No other team is at even 60-plus, while the closest in the SEC, Kentucky (39), is 38 weeks behind.
- Dating to the 2020-21 preseason poll, UT has made 91 of 94 releases (not the final three of 2020-21), with 53 top-10 spots and still 23 in the top five.
- Since 11/28/22, UT has earned a top-15 ranking in 50 of the 53 AP Poll releases. It has claimed a top-10 spot in 34 of the 39 releases over the last two seasons, placing top-eight in 30 of the past 33.
- UT reached No. 1 this season, fourth last year, second in 2022-23, fifth in 2021-22 and sixth in 2020-21.
- The Vols, who hit No. 1 in 2018-19, have been in the AP top six in six of the past seven years (2018-25). It hit that mark an equal six times in program history before **Rick Barnes**' tenure (2007-08, 2000-01, 1999-2000, 1969-70, 1967-68 and 1958-59).
- UT has been in the AP top five in five of the last seven seasons (2018-25). It achieved that feat an equal five times before Barnes' arrival (each of the above six seasons except for 1969-70).
- The 2024-25 campaign is the eighth in a row UT has earned an AP top-20 spot. The prior program record was seven straight years (1966-67 to 1972-73).
- UT's current 15-week AP top-10 streak matches its season-closing mark in 2023-24 for its secondlongest tally ever. Four of the Vols' six all-time double-digit streaks, including all three of 15-plus, have come since 2018-19 under Rick Barnes.
- Tennessee's 10 AP top-five placements this year are its second-most ever, behind its 14 in 2018-19. UT's

- top three single-season marks are all under Barnes, as it had nine in 2023-24
- The Vols' six-week AP top-three streak this season (12/2/24 to 1/6/25) was its second-best such streak ever and tied its second-longest AP top-five streak.

#### HIGH-CALIBER COMPANY

- Tennessee and Kansas are the only two schools to earn an AP top-five ranking in each of the last four seasons (2021-25). Only two others, Arizona and Purdue, entered 2024-25 with a three-year streak.
- The Volunteers are one of only four teams to reach the AP top six in each of the past five seasons, alongside Alabama, Houston and Kansas.
- UT is one of just five programs to reach the AP top six in at least six of the last seven seasons (2018-25), alongside Duke, Gonzaga, Kansas and Kentucky. Those are also the only five schools to enter the AP top five in at least five different years in that stretch.
- The Vols are among only eight teams to reach the No. 1 spot in the AP Poll in at least two of the last seven seasons (2018-25), joining Auburn, Baylor, Duke, Gonzaga, Houston, Kansas and Purdue.
- Over that same seven-year stretch (2018-25), UT is also one of seven teams to claim an AP top-two position in at least three seasons, alongside Baylor, Connecticut, Duke, Gonzaga, Kansas and Purdue.
- UT is one of seven schools with an AP top-20 ranking in each of the last eight years (2017-25), alongside Duke, Gonzaga, Kansas, Kentucky, Michigan State and North Carolina. Just two others—Houston and Purdue—have even been AP top-25 each season.
- Additionally, over the last three years (2022-25), the Vols are one of just six teams to reach the AP top two in multiple seasons, joining Alabama, Connecticut, Duke, Kansas and Purdue.

#### **CHART TOPPER**

- Tennessee reached No.1 in the AP Poll (and Coaches Poll) on 12/9/24 and then again on 12/16/24, 12/23/24, 12/30/24 and 1/6/25. It marked the sixth, seventh, eighth, ninth and 10th times the Volunteers held the top spot in the poll, across three different seasons. Nine of the 10 such positions are under **Rick Barnes** and UT is 14-2 at No.1 in his tenure.
- UT was No.1 for one week in 2007-08 (2/25/08) and for four weeks in 2018-19 (1/21/19, 1/28/19, 2/4/19 and 2/11/19). It is 15-3 all-time at No. 1.
- This was the earliest in a season the Vols have ascended atop the poll, as well as their first time doing so in pre-SEC, non-conference play.

#### DYNAMITE "D" A UT TRADEMARK

- Tennessee, through 3/5/25, ranks first nationally in KenPom adjusted defensive efficiency (88.2), well ahead of second-place St. John's (89.1).
- The Volunteers finished third in 2023-24 in KenPom adjusted defensive efficiency (90.2) and placed fifth in DI in field-goal percentage defense (39.4).
- In 2022-23, UT led the nation in KenPom adjusted defensive efficiency (87.5), taking the top spot for 15 weeks. The Vols led all DI teams in 3-point defense (26.5) that year, plus ranked third in scoring defense (57.9) and field-goal percentage defense (37.3).
- In five of the last seven seasons (2017-24), UT has finished top-10 in KenPom adjusted defensive efficiency: third in 2023-24, first in 2022-23, third in 2021-22, fifth in 2020-21 and sixth in 2017-18.
- UT is 101-9 (.918) under Rick Barnes when allowing 60 or fewer points, tallying 44 such wins in a row from 3/11/22 to 1/21/25. It was 22-0 in 2022-23.
- The Vols, through 3/5/25, have won 50 straight (40 under Barnes) when conceding 50 points or fewer, since 12/29/12. That includes 12 such victories in 2022-23, matching Houston for the DI lead that year.

#### HAPPY AT HOME

Over the last four seasons (2021-25), the Vols'
 .922 (59-5) home winning percentage is sixth in DI

(fourth in Power Five, second in SEC).

• In total, UT is 137-25 (.846) at Food City Center in **Rick Barnes**' 10 years and has twice gone undefeated at home (18-0 in 2018-19 and 16-0 in 2021-22).

#### **HOLDING SERVE**

- Tennessee went undefeated (8-0) on its home court in non-conference play for the fifth straight season.
   It has now won 36 straight non-conference games at Food City Center, dating to the 2020-21 season opener (12/8/20). According to Elias Sports Bureau, it is the third-longest such streak in UT history.
- UT's 36-game regular season non-conference home winning streak is fifth in DI, per Elias Sports Bureau.
   It trails only Auburn (60), Drake (49), Baylor (44) and Texas Tech (39). The lone other teams at 27-plus are Akron (36), Wake Forest (35), lowa State (34), Connecticut (33), Providence (33) and Purdue (32).
- The only other school with 36-plus non-conference regular season home wins and no such losses over the past five seasons (2020-25) is Texas Tech (39-0). Just five additional schools are at even 30-plus: Baylor (35-0), Auburn (31-0), Drake (31-0), Providence (31-0) and Wake Forest (30-0).
- During its streak, Tennessee owns victories over programs such as Arizona, Cincinnati, Colorado, Illinois, Kansas, Syracuse and Texas.

#### SEEING THE SECOND WEEKEND

- Tennessee has reached the Sweet 16 in seven of the past 17 NCAA Tournaments (since 2006-07). That is tied for ninth-most trips in that span, matching Michigan, Purdue, Syracuse, Wisconsin and Xavier.
- The Volunteers' trips have come under three coaches: Rick Barnes (2024, 2023, 2019), Cuonzo Martin (2014) and Bruce Pearl (2010, 2008, 2007).
- The only eight schools that own more secondweekend bids over that span are North Carolina (11), Duke (10), Gonzaga (10), Kansas (nine, plus one vacated), Michigan State (nine), Arizona (eight), Kentucky (eight) and UCLA (eight).
- The SEC top-three in that stretch is Kentucky (eight), Tennessee (seven) and Florida (six). No other school has greater than three.

#### **SHARPSHOOTERS**

- Darlinstone Dubar, Jordan Gainey, Chaz Lanier, Igor Miličić Jr. and Zakai Zeigler all have at least 135 made 3-pointers as collegians.
- That quintent possesses a combined career 3-point mark of 1,003-of-2,749 (36.5 percent).
- The four guards (all except Miličić) each own 170plus makes. Four of the five (all except Zeigler) are over 34.5 percent in their careers, with Dubar, Gainey and Lanier above 36.0 percent.
- The two fifth-year guards, Lanier and Dubar, are a combined 426-of-1,092 (39.0 percent) from deep as collegians. In 2023-24, Synergy Sports ranked them, respectively, as the nation's most and fourth-most efficient offensive players (min. 15 poss. per game).
- Chaz Lanier made 10 3-pointers in his first three games as a Volunteer, tying Santiago Vescovi (2019-20) and Chris Lofton (2004-05) for the most in program history. Jordan Gainey hit eight in his first three games last year, now tied for fourth-most.

#### 1.4K CLUB

- Tennessee, Alabama and Ole Miss—all are in the SEC—are the only schools with four 1,400-point scorers. Just 10 others programs have even three.
- **Jordan Gainey** possesses 1,504 points in 130 contests, an average of 11.6 ppg over four years.
- Chaz Lanier, the only member of the quartet who entered the season below 1K, now has 1,461 points in 134 outings, a 10.9 ppg ledger across five campaigns.
- **Darlinstone Dubar** has 1,449 points in 141 outings, good for 10.3 ppg across five seasons.
- Zakai Zeigler owns 1,443 points in 130 appearances, giving him an 11.1 ppg average in four seasons.

#### **IN-STATE SUCCESS**

- Tennessee is 35-7 (.833) against fellow Volunteer State foes under Rick Barnes, including 18-2 (.900) in its last 19 such games.
- The 34 wins are against Vanderbilt (16x), Tennessee Tech (6x), ETSU (3x), Austin Peay (2x), Lipscomb (2x), UT Martin (2x), Chattanooga, Memphis, Middle Tennessee State and Tennessee State.

#### BEATING THE BLUEGRASS BLUE BLOOD...

- From 1993-2015—a 22-season stretch that spanned the tenures of seven Tennessee coaches—the Volunteers went 9-35 (.205) against Kentucky, including 7-28 (.200) versus ranked Wildcat squads and 2-21 (.087) with UK in the top 10.
- Since Rick Barnes arrived in 2015-16, UT is 11-12 against Kentucky. No other team has even eight-plus wins over UK in that time, while just Auburn (seven) and Kansas have even six. In that span, the Vols own a 10-8 ledger against ranked Wildcat teams, good for twice as many wins as any team in that time (Auburn Kansas have five apiece).
- The Vols are 7-1 against Kentucky teams ranked in the top 10 under Barnes, including 6-1 when the Wildcats are in the top six and 5-1 when they are in the top five. UT is 6-0 in non-road games versus top-10 Kentucky teams in Barnes' tenure.
- UT has topped Kentucky at least once in eight of Barnes' 10 seasons, including each of the first seven.
   It went 2-1 in 2021-22, 2018-19 and 2017-18. The Vols beat UK in Knoxville four years in a row, 2015-16 through 2018-19, and again in 2021-22.
- Under Barnes, UT is 7-5 against UK with both teams in the AP top 25 and 4-1 with both in the top 10.
- The Vols are 4-4 at Rupp Arena in the last eight seasons (since 2017-18) after going 2-36 in the prior 38 years (1979-2017). Santiago Vescovi and Josiah-Jordan James both went 3-2 at Kentucky.
- UT's most recent win at Kentucky was a 103-92 decision on 2/3/24. The 103 points marked the Vols' co-second-most ever against the Wildcats, including their top total on the road, eclipsing the prior high of 90 on 1/10/76 (pre-Rupp Arena). It also marked the fourth time any visitor scored triple digits at Rupp Arena, including the second time an SEC team did so, following Arkansas on 1/25/92 (105). The Vols had last scored triple digits in an SEC road game on 2/16/93, notching 101 at Arkansas.
- Under Barnes, UT is 5-5 at home against Kentucky,
   4-6 on the road and 2-1 in the SEC Tournament.

#### ...BEHIND BARNES' TUTELAGE

- Rick Barnes is tied with Kevin Stallings for seventh all-time with 12 wins against Kentucky as a head coach. That figure is first among all active DI head coaches and includes an 11-12 record during his Tennessee tenure. He went 0-1 at Texas and 1-1 at Clemson, putting him at 12-14.
- The only other active DI head coach in double figures is Auburn's Bruce Pearl, who owns an 11-18 mark. That includes a 4-9 tally during his tenure at Tennessee (2006-11) and a 7-9 record with Auburn.
- The six coaches above Barnes on the list are Dale Brown (18), Billy Donovan (17), Bob Knight (15), Ray Mears (15), Roy Skinner (14) and Dean Smith (13).
- Just seven others, including Barnes and Pearl, are in double figures. Those individuals are Kevin Stallings (12), Don DeVoe (11), Wimp Sanderson (11), C.M. Newton (10) and Roy Williams (10).
- Of the 13 coaches with 10-plus wins, four coached Tennessee: Barnes (2015-present), Pearl (2006-11), DeVoe (1978-89) and Mears (1962-77). DeVoe went 11-12 at UT and 0-2 at Florida (11-14 overall), while Mears was 15-15 exclusively with the Vols.

#### SECOND TIME'S A CHARM

• Over the past eight years (2017-25), **Rick Barnes** has led Tennessee to a 27-9 (.750) record in the second leg of regular season home-and-home series.

#### SHOOTING TO SUCCEED

- Over the last four seasons (2021-25), Tennessee is 45-9 (.833) when hitting double-digit 3-pointers in a game, including 27-3 (.900) at home.
- During Rick Barnes' first six seasons on Rocky Top, 2015-16 to 2020-21, Tennessee was a strong 20-12 (.625) in such games, including 12-3 (.800) at home, but the last four years have been even better.

#### ALL BUT THREE

- Tennessee owns a 105-3 (.972) record under Rick Barnes when leading by double digits at halftime.
- The Volunteers have not lost such a game since 11/23/17 against #5/3 Villanova in the Battle 4 Atlantis semifinals in Paradise Island, Bahamas.

#### A SUPERB SIGN

 Tennessee is 132-15 (.898) under Rick Barnes when holding its opponent to 39.0 percent or worse fieldgoal shooting, including 72-8 (.900) when its foe shoots 35.0 or below. The Volunteers are a perfect 26-0 (1.000) in Barnes' tenure when holding their opponent to a field-goal clip of 30.0 or under.

#### **DOMINANT DECISIONS**

- Since the start of the 2022-23 campaign, Tennessee has 32 wins by 20-plus points. Twelve of them, a single-season program record, came in 2022-23.
- Of the Volunteers' 36 SEC victories the last three seasons (2022-25), 13 are by at least 20 points (five in 2022-23, six in 2023-24, two in 2024-25).
- In the last three years, UT has 23 wins by 25-plus (12 in 2022-23, six in 2023-24, five in 2024-25), including 18 by 30-plus (nine, five and four, respectively), 14 by 35-plus (four, six and four, respectively) and six by 40-plus (four 2022-23, two in 2024-25).
- Early this season, Tennessee won back-to-back games by 35 points: 92-57 versus Montana (11/13/24) and 103-68 against Austin Peay (11/17/24). It marked the second time in the last three seasons (2022-25) UT has posted at least two straight 35-point wins, joining a three-game stretch in 2022-23.
- In their next home game, the Vols won, 78-35, versus UT Martin (11/27/24), their 26th win by 40-plus in the shot-clock era (since 1985-86), including their 14th in Rick Barnes' 10-year tenure. They added an 84-36 triumph over Western Carolina (12/17/24), upping those marks to 27 and 15, respectively.

#### SPLENDID START

- Tennessee went 14-0 to begin the 2024-25 season. It tied the 1922-23 season (1/8/1923 to 2/20/1923) for the best start in school history.
- It marked the fifth time UT won 10-plus games in a row to begin a season, including the third in the last century. The other three instances came in 1915-16 (12-0 undefeated season), 1999-2000 (11-0) and 1997-98 (10-0).

### SIGNIFICANT STREAK

- Tennessee's 14 straight victories to open the season tied the second-longest single-season winning streak in program history. The Volunteers won 19 games in a row in 2018-19 (11/28/18 to 2/13/19) under Rick Barnes' leadership and won 14 in a row in 1922-23 (1/8/1923 to 2/20/23).
- In total, UT now has 10 double-digit winning streaks in a single season, as it also achieved the feat in 1976-77 (12), 1915-16 (12), 2007-08 (11), 1999-2000 (11), 1997-98 (10), 1965-66 (10) and 1964-65 (10).
- Including multi-season streaks, Tennessee's 14game mark in 2024-25 was its co-third-longest ever, as the 12-0 record in 1915-16 was part of a 15-game streak across three seasons (1914-15 to 1916-17).
- In total, this marked the 12th double-digit streak in UT history, as it has two others that were multiseasons. The Volunteers won 13 in a row across the 1913-14 and 1914-15 campaigns, as well as 12 straight in the 1940-41 and 1941-42 seasons.

### **GAME-BY-GAME STARTERS**

OPP.	LINEUP (PG-SG-SF-PF-C)
Gardner-Webb	Zeigler-Lanier-Mashack-Miličić-Okpara
at Louisville	Zeigler-Lanier-Mashack-Miličić-Okpara
Montana	Zeigler-Lanier-Mashack-Miličić-Okpara
Austin Peay	Zeigler-Lanier-Mashack-Miličić-Okpara
vs. Virginia	Zeigler-Lanier-Mashack-Miličić-Okpara
vs. Baylor	Zeigler-Lanier-Mashack-Miličić-Okpara
UT Martin	Zeigler-Lanier-Mashack-Miličić-Okpara
Syracuse	Zeigler-Lanier-Mashack-Miličić-Okpara
vs. Miami	Zeigler-Lanier-Mashack-Miličić-Okpara
at Illinois	Zeigler-Lanier-Mashack-Miličić-Okpara
Western Caro.	Zeigler-Lanier-Mashack-Miličić-Okpara
Middle Tenn.	Zeigler-Lanier-Mashack-Miličić-Okpara
Norfolk State	Zeigler-Lanier-Mashack-Miličić-Okpara
Arkansas	Zeigler-Lanier-Mashack-Miličić-Okpara
at Florida	Zeigler-Lanier-Mashack-Miličić-Okpara
at Texas	Zeigler-Lanier-Mashack-Miličić-Okpara
Georgia	Zeigler-Lanier-Mashack-Miličić-Okpara
at Vanderbilt	Zeigler-Lanier-Mashack-Miličić-Okpara
Mississippi State	Zeigler-Lanier-Mashack-Miličić-Okpara
at Auburn	Zeigler-Lanier-Mashack-Miličić-Okpara
Kentucky	Zeigler-Lanier-Mashack-Miličić-Okpara
Florida	Gainey-Lanier-Mashack-Dubar-Okpara
Missouri	Zeigler-Lanier-Mashack-Miličić-Okpara
at Oklahoma	Zeigler-Lanier-Mashack-Miličić-Okpara
at Kentucky	Zeigler-Lanier-Mashack-Miličić-Okpara
Vanderbilt	Zeigler-Lanier-Mashack-Miličić-Okpara
at Texas A&M	Zeigler-Lanier-Mashack-Miličić-Okpara
at LSU	Zeigler-Lanier-Mashack-Miličić-Okpara
Alabama	Zeigler-Lanier-Mashack-Miličić-Okpara
at Ole Miss	Zeigler-Lanier-Mashack-Miličić-Okpara
South Carolina	

### **RECORD BY LINEUP**

#### REC. LAST (PG-SG-SF-PF-C)

23-6 3/5/25 Zeigler-Lanier-Mashack-Milicić-Okpara 1-0 2/1/25 Gainey-Lanier-Mashack-Dubar-Okpara

### **GAMES STARTED**

	Streak	24-25	Career	SEC
Bishop Boswell	-	-	-	-
Darlinstone Dubar	-	1	107	1
J.P. Estrella	-	-	-	-
Jordan Gainey	-	1	59	1
Chaz Lanier	40	30	79	17
Jahmai Mashack	32	30	51	23
Igor Miličić Jr.	8	29	81	16
Felix Okpara	36	30	75	17
Cade Phillips	-	-	-	-
Zakai Zeigler	8	29	75	47
-				

### **PLUS/MINUS TRACKER**

	GP	Season	High
Zeigler	29	+317	+43 vs. Austin Peay (11/17)
Lanier	30	+308	+32 vs. UT Martin (11/27)
Gainey	30	+300	+30 vs. Syracuse (12/3)
Miličić	29	+262	+42 vs. Austin Peay (11/17)
Mashack	30	+252	+45 vs. W. Carolina (12/17)
Okpara	30	+228	+31 vs. Virginia (11/21)
Phillips	30	+134	+29 vs. W. Carolina (12/17)
Dubar	25	+53	+24 vs. W. Carolina (12/17)
Carr	4	+14	+19 vs. Montana (11/13)
Estrella	3	+12	+12 vs. GardWebb (11/4)
Boswell	24	+4	+13 vs. Montana (11/13)

#### ROCKY TOP 2024-25 HONORS WATCH

#### **Rick Barnes**

Skip Prosser Man of the Year Award finalist

#### **Darlinstone Dubar**

Lute Olson POY Award Early Season Watch List

- Jerry West Award Finalist, Midseason Top 10 List & Preseason Top 20 Watch List
   Naismith Trophy Midseason Team
- Wooden Award Late Midseason Top 20 Watch List & Midseason Top 25 Watch List
- USBWA Oscar Robertson Trophy Midseason Watch List
- The Athletic Midseason Second Team All-American
- The Sporting News Midseason Third Team All-American
- FOX Sports Midseason Second Team All-American
- College Hoops Today Early Season Second Team All-
- · 2x USBWA Oscar Robertson National Player of the VS USBWA OSCAL ROBERSON NATIONAL Player of the Week (11/26/24, 1/7/25)
   AP National Player of the Week (1/7/25)
   Lute Olson National Player of the Week (11/25/24)
   3x SEC Player of the Week (11/25/24, 1/6/25, 2/24/25)

- Baha Mar Championship MVP

#### Jahmai Mashack

- Naismith Defensive POY Midseason Watch List
- SEC Community Service Team
   Allstate NACDA Goood Works Team nominee
- · Baha Mar Championship All-Tournament Team

#### Zakai Zeigler

- Bob Cousy Award Finalist, Midseason Top 10 List & Preseason Top 20 Watch List
- Naismith Trophy Midseason Team & Preseason Watch
- · Naismith Defensive POY Midseason Watch List
- USBWA Oscar Robertson Trophy Midseason Watch List
- Wooden Award Midseason Top 25 Watch List
- The Athletic Midseason All-America Honorable Mention College Hoops Today Early Season First Team All-American
- AP National Player of the Week (12/31/24)
- SEC Player of the Week (12/30/24)
- · Blue Ribbon Yearbook Preseason Second Team All-American
- Jay Bilas Preseason Third Team All-American
- Preseason First Team All-SEC (Media)
   Preseason First Team All-SEC (Media)
- Lute Olson POY Award Early Season Watch List

#### **GAME-BY-GAME DUNKS**

Opponent Gardner-Webb at Louisville Montana	For 3 2 6 8 3 5 6 8 4 2 2 8 7 7 5 2 3 8 6 6	Against 0 0	Margin +3 +2 +6
Austin Peay	8	1	+7
vs. <u>Virginia</u>	3	1 1 0 3 2 1	+2
vs. Baylor	5	1	+4
UT Martin Syracuse	0	7	+6 +5
vs. Miami	4	2	+2
at Illinois	2	1	+1
Western Caro.	8		+8
Middle Tenn.	7	0	+7
Norfolk State	7	0	+7
Arkansas	5	I 7	+4 -1
at Florida at Texas	∠ <b>7</b>	2	+1
Georgia	8	0	+8
at Vanderbilt	6	2	+4
Mississippi State	1	1	0
at Auburn	4	2	+2
Kentucky	4	4	0_
Florida	4	1	+3
Missouri at Oklahoma	5	1	+4 <b>+4</b>
at Kentucky	2	7	-1
Vanderbilt	4 4 5 5 2 2 2 4 1	ĭ	+1
at Texas A&M	2	3	-1
at LSU	4	3	+1
Alabama	1	1 3 2 0 2 1 2 4 1 1 1 3 3 3 2	-1
at Ole Miss South Carolina	3	1	+2
TOTAL	130	40	+90

#### **HOOPS DNA**

- Tennessee Vice Chancellor/Director of Athletics Dr. Daniel J. White (Danny) played college basketball at Towson (1998-2000) and Notre Dame (2000-02). The Fighting Irish reached the second round of the NCAA Tournament both years he was active.
- · Danny's father, Kevin White, was the AD at six schools, including five at the DI level and three in a Power Five league, over 38 years. Duke won two national titles in men's basketball (2010, 2015) during his 13 years there, before his 2021 retirement. Notre Dame won a title in women's basketball (2001) his and Danny's first year there.
- · Danny's younger brother, Brian White, is the AD at Florida Atlantic. In his fifth year, 2022-23, the Owls reached the Final Four for the first time and defeated Tennessee, 62-55, in the Sweet 16.
- · Danny's older brother, Mike White, a four-year starter at Ole Miss from 1995-99, is in his 14th year as a DI head coach and third at Georgia. He was at Florida from 2015-22 and made four NCAA Tournament trips, reaching the 2017 Elite Eight. He went 101-40 at Louisiana Tech from 2011-15.

#### LEGENDARY LEADERS

· Rick Barnes is one of six active UT head coaches who have led their team to a No. 1 national ranking. Five, including Barnes, have done so since 2018.

COACH	POLL   YEARS
Rick Barnes, M. Basketball	AP, Coaches   2025, 2019
Josh Heupel, Football	CFP   2022
Tony Vitello, Baseball	all polls   2024, 2022
Brennan Webb, M. Golf	Golfweek   2018
Karen Weekly, Softball	NFCA   2014, 2007
Chris Woodruff, M. Tennis	ITA   2022

#### ALL ALONE ... TWICE

· Tennessee is the only school to earn a No. 1 ranking in baseball (Coaches/D1B), men's basketball (AP/ Coaches) and football (AP/Coaches/CFP) in the last three academic years (2022-25). It is also the only one to reach the CWS, Elite Eight and CFP in the 2024 calendar year.

#### "EVERYTHING SCHOOL"

- In 2023-24, Tennessee claimed its third straight SEC All-Sports Trophy. The Volunteers have earned the trophy in all three of Daniel J. White's full years as the AD after never previously winning it.
- After placing a school-best sixth in the 2022-23 LEARFIELD Directors' Cup, UT exceeded that mark with a third-place finish in 2023-24, leading all SEC institutions and trailing only Texas (then Big 12) and Stanford. The Vols totaled 1,217 points and received at least 25 from all 20 of their athletic teams.
- · All of UT's athletic teams, for the first time in school history, made the postseason in 2023-24. Only one other Power Five institution, Texas A&M, recorded a postseason appearance in every sport last year.
- · In 2023-24, 13 of UT's 20 teams finished in the national top 25, all in the top 20. Ten placed top-10 and four took a top-five spot. The full list is below:
- **★** #1/1 Baseball | High: #1/1 (national champion)
- **★** #3 Rowing | High: #3
- **★** #4 Women's Swimming & Diving | High: #4
- \* #5/5 Men's Basketball | High: #4/4
- **★** #6 Women's Cross Country | High: #6
- **★** #6 Men's Swimming & Diving | High: #6
- \* #7 Men's Golf | High: #5
- **★** #7 Men's Tennis | High: #5
- **★** #9 Volleyball | High: #8
- \* #9/10 Softball | High: #2/3 \* #12 Women's Tennis | High: #12
- \* #17/17 Football | High: #11/9
- **★** #17 Women's Indoor Track & Field | High: #6
- · Of UT's 20 teams, 19 earned a top-25 ranking in 2023-24, with 17 reaching the top 15, 13 claiming a top-10 spot and seven peaking in the top five.

#### PROMINENT PROGRAMS

- Tennessee is the only school with 1,400-plus wins in both men's and women's basketball. Just five others-Connecticut, Louisiana Tech, Stanford, Stephen F. Austin and Texas-have 1,200-plus in each.
- UT has the fifth-most combined wins between men's and women's basketball, trailing only Duke, Kansas, Kentucky and North Carolina.

#### DANCING ON ROCKY TOP

- Tennessee and Gonzaga are the only schools to reach each of the last six-no one else is at even five-NCAA Tournaments in both men's and women's basketball.
- UT was also the only SEC school in 2023-24 to win a bowl game, plus make the men's basketball, women's basketball, soccer and volleyball championships.

#### WIDE WINGSPANS, LONG LIMBS

- Four Volunteers possess wingspans at least five inches greater than their listed height.
- 6-4 **Jahmai Mashack** has a 6-9.25 wingspan (+5.25in)
- 5-9 Zakai Zeigler has a 6-2.25 wingspan (+5.25in)
- 6-5 Chaz Lanier has a 6-10 wingspan (+5in)
- 6-9 Cade Phillips has a 7-2 wingspan (+5in)
- Five Tennessee players own wingspans of at least 6-10. Another is a quarter-inch from of that mark.
- Felix Okpara has a 7-2.75 wingspan
- Cade Phillips has a 7-2 wingspan
- J.P. Estrella has a 7-1.75 wingspan
- Igor Miličić Jr., has a 6-11.5 wingspan
- Chaz Lanier has a 6-10 wingspan
- Darlinstone Dubar is just shy with a 6-9.75 wingspan
- · Five Vols have a standing reach of at least two feet and one inch above their listed height.
- 6-11 Felix Okpara has a 9-4.25 reach (+2ft, 5.25in)
- 6-11 J.P. Estrella has a 9-3 reach (+2ft, 4in)
- 6-9 Cade Phillips has an 8-11.75 reach (+2ft, 2.75in)
- 6-6 Darlinstone Dubar has an 8-8.5 reach (+2ft, 2.5in)
- 6-10 Igor Miličić Jr., has an 8-11.25 reach (+2ft, 1.25in)
- 6-4 Jahmai Mashack has an 8-5 reach (+2ft, 1in)
- Four members of the UT roster own a standing reach of 8-10 or above.
- Felix Okpara has a 9-4.25 reach
- J.P. Estrella has a 9-3 reach
- Cade Phillips has an 8-11.75 reach
- Igor Miličić Jr., has an 8-11.25 reach

#### WEIGHT ROOM WORKERS

- Between his arrival at Tennesse and the start of the season, Chaz Lanier increased his vertical jump by over 2.5 inches, while also adding 12.9 pounds to his frame. Bishop Boswell upped his vert by nearly 2.1 inches while adding 10.3 pounds and Darlinstone Dubar increased his vert by over 2.75 inches.
- Jordan Gainey, during his first offseason at UT in advance of the 2023-24 season, added 14.5 pounds and increased his vertical jump by 3.54 inches.
- Between his August 2021 arrival at UT and the start of his senior season, Zakai Zeigler added 24.2 pounds and upped his vertical jump by 4.23 inches. He also has a max trap bar deadlift of 465 pounds that is 2.7 times his body weight.
- Cade Phillips' max trap bar deadlift of 565 pounds is 2.62 times his body weight, while Jahmai Mashack owns a max reverse band back squat of 545 pounds, good for 2.7 times his body weight.
- Felix Okpara's isometric belt test shows he can generate 1,626 pounds of vertical force.
- · J.P. Estrella improved his max bench press by 36 pounds in the offseason, while Igor Miličić Jr., upped his mRSI (fast explosive strength) by 26.7 percent.

#### **VETERAN VIBES**

- UT has 10 scholarship players: two fifth-years, four seniors, one junior, two sophomores and a freshman.
- Seven of the 10 Vols are in at least their third year of college, with six in at least their fourth campaign. Just one does not have prior collegiate experience.

#### TRACKING TENNESSEE

Date	AP	Coaches	NET	KPom
Pre	12	12	n/a	13
11/11	11	9	n/a	9
11/18	11	9	n/a	6
11/25	7	6	n/a	5
12/2	3	6 3	1	2
12/9	1	1	1	2
12/16	1	1	2	2
12/23	1	1	2	2
12/30	1	1	2	3
1/6	1	1	3	4
1/13	6	6	4	6
1/20	6	7	4	6
1/27	8	8	4	6
2/3	4	4	4	4
2/10	5	4	4	4
2/17	6	6	5	5
2/24	5	5	5	5
3/3	4	4	5	5
3/10				
3/17				
Final				

Ratings Tracker(through March 5, 2025)BartTorvik: 6ESPN SOR: 6Haslametrics: 5ESPN BPI: 5EvanMiya: 7WAB: 5

Quad 1 Record: 9-6 (Wins: #4 Florida, #16 Missouri, at #17 Illinois, at #20 Texas A&M, at #25 Louisville, vs. #31 Baylor, at #40 Texas, at #50 Oklahoma)

Quad 2 Record: 5-0 Quad 3 Record: 4-0

Quad 4 Record: 6-0

#### BACK-TO-BACK BARRAGES

- After shooting 60.8 percent (31-of-51) against Montana (11/13/24), Tennessee tallied a 63.8 percent (37-of-58) mark against Austin Peay (11/27/24).
- Prior to that two-game stretch, the Volunteers had shot over 60.0 percent seven total times in the last 20 seasons (2005-25), with a ledger over 61.0 percent just four times in that stretch.
- Rick Barnes' team totaled 46 assists across the two wins, amassing 24 and 22, respectively.

#### FROM ONCE TO THRICE

- Tennessee has allowed three-dozen (36) or fewer points three times in the last 50 seasons (1975-25), two of which came within the first 11 games of the 2024-25 campaign, both in a three-week stretch.
- Prior to this season, the only such instance came on 12/11/21 in a 76-36 win over UNC Greensboro in Rick Barnes' seventh year at the helm.
- The Volunteers beat UT Martin, 78-35, on 11/27/24 to beat that mark by a point. Just 20 days later, on 12/17/24, they picked up an 84-36 decision over Western Carolina.
- The 1975-76 starting point of the 50-year span is 10 years before the shot-clock era (since 1985-86).
- In both games, Tennessee had a half in which it allowed only 15 points, after the break versus UT Martin and before it against Western Carolina.
- The Volunteers conceded a field-goal clip under 23.0 percent in each contest, its fourth and fifth time doing so in the last 20 seasons (2005-25), with four of those outings in Barnes' tenure. UT Martin shot 22.6 percent (12-of-53) and Western Carolina notched a 21.9 percent (14-of-64) ledger.

#### PREMIER PLAYERS

- Zakai Zeigler is the ninth-rated player in America on KenPom.com and the No. 10 player on EvanMiya. com. He and Chaz Lanier are both top-five on KenPom.com's SEC player list.
- Zeigler is fourth nationally in assists per game (7.4) and fifth in total assists (216), topping the SEC in

### **TEAM STAT RANKINGS**

Category   Stat	SEC	NCAA	SEC*
Scoring Offense   74.5	14	161	70.29   13
Scoring Defense   61.8	1	8	66.12   1
Scoring Margin   12.7	3	14	4.18   5
FG Pct.   45.1	12	158	42.2   14
FG Pct. Defense   37.7	1	1	40.0   1
Effective FG Pct.   52.6	8	109	
3P Pct.   34.7	8	134	34.1   7
3P Pct. Defense   27.9	1	2	30.7   2
3PM Per Game   8.6	6	83	8.41   6
3PA Per Game   24.8	8	90	
Free Throw Pct.   74.8	4	84	74.4   5
FTM Per Game   14.1	14	147	
FTA Per Game   18.9	15	195	
Rebounds Per Game   37.4	13 7	72	36.29   5
Rebound Margin   5.6	4	31	2.65   4
Off. Rebs Per Game   11.73	3 7	88	11.65   7
Def. Rebs Per Game   25.7	0 5	92	24.65   6
Assists Per Game   15.7	5	54	14.88   4
Assist/Turnover Ratio   1.4	7 5	36	1.41   4
TOs Per Game   10.7	6	71	
TOs Forced Per Game   12.1	0 10	176	
Turnover Margin   1.4	8	94	-0.12   10
Blocks Per Game   5.1	4	16	4.82   T-4
Steals Per Game   7.0	11	147	6.18   14
Fouls Per Game   15.1	1	45	
Bench PPG   19.50	13	206	
Fast-Break PPG   8.43	15	256	
Winning Pct.   .800	3	16	.647   4

both areas, as well as in minutes per game (34.25). He is fourth in the league in total minutes (993), third in steals per game (2.00), third in total steals (58), fourth in assist-to-turnover ratio (2.48) and No. 12 in free-throw percentage (81.9). Additionally, he is No. 41 in DI in steals per game.

\* = SEC games only

 Lanier is fourth in DI in made 3-pointers per game (3.40) sixth in total made 3-pointers (102), pacing the SEC in both categories. He is No. 43 nationally and fourth in the SEC in 3-point percentage (40.6), plus fourth in the league in made field goals (188) and fifth in points per game (17.7).

#### NOT SO EASY IN NON-CON...

Bold = top-40 national ranking

- Tennessee had six non-conference games versus Power Five foes, including five away from home. Two were true road games.
- UT is one of just 20 Power Five schools with multiple true road games in non-conference action.
- Of that group, the Vols are among 14 with two such games versus other Power Five teams. The others are Alabama, Baylor, Cal (three), Cincinnati, DePaul, Gorgetown, Kansas, Marquette, Notre Dame, Pittsburgh, South Carolina, Wake Forest and Xavier.
- Tennessee won all six of its Power Five nonconference clashes, including five by 13-plus points and three by at least 22. It is the only team in the SEC to beat a Big Ten team in a true road game.

### ...BUT STILL UNDEFEATED

- Tennessee went 13-0 in non-conference play, It marked the program's fifth perfect such mark in the SEC era (since 1932-33), alongside 2020-21 (6-0), 1997-98 (11-0), 1980-81 (8-0) and 1956-57 (8-0).
- UT also became the 12th SEC team to win 13-plus regular season non-conference games without a loss. They joined 2024-25 Florida (13-0), 2024-25 Oklahoma (13-0), 2023-24 Ole Miss (13-0), 2019-20 Auburn (13-0), 2015-16 South Carolina (13-0), 2014-15 Kentucky (13-0), 2009-10 Kentucky (15-0), 2007-08 Vlanderbilt (15-0), 2007-08 Ole Miss (14-0), 2005-06 Florida (14-0) and 1999-2000 LSU (13-0).

#### LAST ONE STANDING

- Tennessee was the final undefeated team in the country this season, making it to 1/7/25 before falling in its 15th game. The Vols outlasted Florida and Oklahoma, both of which lost three days prior.
- According to ESPN, this was the second time UT was the nation's last unbeaten team, joining the 1915-16 campaign that it finished 12-0.

#### MIGHTY MASHACK

• Jahmai Mashack owns the sixth-best career Defensive Box Plus-Minus (DBPM) at the DI level (min. 50 GP) over the last 15 seasons (2010-25), per CBB Ref, and is second among active players.

	NAME	DRAM	YEARS	SCHOOL
1.	Briante Weber	8.21	2011-15	VCU
2.	Walker Kessler	7.36	2020-22	two
<u>3.</u>	Joseph Tugler	6.90	2023-25	Houston
4.	Jeff Withey	6.82	2009-13	Kansas
5.	Willie Cauley-Stein	6.41	2012-15	Kentucky
6.	Anas Mahmoud	6.37	2014-18	Louisville
<u>7.</u>	Jahmai Mashack	6.32	2021-25	Tennessee
8.	Delon Wright	6.28	2013-15	Utah
9.	Gorgui Dieng	6.26	2010-13	Louisville
<u>10.</u>	Isaiah Wilkins	6.19	2014-18	Virginia

 Mashack also has the best DBPM in the country during the 2024-25 season alone.

NAME	DBPM	CONF.	SCHOOL
1. Jahmai Mashack	7.3	SEC	Tennessee
<ol><li>Joseph Tugler</li></ol>	7.2	Big 12	Houston
<ol><li>Cooper Flagg</li></ol>	7.1	ACC	Duke
4. Kadary Richmond	6.6	Big East	St. John's
5. Joshua Jefferson	6.2	Big 12	Iowa State
6. Hayden Gray	6.1	Big West	UCSD
7. Emmanuel Sharp	6.0	Big 12	Houston
8. Sion James	5.8	ACC	Duke
9. Stevie Mitchell	5.7	Big East	Marquette
10. Miles Byrd	5.6	MWC	San Diego St.

- CBS Sports' **Jon Rothstein**, on 12/15/24, wrote: "Capable of guarding all five positions on the floor, Mashack is separating himself as college basketball's best overall defender. You can't measure what this guy does in a box score." On 3/6/25, Rothstein tabbed Mashack "the toughest player in the sport" and wrote he "is in the pole position to be the National Defensive Player of the Year."
- SECN's Ron Slay, on 12/19/24, tweeted he thinks Mashack is "National Defensive Player of the Year."
- ESPN's **Dane Bradshaw**, on 2/1/25, said, "Facing **Jahmai Mashack** is like going to an escape room. You're locked up and not getting out until you call for help."

#### **GAINEY GETTING GOING**

- In 2023-24, his first year at UT, **Jordan Gainey** scored in double figures in 10 of 36 contests, with 12-plus in seven, 16-plus in three and a high of 18.
- This season, Gainey scored in double digits 16 times in the first 30 games, reaching 12-plus in 12, with 16plus in eight and a high of 23.
- Gainey produced 23 points at Illinois (12/14/24).
   He tallied 18 in the last 14 minutes alone, tying his then-high in a full game at UT, and capped it with a buzzer-beating layup for the win.

#### ZEIGLER'S MILESTONE MOMENTS

- Zakai Zeigler set the UT all-time steals record 1/15/25 against No. 23 Georgia. He logged a careerbest six takeaways to up his total to 215, passing the mark of 212 set by Santiago Vescovi (2019-24). The record-breaking steal led right to his 600th assist.
- In the 1/28/25 matchup with No. 12 Kentucky, Zeigler joined Arkansas' Kareem Reid (1995-99) as the only two people all-time with 1,300 points, 600 asssists and 200 steals at an SEC school.
- Zeigler entered the top five (659) on the SEC's alltime assists list on 2/15/25 against Vanderbilt.

#### INAM: "IT'S NOT ABOUT ME"

- In each of **Zakai Zeigler**'s first three seasons, Tennessee placed top-15 nationally in assist rate, per KenPom. It ranked No. 13 in 2023-24 (61.0), second in 2022-23 (66.2) and sixth in 2021-22 (63.0).
- Thus far in 2024-25, the Volunteers have notched 20-plus assists on six occasions. Their high mark is 24 versus Montana (11/13/24).
- Tennessee posted 20-plus assists 11 times in 2023-24 and reached 25-plus thrice, with a high of 28 against Vanderbilt (2/17/24).
- In 2022-23, Tennessee amassed 20-plus assists in seven contests, with 25-plus four times. It posted a high of 29 versus South Carolina (2/25/23).
- UT had 20-plus assists 10 times in 2021-22, logging 25-plus on four occasions. They had a high of 29 versus Longwood (3/17/22) in the NCAA Tournament opener and against USC Upstate (12/14/21).

#### **ATTACKED REHABILITATION**

- Zakai Zeigler suffered a season-ending left ACL tear three minutes into Tennessee's 2022-23 home finale against Arkansas (2/28/23).
- Zeigler underwent surgery 13 days later (3/13/23) and then spent the 2023 offseason rehabbing under the collaborative direction of athletic trainer Chad Newman, director of sports performance Garrett Medenwald and director of rehabilitation John Dean
- After missing the final six-plus games of 2022-23, all three contests during the Italian foreign tour and both 2023-24 exhibition outings, Zeigler returned for last season's opener, notching five assists in 12 minutes versus Tenneessee Tech (11/6/23).
- Zeigler came off the bench for the Volunteers' first six games of 2023-24 before reentering the starting lineup at North Carolina (11/29/23). From that point on, he averaged 13.3 ppg, 6.7 apg and 1.9 spg, while shooting 36.4 percent from 3-point range.

#### Z IS KEY

 In Zakai Zeigler's career, UT is 11-7 against AP top-10 teams. He is averaging 14.9 ppg in the eight victories in which he played and 9.4 ppg in the seven defeats.

DATE	ODDONENT	DOINTS	DECILIT
DATE	OPPONENT	POINTS	RESULT
Nov. 20, 2021	#5 Villanova (N)	7 points	L, 71-53
Dec. 12, 2021	#6 Arizona (H)	3 points	W, 77-73
Feb. 15, 2022	#4 Kentucky (H)	14 points	W, 76-63
Feb. 26, 2022	#3 Auburn (H)	13 points	W, 67-62
March 12, 2022	#5 Kentucky (N)	11 points	W, 69-62
Nov. 25, 2022	#3 Kansas (N)	14 points	W, 64-50
Dec. 17, 2022	#9 Arizona (A)	21 points	L, 75-70
Jan. 28, 2023	#10 Texas (H)	22 points	W, 82-71
Feb. 15, 2023	#1 Alabama (H)	15 points	W, 68-59
Nov. 21, 2023	#2 Purdue (N)	5 points	L, 71-67
Nov. 22, 2023	#1 Kansas (N)	0 points	L, 69-60
Feb. 3, 2024	#10 Kentucky (A)	26 points	W, 103-92
March 31, 2024	#3 Purdue (N)	9 points	L, 72-66
Jan. 7, 2025	#8 Florida (A)	10 points	L, 73-43
Jan. 25, 2025	#1 Auburn (A)	14 points	L, 53-51
Feb. 1, 2025	#5 Florida (H)	DNP-INJ	W, 64-44
Feb. 22, 2025	#7 Texas A&M (A)	16 points	W, 77-69
March 1, 2025	#6 Alabama (H)	15 points	W, 79-76

# ZEIGLER FAMILY RELOCATED TO ROCKY TOP FOLLOWING TRAGEDY

- On 2/26/22, Zakai Zeigler's mother's apartment complex in Queens, N.Y., was destroyed by a fire. His mother, Charmane Zeigler, and Zakai's specialneeds nephew, Nori, whom Charmane is raising, lost everything.
- On 3/2/22, aided by Tennessee Athletics' compliance office and administration, Zeigler launched a GoFundMe fundraiser. UT fans collectively donated over \$363,000 in under 24 hours.
- That summer, thanks to the generosity of Volunteer fans, Charmane and Nori permanently relocated to Knoxville Tenn

#### **ZZZ TRACKING**

ASSISTS					
1	715	Johnny Darden	109 GP	1975-79	
2	688	Zakai Zeigler	130 GP	2021-25	
3	577	C.J. Watson	119 GP	2002-06	
4	525	Rodney Woods	76 GP	1972-75	

#### **ASSISTS PER GAME**

l	1	6.91	Rodney Woods	525 AST	76 GP	1972-75
l	2	6.56	Johnny Darden	715 AST	109 GP	1975-79
l	3	5.29	Zakai Zeigler	688 AST	130 GP	2021-25
l	4	5.11	LaMarcus Golden	291 AST	57 GP	1992-94
l	5	4.85	C.J. Watson	577 AST	119 GP :	2002-06

# ASSIST/TURNOVER RATIO (min. 2.0 APG & 40 GP)

- 1	2.70 Jordan Bone	405/150	95 GP	2016-19
2	2.35 Zakai Zeigler	688/293	130 GP	2021-25
3	2.20 Jon Higgins	352/160	124 GP	1999-03
4	2.144 Dane Bradshaw	386/180	124 GP	2003-07
5	2.142 Bobby Maze	227/106	71 GP	2008-10

#### **STEALS**

1	239	Zakai Zeigler	130 GP	2021-25
2	212	Santiago Vescovi	149 GP	2019-24
3	211	Vincent Yarbrough	127 GP	1998-02
4	198	C.J. Watson	119 GP	2002-06

#### STEALS PER GAME

1	2.42	LaMarcus Golden	138 STL	57 GP	1992-94
2	2.18	Kennedy Chandler	r 74 STL	34 GP	2021-22
3	2.09	Clarence Swearenger	121 STL	58 GP	1987-89
4	1.84	Zakai Zeigler	239 STL	130 GP	2021-25
5	1.66	C.J. Watson	198 STL	119 GP	2002-06

#### POINTS/ASSISTS DOUBLE-DOUBLES

		,		
1	11	Zakai Zeigler	129 GP	2021-25
2	5	Rodney Woods	76 GP	1972-75
3	3	Jordan Bone	95 GP	2016-19
	3	Tyrone Beaman	121 GP	1980-84
5	2	Kennedy Chandler	34 GP	2021-22
	2	Tony Harris	121 GP	1997-01
	2	Fred Jenkins	110 GP	1983-87
	2	Johnny Darden	109 GP	1975-79
7.		-1 1!41		

Zeigler also has one with points and rebounds. He is among 35 all-time Vols with 12-plus double-doubles.

128 GP

2004-08

# **3-POINTERS MADE**1 431 Chris Lofton

 6 <b>7</b> 8 9 10	231 <b>218</b> 209 196 186	Brandon Wharton <b>Zakai Zeigler</b> Jon Higgins Josiah-Jordan James Jordan Bowden	115 GP <b>130 GP</b> 124 GP 144 GP 132 GP	1995-99 <b>2021-25</b> 1999-03 2019-24 2016-20
3-I	POINT	ATTEMPTS		
1	1,021	Chris Lofton	128 GP	2004-08
	C 01		10C CD	2004.00
4	681	JaJuan Smith	126 GP	2004-08
5	665	Tony Harris	121 GP	1997-01
6	656	Zakai Zeigler	130 GP	2021-25
7	597	Josiah-Jordan James	144 GP	2019-24
8	578	Brandon Wharton	115 GP	1995-99

# VICTORIES (only includes years/semesters in which player was eligible and did not have a predetermined redshirt)

1	135	John Fulkerson	2016-22
 5		Quinn Cannington Wayne Chism	2006-10 2006-10
7	103	Jahmai Mashack	2021-25
	103	Zakai Zeigler	2021-25
9	99	Steven Pearl	2007-11
	99	Brian Williams	2007-11

The record for a four-year player is 104 victories.

Zakai Zeigler is No. 20 on UT's career scoring list with 1,443 points. He 78 behind No. 19 Jordan McRae (1,521 from 2010-24).

#### **GREAT GROUP**

 There are two different multi-faceted career achievements for which Zakai Zeigler is among only five players in program history to meet each threshhold. The full lists for each group are below.

#### **1,000 POINTS & 400 ASSISTS**

Zakai Zeigler	2021-pres.	1,443pts	688asi
Santaigo Vescovi	2019-24	1,540pts	453ast
C.J. Watson	2002-06	1,424pts	577ast
Tony Harris	1997-01	1,588pts	509ast
Allan Houston	1989-93	2,801pts	460ast

#### 1,000 POINTS, 300 ASSISTS & 150 STEALS

Zakai Zeigler	2021-pres.	1,443pts	688ast	239stl
Santaigo Vescovi	2019-24	1,540pts	453ast	212stl
C.J. Watson	2002-06	1,424pts	577ast	198stl
Brandon Wharton	1995-99	1,651pts	315ast	150stl
Fred Jenkins	1983-87	1,139pts	388ast	183stl

- The only players on both lists—those possessing 1,000 points, 400 assists and 150 steals—are Zakai Zeigler, Santiago Vescovi and C.J. Watson. Zeigler reached that mark in his third season, while Vescovi did so in his fifth and Watson in his fourth.
- Zeigler is the only player in Tennessee history with 1,200 points, 500 assists and 200 steals.
- In addition, Zeigler is one of just seven Volunteers to amass 1,000 points, 300 rebounds and 300 assists.

#### **ACTIVE NCAA/SEC RANKINGS**

- Zakai Zeigler, a true senior, is top-20 among active DI players, through 3/5/25, in five categories, including top-13 in four. All are listed below, along with his SEC ranking, which is top-two in each.
  - 9. Assist/Turnover Ratio (2.348) | 2nd in SEC
  - 11. Total Steals (239) | 2nd in SEC
  - 11. Total Assists (688) | 2nd in SEC
  - 13. Assists Per Game (5.29) | 1st in SEC
  - 20. Steals Per Game (1.84) | 2nd in SEC
- The only SEC player above Zeigler in both assist/ turnover ratio and total assists is Vanderbilt's A.J. Hoggard, a fifth-year who checks in with 2.350 and 745 marks, respectively.
- The lone SEC competitor above Zeigler in total steals is also a fifth-year, Mississippi State's Cameron Matthews with 266.
- Vanderbilt's Chris Mañon, also a fifth-year, is the lone individual from the SEC above Zeigler in steals average, as he owns a 1.98 ledger.

#### MAJOR MERITS IN 2023-24

- In 2023-24, Zakai Zeigler won SEC Defensive Player of the Year honors, becoming third the individual under 6-foot to do so, joining LSU's Tremont Waters (2018-19) and Kentucky's Tyler Ulis (2015-16).
- Zeigler also earned SEC All-Defensive Team status for the third straight year, becoming the fourth player in league history to do so. The others are Ole Miss' Reginald Buckner (2010-13), Vanderbilt's Jeffrey Taylor (2009-12) and Mississippi State's Jarvis Varnado (2007-10).
- En route to leading the SEC in assists average for the second year in a row—he is just the 10th player in league history to do so, including the second Volunteer—Zeigler was named First Team All-SEC by the league's coaches and Second Team All-SEC by the Associated Press. It marked the second straight year Zeigler garnered those exact distinctions.
- Also for the second year in a row, Zeigler was among 10 select semifinalists for the Naismith Defensive Player of the Year and among 25 Lefty Driesell Defensive Player of the Year finalists.
- Finally, Zeigler was named to the NCAA Midwest Region All-Tournament Team after helping UT to its second Elite Eight bid. He is one of five players in UT history to receive NCAA All-Tournament plaudits.

### **UT SINGLE-SEASON LEADEROBARDS**

ASSISTS						
1.	Rodney Woods	227	1974-75	26 GP		
2.	Johnny Darden	221	1976-77	27 GP		
3.	Zakai Zeigler	218	2023-24	36 GP		
4.	Zakai Zeigler	216	2024-25	29 GP		
5.	Jordan Bone	215	2018-19	37 GP		

#### **ASSISTS PER GAME**

1.	Rodney Woods	8.73	1974-75	227 AST	26 GP
2.	Johnny Darden	8.35	1977-78	192 AST	23 GP
3.	Johnny Darden	8.19	1976-77	221 AST	27 GP
4.	Zakai Zeigler	7.45	2024-25	216 AST	29 GP
5.	Lamonte' Turner	7.09	2019-20	78 AST	11 GP

#### **3-POINT FIELD GOALS MADE**

1.	Chris Lofton	118	2007-08	36 GP
2.	Chris Lofton	114	2005-06	30 GP
3.	Chris Lofton	106	2006-07	31 GP
4.	Chaz Lanier	102	2024-25	30 GP
	Santiago Vescovi	102	2021-22	35 GP
	Santiago vescovi	102	2021 22	33 01
6.	Allan Houston	99	1990-91	34 GP

#### **3-POINT FIELD GOALS MADE PER GAME**

1.	Chris Lofton	3.80	2005-06	114 3PM	30 GP
2.	Chris Lofton	3.42	2006-07	106 3PM	31 GP
3.	Chaz Lanier	3.40	2024-25	102 3PM	30 GP
4.	Chris Lofton	3.28	2007-08	118 3PM	36 GP
5.	Chris Lofton	3.00	2004-05	91 3PM	31 GP
6.	Santiago Vescov	i 2.914	2021-22	102 3PM	35 GP
7.	Allan Houston	2.912	1990-91	99 3PM	34 GP

#### **3-POINT FIELD GOALS ATTEMPTED**

1.	Chris Lofton	307	2007-08	36 GP		
2.	Chris Lofton	261	2005-06	30 GP		
3.	Santiago Vescovi	253	2021-22	35 GP		
	Chris Lofton	253	2006-07	31 GP		
5.	Chaz Lanier	251	2024-25	30 GP		
6.	Santiago Vescovi	246	2022-23	33 GP		
7.	JaJuan Smith	243	2007-08	36 GP		
ST	STEALS					
1	La Mararia Calalan	70	1007.04	27.00		

STI	EALS			
1.	LaMarcus Golden	78	1993-94	27 GP
8.	lan Lockhart	64	1989-90	30 GP
9.	Zakai Zeigler	62	2023-24	36 GP
10.	JaJuan Smith	61	2007-08	36 GP
11.	Santiago Vescovi	60	2022-23	33 GP
	Zakai Zeigler	60	2021-22	35 GP
	Chris Lofton	60	2005-06	30 GP
	LaMarcus Golden	60	1992-93	30 GP
15.	Zakai Zeigler	59	2022-23	30 GP
	Santiago Vescovi	59	2021-22	35 GP
	C.J. Watson	59	2005-06	30 GP
16.	Zakai Zeigler	58	2024-25	29 GP

#### **BLOCKED SHOTS**

1.	Yves Pons	73	2019-20	31 GP
	C.J. Black	73	1997-98	29 GP
6.	Doug Roth	60	1988-089	30 GP
7.	Kyle Alexander	57	2017-18	34 GP
8.	Grant Williams	55	2018-19	37 GP
	C.J. Black	55	1999-00	32 GP
10.	Felix Okpara	54	2024-25	30 GP
	Armani Moore	54	2015-16	33 GP

#### **BLOCKED SHOTS PER GAME**

1.	C.J. Black	2.52	1997-98	73 BLK	29 GP
 5.	Jonas Aidoo	1.833	2023-24	66 BLK	36 GP
6.	Dyron Nix	1.828	1986-87	53 BLK	29 GP
7.	Reggie Johnson	1.815	1977-78	49 BLK	27 GP
8.	Yves Pons	1.808	2020-21	47 BLK	26 GP
9.	Felix Okpara	1.80	2024-25	54 BLK	30 GP
10.	Marcus Haislip	1.76	2001-02	44 BLK	25 GP

### **SEC ALL-TIME LEADERBOARDS**

#### **CAREER ASSISTS**

1.	Sean Tuohy	Ole Miss	830	1978-82
2.	Kareem Reid	Arkansas	749	1995-99
3.	Johnny Darden	Tennessee	715	1975-79
4.	Zakai Zeigler	Tennessee	688	2021-25
5.	Terry Coner	Alabama	664	1983-87
6.	Sahvir Wheeler	GA/UK	656	2019-23
7.	Dirk Minniefield	Kentucky	646	1979-83
8,	Kenny Higgs	LSU	645	1974-78
9.	Alex Caruso	Texas A&M	644	2012-16
10.	Ethan Martin	LSU	638	1977-81

#### CARFER STEALS

CA	KEEK SIEALS			
1.	Clarence Ceasar	LSU	310	1991-95
2.	Ethan Martin	LSU	279	1977-81
3.	Devan Downey	So. Carolina	277	2007-10
4.	Alex Caruso	Texas A&M	272	2012-16
	Chuck Eidson	So. Carolina	272	1999-03
6.	Cameron Matthews	Miss. State	266	2020-25
7.	Trevor Releford	Alabama	263	2010-14
8.	Sundiata Gaines	Georgia	259	2004-08
9.	Kareem Reid	Arkansas	251	1995-99
10.	Torris Bright	LSU	245	1999-03
11.	Zakai Zeigler	Tennessee	239	2021-25
12.	Wayne Turner	Kentucky	238	1995-99

<sup>\* =</sup> includes extra COVID year (five seasons)

#### **UNCOMMON OUTINGS**

- Igor Miličić Jr., has three outings this season with at least 19 points, nine rebounds and four assists. He is one of just five SEC players in the last 15 years (2010-25) to hit that mark at least thrice in a single campaign. The others are LSU's Ben Simmons (10 in 2015-16), Auburn's Johni Broome (eight in 2024-25), Tennessee's Grant Williams (four in 2018-19) and Texas A&M's Tyrece Radford (four in 2023-24).
- Felix Okpara has twice made six-plus field goals without a miss this season. He is 13th SEC player, including the lone Vol, over the last 20 years (2005-25) to do that mutliple times in a single campaign.
- Chaz Lanier had 30 points on 8-of-13 3-point shooting and five rebounds in the win at #7 Texas A&M (2/22/25). He is the only SEC player in the last 20 seasons (2005-25) with 30 points in an AP top-10 league road win, while only Kentucky's Kevin Knox (1/27/18 at #7 West Virginia) even did so in non-conference play. He is also one of three DI players in that time with 30 points, eight made 3-pointers and five rebounds on the road versus an AP top-10 foe, including the second in regulation. The others are Oklahoma's Buddy Hield (3OT game on 1/4/16 at #1 Kansas) and Connecticut's A.J. Price (2/25/09 at #8 Marquette).

#### QUITE THE CAMPAIGN

- Tennessee's eight AP top-25 wins this season are the most in program history, eclipsing the seven it had in both 2023-24 and 2021-22. It has now notched at least seven such victories in three of the last four years after never previously doing so.
- The Volunteers have six AP top-15 triumphs this year, matching 2021-22 for the most in school history.
   They won five such games in 2022-23, giving them five-plus in three of the last four campaigns after never before hitting that mark.
- This is the fifth time in program history, including the third in Rick Barnes' tenure, Tennessee has recorded at least three AP top-seven victories in a single season. It won four in both 2021-22 and 1976-77, as well as three apiece in 2018-19 and 2009-10.

#### DOUBLE DIGITS (AND MORE) YET AGAIN

- Tennessee has double-figure SEC victories this year, its fifth straight season reaching that mark. This is the third such streak in program history.
- The Volunteers accumulated 10-plus SEC wins five consecutive seasons in a row from 2005-06 to 2009-10 and for 13 years in a row from 1964-65 to 1976-77.
- UT has also reached 11 SEC triumphs for the fourth year in a row. This is also the third streak of that variety in program history.
- The Vols won 11-plus SEC games four seasons in a row from 1978-79 to 1982-83 and for seven straight campaigns from 1970-71 to 1976-77.

#### **BUZZER BEATERS**

- Tennessee has two buzzer-beating wins at 0:00 this season after not recording one since 11/30/19, a Lamonte' Turner 3-pointer in a 72-69 decision against VCU in Niceville. Fla.
- The first one this season came 12/14/24 in a 66-64 road win at Illinois. After the Fighting Illini split a pair of free throws with 5.7 seconds left, Jordan Gainey inbounded to Igor Miličić Jr., who gave it back to him. Gainey dribbled down the middle of the floor, cut left just before the 3-point line, drove in, switched the ball to his right hand, laid it off the glass and in for the win.
- Jahmai Mashack, in a 79-76 victory against #6 Alabama, posted the Volunteers' first home buzzerbeating triumph since a 75-74 win versus Miami (OH) on 11/17/97, over 27 years ago. Down four with under 31 seconds left, Chaz Lanier made a shot, got fouled, missed the free throw and Mashack drew a foul on the rebound. He then hit two free throws to tie it. Mashack forced a jump-ball at the other end with 3.8 seconds left and the Volunteers then drew a five-second call. Zakai Zeigler inbounded to Mashack, who dribbled up the floor, stopped about 35 feet out and hit the game-winning shot.

#### ANALYTICALLY AWESOME

- Two major analytical websites, KenPom.com and EvanMiya.com, rank **Zakai Zeigler** as one of the 10 best players in the country.
- Zeigler has ranked as high as eighth in KenPom. com's national player of the year standings and currently sits ninth. The list, based off kPOY rating, is as follows

us 10110 ws			
NAME	kPOY	CONF.	SCHOOL
Cooper Flagg	2.905	ACC	Duke
2. Johni Broome	2.322	SEC	Auburn
3. Hunter Dickinson	1.509	Big 12	Kansas
4. Braden Smith	1.449	Big Ten	Purdue
5. Kam Jones	1.432	Big East	Marquette
6. Mark Sears	1.415	SEC	Alabama
7. Walter Clayton Jr.	1.383	SEC	Florida
8. J.T. Toppin	1.377	Big 12	Texas Tech
9. Zakai Zeigler	1.350	SEC	Tennessee
10. John Tonje	1.345	Big Ten	Wisconsin

 Zeigler was third in EvanMiya.com's national player ratings through Feb. 22 and currently ranks No. 10. The list, based off Baysien Performance Rating (BPR), is as follows...

	NAME	BPR	CONF.	SCHOOL
1.	Cooper Flagg	10.76	ACC	Duke
2.	Johni Broome	9.86	SEC	Auburn
3.	Joseph Tugler	8.50	Big 12	Houston
4.	Kon Knueppel	8.34	ACC	Duke
5.	Kam Jones	8.21	Big East	Marquette
6.	Anthony Robinson II	7.97	SEC	Missouri
7.	Thomas Haugh	7.81	SEC	Florida
8.	Braden Smith	7.81	Big Ten	Purdue
9.	Braden Huff	7.78	WCC	Gonzaga
10	.Zakai Zeigler	7.73	SEC	Tennessee

#### TIPPED OFF AS 2024-25 A TOP-15 TEAM

- Tennessee entered 2024-25 as a consensus preseason top-15 team. It was sixth via BartTorvik. com, eighth via CBSSports.com, No. 10 via The Athletic and No. 11 via Blue Ribbon Yearbook and FOXSports.com. It was No. 12 via the AP Poll, Coaches Poll, EvanMiya.com, Haslametrics.com and Sl.com, plus No. 13 via KenPom.com and ESPN.com.
- Since the Coaches Poll started in 1991-92, this was the 10th time UT opened top-15 in both that and the AP Poll, including the fifth under **Rick Barnes** and third in a row. The others were 2023-24 (#9/10), 2022-23 (#11/11), 2020-21 (#12/14), 2018-19 (#6/6), 2009-10 (#10/11), 2008-09 (#14/13), 2007-08 (#7/7), 2000-01 (#9/8) and 1998-99 (#9/9).
- UT's No. 12 spot in the preseason AP Poll tied 2020-21 for the ninth-highest such mark in program history. This ws also the fifth consecutive year Tennessee was in the preseason AP Poll, tying its longest mark ever, set 2006-07 to 2010-11. All five seasons have featured a top-20 placement—four in the top 12—good for UT's first such streak ever.
- UT was in the preseason Coaches Poll for the seventh straight year, dating to 2018-19. That extended a program record, as the prior mark was five (2006-07 to 2010-11). The Vols have claimed a top-20 spot in six of the seven years, placing top-12 four times.

#### 2023-24 CONFERENCE CROWN

- The Volunteers sealed the 2023-24 outright SEC regular season crown with a 66-59 victory at #17/16 South Carolina on 3/6/24 in the second-to-last game of the conference slate.
- The decision marked Tennessee's third straight AP top-25 win in as many outings, a first in program history, and all were over top-20 foes. It also gave UT road victories over AP top-25 teams in back-toback games for the first time.
- The triumph handed Tennessee its 11th SEC regular season title (first since 2017-18) and sixth outright (first since 2007-08). In total, it marked the 13th season in which UT won a league title, as it twice claimed the SEC Tournament crown (1978-79 and 2021-22) after not placing first in the regular season.
- The Volunteers have now earned at least one of the SEC crowns—regular season or tournament—in three of the last eight seasons (2017-18, 2021-22 and 2023-24), all under Rick Barnes, after notching two in the prior 35 campaigns (1982-2017).
- In that eight-year span, only Tennessee, Alabama and Auburn have at least two SEC regular season titles and/or three-plus SEC championships.

#### 2023-24 ELITE EIGHT

- Second-seeded UT reached the Elite Eight in 2024, the second such trip in program history (2010).
- The Vols beat No. 15-seeded Saint Peter's, 83-49, in the Round of 64. They then earned a 62-58 win over seventh-seeded Texas, where Rick Barnes coached from 1998-2015, in the Round of 32. Both games took place at the Spectrum Center in Charlotte, N.C.
- Tennessee knocked off third-seeded and No. 11-ranked Creighton, 82-75, in the Sweet 16 at Little Caesars Arena in Detroit despite five-year starter Santiago Vescovi missing the game with an illness.
- Dalton Knecht set a UT record in NCAA Tournament play with 37 points in the Elite Eight against topseeded, third-ranked Purdue, but Tennessee fell just short, 72-66, in Detroit.

#### **VARIETY OF VICTORIES IN 2023-24**

- The Vols posted 27 wins last year, their fifth time ever hitting that mark. Three of those campaigns have come in the last six seasons under Rick Barnes.
- Tennessee had 24 regular season triumphs, tying 1999-2000 for the third-most in program history.
   Two of UT's top four marks ever are under Barnes.
- The Vols had with eight true road wins, matching 2017-18 and 1999-2000 for their second-most ever.
- UT's 14 SEC victories put them in a five-way tie for

- their fourth-highest total ever.
- With seven AP top-25 wins, UT tied its record set in 2021-22. The Vols have won six-plus such games in three straight years after doing so thrice before.
- UT had four AP top-15 victories, tying its third-most ever. It was the third straight year the Vols logged at least four after doing so just once previously.

#### **CULTURE WINS**

- Tennessee athletic trainer Chad Newman is in his 29th year with the men's basketball program. His daughter, Natalie Newman, was the lead in the play, "Mary Poppins," at Bearden High School.
- Twelve Vols, Rick Barnes, several staffers and VFL John Fulkerson (2016-22) attended opening night (11/14/24). The team presented Natalie with flowers.

#### **FAMILY TIES**

 The Tennessee women's basketball team signed five top-60 recruits in the class of 2025, including Lauren Hurst. The four-star forward is the younger sister of UT men's basketball player Grant Hurst.

#### WELCOME TO ROCKY TOP

- Tennessee inked two consensus four-star, top-105 recruits on 11/13/24 to open the early signing period.
- DeWayne Brown II is a 6-9 forward out of Hoover, Ala. He has led Hoover High School to three straight 7A state crowns (2022-23, 2023-24, 2024-25), winning MVP of the state tournament in 2023-24.
- Amari Evans is a 6-5 guard from Pittsburgh, Pa., who attends Overtime Elite in Atlanta. The two-time OTE Defensive Player of the Year (2023-24, 2024-25) helped City Reapers win the 2023-24 OTE title.

#### **BRINGING IN BURGER BOYS**

- For the first time since 2018-19, Tennessee does not have a McDonald's All-American on its roster.
- Rick Barnes signed at least one each year from 2019-22 after UT had two total in the prior 20 years (1999-2018) and eight ever. Three of four were oneand-done NBA draftees, with two going first-round.
- Barnes has coached 20 McDonald's All-Americans in his career, signing 19 out of high school.

#### KD'S COACH

- Rick Barnes is one of only four active college head coaches who has developed an NBA MVP, as Kevin Durant, his Texas protégée, won it in 2014. He is joined by Arkansas' John Calipari (Derrick Rose [Memphis], 2011), Kansas' Bill Self (Joel Embid), 2023) and Santa Clara's Herb Sendek (James Harden [Arizona State], 2018), the latter of whom was Barnes' assistant at Providence in 1988-89.
- Barnes and Missouri State's Cuonzo Martin are the only active DI coaches who have coached an NBA Finals MVP. Barnes coached Durant (2017, 2018) at Texas, while Martin coached Jaylen Brown (2024) at Cal. Martin served as UT's head coach from 2011-14.
- The only active DI head coaches who have coached an NBA All-Star Game MVP are Barnes and Arkansas' John Calipari. Durant (2012, 2019) played for Barnes at Texas, while Anthony Davis (2017) played for Calipari at Kentucky.
- Barnes and Calipari are the only active DI coaches who had multiple players win medals at the Paris 2024 Olympics. Durant won gold with the USA and Uroš Plavšić claimed bronze with Serbia, becoming the third men's basketball medalist in UT history. For Calipari, a trio of ex-Kentucky players won gold with the USA: Davis, Bam Adebayo and Devin Booker.

#### PRO PRODUCER

 Ten players whom Rick Barnes coached in college are active in the NBA in 2024-25: Kevin Durant (Suns), Keon Johnson (Nets), Cory Joseph (Magic), Dalton Knecht (Lakers), Julian Phillips (Bulls), Jaden Springer (Jazz), Tristan Thompson (Cavaliers), P.J. Tucker (Clippers), Myles Turner (Pacers) and Grant **Williams** (Hornets). Eight of them were first-round picks, with two top-five selections.

#### MR. MASHACK

- Jahmai Mashack is the chair of the 2024-25 SEC Men's Basketball Leadership Council, as voted by his peers. This is Mashack's third straight year on the committee. He served as the vice chair in 2023-24.
- Mashack, for the second year in a row, is the SEC's rep on the NCAA MBB Oversight Committee (MBOC) Student-Athlete Engagement Group.
- In 2023-24 and 2024-25, Mashack made the SEC Community Service Team. In Tennessee, he works with Second Harvest to address the food scarcity crisis, personally providing food to over 3,500 people and aiding in raising over \$1 million. In his native Los Angeles area, Mashack and his family regularly feed members of the homeless community.
- On 11/21/24, Mashack set up a virtual food drive for Second Harvest with the goal of raising \$2,000 to feed 30 families during the holiday season. The goal was surpassed within hours eventually closed at \$14,700. On 12/18/24, Mashack helped distribute the food from the money raised, providing 398 households with a total of 21,335 pounds of food.
- On 3/3/25, Mashack set up another Second Harvest virtual food drive with the goal of raising \$7,900, for the 79 points scored in UT's win over Alabama. In under 48 hours, it already generated over \$38,000.
- Mashack is part of both V.O.I.C.E., a black studentathlete council for community service, and FCA, through which he speaks at schools and churches.
- Mashack was in the VOLeaders Academy in 2022-23. That program ended with a service and cultural emersion trip to the Philippines in July 2023.
- Last offseason, Mashack displayed his work ethic on the court, as he made 30,000 jump-shots from May-August 2024. Assistant coach Lucas Campbell gave him a 30K cake when he hit that mark.

#### RAISING MONEY FOR MONEY

- Montana guard Money Williams scored 30 points at UT on 11/13/24, becoming the third visitor to do so in Rick Barnes' tenure.
- After the game, Knoxville News Sentinel writer Mike Wilson tweeted a GoFundMe link set up by Williams and his family to raise money after the tragic passing of both his parents in under a year.
- At the time of the tweet, the fundraiser had approximately \$72,000. Once Vol Nation saw it, hundreds began to donate, as did fans of other teams such as Oregon, a recent Montana opponent.
- Five days after Wilson's tweet, the total was almost \$132,000, largely due to the kindness of UT fans.

#### **ACADEMIC ACCOLADES**

- In each of the last three years, Tennessee has earned the NABC's Team Academic Excellence Award (3.0+ GPA). UT had a 3.28 mark in 2021-22, a 3.33 ledger in 2022-23 and a 3.32 GPA in 2023-24.
- The Volunteers have also posted a perfect 1000 multi-year APR in each of the last three years.
- Six Vols made the NABC Honors Court in 2023-24, including Grant Hurst and Jahmai Mashack. Eight UT players were on the 2023-24 SEC Winter Honor Roll, including Hurst, Mashack and Zakai Zeigler.
- During the 2024 fall semester, UT posted a 3.50 GPA, its best number ever in a single semester. It broke the mark set just one year prior when the Volunteers had a 3.39 GPA in the 2023 fall semester.

#### CON"GRAD"ULATIONS

- Jordan Gainey (communication studies) and Jahmai Mashack (psychology with sociology minor) earned bachelor's degrees from UT in December 2024.
- The Volunteers now have four graduates on their roster, as Darlinstone Dubar (liberal arts) and Chaz Lanier (sport management) graduated from Hofstra and North Florida, respectively, in May 2024.Hil int

### NON-CONFERENCE GAME-BY-GAME TIDBITS (NOTES ACCURATE AS OF DATE OF GAME)

#### STRONG START

- The Volunteers defeated Gardner-Webb (11/4/24) to begin the season, improving to 35-3 (.921) all-time in home openers at Food City Center, dating to its opening in 1987-88. They are 32-1 (.970) in their last 33 such games and 9-1 (.900) under Barnes.
- Tennessee has won its last four season openers by a combined 114 points, an average of 28.5 per game.

#### CONTAINED THE CARDINALS

- The Volunteers improved to 6-2 in their last eight road openers with a wire-to-wire 77-55 triumph at Louisville (11/14/24). UT started 10-of-16 from 3-point range and finished 10-of-19. The Cardinals shot 16-of-60 (26.7 percent) overall, the eighth-lowest mark by a UT foe in **Rick Barnes**' tenure, including 10-of-39 (25.6 percent) from deep.
- The victory was the program's third by 20-plus in a non-conference road game over the past 49 seasons, joining a 68-45 decision at lowa State (1/27/18) and a 76-50 win at Pittsburgh (12/4/99).

#### 60/40/80

• In a victory over Montana (11/13/24), Tennessee shot 60.8 percent (31-of-51) from the floor, 42.9 percent (9-of-21) beyond the arc and 84.0 percent (21-of-25) at the line. It marked first time the Volunteers had a 60/40/80 shooting line with five-plus makes in each area over the last 20 seasons (2005-25).

#### CENTURY MARK AND MUCH MORE

- In its 103-68 win over Austin Peay (11/17/24), UT tied its second-highest point total under **Rick Barnes**.
- The Volunteers had six double-digit scorers for the first time since 12/4/22, including five with 12-plus for the first time since 2/1/22.
- Igor Miličić Jr., became the third Volunteer in the last 20 seasons (2005-25) with 23 points, nine rebounds, four assists and two blocks in a game, joining Admiral Schofield (1/29/19) and Grant Williams (11/21/18), both in 2018-19.
- Zakai Zeigler became the second Vol in those same 20 years to notch 19 points, eight rebounds, three rebounds, one steal and one block, alongside Trae Golden (11/11/11). Zeigler, who became the fifth Vol to eclipse 500 career assists in the win, shot 7-of-8 from the field, making him the first UT guard to shoot 85.0 percent on at least eight attempts since Admiral Schofield (12/29/18).
- Tennessee opened 18-of-21 from the field and finished the first half 19-of-27 (70.4 percent), its first time eclipsing 70.0 percent in a session since 1/3/23
- The Vols had 10 blocks and 10 steals in the win, their third time doing so in the last 20 seasons (2005-25).

#### VICTORY OVER VIRGINIA

 Tennessee won, 64-42,against Virginia (11/21/24) in the Baha Mar Championship opener. It marked the 20th time UT has held its foe to 45 or fewer points under Rick Barnes, including the ninth time versus a Power Six foe. The 42 points tied for the eighthfewest by a UT foe in the Barnes era, matching the second-lowest point total by a Power Six team.

#### **BAYLOR BEATDOWN**

- The Volunteers earned a 77-62 triumph over #13/14 Baylor (11/22/24) to win the Baha Mar Championship, its 15th non-home in-season tournament crown. The victory was Tennessee's fourth by 15-plus against an AP top-15 foe under Rick Barnes.
- UT raced out to a 42-14 advantage and led 47-20 at halftime behind 25 points from Chaz Lanier, who was then 7-of-8 from deep. The 25 points were two shy of the most in a half by a Vol in Barnes' tenure, while the seven 3-pointers (his final total) matched the fifth-most ever by a UT player in a game.

#### HISTORIC HAPPENINGS

- Tennessee won by 43 points, 78-35, against UT Martin (11/27/24) to cap the opening month.
- UT Martin's 35 points set a record for the fewest scored by a Tennessee opponent in the shot-clock era (since 1985-86). It was the lowest total by a UT foe since 12/15/73 when Temple scored just six points against the Volunteers.
- Only four prior times in the shot-clock era has Tennessee allowed below 40 points in a contest: 36 versus UNC Greensboro (12/11/21), 38 versus Appalachian State (12/15/20), 38 versus Vanderbilt (3/1/14) and 37 at Georgetown (11/30/12).
- The Skyhawks' 35 points marked the fewest ever in the 38-year history of Food City Center, breaking the record of 36 by UNC Greensboro on 12/11/21. Their 22.6 percent (12-of-53) field-goal clip finished just shy of the lowest mark by a DI team in the venue, as Morehead State put up a 22.1 percent (15of-68) ledger on 12/7/94. The 12 field goals tied for the second-fewest allowed in arena history, trailing only the 11 by Vanderbilt on 3/1/14.
- The victory was UT's 26th by 40-plus in the shotclock era, including its 22nd versus a DI team and its 14th in **Rick Barnes**' 10-year tenure (13th versus DI).
- It marked the third time UT has held its foe under 23.0 percent shooting under Barnes after doing so once in the prior 10 years.

#### CHALLENGE ACCEPTED

- The Volunteers claimed a 96-70 victory over Syracuse (12/3/24) in the SEC/ACC Challenge, leading by as many as 32 points and never trailing after facing an early 2-0 deficit in a sold-out arena.
- Playing its 600th all-time game at Food City Center, which opened in 1987-88, Tennessee moved to 458-142 (.763) in the venue. It also logged its first sellout of the season and 46th all-time, including its 43rd since the 2007-08 capacity reduction.
- Facing a school from his home state, Zakai Zeigler moved into the top 10 on Tennessee's all-time made 3-pointers list and into the top three on the career steals leaderboard.
- The SEC went on to win the Challange, 14-2, including claiming each of the first nine games.

#### **PROGRAM FIRSTS**

- Tennessee earned its first Jimmy V Classic victory with a 75-62 decision over Miami (12/10/24) at Madison Square Garden, improving to 8-12 (7-9 in neutral-site matchups) at the famed arena.
- The Volunteers took the floor as the No. 1 team in the AP Poll. It marked their first time doing so in a non-conference game before the start of SEC play, as well as their first time doing so at a neutral site.
- Playing approximately 38 miles from his hometown,
   Zakai Zeigler recorded his ninth-career double-double with 13 points and a game-best 10 assists.

#### **BUZZER-BEATER IN CHAMPAIGN**

- Playing a non-conference true road game as the No. 1 team in the AP Poll for the first time ever, the Volunteers notched a 66-64 decision at Illinois (12/14/24). Jordan Gainey dropped in a coast-tocoast driving layup as time expired to give his team the win after Illinois tied it with 5.7 ticks left.
- Tennessee's most recent buzzer-beating victory was on 11/30/19 against VCU in the Emerald Coast Classic in Niceville, Fla., off a corner 3-pointer by Lamonte' Turner for a 72-69 triumph.
- Gainey tallied 23 points to set a new high as a Vol and lead Tennessee in scoring for the first time. He had 18 points in just the final 14 minutes.
- Zakai Zeigler and Chaz Lanier each fouled out in under 26 minutes of action and Gainey played point guard for nearly 14 minutes during a second half in

- which Tennessee had zero turnovers. It marked the third time—first in a true road game—in **Rick Barnes**' tenure UT played a full half with no giveaways.
- The Volunteers limited the Fighting Illini to 15-of-51 (29.4 percent) shooting, conceding just 34 points from the floor and only 12 from beyond the arc, where Illinois went 4-of-23 (17.4 percent).
- Tennessee (20-of-28) and Illinois (30-of-36) combined to shoot 50-of-64 at the line in the game, including 34-of-45 in the first half alone.
- After trailing by no more than three points and for a total of just 6:38 in its first nine games, the Volunteers faced an 8-0 deficit to start the game and trailed by six with under 10 minutes to go. They were behind for 23:49, but clawed back to win.

#### WIN OVER WESTERN CAROLINA

- The Volunteers moved to 11-0 for the fourth time ever with a 48-point triumph, 84-36, over Western Carolina (12/17/24). After facing a 9-3 deficit to begin the game, they outscored the Catamounts by 54 in the final 36-plus minutes.
- The 48-point win marked the seventh-largest margin of victory for UT in the last 50 seasons (1975-2025), inclduing the sixth-largest against a DI team and third-largest of the last 15 years (2010-25).
- Western Carolina's 36 points tied for the secondfewest by a Tennessee foe in the last 50 years (1975-2025). It marked the second time in three weeks UT held its opponent to three-dozen or fewer points (35 on 11/27/24 against UT Martin) after doing so just once the rest of that 50-year stretch (36 on 12/11/21 versus UNC Greensboro).
- The Catamounts, who shot just 13.5 percent (5-of-37) in the first half and did not make a 2-pointer (0-of-9), finished the night with a 21.9 percent (14-of-64) ledger. It marked the second-lowest clip by a Tennessee opponent in the last 20 seasons (2005-25) behind only the 20.9 percent (14-of-67) tally by Lenoir-Rhyne, a Dll school, on 11/6/18. UT forced 16 consecutive missed field goals and did not allow a point for 10:20.
- Tennessee had 17 steals, matching its top figure in the last 15 years (2010-25). It recorded that mark on 1/5/22 in an overtime game against Ole Miss and on 11/7/22 versus Tennessee Tech.
- Jordan Gainey (five), Jahmai Mashack (five) and Chaz Lanier (four) became the first Tennessee trio with four-plus steals in a game since 11/27/07 against North Carolina A&T. Gainey tied a career high, while Mashack set a new top mark.
- Zakai Zeigler had a career-high 10 rebounds, all in the first half, to go with 10 points and nine assists. He finished one assist shy of UT's second triple-double.

#### MAKE IT A DOZEN

- Tennessee improved to 12-0 for the third time ever and first in 102 seasons with an 84-68 victory against Middle Tennessee State (12/23/24).
- After trailing at halftime for the first time all season, 40-34, UT outscored the Blue Raiders by 24 points and doubled them up. 48-24, after the break.
- Zakai Zeigler recorded 17 points and a career-high 15 assists to give him back-to-back double-doubles for the first as a collegian. He tied for the fifth-most single-game assists ever by a Volunteer, notched the pomark by a UT player since 2/28/87 and became the third SEC competitor in the last 20 seasons (2005-25) with a 15-point, 15-assist showing.

#### NON-CON SWEEP

- Tennessee ended non-conference play 13-0 after a 67-52 wire-to-wire win over Norfolk State (12/31/24), its fifth such perfect mark in the SEC era.
- Cade Phillips set a career high with five blocks, while Chaz Lanier shot 6-of-16 from deep to tie for the fourth-most 3-point attempts in UT history.

### SEC GAME-BY-GAME TIDBITS (NOTES ACCURATE AS OF DATE OF GAME)

#### **OUTSTANDING OPENING ACT**

- Tennessee moved to 6-4 in SEC openers, including 3-1 at home, in Rick Barnes' tenure with a dominant 76-52 triumph over No. 23/RV Arkansas (1/4/25) in front of a sold-out crowd.
- The win pushed UT to 14-0 for the second time ever, matching its start in 1922-23. It also made the Volunteers the final undefeated team in the nation, as Florida and Oklahoma lost their SEC openers.
- Tennessee's 24-point win marked its seventh-largest ever over an AP top-25 foe. This is the second year in a row UT began SEC play by beating a ranked team by at least two-dozen points.
- The 24-point win was also the second-largest in series history, trailing only the 29-point road victory for the Volunteers last season on 2/14/24.
- Chaz Lanier scored 29 points, the most by a Volunteer in 2024-25, on 10-of-20 shooting.
- Igor Miličić Jr., recorded 13 points, a career-high 18 rebounds and five assists. He became the fifth SEC player—sixth occurrence—in the last 20 years (2005-25) to notch that line, including the first to do so in league play. Only two others in that group also had a steal and a block as he did.
- Miličic's 18 rebounds marked the most by a UT player in the Rick Barnes era, as the last to hit that figure was Jarnell Stokes on 3/23/14 against Mercer in the NCAA Tournament Round of 32 in Raleigh, N.C. The last to do so in league play was Stokes on 1/26/13 versus Alabama.
- Tennessee had a plus-22 edge on the glass, 51-29, including a plus-15 tally, 24-9, on the offensive end. The 51 rebounds marked the program's most since grabbing 56 on 12/7/22 versus Eastern Kentucky.
- Arkansas' 52 points were its third-fewest in the last six seasons (2019-25). The 24-point margin of defeat was its fifth-largest in the last seven years (2018-25), with two of those five against Tennessee.

#### FIRST FALL

- The Volunteers' undefeated start came to an end, 73-43, at eighth-ranked Florida (1/7/25) in their SEC road opener.
- Tennessee had its lowest totals in points (43), fieldgoal percentage (21.4) and made field goals (12) in the Rick Barnes era, as well as its largest margin of defeat (30).

#### **BACK ON TRACK**

- In the first-ever SEC meeting between Tennessee and Texas (1/11/25), the Volunteers recorded a 74-70 road victory in a contest that was tied 12 times and for a total of 11:09.
- UT trailed by five with under nine minutes to go in a contest that was entirely played within a 12-point window, but eventually took a game-best sevenpoint margin in the final minute to earn the win.
- Darlinstone Dubar scored 12 points, one shy of his season best, while grabbing a season-high six rebounds and making multiple 3-pointers (3-of-5) for the first time as a Vol. His 3-pointer with 3:57 left gave Tennessee a lead it would not relinquish.
- Rick Barnes, who served as Texas' head coach for 17 years (1998-2015), defeated the Longhorns for third straight year at a third different venue. He is now 5-3 in Tennessee/Texas games (3-1 with the Volunteers, 2-2 with the Longhorns), with this his first win on the road with either side.

#### DOWNED THE DAWGS

- In the first-ever AP top-25 matchup between the two schools, Tennessee earned a 74-56 win against No. 23 Georgia (1/15/25). The Volunteers went on a 30-4 run in a span of just 7:25 that included a 26-4 burst to begin the second half.
- · Zakai Zeigler amassed a career-high six steals and,

- in doing so, moved from third to first on UT's alltime steals list, upping his mark to 215 to break the record of 212 by **Santiago Vescovi** (2019-24).
- Zeigler finished with 16 points, seven assists and six steals, just the sixth SEC player to achieve that line in the last 15 seasons (2010-25) and the first since Vanderbilt's Scotty Pippen Jr., on 2/22/22 against Alabama. He also became the third player in Rick Barnes' 10-year tenure to record at least six steals in a game, joining Kennedy Chandler (seven on 11/30/21 versus Presbyterian) and Jordan Bowden (six on 2/4/20 at Alabama).
- Jahmai Mashack scored a season-best 11 points on a perfect 5-of-5 field-goal clip. He is the 13th UT player—17th occurrence—in the last 20 seasons (2005-25) to make five-plus shots in a single game without a miss, including just the fifth guard, alongside Santiago Vescovi (12/4/21 at Colorado), Jordan Bone (2/2/19 at Texas A&M), Jordan Bowden (12/23/17 at Wake Forest) and J.P. Prince (3/28/10 against Michigan State in the NCAA Tournament Elite Eight in St. Louis).
- Jordan Gainey led all scorers with 19 points, his second-most as a Vol, and tied a career high with seven rebounds. Igor Miličić Jr., logged nine points, nine rebounds (career-best seven offensive) and a co-career-high three assists.

### SO CLOSE TO A COMEBACK

- After trailing by 16 with under 11 minutes left and by 10 with fewer than four minutes to play, Tennessee had multiple chances in the closing seconds to tie the game at Vanderbilt (1/18/25), but dropped a 76-75 road decision.
- The Volunteers fell to 15-3 in their last 18 games against the Commodores with Tennessee ranked and Vanderbilt not, dating to 2/3/01, with all three losses by a single point.
- Tennessee had the following streaks snapped in the defeat: 23 wins in a row when shooting better than its opponent, 22 in a row with at least four doubledigit scorers, 16 in a row when scoring 50-plus, 16 in a row with a better 3-point percentage than its opponent, 15 in a row versus unranked teams, 15 in a row with more assists than its opponent, 15 in a row when scoring 70-plus, 14 in a row with a better assist/turnover ratio than its opponent and 14 in a row with more made 3-pointers than its opponent.
- Chaz Lanier (17), Igor Miličić Jr. (16), Felix Okpara (16) and Zakai Zeigler (16) all had 16-plus points. Only thrice prior in the last 20 seasons (2005-25) did UT have at least four players do that in a game, all with Rick Barnes on either sideline: 2/2/19 at Texas A&M, 1/15/19 against Arkansas and 12/23/06 in overtime versus Texas (five players did so versus a Longhorns team coached by Barnes).
- Zeigler added 10 assists to record his 12th doubledouble, moving him into the top 30 on the program's career leaderboard. He also entered the top 30 on the school's scoring list (1,274), as well as became the eighth Vol with 200 made 3-pointers.
- Okpara tied career highs in points (16) and made field goals (seven), plus tied a season high in blocks (four). He went 7-of-7 from the field, just the third Volunteer—fourth occurrence—in the last 17 seasons (2008-25) to make seven-plus field goals in a game without a miss, joining Olivier Nkamhoua (10-of-10 on 1/7/23 at South Carolina), Nkamhoua again (8of-8 on 11/26/21 versus Tennessee Tech) and Jordan Bone (7-of-7 on 2/2/19 at Texas A&M).
- Before Okpara, the last SEC player to make seven field goals in an SEC road game without a miss was Auburn's Jaylin Williams on 1/17/24 at Vanderbilt.

#### **BEAT THE BULLDOGS**

- In the first AP-ranked matchup between the two sides, Tennessee recorded a 68-56 triumph over No.
   14 Mississippi State (1/21/25). The Volunteers led from start to finish, held the Bulldogs to 16 first-half points and built an advantage as high as 20.
- UT moved to 23-6 (.793) in Food City Center sellouts under **Rick Barnes**, as well as to 12-4 (.750) against AP top-15 teams.
- The Vols improved to 3-0 in home SEC play for the fourth time in the last seven years, including the third in the past four and second in a row.
- Chaz Lanier led all scorers with 23 points, his eighth performance of 22-plus in his first 19 games at UT.

#### NEARLY KNOCKED OFF NUMBER ONE

- In the fifth AP top-six showdown in Tennessee history, including the fourth under Rick Barnes, the Volunteers fell, 53-51, at #1 Auburn (1/25/25).
- UT held the Tigers, the top team in KenPom adjusted offensive efficiency, to season lows in points, field-goal percentage (30.5; 18-of-59), 3-point percentage (15.0; 3-of-20), made field goals and made 3-pointers. The 53 points were the Tigers' fewest since a 46-43 loss at Tennessee on 2/4/23.
- The Vols led by four, 51-47, with under 1:50 to play, but the Tigers closed on a 6-0 run, including hitting a go-ahead 3-pointer with 28 seconds left.
- Tennessee's 46-game winning streak when leading with 2:00 left in regulation came to an end, as did its 44-game winning streak when allowing under 60 points.
- The contest was, per KenPom, the 28th this season played entirely within a 10-point window. The Tigers' largest least was six and the Volunteers' was four.

#### CLOSE CLASH WITH THE CATS

- The Volunteers dropped a 78-73 decision to No. 12 Kentucky (1/28/25), falling to 4-2 in AP top-12 clashes between the two schools under Rick Barnes.
- Tennessee trailed by 11 with under 12 minutes left and by nine with fewer than six minutes to go, but got the deficit down to one with 31 ticks remaining.
- The Vols went 11-of-45 from 3-point range, the second-most attempts in program history, but had one fewer make than the Wildcats, who shot 12-of-24. Both teams had 25 total made field goals, UT on 72 attempts and Kentucky on 50.
- Igor Miličić Jr., had a game-best 19 points, a teamleading nine rebounds and four assists. It marked his second time posting that line in 2024-25 after no Volunteer had done so at all since **Grant Williams** on 2/2/19 at Texas A&M. He also went 4-of-8 from deep to set a season best in made 3-pointers.
- With a layup at the 16:11 mark of the second half, Zakai Zeigler, who missed the final 2:17 of the first half with a right knee injury, became the second player to record 1,300 points, 600 assists and 200 steals at an SEC school. The only other individual to do so is Arkansas' Kareem Reid (1995-99).
- The 22,272 fans in attendance marked the most at a game at any location in DI basketball all season.

#### **TOP-FIVE TRIUMPH**

- Despite having just seven scholarship players available and being down two starters, Igor Miličić Jr. (illness) and Zakai Zeigler (right knee), the Volunteers rolled to a 64-44 victory over #5/6 Florida (2/1/25).
- It marked the first time all season UT changed its starting lineup, just the second time in the last two seasons it had a starter out and the first time since 2/25/23 versus South Carolina it had two primary starters out. Zeigler's only prior six missed outings came after tearing his left ACL late in 2022-23.
- Florida's 44 points snapped a 1,167-game streak of

#### **SEC GAME-BY-GAME TIDBITS** (NOTES ACCURATE AS OF DATE OF GAME)

- scoring at least 45, as it last had below that number on 2/10/90. In addition, it was just the fifth time in the last 48 seasons (1967-2025) the Gators were held below 45 points.
- UT held Florida to 24.5 percent (13-of-53) shooting, its first time under a 25.0 clip in the last 20 seasons (2005-25). Only once in that stretch was it even below a 26.0 mark, as it shot 25.5 percent (13-of-51) on 12/15/07 versus Georgia Southern.
- The Vols limited Florida to 14.8 percent (4-of-27) 3-point shooting. It marked just the seventh time in the last seven seasons (2018-25) the Gators shot under 15.0 percent from deep, including the first since notching a a 7.7 percent (1-of-13) ledger on 3/17/24 versus Auburn in the SEC Tournament final in Nashville, Tenn.
- Jordan Gainey and Darlinstone Dubar earned their first starts as Volunteers, with the former posting 16 points, five assists, four rebounds and three steals. Gainey (36:42), Dubar (25:49) and Cade Phillips (28:06) all played season highs in minutes.
- UT improved to 7-1 all-time in AP top-10 home showdowns, including 4-1 as the lower-ranked side and 4-0 (all under **Rick Barnes**) at Food City Center.
- The Volunteers moved to 6-0 at home versus AP top-five teams under Barnes. The six straight wins, per ESPN, broke the all-time SEC record, previously set by Kentucky in both 1978-84 and 1956-59.

#### RALLIED TO TAME THE TIGERS

- After trailing by 11 early in the second half, the Volunteers rallied to take a late 14-point lead on the way to an 85-81 win over #15/16 Missouri (2/5/25).
- Before picking up a second straight AP top-15 win over the Tigers, Tennessee's last victory in which it trailed by double digits was 1/13/24 at Georgia. Nearly identically, it trailed by 11 in the second half, finished with 85 points and won by two possessions, claiming an 85-79 decision.
- Tennessee started 10-of-13 from 3-point range through 29 minutes and finished with a 10-of-15 clip. It marked UT's fourth time in the last 20 seasons (2005-25) making double-digit 3-pointers and hitting two-thirds of its attempts, including the second time—the other was 2/19/13 against LSU on just 15 attempts.
- The Vols scored 57 second-half points, their most in a frame this year. Their 85 total points marked their fourth-most in a full game and their top tally in SEC competition.
- Igor Miličić Jr., recorded 21 points, 10 rebounds, a co-career-high five assists, a season-best four blocks and two steals. He made his first seven field goals and finished 8-of-10 from the floor, 2-of-3 from deep and 3-of-4 at the line. Per Stats Perform, he became the first DI (men's or women's), NBA or WNBA player this century with 21p/10r/5a/4b/2s line with a 75/50/75 shooting ledger in a game.
- Miličić had at least 19 points, nine boards and four assists for the second game in a row and the third time in 2024-25 after no UT player had hit those marks since Grant Williams on 2/2/19 at Texas A&M.
- Zakai Zeigler matched Miličić with 21 points and added eight assists. He shot 4-of-4 from 3-point range, his second time making multiple shots from deep without a miss and first time doing so on four attempts, as well as went 7-of-7 from the stripe for the second time.
- With his sixth assist of the night, Zeigler reached 634 in his career, passing Mississipi State's Dee Bost (2008-12) for the No. 10 spot in SEC history.
- Per SEC Network, Miličić and Zeigler became the first UT duo with 20-plus points and five-plus assists in the same game in 27 years. The last pair was Brandon Wharton (29 and five) and Tony White (22 and five) on March 6, 1998, in the SEC Tournament quarterfinals in Atlanta versus Arkansas.

#### VICTORIOUS FIRST VISIT TO NORMAN

- Playing a campus-site game in the state of Oklahoma for the first time ever, Tennessee rolled to a 70-52 decision at Oklahoma (2/8/25). It led by 20 at halftime and by 28 with under six minutes left.
- The Volunteers shot 15-of-17 from the floor through 15 minutes, en route to a 60.4 percent (29-of-48) final ledger. At the other end, they held the Sooners to a 32.1 percent (17-of-53) figure, their lowest mark at home since 2/7/24 against Kansas.
- Oklahoma, which entered at No. 15 in KenPom adjusted offensive efficiency, registered its lowest point total at home since 11/7/22 versus Sam Houston State. The 18-point setback also tied the Sooners' fifth-largest home loss of the last 30 seasons (1995-2025).
- The triumph gave Tennessee its 31st 20-win season of all-time, including its sixth in the last eight years under Rick Barnes. It also increased Barnes' career total to 25 such campaigns, putting him into a tie for the No. 11 spot on the all-time Division I list.
- For the second game in a row, UT blocked eight shots and had none of its shots swatted at the other end of the floor.
- Chaz Lanier notched his ninth 20-point outing of the season with 21, while Zakai Zeigler finished just shy of a double-double with 17 points and nine assists. Zeigler also moved into a tie for seventh place on the SEC's all-time assists list (645).

#### WINNING STREAK SNAPPED AT THREE

- After trailing by nine in the final minute of the first half and by seven with under 14 minutes left, the Volunteers took a three-point lead at Rupp Arena with 6:32 to go, but No. 15/18 Kentucky (2/11/25) closed the game on a 20-6 run in the last 5:59 for a 75-64 home victory. The final margin was the victors' largest of the day.
- For the second time in 15 days, Kentucky shot exactly 50.0 percent from the field and from 3-point range versus Tennessee. In both games, it was 12-of-24 beyond the arc, this time after a 10-of-18 start.
- Zakai Zeigler led all players in points (17) and assists (six). The former upped his career total to 1,365, tying Jordan Bowden (2016-20) for No. 25 on UT's all-time scoring list, while the latter pushed his mark to 651 and put him sixth in SEC history. Zeigler went 7-of-11 from the floor to tie a season best in makes.
- Igor Miličić Jr., had 16 points, including 13 after halftime, to go along with a game-best nine rebounds. He shot 6-of-9 from the floor, including 3-of-4 on 3-pointers. The rest of the roster went 0-of-14 from deep in the setback.

#### COMPLETED THE COMEBACK

- Facing a 16-point deficit in the final minute of the first half, a 13-point deficit at the break and a onepoint deficit with three minutes to go, Tennessee came back for an 81-76 triumph over Vanderbilt (2/15/25). The Volunteers' first lead came with 8:57 remaining in the contest.
- The last time UT won after trailing by 15-plus was 3/3/20 at #6 Kentucky, as it won by eight, 81-73, after trailing by 17, 48-31, in the second half at Rupp Arena. That was also the last time the Vols won after being down double digits at halftime, as the score was 42-31 at the break.
- With the win, Tennessee improved to 14-2 in its last 16 games against Vanderbilt, with both setbacks on the road by one point.
- Zakai Zeigler had a team-high 22 points and a gamebest eight assists. He scored all 22 points during a second half in which he was 7-of-9 overall, 3-of-4 from deep and 5-of-6 at the line. He became the first Volunteer with 20-plus points after the break since Dalton Knecht on 3/9/24 against Kentucky.
- Zeigler also upped his career assist mark to 659,

- passing Georgia/Kentucky's **Sahvir Wheeler** (656 from 2019-23) for fifth place in SEC history.
- Zigler and Jahmai Mashack logged their 100th win as Volunteers, becoming the seventh and eighth players in program history to do so.
- Chaz Lanier posted his 10th 20-point showing at UT, finishing with 21 on a 9-of-16 field-goal clip.

#### TOP-10 TAKEDOWN AT TEXAS A&M

- Tennessee went down by nine early at #7 Texas A&M (2/22/25), but came back to take a four-point halftime lead on the way to a 77-69 top-10 road win.
- The Volunteers set a season high in made 3-pointers, finishing 13-of-27 (48.1 percent). At the other end, they held Texas A&M to a 5-of-30 (16.7 percent) ledger that included a combined 1-of-16 from the Aggies' leading scorers, guards Wade Taylor IV (0of-9) and Zhuric Phelps (1-of-7).
- Chaz Lanier dropped a season- and game-high 30 points, shooting 10-of-18 overall, 8-of-13 beyond the arc and 2-of-2 at the line. He had 22 points in the first half alone, including going 6-of-7 from deep. He also jumped from No. 11 to sixth on UT's single-season made 3-pointers leaderboard (94).
- Lanier amassed the most points by a Vol this season, the most made 3-pointers by a UT player in the Rick Barnes era (2015-25) and became the second SEC player to hit eight-plus 3-pointers in a league game this year. He is the fourth UT player—fifth instance with least eight 3-pointers in a game, joining Chris Lofton (twice), Jordan McRae and Allan Houston.
- Lanier is the second SEC player—only one in SEC action—in the last 20 years (2005-25) with 30-plus points in an AP top-10 road win, joining Kentucky's Kevin Knox (34 on 1/27/18 at #7 West Virginia).
- Lanier is the third DI player—second in regulation—in those 20 years with 30 points, eight made 3-pointers and five rebounds on the road against an AP top-10 team. He joins Oklahoma's **Buddy Hield** (3OT game on 1/4/16 at #1 Kansas) and Connecticut's **A.J. Price** (2/25/09 at #8 Marquette) on the list.
- Zakai Zeigler had 16 points, seven assists, two steals and a key late block. He hit a game-sealing 3-pointer with 21 seconds left and finished 10-of-12 from the line, the second time in his career he reached double digits in both categories. Zeigler also moved into fourth on the SEC's career assists lists and into the top five on Tennessee's single-season leaderboard.
- Rick Barnes tied Nolan Richardson for the No. 20 position (109) on the SEC's all-time league wins list.
   His 33rd victory over Texas A&M also tied his total versus Texas Tech for his most over any foe.
- The Volunteers claimed their seventh AP top-25 win, tying 2023-24 and 2021-22 for their most ever. They notched their fifth AP top-15 triumph, matching 2022-23 for the second-most in school history behind just the six in 2021-22. UT also earned a second AP top-seven win in a season for the ninth time, four of which are in Rick Barnes' tenure.

#### TAMED ANOTHER TEAM OF TIGERS

- Tennessee picked up a 66-59 road victory at LSU (2/25/25) and trailed for just 92 seconds.
- Zakai Zeigler led the way with 17 points, including 11 in the last 15 minutes. Felix Okpara had 15 points, one shy of his career high, and finished with perfect clips from the field (6-of-6) and the line (3-of-3). He is the 13th SEC player and first Vol in the last 20 seasons (2005-25) to shoot 6-of-6 or better multiple times in a single campaign.
- Chaz Lanier had 14 points and led all players with a season-high nine rebounds. He was one of four Volunteers with seven-plus boards, the 10th time in the last 20 seasons (2005-25) that happened.
- Tennessee had a 27-8 edge in second-chance points.
   It marked UT's top total since the 2021-22 season opener when it had 34 versus UT Martin on 11/9/21.

#### SEC GAME-BY-GAME TIDBITS (NOTES ACCURATE AS OF DATE OF GAME)

#### A TENNESSEE SATURDAY NIGHT THRILLER

- In the first AP top-six matchup in Food City Center and series history, the Volunteers stunned #6 Alabama (3/1/25) on a buzzer-beater, 79-76.
- Tennessee trailed by nine with under 10 minutes left and by four with fewer than 31 seconds to go. Chaz Lanier made a shot with 30.3 ticks left to halve the deficit and got fouled, but missed the free throw. However, Jahmai Mashack got fouled grabbing the offensive board. He then hit two free throws to level the score. Mashack forced a jump-ball at the other end with 3.8 seconds left, after which the Volunteers drew a five-second violation. UT inbounded to Mashack, who dribbled up the floor and sank a 35-footer at the horn to win the game.
- The Volunteers' last home victory on a 0:00 buzzerbeater was over 27 years ago, a Charles Hathaway tip-in to beat Miami (OH), 75-74, on 11/17/97.
- A crowd of 22,392 watched the game, the secondlargest in Division I this season and the secondlargest in the area at its current capacity.
- UT posted better percentages in all three shooting areas than Alabama, KenPom's third-rated offense.
- The triumph moved Rick Barnes into the top 10 on the all-time wins list (min. 10 years at Division I level) with his 830th victory. He also improved to 5-0 in AP top-10 home showdowns as the Tennessee head coach, as well as to 9-1 versus top-10 teams at home—that includes eight straight wins and a 7-0 mark in SEC play—and to 8-0 at home against AP top-six opponents.
- The decision marked the fourth time in a span of seven games, including the third in the last four, UT came back to win after trailing by nine-plus points.
- With the win, Tennessee set a program record for single-season AP top-25 victories (eight) and matched its top mark for AP top-15 decisions (six).
- With Dick Vitale on the call at Food City Center for the first time since a 1/28/23, Tennessee players and coaches donated \$10,000 to the Jimmy V Foundation in his honor and Barnes presented him the check pregame.

#### ZEIGLER SHINES IN OXFORD SETBACK

- Tennessee's four-game winning streak ended with a 78-76 setback at Ole Miss (3/5/25).
- The Volunteers built a 29-20 first-half lead and had a 56-49 edge with under 11 minutes to play, but the Rebels came back to win on their senior day.

- Facing a 76-72 deficit in the final minute for the second game in a row, UT leveled the score on a four-point play by Igor Miličić Jr., with 40 seconds to play. Ole Miss, though, scored a second-chance basket at the other end and then got a stop to win.
- Chaz Lanier hit three 3-pointers to push his season total to 102, becoming the third Volunteer—fifth occurrence—to reach triple digits in a campaign, joining Chris Lofton (thrice) and Santiago Vescovi.
- Zakai Zeigler had a career-high-tying 15 assists, his
  most ever in an SEC game. He is the first player in
  Tennessee history with two 15-assist performances
  and/or three 14-assist showings. He is also the
  second DI player with 15-plus multiple times in
  2024-25, joining Gonzaga's Ryan Nembhard, who is
  also one of the only three other DI players with 15plus assists in a road game this year.
- Zeigler is the only SEC player in the last 20 seasons (2005-25) with 15-plus assists in a league road game and/or any regulation road contest. Only Missouri's Phil Pressey (12/28/12 at UCLA) has done it on the road, but it was in an overtime affair, and only Kentucky's TyTy Washington Jr. (1/8/22 versus Georgia) has done it in SEC play, but it was at home.
- Zeigler became just the eighth Power Six player in the past 20 years (2005-25) with 15-plus assists in a league road contest, including the second in the last seven seasons (2018-25). The others are Louisville's Chucky Hepburn (1/21/25at SMU), Providence's Kyron Cartwright (12/28/17 at St. John's), Michigan's Derrick Walton Jr. (3/5/17 at Nebraska), North Carolina's Kendall Marshall (2/4/12 at Maryland), Illinois' Demetri McCamey (2/20/10 at Purdue), Pittsburgh's Levance Fields (2/7/09 at DePaul) and UCLA's Darren Collison (2/17/07 at Arizona).
- Zeigler also had three steals to up his career total to 239, moving him past Kentucky's Wayne Turner (238 from 1995-99) for the No. 11 spot in SEC history.

Additional games will be added once completed.

#### 2024-25 SEC STANDINGS

								_						
SCHOOL	SEC	Pct.	Н	Α	ALL	Pct.	Н	Α	N	Strk.	NET	AΡ	CO	KP
Auburn	15-2	.882	7-1	8-1	27-3	.900	13-1	8-2	6-0	L1	2	1	1	2
Florida	13-4	.765	7-1	6-3	26-4	.867	14-1	7-3	5-0	W2	4	5	5	4
Alabama	12-5	.750	6-3	6-2	23-7	.767	12-3	8-3	3-1	L2	6	7	8	6
Tennessee	11-6	.647	<i>7-1</i>	4-5	24-6	.800	15-1	6-5	3-0	L1	5	4	4	5
Missouri	10-7	.588	7-1	3-6	21-9	.700	18-1	3-7	0-1	L2	16	15	19	15
Ole Miss	10-7	.588	6-3	4-4	21-9	.700	13-3	5-5	3-1	W2	27	RV	RV	25
Texas A&M	10-7	.588	6-3	4-4	21-9	.700	13-3	4-5	4-1	W1	20	22	21	20
Kentucky	9-8	.529	6-3	3-5	20-10	.667	15-3	3-6	2-1	W1	13	19	24	16
Mississippi State	8-9	.471	4-5	4-4	20-10	.667	10-5	6-4	3-1	L1	33	25	RV	32
Vanderbilt	8-9	.471	6-3	2-6	20-10	.667	14-3	3-6	3-1	L1	44	RV	RV	43
Arkansas	7-10	.412	4-4	3-6	18-12	.600	13-4	4-6	2-2	W1	39			39
Georgia	7-10	.412	5-3	2-7	19-11	.633	14-3	3-7	2-1	W3	32			33
Texas	6-11	.353	3-5	3-6	17-13	.567	11-6	4-6	2-1	W1	40			44
Oklahoma	5-12	.294	4-5	1-7	18-12	.600	12-5	1-7	5-0	W1	50			41
LSU	3-14	.177	2-6	1-8	14-16	.467	11-6	2-8	1-2	L4	84			81
South Carolina	2-15	.118	2-7	0-8	12-18	.400	10-8	1-9	1-1	L1	88			70

AP = AP Poll

CO = Coaches Poll

KP = KenPom rankings

Ties in standings are sorted alphabetically

#### THOMPSON-BOLING ARENA AT FOOD CITY CENTER



CAPACITY: 21.678 | OVERALL RECORD IN 38 SEASONS AT THOMPSON-BOLING ARENA AT FOOD CITY CENTER: 468-143 (.766)

#### **ELITE ATTENDANCE**

• Each of the last five non-COVID-impacted seasons, Tennessee placed top-five nationally in average home attendance. The Vols drew an average of 19.664 fans last year fourth-most in the country.

#### 2023-24 AVERAGE HOME ATTENDANCE LEADERS

<ol> <li>North Carolir</li> </ol>	na 20,593	<ol><li>Creighton</li></ol>	17,269
2. Syracuse	20,288	7. Indiana	16,468
<ol><li>Kentucky</li></ol>	19928	8. Marquette	16,307
4. Tennessee	19,664	9. Kansas	16,300
<ol><li>Arkansas</li></ol>	19,106	10. BYU	15,689

- The Volunteers have ranked top-20 in attendance for 19 consecutive years, 12 times finishing top-five.
- Tennessee's total number of season tickets sold this year (14,500) exceeded the average home attendance of all but 15 DI programs.
- Four of the six largest regular season single-game attendance totals in 2023-24 were in Knoxville.

#### 2023-24 SINGLE GAME LARGEST CROWDS (reg. season)

020 2 1 0 11 10 22 0 11 12 2 11 11 0 20 1		g. 50a50,
1. Notre Dame at Syracuse	2/24/24	25,194
2. Clemson at Syracuse	2/10/24	23,050
3. Auburn at Tennessee	2/28/24	22,547
4. Texas A&M at Tennessee	2/24/24	22,322
5. Kentucky at Tennessee	3/9/24	22,206
6. Ole Miss at Tennessee	1/6/24	21,932

 In 2024-25, UT has logged seven of the top 16 singlegame marks. The 22,392 against Alabama ranks second and the 22,272 versus Kentucky is fourth.

#### **NEARLY HALF A MILLION**

 Tennessee posted the highest combined MBB/WBB attendance (451,142) in DI in 2022-23. In 2023-24, UT placed third (447,813), despite just 31 total games.

#### 2023-24 COMBINED BASKETBALL ATTENDANCE

Rank	School	Games	Total
1	South Carolina	34	500,880
2	Indiana	35	472,132
3	Tennessee	31	447,813
4	Arkansas	35	411,688
5	lowa	33	407,958

#### HOME HOOPS DURING THE BARNES ERA

- UT is 137-25 (.846) at Food City Center under **Rick Barnes**, including 68-21 (.764) in SEC play.
- Barnes has led the Vols to a 23-8 (.742) home mark against AP top-25 foes, including an 18-7 (.720) tally versus top-20 teams, a 15-5 (.750) ledger against the top 15, a 9-1 (.900) record versus top-10 opponents and a perfect 6-0 record against the top five.
- The Vols won 12 straight home games versus ranked teams, an SEC record per CBS Sports, from 1/30/21 to 2/28/24. That is the longest streak in DI since Kansas notched 17 in a row from 1/11/14 to 2/13/17.

#### 20,000 STRONG

- In **Rick Barnes**' 10 seasons, Tennessee has played in front of a home crowd of at least 20,000 on 46 occasions (36-10), with 33 sellouts (26-7).
- In 2022-23, the Volunteers had five sellout crowds, at the time tying an arena single-season record.
- UT well eclipsed that mark last year by selling out eight home games—seven in SEC play—good for its most ever at Food City Center. Four were overcapacity crowds, with the last three above 22,000.
- This season, Tennessee again had eight sellouts, with seven in SEC action: Syracuse (12/3/24), Arkansas (1/5/25), Mississippi State (1/21/25), Kentucky (1/28/25), Florida (2/1/25), Vanderbilt (2/15/25), Alabama (3/1/25) and South Carolina (3/8/25).

#### AVG. HOME ATTENDANCE DURING THE BARNES ERA

NCAA Dank

Season	Average	NCAA Rank
2015-16	14,233	No. 17
2016-17	13,637	No. 20
2017-18	16,210	No. 8
2018-19	19,034	No. 4
2019-20	18,990	No. 4
2020-21	4,191 (COVID-19)	N/A
2021-22	18,202	No. 5
2022-23	18,781	No. 5
2023-24	19,664	No. 4
2024-25	19,922 (as o	f 3/3/25) No. 3

#### SEASON TICKETS EXCEED 13K AGAIN

• For the sixth straight full-capacity season, Tennessee has sold over 13,000 season tickets. The Vols sold out of the full allotment of 14,500 this year.

#### NATION'S MOST PASSIONATE FANS

- In both 2022-23 and 2023-24, Tennessee was the only school in America to rank in the top 10 in average home attendance for football, men's basketball and women's basketball.
- In 2023-24, Tennessee totaled 1,161,218 fans across the three sports, good for the highest mark in the country. It placed over 96,000 above second-place LSU despite hosting six fewer games.
- Tennessee's average attendance of 30,558 across the three sports in 2023-24 led the country and ranked over 3,500 above second-place Michigan.
- In 2023-24, UT placed third and fourth, respectively, in football total and average attendance, making it the only school top-five in football and men's basketball. It ranked ninth and seventh, respectively, in women's basketball.

#### ONE FLY, WE ALL FLY

- With approximately 14:00 left on on the clock, Tennessee executes its "One Fly, We All Fly" unified slam dunk, a tradition that started in 2018-19.
- Each game's dunker is determined by feel. His teammates circle the paint before he explodes toward the rim. When he takes flight, so do his teammates. As the ball is slammed and the Volunteers land in unison, Tennessee fans let out a roar. The team then briefly return to the locker room for final preparations.
- Teams from all levels of basketball across the globe—including multiple NBA teams (even LeBron James weighed in on Instagram)—have replicated "OFWAF," which is believed to have been named by VFL Admiral Schofield.

#### LARGEST COLLEGE ARENAS

Rank	Arena	School	Capacity	Location	League	On/Off
1	JMA Wireless Dome	Syracuse	35,446	Syracuse, N.Y.	ACC	On
2	Greensboro Coliseum	UNC Greensboro*	23,000	Greensboro, N.C.	SoCon	Off
3	KFC Yum! Center	Louisville	22,090	Louisville, Ky.	ACC	Off
4	Dean E. Smith Center	North Carolina	21,750	Chapel Hill, N.C.	ACC	On
5	Food City Center	Tennessee	21,678	Knoxville, Tenn.	SEC	On
6	Capital One Arena	Georgetown	20,600	Washington, D.C.	BIG EAST	Off
7	Rupp Arena	Kentucky	20,500	Lexington, Ky.	SEC	Off
8	Madison Square Garden	St. John's*	19,812	New York, N.Y.	BIG EAST	Off
9	PNC Arena	NC State	19,700	Raleigh, N.C.	ACC	Off
10	Bud Walton Arena	Arkansas	19,368	Fayetteville, Ark.	SEC	On
11	Marriott Center	BYU	18,987	Provo, Utah	Big 12	On
12	Value City Arena	Ohio State	18,809	Columbus, Ohio	Big Ten	On

Food City Center is the fifth-largest venue in the country, including third-largest among on-campus arenas. It is also the second-largest non-ACC facility in America, including the largest among the other Power Five conferences. It is one of just seven venues with over 20,000 seats.

One of the two schools with a larger arena, UNC Greensboro, only uses it part of the time, as it also has an on-campus facility. The same applies to St. John's, which ranks eighth with its off-campus venue.

#### **VOLS IN THE PROS**

#### **EIGHT VOLS DRAFTED SINCE 2019**

- Over the last six NBA Drafts (2019-24), eight Volunteers have been selected, the most in program history in a six-year span. The list includes four first-round picks.
- Three Volunteers were picked in the 2019 NBA Draft, matching the program record set in both 1977 and 1950 when the draft had double-digit rounds.
- Tennessee is one of just six schools with at least eight draftees in the last six years, alongside Duke, Connecticut, Gonzaga, Kentucky and Michigan. The Volunteers are also one of 15 teams with four-plus first-rounders in the past six drafts.
- Only six schools have produced an NBA draftee in at least five of the past six years. Tennessee joins Arkansas, Duke, Gonzaga, Kentucky, and USC on that list.
- Tennessee, Duke, Gonzaga and Kentucky are the lone four programs represented in at least five of the last six NBA Drafts while producing eight-plus total draftees.
- The eight Volunteers chosen in the past six years are guard Dalton Knecht (No. 17 in 2024), forward Julian Phillips (No. 35 in 2023), guard Kennedy Chandler (No. 38 in 2022), guard Jaden Springer (No. 28 in 2021), guard Keon Johnson (No. 21 in 2021), guard Jordan Bone (No. 57 in 2019), forward Admiral Schofield (No. 42 in 2019) and forward Grant Williams (No. 22 in 2019). Half of them—Phillips, Chandler, Springer and Johnson—were one-and-done collegians.
- Tennessee, Baylor, Connecticut, Duke, Gonzaga and Kentucky are the only schools with an NBA draftee in each of the past four years (2021-24).
- When Rick Barnes arrived on Rocky Top in 2015-16, only seven Vols had been picked in the prior 22 NBA Drafts (1994-2015), with just two in the first round.

#### CRUSHING THE COMBINE

- Under the tutelage of UT Director of Sports Performance Garrett Medenwald, a Tennessee alum has posted the highest max vertical leap at three of the the last four NBA Combine. Twice, that individual also had the top standing vertical leap.
- In 2021, Keon Johnson set the all-time NBA Combine record in the max vertical leap at 48 inches, shattering the 20-year-old mark by 2.5 inches. Kennedy Chandler finished first in 2022 at 41.5, while Julian Phillips did so in 2023 at 43.
- Johnson (41.5) and Phillips (36) both ranked first in standing vertical leap, as did Jordan Bone (36) in 2019. That year, Bone also led the way in the shuttle run (2.78) and lane agility (9.97), while Grant Williams did so in max bench reps (20).
- Most recently, in 2024, Dalton Knecht paced all NBA Draft Combine partipants in the shuttle run (2.79), plus placed second in lane agility (10.56).
- Over the last six NBA Draft Combines, a Tennessee player has posted the No. 1

result among all participants in 10 different events: max vertical (3x), standing vertical (3x), shuttle run (2x), lane agility and max bench press.

#### VOLS WELL REPRESENTED IN THE NBA

- Tobias Harris (2010-11) is in his 14th season in the NBA and the first year of his second stint with the Detroit Pistons, whom he signed a two-year, \$52 million deal with in July 2024. He earned nearly \$251 million in his first 13 years in the league, while averaging 16.3 PPG on 47.8 percent shooting for five franchises.
- Josh Richardson (2011-15) is currenly a free agent after spending much of his 10th NBA season—through the trade deadline—with the Miami Heat. He totaled nearly \$60 million in his first nine years, while putting up 11.6 PPG on 36.4 percent 3-point shooting for six franchises. He averaged 16.6 ppg for Miami in 2018-19.
- Grant Williams (2016-19) is now a sixth-year pro and is in his first full season with his hometown Charlotte Hornets. He is in the second season of a four-year, \$53 million deal he inked with the Dallas Mavericks in July 2023. Williams averaged career highs in PPG (10.3), APG (2.3) and MPG (28.0) in 2023-24.
- Keon Johnson (2020-21) is a fourth-year pro in his second full season with the Brooklyn Nets. He made over \$8 million and averaged 5.9 PPG in his first three seasons and signed a two-year, \$4.5 million contract with Brooklyn in July 2024.
- Jaden Springer (2020-21) is coming off an NBA title with the Boston Celtics in 2023-24. He is the third Vol to win an NBA championship ring. Springer, who recently joined the Utah Jazz, is in his fourth year in the league.
- Julian Phillips (2022-23) is in his second year in the NBA, all with the Chicago Bulls. He appeared in 40 games as a rookie and made \$1.6 million.
- Dalton Knecht (2023-24) is a rookie with the Los Angeles Lakers. In his 11th game, 11/13/24 against Memphis, he became the 19th NBA rookie ever to shoot 5-of-5 from deep. Six days later, he scored 37 points versus Utah and went 9-of-12 beyond the arc to tie an NBA rookie record for made 3-pointers. He is the first Rising Stars Challenge selection in Tennessee history.
- Aided by seven Vols, tied for the fourth-most of any SEC team, there were 103
  players from SEC schools on opening-day NBA rosters, 15 more than any other
  league. All but one 30 NBA team had an SEC player to start the season.

#### FAMILIAR FACE IN THE FRONT OFFICE

• UT all-time leading scorer **Allan Houston** (1989-93) is the VP for Player Leadership & Development for the New York Knicks, whom he has worked for since 2008.

#### SUPERLATIVES

<b>Jump Balls Controlled</b> Tennessee Opponents	<b>S</b> 21 9	Rebs. Leader* S UT   Igor Miličić Jr. 16 16   Felix Okpara 9 9   Jahmai Mashack 4 8	10+ Points  Zakai Zeigler  Jordan Gainey  Darlinstone Dubar	\$ 24 16	<b>C</b> 80 76 74	5+ Assists Zakai Zeigler Jordan Gainey Igor Miličić Jr.		DunksSUTFelix Okpara5959Cade Phillips3032Igor Miličić Jr.1818
How Scored First Points 3-Pointer Layup Jump-Shot Free Throw	<b>S</b> 11 8 4	Zakai Zeigler 1 4 Chaz Lanier 3 3 Jordan Gainey 1 3 Cade Phillips 2 2	Chaz Lanier Igor Miličić Jr. Felix Okpara Jahmai Mashack	28 12 11 5	65 43 23 14	Čhaz Lanier Jahmai Mashack Darlinstone Dubar		J.P. Estrella 2 10 Chaz Lanier 8 8 Darlinstone Dubar 7 7 Jordan Gainey 4 7
Dunk Tip-in	3 2 2	Assists Leader* S UT Zakai Zeigler 28 86	Cade Phillips Cameron Carr	5 1	5 1	Zakai Zeigler 2 Jordan Gainey	S C 2 6 1 4 1 1	Jahmai Mashack - 4 Cameron Carr 2 3
Scored UT's First Points S Zakai Zeigler 5 Igor Miličić Jr. 10	<b>UT</b> 12 10	Jahmai Mashack 1 6 Jordan Gainey 2 3 Igor Miličić Jr. 1 1	20+ Points Chaz Lanier Darlinstone Dubar Jordan Gainey	1	<b>C</b> 26 16 14	Jahmai Mashack Darlinstone Dubar Chaz Lanier	- - 1	Charges Drawn S UT Zakai Zeigler - 13 Jahmai Mashack - 4 Cade Phillips 1
Chaz Lanier 8 Felix Okpara 4 Jahmai Mashack 2	8 4 3	Steals Leader* S UT Zakai Zeigler 14 54 Jahmai Mashack 12 27 Jordan Gainey 6 11	Zakai Zeigler Igor Miličić Jr. 25+ Points	2 2	9	Zakai Zeigler 8 Jordan Gainey 5	S C 8 36 5 19 8 16	Floor Burns ( <i>Diving Efforts</i> ) S UT Zakai Zeigler 15 50
Darlinstone Dubar 1 Jordan Gainey - First Off UT Bench* S	l 1 UT	Jordan Gainey 6 11 Chaz Lanier 5 5 Igor Miličić Jr. 4 4 Darlinstone Dubar 2 2	Chaz Lanier Darlinstone Dubar Jordan Gainey	<b>S</b> 5	<b>C</b> 13 4 3		8 16 2 7 - 5 - 3	Zakai Žeigler 15 50 Jahmai Mashack 13 41 Jordan Gainey 18 28 Chaz Lanier 11 11
Jordan Gainey 25 Zakai Zeigler - Jahmai Mashack -	46 24 20	Blocks Leader* S UT Felix Okpara 18 18	Zakai Zeigler Igor Miličić Jr.	-	1	5+ Blocks S Felix Okpara	<b>S C</b> 4	Igor Miličić Jr. 10 10 Darlinstone Dubar 7 7
Cade Phillips 19 Darlinstone Dubar 1 J.P. Estrella 1	19 1 1	Jahmai Mashack 4 14 Igor Miličić Jr. 7 7 Zakai Zeigler 1 7 Cade Phillips 6 6	<b>30+ Points</b> Chaz Lanier Darlinstone Dubar	<b>S</b> 1	<b>C</b> 5 2	Cade Phillips	- 1 1 1 s C	Felix Okpara 7 7 Cade Phillips 4 5 Bishop Boswell 2 2 Gavin Paull 1 1
"OFWAF" Dunk S Cameron Carr 3 Cade Phillips 5 Felix Okpara 7	<b>UT</b> <i>14</i> 9 7	Jordan Gainey 5 6 J.P. Estrella 2 2 Darlinstone Dubar 1 1	<b>10+ Rebounds</b> Igor Miličić Jr. Darlinstone Dubar		<b>c</b> 22 10	Felix Okpara 16 Darlinstone Dubar Igor Miličić Jr. 6	6 53 - 19 6 15	Free Throws in Final Four Minutes & OT S UT Zakai Zeigler 22-25 108-129
Darlinstone Dubar 4 Chaz Lanier 3 Igor Miličić Jr. 3	4 3 3	Minutes Leader* S UT Zakai Zeigler 20 51 Chaz Lanier 3 3	Felix Okpara Chaz Lanier Zakai Zeigler	2 - 1	9 1 1	Jahmai Mashack 3	4 9 3 8 5 5 1 2	Jahmai Mashack       4-6       18-34         Jordan Gainey       18-27       19-28         Chaz Lanier       11-15       11-15         Cameron Carr       4-5       6-8
Čampbell Duncan 2 Jahmai Mashack 2 Jordan Gainey 1 J.P. Estrella -	2 2 1 1	Jordan Gainey 2 2 Jahmai Mashack 2 2 Igor Miličić Jr. 2 2	<b>15+ Rebounds</b> Igor Miličić Jr. Felix Okpara	<b>S</b> 1	<b>c</b> 2 1	Chaz Lanier Zakai Zeigler	- 2 - 1	Cade Phillips 1-3 4-6 Igor Miličić Jr. 4-5 4-5 Felix Okpara 2-2 2-2
Points Leader* S Zakai Zeigler 7 Chaz Lanier 17 Jordan Gainey 4 Igor Miličić Jr. 4	UT 23 17 4 4	Felix Okpara 1  *includes all ties (or multiple subs) S = 2024-25 season UT = Tennessee career C = college career (includes prior DI schoof for transfers; only third and fourth column		<b>S</b> 5	<b>C</b> 13	Igor Miličić Jr.	S C 4 15 4 12 - 10 1 3 - 1	J.P. Estrella - 2-2 Darlinstone Dubar 1-2 1-2 TEAM 59-81

#### **SUPERLATIVES**

CATEGORYAt Home	
At HomeOn the road	6-552-55
Going to overtime	
Facing teams over .500 on gameday Facing teams under .500 on gameday Facing teams at .500 on gameday <i>(or 0-0)</i>	20-6164-94
Facing teams under .500 on gameday Facing teams at .500 on gameday (or 0-0)	44-6 1-018-7
Facing AP top-5 opponentsFacing AP top-10 opponents	10-9 16-15
Facing AP top-15 opponents Facing AP top-20 opponets Facing AP top-25 oppopnents	6-4 28-26
Facing AP top-20 opponets Facing AP top-25 opponents	6-4 36-33 8-4 42-4
Ranked in AP top 5.  Ranked in AP top 10.  Ranked in AP top 15.  Ranked in AP top 20.  Ranked in AP top 25.	49-15 18-6 97-3
Ranked in AP top 15	24-6123-40
Ranked in AP top 20 Ranked in AP top 25	24-6 154-53 24-6 175-58
Receiving AP votes	0-0
Both teams are in AP top 5 Both teams are in AP top 10	0-00-3 3-2 10-8
Ranked in AP top 25	6-419-13
Both teams are in AP top 20 Both teams are in AP top 25	
Both teams are unranked	0-045-34
Ranked in AP top 25, facing unranked oppo	onent 16-2 139-32
Leading at halftime Trailing at halftime	19-2186-32
Tied at halftime	0-06-7
Trailing at natifitie Tied at halftime Leading by double digits at halftime Trailing by double digits at halftime	11-0105-3
Leading with 10:00 left in regulation	20-1
Trailing with 10:00 in regulation Tied with 10:00 in regulation	0-0
Leading with 5:00 in regulation Trailing with 5:00 in regulation	22-1
Trailing with 5:00 in regulation Tied with 5:00 in regulation	0-4 2-1
Leading with 2:00 in regulation	22-1
Trailing with 2:00 in regulation Tied with 2:00 in regulation	I-5 1-0
ŭ	
Recording more rebounds Opponent records more rebounds	168-3 6-4 54-74
Rehound total is the same	0-0 4-2
Recording 35 or more rebounds Recording fewer than 35 rebounds	18-3164-53 6-3 62-54
Recording more offensive rebounds	13-2116-57
Recording more offensive rebounds Opponent records more offensive rebound Offensive rebound total is the same	s9-491-45
Recording 10 or more offensive rebounds Recording fewer than 10 offensive rebound	15-3156-75
Recording more assists Opponent records more assists	22-2 193-40
Opponent records more assists Assist total is the same	22-58 1-1 11-0
Recording 15 or more assists	18-2157-27
Recording fewer than 15 assists	69-80
Committing fewer turnovers	15-1155-52
Opponent commits fewer turnovers	54-5°
Turnover total is the same	17-4128-53
Committing 12 or more turnovers	98-54
Recording a better assist/turnover ratio	198-5
Opponent records a better assist/turnover Assist/turnover ratio is the same Recording assist/turnover ratio of 1.5 or be Recording assist/turnover ratio below 1.5	ratio3-4 27-56
Recording assist/turnover ratio of 1.5 or be	1-0 tter14-2120-2
Recording assist/turnover ratio below 1.5	10-4106-86
Recording more steals Opponent records more steals	13-4125-36
Opponent records more steals	68-60
Steal total is the same	
Recording fewer than 8 steals	14-4121-82
Recording more blocks	18-3 166-44
Recording more blocks Opponent records more blocks	2-232-46
Block total is the same Recording 5 or more blocks	14-3 126-37
Recording fewer than 5 blocks	10-3100-70
Recording fewer personal fouls	18-1
Recording more personal fouls Personal foul total is the same	6-3
Shooting better than opponent from the field	eld 23-3189-22
Opponent shoots better from the field opponent from the field component shoots better from the field is the s Shooting percentage from the field is the s Shooting 50 percent or better from the field shooting 40-49.9 percent from the field shooting 30-39.9 percent from the field shooting under 30 percent from the field shooting the field sh	ame0-00-1
Shooting 50 percent or better from the field	d9-080-5
Shooting 30-39.9 percent from the field	3-233-5
Shooting under 30 percent from the field	0-1 3-9
Opponent shoots 50 percent or better from the Opponent shoots 40-49.9 percent from the	
Opponent shoots 40-49.9 percent from the Opponent shoots 30-39.9 percent from the Opponent shoots under 30 percent from the	e field9-277-53
Opponent shoots 30-39.9 percent from the	: 118149-2118-26

CATEGORY	TENNESSEE'S RECORD WHEN	
Made 3-pointer total is the same	CATEGORY	24-25RB ERA
Made 3-pointer total is the same	Opponent makes more 3-pointers	1/-3123-46 5-7 81-50
Making more free throws.         17-4         148-28           Opponent makes more free throws.         5-2         66-76           Made free-throw total is the same.         2-0         12-3           Recording more free-throw attempts.         16-4         138-30           Opponent has more free-throw attempts.         6-2         78-74           Attempted free-throw total is the same.         2-0         10-3           Shooting under 70 percent or better at the line.         7-1-1         73-43           Scoring more points off turnovers.         18-2         167-47           Opponent scores more points off turnovers.         6-3         55-55           Points off turnovers total is the same.         0-1         6-5           Scoring more paint points.         17-2         157-28           Opponent scores more paint points.         17-2         157-28           Opponent scores more paint points.         14-2         139-45           Opponent scores more second-chance points.         14-2         139-45           Opponent scores more fast-break points.         15-2         131-24           Opponent scores more fast-break points.         15-2         131-24           Opponent scores more bench points.         10-1         17-0           Scoring more benc	Made 3-pointer total is the same	2-022-11
Making more free throws.         17-4         148-28           Opponent makes more free throws.         5-2         66-76           Made free-throw total is the same.         2-0         12-3           Recording more free-throw attempts.         16-4         138-30           Opponent has more free-throw attempts.         6-2         78-74           Attempted free-throw total is the same.         2-0         10-3           Shooting under 70 percent or better at the line.         7-1-1         73-43           Scoring more points off turnovers.         18-2         167-47           Opponent scores more points off turnovers.         6-3         55-55           Points off turnovers total is the same.         0-1         6-5           Scoring more paint points.         17-2         157-28           Opponent scores more paint points.         17-2         157-28           Opponent scores more paint points.         14-2         139-45           Opponent scores more second-chance points.         14-2         139-45           Opponent scores more fast-break points.         15-2         131-24           Opponent scores more fast-break points.         15-2         131-24           Opponent scores more bench points.         10-1         17-0           Scoring more benc	Shooting 35 percent or better on 3-pointers	15-2 133-31
Opponent makes more free throws.         5-2. 66-76           Made free-throw total is the same.         2-0. 12-3           Recording more free-throw attempts.         16-4. 138-30           Opponent has more free-throw attempts.         6-2. 78-74           Attempted free-throw total is the same.         2-0	Shooting under 35 percent on 3-pointers	9-4 93-76
Opponent has more free-throw attempts. 6-2 - // 8-74 Attempted free-throw total is the same. 2-0 10-3 Shooting 70 percent or better at the line. 7-5 - 153-64 Shooting under 70 percent at the line. 7-1 - 73-43 Scoring more points off turnovers. 18-2 - 167-47 Opponent scores more points off turnovers. 6-3 - 53-55 Points off turnovers total is the same. 0-1 - 6-5 Scoring more paint points. 17-2 - 157-28 Opponent scores more paint points. 17-2 - 157-28 Opponent scores more paint points. 5-4 - 55-75 Paint point total is the same. 2-0 14-4 Scoring more second-chance points. 14-2 - 139-45 Opponent scores more second-chance points. 14-2 - 139-45 Opponent scores more second-chance points. 7-4 - 76-56 Second-chance point total is the same. 3-0 11-6 Scoring more fast-break points. 15-2 131-24 Scoring more bench points. 13-1 137-46 Opponent scores more bench points. 10-4 80-56 Bench point total is the same. 1-1 9-5 Six players score in double figures. 1-0 - 6-1 Five players score in double figures. 1-0 - 8-3 Four players score in double figures. 3-0 - 28-5 Four players score in double figures. 3-0 - 28-5 Four players score in double figures. 3-1 Scoring between 50-59 points. 0-1 - 1-5 Scoring between 50-59 points. 0-1 - 3-2 Scoring between 50-59 points. 0-1 - 3-2 Scoring between 50-59 points. 0-1 - 3-2 Scoring between 50-69 points. 0-1 - 3-2 Scoring between 50-69 points. 10-3 - 3-3 Scoring between 50-69 points. 10-3 - 3-3 Scoring between 50-69 points. 10-3 Scori	Making more free throws	17-4148-28
Opponent has more free-throw attempts. 6-2 - // 8-74 Attempted free-throw total is the same. 2-0 10-3 Shooting 70 percent or better at the line. 7-5 - 153-64 Shooting under 70 percent at the line. 7-1 - 73-43 Scoring more points off turnovers. 18-2 - 167-47 Opponent scores more points off turnovers. 6-3 - 53-55 Points off turnovers total is the same. 0-1 - 6-5 Scoring more paint points. 17-2 - 157-28 Opponent scores more paint points. 17-2 - 157-28 Opponent scores more paint points. 5-4 - 55-75 Paint point total is the same. 2-0 14-4 Scoring more second-chance points. 14-2 - 139-45 Opponent scores more second-chance points. 14-2 - 139-45 Opponent scores more second-chance points. 7-4 - 76-56 Second-chance point total is the same. 3-0 11-6 Scoring more fast-break points. 15-2 131-24 Scoring more bench points. 13-1 137-46 Opponent scores more bench points. 10-4 80-56 Bench point total is the same. 1-1 9-5 Six players score in double figures. 1-0 - 6-1 Five players score in double figures. 1-0 - 8-3 Four players score in double figures. 3-0 - 28-5 Four players score in double figures. 3-0 - 28-5 Four players score in double figures. 3-1 Scoring between 50-59 points. 0-1 - 1-5 Scoring between 50-59 points. 0-1 - 3-2 Scoring between 50-59 points. 0-1 - 3-2 Scoring between 50-59 points. 0-1 - 3-2 Scoring between 50-69 points. 0-1 - 3-2 Scoring between 50-69 points. 10-3 - 3-3 Scoring between 50-69 points. 10-3 - 3-3 Scoring between 50-69 points. 10-3 Scori	Opponent makes more free throws	5-266-76
Opponent has more free-throw attempts. 6-2 - // 8-74 Attempted free-throw total is the same. 2-0 10-3 Shooting 70 percent or better at the line. 7-5 - 153-64 Shooting under 70 percent at the line. 7-1 - 73-43 Scoring more points off turnovers. 18-2 - 167-47 Opponent scores more points off turnovers. 6-3 - 53-55 Points off turnovers total is the same. 0-1 - 6-5 Scoring more paint points. 17-2 - 157-28 Opponent scores more paint points. 17-2 - 157-28 Opponent scores more paint points. 5-4 - 55-75 Paint point total is the same. 2-0 14-4 Scoring more second-chance points. 14-2 - 139-45 Opponent scores more second-chance points. 14-2 - 139-45 Opponent scores more second-chance points. 7-4 - 76-56 Second-chance point total is the same. 3-0 11-6 Scoring more fast-break points. 15-2 131-24 Scoring more bench points. 13-1 137-46 Opponent scores more bench points. 10-4 80-56 Bench point total is the same. 1-1 9-5 Six players score in double figures. 1-0 - 6-1 Five players score in double figures. 1-0 - 8-3 Four players score in double figures. 3-0 - 28-5 Four players score in double figures. 3-0 - 28-5 Four players score in double figures. 3-1 Scoring between 50-59 points. 0-1 - 1-5 Scoring between 50-59 points. 0-1 - 3-2 Scoring between 50-59 points. 0-1 - 3-2 Scoring between 50-59 points. 0-1 - 3-2 Scoring between 50-69 points. 0-1 - 3-2 Scoring between 50-69 points. 10-3 - 3-3 Scoring between 50-69 points. 10-3 - 3-3 Scoring between 50-69 points. 10-3 Scori	Recording more free-throw attempts	12-3 2-U 16-4 138-30
Attempted free-throw total is the same. 2-0 153-64 Shooting O percent or better at the line 17-5 153-64 Shooting under 70 percent at the line 77-1 73-43 Scoring more points off turnovers 18-2 167-47 Opponent scores more points off turnovers 6-3 53-55 55 Points off turnovers total is the same 0-1 6-5 Scoring more paint points 17-2 157-28 Points off turnovers total is the same 2-0 14-4 Scoring more paint points 5-4 55-75 Paint point total is the same 2-0 14-4 Scoring more second-chance points 14-2 139-45 Opponent scores more second-chance points 7-4 76-56 Second-chance point total is the same 3-0 11-6 Second-chance point total is the same 0-0 17-10 Scoring more fast-break points 13-13-14 Opponent scores more fast-break points 13-13-46 Opponent scores more bench points 13-13-137-46 Opponent scores more bench points 13-1 137-46 Second-chance point total is the same 1-1 9-5 Six players score in double figures 1-0 6-1 Five players score in double figures 1-0 6-1 Five players score in double figures 3-0 28-5 Sour players score in double figures 3-0 28-5 Sour players score in double figures 3-0 28-5 Sour players score in double figures 3-2 24-25 One player score in double figures 3-2 24-25 One players score in double figures 3-2 24-25 One player score in double figures 3-2 24-25 One players score in double figures 3-2 24-25 One pla	Opponent has more free-throw attempts	6-278-74
Scoring more points off turnovers.   18-2	Attempted free-throw total is the same	2-0 10-3
Scoring more points off turnovers.   18-2	Shooting 70 percent or better at the line	17-5153-64
Opponent scores more points off turnovers         6-3         53-55           Points off turnovers total is the same         .0-1         .6-5           Scoring more paint points         .17-2         .157-28           Opponent scores more paint points         .5-4         .55-75           Paint point total is the same         .2-0         .14-4           Scoring more second-chance points         .14-2         .139-45           Opponent scores more second-chance points         .7-4         .76-56           Scoring more fast-break points         .15-2         .131-24           Scoring more bench points         .15-2         .131-24           Opponent scores more fast-break points         .9-4         .78-73           Fast-break point total is the same         .0-0         .17-10           Scoring more bench points         .10-4         .80-56           Bench point total is the same         .10-4         .80-56           Sench point total is the same         .10-4         .80-56           Bench point total is the same         .10-4         .80-56           Six players score in double figures         .10-4         .80-56           Four players score in double figures         .10-4         .80-56           Four players score in double figures <td< td=""><td>Shooting under 70 percent at the line</td><td>/-1 /3-43</td></td<>	Shooting under 70 percent at the line	/-1 /3-43
Points off turnovers total is the same         .0-1         .6-5           Scoring more paint points         .17-2         .157-28           Opponent scores more paint points         .5-4         .55-75           Paint point total is the same         .2-0         .14-4           Scoring more second-chance points         .7-4         .76-56           Second-chance point total is the same         .3-0         .11-6           Scoring more fast-break points         .9-4         .78-73           Fast-break point total is the same         .0-0         .17-10           Scoring more bench points         .9-4         .78-73           Opponent scores more bench points         .10-4         .80-56           Bench point total is the same         .10-4         .80-56           Bench point total is the same         .1-1         .9-5           Six players score in double figures         .1-0         .6-1           Five players score in double figures         .3-0         .28-5           Four players score in double figures         .3-0         .28-5           Four players score in double figures         .9-1         .8-7           Scoring players score in double figures         .9-1         .8-2           Scoring between 50-59 points         .0-1         <	Scoring more points off turnovers	18-2 167-47
Scoring more paint points         17-2         157-28           Opponent scores more paint points         5-4         55-75           Paint point total is the same         2-0         14-4           Scoring more second-chance points         7-4         76-56           Second-chance point total is the same         3-0         11-6           Scoring more fast-break points         15-2         131-24           Opponent scores more fast-break points         9-4         78-73           Fast-break point total is the same         0-0         17-10           Scoring more bench points         13-1         137-46           Opponent scores more bench points         10-4         80-56           Deponent scores more bench points         10-4         80-56           Six players score in double figures         3-0         28-5           Six players score in double figures         3-0         28-5           Four players score in double figures         3-0         28-5           Four players score in double figures         3-2         22-25           Four players score in double figures         3-2         22-25           Four players score in double figures         3-2         22-25           Four players score in double figures         3-2         22-2	Opponent scores more points off turnovers	6-353-55
Scoring more second-chance points	Scoring more paint points	17-2 157-28
Scoring more second-chance points	Opponent scores more paint points	5-455-75
Opponent scores more second-chance points         .7-4         .76-56           Second-chance point total is the same         .3-0         .11-6           Scoring more fast-break points         .9-4         .78-73           Fast-break point total is the same         .0-0         .17-10           Scoring more bench points         .13-1         .137-14           Opponent scores more bench points         .10-4         .80-56           Bench point total is the same         .1-1         .9-5           Six players score in double figures         .1-0         .6-1           Five players score in double figures         .3-0         .28-5           Four player score in double figures         .3-0         .28-5           Four players score in double figures         .3-2         .24-25           One players score in double figures         .3-2         .24-25           One player score in double figures         .0-0         .4-7           Zero players score in double figures         .0-0         .4-7           Scoring player score in double figures         .0-0         .2-1           Scoring between 50-59 points         .0-1         .8-24           Scoring between 50-59 points         .0-1         .8-24           Scoring between 50-59 points         .0-1 <td>Paint point total is the same</td> <td> 2-0 14-4</td>	Paint point total is the same	2-0 14-4
Second-chance point total is the same         3-0         11-6           Scoring more fast-break points         15-2         131-24           Opponent scores more fast-break points         9-4         78-73           Fast-break point total is the same         0-0         17-10           Opponent scores more bench points         13-1         137-46           Opponent scores more bench points         10-4         80-56           Bench point total is the same         1-1         9-5           Six players score in double figures         1-0         6-1           Five players score in double figures         3-0         28-5           Four players score in double figures         9-1         87-20           Three players score in double figures         9-1         87-20           Three players score in double figures         0-0         2-1           Scoring player score in double figures         0-0         2-2           Scoring under 50 points         0-1         1-5           Scoring between 50-59 points         0-1         1-5           Scoring between 50-59 points         0-1         1-5           Scoring between 60-69 points         6-1         39-40           Scoring between 70-79 points         10-3         35-2	Opponent scores more second-chance points	7-45 76-56
Scoring more fast-break points.         15-2         131-24           Opponent scores more fast-break points.         9-4         78-73           Fast-break point total is the same.         0-0         17-10           Scoring more bench points.         13-1         137-1           Opponent scores more bench points.         10-4         80-56           Bench point total is the same.         1-1         9-5           Six players score in double figures.         1-0         6-1           Five players score in double figures.         3-0         28-5           Four players score in double figures.         3-1         28-5           Four players score in double figures.         3-2         24-25           Tone player score in double figures.         3-2         24-25           One player score in double figures.         0-0         4-7           Zero players score in double figures.         0-0         0-1           Scoring blayers score in double figures.         0-0         0-1           Scoring blayer score in double figures.         0-0         0-1           Scoring blayer score in double figures.         0-0         0-1           Scoring blayer score in double figures.         0-0         0-1           Scoring between 50-59 points.         0-1 <td></td> <td></td>		
Scoring more bench points	Scoring more fast-break points	15-2 131-24
Scoring more bench points	Opponent scores more fast-break points	9-478-73
Opponent scores more bench points         10-4         80-56           Bench point total is the same         1-1         9-5           Six players score in double figures         3-0         28-5           Four players score in double figures         3-1         87-20           Three players score in double figures         9-1         87-20           Three players score in double figures         3-2         24-25           One player score in double figures         0-0         4-7           Zero players score in double figures         0-0         4-7           Scoring between 50-59 points         0-1         1-5           Scoring between 50-59 points         0-1         8-24           Scoring between 60-69 points         6-1         39-40           Scoring between 80-89 points         5-0         69-9           Scoring between 80-89 points         5-0         69-9           Scoring between 90-99 points         2-0         27-3           Scoring between 80-89 points         4-0         33-0           Opp	Scoring more banch points	17-10 17-146   177-46
Bench point total is the same.         1-1         9-5           Six players score in double figures         3-0         28-5           Four players score in double figures         9-1         87-20           Three players score in double figures         3-2         24-25           Two players score in double figures         0-0         4-7           Two players score in double figures         0-0         4-7           Zero players score in double figures         0-0         4-7           Scoring patres         0-1         1-5           Scoring between 50-59 points         0-1         8-24           Scoring between 60-69 points         0-1         8-24           Scoring between 70-79 points         10-3         7-5-26           Scoring between 70-79 points         10-3         7-5-26           Scoring between 80-89 points         5-0         69-9           Scoring between 90-99 points         2-0         27-3           Scoring between 90-99 points         2-0         27-3           Scoring between 90-99 points         4-0         33-0           Opponent scores under 50 points         4-0         33-0           Opponent scores between 50-59 points         8-1         62-8           Opponent scores between 50-59 p	Opponent scores more bench points	10-480-56
Four players score in double figures	Bench point total is the same	9-5
Four players score in double figures	Six players score in double figures	1-0 6-1
Four players score in double figures	Five players score in double figures	1-0
Three players score in double figures	Four players score in double figures	9-187-20
One player score in double figures         0-0         4-7           Zero players score in double figures         0-0         2-1           Scoring under 50 points         0-1         1-5           Scoring between 60-69 points         6-1         39-40           Scoring between 70-79 points         10-3         75-26           Scoring between 80-89 points         5-0         69-9           Scoring between 80-89 points         2-0         27-3           Scoring 100 or more points         4-0         33-0           Opponent scores under 50 points         4-0         33-0           Opponent scores between 60-69 points         7-0         75-18           Opponent scores between 60-69 points         7-0         75-18           Opponent scores between 70-79 points         4-5         4-2           Opponent scores between 80-89 points         1-0         11-31           Opponent scores between 90-99 points         0-0         3-6           Opponent scores between 90-99 points         0-0         3-6           Opponent scores 100 or more points         0-0         0-0           Being the first team to score 10 points         16-0           Being the first team to score 20 points         19-2           Being the first team to score 30 poi	Three players score in double figures	0_7 75_/0
Scoring under 50 points	One players score in double figures	3-224-25
Scoring under 50 points	Zero player score in double figures	0-04-7
Scoring between 50-59 points         0-1         8-24           Scoring between 60-69 points         6-1         39-40           Scoring between 70-79 points         10-3         75-26           Scoring between 90-89 points         5-0         69-9           Scoring between 90-99 points         2-0         27-3           Scoring between 90-99 points         1-0         7-0           Opponent scores under 50 points         4-0         33-0           Opponent scores between 50-59 points         8-1         62-8           Opponent scores between 60-69 points         7-0         75-18           Opponent scores between 60-69 points         7-0         11-31           Opponent scores between 80-89 points         1-0         11-31           Opponent scores between 90-99 points         0-0         0-2           Being the first team to score 10 points         16-0         11-31           Opponent scores between 90-99 points         0-0         0-2           Being the first team to score 30 points         19-2         19-2           Being the first team to score 30 points         19-2         19-2           Being the first team to score 30 points         17-2         2-2           Being the first team to score 40 points         17-2         2-2 <td></td> <td></td>		
Scoring Detween 80-89 points   2-0   27-3	Scoring under 50 points	0-1 1-5
Scoring Detween 80-89 points   2-0   27-3	Scoring between 50-59 points	8-24 6-1 م-40
Scoring Detween 80-89 points   2-0   27-3	Scoring between 70-79 points	10-3 75-26
Scoring 100 or more points   1-0   7-0	Scoring between 80-89 points	5-0 69-9
Opponent scores under 50 points.         4-0         33-0           Opponent scores between 60-69 points.         8-1         62-8           Opponent scores between 60-69 points.         7-0         75-18           Opponent scores between 80-89 points.         1-0         11-31           Opponent scores between 90-99 points.         0-0         3-6           Opponent scores between 90-99 points.         0-0         3-6           Opponent scores 100 or more points.         16-0           Being the first team to score 10 points.         16-0           Being the first team to score 30 points.         19-2           Being the first team to score 30 points.         17-2           Being the first team to score 40 points.         17-2           Being the first team to score 60 points.         17-2           Being the first team to score 60 points.         21-2           Being the first team to score 80 points.         3-0           Being the first team to score 90 points.         3-0           Being the first team to score 90 points.         3-0           Being the first team to score 90 points.         3-0           Being the first team to score 90 points.         3-0           Being the first team to score 90 points.         3-0           Being the first team to score 90 points.	Scoring between 90-99 points	2-0 27-3
Opponent scores between 60-59 points.         8-1         62-8           Opponent scores between 60-69 points.         7-0         75-18           Opponent scores between 70-79 points.         4-5         42-42           Opponent scores between 80-89 points.         1-0         11-31           Opponent scores between 90-99 points.         0-0         3-6           Opponent scores 100 or more points.         0-0         0-2           Being the first team to score 20 points.         19-2           Being the first team to score 30 points.         19-2           Being the first team to score 40 points.         17-1           Being the first team to score 50 points.         17-2           Being the first team to score 50 points.         17-2           Being the first team to score 70 points.         17-0           Being the first team to score 80 points.         8-0           Being the first team to score 90 points.         3-0           Being the first team to score 90 points.         3-0           Being the first team to score 100 points.         1-0           Tipping off in morning (before noon local).         2-0         6-7           Tipping off in morning (before noon local).         9-1         .66-42           Tipping off in evening (5 p.m. or later local).         13-5         1	· · ·	
Opponent scores between 60-59 points.         8-1         62-8           Opponent scores between 60-69 points.         7-0         75-18           Opponent scores between 70-79 points.         4-5         42-42           Opponent scores between 80-89 points.         1-0         11-31           Opponent scores between 90-99 points.         0-0         3-6           Opponent scores 100 or more points.         0-0         0-2           Being the first team to score 20 points.         19-2           Being the first team to score 30 points.         19-2           Being the first team to score 40 points.         17-1           Being the first team to score 50 points.         17-2           Being the first team to score 50 points.         17-2           Being the first team to score 70 points.         17-0           Being the first team to score 80 points.         8-0           Being the first team to score 90 points.         3-0           Being the first team to score 90 points.         3-0           Being the first team to score 100 points.         1-0           Tipping off in morning (before noon local).         2-0         6-7           Tipping off in morning (before noon local).         9-1         .66-42           Tipping off in evening (5 p.m. or later local).         13-5         1	Opponent scores under 50 points	4-033-0
Opponent scores between 70-79 points.         .4-5. 42-42           Opponent scores between 80-89 points.         .0-0	()nnonent scores between 5()-59 noints	8-1 62-8
Being the first team to score 10 points. 16-0 Being the first team to score 20 points 19-2 Being the first team to score 30 points 21-2 Being the first team to score 30 points 17-1 Being the first team to score 50 points 17-2 Being the first team to score 60 points 17-2 Being the first team to score 60 points 17-0 Being the first team to score 80 points 8-0 Being the first team to score 90 points 8-0 Being the first team to score 90 points 17-0 Being the first team to score 90 points 10-0  Tipping off in morning (before noon local) 2-0 6-7 Tipping off in morning (before noon local) 9-1 6-6-42 Tipping off in afternoon (12-4:59 p.m. local) 9-1 6-7 Tipping off in evening (5 p.m. or later local) 13-5 154-58  Playing in November 7-0 44-14 Playing in December 6-0 48-12 Playing in February 6-1 49-31 Playing in February 6-1 49-31 Playing on Weekdays 14-4 54-29 Playing on Weekdays 14-4 33-21  Playing on Monday 2-0 7-2 Playing on Weekeds 10-2 87-58  Playing on Tuesday 6-3 60-17 Playing on Thursday 1-0 13-5 Playing on Friday 9-2 75-51 Playing on Sturday 9-2 75-51 Playing on Sturday 9-2 75-51 Playing on Sturday 9-2 75-51 Playing or Sturday 9-2 75-51 Playing or Sturday 9-2 75-51 Playing or Sturday 9-2 75-51	Opponent scores between 60-69 points	/-0 /5-18
Being the first team to score 10 points. 16-0 Being the first team to score 20 points 19-2 Being the first team to score 30 points 21-2 Being the first team to score 30 points 17-1 Being the first team to score 50 points 17-2 Being the first team to score 60 points 17-2 Being the first team to score 60 points 17-0 Being the first team to score 80 points 8-0 Being the first team to score 90 points 8-0 Being the first team to score 90 points 17-0 Being the first team to score 90 points 10-0  Tipping off in morning (before noon local) 2-0 6-7 Tipping off in morning (before noon local) 9-1 6-6-42 Tipping off in afternoon (12-4:59 p.m. local) 9-1 6-7 Tipping off in evening (5 p.m. or later local) 13-5 154-58  Playing in November 7-0 44-14 Playing in December 6-0 48-12 Playing in February 6-1 49-31 Playing in February 6-1 49-31 Playing on Weekdays 14-4 54-29 Playing on Weekdays 14-4 33-21  Playing on Monday 2-0 7-2 Playing on Weekeds 10-2 87-58  Playing on Tuesday 6-3 60-17 Playing on Thursday 1-0 13-5 Playing on Friday 9-2 75-51 Playing on Sturday 9-2 75-51 Playing on Sturday 9-2 75-51 Playing on Sturday 9-2 75-51 Playing or Sturday 9-2 75-51 Playing or Sturday 9-2 75-51 Playing or Sturday 9-2 75-51	Opponent scores between 80-89 points	1-0 11-31
Being the first team to score 10 points. 16-0 Being the first team to score 20 points 19-2 Being the first team to score 30 points 21-2 Being the first team to score 30 points 17-1 Being the first team to score 50 points 17-2 Being the first team to score 60 points 17-2 Being the first team to score 60 points 17-0 Being the first team to score 80 points 8-0 Being the first team to score 90 points 8-0 Being the first team to score 90 points 17-0 Being the first team to score 90 points 10-0  Tipping off in morning (before noon local) 2-0 6-7 Tipping off in morning (before noon local) 9-1 6-6-42 Tipping off in afternoon (12-4:59 p.m. local) 9-1 6-7 Tipping off in evening (5 p.m. or later local) 13-5 154-58  Playing in November 7-0 44-14 Playing in December 6-0 48-12 Playing in February 6-1 49-31 Playing in February 6-1 49-31 Playing on Weekdays 14-4 54-29 Playing on Weekdays 14-4 33-21  Playing on Monday 2-0 7-2 Playing on Weekeds 10-2 87-58  Playing on Tuesday 6-3 60-17 Playing on Thursday 1-0 13-5 Playing on Friday 9-2 75-51 Playing on Sturday 9-2 75-51 Playing on Sturday 9-2 75-51 Playing on Sturday 9-2 75-51 Playing or Sturday 9-2 75-51 Playing or Sturday 9-2 75-51 Playing or Sturday 9-2 75-51	Opponent scores between 90-99 points	3-6
Being the first team to score 20 points 19-2 Being the first team to score 30 points 21-2 Being the first team to score 30 points 17-1 Being the first team to score 50 points 17-2 Being the first team to score 60 points 21-2 Being the first team to score 60 points 21-2 Being the first team to score 70 points 3-0 Being the first team to score 80 points 3-0 Being the first team to score 80 points 3-0 Being the first team to score 100 points 3-0 Being the first team to score 100 points 3-0 Being the first team to score 100 points 1-0  Tipping off in morning (before noon local) 2-0 6-7 Tipping off in afternoon (12-4:59 p.m. local) 9-1 66-42 Tipping off in evening (5 p.m. or later local) 13-5 154-58 Playing in November 7-0 44-14 Playing in December 6-0 48-12 Playing in December 6-0 48-12 Playing in February 6-1 49-31 Playing on Weekdays 14-4 54-29 Playing on Weekdays 14-4 139-49 Playing on Weekdays 10-2 87-58 Playing on Monday 6-3 60-17 Playing on Tuesday 6-3 60-17 Playing on Tuesday 1-0 13-5 Playing on Thursday 1-0 13-5 Playing on Sunday 9-2 75-51 Playing on Sunday 9-2 75-55 Playing on Sunday 1-0 112-7 Wearing white uniforms 3-0	Opponent scores 100 or more points	0-00-2
Being the first team to score 20 points 19-2 Being the first team to score 30 points 21-2 Being the first team to score 30 points 17-1 Being the first team to score 50 points 17-2 Being the first team to score 60 points 21-2 Being the first team to score 60 points 21-2 Being the first team to score 70 points 3-0 Being the first team to score 80 points 3-0 Being the first team to score 80 points 3-0 Being the first team to score 100 points 3-0 Being the first team to score 100 points 3-0 Being the first team to score 100 points 1-0  Tipping off in morning (before noon local) 2-0 6-7 Tipping off in afternoon (12-4:59 p.m. local) 9-1 66-42 Tipping off in evening (5 p.m. or later local) 13-5 154-58 Playing in November 7-0 44-14 Playing in December 6-0 48-12 Playing in December 6-0 48-12 Playing in February 6-1 49-31 Playing on Weekdays 14-4 54-29 Playing on Weekdays 14-4 139-49 Playing on Weekdays 10-2 87-58 Playing on Monday 6-3 60-17 Playing on Tuesday 6-3 60-17 Playing on Tuesday 1-0 13-5 Playing on Thursday 1-0 13-5 Playing on Sunday 9-2 75-51 Playing on Sunday 9-2 75-55 Playing on Sunday 1-0 112-7 Wearing white uniforms 3-0	Being the first team to score 10 points	16-0
Being the first team to score 50 points. 17-2 Being the first team to score 60 points. 21-2 Being the first team to score 60 points. 17-0 Being the first team to score 80 points. 8-0 Being the first team to score 80 points. 8-0 Being the first team to score 90 points. 3-0 Being the first team to score 100 points. 1-0  Tipping off in morning (before noon local). 2-0 6-7 Tipping off in morning (before noon local). 9-1 66-42 Tipping off in exempto (12-4:59 p.m. local). 9-1 66-42 Tipping off in evening (5 p.m. or later local). 13-5 154-58  Playing in November 7-0 44-14 Playing in December 6-0 48-12 Playing in January. 4-4 54-29 Playing in February. 6-1 49-31 Playing on Weekdays. 11-1 31-21  Playing on Weekdays. 12-2 87-58  Playing on Monday 2-0 7-2 Playing on Tuesday 6-3 60-17 Playing on Tuesday 1-0 13-5 Playing on Friday 1-0 13-5 Playing on Sunday 9-2 75-51 Playing on Sunday 9-2 75-55 Playing on Sunday 1-0 11-7  Wearing white uniforms. 13-0	Being the first team to score 20 points	19-2
Being the first team to score 50 points. 17-2 Being the first team to score 60 points. 21-2 Being the first team to score 60 points. 17-0 Being the first team to score 80 points. 8-0 Being the first team to score 80 points. 8-0 Being the first team to score 90 points. 3-0 Being the first team to score 100 points. 1-0  Tipping off in morning (before noon local). 2-0 6-7 Tipping off in morning (before noon local). 9-1 66-42 Tipping off in exempto (12-4:59 p.m. local). 9-1 66-42 Tipping off in evening (5 p.m. or later local). 13-5 154-58  Playing in November 7-0 44-14 Playing in December 6-0 48-12 Playing in January. 4-4 54-29 Playing in February. 6-1 49-31 Playing on Weekdays. 11-1 31-21  Playing on Weekdays. 12-2 87-58  Playing on Monday 2-0 7-2 Playing on Tuesday 6-3 60-17 Playing on Tuesday 1-0 13-5 Playing on Friday 1-0 13-5 Playing on Sunday 9-2 75-51 Playing on Sunday 9-2 75-55 Playing on Sunday 1-0 11-7  Wearing white uniforms. 13-0	Being the first team to score 30 points	21-2
Being the first team to score 70 points	Being the first team to score 40 points	/-  17.2
Being the first team to score 70 points	Reing the first team to score 50 points	1/-2 21-2
Tipping off in morning (before noon local). 2-0 6-7 Tipping off in afternoon (12-4:59 p.m. local) 9-1 66-42 Tipping off in evening (5 p.m. or later local) 13-5 154-58 Playing in November 7-0 44-14 Playing in December 6-0 48-12 Playing in January 4-4 54-29 Playing in February 6-1 49-31 Playing in March 1-1 31-21 Playing on Weekdays 14-4 33-21 Playing on Weekdays 10-2 87-58 Playing on Monday 2-0 7-2 Playing on Tuesday 6-3 60-17 Playing on Tuesday 1-0 13-5 Playing on Thursday 1-0 13-5 Playing on Friday 9-2 75-51 Playing on Sunday 9-2 75-55 Playing on Sunday 1-0 12-7 Wearing White uniforms 3-0	Being the first team to score 70 points	17-0
Tipping off in morning (before noon local). 2-0 6-7 Tipping off in afternoon (12-4:59 p.m. local) 9-1 66-42 Tipping off in evening (5 p.m. or later local) 13-5 154-58 Playing in November 7-0 44-14 Playing in December 6-0 48-12 Playing in January 4-4 54-29 Playing in February 6-1 49-31 Playing in March 1-1 31-21 Playing on Weekdays 14-4 33-21 Playing on Weekdays 10-2 87-58 Playing on Monday 2-0 7-2 Playing on Tuesday 6-3 60-17 Playing on Tuesday 1-0 13-5 Playing on Thursday 1-0 13-5 Playing on Friday 9-2 75-51 Playing on Sunday 9-2 75-55 Playing on Sunday 1-0 12-7 Wearing White uniforms 3-0	Being the first team to score 80 points	8-0
Tipping off in morning (before noon local). 2-0 6-7 Tipping off in afternoon (12-4:59 p.m. local) 9-1 66-42 Tipping off in evening (5 p.m. or later local) 13-5 154-58 Playing in November 7-0 44-14 Playing in December 6-0 48-12 Playing in January 4-4 54-29 Playing in February 6-1 49-31 Playing in March 1-1 31-21 Playing on Weekdays 14-4 33-21 Playing on Weekdays 10-2 87-58 Playing on Monday 2-0 7-2 Playing on Tuesday 6-3 60-17 Playing on Tuesday 1-0 13-5 Playing on Thursday 1-0 13-5 Playing on Friday 9-2 75-51 Playing on Sunday 9-2 75-55 Playing on Sunday 1-0 12-7 Wearing White uniforms 3-0	Being the first team to score 90 points	3-0
Tipping off in afternoon (12-4:59 p.m. local)       9-1. 66-42         Tipping off in evening (5 p.m. or later local)       13-5. 154-58         Playing in November       6-0. 48-12         Playing in December       6-0. 48-12         Playing in January       4-4. 54-29         Playing in February       6-1. 49-31         Playing on March       1-1. 31-21         Playing on Weekdays       14-4. 139-49         Playing on Weekends       10-2. 87-58         Playing on Monday       2-0. 7-2         Playing on Tuesday       6-3. 60-17         Playing on Wednesday       4-1. 44-17         Playing on Thursday       1-0. 13-5         Playing on Saturday       9-2. 75-51         Playing on Sunday       1-0. 15-8         Wearing or Sunday       1-0. 12-7         Wearing white uniforms       3-0	Being the first team to score 100 points	I-U
Tipping off in afternoon (12-4:59 p.m. local)       9-1. 66-42         Tipping off in evening (5 p.m. or later local)       13-5. 154-58         Playing in November       6-0. 48-12         Playing in December       6-0. 48-12         Playing in January       4-4. 54-29         Playing in February       6-1. 49-31         Playing on March       1-1. 31-21         Playing on Weekdays       14-4. 139-49         Playing on Weekends       10-2. 87-58         Playing on Monday       2-0. 7-2         Playing on Tuesday       6-3. 60-17         Playing on Wednesday       4-1. 44-17         Playing on Thursday       1-0. 13-5         Playing on Saturday       9-2. 75-51         Playing on Sunday       1-0. 15-8         Wearing or Sunday       1-0. 12-7         Wearing white uniforms       3-0	Tipping off in morning (before noon local)	2-0 6-7
Playing in November       7-0       44-14         Playing in December       6-0       48-12         Playing in January       4-4       54-29         Playing in February       6-1       49-31         Playing in March       1-1       31-21         Playing on Weekdays       14-4       139-49         Playing on Weekends       10-2       87-58         Playing on Monday       2-0       7-2         Playing on Tuesday       6-3       60-17         Playing on Wednesday       4-1       44-17         Playing on Thursday       1-0       15-8         Playing on Friday       1-0       15-8         Playing on Sunday       9-2       75-51         Playing on Wednesday       1-0       12-7         Wearing white uniforms       3-0	Tipping off in afternoon (12-4:59 p.m. local)	9-166-42
Playing in December       6-0       48-12         Playing in January       4-4       54-29         Playing in February       6-1       49-31         Playing in March       1-1       31-21         Playing on Weekdays       14-4       139-49         Playing on Weekends       10-2       87-58         Playing on Monday       2-0       7-2         Playing on Tuesday       6-3       60-17         Playing on Vednesday       4-1       44-17         Playing on Thursday       1-0       1.5-8         Playing on Friday       1-0       1.5-8         Playing on Sunday       9-2       75-51         Playing on Sunday       1-0       1.2-7         Wearing white uniforms       3-0	ripping off in evening (5 p.m. or later local)	15-5 154-58
Playing in January.       4-4       54-29         Playing in February.       6-1       49-31         Playing in March       1-1       31-21         Playing on Weekdays.       10-2       87-58         Playing on Monday       2-0       7-2         Playing on Tuesday.       6-3       60-17         Playing on Wednesday       4-1       44-17         Playing on Thursday.       1-0       1.5-8         Playing on Friday.       1-0       15-8         Playing on Sunday.       9-2       75-51         Playing on Sunday.       1-0       12-7         Wearing white uniforms.       3-0	Playing in November	7-044-14
Playing in February       6-1       49-31         Playing in March       1-1       31-21         Playing on Weekdays       14-4       139-49         Playing on Weekends       10-2       87-58         Playing on Monday       2-0       7-2         Playing on Tuesday       6-3       60-17         Playing on Wednesday       4-1       44-17         Playing on Triday       1-0       13-5         Playing on Saturday       9-2       75-51         Playing on Saturday       1-0       12-7         Wearing white uniforms       13-1         Wearing cream uniforms       3-0	Playing in December	6-048-12
Playing in March       1-1       31-21         Playing on Weekdays       14-4       139-49         Playing on Weekends       10-2       87-58         Playing on Monday       2-0       7-2         Playing on Tuesday       6-3       60-17         Playing on Wednesday       4-1       44-17         Playing on Thursday       1-0       15-8         Playing on Friday       1-0       15-8         Playing on Saturday       9-2       75-51         Playing on Sunday       1-0       12-7         Wearing white uniforms       3-0	Playing in January	4-4 54-29
Playing on Weekdays       14-4       139-49         Playing on Weekends       10-2       87-58         Playing on Monday       2-0       7-2         Playing on Tuesday       6-3       60-17         Playing on Wednesday       4-1       44-1         Playing on Thursday       1-0       .15-8         Playing on Friday       1-0       .15-8         Playing on Saturday       9-2       .75-51         Playing on Sunday       1-0       .12-7         Wearing white uniforms       13-1         Wearing cream uniforms       3-0	Playing in March	1-1 71-21
Playing on Weekends       10-2       87-58         Playing on Monday       2-0       7-2         Playing on Tuesday       6-3       60-17         Playing on Wednesday       4-1       44-17         Playing on Thursday       1-0       13-5         Playing on Friday       1-0       15-8         Playing on Saturday       9-2       75-51         Playing on Sunday       1-0       12-7         Wearing white uniforms       3-0		
Playing on Monday       2-0       7-2         Playing on Tuesday       6-3       60-17         Playing on Wednesday       4-1       44-17         Playing on Thursday       1-0       1.5-8         Playing on Friday       1-0       15-8         Playing on Saturday       9-2       75-51         Playing on Sunday       1-0       12-7         Wearing white uniforms       13-1         Wearing cream uniforms       3-0	Playing on Weekdays	14-4139-49
Playing on Tuesday	Playing on weekends	10-2 87-38
Playing on Wednesday       4-1       44-17         Playing on Thursday       1-0       .13-5         Playing on Friday       1-0       .15-8         Playing on Saturday       9-2       .75-51         Playing on Sunday       1-0       .12-7         Wearing white uniforms       13-1         Wearing cream uniforms       3-0	Playing on Monday	2-0 7-2
Playing on Thursday.       1-0       13-5         Playing on Friday.       1-0       15-8         Playing on Saturday.       9-2       75-51         Playing on Sunday       1-0       12-7         Wearing white uniforms.       13-1         Wearing cream uniforms.       3-0	Playing on Tuesday	6-360-17
Playing on Friday		
Playing on Saturday 9-2 75-51 Playing on Sunday 1-0 12-7 Wearing white uniforms 13-1 Wearing cream uniforms 3-0	Playing on Friday	1-015-8
Wearing white uniforms	Playing on Saturday	9-275-51
Wearing cream uniforms 3-0	Playing on Sunday	12-7
Wearing cream uniforms 3-0	Wearing white uniforms	13-1
Wearing orange uniforms6-5 Wearing black uniforms2-0	Wearing cream uniforms	3-0
wearing black uniformsZ-U	Wearing orange uniforms	6-5
	vvearing black uniforms	Z-U
	1 2 3 4 5 6	7 8 9
MARGIN OF VICTORY/DEFEAT	1 2 3 4 3 0	, , ,

# Tennessee: 15, at Florida, 1/7/25 Opponent: 15, vs. Western Carolina, 12/17/24 **Most Second-Half Points** Largest Halftime Lead **TEAM STREAKS** Overall: Lost 1 Home: Won 4 Away: Lost 1 Neutral: Won 3 SEC: Lost 1 SEC Away: Lost 1 Non-Con Neutral: Won 3 Overtime: Won 2 Down w/2m in Reg: Lost 1 Fewer TOs: Won 3 More TOs: Lost 1 Better A/T Ratio: Won 6 More Steals: Lost 1 Wins Losses

### LARGEST/SMALLEST POINT TOTALS

Most First-Half Points

Tennessee: 52, vs. Austin Peay, 11/17/24 Opponent: 41, at Vanderbilt, 1/18/25

UT Player: Chaz Lanier, 25, vs. Baylor in Nassau, 11/22/24 Opp. Player: Camryn Weston, 17, vs. Middle Tenn., 12/23/24

#### Fewest First-Half Points

Tennessee: 57, vs. Missouri, 2/5/25 Opponent: 48, vs. Kentucky, 1/28/25

UT Player: Zakai Zeigler, 22, vs. Vanderbilt, 2/15/25 **Opp. Player:** Tamar Bates, 22, vs. Missouri, 2/5/25

#### **Fewest Second-Half Points**

Tennessee: 28, at Florida, 1/7/25 Opponent: 15, vs. UT Martin, 11/27/24

**Tennessee:** 27 (47-20), vs. Baylor in Nassau, 11/22/24 **Opponent:** 19 (34-15), at Florida, 1/7/25

#### Largest Halftime Defict Overcome in a Victory

Tennessee: 13 (44-31), vs. Vanderbilt, 2/15/25 **Opponent:** 5 (41-36), at Ole Miss, 3/5/25

Largest Comeback in a Victory Tennessee: 16 (42-26 in 1H), vs. Vanderbilt, 2/15/25 Opponent: 9 (29-20 in 1H), at Ole Miss, 3/5/25

Largest Margin of Victory Tennessee: 48 (84-36), vs. Western Carolina, 12/17/24 Opponent: 30 (73-43), at Florida, 1/7/25

SEC Home: Won 4

Non-Con: Won 13 Non-Con Home: Won 36 Non-Con Away: Won 2

vs. AP Top Five: Won 1 vs. AP Top 10: Won 2 vs. AP Top 25: Won 1 vs. Unranked: Lost 1

Up at Half: Lost 1 Down at Half: Won 2 Tied at Half: Lost 2 Up w/10m in Reg: Lost 1 Down w/10m in Reg: Won 2 Up w/5m in Reg: Lost 1 Down w/5m in Reg: Lost 8 Up w/2m in Reg: Won 6

More Rebounds: Won 1 Fewer Rebounds: Lost 1 More Off. Rebs.: Won 1 Fewer Off. Rebs.: Lost 1

More Assists: Lost 1 Fewer Assists: Won 1

Worse A/T Ratio: Lost 2

Fewer Steals: Won 4

#### **TEAM STREAKS**

Better FG%: Lost 1 Worse FG%: Won 1

More 3PM: Lost 1 Fewer 3PM: Won 3 Better 3P%: Lost 1 Worse 3P%: Won 1

More FTM: Lost 1 Fewer FTM: Won 2 More FTA: Lost 1 Fewer FTA: Won 2 Better FT%: Lost 1 Worse FT%: Won 4

4+ Score 10+: Won 2 3 Score 10+: Lost 1 2 Score 10+: Won 1 **0-1 Score 10+:** Lost 1

Scoring <50: Lost 1 Scoring S0+: Won 4 Scoring S0+: Won 4 Scoring S0+: Won 4 Scoring S0+: Won 1 Scoring S0+: Lost 1

Scoring <80: Lost 1 Scoring 80+: Won 10 Scoring <90: Lost 1 Scoring 90+: Won 8

Allowing <50: Won 42 Allowing 50+: Lost 1 Allowing <60: Won 3 Allowing 60+: Lost 1 Allowing <70: Won 4 Allowing 70+: Lost 1 Allowing <80: Lost 1 Allowing 80+: Won 1 Allowing <90: Lost 1 Allowing 90+: Won 1

Morning Tip-off: Won 2 Afternoon Tip-off: Won 3 Evening Tip-off: Lost 1

Weekdays: Lost 1 Weekends: Won 5

#### ATTENDANCE SUMMARY

	GP	TOT	AVG	HI	LOW
Home	16	318,728	19,921	22,392	16,866
Away	11	137,950	12,541	20,076	8,522
Neutral	3	19,042	6,347	14,846	2,077
Total	30	471,212	16,008	22,272	2,077

16-19 20-24 25-29

30-34

35+

10 11-15

Wins Losses

### THE LAST TIME...

#### **LAST TIME A TENNESSEE PLAYER...**

- Scored 40+ Points: Dalton Knecht (40), vs. Kentucky, 3/9/24
  Scored 35+ Points: Dalton Knecht (37), vs. Purdue in NCAA
  Tournament (Detroit), 3/31/24
- Scored 30+ Points: Chaz Lanier (30), at Texas A&M, 2/22/25 Scored 25+ Points: Chaz Lanier (30), at Texas A&M, 2/22/25
- Scored 20+ Points off the Bench: Jordan Gainey (23), at Illinois, 12/14/24
- Scored 35+ Points in Back-To-Back Games: Dalton Knecht, 36 at Georgia (1/13/24) and 39 vs. Florida (1/16/24)
- Scored 30+ Points in Back-To-Back Games: Dalton Knecht, 32 at Vanderbilt (1/27/24) and 31 vs. South Carolina (1/30/24)
- Scored 25+ Points in Three-Plus Straight Games: Dalton Knecht (six), 28 at Mississippi State (1/10/24), 36 at Georgia (1/13/24), 39 vs. Florida (1/16/24), 25 vs. Alabama (1/20/24), 32 at Vanderbilt (1/27/24) and 31 vs. South Carolina (1/30/24)
- Scored 25+ Points in Back-to-Back Games: Chaz Lanier, 26 vs. Virginia (11/21/24) and 25 vs. Baylor (11/22/24), both in Baha Mar Championship (Nassau, Bahamas)
- Scored 20+ Points in Seven Straight Games: Kevin Punter Jr., 24 vs. Gardner-Webb (11/22/15), 26 vs. Army West Point (11/24/15), 24 vs. George Washington (12/27/15), 23 vs. Nl/24/36, 11/28/15), 27 at Butler (12/12/15), 24 vs. Florida Atlantic (12/16/15) and 23 vs. Gonzaga (12/19/15)
- Had 20+ Rebounds: Jeronne Maymon (20), vs. Memphis, 11/22/11
- Had 15+ Rebounds: Igor Miličić Jr. (18), vs. Arkansas, 1/4/25
- Had 10+ Off. Rebounds: Jeronne Maymon (10), vs. NC State, 12/18/13
- Had 7+ Off. Rebounds: Igor Miličić Jr. (7), vs. Georgia, 1/15/25
- Made 15+ FGs: Dyron Nix (15-19), vs. Tennessee Tech, 11/25/88
  Made 12+ FGs: Dalton Knecht (14-31), vs. Purdue in NCAA
  Tournament (Detroit). 3/31/24
- Made 10+ FGs: Chaz Lanier (10-18), at Texas A&M, 2/22/25
- Took 25+ FGs: Dalton Knecht (14-31), vs. Purdue in NCAA Tournament (Detroit), 3/31/24
- Took 20+ FGs: Chaz Lanier (10-20), vs. Arkansas, 1/4/25
- Shot 100 Percent (min. 10 FGM): Olivier Nkamhoua (10-10), at South Carolina, 1/7/23
- Shot 100 Percent (min. 7 FGM): Felix Okpara (7-7), at Vanderbilt, 1/18/25
- **Shot 100 Percent (min. 4 FGM):** Felix Okpara (6-6), at LSU, 2/25/25
- Shot over 75 Percent (min. 10 FGM): Jonas Aidoo (11-14), at Arkansas, 2/14/24
  Shot over 75 Percent (min. 8 FGM): Igor Miličić Jr. (8-10), vs.
- Missouri, 2/5/25 Shot over 75 Percent (min. 5 FGM): Felix Okpara (6-6), at
- **Shot over 75 Percent (min. 5 FGM):** Felix Okpara (6-6), at LSU, 2/25/25
- Made 12+ FGs in Back-to-Back Games: Dalton Knecht, 12-20 at Georgia (1/13/24) and 13-23 vs. Florida (1/16/24)
- Made 10+ FGs in Back-to-Back Games: Dalton Knecht, 13-21 at Vanderbilt (1/27/24) and 11-24 vs. South Carolina (1/30/24)
- Made 10+ FGs in Three-Plus Straight Games: Dalton Knecht, 10-18 at Mississippi State (1/10/24), 12-20 at Georgia (1/13/24) and 13-23 vs. Florida (1/16/23)
- Took 20+ FGs in Two Straight Games: Dalton Knecht, 8-21 vs. Creighton in NCAA Tournament (Detroit; 3/29/24) and 14-31 vs. Purdue in NCAA Tournament (Detroit; 3/31/24)
- Took 20+ FGs in Five Straight Games: Dalton Knecht, 12-20 at Georgia (1/13/24), 13-23 vs. Florida (1/16/23), 8-20 vs. Alabama (1/20/24), 13-21 at Vanderbilt (1/27/24) and 11-24 vs. South Carolina (1/30/24)
- **Made 8+ 3Ps:** Chaz Lanier (8-13), at Texas A&M, 2/22/25 **Made 7+ 3Ps:** Chaz Lanier (8-13), at Texas A&M, 2/22/25
- Made 6+ 3Ps: Chaz Lanier (8-13), at Texas A&M, 2/22/25 Made 5+ 3Ps Without a Miss: Santiago Vescovi (5-5), vs.
- Austin Peay, 12/21/22

  Made 3+ 3Ps Without a Miss: Zakai Zeigler (4-4), vs. Missouri, 2/5/25
- Took 15+ 3Ps: Chaz Lanier (6-16), vs. Norfolk State, 12/31/24 Took 12+ 3Ps: Chaz Lanier (8-13), at Texas A&M, 2/22/25 Took 10+ 3Ps: Chaz Lanier (8-13), at Texas A&M, 2/22/25
- Made 20+ FTs: Grant Williams (23-23), at Vanderbilt, 1/23/19 Made 15+ FTs: Grant Williams (23-23), at Vanderbilt, 1/23/19 Made 10+ FTs: Zakai Zeigler (10-12), at Texas A&M, 2/22/25

- Made 10+ FTs Without a Miss: Jaden Springer (10-10), at Vanderbilt. 2/24/21
- Made 7+ FTs Without a Miss: Zakai Zeigler (7-7), vs. Missouri, 2/5/25
- Took 20+ FTs: Grant Williams (23-23), at Vanderbilt, 1/23/19 Took 15+ FTs: Grant Williams (23-23), at Vanderbilt, 1/23/19 Took 10+ FTs: Zakai Zeigler (10-12), at Texas A&M, 2/22/25
- Made 8+ FTs Without a Miss in Back-to-Back Games: Dalton Knecht, 9-9 vs. Florida (1/16/24) and 8-8 vs. Alabama (1/20/24)
- Had 15+ Assists: Zakai Zeigler (15), at Ole Miss, 3/5/25 Had 12+ Assists: Zakai Zeigler (15), at Ole Miss, 3/5/25 Had 10+ Assists: Zakai Zeigler (15), at Ole Miss, 3/5/25 Had 7+ Assists with No TOs: Zakai Zeigler (14), vs. Texas A&M, 2/24/24
- Had 7+ Steals: Kennedy Chandler (7), vs. Presbyterian, 11/30/21 Had 6+ Steals: Zakai Zeigler (6), vs. Georgia, 1/15/25 Had 5+ Steals: Zakai Zeigler (5), vs. Mississippi State, 1/21/25
- Had 7+ Rlocks: Yves Pons (9) vs. Florida in SEC Tournament
- Had 7+ Blocks: Yves Pons (9), vs. Florida in SEC Tournament (Nashville, Tenn.), 3/12/21 (program record)
   Had 5+ Blocks: Cade Phillips (5), vs. Norfolk State, 12/31/24
- Played Every Second: Zakai Zeigler (40:00), vs. Creighton in NCAA Tournament (Detroit), 3/29/24
- Played Every Second in Back-to-Back Games: Zakai Zeigler, (40:00) vs. Exasa in NCAA Tournament (Charlotte; 3/23/24) and (40:00) vs. Creighton in NCAA Tournament (Detroit; 3/29/24)
- Converted 4-Point Play: Igor Miličić Jr. (0:40 left in 2H), at Ole Miss, 3/5/25
- Scored at Buzzer To Force Overtime: Robert Hubbs III, at Vanderbilt, 2/11/15 (driving layup as time expired to tie it at 67 [UT won, 76-73, in OT])
- Scored in Closing Seconds to Force Overtime: Josiah-Jordan James, vs. Texas Tech in Jimmy V Classic (New York City), 12//7/21 (transition 3-pointer with 31 seconds left in regulation to tie it at 44 [UT lost, 57-52, in OT])
- Scored at Buzzer to Win: Jahmai Mashack, vs. Alabama, 3/1/25 (35-footer after dribbling up the floor following a forced five-second call with 3.8 seconds left to win, 79-76)
- **Scored in Closing Seconds to Win:** Grant Williams, at Ole Miss, 2/27/19 (driving layup with three seconds left to win, 73-71)
- Scored 20+ Points in First Half: Chaz Lanier (22 of his 30), at Texas A&M, 2/22/25
- Scored 20+ Points in Second Half: Zakai Zeigler (all of his 22), vs. Vanderbilt, 2/15/25
- Scored 20+ in a Half in Two-Plus Straight Games: Dalton Knecht (three), 26 in 2H at Mississippi State (1/10/24), 20 in 2H at Georgia (1/13/24) and 22 in 1H vs. Florida (1/16/24)
- Scored 15+ in Five-Plus Straight Halves: Dalton Knecht (six), 26 in 2H at Mississippi State (1/10/24), 16 in 1H & 20 in 2H at Georgia (1/13/24), 22 in 1H & 17 in 2H vs. Florida (1/16/24) and 17 in 1H vs. Alabama (1/20/24)
- Scored 10+ in Both Halves of Back-to-Back Games: Chaz Lanier, 14 & 20 vs. Norfolk State (12/31/24) and 14 & 15 vs. Arkansas (1/4/25)
- Scored 10+ in Both Halves of Three Straight Games: Dalton Knecht (three), 14 & 13 vs. LSU (2/7/24), 10 & 12 at Texas A&M (2/10/24), 12 & 10 at Arkansas (2/14/24)
- Made 7+ 3Ps in a Half: Chaz Lanier (7-8), vs. Baylor in Baha Mar Championship (Nassau, Bahamas), 11/22/24
- Made 5+ 3Ps in a Half: Chaz Lanier (6-7), at Texas A&M, 2/22/25
- **Had a 4x5 Game:** Armani Moore (6 pts, 6 reb, 5 ast, 5 blk), vs. Texas A&M, 1/9/16
- Had a PTS/AST Double-Double: Zakai Zeigler (16 pts, 10 ast), at Vanderbilt, 1/18/25
- Had a PTS/REB Double-Double: Igor Miličić Jr. (21 pts, 10 reb), vs. Missouri, 2/5/25
- Had a 20-Point Double-Double with Assists: Zakai Zeigler (26 pts, 13 ast), at Kentucky, 2/3/24 Had a 20-Point Double-Double with Rebounds: Igor Miličić Jr.
- (21 pts, 10 reb), vs. Missiouri, 2/5/25
- Had A 15-15 Game: Zakai Zeigler (17 pts, 15 ast), vs. Middle Tennessee, 12/23/24
   Had A Triple-Double: Tyler Smith (12 pts, 10 reb, 10 ast), vs.
- Had A Triple-Double: Tyler Smith (12 pts, 10 reb, 10 ast), vs. UNC Asheville, 12/3/08 (only triple-double in UT history)
- Was Called for a Technical Foul: Zakai Zeigler, vs. Vanderbilt, 2/15/25
- Was Ejected: Yemi Makanjuola (type-2 flagrant foul), at Vanderbilt, 1/24/12

#### LAST TIME A TENNESSEE FRESHMAN...

- Scored 30+ Points: Jaden Springer (30), vs. Georgia, 2/10/21 Scored 25+ Points: Julian Phillips (25) vs. USC in Battle 4 Atlantis (Paradise Island, Bahamas), 11/24/22
- Scored 20+ Points: Julian Phillips (25) vs. USC in Battle 4 Atlantis (Paradise Island, Bahamas), 11/24/22
- Had 12+ Rebounds: Olivier Nkamhoua (13), vs. Florida A&M,
- Had 10+ Rebounds: Tobe Awaka (10), at Auburn, 3/4/23
- Had 7+ Offensive Rebounds: Olivier Nkamhoua (7), vs. Florida A&M. 12/4/19
- Had 5+ Offensive Rebounds: Tobe Awaka (5), vs. Arkansas, 2/28/23
- Made 12+ FGs: Kennedy Chandler (13-20), at Colorado, 12/4/21)
- Made 10+ FGs: Kennedy Chandler (13-20), at Colorado, 12/4/21)
- Made 8+ FGs: Kennedy Chandler (9-19), vs. Michigan in NCAA Tournament (Indianapolis), 3/19/22
- Took 20+ FGs: Kennedy Chandler (13-20), at Colorado,
- Took 15+ FGs: Kennedy Chandler (9-19), vs. Michigan in NCAA Tournament (Indianapolis), 3/19/22
- Shot 100 Percent (min. 5 FGM): Derrick Walker (5-5), at South Carolina. 1/20/18
- Shot 100 Percent (min. 4 FGM): Josiah-Jordan James (4-4), vs. Washington in James Naismith Classic (Toronto, Ontario), 11/16/19
- Shot over 75 Percent (min. 10 FGM): Grant Williams (10-12), vs. Lipscomb. 12/15/16
- Shot over 75 Percent (min. 8 FGM): Kennedy Chandler (9-12), at Missouri, 2/22/22
- at Missouri, 2/22/22 **Shot over 75 Percent (min. 5 FGM):** Julian Phillips (5-6), vs. Mississippi State. 1/3/23
- Made 7+ 3Ps: Lamonte' Turner (7-11), vs. Presbyterian, 12/6/16 Made 6+ 3Ps: Santiago Vescovi (6-13), vs. LSU, 1/4/20 (collegiate debut)
- Made 5+ 3Ps: Kennedy Chandler (5-6), vs. Arkansas, 3/5/22
  Made 44 3Ps Without a Miss: Kennedy Chandler (4-4), vs. UT
  Martin, 11/9/21 (collegiate debut)
- Took 12+ 3Ps: Chris Lofton (5-13), at Kentucky, 3/2/05 Took 10+ 3Ps: Santiago Vescovi (4-11), vs. Kentucky, 2/8/20 Took 8+ 3Ps: Zakai Zeigler (2-8), vs. Ole Miss, 1/5/22
- Made 12+ FTs: Grant Williams (12-13), vs. Missouri, 2/18/17 Made 10+ FTs: Julian Phillips (10-12) vs. USC in Battle 4 Atlantis (Paradise Island, Bahamas), 11/24/22
- Made 8+ FTs: Julian Phillips (10-12) vs. USC in Battle 4 Atlantis (Paradise Island, Bahamas), 11/24/22
- Made 10+ FTs Without a Miss: Jaden Springer (10-10), at Vanderbilt, 2/24/21
- Made 7+ FTs Without a Miss: Julian Phillips vs. Alcorn State, 12/4/22
- **Took 12+ FTs:** Julian Phillips (10-12) vs. USC in Battle 4 Atlantis (Paradise Island, Bahamas), 11/24/22
- Took 10+ FTs: Julian Phillips (7-10), vs. Eastern Kentucky, 12/7/22
- **Had 10+ Assists:** Kennedy Chandler (10), at South Carolina, 2/5/22
- Had 7+ Assists: Kennedy Chandler (9), vs. Michigan in NCAA Tournament (Indianapolis), 3/19/22
   Had 5+ Assists: Julian Phillips (6), vs. Georgia, 1/25/23
- Had 5+ Assists: Julian Phillips (6), vs. Georgia, 1/25/23
  Had 7+ Assists Without no TOs: Kennedy Chandler (7) vs.
  Texas A&M in SEC Tournament (Tampa, Fla.), 3/13/22
- Had 5+ Assists Without no TOs: Kennedy Chandler (7) vs. Texas A&M in SEC Tournament (Tampa, Fla.), 3/13/22
- Had 7+ Steals: Kennedy Chandler (7) vs. Presbyterian, 11/30/21
  Had 5+ Steals: Kennedy Chandler (5) and Zakai Zeigler (5), at Mississippi State, 2/9/22
- Had 5+ Blocks: Grant Williams (6), at Texas A&M, 12/29/16
- Had 4+ Blocks: Grant Williams (4), at LSU, 3/1/17
- Had 3+ Blocks: Jonas Aidoo (3), vs. Arkansas, 3/5/22
- Had at PTS/AST Double-Double: Kennedy Chandler (11pts, 10ast), at South Carolina, 2/5/22
- Had a PTS/REB Double-Double: Julian Phillips (18pts, 11reb), at Mississippi State, 1/17/23
- Had 20-Point Double-Double: Tobias Harris (21pts, 11reb), at Arkansas 1/8/11

### THE LAST TIME...

#### **LAST TIME TENNESSEE..**

Won by 50+ Points: 94-40 (+54), vs. Alcorn State, 12/4/22 Won by 40+ Points: 84-36 (+48), vs. Western Carolina, 12/17/24 Won by 35+ Points: 84-36 (+48), vs. Western Carolina, 12/17/24 Won by 30+ Points: 84-36 (+48), vs. Western Carolina, 12/17/24 Won by 25+ Points: 84-36 (+48), vs. Western Carolina, 12/17/24 Won by 20+ Points: 64-44 (+20), vs. Florida, 2/1/25 Won by One Possession: 79-76 (+3), vs. Alabama, 3/1/25 Won by One Point: 69-68, at Alabama, 2/4/20

Won by 35+ Points in Back-to-Back Games: 92-57 (+35) vs. Montana (11/13/24) and 103-68 (+35) vs. Austin Peay (11/17/24)

Won by 30+ Points in Three Straight Games: 76-40 (+36) vs. McNeese State (11/30/22), 94-40 (+54) vs. Alcorn State (1/4/22), 84-49 (+35) vs. Eastern Kentucky (12/7/22)

Won by 15+ Points in Five-Plus Straight Games: (eight), 80-64 (+16) vs. Gardner-Webb (11/4/24), 77-55 (+22) at Louisville (11/9/24), 92-57 (+35) vs. Montana (11/13/24), 103-68 (+38) vs. Austin Peay (11/17/24), 64-42 (+22) vs. Virginia in Nassau (11/21/24), 77-62 (+15) vs. Baylor in Nassau (11/22/24), 78-35 (+43) vs. UT Martin (11/27/24), 96-70 (+26), vs. Syracuse (12/3/24)

Won in OT: 73-66 (OT), vs. USC in Battle 4 Atlantis (Paradise Island, Bahamas), 11/24/22

Won in Multiple OTs: 93-85 (40T), at Texas A&M, 2/23/13

**Beat the AP #1 Team:** 68-59, vs. #1 Alabama, 2/15/23 **Beat an AP Top-Five Team:** 64-44, vs. #5 Florida, 2/1/25 Beat an AP Top-10 Team: 79-76, vs. Alabama, 3/1/25 Beat an AP Top-25 Team: 79-76, vs. Alabama, 3/1/25 Beat an AP Top-25 Team by 20+ Points: 64-44 (+20), vs. #5 Florida, 2/1/25

Beat an AP Top-25 Team by 15+ Points: 64-44 (+20), vs. #5 Florida, 2/1/25

Lost to an AP Top-Five Team: 53-51, at #1 Auburn, 1/25/25 Lost to an AP Top-10 Team: 53-51, at #1 Auburn, 1/25/25 Lost to an AP Top-25 Team: 75-64, at Kentucky, 2/11/25 Lost to an Unranked Team: 78-76, at Ole Miss, 3/5/25

Beat an AP Top-25 Team in Three Straight Games: 92-84 vs. #11 Auburn (2/28/24), 81-74 at #14 Alabama (3/2/24) and 66-59 at #17 South Carolina (3/6/24) (only time ever)

Beat an AP Top-15 Team in Back-to-Back Games: 64-44 vs. #5 Florida (2/1/25) and 85-81 vs. #15 Missouri (2/5/25)

Played an AP Top-25/Top-15 Team in Five Straight Games: vs. #14 Mississippi State (68-56 win; 1/21/25), at #1 Auburn (53-51 loss; 1/25/25), vs. #12 Kentucky (78-73 loss; 1/28/25), vs. #5 Florida (64-44 win; 2/1/25), vs. #15

Missouri (85-81 win; 2/5/25) (only time ever) Played AP #1 and #2 Teams Back-to-Back: vs. #2 Purdue (71-67 loss; 11/21/23) and vs. #1 Kansas (69-60 loss, 11/22/23) in Maui Invtiational (Honolulu) (first team to do so on backto-back days since Loyola Chicago in Jan. 1972)

Scored 110+ Points: 124, vs. UNC Asheville, 11/17/09 Scored 105+ Points: 106, vs. Arkansas, 1/15/19 Scored 100+ Points: 103, vs. Austin Peay, 11/17/24 Scored 95+ Points: 96, vs. Syracuse, 12/3/24 Scored 90+ Points: 96, vs. Syracuse, 12/3/24 Scored Fewer Than 50 Points: 43, at Florida, 1/7/25

Scored 90+ Points in Back-to-Back Games: 92 vs. Montana (11/13/24) and 103 vs. Austin Peay (11/17/24)

Allowed Under 40 Points: 36, vs. Western Carolina, 12/17/24 Allowed Under 50 Points: 44, vs. Florida, 2/1/25 Allowed Under 60 Points: 52, at Oklahoma, 2/8/25

Never Trailed: vs. Mississippi State, 1/21/25 Led Wire to Wire: vs. Mississippi State, 1/21/25

Never Led: at Florida, 1/7/25

Trailed Wire to Wire: at Florida, 1/7/25

Never Trailed in Three Straight Games: vs. Tennessee Tech (11/6/23), at Wisconsin (11/10/23) and vs. Wofford (11/14/23) **Led Wire to Wire in Back-to-Back Games:** at Kentucky (2/3/24) and vs. LSU (2/7/24)

Held a 40-Point Lead: 84-36, 36, vs. Western Carolina, 12/17/24 (final score)

Faced 35-Point Deficit: 64-29 (also 64-28), at Florida, 1/7/25

Faced 30-Point Deficit: 73-43, final score, at Florida, 1/7/25 Faced 25-Point Deficit: 73-43, final score, at Florida, 1/7/25 Faced 20-Point Deficit: 73-43, final score, at Florida, 1/7/25 Faced 15-Point Deficit: 44-29 (also 42-26), vs. Vanderbilt, 2/15/25 (won, 81-76)

Overcame 20-Point Deficit to Win: 84-77 (trailed 34-13 in 1H), vs. Kentucky, 2/2/16

Overcame 15-Point Deficit To Win: 81-76 (trailed 42-26 in 1H), vs. Vanderbilt, 2/15/25

Overcame 10-Point Deficit To Win: 81-76 (trailed 42-26 in 1H), vs. Vanderbilt, 2/15/25

Overcame 15-Point Halftime Deficit To Win: 111-105 in OT (trailed 50-35 at HT), vs. Texas, 12/23/06

Overcame a 10-Point Halftime Deficit To Win: 81-76 (trailed 44-31 at HT), vs. Vanderbilt, 2/15/25

Won When Down at Halftime: 79-76 (trailed 42-38), vs. Alabama, 3/1/25

Won When Tied at Halftime: 68-59 (tied 29-29), vs. Alabama,

Had 55+ Rebounds: 58, vs. UT Martin, 11/18/08 Had 50+ Rebounds: 51, vs. Arkansas, 1/4/25 Had 45+ Rebounds: 51, vs. Arkansas, 1/4/25

Had 20+ Offensive Rebounds: 24, vs. Arkansas, 1/4/25 Had 15+ Offensive Rebounds: 17. at LSU, 2/25/25

Shot 60+ Percent on FGs: 29-48 (60.4), at Oklahoma, 2/8/25 Shot 55+ Percent on FGs: 29-52 (55.8), vs. Vanderbilt, 2/15/25 Shot Under 30 Percent on FGs: 12-56 (21.4), at Florida, 1/7/25 Shot Under 25 Percent on FGs: 12-56 (21.4), at Florida, 1/7/25

Shot 60+ Percent on FGs in Back-to-Back Games: 31-51 vs. Montana (11/13/24) and 37-58 vs. Austin Peav (11/17/24)

Made 40+ FGs: 42-72, vs. Tennessee Tech, 12/18/20 Made **35+ FGs:** 35-65, vs. Syracuse, 12/3/24 Made Fewer Than **15 FGs:** 12-56, at Florida, 1/7/25

**Took 90+ FGs:** 38-91, vs. LSU, 2/10/90 **Took 80+ FGs:** 29-80, vs. Purdue in Battle 4 Atlantis (Paradise Island, Bahamas), 11/22/17

Took 70+ FGs: 25-72, vs. Kentucky, 1/28/25

Shot 70+ Percent on 3Ps: 5-7 (71.4), vs. Kansas, 1/30/21 Shot 65+ Percent on 3Ps: 10-15 (66.7), vs. Missouri, 2/5/25 Shot 60+ Percent on 3Ps: 10-15 (66.7), vs. Missouri, 2/5/25 Shot 55+ Percent on 3Ps: 10-15 (66.7), vs. Missouri, 2/5/25 Shot Under 15 Percent on 3Ps: 4-29 (13.8), at Florida, 1/7/25

Made 15+ 3Ps: 17-40, vs. UT Martin, 11/9/21 (program record) Made 10+ 3Ps: 12-31, at Ole Miss, 3/5/25

Made 10+ 3Ps in Back-to-Back Games: 10-21 at Vanderbilt (1/18/25) and 10-28 vs. Mississippi State (1/21/25) **Made 10+ 3Ps in Four Straight Games:** 12-27 vs. Baylor in Baha

Mar Championship (Nassau, Bahamas; 11/22/24), 10-37 vs. UT Martin (11/27/24), 10-29 vs. Syracuse, 12/3/24, 10-25 vs. Miami in Jimmy V Classic (New York City; 12/10/24)

Took 40+ 3Ps: 11-45, vs. Kentucky, 1/28/25 Took 35+ 3Ps: 11-45, vs. Kentucky, 1/28/25 Took 30+ 3Ps: 11-45, vs. Kentucky, 1/28/25

Made 40/45+ FTs: 45-60, vs. George Washington in Rainbow

Classic (Honolulu), 12/28/00 **Made 35+ FTs:** 35-39, vs. Arkansas, 1/15/19 **Made 30+ FTs:** 31-41, vs. Eastern Kentucky, 12/7/22 Made 25+ FTs: 27-35, vs. Auburn, 2/28/24

Did Not Miss a FT (no min.): 10-10, vs. Georgia, 1/15/25 Shot 90+ Percent on FTs: 18-20 (90.0), at Texas A&M, 2/22/25

Took 55+ FTs: 45-60, vs. George Washington in Rainbow Classic (Honolulu), 12/28/00

Took 45+ FTs: 39-46, at Memphis, 12/15/18 Took 40+ FTs: 31-41, vs. Eastern Kentucky, 12/7/22 Took 35+ FTs: 27-35, vs. Auburn, 2/28/24

Posted a 60/40/80 Shooting Line: 31-51 FG (60.8), 9-21 3P (42.9), 21-25 FT (84.0), vs. Montana, 11/13/24

Had 30+ Assists: 30, vs. Tusculum, 1/4/14 Had 25+ Assists: 28, vs. Vanderbilt, 2/17/24 Had 20+ Assists: 23, at Ole Miss, 3/5/25

Had 20+ Assists Back-to-Back Games: 24 vs. Montana (11/13/24) and 22 vs. Austin Peay (11/17/24)

Had 20+ Steals: 21, vs. North Carolina A&T, 12/23/09 Had 15+ Steals: 17, vs. Western Carolina, 12/17/24 **Had 10+ Steals:** 11, vs. Georgia, 1/15/25

Had 15+ Blocks: 15, vs. Pittsburgh, 12/6/98 (program record) Had 12+ Blocks: 12, vs. Tennessee Tech, 12/29/18 Had 10+ Blocks: 10, vs. Austin Peay, 11/17/24

Had 10+ Steals and 10+ Blocks: 10 blk & 10 stl, vs. Austin Peay, 11/17/24

Scored 60+ Points in Half: 62 (2H), vs. East Carolina, 11/20/09 Scored 50+ Points in First Half: 52, vs. Austin Peay, 11/17/24 Scored 50+ Points in Second Half: 57, vs. Missouri, 2/5/25 Scored 50+ Points in Both Halves: 51 (1H) and 52 (2H), vs. Austin Peav. 11/17/24

Scored Under 20 Points in Half: 15 (1H), at Florida, 1/7/25 Allowed Under 20 Points in Half: 16 (1H), vs. Mississippi State,

Shot 60+ Percent on FGs in Both Halves: 17-27 (63.0) in 1H and 19-25 (76.0) in 2H, vs. Misssissippi State, 1/3/23 **Shot 50+ Percent on FGs in Both Halves:** 18-26 (69.2) in 1H and 11-22 (50.0) in 2H, at Oklahoma, 2/8/25

Shot 70+ Percent on FGs in a Half: 19-27 (70.4) in 1H, vs. Austin Peay, 11/17/24 Shot 60+ Percent on FGs in a Half: 17-26 (65.4) in 2H, vs.

Vanderbilt, 2/15/25

Shot 50+ Percent on FGs in Both Halves of Three Straight Games: at Louisville (11/9/24), vs. Montana (11/13/24) and vs. Austin Peay (11/17/24)

Shot Under 30 Percent on FGs in Both Halves: 4-29 (13.8) in 1H and 8-27 (29.6) in 2H, at Florida, 1/7/25

Shot Under 30 Percent on FGs in a Half: 7-25 (28.0) in 1H, at Auburn, 1/25/25

Shot Under 20 Percent on FGs in a Half: 4-29 (13.8) in 1H, at Florida, 1/7/25

Played Half Without Committing Turnover: 2H at Illinois. 12/14/24

Did Not Make A 3-Pointer: 0-8, vs. Duke in Maui Invitational

(Maui, Hawaii), 11/21/11 Active 3-point streak: 466 games (through 3/2/25) Did Not Make a 3-Pointer in a Half: 0-11 (1H), at Auburn, 1/25/25

Had Two Players with Double-Doubles: Tobe Awaka (18 pts. 10 reb) and Dalton Knecht (17 pts, 10 reb), at Missouri, 2/20/24

Had Two Players with 10+ Rebounds: Igor Miličić Jr. (13) and Felix Okpara (11), vs. UT Martin, 11/27/24

Had Three Players with 5+ Assists: Dalton Knecht (5), Santiago Vescovi (5), Zakai Zeigler (5), vs. Vanderbilt, 2/17/24

Had Four Players with 5+ Assists: Tyreke Key (5), Jahmai Mashack (5), Olivier Nkamhoua (5), Santiago Vescovi (5), vs. Austin Peay, 12/21/22

Had Four Players with 2+ Blocks: Kyle Alexander (3), Admiral Schofield (3), John Fulkerson (2), Grant Williams (2), vs. Tennessee Tech, 12/29/18

Had Three Players with 3+ Steals: Jordan Gainey (3), Jahmai Mashack (3), Zakai Zeigler (3), vs. Arkansas, 1/4/25 Had Three Players with 4+ Steals: Jordan Gainey (5), Jahmai

Mashack (5), Chaz Lanier (4), vs. Western Carolina, 12/17/24

Had Four Players with 3+ Steals: J.P. Prince (4), Tyler Smith (4), Bobby Maze (3), Skylar McBee (3), vs. North Carolina A&T, 12/23/09

Had Two Players with 5+ Steals: Jordan Gainey (5) and Jahmai Mashack (5), vs. Western Carolina, 12/17/24

Had Five Players Score in Double Figures: Igor Miličić Jr. (21), Zakai Zeigler (21), Felix Okpara (12), Jordan Gainey (10), Chaz Lanier (10), vs. Missouri, 2/5/25

Had Six Players Score in Double Figures: Igor Miličić Jr. (23), Zakai Zeigler (19), Jordan Gainey (15), Cade Phillips (13), Felix Okpara (12), Jahmai Mashack (10), vs. Austin Peay, 11/17/24

Had Seven Players Score in Double Figures: Vincent Yarbrough (18), Charles Hathaway (12), Harris Walker (12), Marcus Haislip (12), Isiah Victor (11), Tony Harris (11), Terrence Woods (11), vs. East Tennesse State, 11/19/00

Had Four Players Score 15+ Points: Chaz Lanier (17), Igor Miličić Jr. (16), Felix Okpara (16), Zakai Zeigler (16), at Vanderbilt, 1/18/25

Had Two Players Score 20+ Points: Igor Miličić Jr. (21) and Zakai Zeigler (21), vs. Missouri, 2/5/25 Had Three Players Score 20+ Points: Jordan McRae (21), Josh

Richardson (20), Jarnell Stokes (20), vs. Virginia, 12/30/13 Had Two Players Score 25+ Points: Josiah-Jordan James (26) and Zakai Zeigler (26), at Kentucky, 2/3/24

Did Not Have Player Score in Double Figures: vs. Wisconsin, 12/28/19

Active 10+ scorer streak: 183 games (through 3/5/25) Did Not Allow Double-Figure Scorer: vs. McNeese State,

Had Head Coach Called for Technical Foul: Rick Barnes, at

Vanderbilt, 1/27/24 Had Head Coach Ejected: Bruce Pearl, vs. College of Charleston, 12/31/10

2024-25 TENNESSEE BASKETBALL / UTSPORTS.COM / @VOL\_HOOPS

### THE LAST TIME...

#### LAST TIME A TENNESSEE OPPONENT...

**Won by 50+ Points:** 101-40 (+61), at Kentucky, 3/12/93 **Won by 40+ Points:** 90-50 (+40), vs. Kentucky, 2/17/96 **Won by 30+ Points:** 73-43 (+30), at Florida, 1/7/25 Won by 25+ Points: 73-43 (+30), at Florida, 1/7/25 Won by 20+ Points: 73-43 (+30), at Florida, 1/7/25 Won by One Possession: 78-76 (+2), at Ole Miss, 3/5/25 Won by One Point: 76-75 (+1), at Vanderbilt, 1/18/25

Won in OT: 57-52, vs. Texas Tech in Jimmy V Classic (New York City), 12/7/21

Won in Multiple OTs: 99-97 (20T), vs. Memphis in Maui Invitational (Maui, Hawaii), 11/22/11

Scored 110+ Points: 111, at South Carolina, 2/10/93 Scored 105+ Points: 107, at Kentucky, 1/15/22 Scored 100+ Points: 100, at North Carolina, 11/29/23 Scored 95+ Points: 99 (OT), vs. Purdue in NCAA Tournament (Louisville, Kv.). 3/28/19

**Scored 90+ Points:** 92, at Kentucky, 2/23/24

Overcame 20-Point Deficit to Win: 85-84 (trailed 49-29 in 1H), vs. Ohio State in NCAA Tournament (San Antonio, Texas), 2/22/07

Overcame 15-Point Deficit To Win: 73-68 (trailed 48-33 in 2H), vs. Alabama in SEC Tournament (Nashville, Tenn.), 3/13/21

Overcame 10-Point Deficit To Win: 72-66 (trailed 32-21 in 1H), vs. Purdue in NCAA Tournament (Detroit), 3/31/24

Overcame 15-Point Halftime Deficit to Win: 85-84 (trailed 49-32), vs. Ohio State in NCAA Tournament (San Antonio, Texas), 2/22/07

Overcame 10-Point Halftime Deficit to Win: 85-76 (trailed 46-34), vs. Villanova in Battle 4 Atlantis (Paradise Island, Bahamas), 11/23/17

Won When Down at Halftime: 78-76 (trailed 41-36), at Ole Miss. 3/5/2!

Won When Tied at Halftime: 69-60 (tied 35-35), vs. Kansas in Maui Invitational (Honolulu), 11/22/23

Had 55+ Rebounds: 56. at Florida. 1/7/25 Had 50+ Rebounds: 56, at Florida, 1/7/25 Had 45+ Rebounds: 56, at Florida, 1/7/25

Had 20+ Offensive Rebounds: 20, vs. Texas A&M, 1/28/20 Had 15+ Offensive Rebounds: 15, at Ole Miss, 3/5/25

Shot 60+ Percent on FGs: 38-56 (67.9), at Kentucky, 1/15/22 Shot 55+ Percent on FGs: 24-57 (55.3), vs. Mississippi State in SEC Tournament (Nashville, Tenn.), 3/15/24

Shot Under 30 Percent on FGs: 13-53 (24.5), vs. Florida, 2/1/25 Shot Under 25 Percent on FGs: 13-53 (24.5), vs. Florida, 2/1/25

Made 35+ FGs: 38-56, at Kentucky, 1/15/22

Took 75+ FGs: 33-77, at Memphis, 12/15/18 **Took 70+ FGs:** 19-70, vs. Georgia Southern, 12/12/23

Shot 70+ Percent on 3Ps: 8-11 (72.7), vs. Mississippi State,

Shot 65+ Percent on 3Ps: 8-11 (72.7), vs. Mississippi State,

Shot 60+ Percent on 3Ps: 11-18 (61.1), at Kentucky, 1/15/22 Shot 55+ Percent on 3Ps: 11-18 (61.1), at Kentucky, 1/15/22 Shot Under 15 Percent on 3Ps: 4-27 (14.8), vs. Florida, 2/1/25

Made 15+ 3Ps: 15-29, vs. Kentucky, 3/9/24 Made 10+ 3Ps: 12-27, vs. Vanderbilt, 2/15/25

Took 40+ 3Ps: 15-40, vs. Auburn in SEC Tournament

(Nashville, Tenn.), 3/17/19 Took 35+ 3Ps: 6-39, vs. Western Carolina, 12/17/24 Took 30+ 3Ps: 5-30, at Texas A&M, 2/22/25

Made 35+ FTs: 38-44, vs. Ole Miss, 1/9/13 Made 30+ FTs: 30-36, at Illinois, 12/14/24 Made 25+ FTs: 30-36, at Illinois, 12/14/24

Did Not Miss a FT (no min.): 12-12, at Oklahoma, 2/8/25 Shot 90+ Percent on FTs: 18-20 (90.0), at Texas A&M, 2/22/25

Took 45+ FTs: 29-48, vs. Purdue in Maui Invitational

(Honolulu), 11/21/23 Took 40+ FTs: 29-48, vs. Purdue in Maui Invitational (Honolulu), 11/21/23

Took 35+ FTs: 30-36, at Illinois, 12/14/24

Had 30+ Assists: 31, vs. Vanderbilt, 1/8/05 Had 25+ Assists: 25, at Kansas, 1/3/09 Had 20+ Assists: 20, vs. Auburn, 2/28/24

**Had 15+ Steals:** 15, vs. Georgia Southern, 12/12/23 **Had 10+ Steals:** 12, at Louisville, 11/9/24

Had Zero Steals: vs. Virginia in Baha Mar Championship (Nassau, Bahamas), 11/21/24

Had 12+ Blocks: 12, at Georgia Tech, 11/16/15 Had 10+ Blocks: 10. vs. Arkansas. 1/4/25

Scored 60+ Points in Half: 61 (1H), at North Carolina, 11/29/23 Scored 50+ Points in First Half: 61, at North Carolina, 11/29/23 Scored 50+ Points in Second Half: 52, vs. Kentucky, 3/9/24

Shot 60+ Percent on FGs in Both Halves: 17-27 (63.0) in 1H and 18-28 (64.3) in 2H, vs. Texas in Legends Classic (Newark, N.J.), 11/24/07 (coached by Rick Barnes)

**Shot 50+ Percent on FGs in Both Halves:** 13-26 (50.0) in 1H and 13-26 (50.0) in 2H, at Mississippi State, 1/10/24 Shot 70+ Percent on FGs in a Half: 22-28 (78.6) in 1H, at

Kentucky, 1/15/22 Shot 60+ Percent on FGs in a Half: 14-23 (60.9), vs. Kentucky, 2/11/25

Shot Under 30 Percent on FGs in Both Halves: 7-27 (25.9) in

1H and 6-26 (23.1) in 2H, vs. Florida, 2/1/25 **Shot Under 30 Percent on FGs in a Half:** 6-25 (24.0) in 2H, at Oklahoma, 2/8/25

Shot Under 20 Percent on FGs in a Half: 5-37 (13.5) in 1H, vs.

Western Carolina, 12/17/24

Shot Under 15 Percent on FGs in a Half: 5-37 (13.5) in 1H, vs. Western Carolina, 12/17/24

Did Not Make A 3-Pointer: 0-25, at Vanderbilt, 1/18/20

Did Not Make a 3-Pointer in a Half: 0-8 in 2H, at Ole Miss,

Did Not Make a 2-Pointer in a Half: 0-9 in 1H, vs. Western Carolina, 12/17/24

Had Two Players with Double-Doubles: Nahziah Carter (18pts, 12reb) and Isaiah Stewart (14pts, 10reb), vs. Washington in James Naismith Classic (Toronto, Ontario), 11/16/19

Had Three Players with Double-Doubles: Mike Gerrity (12pts, 10ast), Alex Stepheson (19pts, 15reb), Nikola Vucevic (15pts, 10reb), at USC, 12/19/09

Had Two Players with 10+ Rebounds: Rueben Chinyelu (15)

and Alex Condon (12), at Florida, 1/7/25 **Had Three Players with 10+ Rebounds:** Terrence Shannon Jr. (12), Daniel Batcho (11), Kevin McCullar (10), vs. Texas Tech in Jimmy V Classic (New York City), 12/7/21

Had Three Players with 5+ Assists: Malique Trent (5), Chris Washburn (5), Michael Williams (5), at TCU, 1/30/16

Had Three/Four Players with 3+ Steals: J'Von McCormick (5), Samir Doughty (3), Danjel Purifoy (3), Jaylin Williams (3), at Auburn (2/22/20)

Had Three Players with 3+ Blocks: Wesley Witherspoon (4) Will Coleman (3), Roburt Sallie (3), at Memphis, 12/31/09

Had Five Players Score in Double Figures: Koby Brea (18), Jaxson Robinson (17), Otega Oweh (14), Ansley Almonor (12), Amari Williams (10), vs. Kentucky, 1/28/24 Had Six Players Score in Double Figures: Tre Scott (15), Mika

Adams-Woods (11), Jaevin Cumberland (11), Chris Vogt (11), Keith Williams (11), Jarron Cumberland (10), at Cincinnati,

Had Two Players Score 20+ Points: Norchad Omier (22) and V.J. Edgecombe (20), vs. Baylor in Baha Mar Championship (Nassau, Bahamas), 11/22/24 **Had Three Players Scored 20+ Points:** R.J. Davis (27),

Armando Bacot (22), Harrison Ingram (20), at North Carolina, 11/29/23

Had Four Players Scored 20+ Points: D.J. Augustin (23), Connor Atchley (22), A.J. Abrams (21), Justin Mason (21), vs. Texas in Legends Classic (Newark, N.J.), 11/24/07 (coached by Rick Barnes)

Had Two Players Score 25+ Points: Antonio Reeves (27) and

Reed Sheppard (27), vs. Kentucky, 3/9/24

Had Head Coach Ejected: Mark Fox, vs. Georgia, 2/4/12

#### LAST TIME A TENNESSEE OPPOSING PLAYER..

Scored 40+ Points: Zach Edey (40), vs. Purdue in NCAA Tournament (Detroit), 3/31/24

Scored 35+ Points: Zach Edey (40), vs. Purdue in NCAA

Tournament (Detroit), 3/31/24

Scored 30+ Points: Money Williams (30), vs. Montana, 11/13/24 Scored 25+ Points: Tre Johnson (26), at Texas, 1/11/25

Scored 20+ Points in a Half: Tamar Bates (22 in 2H), vs. Missouri, 2/5/25

Had 20+ Rebounds: Hunter Dickinson (20), vs. Kansas in Maui Invitational (Honolulu), 11/22/23 Had 15+ Rebounds: Amari Williams (15), vs. Kentucky, 1/28/24

Had 7+ Offensive Rebounds: Johni Broome (8), at Auburn, 1/25/25

Made 15+ FGs: Elston Turner (16-33), at Texas A&M, 2/23/13 (40T) Made 12+ FGs: Zach Edey (13-21), vs. Purdue in NCAA Tournament (Detroit), 3/31/24

Made 10+ FGs: Tre Johnson (11-17), at Texas, 1/11/25

Took 25+ FGs: Elston Turner (16-33), at Texas A&M, 2/23/13 (40T) Took 20+ FGs: Johni Broome (7-20), at Auburn, 1/25/25

Shot 100 Percent (min. 7 FGM): Cameron Matthews (7-7), vs. Mississippi State in SEC Tournament (Nashville, Tenn.),

Shot 100 Percent (min. 4 FGM): Koby Brea (5-5), vs. Kentucky, 1/28/24

Shot 75 Percent (min. 10 FGM): TyTy Washington Jr. (10-13), at Kentucky, 1/15/22

Shot 75 Percent (min. 8 FGM): Jaemyn Brakefield (8-9), at Ole

Shot 75 Percent (min. 5 FGM): Jaemyn Brakefield (8-9), at Ole Miss, 3/5/25

Made 8+ 3Ps: Jordan Burns (8-13), vs. Colgate in NCAA Tournament (Columbus, Ohio)

Made 7+ 3Ps: Reed Sheppard (7-10), vs. Kentucky, 3/9/24 Made 6+ 3Ps: Jason Edwards (6-10), vs. Vanderbilt, 2/15/25 Made 5+ 3Ps Without a Miss: Aric Holman (5-5), vs. Mississippi

State in SEC Tournament (Nashville, Tenn.), 3/15/19 Made 3+ 3Ps Without a Miss: Koby Brea (3-3), vs. Kentucky, 1/28/24

Took 15+ 3Ps: Ralston Turner (8-17), at NC State, 12/17/14 Took 12+ 3Ps: Reyne Smith (4-12), at Louisville, 11/9/24 Took 10+ 3Ps: Jason Edwards (6-10), vs. Vanderbilt, 2/15/25

Made 15+ FTs: Wade Taylor IV (16-17), at Texas A&M, 2/21/23 Made 10+ FTs: Kasparas Jakučionis (10-14), at Illinois, 12/14/24 Made 10+ FTs Without a Miss: Terrence Shannon Jr. (11-11), vs. Illinois, 12/9/23

Took 20+ FTs: Zach Edey (14-22), vs. Purdue in NCAA Tournament (Detroit), 3/31/24

Took 15+ FTs: Zach Edey (14-22), vs. Purdue in NCAA Tournament (Detroit), 3/31/24

Took 10+ FTs: Kasparas Jakučionis (10-14), at Illinois, 12/14/24

Had 12+ Assists: Ashton Hagans (12), vs. Kentucky in SEC Tournament (Nashville, Tenn.), 3/16/19

Had 10+ Assists: Elliot Cadeau (10), at North Carolina, 11/29/23 Had 7+ Assists Without a Turnover: Elliot Cadeau (10), at North Carolina, 11/29/23

Had 6+ Steals: Chucky Hepburn (6), at Louisville, 11/9/24 Had 5+ Steals: Labaron Philon (5), vs. Alabama, 3/1/25

Had 7+ Blocks: Luke Kornet (7), vs. Vanderbilt, 2/22/17 Had 5+ Blocks: Omar Payne (5), at Florida, 1/19/21

Played Every Second: Davonte Davis (40:00), at Arkansas,

Converted 4-Point Play: Tyler Nickel (0:03 left in 1H), at Vanderbilt, 1/18/25

Scored at Buzzer to Win: DeAndre Gholston, vs. Missouri. 2/11/23 (35-footrunner after baseline inbounds with 4.2

Scored 20 Points in First Half: Anthony Edwards (20), at Georgia, 1/15/20

Scored 20 Points in Second Half: Reed Sheppard (22), vs. Kentucky, 3/9/24

Had a 4x5 Game: Nate Britt (11pts, 7ast, 5reb, 5stl), at North

Had a PTS/AST Double-Double: Ashton Hagans (10pts, 12ast), vs. Kentucky in SEC Tournament (Nashville, Tenn.), 3/16/19 Had a PTS/REB Double-Double: Dre Davis (13pts, 10reb), at

Had a 20-Point Double-Double With Assists: Roosevelt Jones (21pts, 10ast), at Butler, 12/12/15 **Had a 20-Point Double-Double With Rebounds:** Norchad

Omier (22pts, 10reb), vs. Baylor in Baha Mar Championship (Nassau, Bahamas), 11/22/24

Was Called for Technical Foul: Jaylen Carey, vs. Vanderbilt.

Was Ejected: Latrell Reid (two technical fouls), vs. Saint Peter's in NCAA Tournament (Charlotte, N.C).. 3/21/24



#### **CAREER RECORDS**

Overall Record: 830-421 Conference Games: 381-257

Non-Conference Games (reg. season): 372-98 Conference Tournament: 42-34

NCAA Tournament: 30-28 Overtime Games: 34-40 One-Point Games: 19-28

v. AP Top 25: 138-202 (52-94 v. T10 & 27-50 v. T5)

#### **TENNESSEE RECORDS**

Overall Record: 226-107 SEC Games: 111-67

Non-Conference Games (reg. season): 95-27 SEC Tournament: 11-7

NCAA Tournament: 9-6 Overtime Games: 5-6 One-Point Games: 2-6

v. AP Top 25: 42-41 (16-15 v. T10 & 10-9 vs. T5)

#### **NATIONAL COACHING HONORS**

2024 & 2025 Naismith Hall of Fame ballot 2019 Naismith Coach of the Year Award 2019 USBWA Henry Iba Coach of the Year Award 2018 Coach Wooden "Keys to Life" Award 2018 Naismith Coach of the Year runner-up 2011 USBWA Good Guy Award 2009 Wooden Legends of Coaching Award

#### **LEAGUE COACHING HONORS (SIX)**

1x SEC Coach of the Year (2018) 4x Big 12 Coach of the Year (2014, 2008, 2003, 1999) 1x CAA Co-Coach of the Year (1988)

#### **DISTRICT COACHING HONORS (12)**

2x NABC District 21 Coach of the Year (2019, 2018) 2x USBWA District 4 Coach of the Year (2019, 2018) 5x NABC District 9 Coach of the Year (2014, 2008, 2003, 2001, 1999)

2x USBWA District 7 Coach of the Year (2001, 1999) 1x NABC District 1 Coach of the Year (1989)

#### **TEAM SUCCESS**

32 postseason apearances (six at UT)
28 NCAA Tournament berths (six at UT)
Nine Sweet 16s (three at UT)
Four Elite Eights (one at UT)
One Final Four
25 20-win seasons (six at UT)
12 25-win seasons (five at UT)
Three 30-win seasons (one at UT)

#### **CHAMPIONSHIPS**

1994 BIG EAST Tournament 1999 Big 12 regular season 2003 NCAA Tournament South Regional 2006 Big 12 co-regular season 2008 Big 12 co-regular season 2018 SEC co-regular season 2022 SEC Tournament 2024 SEC regular season

#### **▶ RICK BARNES: CAREER BREAKDOWN**

Year	School	Overall	Conference	Finish	Postseason	Rank	RPI/NET	KPom
1987-88	George Mason	20-10 (.667)	9-5 (.643)	T-2nd		-/-	103	n/a
Totals	One Season	20-10 (.667)	9-5 (.643)		0-0		103	
1000.00		40.44.(004)	7.0 ( 170)	T 011	NO. 1 5 1 5 1	,		,
1988-89	Providence	18-11 (.621)	7-9 (.438)	T-6th	NCAA Tourn. First Round	-/-	29	n/a
1989-90	Providence	17-12 (.586)	8-8 (.500)	T-6th	NCAA Tourn. First Round	-/-	36	n/a
1990-91	Providence	19-13 (.594)	7-9 (.438)	T-7th	NIT Quarterfinals	-/-	53	n/a
1991-92	Providence	14-17 (.452)	6-12 (.333)	9th			119	n/a
1992-93	Providence	20-13 (.606)	9-9 (.500)	T-4th	NIT Semifinals	-/-	41	n/a
1993-94	Providence	20-10 (.667)	10-8 (.556)	T-4th	NCAA Tourn. First Round	-/-	23	n/a
Totals	Six Seasons	108-76 (.587)	47-55 (.461)		5-5 (0-3 NCAAT, 5-2 NIT)		50.2	
1004.05	Cl	15 17 / 57()	F 11 / 717\	T CII	NIT E' I D	,	77	
1994-95	Clemson	15-13 (.536)	5-11 (.313)	T-6th	NIT First Round	-/-	33	n/a
1995-96	Clemson	18-11 (.621)	7-9 (.438)	6th	NCAA Tourn. First Round	-/-	44	n/a
1996-97	Clemson	23-10 (.697)	9-7 (.563)	4th	NCAA Tourn. Sweet 16	14/8	39	11
1997-98	Clemson	18-14 (.563)	7-9 (.438)	T-4th	NCAA Tourn. First Round	-/-	25	13
Totals	Four Seasons	74-48 (.607)	28-36 (.438)		2-4 (2-3 NCAAT, 0-1 NIT)		35.3	
1998-99	Texas	19-13 (.594)	13-3 (.813)	1ct	NCAA Tourn. First Round	-/-	45	45
			• • •	1st				
1999-00	Texas	24-9 (.727)	13-3 (.813)	2nd T-2nd	NCAA Tourn. Second Round	15/21	8 13	8
2000-01	Texas	25-9 (.735)	12-4 (.750)		NCAA Tourn. First Round	18/-		27
2001-02	Texas	22-12 (.647)	10-6 (.625)	T-3rd	NCAA Tourn. Sweet 16	-/T18	15	27
2002-03	Texas	26-7 (.788)	13-3 (.813)	2nd	NCAA Tourn. Final Four	5/3	5	7
2003-04	Texas	25-8 (.758)	12-4 (.750)	T-2nd	NCAA Tourn. Sweet 16	12/10	9	17
2004-05	Texas	20-11 (.645)	9-7 (.563)	T-5th	NCAA Tourn. First Round	-/-	38	28
2005-06	Texas	30-7 (.811)	13-3 (.813)	T-1st	NCAA Tourn. Elite Eight	9/9	10	3
2006-07	Texas	25-10 (.714)	12-4 (.750)	3rd	NCAA Tourn. Second Round	11/16	26	25
2007-08	Texas	31-7 (.816)	13-3 (.813)	T-1st	NCAA Tourn. Elite Eight	7/5	6	9
2008-09	Texas	23-12 (.657)	9-7 (.563)	T-4th	NCAA Tourn. Second Round	-/23	38	22
2009-10	Texas	24-10 (.706)	9-7 (.563)	T-6th	NCAA Tourn. First Round	-/-	35	19
2010-11	Texas	28-8 (.778)	13-3 (.813)	2nd	NCAA Tourn. Second Round	8/16	11	5
2011-12	Texas	20-14 (.588)	9-9 (.500)	6th	NCAA Tourn. First Round	-/-	57	32
2012-13	Texas	16-18 (.471)	7-11 (.389)	7th	CBI First Round	-/-	121	94
2013-14	Texas	24-11 (.686)	11-7 (.611)	T-3rd	NCAA Tourn. Second Round	-/-	41	41
2014-15	Texas	20-14 (.588)	8-10 (.444)	T-6th	NCAA Tourn. First Round	-/-	51	24
Totals	17 Seasons	402-180 (.691)	186-94 (.664)		19-17 (19-16 NCAAT, 0-1 CBI)		31.1	25.5
2015 16	T	15 10 ( 4.41)	C 10 ( 777)	1044		,	140	107
2015-16	Tennessee	15-19 (.441)	6-12 (.333)	12th		-/-	142	103
2016-17	Tennessee	16-16 (.500)	8-10 (.444)	9th	NCAA T. C. I.B. I.	-/-	80	57
2017-18	Tennessee	26-9 (.743)	13-5 (.722)	T-1st	NCAA Tourn. Second Round	13/16	10	13
2018-19	Tennessee	31-6 (.838)	15-3 (.833)	T-2nd	NCAA Tourn. Sweet 16	6/5	9	10
2019-20	Tennessee	17-14 (.548)	9-9 (.500)	8th	Canceled (COVID-19)	-/-	63	68
2020-21	Tennessee	18-9 (.667)	10-7 (.588)	4th	NCAA Tourn. First Round	-/-	13	28
2021-22	Tennessee	27-8 (.771)	14-4 (.778)	T-2nd	NCAA Tourn. Second Round	5/15	7	9
2022-23	Tennessee	25-11 (.694)	11-7 (.611)	T-4th	NCAA Tourn. Sweet 16	20/16	5	6
2023-24	Tennessee	27-9 (.750)	14-4 (.778)	1st	NCAA Tourn. Elite Eight	5/5	7	5
2024-25	Tennessee	24-6 (.800)	11-6 (.647)					
Totals	10th Season	226-107 (.679)	111-67 (.624)		9-6 (9-6 NCAAT)		37.3	33.2
OVERALL	70th Cassar	970 421 ( 667)	701 257 / 507		7E 72 (70 20 NCAAT E 7 NI	0.100	) 70 1	
OVERALL	38th Season	030-421 (.063)	381-257 (.597)		35-32 (30-28 NCAAT, 5-3 NIT	, U-I CBI	) 35.1	

#### **BARNES: WHEN & WHERE**

Home: 513-100 (137-25 at UT) Away: 188-212 (52-55 at UT) Neutral: 129-109 (37-27 at UT)

Food City Center: 136-26 (one loss with Texas)

November: 138-37 (44-14 at UT) December: 198-54 (48-12 at UT) January: 196-121 (54-29 at UT) February: 178-121 (49-31 at UT) March: 120-88 (31-21 at UT) April: 0-1 (0-0 at UT)

#### **BARNES: STREAKS**

Wins: 19 (Nov. 28, 2019 to Feb. 13, 2019) Home Wins: 31 (Jan. 6, 2018 to Dec. 4, 2019) Conf. Wins: 11 (Jan. 5, 2019 to Feb. 13, 2019) Losses: Five (3x; last Jan. 5, 2013 to Jan. 21, 2013) Conf. Losses: Five (2x; last Jan. 5, 2013 to Jan. 21, 2013)

#### **BARNES VS. CURRENT SEC COACHES**

COACH	All	Tenn	Tex	Clem	PC	GM
Beard, Chris	1-2	1-2	-	-	-	-
Byington, Mark	( 1-1	1-1	-	-	-	-
Calipari, John	14-12	12-10	2-2	-	-	-
Gates, Dennis	2-2	2-2	-	-	-	-
Golden, Todd	2-2	2-2	-	-	-	-
Jans, Chris	3-2	3-2	-	-	-	-
McMahon, Matt	t 4-0	4-0	-	-	-	-
Moser, Porter	1-1	1-1				
Oats, Nate	5-3	5-3	-	-	-	-
Paris, Lamont	4-1	4-1	-	-	-	-
Pearl, Bruce	7-11	6-9	1-2	-	-	-
Pope, Mark	0-2	0-2	-	-	-	-
Terry, Rodney	4-0	3-0	1-0			
White, Mike	11-2	11-2	-	-	-	-
Williams, Buzz	: 5-3	5-3	-	-	-	-
TOTAL	64-44	60-40	4-4			

#### vs. BARNES...

Beard, Chris	1-1 at Ole Miss, 1-0 at Texas
Byington, Mark	1-1 at Vanderbilt
Calipari, John	0-1 at Ark., 11-11 at Ken., 1-2 at Mem.
	2-2 at Missouri
Golden, Todd	2-2 at Florida
Jans, Chris	2-3 at Mississippi State
McMahon, Matt	: 0-3 at LSU, 0-1 at Murray State
Moser, Porter	0-1 at Oklahoma, 1-0 at Loyola Chi.
Oats, Nate	3-5 at Alabama
Paris, Lamont	1-3 at South Carolina, 0-1 at UTC
Pearl, Bruce	9-6 at Auburn, 2-1 at Tennessee
Pope, Mark	2-0 at Kentucky
Terry, Rodney	0-3 at Texas, 0-1 at Fresno State
White, Mike	0-3 at Georgia, 2-8 at Florida
Williams, Buzz	3-5 at Texas A&M

#### **BARNES vs. THE SEC (198-120)**

OPPONENT	ALL	Tenn	Tex	Clem	Prov	GMU
Alabama	7-6	7-5	-	-	0-1	-
Arkansas	11-7	8-6	3-1	-	-	-
Auburn	6-9	6-9	-	-	-	-
Florida	10-4	10-4	-	-	-	-
Georgia	8-7	7-5	1-1	0-1	-	-
Kentucky	12-14	11-12	0-1	1-1	-	-
LSU	7-9	6-6	1-3	-	-	-
Ole Miss	9-4	9-4	-	-	-	-
Oklahoma	22-20	1-0	21-19	-	0-1	-
Mississippi State	15-4	12-4	3-0	-	-	-
Missouri	19-12	8-5	10-7	1-0	-	-
South Carolina	17-5	12-5	-	4-0	1-0	-
Tennessee	2-2	-	2-2	-	-	-
Texas	3-1	3-1	-	-	-	-
Texas A&M	33-11	8-4	23-7	2-0	-	-
Vanderbilt	17-5	16-5	1-0	-	-	-

<b>■</b> C	AREER WINS - ALL-T	IME DI HEAD COACHE	S
RANK	COACH	SCHOOLS	WINS
1	Mike Krzyewski	Two	1,202
2 3 4 5 6 7	Jim Boeheim	One	1,015
3	Bob Huggins	Five (four DI)	935
4	Jim Calhoun	Three (two DI)	920
5	Roy Williams	Two	903
6	Bob Knight	Three	902
	Dean Smith	One	879
88	Adolph Rupp	One	876
T-9	John Calipari*	Three	831
T-9	Cliff Ellis	Four	831
T-11	Rick Barnes*	Five	830
T-11	Jim Phelan	One	830
13	Rollie Massimino	Five (three DI)	816
14	Bill Self*	Four	814
15	Eddie Sutton	Five	806
16	Rick Byrd	Three (one DI)	805
17	Kelvin Sampson*	Five (four DI)	790
18	Lefty Driesell	Four	786
19	Lute Olson	Three	781
20	Lou Henson	Four	779

through March 5, 2025 (min. 10 seasons as DI head coach)

\* indicates active coach NOTE: Barnes is No. 11 in all-time wins exclusively at DI schools, ahead of Jim Phelan (179).

■ CAF	REER WINS - ACTIV	E DI HEAD COACHES	
RANK	COACH	SCHOOL	WINS
1	John Calipari	Arkansas	831
2	Rick Barnes	Tennessee	830
3	Bill Self	Kansas	814
4	Kelvin Sampson	Houston	790
<u>4</u> 5	Dana Altman	Oregon	777
6	Rick Pitino	St. John's	757
7	Mark Few	Gonzaga	738
8	Tom Izzo	Michigan State	731
9	Greg Kampe	Oakland	714
10	Steve Alford	Nevada	699
11	Bruce Pearl	Auburn	689
12	Lennie Acuff	Lipscomb	641
13	Leonard Hamilton	Florida State	637
14	Greg McDermott	Creighton	626
15	Fran Dunphy	La Salle	623

through March 5, 2025 (min. five seasons as DI head coach)

#### ■ DI 30-WIN SEASONS - ACTIVE HEAD COACHES

RANK	COACH	SCHOOL	TOTAL
T-1	John Calipari	Kentucky	10
T-1	Bill Self	Kansas	10
3	Mark Few	Gonzaga	8
T-4	Tom Izzo	Michigan State	5
T-4	Rick Pitino	St. John's	5
T-4	Kelvin Sampson	Houston	5
T-7	Rick Barnes	Tennessee	3
T-7	Mick Cronin	UCLA	3
T-9	11-way tie		2

through 2023-24 season (only includes seasons at DI level)

#### ■ DI 25-WIN SEASONS - ACTIVE HEAD COACHES

RANK	COACH	SCHOOL	TOTAL
1	Mark Few	Gonzaga	23
T-2	John Calipari	Kentucky	19
T-2	Bill Self	Kansas	19
3	Rick Pitino	St. John's	16
4	Randy Bennett	Saint Mary's	15
T-5	Tom Izzo	Michigan State	14
T-7	Rick Barnes	Tennessee	12
T-7	Matt Painter	Purdue	12
T-7	Kelvin Sampson	Houston	12
10	Thad Matta	Butler	10

through March 5, 2025 (only includes seasons at DI level)



	20-WIN SEASONS - A	ALL-TIME HE	AD COACHES
RANK	COACH	TOTAL	ACTIVE RANK
1	Mike Krzyzewski	37	
2	Jim Boeheim	34	
<u>2</u> 3	Dean Smith	30	
T-4	Bob Knight	29	
T-4	Roy Williams	29	
T-6	John Calipari	28	1st active
T-6	Bob Huggins	28	
T-6	Lute Olson	28	
9	Dana Altman	27	2nd active
T-10	Mark Few	26	T-3rd active
T-10	Bill Self	26	T-3rd active
T-12	Rick Barnes	25	T-4th active
T-12	Rick Pitino	25	T-4th active
T-12	Kelvin Sampson	25	T-4th active
T-12	Eddie Sutton	25	
T-12	Jerry Tarkanian	25	
T-17	Jim Calhoun	24	
T-17	Tom Izzo	24	8th active
T-19	Lefty Driesell	22	
T-19	Mike Montgomery	22	

through March 5, 2025 (only includes seasons at DI level)

#### ■ CONSEC. DI 20-WIN SEASONS - ACTIVE HEAD COACHES

RANK	COACH	YEARS (SCHOOL) TO	OTAL
1	Mark Few	2000-25 (Gonzaga)	26^
2	Bill Self	1999-2017 (three schools)	19
3	Thad Matta	2001-2016 (three schools)	) 16
T-4	Rick Barnes	2000-12 (Texas)	13
T-4	Randy Bennett	2008-20 (Saint Mary's)	13
T-4	John Calipari	1991-96; 2001-07 (two school	<i>l</i> s) 13
T-7	John Calipari	2009-20 (two schools)	12
T-7	Keith Dambrot	2006-17 (Akron)	12
T-7	Kelvin Sampson	1997-2008 (two schools)	12
T-10	Dana Altman	1999-2009 (Creighton)	11
T-10	Jamie Dixon	2004-14 (Pittsburgh)	11
44	M		

through March 5, 2025 (min. five full seasons as DI head coach) ^ indicates active streak

#### ■ GAMES COACHED - ALL-TIME DI HEAD COACHES

RANK	COACH	TOTAL	ACTIVE RANK
1	Mike Krzyzewski	1.570	7.0
2	Jim Boehim	1,456	
2 3	Cliff Ellis	1,396	
	Jim Phelan	1,354	
<u>4</u> 5	Jim Calhoun	1,317	
6	Bob Huggins	1,349	
7	Jerry Slocum	1,279	
8 9	Rollie Massimino	1,278	
9	Bob Knight	1,273	
10	Greg Kampe	1,268	1st active
11	Jim Larrañaga	1,252	
12	Rick Barnes	1,251	2nd active
13	Rick Byrd	1,208	
14	Lou Henson	1,191	
T-15	Dana Altman	1,180	3rd active
T-15	Lefty Driesell	1,180	

through March 5, 2025 (min. 10 seasons as DI head coach)

#### **■ TOTAL SEASONS - ACTIVE HEAD COACHES**

RANK	COACH	SCHOOL	TOTAL
1	Greg Kampe	Oakland	41 (26 DI)
2	Rick Barnes	Tennessee	38 (all DI)
T-3	Leonard Hamilton	Florida Sta	te 37 (all DI)
T-3	Rick Pitino	St. John's	37 (all DI)
T-5	Dana Altman	Oregon	36 (all DI)
T-5	Kelvin Sampson	Houston	36 (32 NCAA/DI)
T-7	Lennie Acuff	Lipscomb 3	34 (30 NCAA; six DI)
T-7	Steve Alford	Nevada 3	34 (33 NCAA; 30 DI)
T-9	John Calipari	Arkansas	33 (all DI)
T-9	Fran Dunphy	La Salle	33 (all DI)

includes 2024-25 season (min. five seasons as DI head coach)

#### ■ CONSECUTIVE SEASONS AS ACTIVE HEAD COACH

RANK	COACH	SCHOOL	TOTAL
1	Greg Kampe	Oakland	41 (26 DI)
2	Rick Barnes	Tennessee	38 (all DI)
3	Dana Altman	Oregon	36 (all DI)
4	Steve Alford	Nevada 34 (33	NCAA; 30 DI)
T-5	Lennie Acuff	Lipscomb 32 (30	NCAA; six DI)
T-5	Bill Self	Kansas	32 (all DI)
T-7	Ron Hunter	Tulane	31 (27 DI)
T-7	Greg McDermott	Creighton	31 (24 DI)
T-9	Tom Izzo	Michigan State	30 (all DI)
T-9	Scott Nagy	Wright State	30 (20 DI)

includes 2024-25 season (min. five full seasons as DI head coach) NOTE: list includes only active DI head coaches; it does not count Jim Larrañaga, who retired in 2024-25, during his 41st straight active year.

#### ■ NCAA DI TOURNAMENT BERTHS - ALL-TIME DI **HEAD COACHES**

RANK	COACH	SCHOOLS BE	RTHS
1	Mike Krzyewski	Duke	36
2	Jim Boeheim	Syracuse	35
3	Roy Williams	Kansas, North Carolina	30
T-4	Rick Barnes*	Four schools	28
T-4	Bob Knight	Indiana, Texas Tech	28
T-5	Lute Olson	Iowa, Arizona	27
T-5	Dean Smith	North Carolina	27
T-8	Bob Huggins	Three schools	26
T-8	Tom Izzo*	Michigan State	26
10	Eddie Sutton	Four schools	25
T-11	Mark Few*	Gonzaga	24
T-11	Bill Self*	Three schools	24
13	Denny Crum	Louisville	23
14	Jim Calhoun	Northeastern, Connectic	ut 22
15	John Calipari	Three schools	21
T-16	Lon Kruger	Five schools	20
T-16	Adolph Rupp	Kentucky	20
T-16	John Thompson	Georgetown	20

through 2023-24 season indicates active coach

# NCAA DI TOURNAMENT BERTHS - ACTIVE DI

RANK	COACH	SCHOOLS	BERTHS
1	Rick Barnes	Four	28
2	Tom Izzo	One	26
T-3	Mark Few	One	24
T-3	Bill Self	Three	24
5	John Calipari	Three	21
6	Kelvin Sampson	Four	19
7	Fran Dunphy	Two	17
8	Dana Altman	Three	16

through 2023-24 season

#### CONSECUTIVE NCAA DI TOURNAMENT BERTHS **ALL-TIME DI HEAD COACHES**

RANK	COACH	YEARS (SCHOOL) BER	THS
1	Tom Izzo*	1998-2024 (Michigan State)	<i>26</i> ^
T-2	Mark Few*	2000-24 (Gonzaga)	24^
T-2	Mike Krzyzewski	1996-2019 (Duke)	24
4	Dean Smith	1975-97 (North Carolina)	23
5	Roy Williams	1990-2009 (two schools)	20
6	Bill Self*	1999-2017 (two schools)	18
7	Rick Barnes*	1996-2012 (two schools)	17
8	Bob Knight	1986-2000 (Indiana)	15
T-9	Bob Huggins	1992-2005 (Cincinnati)	14
T-9	Lute Olson	1985-98 (Arizona)	14
T-9	Tubby Smith	1994-2007 (three schools)	14
T-9	John Thompson	1979-92 (Georgetown)	14

through 2023-24 season

#### CONSECUTIVE NCAA DI TOURNAMENT BERTHS ACTIVE DI HEAD COACHES

RANK	COACH	YEARS (SCHOOL) BE	RTHS
1	Tom Izzo*	1998-2024 (Michigan State)	26^
2	Mark Few*	2000-24 (Gonzaga)	24^
3	Bill Self*	1999-2017 (two schools)	18
4	Rick Barnes*	1996-2012 (two schools)	17
5	Mick Cronin	2011-23 (two schools)	12^
T-6	Matt Painter	2015-24 (Purdue)	9^
T-6	Kelvin Sampson	1995-2003 (Oklahoma)	9
8	Jamie Dixon	2004-11 (Pittsburgh)	8

through 2023-24 season

#### ■ NCAA DI TOURNAMENT GAMES - ACTIVE DI HEAD COACHES

RANK	COACH	SCHOOLS	GAMES
1	Tom Izzo	Michigan State	81
2	Bill Self	Three schools	75
3	John Calipari	Three schools	68
4	Mark Few	Gonzaga	67
5	Rick Barnes	Four schools	58
6	Rick Pitino	Five schools	57
7	Kelvin Sampson	Four schools	45
8	Matt Painter	Southern Illinois, Purdu	e 38
9	Thad Matta	Three schools	37
10	Dana Altman	Three schools	34

through 2023-24 season

#### ■ NCAA DI TOURNAMENT WINS - ACTIVE DI HEAD COACHES

RANK	COACH	SCHOOLS (by apps)	GAMES
1	Tom Izzo	Michigan State	56
2	Bill Self	Three schools	53
3	John Calipari	Three schools	48
4	Mark Few	Gonzaga	43
5	Rick Pitino	Five schools	39
6	Rick Barnes	Four schools	30
7	Kelvin Sampson	Four schools	26
8	Thad Matta	Three schools	24
9	Matt Painter	Purdue	22
10	Scott Drew	Baylor	20

through 2023-24 season

#### ■ NCAA TOURNAMENT AT FOUR DI SCHOOLS -ALL-TIME HEAD COACHES (15 total; five active)

COACH	SCHOOLS
Steve Alford* (5)	Missouri State, Iowa, New Mexico, UCLA, Nevada
Rick Barnes*	Providence, Clemson Texas, Tennessee
John Beilein	Cainisius, Richmond, West Virginia, Michigan
Lefty Driesell	Davidson, Maryland, James Madison, Georgia State
Cliff Ellis	South Alabama, Clemson, Auburn, Coastal Carolina
Larry Eustachy	Utah State, Iowa State, Southern Miss, Colorado State
Jim Harrick	Pepperdine, UCLA, Rhode Island, Georgia
Ben Howland	Northern Arizona, Pittsburgh, UCLA, Mississippi State
Lon Kruger (5)	Kansas State, Florida, Illinois, UNLV, Oklahoma
Fran McCaffery*	Lehigh, UNC Greensboro, Siena, Iowa
Tom Penders	Rhode Island, Texas, George Washington, Houston
Rick Pitino* (5)	Boston U., Providence, Kentucky, Louisville, Iona
Kelvin Sampson*	Washington State, Oklahoma, Indiana, Houston
Tubby Smith (5)	Tulsa, Georgia, Kentucky, Minnesota, Texas Tech
Eddie Sutton	Creighton, Arkansas, Kentucky, Oklahoma State
through 2023-24	season
* '!'	

\* indicates active coach

#### ■ NCAA TOURNAMENT BERTHS - ACTIVE SEC COACHES

RANK	COACH	SCHOOL	BERTHS
1	Rick Barnes	Tennessee	28
2	John Calipari	Arkansas	21
3	Bruce Pearl	Auburn	13
<u>4</u> 5	Buzz Williams	Texas A&M	10
5	Nate Oats	Alabama	7
T-6	Chris Beard	Ole Miss	5
T-6	Chris Jans	Mississippi State	5 5
8	Mike White	Georgia	4
T-9	Matt McMahon	LSU	3 3 2 2
T-9	Rodney Terry	Texas	3
T-11	Dennis Gates	Missouri	2
T-11	Todd Golden	Florida	2
T-11	Porter Moser	Oklahoma	2
T-11	Lamont Paris	South Carolina	2 2 2
T-11	Mark Pope	Kentucky	2
16	Mark Byington	Vanderbilt	1
46 40	2027 24		

through 2023-24 season

#### ■ NCAA TOURNAMENT WINS - ACTIVE SEC COACHES

RANK	COACH	SCHOOL	WINS
1	John Calipari	Arkansas	47
2	Rick Barnes	Tennessee	30
3	Bruce Pearl	Auburn	17
T-4	Chris Beard	Ole Miss	11
T-4	Buzz Williams	Texas A&M	11
6	Nate Oats	Alabama	10
7	Mike White	Georgia	7
8	Porter Moser	Oklahoma	6
9	Rodney Terry	Texas	4
10	Matt McMahon	LSU	2
T-11	Mark Byington	Vanderbilt	1
T-11	Chris Jans	Mississippi State	1
T-11	Dennis Gates	Missouri	1
T-14	Todd Golden	Florida	0
T-14	Lamont Paris	South Carolina	0
T-14	Mark Pope	Kentucky	0
., ,	0007.04		

through 2023-24 season

#### AP NO. 1 RANKING AT MULTIPLE DI SCHOOLS -ALL-TIME HEAD COACHES (seven total; four active)

COACH	SCHOOLS
Rick Barnes*	Texas, Tennessee
John Calipari*	UMass, Memphis, Kentucky (three)
Frank McGuire	St. John's, North Carolina, South Carolina (three)
Bruce Pearl*	Tennessee, Auburn
Rick Pitino*	Kentucky, Louisville
Eddie Sutton	Arkansas, Kentucky
Roy Williams	Kansas, North Carolina
* indicator active	n coach

NOTE: Along with doing so this year, Rick Barnes also led Tennessee to the No. 1 ranking for four straight weeks in 2019 (Jan. 21-Feb. 17). He guided Texas to the No. 1 spot for two consecutive weeks in 2010 (Jan. 11-24), still the only time it has ever been atop the poll.

#### ■ SWEET 16 BERTHS AT THREE DI SCHOOLS - ALL-TIME HEAD COACHES (12 total; five active)

COACH	SCHOOLS (YEARS)
Rick Barnes*	Clemson (1997), Texas (5x), Tennessee (3x)
Gene Bartow	Memphis (1973), UCLA (2x), UAB (2x)
John Calipari*	UMass (2x <sup>^</sup> ), Memphis (3x <sup>^</sup> ), Kentucky (8x)
Lon Kruger (4)	Kansas State (1988), Florida (1994), UNLV
	(2007), Oklahoma (2x)
Frank McGuire	St. John's (2x), North Carolina (1957), South Carolina (3x)
Ralph Miller	Wichita State (1964), Iowa (1970), Oregon State (1982)
Rick Pitino*	Providence (1987), Kentucky (5x), Louisville (3x+)
Bruce Pearl*	Milwaukee (2005), Tennessee (3x), Auburn (2019)
Bill Self*	Tulsa (2000), Illinois (2x), Kansas (10x^)
Eddie Sutton (4)	Creighton (1974) Arkansas (4x), Kentucky
	(2x), Oklahoma State (6x)
Tubby Smith	Tulsa (2x), Georgia (1996), Kentucky (6x)
Bruce Weber	Southern Illinois (2002), Illinois (2x), Kansas State (2018)
th	

through 2023-24 season

- \* indicates active coach
- indictes one additional vacated appearance + indicates four additional vacated appearances

NOTE: Barnes is one of eight coaches—the others are John Calipari, Lon Kruger, Rick Pitino, Bruce Pearl, Bill Self, Tubby Smith and Bruce Weber—to achieve this feat in the 64-team era (since 1985).

#### ■ 100+ WINS AT THREE DI SCHOOLS - ALL-TIME HEAD COACHES (27 total; seven active)

COACH SCHOOLS (WINS)

Steve Alford\* (4) Iowa (152), New Mexico (155), UCLA (124),

	Nevada (112)
Rick Barnes*	Providence (108), Texas (402), Tennessee (226)
John Beilein	Richmond (100), West Virginia (104), Michigan (277)
John Calipari*	UMass (189), Memphis (214), Kentucky (410)
<b>Bobby Cremins</b>	App State (100), Georgia Tech (354), Charleston (144)
Mike Davis	Indiana (115), UAB (122), Texas Southern (115)
Tom Davis	Lafayette (116), Boston College (100), Iowa (270)
Ed DeChellis*	ETSU (105), Penn State (114), Navy (194)
Lefty Driesell (4)	Davidson (176), Maryland (348), James
	Madison (159), Georgia State (103)
Hugh Durham	Florida State (230), Georgia (297), Jacksonville (106)
Cliff Ellis (4)	South Alabama (171), Clemson (177), Auburn
	(186), Coastal Carolina (297)
Larry Eustachy	Iowa State (101), Southern Miss (142), Colorado State (121)
Seth Greenberg	Long Beach State (105), USF (108), Virginia Tech (170)
Jeff Jones	Virginia (146), American (211), Old Dominion (203)
Bob Knight	Army West Point (102), Indiana (662), Texas Tech (138)
Lon Kruger	Florida (104), UNLV (161), Oklahoma (179)
Jim Larrañaga	Bowling Green (170), George Mason (273), Miami (274)
Frank McGuire	St. John's (102), North Carolina (164), South Carolina (283)
Mike Montgomery	Montana (154), Stanford (393), Cal (130)

Tom Penders Fordham (125), Texas (208), Houston (121) Kelvin Sampson\* Washington State (103), Oklahoma (281), Houston (290) Herb Sendek\* NC State (191), Arizona State (159), Santa Clara (160) Jerry Tarkanian Long Beach State (116), UNLV (509), Fresno State (104) Oklahoma (333), TCU (156), Lamar (121) Billy Tubbs Butch von Breda Kolff Lafayette (132), Hofstra (215), Princeton (103)

Bruce Weber Southern Illinois (103), Illinois (210), Kansas State (184)

Buzz Williams\* Marquette (139), Virginia Tech (100), Texas A&M (116) through March 5, 2025

\* indicates active coach

#### 200+ WINS AT TWO DI SCHOOLS - ALL-TIME HEAD COACHES (19 total; six active)

HEAD COAC	illo (15 total, six active)
COACH	SCHOOLS (WINS)
Dana Altman*	Creighton (327), Oregon (367)
Rick Barnes*	Texas (402), Tennessee (226)
Jim Calhoun	Northeastern (248), Connecticut (625)
John Calipari*	Memphis (214), Kentucky (408)
Fran Dunphy*	Penn (310), Temple (270)
Hugh Durham	Florida State (230), Georgia (297)
Lou Henson	Illinois (423), New Mexico State (289)
Bob Huggins	Cincinnati (399), West Virginia (345)
Jeff Jones	American (211), Old Dominion (203)
Jim Larrañaga	George Mason (273), Miami (274)
Bob Marlin	Sam Houston State (225), Louisiana (269)
Neil McCarthy	Weber State (205), New Mexico State (226)
Ralph Miller	Wichita State (220), Oregon State (342)
Johnny Orr	Michigan (209), Iowa State (218)
Rick Pitino*	Kentucky (219), Louisville (293)
Kelvin Sampson*	Oklahoma (281), Houston (290)
Norm Sloan	Florida (232), NC State (266)
Eddie Sutton	Arkansas (260), Oklahoma State (368)
Roy Williams	Kansas (418), North Carolina 485)
	2025

through March 5, 2025

indicates active coach

NOTE: The only six coaches on the above two lists (100 x3 and 200 x2) are Rick Barnes, John Calipari, Hugh Durham, Jeff Jones, Jim Larrañaga and Kelvin Sampson. Just three of them are active.

<sup>\*</sup> indicates active coach indicates active streak

<sup>\*</sup> indicates active coach `indicates active streak

#### **BARNES PRODUCES PROS**

• Through 2023-24, Rick Barnes has sent 44 players to the NBA across 37 seasons as a head coach. He has produced 33 NBA Draft choices, including 19 first-rounders, eight lottery picks, six top-10 selections, three top-five choices and two No. 2 overall picks. Eight of those players were one-anddone phenoms. Barnes' 33 draftees have combined to make over \$1.45 billion dollars in NBA contracts, through the 2023-24 season.

#### NBA DRAFT CHOICES AS HEAD COACH (33)

YEAR	PLAYER	SCHOOL	RD (PICK)	TEAM	
1990	Abdul Shamsid-Deen	Providence	2nd (53)	Seattle	
1991	Eric Murdock	Providence	1st (21)	Utah	
1994	Dickey Simpkins	Providence	1st (21)	Chicago	
1994	Michael Smith	Providence	2nd (35)	Sacramento	
1995	Eric Williams+	Providence	1st (14)	Boston	
1995	Troy Brown+	Providence	2nd (45)	Atlanta	
1997	Austin Croshere+	Providence	1st (12)	Indiana	
1998	Greg Buckner	Clemson	2nd (53)	Dallas	
1999	Kris Clack	Texas	2nd (55)	Boston	
2000	Chris Mihm	Texas	1st (7)	Chicago	
2002	Chris Owens	Texas	2nd (48)	Milwaukee	
2003	T.J. Ford	Texas	1st (8)	Milwaukee	
2004	Royal Ivey	Texas	2nd (37)	Atlanta	
2006	LaMarcus Aldridge*	Texas	1st (2)	Chicago	
2006	P.J. Tucker	Texas	2nd (35)	Toronto	
2006	Daniel Gibson	Texas	2nd (42)	Cleveland	
2007	Kevin Durant*	Texas	1st (2)	Seattle	
2008	D.J. Augustin	Texas	1st (9)	Charlotte	
2010	Avery Bradley*	Texas	1st (19)	Boston	
2010	Damion James	Texas	1st (24)	Atlanta	
2010	Dexter Pittman	Texas	2nd (32)	Miami	
2011	Tristan Thompson*	Texas	1st (4)	Cleveland	
2011	Jordan Hamilton	Texas	1st (26)	Dallas	
2011	Cory Joseph*	Texas	1st (29)	San Antonio	
2015	Myles Turner*	Texas	1st (11)	Indiana	
2019	Grant Williams	Tennessee	1st (22)	Boston	
2019	Admiral Schofield	Tennessee	2nd (42)	Philadelphia	
2019	Jordan Bone	Tennessee	2nd (57)	New Orleans	
2021	Keon Johnson*	Tennessee	1st (21)	New York	
2021	Jaden Springer*	Tennessee	1st (28)	Philadelphia	
2022	Kennedy Chandler*	Tennessee	2nd (38)	San Antonio	
2023	Julian Phillips*	Tennessee	2nd (35)	Boston	
2024	Dalton Knecht&	Tennessee	1st (17)	L.A. Lakers	
+ indic	+ indicates Barnes was no longer there when player finished his career				

- \* indicates one-and-done selection
- & indicates player transferred in after beginning career elsewhere

	IONAL NBA PLAYERS (UNI PLAYER	SCHOOL	COACH (11) TEAM
1992	Marty Conlon	Providence	Seattle
1996	Marques Bragg	Providence	Minnesota
2000	Ira Bowman%	Providence	Philadelphia
1997	Devin Gray	Clemson	Sacramento
2000	Harold Jamison	Clemson	Miami
2002	Maurice Evans&	Texas	Minnesota
2005	James Thomas	Texas	Portland
2017	Sheldon McClellan%	Texas	Washington
2017	Isaiah Taylor+	Texas	Houston
2020	Kyle Alexander	Tennessee	Miami
2022	Yves Pons	Tennessee	Memphis

<sup>^</sup> indicates year player made his NBA debut

- % indicates player transferred out and completed career elsewhere & indicates player transferred in after beginning career elsewhere
- + indicates Barnes was no longer there when player finished his career
- · In eight years as an assistant coach, Rick Barnes helped seven players from three different schools reach the NBA. Six were chosen in the NBA Draft, including four in the first round, two in the top 10 and one in the top three.

#### NBA PLAYERS AS ASSISTANT COACH (SEVEN)

YEAR	PLAYER	SCHOOL	RD (PICK)	TEAM
1986	Buck Johnson	Alabama	1st (20)	Houston
1987	Dennis Hopson	Ohio State	1st (3)	New Jersey
1987	Derrick McKey+	Alabama	1st (9)	Seattle
1987	Jim Farmer III+	Alabama	1st (20)	Dallas
1988	Ricky Wilson+	George Masor	n3rd (52)	Chicago
1989	Michael Ansley+	Alabama	2nd (37)	Orlando
1989	Rob Rose+	George Masor	nUDFA	LA Clippers

- + indicates Barnes was no longer there when player finished his career
- In total, Rick Barnes has helped guide 51 players to the NBA. He has coached 39 NBA Draft choices, 23 first-rounders, 10 lottery picks, eight top-10 draftees, four top-five selections and three top-three picks.

#### HALL CALLS

- Rick Barnes was announced on 12/21/23 as a firsttime nominee for the Naismith Memorial Basketball Hall of Fame. He was among 17 first-time picks on the 2024 North American ballot, alongside names such as Vince Carter, Mike Gminski, Bill Laimbeer and the 2008 U.S. Olympic Redeem Team.
- On 12/19/24, Barnes garnered a position on the ballot for the second year in a row, earning his spot on the 2025 list
- · Barnes is one of just two active college coaches on the 2025 ballot who were nominated as coaches, alongside. Gonzaga's Mark Few (first year). Memphis' Penny Hardaway (second year) is also on the ballot as a player.
- · Rick Barnes joined the North Carolina Sports Hall of Fame at the 59th annual induction event on 4/21/23. at the Raleigh Convention Center. Barnes was one of the first 10 people inducted to the NCSHOF as a coach and the fifth Lenoir-Rhyne alumnus.
- · Barnes took his place in the University of Texas Hall of Honor in 2014, while still coaching there.
- A native of Hickory, N.C., Barnes earned induction into the Catawba County Sports Hall of Fame in 2007 in just its seventh enshrinement class.
- · Barnes has been a member of the Lenoir-Rhyne Sports Hall of Fame for over 20 years, as he was honored by his alma mater in its class of 2002.

#### TREMENDOUS COACHING TREE

· Rick Barnes has seen 13 of his assistant coaches move on to become head coaches at the Division I level, with one also coaching professionally.

COACH	HEAD COACHING JOBS
Kim English	George Mason, Providence*
Dennis Felton	Western Kentucky, Georgia, Cleveland State
Fran Fraschilla	Manhattan, St. John's, New Mexico
Frank Haith	Miami, Missouri, Tulsa
Rob Lanier	Siena, Georgia State, SMU, Rice*
Ken McDonald	Western Kentucky, Austin Toros (G League)
Chris Ogden	UT Arlington
<b>Desmond Oliver</b>	East Tennessee State
Michael Schwart	z East Carolina*
Herb Sendek Mia	ami (OH), NC State, Arizona State, Santa Clara*
Larry Shyatt	Clemson, Wyoming
Ricky Stokes	Virginia Tech, East Carolina
Rodney Terry	Fresno State, UTEP, Texas*
orange = former 1	ennessee assistants
* current	

#### BARNES' BIG-TIME BALLERS

• Rick Barnes has coached 11 All-Americans, 19 first team all-conference honorees, two national players of the year and six conference players of the year.

#### ALL-AMERICANS

YEAR	PLAYER	SCHOOL	OUTLETS	TEAM
1991	Eric Murdock	Providence	consensus	2nd
2000	Chris Mihm	Texas	consensus	2nd
2003	T.J. Ford	Texas	consensus	1st
2006	LaMarcus Aldridge	Texas	NABC	3rd
2006	P.J. Tucker	Texas	consensus	2nd
2007	Kevin Durant	Texas	consensus	1st
2008	D.J. Augustin	Texas	consensus	1st
2010	Damion James	Texas	Sport. News	2nd
			AP	3rd
2011	Jordan Hamilton	Texas	consensus	2nd
2019	Grant Williams	Tennessee	consensus	1st
2024	Dalton Knecht	Tennessee	consensus	1st

#### NATIONAL PLAYERS OF THE YEAR

YEAR PLAYER	SCHOOL	OUTLETS
2003 T.J. Ford	Texas	Naismith, Wooden,
		Sport. News
2007 Kevin Durant	Texas	consensus

#### **CONFERENCE PLAYERS OF THE YEAR**

YEAR	PLAYER	SCHOOL	CONFERENCE
1998	Kenny Sanders	George Masor	nCAA
2006	P.J. Tucker	Texas	Big 12
2007	Kevin Durant	Texas	Big 12
2018	Grant Williams	Tennessee	SEC
2019	Grant Williams	Tenneesee	SEC
2024	Dalton Knecht	Tennessee	SEC

### O'I FOLLOW THE TEAM

#### Keep up with the Vols on Instagram:

@ bishopbOswell — Bishop Boswell, Freshman Guard @ staydownstone — Darlinstone Dubar, Fifth-Year Guard @campbell\_duncan44 — Campbell Duncan, Freshman Guard @jpestrella13 — J.P. Estrella, Sophomore Forward @jordanngainey — Jordan Gainey, Senior Guard @grant\_hurst — Grant Hurst, RS Junior Guard @swaggychaz — Chaz Lanier, Fifth-Year Guard @benlinnemeyer — Ben Linnemeyer, Freshman Guard @jmash21 — Jahmai Mashack, Senior Guard @the1\_mili — Igor Miličić Jr., Senior Forward @okpara\_felix — Felix Okpara Junior Center @gavin\_p10 — Gavin Paull, Freshman Guard @cadephillips12 — Cade Phillips, Sophomore Forward @realzakaiz — Zakai Zeigler, Senior Guard Visit player bio pages on UTsports.com for additional social media handles, including X/Twitter.

### **FOLLOW THE BEAT**

Here is a list of media members who cover the Tennessee basketball beat and tweet about the Vols: @Ric\_Butler — Ric Butler, RockyTopInsider.com @EmCochranetv — Emilie Rae Cochrane, WBIR-TV @PaigeDauerFDP — Paige Dauer, Full Disclosure Prods. @FrankDeLucaTV — Frank DeLuca, WBIR-TV @cdortch — Chris Dortch, Blue Ribbon Yearbook @Gentry\_Estes — Gentry Estes, The Tennessean @VinceSports — Vince Ferrara, The Sports Animal WNML @CamilleGearTV — Camille Gear, WBIR-TV @JimmyHyams — Jimmy Hyams, The Sports Animal WNML @CalebJarreau16 — Caleb Jarreau, The Daily Times @caseykaytv — Casey Kay, WATE-TV @Volquest\_Rob — Rob Lewis, Volquest.com @BenMckee14 — Ben McKee, GoVols247.com @DavidSPaschall — David Paschall, Chattanooga Times Free Press @GrantRamey — Grant Ramey, GoVols247.com @joerexrode — Joe Rexrode, The Athletic
@ryleerobinsontv — Rylee Robinson, WVLT-TV
@Samrothman\_ — Sam Rothman, WATE-TV
@wesrucker247 — Wes Rucker, GoVols247.com @wvltrick — Rick Russo, WVLT-TV @JohnSartoriTV — John Sartori, WVLT-TV @rschump00 — Ryan Schumpert, RockyTopInsider.com @RyanTSylvia — Ryan Sylvia, VolReport.com @ByNoahTaylor — Noah Taylor, VolReport.com @Reece\_VH — Reece Van Haaften, WATE-TV @TeresaMWalker — Teresa Walker, Associated Press @Josh\_Ward — Josh Ward, The Sports Animal WNML @ByMikeWilson — Mike Wilson, Knoxville News Sentinel

#### **SECOND YEAR OF A NEW NAME**

Tennessee Vice Chancellor/Director of Athletics Danny White announced Aug. 23, 2023, a multi-year namingrights agreement with longtime UT Athletics corporate champion Food City to rebrand UT's on-campus arena as Thompson-Boling Arena at Food City Center.

The agreement with Food City was negotiated by Tennessee Athletics' multimedia rights partner, LEARFIELD/The Vol Network. Food City's overall commitment to UT Athletics will allow the University to invest in excess of \$20 million over 10 years and will aid new and needed renovations of the arena and upgrades to the facility's interior and exterior.

Among the planned additions to the venue will include new club amenities, updates to the Ray Mears Room and a state-of-the-art center-hung video board. The exterior façade of the facility will be modernized and the look will be more in line with Tennessee's other athletics venues.

Food City's longstanding commitment to supporting UT Athletics and the department's mission of leading the way in college sports dates to 1997. The privately held family-owned company is headquartered in Abingdon, Va., and operates 152 retail locations in Tennessee, Virginia, Kentucky, Georgia and Alabama.

Opened in the fall of 1987, the arena is named for the late B. Ray Thompson and former UT President Dr. Edward J. Boling. The venue has undergone multiple phases of renovations in its 36-year history, most notably an overhaul in 2007 that included the addition of two levels of premium suites and one level of premium loge seating spanning the arena's north end.

#### ON THE BENCH



#### **JUSTIN GAINEY**

#### Associate Head Coach • NC State, 2000

- In his 19th year at the college level, including his 13th as a coach, Gainey is in his fourth season at Tennessee, including his third as associate head coack.
- Prior to coming to Tennessee in April 2021, Gainey spent the 2020-21 season as the associate head coach at Marquette, where he also worked from 2014-17.
- In between his stints in Milwaukee, Gainey was an assistant coach at Santa Clara in 2017-18 and Arizona from 2018-20.
- The High Point, N.C., native was a standout point guard at NC State from 1996-2000 and went 2-2 in matchups with Rick Barnes-led Clemson.



#### ROD CLARK

#### Assistant Coach • Lindsey Wilson (Ky.), 2015

- A young and energetic rising star in the profession at age 31, Clark in his sixth season as a collegiate assistant in 2024-25 and his fourth at Tennessee.
- A native of Kansas City, Mo., Clark spent the 2020-21 season as an assistant coach at Austin Peay in nearby Clarksville, Tenn.
  Clark's first stop as a collegiate coach came in 2019-20 at UIC, where he was hired at just 26 years old.
- From 2017-19, Clark served as the top assistant coach at Sunrise Christian Academy, a prep powerhouse in Bel Aire, Kan., while also working with MoKan Elite.



#### GREGG POLINSKY

#### Assistant Coach • Northern Arizona, 1981

- Now in his fourth year on the Tennessee staff, Polinsky served as a volunteer analyst in 2021-22 and was promoted to assistant coach following the season.
- The St. Louis native was a DI head coach at Georgia Southern (1995-99), as well as an assistant at Texas (1983-86), Alabama (1986-94) and Howard College (1981-83)
- Spent over two decades in NBA scouting and front-office positions with the New Jersey/Brooklyn Nets (1999-2018) and the Detroit Pistons (2018-21).
- Polinsky played at New Mexico for two seasons before transferring to Northern Arizona for the final season of his college career.



#### **BRYAN LENTZ**

#### Assistant Coach • Lenoir-Rhyne, 2000

- The Lumberton, N.C., native is in his seventh season on staff at Tennessee, including his first as an assistant coach.
- Worked for Rick Barnes for four years at Texas, serving as a special assistant/video coordinator from 2010-14.
- Son of John Lentz, who was the head coach for 29 years (432-374) at Lenoir-Rhyne and was also Rick Barnes' roommate in college at the DII school in Hickory, N.C.
- Spent the 2014-18 seasons as an assistant coach at Appalachian State in Boone, N.C., as well as the 2001-10 campaigns at his alma mater, Lenoir-Rhyne.



#### **LUCAS CAMPBELL**

#### Assistant Coach • Tennessee, 2019

- Returned to Tennessee in June of 2022 to serve his alma mater in the director of recruiting role and is now in his first year as an assistant coach.
- Spent the 2021-22 season as ETSU's director of basketball operations under then-head coach Desmond Oliver, a former Rick Barnes assistant at Tennessee.
   A four-year letter winner (2015-19) for the Volunteers, Campbell joined the program during Barnes' first year at the helm and appeared in 16 games as a collegian.
- The Knoxville, Tenn., native helped UT to a 57-15 record, an SEC regular season title, two NCAA Tournament bids and a Sweet 16 in his final two years as a player.



#### MARY-CARTER EGGERT

#### Director of Basketball Operations • Tennessee, 2011

- A two-time Tennessee graduate, Eggert is in her 10th season working in the lead basketball operations role, dating back to Rick Barnes' first season.
- Part of a select group of females in a DOBO or Chief of Staff role in DI men's basketball, including an even smaller number at the Power Five level.
- The Richmond, Va., native spent three years on UT's media relations staff (2012-15), working closely with the Tennessee football program from 2012 to 2014.
- · A Tennessee alumna who has worked with UT athletics in some capacity since arriving on campus as a freshman in 2007.



#### **GARRETT MEDENWALD**

### Director of Sports Performance • Wisconsin-Whitewater, 2013

- In his 10th season at Tennessee, as he joined Rick Barnes from day one, after working for him as a graduate manager (2012-14) and strength intern (2014-15) at Texas.
- The Green Bay, Wis., native was a running back at UW-Whitewater, where he helped lead the Warhawks to back-to-back national championships in 2010 and 2011.
   An elite powerlifter, Medenwald was a national qualifier in Olympic weightlifting and served as a coach and co-founder of the UW-Whitewater Olympic Lifting Club.
- Helped a Volunteer post the best max vertical leap at the 2023 (Julian Phillips), 2022 (Kennedy Chandler) and 2021 (Keon Johnson) NBA Draft Combines.



#### CHAD NEWMAN

#### Athletic Trainer • Tennessee. 1994

- Now in his 29th season working with the basketball program at Tennessee, dating back to Sept. 1996 during his final year as a master's student at UT.
- A two-time Tennessee alum, Newman is in his 35th consecutive academic year on the UT campus after first coming to Knoxville, Tenn., as an undergrad in 1990.
- Under Newman's care, the Volunteers have advanced to postseason play 21 times, including 17 NCAA Tournament berths and eight Sweet Sixteen appearances.
- The Chattanooga, Tenn., native was the 2009 Tennessee Athletic Trainer's Society (TATS) Athletic Trainer of the Year.



#### **LUKE SCHAPKER**

#### Director of Video and Analytics • Bowling Green, 2018

- Now is in his seventh year with the Tennessee basketball program after first joining the program as a graduate manager in 2018.
- · Viewed by Rick Barnes as an indispensable member of the Tennessee staff, he is among Barnes' most trusted analytical minds.
- The Evansville, Ind., native earned a master's degree in sport management from Tennessee in 2020.
- Worked for four years as a men's basketball student manager, including three years as a head manager, at Bowling Green during his undergraduate tenure.



### RILEY COLLINS

#### Assistant Director of Player Development • Drew (N.J.), 2020

- The Lacey, N.J., native is In his third year at Tennessee, incluing his first as the assistant director of player development, after joining the program in the summer of 2022.
- · Worked as a graduate assistant at Marymount University in Arlington, Va., from 2020-22, as well as owns years of experience in skills development.
- Served as the head coach of the New Jersey Panthers in the Hoop Group Showcase League from 2019-22, guiding the team to the title in 2020.
   Four-time First Team All-Landmark Conference honoree and 2020 Reese's All-American at Drew, setting school record for points (1,973), assists and made 3-pointers.



#### **JUSTIN CALDWELL**

### Program Development Coordinator • Glenville State (W.Va.), 2013

- In his 12th year on a college coaching staff, including his second at a Division I institution and first at Tennessee.
- Owns experience at the youth, high school, DIII and DI levels, including serving as the head coach at Glenville State from 2018-23 and as an assistant at Marshall last year.
- Totaled 1,997 points in his four-year college career, including three at West Virginia Wesleyan, and was twice an All-West Virginia Intercollegiate Athletic Conference pick.
- The Mullens, W.Va., native is married to Kim Caldwell, the first-year head coach of the Tennessee women's basketball team.

# **3** BISHOP BOSWELL

# **FR** Guard | 6-4 | 203 | Communication Studies Charlotte, N.C. | Myers Park



#### SEASON HIGHS

Points:	2 (2x) // last vs. Virginia, 11/21/24
Rebounds:	3 // at Illinois, 12/14/24
Assists:	3 (2x) // last vs. Florida, 2/1/25
Steals:	1 (4x) // last vs. Florida, 2/1/25
Blocks:	//
Field Goals:	1 (2x) // last vs. Virginia, 11/21/24
3-Pointers:	//
Free Throws:	1 // vs. Syracuse, 12/3/24
Minutes:	11:12 // at Florida, 1/7/25

#### **CAREER HIGHS**

Points:	2 (2x) // last vs. Virginia, 11/21/24
Rebounds:	3 // at Illinois, 12/14/24
Assists:	3 (2x) // last vs. Florida, 2/1/25
Steals:	1 (4x) // last vs. Florida, 2/1/25
Blocks:	//
Field Goals:	1 (2x) // last vs. Virginia, 11/21/24
3-Pointers:	//
Free Throws:	1 // vs. Syracuse, 12/3/24
Minutes:	11:12 // at Florida, 1/7/25

#### **SEC HIGHS**

//
2 (3x) // last at Ole Miss, 3/5/25
3 // vs. Florida, 2/1/25
1 (2x) // last vs. Florida, 2/1/25
//
//
//
//
11:12 // at Florida, 1/7/25

#### PRODUCTION TRACKER

	2024-25
Scored 5+ Points	
Scored 10+ Points	
Made Multiple 3-Pointers	
Had 5+ Rebounds	
Had Multiple Offensive Rebounds	1
Had 3+ Assists	2
Led the Vols in Assists	
Had Multiple Steals	
Led the Vols in Steals	
Had a Positive Assist/TO Ratio	5

# © @BISHOPBOSWELL

Full bio can be found **HERE** on UTsports.com

#### AS A FRESHMAN IN 2024-25

- Tied a season best with three assists in the victory over No. 5/6 Florida (2/1/25), adding one steal in 10:53 of action, 19 seconds shy of his top mark.
- Did not play against Middle Tennessee State (12/23/24) due to a right shoulder injury sustained in the prior game.
- Grabbed a season-best three rebounds and played strong defense in six-plus minutes off the bench in the win at Illinois (12/14/24).
- Dished out three assists in four minutes of action against Austin Peay (11/17/24).
- Made his college debut in the victory at Louisville (11/9/24) and connected on his lone field-goal attempt.
- Did not play in the season opener versus Gardner-Webb (11/6/24) while in concussion protocol.

#### HIGH SCHOOL

- Unanimously considered a four-star recruit and a top-eight prospect in the state of North Carolina.
- Placed No. 72 overall in the 247Sports Composite and No. 75 in the On3 Consensus rankings.
- Tabbed the No. 61 player in the country by ESPN and the No. 69 recruit nationally by Rivals.
- Three-time HighSchoolOT.com All-State designee, earning first-team status as a senior, second-team honors as a junior and third-team plaudits as a sophomore.
- Won back-to-back conference regular season and tournament titles his final two years.
- Averaged 11.5 points, 5.9 assists, 5.0 rebounds and 1.8 steals per game as a senior, earning NCBCA First Team All-District 9 and Charlotte Observer Second Team All-Area plaudits.
- Helped his team to a 27-3 record, 23 straight wins, a John Wall Holiday Invitational title and a state quarterfinal appearance.
- Put up 12.0 points, 5.3 assists, 4.3 rebounds and 1.7 steals per game his junior year and led Myers Park to a 4A state title, collecting MVP honors in the championship game.
- Also aided his team to a 28-4 record, an Arby's Classic championship and an appearance in the City of Palms Classic.
- Spent his first two prep years at South Mecklenburg High School, where he turned in a dominant sophomore campaign, averaging 20.5 points, 8.2 rebounds and 5.4 assists per game, garnering NCBCA Third Team All-District 9 and Charlotte Observer All-Area Honorable Mention recognition.
- Two-year letter winner in football, competing as a wide receiver as a freshman and sophomore, collecting all-conference honors the latter season.
- Played with multiple eventual Power Five players in high school, including Sir Mohammed (Notre Dame) and Elijah Strong (Boston College).
- Competed for the Team CP3 on the AAU circuit, including in the Nike EYBL.
- Among the notable Myers Park alumni are NFL quarterback Drake Maye, Charlotte head baseball coach Robert Woodard and former NBA player/NBA referee Haywoode Workman.

#### PERSONAL

- Born Sept. 15, 2005, in Charlotte, N.C., as Bishop Rae Boswell.
- Mother, Brittany Boswell, is a massage therapist.
- Does not have any brothers or sisters.
- Interests outside of basketball include anime, fashion, football and music.
- Favorite athlete is Russell Westbrook because of the passion he plays with.
- Best sports memory is winning the 4A state championship as a junior.
- Committed to Tennessee over Georgia, Missouri, South Carolina, Wake Forest and Xavier.
- · Chose Tennessee because of the coaching staff and the fans.
- Hails from the same hometown as six former Tennessee players, including one-and-done first-round pick Jaden Springer (2020-21), SEC Player of the Year honoree Tony White (1983-87) and two-time SEC Player of the Year designee Grant Williams (2016-19).
- During his first offseason at Tennessee, added nearly 2.1 inches to his standing vertical jump while putting on 10.3 pounds to his frame, plus logged a reverse band back squat (480) of 2.36 times his body weight.
- Recipient of the Bertelkamp Basketball Scholarship Endowment Fund.

#### **CAREER STATS**

	GP-GS	Min	Avg	FG-A	Pct	3FG-A	Pct	FT-A	Pct	Off-Def-Rebs	Avg	PF-FO	Ast	TO	Blk	Stl	Pts	Avg
2024-25	24-0	92	3.8	2-10	.200	0-5	.000	1-2	.500	5-10-15	0.6	8-0	13	12	0	4	5	0.2
TOTAL	24-0	92	3.8	2-10	.200	0-5	.000	1-2	.500	5-10-15	0.6	8-0	13	12	0	4	5	0.2

# **DARLINSTONE DUBAR**

**5TH** Guard | 6-6 | 220 | Strategic & Digital Communications (Graduate) Charlotte, N.C. | Hofstra | Iowa State | Scotland Campus (Pa.)





Points:	13 // vs. Western Carolina, 12/17/24
Rebounds:	6 // at Texas, 1/11/25
Assists:	3 // vs. Florida, 2/1/25
Steals:	2 // vs. Kentucky, 1/28/25
Blocks:	1 (4x) // last vs. Alabama, 3/1/25
Field Goals:	5 // vs. Western Carolina, 12/17/24
3-Pointers:	3 // at Texas, 1/11/25
Free Throws:	2 (2x) // last at Ole Miss, 3/5/25
Minutes:	25:49 // vs. Florida, 2/1/25

#### CAREER HIGHS (includes four seasons at Hofstra/Iowa State)

Points:	30 (2x) // last at Stony Brook, 11/20/23
Rebounds:	14 // at Campbell, 1/13/24
Assists:	5 // vs. Buffalo (N), 11/20/23
Steals:	5 // vs. Arkansas (N), 12/18/21
Blocks:	4 // vs. Coll. of Charleston, 1/4/24
Field Goals:	12 // vs. Buffalo (N), 11/20/23
3-Pointers:	7 // at Duke, 12/12/23
Free Throws:	10 // vs. Hampton, 1/18/24
Minutes:	40:00 (5x) // last vs. Delaware, 1/6/24

#### SEC HIGHS

Points:	12 // at Texas, 1/11/25
Rebounds:	6 // at Texas, 1/11/25
Assists:	3 // vs. Florida, 2/1/25
Steals:	2 // vs. Kentucky, 1/28/25
Blocks:	1 (3x) // last vs. Alabama, 3/1/25
Field Goals:	4 // at Texas, 1/11/25
3-Pointers:	3 // at Texas, 1/11/25
Free Throws:	2 // at Ole Miss, 3/5/25
Minutes:	25:49 // vs. Florida, 2/1/25

#### PRODUCTION TRACKER

	2024-25	Career
Scored 10+ Points	2	43
Scored 20+ Points		16
Led the Vols in Scoring		
Made Multiple 3-Pointers	2	47
Had 5+ Rebounds	3	61
Had a Double-Double		10
Had Multiple Blocks		19
Had Multiple Steals	1	27
Led the Vols in Steals	2	2
Had a Positive Assist/TO Rat	io 6	40

### **CAREER STATS**

	GP-GS	Min	Avg	FG-A	Pct	3FG-A	Pct	FT-A	Pct	Off-Def-Rebs	Avg	PF-FO	Ast	TO	Blk	Stl	Pts	Avg
2020-21*	16-7	231	14.5	14-41	.341	3-10	.300	6-13	.462	12-27-39	2.4	23-1	7	19	3	6	37	2.3
2021-22^	32-31	949	29.6	146-270	.541	38-112	.339	43-61	.705	37-111-148	4.6	67-2	33	33	26	34	373	11.7
2022-23^	35-35	877	25.0	144-282	.511	42-104	.404	31-43	.721	48-121-169	4.8	58-1	36	35	11	20	361	10.3
2023-24^	33-33	1143	34.6	223-414	.539	73-183	.399	69-94	.734	52-172-224	6.8	56-1	47	47	31	39	588	17.8
2024-25	25-1	253	10.1	34-89	.382	15-54	.278	7-14	.500	16-36-52	2.1	19-0	13	12	4	7	90	3.6
TOTAL	141-107	3453	24.5	561-1096	.512	171-463	.369	156-225	.693	165-467-632	4.5	223-5	136	146	75	106	1449	10.3
HOFSTRA	100-99	2968	29.7	513-966	.531	153-399	.383	143-198	.722	137-404-541	5.4	181-4	116	115	68	93	1322	13.2
* at lowa !	State	^ at Ho	fstra															

### **O E**STAYDOWNSTONE

Name pronounced: DAR-lin-stone doo-BAR Full bio can be found HERE on UTsports.com

#### HONORS

2024-25: Lute Olson Player of the Year Early Season Watch List
 2023-24: Second Team All-CAA

#### AS A FIFTH-YEAR IN 2024-25

S A IH-IH-YEAR IN 2024-25
Posted seven points, two rebounds and two assists at Ole Miss (3/5/25), shooting 2-of-3 from the field, splitting his two 3-point attempts and making both his free throws.
Scored six points, connecting on a pair of 3-pointers, in the comeback victory against sixth-ranked Alabama (3/1/25).
Made his first start as a Volunteer, totaling four points, five rebounds, a season-best three assists and one block in a season-high 26 minutes in the triumph against No. 5/6 Florida (2/1/25).

in the triumph against No. 5/6 Florida (2//25). Totaled seven points, four rebounds, a season-high two steals and one block against No. 12 Kentucky (1/28/25), as well as finished a team-best plus-20 in his then-season-high-tying 17:26 of action. Posted 12 points and a season-hest six rebounds in a season-high 17 minutes in the victory at Texas (1/11/25), shooting 3-of-5 from deep to record multiple long-range makes for the first time as a Volunteer. Set season highs in points (13), made field goals (five) and minutes (17) against Western Carolina (12/17/24), finishing 5-of-8 from the floor. Posted five points, all in the second half, and a then-season-best five rebounds in 16 minutes in the victory at Illinois (12/14/24). Did not play in the Jimmy V Classic matchup with Miami (12/10/24) while in concussion protocol. After missing the first four games of the season due to a personal matter, debuted against Virginia (11/21/24) in the Baha Mar Championship opener, throwing down a putback dunk on his first offensive possession, en route to finishing with four points and three boards in 10 minutes.

#### AS A SENIOR IN 2023-24 AT HOESTRA

- AS A SENIOR IN 2023-24 AT HOFSTRA

  One of three players to compete in and start all 33 contests.
  Averaged 17.8 points, 6.8 rebounds, 1.4 assists, 1.2 steals and 0.9 blocks per game, finishing with a 53.9 percent field-goal clip, a 39.9 3-point percentage and a 73.4 percent free-throw ledger.
  Finished No. 19 on Hofstra's all-time scoring list with 1,322 points in just three seasons.
  Led the Pride in rebounding, defensive rebounding (5.2), blocks and 3-point percentage (min. 1.3PM/gm).
  Ranked second on the team in scoring, offensive rebounding (1.6), made field goals (223), made 3-pointers (73), made free throws (69) and free-throw attempts (94), plus finished third in steals, minutes, field-goal percentage and free-throw percentage.
  Had eight double-doubles, five more than all his teammates combined, and had all five of the team's 20-point, 10-rebound showings.
  One of six DI players with 585 points, 220 rebounds, 45 assists, 35 steals and 30 blocks, joining Providence's Devin Carter (BIG EAST Player of the Year) Cleveland State's Tristate Enaruna (First Team All-Horizon League), Duke's Kyle Filipowski (consensus Second Team All-American), Morehead State's Riley Minix (OVC Player of the Year) and Utah State's Great Osobor (MWC Player of the Year).
  Only player in the nation to post the above stat line with fewer than 50 turnovers and/or a 38.0 percent 3-point clip, as well as one of two with 70-plus 3-pointers, alongside Carter.
  Per KenPom, finished No. 38 nationally in true shooting percentage (62.3) and No. 44 in effective field goal percentage (63.9).
  Ranked as the fourth-most efficient offensive player in the country (min. 15 possessions per game) by Synergy Sports.
  Led the CAA in field-goal percentage, placing No. 61 nationally, including No. 22 among players under 6-foot-8.
  Ranked third in the CAA in total rebounds (224), defensive rebounding average and 3-point makes per game (2.2), plus No. 10 in rebounding average and blocks average, No. 11 in total blocks (31) and co-No. 15 in offensive rebounding averag

- Among four players to appear in all 35 games, tying the program single-season record, and one of three to start each contest.

  Averaged 10.3 points, 4.8 rebounds and 1.0 assist in 25.0 minutes per game, shooting 51.1 percent overall, 40.4 percent on 3-pointers and 72.1

- Alloring from protein and the process of the proces

- retering double figures once.

  Recorded multiple steals on 11 occasions to rank third on the Pride, reaching three-plus thrice, as well as dished out multiple assists 10 times, with three-plus thrice, and hit multiple 3-pointers in nine appearances.

#### AS A FRESHMAN IN 2020-21 AT IOWA STATE

- Appeared in 16 of 24 contests and made seven starts.

  Averaged 2.3 points and 2.4 rebounds in 14.5 minutes per game, as well as totaled seven assists, six steals and three blocks.

  Scored five-plus points four times and grabbed four-plus rebounds on four occasions, as well as notched a steal in six outings.

- IGH SCHOOL

  Unanimous three-star recruit finished as Rivals' No. 150 player nationally, placing No. 33 among small forwards and third in Pennsylvania. Ranked No. 182 overall on the 247Sports Composite list, good for No. 35 at the small forward position and fourth in Pennsylvania. Took a post-grad year at Scotland Campus in Scotland, Pa., where he averaged 10.0 points per game and aided his team to a 22-4 mark. Totaled 37 points in the semifinals and title game of the conference tournament, leading his team to the title.

  Went to Athens Prep Academy in Athens, Tenn., an hour southwest of Knoxville, for his senior year and put up 13.0 ppg for a 25-5 team. Attended Rocky River High School in his hometown of Charlotte, N.C., for his first three years and played varsity basketball each year. Averaged 12.5 points per game and helped his team to a 28-3 record during his junior campaign.

  Earned A-B Honor Roll distinction during his high school tenure.

  Competed on the AAU circuit for B. Maze Elite, a Knoxville-based program run by former Tennessee guard Bobby Maze (2008-10), and once scored 29 points in a single half.

  Signed with lows State quit of high school, over offers from schools such as Auburn, Maryland, Notre Dame, Seton Hall and Wichita State.
- Signed with lowa State out of high school, over offers from schools such as Auburn, Maryland, Notre Dame, Seton Hall and Wichita State.
   Former Tennessee guard Jaden Springer (2020-21), a 2024 NBA champion now with the Utah Jazz, also attended Rocky River, as did former NBA guard DeAndre' Bembry and two-time NFL All-Pro cornerback Jaire Alexander.

  PERSONAL
- ERSONAL

  Born Darlinstone Miles Dubar on Aug. 15, 2001, in Charlotte, N.C., nickname is "Dstone" and first name honors his father's late best friend. Parents are the late Henry Dubar and Meatta Street, who works with special needs children, and has an older sister, Shadnita Taylor. Earned a bachelor's degree in liberal arts from Hofstra in May 2024.

  Interests outside of basketball include bowling and fishing, while his favorite athlete is Jaylen Brown.

  Best sports memory is helping Hofstra to an 89-81 win over No. 24/19 Arkansas in North Little Rock, Ark., on 12/18/21.

  Committed to Tennessee over Arkansas, Kansas State and TCU because it

  Chose Tennessee because it is a great university with great people and he felt welcomed like family.

  First player in UT history to wear jersey No. 8, he wore No. 55 as a freshman and junior, No. 0 as a sophomore and No. 1 as a senior. Recipient of the Mr. & Mrs. Robert E. Butler Athletic Scholarship Fund, he owns a standing reach of nearly 8-9.

# 13 J.P. ESTRELLA

**SO** Forward | 6-11 | 250 | Recreation & Sport Management Scarborough, Maine | Brewster Academy (N.H.)



#### **SEASON HIGHS**

Points:	8 // vs. Montana, 11/13/24
Rebounds:	5 // at Louisville, 11/9/24
Assists:	1 // vs. Montana, 11/13/24
Steals:	//
Blocks:	1 (2x) // last at Louisville, 11/9/24
Field Goals:	3 // vs. Montana, 11/13/24
3-Pointers:	//
Free Throws:	2 // vs. Montana, 11/13/24
Minutes:	11:11 // vs. Gardner-Webb, 11/4/24

#### **CAREER HIGHS**

Points:	8 // vs. Montana, 11/13/24
Rebounds:	5 (2x) // last vs. Montana, 11/13/24
Assists:	1 (4x) // last vs. Montana, 11/13/24
Steals:	//
Blocks:	1 (5x) // last at Louisville, 11/9/24
Field Goals:	3 (2x) // last vs. Montana, 11/13/24
3-Pointers:	//
Free Throws:	3 // vs. Florida, 1/16/24
Minutes:	15:18 // vs. Purdue (N), 3/31/24

#### **SEC HIGHS**

Points:	7 // vs. Florida, 1/16/24
Rebounds:	3 // at Vanderbilt, 1/27/24
Assists:	1 // vs. South Carolina, 1/30/24
Steals:	//
Blocks:	1 // vs. Florida, 1/16/24
Field Goals:	2 // vs. Florida, 1/16/24
3-Pointers:	//
Free Throws:	3 // vs. Florida, 1/16/24
Minutes:	8:52 // vs. Florida, 1/16/24

#### PRODUCTION TRACKER

	2024-25	Career
Scored 5+ Points	1	4
Scored 10+ Points		
Had 5+ Rebounds	1	1
Had 10+ Rebounds		
Led the Vols in Rebounding		
Had Multiple Offensive Rebour	nds 1	3
Had a Double-Double		
Had Multiple Blocks		
Led the Vols in Blocks	2	2
Had Multiple Steals		

# O @JPESTRELLA13

Last name pronounced: Uh-STRELL-Uh
Full bio can be found HERE on UTsports.com

#### AS A SOPHOMORE IN 2024-25

- After missing three games while being evaluated, announced on 11/25/24 as out for the remainder of the season due to surgery on his left foot.
- Posted a career-best eight points against Montana (11/13/24), hitting all three of his field goals to tie a career high in makes and connecting on both his free throws
- Set a career high with five rebounds in the win at Louisville (11/9/24), adding two points and a block
- Opened the season by making both of his field-goal attempts in the victory over Gardner-Webb (11/4/24).

#### AS A FRESHMAN IN 2023-24

- Appeared in 25 games, including eight of the final 10, totaling 40 points and 20 rebounds in 124 total minutes
  of court time.
- Went 15-of-21 (71.4 percent) from the floor to record the second-best field-goal clip among SEC players with at least 20 attempts and fifth-best mark among DI freshmen with 20-plus shots.
- Tied for third on the team with eight dunks and led the Volunteers with 2.58 slams per 40 minutes.
- Made multiple field goals five times, thrice without a miss.
- Grabbed multiple rebounds in four outings, scored six-plus points in three and played 12-plus minutes twice.
- Played a career-high 15 minutes in the Elite Eight matchup with third-ranked Purdue (3/31/24) and made his lone field-goal attempt, an alley-oop dunk to tie the game at 58 with 5:42 left.
- Made his NCAA Tournament debut with six points in eight minutes in the Round of 64 victory against Saint Peter's (3/21/24).
- Did not play in the victories at Arkansas (2/14/24) and over Vanderbilt (2/17/24) due to a left leg injury.
- Scored a then-career-best seven points, finishing 2-of-2 from the floor and 3-of-4 at the line, and blocked one shot in the win over Florida (1/16/24).
- Produced seven points on a perfect 3-of-3 field-goal clip in the victory against George Mason (12/5/23).
- Recorded three offensive rebounds in just nine minutes of action during Tennessee's win over Syracuse (11/20/23) at the Maui Invitational.
- Made his official Tennessee debut in the season-opening victory over Tennessee Tech (11/6/23).

#### HIGH SCHOOL

- Tabbed as a unanimous four-star, top-80 recruit and the best prospect from the state of Maine.
- · Placed No. 57 in Rivals' national rankings, including fifth among centers.
- Finished No. 59 in the On3 Consensus rankings and No. 61 on the 247Sports Composite list, both good for eighth-best among centers.
- Among 27 participants in the elite Allen Iverson Roundball Classic in April 2023 in Union, N.J.
- Started in the prestigious UA Next Elite 24 in August 2022 Chicago and earned First Team All-NBPA Top 100 Camp after the prominent event in June 2022 in Kissimmee, Fla.
- Transferred to Brewster Academy in Wolfeboro, N.H., for his senior year and helped the team to a 35-2 record and a MaxPreps national ranking of seventh among prep schools.
- · Went to South Portland High School for two years and earned a varsity letter each season.
- Posted 20.2 points, 11.8 rebounds and 4.1 blocks per game during his junior campaign, en route a Class AA state title and Varsity Maine All-State distinction.
- · Attended Scarborough High School during his freshman year, competing mainly with the junior varsity team.
- Competed with the Middlesex Magic on the Under Armour AAU circuit after previously playing for the XL Thunder.
- During his lone year at Brewster, played alongside fellow consensus 2023 top-150 recruits Solomon Ball (Connecticut), Carey Booth (Notre Dame/Illinois), Taylor Bol Bowen (Florida State), Aaron Clark (Wake Forest/Pepperdine) and Reid Ducharme (Xavier/Siena).
- Among the notable Brewster alumni are 20-plus NBA players, including Will Barton, Devonte' Graham, Donovan Mitchell, Thomas Robinson and T.J. Warren, as well as actor Topher Grace.
- San Antonio Spurs assistant coach Brett Brown went to South Portland, as did former MLB players Jim Beattie, Charlie Furbush and Bill Swift.

#### PERSONAL

- Born Sept. 3, 2004, in Fall River, Mass., as Joseph Peter Estrella, but goes by J.P.
- Parents are Mark and Allie Estrella, the latter of whom, then Allie Booth, played basketball at Boston College from 1995-99, after claiming Maine Miss Basketball distinction in 1995.
- Mother's college career ended in Knoxville on 3/15/99 when the eighth-seeded Eagles fell to the top-seeded Lady Volunteers, the three-time reigning national champions, in NCAA Tournament Round of 32, with Allie unable to play due to knee injuries that kept her out the entire season.
- Has one younger brother, Cameron.
- Interests outside of basketball include camping, hanging out with friends and video games.
- Favorite athlete is his mother because he looks up to her.
- Best sports memory is winning the state championship during his junior year of high school.
- Has a superstition of throwing up a "W" with his hands after every victory.
- Grew seven inches between his sophomore and junior years of high school, as well as went from a size 13 sneaker to a 17 during that time.
- Committed to Tennessee over lowa and Syracuse, plus held offers from numerous other schools, including NCAA title-winning programs like Connecticut, Duke, Kansas, Kentucky, Louisville, Marquette and Maryland.
- The first player in program history from the state of Maine and chose Tennessee because of Rick Barnes.
- Owns a 9-3 standing reach and has added 19 pounds since his arrival at Tennessee, plus increased his max bench press by 36 pounds in the offseason before his sophomore campaign.
- Recipient of the C & C Millwright Athletic Scholarship.

#### **CAREER STATS**

	GP-GS	Min	Avg	FG-A	Pct	3FG-A	Pct	FT-A	Pct	Off-Def-Rebs	Avg	PF-FO	Ast	то	Blk	Stl	Pts	Avg
2023-24	25-0	124	5.0	15-21	.714	0-0	.000	10-14	.714	10-10-20	0.8	24-0	3	10	3	0	40	1.6
2024-	3-0	31	10.2	6-9	.667	0-0	.000	2-3	.667	3-5-8	2.7	4-0	1	0	2	0	14	4.7
TOTAL	28-0	155	5.5	21-30	.700	0-0	.000	12-17	.706	13-15-28	1.0	28-0	4	10	5	0	54	1.9

# **JORDAN GAINEY**

SR Guard | 6-4 | 190 | Agricultural Leadership (Graduate) Tucson, Ariz. | USC Upstate | South Kent School (Conn.)





#### **SEASON HIGHS**

Points:	23 // at Illinois, 12/14/24
Rebounds:	7 (2x) // vs. Georgia, 1/15/25
Assists:	5 // vs. Florida, 2/1/25
Steals:	5 // vs. Western Carolina, 12/17/24
Blocks:	2 (4x) // last vs. Mississippi State, 1/21/25
Field Goals:	7 // vs. Gardner-Webb, 11/4/24
3-Pointers:	4 // at Ole Miss, 3/5/25
Free Throws:	8 // at Illinois, 12/14/24
Minutes:	36:42 // vs. Florida, 2/1/25

#### CAREER HIGHS (includes two seasons at USC Upstate)

Points:	28 // vs. South Carolina St., 12/10/22
Rebounds:	7 (7x) // last vs. Georgia, 1/15/25
Assists:	6 (3x) // last at Western Carolina, 12/3/22
Steals:	5 (4x) // last vs. Western Carolina, 12/17/24
Blocks:	3 (2x) // last vs. Presbyterian, 1/18/23
Field Goals:	9 (3x) // last vs. GardWebb, 3/3/23
3-Pointers:	5 // at Charl. Southern, 12/31/22
Free Throws:	8 (4x) // last at Illinois, 12/14/24
Minutes:	43:42 // vs. South Carolina St., 12/10/22

#### SEC HIGHS

Points:	19 // vs. Georgia, 1/15/25
Rebounds:	7 // vs. Georgia, 1/15/25
Assists:	5 // vs. Florida, 2/1/25
Steals:	3 (4x) // last vs. Florida, 2/1/25
Blocks:	2 // vs. Mississippi State, 1/21/25
Field Goals:	6 (4x) // last vs. Alabama, 3/1/25
3-Pointers:	4 // at Ole Miss, 3/5/25
Free Throws:	6 (2x) // last vs. Alabama, 3/1/25
Minutes:	36:42 // vs. Florida, 2/1/25

#### PRODUCTION TRACKER

10	
15	75
8	48
12	68
1	12
8	23
9	38
1	7
5	9
8	47
17	57
	12 1 8 9 1 5

### **CAREER STATS**

	GP-GS	Min	Avg	FG-A	Pct	3FG-A	Pct	FT-A	Pct	Off-Def-Rebs	Avg	PF-FO	Ast	TO	Blk	Stl	Pts	Avg
2021-22*	32-32	1008	31.5	146-310	.471	74-150	.493	76-93	.817	10-113-123	3.8	92-3	69	65	16	39	442	13.8
2022-23*	32-29	1014	31.7	168-427	.393	70-203	.345	81-104	.779	7-73-80	2.5	71-0	74	85	10	62	487	15.2
2023-24	36-0	661	18.4	80-223	.359	39-134	.291	47-54	.870	17-45-62	1.7	55-0	44	31	7	31	246	6.8
2024-25	30-1	824	27.5	103-259	.398	39-124	.315	84-105	.800	24-78-102	3.4	57-1	56	30	14	33	329	11.0
TOTAL	130-62	3509	27.0	497-1219	.408	222-611	.363	288-356	.809	58-309-367	2.8	275-4	243	211	47	165	1504	11.6
TENN.	66-1	1485	22.5	183-482	.380	78-258	.302	131-159	.824	41-123-164	2.5	112-1	100	61	21	64	575	8.7
UPSTATE	64-61	2022	31.6	314-737	.426	144-353	.408	157-197	.797	17-186-203	3.2	163-3	143	150	26	101	929	14.5

<sup>\*</sup> at USC Upstate

### O DORDANNGAINEY

Full bio can be found HERE on UTsports.com

#### **HONORS**

- 2022-23: First Team All-Big South ... Two-time Big South Player of the Week 2021-22: Second Team All-Big South ... Big South Freshman of the Year ... Big South All-Freshman Team ... Kyle Macy Award finalist ... Seven-time Big South Freshman of the Week

- Led the team with 17 points on 4-of-9 long-range shooting at Ole Miss (3/5/25), setting a season high in made 3-pointers
- Led the team with 17 points on 4-of-9 long-range shooting at Ole Miss (3/5/25), setting a season riigh in made 5-pointers and tying his top tally as a Volunteer.

  Poured in 18 points, co-leading the team, in the comeback triumph over sixth-ranked Alabama (3/1/25), finishing 6-of-13 from the floor and a perfect 6-of-6 at the line.

  Scored 14 points, including 10 in the final 6:12, in the victory at seventh-ranked Texas A&M (2/22/25), shooting 2-of-5 from deep and 4-of-4 at the line, as well as posted three assists and a game-best three steals.

  Recorded nine points, four rebounds, three assists and one block in the comeback win over Vanderbilt (2/15/25).

  Earned his first start at Tennessee in the win against No. 5/6 Florida (2/1/25) and finished with 16 points, a season-high five assists, four rebounds and a game-best three steals in a season-high 37 minutes.

- Logged his 11th double-digit scoring output of the season, eclipsing his total from 2023-24, with a 10-point showing in the victory against No. 14 Mississippi State (1/21/25), adding two assists and two blocks.
- Tallied a game-best 19 points, his second-most as a Volunteer, and tied a career high with seven rebounds in the victory over No. 23 Georgia (1/15/25), as well as made all six of his free throws.

- Registered 12 points and shot 2-of-5 from beyond the arc in the win at Texas (1/11/25).
  Totaled 10 points, three rebounds and three assists in the non-conference finale against Norfolk State (12/31/24).
  Posted 10 points, is rebounds and two blocks against Middle Tennessee State (12/23/24).
  Posted 17 points on 6-of-8 shooting, adding career-high-tying marks in steals (five) and blocks (two), versus Western
- Carolina (12/17/24)
- Dropped a game-best 23 points, his most as a Volunteer and his first time leading Tennessee in scoring, at Illinois (12/14/24), capping an 18-point second half with a buzzer-beating layup to win the game, plus shot 8-of-9 at the line to tie career highs in both categories.
- Posted 12 points and six rebounds in the win over Syracuse (12/3/24), shooting 5-of-6 from the field in the second half. Scored 16 points in the win over No. 13/14 Baylor (11/22/24) in the Baha Mar Championship title game, finishing 3-of-6 from deep and 7-of-8 at the line
- Totaled 15 points against Austin Peay (11/17/24), shooting 4-7 from the floor and 6-of-8 at the line, plus added two assists and a steal.
- Stuffed the stat sheet in the triumph at Louisville (11/9/24), totaling nine points, four rebounds, four assists and two steals. Scored 16 points on 7-of-9 shooting, a new high in field goals made as a Volunteer, in the season opener against Gardner-
- Webb (11/4/24), adding three steals.

#### AS A JUNIOR IN 2023-24

- Among the six Volunteers to play in all 36 contests, competing in a reserve role in all of them.

- Ranked fifth on the team with 6.8 points per game, adding 1.7 rebounds, 1.2 assists and 0.9 steals in 18.4 minutes per outing. Shot 47-of-54 (87.0 percent) from the stripe to lead the team in free-throw clip, plus tied for fourth in made 3-pointers (43). Became the second Tennessee player in the last 18 seasons (2006-24) to shoot 87.0 percent from the line in a single campaign (min. 10 GP) on at least 1.5 attempts per game, joining Lamonte' Turner (2017-18).

  Connected on eight 3-pointers in his first three outings as a Volunteer, tying Kennedy Chandler (2021-22) and Brandon Wharton (1995-96) for the then-third-most in program history, trailing only the 10 by Chris Lofton (2004-05), Santiago
- Vescovi (2019-20) and now Chaz Lanier (2024-25). First—alone or with a teammate—player off the bench in 21 of his appearances.
- Led or co-led Tennessee in steals five times, co-fifth-most on the team, as well as in rebounding twice, assists once and
- Scored in double digits in 10 outings and hit 15-plus in five of them, good for co-fifth and fifth on UT, respectively.

  Amassed multiple assists 14 times and multiple steals nine times, reaching three on five and two occasions, respectively. Hit multiple 3-pointers in 10 appearances, with three-plus five times, as well as twice grabbed at least four rebounds.

#### AS A SOPHOMORE AT USC UPSTATE IN 2022-23

- Ranked top-10 in the Big South in six statistical categories: steals (1st, 1.9 spg), scoring (5th, 15.1 ppg), free-throw percentage (6th, 78.4), field-goal percentage (7th, 39.6), 3-pointers made per game (7th, 2.23) and minutes played (31.7 mpg). Led the team in scoring (15.1 ppg) and steals (1.9 spg), while ranking second in assists (2.3 apg). During Big South play, averaged 13.8 points, 2.6 assists and 2.2 steals per game.

#### AS A FRESHMAN AT USC UPSTATE IN 2021-22

- Started all 32 contests and averaged 13.8 points and 3.8 rebounds over an average of 31.5 minutes per game. Shot a stellar 49.3 percent from 3-point range, making 74-of-150 attempts from beyond the arc. Also shot 47.1 percent (146-of-310) from the floor and 81.7 percent (76-of-93) from the free-throw line. Corralled 123 total rebounds for a season average of 3.8 per game. Totaled 69 assists, 39 steals and 16 blocked shots on the season. Pulled in a season-high seven rebounds on four occasions and dished out a season-high six assists twice.

- Recorded 25 double-figure scoring games, including five games with at least 20 points Ended the season with five straight double-digit scoring games.

- Spent a postgraduate year at South Kent School in Kent, Conn.
  In addition to basketball, also played on the golf team at South Kent.
  Initially, on 4/15/20, signed with Pima Community College in Tucson, Ariz., out of high school, but opted for a postgrad year.
  Helped lead Salpointe Catholic in Tucson to a 30-1 record and its first 4A state championship as a senior in 2019-20.
- In two years at Salpointe Catholic, totaled 670 points.

  As a freshman at Franklin High School in Franklin, Wis., played slot receiver on the football team.

- Born June 26, 2002, in Cary, N.C., as Jordan Dewaine Gainey.
  Parents are Justin and Courtney Gainey.
  Father was a point guard at NC State from 1996-2000 and is now Tennessee's associate head coach.
  Has two younger brothers, Jayson and Jaxson.
  Enrolled in the agricultural leadership, education & communications graduate program at Tennessee after earning a bachelor'sdegree in communication studies from UT in December 2024.
  Second player in Tennessee history from the state of Arizona, joining Vegas Davis (1996-2000).
  Wore No. 11 at USC Upstate, switched to No. 2 his first year at UT and went back to No. 11 for his final campaign.
  Owns a standing reach of just under 8-4, plus increased his standing vertical jump by 3.54 inches and added 14.5 pounds during his first offseason at Tennessee.
  Recipient of the Ray & Dana Mears Athletic Scholarship Endowment.

# **GRANT HURST**

#### R-JR Guard | 6-2 | 208 | Recreation & Sport Management Cleveland, Tenn. | UT Martin | Cleveland



#### O @GRANT\_HURST

Full bio can be found HERE on UTsports.com

#### AS A REDSHIRT JUNIOR IN 2024-25

- Recorded his first assist as a Volunteer in the triumph against Western Carolina (12/17/24).
- Made two field goals for the first time as a Volunteer in the victory against Syracuse (12/3/24), finishing with four points.
- · Facing his former school, UT Martin (11/27/24), scored two points and connected on his lone field-goal attempt.
- Received two minutes of playing time versus Austin Peay (11/17/24) and recorded his first made field goal as a Volunteer.
- · Made his season debut in the victory over Montana (11/13/24), playing the final 64 seconds of the contest.

#### AS A REDSHIRT SOPHOMORE IN 2023-24

- · Participated in four contests during his first season on Rocky Top, plus provided valuable assistance on the scout team.
- Made his NCAA Tournament debut in the Round of 64 victory over Saint Peter's (3/21/24).
- Grabbed his first rebound as a Volunteer in the win versus Vanderbilt (2/17/24).
- Made his official Tennessee debut in UT's 80-42 season-opening victory over Tennessee Tech (11/6/23).

#### AS A SOPHOMORE IN 2022-23 AT UT MARTIN

· Did not compete and took a redshirt to retain eligibility.

#### AS A FRESHMAN IN 2021-22 AT UT MARTIN

- Appeared in 23 of 30 games, averaging 10.0 minutes per outing as the backup point guard.
- · Compiled 22 rebounds, 20 points, 16 assists, 10 steals and one block in 230 total minutes of playing time.
- · Dished out multiple assists four times, with four twice, as well as pulled down multiple rebounds in seven outings, notched multiple steals thrice and scored five-plus points twice.
- Notched 11 assists and just four turnovers, a 2.75 ratio, in 135 minutes of OVC play, across 13 appearances.
- Tied a season high with four assists in 22 minutes of court time against Southeast Missouri State (2/3/22).
- · Scored a season-best nine points on 4-of-5 shooting at Belmont (1/29/22), adding two rebounds and a co-season-high two steals.
- · Set or tied season highs in assists (four), steals (two) and minutes (23), as well as scored five points, versus Carver College.

#### HIGH SCHOOL

- · Four-year letter winner at Cleveland High School helped his team to a 106-19 (.848) record during his career, including three Region 3-AAA championships and two state tournament appearances.
- · Three-time all-region designee, including twice winning region MVP, and three-time all-district selection, who totaled 1,469 points to finish his career fifth in school history.
- Averaged 18.7 points, 6.0 rebounds and 5.0 assists per game as a senior and collected TSWA All-State accolades, en route to an appearance in the BCAT Tennessee All-Star Game.
- · Scored 30-plus in his final two games, including posting 32 points and eight rebounds against Collierville in the TSSAA Class AAA state quarterfinals, and received All-State Tournament Team distinction.
- · Hit two 3-pointers in the final minute of the TSSAA Class AAA section to lead his team to a 46-43 comeback win over Blackman.
- · As a junior, aided his team to 29 straight wins, a No. 1 state ranking and a 33-1 final record, before the COVID-19 pandemic canceled the state tournament.
- · Posted a 35-point triple-double against McMinn County during his sophomore campaign, during which the team went 23-4, earned a ranking of third in the state and, aided by his game-winning buzzer-beater, claimed the district title.
- · Graduated from the same school as former NBA and Tennessee guard Vincent Yarbrough, a three-time All-SEC performer during his 1998-2002 career with the Volunteers.

#### PERSONAL

- · Born June 28, 2002, in Knoxville, Tenn., as Grant Matthew Hurst.
- Parents are Matt Hurst, a banker, and Wendy Hurst, a teacher.
- Father scored 1,113 collegiate points, good for 10.5 per game, as an all-conference guard from 1993-96 at DII Mars Hill, at which he set single-game records that still stand for free throws made (23) and attempted (24) on 12/4/95 against Newberry.
- · Mother, then Wendy Haneline, also earned all-conference accolades as a basketball player at Mars Hill.
- · Has two younger sisters, Addison, a libero/defensive specialist on the South Alabama volleyball team, and Lauren, a Tennessee women's basketball signee in the class of 2025.
- · Three direct relatives—uncle Brett Hurst, aunt Jamie Hurst and cousin Mallory Hurst—attended Tennessee.
- · Interests outside of basketball include camping, fishing, hiking, hunting and going to the lake.
- · Favorite athlete is LeBron James because he considers him the most dominant player of this generation.
- · Chose Tennessee because he is a lifelong fan and it was an amazing opportunity to represent his home state
- Improved his max bench press by 38 pounds during the offseason in advance of his redshirt junior season.

TENNESSEF

### SEASON HIGHS

Points:	4 // vs. Syracuse, 12/3/24
Rebounds:	1 // vs. Austin Peay, 11/17/24
Assists:	1 // vs. Western Carolina, 12/17/24
Steals:	1 // vs. Austin Peay, 11/17/24
Blocks:	//
Field Goals:	2 // vs. Syracuse, 12/3/24
3-Pointers:	//
Free Throws:	//
Minutes:	2:10 // vs. Western Carolina, 12/17/24

### CAREER HIGHS (includes one season at UT Martin)

Points:	9 // at Belmont, 1/29/22
Rebounds:	4 // vs. Carver College, 11/24/21
Assists:	4 (2x) // last vs. SE Missouri, 2/3/22
Steals:	2 (3x) // last at Belmont, 1/29/22
Blocks:	1 // at Murray State, 1/22/22
Field Goals:	4 // at Belmont, 1/29/22
3-Pointers:	1 (2x) // last at Belmont, 1/29/22
Free Throws:	1 (2x) // last at Tenn. Tech, 2/26/22
Minutes:	23:07 // vs. Carver College, 11/24/21

#### SEC HIGHS

Points:	//
Rebounds:	1 // vs. Vanderbilt, 2/17/24
Assists:	//
Steals:	1 // vs. Vanderbilt, 2/17/24
Blocks:	//
Field Goals:	//
3-Pointers:	//
Free Throws:	//
Minutes:	2:02 // vs. Vanderbilt, 2/17/24

#### PRODUCTION TRACKER

	2024-25	Career
Scored 5+ Points		2
Scored 10+ Points		
Made a 3-Pointer		2
Had 3+ Rebounds		3
Had Multiple Offensive Reboun	ds	2
Had 3+ Assists		3
Had Multiple Steals		3
Had a Positive Assist/TO Ratio	o 1	7

#### **CAREER STATS**

	GP-GS	Min	Avg	FG-A	Pct	3FG-A	Pct	FT-A	Pct	Off-Def-Rebs	Avg	PF-FO	Ast	TO	Blk	Stl	Pts	Avg
2021-22*	23-0	230	10.0	8-30	.267	2-14	.143	2-7	.286	8-14-22	1.0	14-0	16	12	1	10	20	0.9
2022-23*		REDSH	IIRTED															
2023-24	4-0	5	1.3	0-0	.000	0-0	.000	0-0	.000	0-1-1	0.3	1-0	0	2	0	0	0	0.0
2024-25	6-0	10	1.6	4-8	.500	0-3	.000	0-0	.000	0-1-1	0.2	2-0	1	1	0	1	8	1.3
TOTAL	33-0	246	7.5	12-38	.316	2-17	.118	2-7	.286	8-16-24	0.7	17-0	17	15	1	11	28	0.8
TENN.	10-0	15	1.5	4-8	.500	0-3	.000	0-0	.000	0-2-2	0.2	3-0	1	3	0	1	8	0.8
MARTIN	23-0	230	10.0	8-30	.267	2-14	.143	2-7	.286	8-14-22	1.0	14-0	16	12	1	10	20	0.9

<sup>\*</sup> at UT Martin

# CHAZ LANIER

5th Guard | 6-5 | 207 | Agricultural Leadership (Graduate) Nashville, Tenn. | North Florida | The Ensworth School





#### **SEASON HIGHS**

Points:	30 // at Texas A&M, 2/22/25
Rebounds:	9 // at LSU, 2/25/25
Assists:	4 (2x) // last vs. Western Carolina, 12/17/24
Steals:	4 (2x) // vs. Western Carolina, 12/17/24
Blocks:	1 (3x) // last at Ole Miss, 3/5/25
Field Goals:	10 (3x) // last at Texas A&M, 2/22/25
3-Pointers:	8 // at Texas A&M, 2/22/25
Free Throws:	6 // vs. Syracuse, 12/3/24
Minutes:	37:14 // vs. Norfolk State, 12/31/24

#### CAREER HIGHS (includes four seasons at North Florida)

Points:	35 // vs. North Alabama, 2/8/24
Rebounds:	10 // vs. Northwestern St., 11/17/23
Assists:	5 (2x) // last vs. Coastal Ga., 11/6/23
Steals:	5 // vs. Ga. Southern, 12/9/23
Blocks:	2 (2x) // last at Austin Peay, 2/3/24
Field Goals:	11 (2x) // last vs. North Ala., 2/8/24
3-Pointers:	8 // at Texas A&M, 2/22/25
Free Throws:	11 // at Austin Peay, 2/3/24
Minutes:	48:29 // at Austin Peay, 2/3/24

#### SEC HIGHS

Points:	30 // at Texas A&M, 2/22/25
Rebounds:	9 // at LSU, 2/25/25
Assists:	2 (2x) // last vs. Alabama, 3/1/25
Steals:	3 // at Florida, 1/7/25
Blocks:	1 (2x) // last at Ole Miss, 3/5/25
Field Goals:	10 (2x) // last at Texas A&M, 2/22/25
3-Pointers:	8 // at Texas A&M, 2/22/25
Free Throws:	4 (2x) // last at Kentucky, 2/11/25
Minutes:	36:15 // vs. Florida, 2/1/25

#### PRODUCTION TRACKER

	2024-25	Career
Scored 10+ Points	28	65
Scored 20+ Points	11	26
Led the Vols in Scoring	18	18
Made Multiple 3-Pointers	26	66
Made 4+ 3-Pointers	13	28
Had 5+ Rebounds	9	36
Had 3+ Assists	2	20
Had Multiple Steals	7	20
Led the Vols in Steals	5	5
Had a Positive Assist/TO Rat	io 10	54

#### CARFFR STATS

UMILLII																		
	GP-GS	Min	Avg	FG-A	Pct	3FG-A	Pct	FT-A	Pct	Off-Def-Rebs	Avg	PF-FO	Ast	TO	Blk	Stl	Pts	Avg
2020-21*	10-1	91	9.1	6-16	.375	3-10	.300	2-3	.667	0-7-7	0.7	4-0	6	3	0	3	17	1.7
2021-22*	31-8	651	21.0	44-106	.415	17-56	.304	33-41	.805	24-59-83	2.7	31-0	35	15	7	23	138	4.5
2022-23*	31-9	612	19.7	54-119	.454	27-69	.391	10-10	1.000	15-61-76	2.5	34-1	28	16	5	11	145	4.7
2023-24*	32-31	1068	33.4	214-420	.510	106-241	.440	95-108	.880	22-130-152	4.8	48-1	57	52	9	30	629	19.7
2024-25	30-30	935	31.2	188-440	.427	102-251	.406	54-69	.783	15-103-118	3.9	49-1	29	31	3	25	532	17.7
TOTAL	134-79	3357	25.1	506-110	1.460	255-627	.407	194-231	.840	76-360-436	3.3	166-3	155	117	24	92	1461	10.9
UNF	104-49	2422	23.3	318-661	.481	153-376	.407	140-162	.864	318	3.1	117-2	127	86	21	67	929	8.9

<sup>\*</sup> at North Florida

# SWAGGYCHAZ

Last name pronounced: Juh-NEER Full bio can be found <u>HERE</u> on UTsports.com

- HONORS

   2024-25: Jerry West Award Finalist, Midseason Top 10 List & Preseason Top 20 Watch List ... Naismith Trophy Midseason Team ... Wooden Award Late Midseason Top 20 Watch List & Midseason Top 25 Watch List ... USBWA Oscar Robertson Trophy Midseason Watch List ... The Athletic Midseason Second Team All-American ... For Sports Midseason Second Team All-American ... The Sports Midseason Third Team All-American ... College Hoops Today Early Season Second Team All-American ... Two-time USBWA Oscar Robertson National Player of the Week (11/26/24, 1/7/25) ... Lute Olson National Player of the Week (11/25/24) ... AP National Player of the Week (11/25/24) ... AP National Player of the Week (11/25/24, 16/25, 2/24/25) ... Three-time SEC Player of the Week (11/25/24, 16/25, 2/24/25) ... Baba Mar Championchin MVP
- 2/27/3) ... Ball and Championship PVF 2023-24: First Team All-ASUN ... NABC First Team All-District 3 ... ASun All-Academic Team ... Three-time ASUN Player of the Week ... CSC Academic All-District Team

- AS A FIFTH-YEAR IN 2024-25
   Scored 15 points on 6-of-12 shooting at Ole Miss (3/5/25) and became the third Volunteer—fifth occurrence—to reach 100-plus made 3-pointers in a single
- season.

  Co-led the team with 18 points in the comeback victory over sixth-ranked Alabama (3/1/25), adding four rebounds, two assists and a steal.

  Scored 14 points and led all players with a season-best nine rebounds in the win at LSU (2/25/25).

  Produced a season-high 30 points, with 22 in the first half, and five boards at seventh-ranked Texas A&M (2/22/25), going 10-of-18 from the floor to tie a season best in makes, including 8-of-13 from deep to set a career high in makes and tie for the second-most ever by a Vol, becoming the only SEC player in the last 20 years (2005-25) with 30 points in an AP top-10 league road win and jumping from No. 11 to sixth on UT's single-season 3-point makes list (94). Amassed 21 points on 9-of-16 shooting in the comeback victory against Vanderbild (2/15/25), along a then-season-high eight rebounds to lead all players. Led all scorers with 21 points, including 13 on 5-of-5 shooting in the first 10 minutes, on a 9-of-17 clip in the victory at Oklahoma (2/8/25), adding five

- Amassed 21 points on 9-07-16 shooting in the comeback victory against vanderpilit (2/15/25), adoing a ten9-season-nign eight rebounds to lead all players. Led all scorers with 21 points, including 13 on 5-07-5 shooting in the first 10 minutes, on a 9-07-17 clip in the victory at Oklahoma (2/8/25), adding five rebounds and two assists.
   Recorded a game-best 19 points in the victory against No. 5/6 Florida (2/1/25), shooting 5-of-9 from 3-point range and grabbing five rebounds.
   Scored a game-leading 23 points and hit five 3-pointers in the triumph over No. 14 Mississippi State (1/21/25).
   Playing in his hometown of Nashville, scored a team-high 17 points and went 4-of-6 from 3-point range at Vanderbilt (1/18/25).
   Playing in his hometown of Nashville, scored a team-high 17 points and went 4-of-6 from 3-point range at Vanderbilt (1/18/25).
   Had a season-best 29 points in the win over No. 23/RV Arkansas (1/4/25), going 10-of-20 overall, 5-of-9 from deep and 4-of-4 at the line.
   Had a game-high 24 points and hit six 3-pointers versus Norfolk State (12/31/24), adding two rints and his first block as a Vol.
   Led the Volunteers with 23 points versus Middle Tennessee State (12/23/24), shooting 5-of-10 from 3-point range and notching two steals.
   Totaled 19 points against Western Carolina (12/11/24), while setting or Tying season highs in rebounds (seven), assists (rour) and steals (four).
   Led all scorers with 22 points, his fourth 20-point showing in a four-game span, in the Jimmy V Classic win over Miami (12/10/14).
   Had 26 points, four rebounds and two assists in the win against Syracuse (12/32/24), his third showing of 25-plus points in a four-game span.
   Scored 25 points in the victory againsts No. 13/14 Baylor (11/22/24) in the Baha Mar Championship final, notching all of his points in a first half during which he shot 9-of-13 overall and 7-of-8 from 3-point range, setti

- Had 13 points and four assists, the latter one shy of his career high, versus Montana (17/13/44), shooting 5-of-5 including 3-of-5 from deep. and making both his free throws.

  Began his UT career with 18 points on 7-of-12 shooting, including a 4-of-6 cip from deep, in the opener versus Gardner-Webb (11/4/24).

  SA SENDOR NO 2023-44 Th ORTH 17 GORDA.

  A SENDOR NO 2023-44 Th ORTH 12 GORDA.

  A Verragad 187, points, 4.8 rebounds, 18 assists and 0.9 steals in 33.4 minutes per game.

  A verragad 187, points, 4.8 rebounds, 18 assists and 0.9 steals in 33.4 minutes per game.

  Shot 15.10 percent overall, 4.40 percent from deep (on 7.5 attents) steals per game, and 88.0 percent at the line, including surpassing the elite 50/40/90 line in league play with 532, 452 and 90.5 percent respective ledgers.

  Finished his North Florida career second in free-throw percentage (min. 75 FTM) with an 86.4 percent mark and fifth (third in DI era) in 3-point percentage (min. 30 3PM) with a 40.7 percent tally.

  Placed third on the program's single-season leaderboard for points (629), made 3-pointers (106) and free-throw percentage (min. 50 FTM), plus fourth (third in DI era) in made field goals (214) and fifth (third in DI era) in scoring average (min. 15 GP).

  Also finished seventh (fifth in DI era) or his program of the program single season leaderboard for points (629), made 3-pointers (106) and free-throw percentage (min. 50 FTM), plus fourth (third in DI era) in scoring average (min. 15 GP).

  Also finished seventh (fifth in DI era) in a game by an Osprey (35), as well as third to 10 lera).

  Hall of the 10th-most points (co-seventh in DI era) in scoring average (min. 15 GP).

  Also finished seventh (fifth in Di era) in a game by an Osprey (35), as well as third in satists average.

  Hall of the 10th-most points (co-seventh in DI era) in scoring average minutes, made freel-drow to 10th to 10 lera).

  Hall of the 10th-most points (co-seventh in DI era) in scoring average minutes, made freel-drow to 10th to 10th to 10th to 10th to 10th to 10

- GH SCHOOL
  Averaged 22.8 ppg, 6.1 rpg and 3.7 apg as a senior, shooting 56.9 percent from the floor and 45.3 percent (77-of-170) beyond the arc.
  Served as a team captain and helped his team reach the state quarterfinals for the second year in a row.
  Named a finalist for Tennessee Division II-AA Mr. Basketball honors, alongside future UT guards Kennedy Chandler and B.J. Edwards.
  A The Tennessean First Team All-Midstate pick, as well as DII-AA First Team All-State choice by both the TSWA and The Tennessean.
  Late-bloomer, who stood 5-6 as a freshman and was 5-10 as a junior until a growth spurt late in the year, played three seasons at the varsity level, but did not start regularly until his senior campaign, after which he held scholarship offers from only Campbell and North Florida.
- Born Dec. 19, 2001, in Nashville, Tenn, as Chaz Harrison Lanier.
- Born Uec. 19, 2001, in Nashville, 1enh, as Chaz Harrison Laineler.

  Parents are Thomas Lanier, a FedEx freight manager, and Stacey Lanier, a therapist, while he also has an older brother, Trey.

  Parents played college basketball, with father scoring 1,247 points at Lipscomb from 1992-96 and mother playing at Alcorn State in 1988-89.

  Earned a bachelor's degree in sport management from North Florida in May 2024 and lists interests as camping, hiking, music and swimming.

  Favorite athlete is LeBron James because of his longevity and the way he carries himself.

  Committed to Tennessee over BYU and Kentucky, among many other offers.

  Chose Tennessee to win, join a family culture and be pushed to his limits to become the best version of himself.

  Recipient of the Estep Athletic Scholarship.

2020-21*	10-1	91	9.1	6-16	.375	3-10	.300	2-3	.667	0-7-7	0.7	4-0	6	3	0	3	17	1.7
2021-22*	31-8	651	21.0	44-106	.415	17-56	.304	33-41	.805	24-59-83	2.7	31-0	35	15	7	23	138	4.5
2022-23*	31-9	612	19.7	54-119	.454	27-69	.391	10-10	1.000	15-61-76	2.5	34-1	28	16	5	11	145	4.7
2023-24*	32-31	1068	33.4	214-420	.510	106-241	.440	95-108	.880	22-130-152	4.8	48-1	57	52	9	30	629	19.7
2024-25	30-30	935	31.2	188-440	.427	102-251	.406	54-69	.783	15-103-118	3.9	49-1	29	31	3	25	532	17.7
TOTAL	134-79	3357	25.1	506-110	1.460	255-627	.407	194-231	.840	76-360-436	3.3	166-3	155	117	24	92	1461	10.9
UNF	104-49	2422	23.3	318-661	.481	153-376	.407	140-162	.864	318	3.1	117-2	127	86	21	67	929	8.9

# **JAHMAI MASHACK**

SR Guard | 6-4 | 202 | Psychology (graduated) Fontana, Calif. | Etiwanda





Points:	11 (2x) // last vs. Alabama, 3/1/25
Rebounds:	8 (2x) // last at LSU, 2/25/25
Assists:	4 (2x) // last vs. Florida, 2/1/25
Steals:	5 // vs. Western Carolina, 12/17/24
Blocks:	2 (3x) // last vs. Alabama, 3/1/25
Field Goals:	5 // vs. Georgia, 1/15/25
3-Pointers:	2 (3x) // last vs. Vanderbilt, 2/15/25
Free Throws:	8 // vs. Austin Peay, 11/17/24
Minutes:	37:24 // vs. Miami, 12/10/24

#### **CAREER HIGHS**

Points:	16 // at Kentucky, 2/18/23
Rebounds:	8 (4x) // last at LSU, 2/25/25
Assists:	5 (2x) // last vs. Arkansas, 2/28/23
Steals:	5 // vs. Western Carolina, 12/17/24
Blocks:	2 (8x) // last vs. Alabama, 3/1/25
Field Goals:	7 // at Kentucky, 2/18/23
3-Pointers:	2 (7x) // last vs. Vanderbilt, 2/15/25
Free Throws:	8 // vs. Austin Peay, 11/17/24
Minutes:	37:24 // vs. Miami, 12/10/24

#### SEC HIGHS

Points:	16 // at Kentucky, 2/18/23
Rebounds:	8 (3x) // last at LSU, 2/25/25
Assists:	5 // vs. Arkansas, 2/28/23
Steals:	4 (2x) // last vs. Arkansas, 2/28/23
Blocks:	2 (3x) // last vs. Alabama, 3/1/25
Field Goals:	7 // at Kentucky, 2/18/23
3-Pointers:	2 (5x) // last vs. Vanderbilt, 2/15/25
Free Throws:	4 (3x) // last vs. Alabama, 3/1/25
Minutes:	36:14 // vs. Florida, 2/1/25

#### PRODUCTION TRACKER

	2024-25	Career
Scored 5+ Points	21	50
Scored 10+ Points	5	14
Made Multiple 3-Pointers	3	7
Had 5+ Rebounds	12	25
Had Multiple Offensive Rebox	unds 10	38
Had Multiple Assists	14	43
Led the Vols in Assists	1	6
Had Multiple Steals	14	41
Led the Vols in Steals	12	27
Had a Positive Assist/TO Ra	atio 13	42

#### **CAREER STATS**

	GP-GS	Min	Avg	FG-A	Pct	3FG-A	Pct	FT-A	Pct	Off-Def-Rebs	Avg	PF-FO	Ast	TO	Blk	Stl	Pts	Avg
2021-22	27-0	120	4.4	7-17	.412	1-3	.333	4-9	.444	11-9-20	0.7	21-0	8	9	2	11	19	0.7
2022-23	36-13	653	18.1	63-150	.420	11-35	.314	33-57	.579	42-43-85	2.4	65-2	55	46	10	51	170	4.7
2023-24	36-8	644	17.9	56-125	.448	14-39	.359	36-50	.720	51-60-111	3.1	78-1	46	22	11	30	162	4.5
2024-25	30-30	848	28.3	61-130	.469	16-42	.381	42-56	.750	36-87-123	4.1	68-0	42	29	19	49	180	6.0
TOTAL	129-51	2265	17.6	187-422	.443	42-119	.353	115-172	.669	140-199-339	2.6	232-3	151	106	42	141	531	4.1

# O @JMASH.21

Last name pronounced: Juh-MY MAY-Shack Full bio can be found **HERE** on UTsports.com

#### **HONORS**

- 2024-25: Naismith Defensive Player of the Year Watch List ... SEC Community Service Team ... Allstate NACDA Good Works Team nominee ... Baha Mar Championship All-Tournament Team
   2023-24: SEC Community Service Team
   2023-23: CSC Academic All-District

#### AS A SENIOR IN 2024-25

- Had a season-high-tying 11 points, six rebounds, a team-best three steals and a co-career-high two blocks in the comeback victory against sixth-ranked Alabama (3/1/25), in which he hit a deep, game-winning 3-pointer at the buzzer after helping force a turnover at the other end before that and preceding both with game-tying free throws off an offensive rebound. Filled the box score with nine points, a career-high-tying eight rebounds, one assist and one steal in the victory at LSU (2/25/25). Logged nine points and six rebounds in the comeback triumph versus Vanderbilt (2/15/25), shooting 3-of-4 from the field, including 2-of-3 beyond the arc.
- Amassed eight points, a co-career-high eight rebounds, a season-high-tying four assists and twp steals in the victory over No. 5/6 Florida (2/1/25).

  Registered 10 points, three rebounds, three assists in the victory over No. 14 Mississippi State (1/21/25), connecting on both his
- 3-point attempts.
- Secored a season-high 11 points on a perfect 5-of-5 field-goal clip, becoming the fifth Tennessee guard in the 20 seasons (2005-25) to make five-plus shots in a game without a miss, in the win against No. 23 Georgia (1/15/25), plus tied a career high with two blocks.
- Logged a career-best five steals versus Western Carolina (12/17/24) and finished a career-high plus-45 in his 30 minutes of
- Logged a career-best five steads researched.
   Turned in a stellar all-around showing with seven points, five rebounds, a game-best three steals and two assists versus Miami (12/10/24) in the Jimmy V Classic, plus led UT in minutes (37:24) for the first time in his career.
   Filled the box score with seven points, six rebounds, a season-best four assists and one steal versus UT Martin (11/27/24), plus
- made all three or nis free throws. Turned in an impressive all-around performance against Virginia (11/21/24) to open the Baha Mar Championship, posting seven points, five rebounds, a then-career-high-tying four steals, two blocks and one assist in the triumph, plus served as the primary defender on the Cavaliers' leading scorer, who had four points on 1-of-6 shooting. Stuffed the stat sheet with 10 points, three rebounds, two assists, two steals and one block against Austin Peay (11/17/24), finishing 8-of-10 at the stripe to set career highs in both makes and attempts.
- Totaled 10 points on a 2-of-4 long-range clip and a 4-of-4 free-throw mark in the season opener against Gardner-Webb (11/4/24), as well as tied a then-career high with four steals. Voted chair of the 2024-25 SEC MBB Leadership Council, his third straight year as Tennessee's representative. Appointed, for the second year in a row, to represent the SEC on the NCAA MBB Oversight Committee's (MBOC) Student-Athlete
- Engagement Group.

#### **AS A JUNIOR IN 2023-24**

- One of six Volunteers to appear in all 36 games, including starting the first six and final two of the season.

  Placed fifth on the team with 1.3 assists per contest, adding 4.5 points, 3.1 rebounds and 0.8 steals in 17.9 minutes per game.

  Shot 44.8 percent from the floor, fourth-best on the roster (min. 25 FGA), and 72.0 percent at the line.

  First—alone or with a teammate—player off the bench in 17 of 28 reserve appearances.

  Led or co-led Tennessee in steals seven times, fourth-most on the team, as well as in blocks six times, rebounds twice and assists once.
- Scored at least eight points in 11 contests, reaching double figures in three.
  Tallied five-plus rebounds six times and multiple assists 11 times, with four on four occasions.
- · Notched multiple steals in nine contests, including in five of the first six of the 2024 calendar year, and thrice blocked multiple

#### AS A SOPHOMORE IN 2022-23

- Appeared in all 36 games, with 13 starts, and averaged 4.7 points, 2.4 rebounds, 1.5 assists and 1.4 steals per game, as well as earned a reputation as one of the SEC's best perimeter defenders.
- Scored in double figures six times.
- Led the team in steals nine times, assists four times and blocks three times.

  Started all three of Tennessee's NCAA Tournament contests and averaged 6.7 points while shooting .500 from the field (7-of-14) in 25.3 minutes per game.

#### AS A FRESHMAN IN 2021-22

- Appeared in 27 games during his opening season, averaging 4.4 minutes off the bench.
   Eleven of his 20 rebounds came on the offensive end of the floor.

- Enrolled at UT in late June so he could finish his senior high school season, as the state of California moved its 2020-21 season

- Enrolled at UT in late June so he could finish his senior high school season, as the state of California moved its 2020-21 season to the spring due to the COVID-19 pandemic.

  Ranked as high as No. 50 among nationwide prospects in the Class of 2021 by Rivals.com.

  Rated by ESPN as a four-star, top-80 prospect (fourth-rated prospect in the state of California).

  One of 10 players named to the 2021 Los Angeles Times' All-Star Boys' Basketball Team.

  Shared Baseline League Player of the Year honors with USC-bound Malik Thomas and became the first Etiwanda player to be named Cal-Hi Sports State Senior Player of the Year.

  Finished his high school career by leading Etiwanda (14-2) to the 2021 CIF Southern California Regional Open Division title on June 19 to Alling 21 points 10 replayed services as the player of the Sports of the Sports and the blocks in the championship game triumph over top-
- June 19, totaling 21 points, 10 rebounds, seven assists, four steals and two blocks in the championship game triumph over top-seeded San Diego Torrey Pines.

  Scored 20 points in Etiwanda's semifinal win over Sierra Canyon on June 17, 2021, helping the Eagles avenge a loss to Sierra

- Scored 20 points in Etimanda's semirinal win over sierra Canyon on June 17, 2021, helping the Eagles avenge a loss to Sierra Canyon earlier in the season.

  Recorded the first playoff triple-double in Etiwanda history during a victory over Ribet Academy in CIF Open Division pool play on May 28, 2021, logging 17 points, 13 rebounds, 11 assists, four blocks four steals.

  As a junior in 2019-20, aided the Eagles to the CIF Southern California Regional final and a 30-4 record.

  Garnered 2020 CaliHiSports.com Second Team All-State acclaim and earned scholarship offers from several high-major programs during the summer of 2020.

#### PERSONAL

- Born Nov. 10, 2002, in Riverside, Calif., as Jahmai Mashack (no middle name). Parents are Elton Mashack and Meika Mashack.

- Parents are Elton Mashack and Meika Mashack.
  Father, a firefighter, played basketball at Loyola Marymount from 1997-01, scoring over 1,000 career points and earning First Team All-WCC honors as a senior.

  Mother ran track at UNLV before graduating from Cal and now serves as the CEO of Coaching Without Walls.

  Older brother, Kwesi Mashack, played cornerback for the Arizona football from 2014-17.

  Younger sister, Malika Mashack, is currently on the track & field team at UNLV.

  Plans to complete coursework toward another bachelor's degree after earning a degree in psychology, with a minor in sociology, from Tennessee in December 2024.
- Seventh player in Tennessee history from the state of California, including the first in a decade and the second, alongside Renaldo Woolridge (2008-12), to play for four seasons.

  Overcame Guillain-Barré syndrome as a child; hear him tell that story on his episode of the OFWAF podcast.

  Possesses a wingspan upwards of 6-9 and a standing reach of 8-5, plus a max reverse band back squat (545 pounds) of 2.7 times
- his body weight
- Recipient of the Randall Keith Nutt Athletic Scholarship Endowment.

# IGOR MILIČIĆ JR.

#### SR Forward | 6-10 | 225 | Business Administration Rovini, Croatia | Charlotte | Virginia | ProGenius Ulm (Germany)



Points:	23 // vs. Austin Peay, 11/17/24
Rebounds:	18 // vs. Arkansas, 1/4/25
Assists:	5 (3x) // last vs. Missouri, 2/5/25
Steals:	3 // vs. Georgia, 1/15/25
Blocks:	4 // vs. Missouri, 2/5/25
Field Goals:	11 // vs. Austin Peay, 11/17/24
3-Pointers:	4 // vs. Kentucky, 1/28/25
Free Throws:	6 // vs. Syracuse, 12/3/24
Minutes:	36:58 // at Illinois, 12/14/24

#### CAREER HIGHS (includes three seasons at Charlotte/Virginia)

Points:	26 // vs. Rice, 3/6/24
Rebounds:	18 // vs. Arkansas, 1/4/25
Assists:	5 (4x) // last vs. Missouri, 2/5/25
Steals:	3 (4x) // last vs. Georgia, 1/15/25
Blocks:	5 // vs. East Carolina, 2/3/24
Field Goals:	11 // vs. Austin Peay, 11/17/24
3-Pointers:	5 // vs. Davidson, 11/29/23
Free Throws:	8 (2x) // last vs. Rice, 3/6/24
Minutes:	44:00 // vs. UCF (N), 11/20/23

#### SEC HIGHS

Points:	21 // vs. Missouri, 2/5/25
Rebounds:	18 // vs. Arkansas, 1/4/25
Assists:	5 (2x) // last vs. Missouri, 2/5/25
Steals:	3 // vs. Georgia, 1/15/25
Blocks:	4 // vs. Missouri, 2/5/25
Field Goals:	8 // vs. Missouri, 2/5/25
3-Pointers:	4 // vs. Kentucky, 1/28/25
Free Throws:	4 // at Vanderbilt, 1/18/25
Minutes:	36:06 // vs. Arkansas, 1/4/25

#### PRODUCTION TRACKER

	2024-25	Career
Scored 10+ Points	12	43
Scored 15+ Points	7	22
Led the Vols in Scoring	4	4
Had 5+ Rebounds	21	65
Had 10+ Rebounds	8	22
Led the Vols in Rebounding	16	16
Had a Double-Double	4	15
Made Multiple 3-Pointers	9	36
Had Multiple Blocks	5	14
Had Multiple Steals	5	18

#### **CAREER STATS**

	GP-GS	Min	Avg	FG-A	Pct	3FG-A	Pct	FT-A	Pct	Off-Def-Rebs	Avg	PF-FO	Ast	TO	Blk	Stl	Pts	Avg
2021-22*	16-0	100	6.3	11-29	.379	8-22	.364	3-6	.500	3-12-15	0.9	2-0	3	3	5	4	33	2.1
2022-23^	35-22	748	21.4	98-206	.476	41-122	.336	31-40	.775	28-117-145	4.1	56-0	21	45	17	22	268	7.7
2023-24^	31-30	998	32.1	130-267	.487	56-149	.376	81-99	.818	45-217-262	8.5	77-1	53	61	35	22	397	12.8
2024-25	29-29	763	26.3	104-220	.473	32-99	.323	54-72	.750	58-155-213	7.3	73-2	66	43	22	20	294	10.1
TOTAL	111-81	2610	23.5	343-722	.475	137-392	.349	169-217	.779	134-501-635	5.7	208-3	143	152	79	68	992	8.9
CHAR.	66-52	1747	26.5	228-473	.482	97-271	.358	112-139	.806	73-334-407	6.2	133-1	74	106	52	44	665	10.1

O @THE1\_MILI

Name pronounced: EE-gore MILL-ih-chich Full bio can be found **HERE** on UTsports.com

HONORS
• 2023-24: Third Team All-AAC

#### AS A SENIOR IN 2024-25

- Registered 16 points on 6-of-9 shooting, including a 3-of-4 clip from deep, to go along with a game-best nine rebounds and two steals at
- SA SENIOR IN 2042-25
  Registered 16 points on 6-of-9 shooting, including a 3-of-4 clip from deep, to go along with a game-best nine rebounds and two steals at No. 15/18 Kentucky (2/11/25).
  Posted 21 points, 10 rebounds, a co-career-best five assists, four blocks and two steals in the victory over No. 15/16 Missouri (2/5/25), going 8-of-10 from the field, 2-of-3 from deep and 3-of-4 at the line to become, per Stats Perform, the only DI (MBB or WBB), NBA or WNBA player this century to log 20/10/5/4/2 on a 75/50/75 shooting line.
  Did not play against No. 5/6 Florida (2/1/25) due to flu-like symptoms, his first missed game as a Volunteer.
  Tallied a game-best 19 points, a team-leading nine rebounds and four steals against No. 12 Kentucky (1/28/25), logging that line for the second time this year after no Vol had did it since Grant Williams on 2/2/19, plus went 4-of-8 from deep to set a season high in makes.
  Registered 16 points at Vanderbilt (1/18/25), shooting 5-of-8 overall, 2-of-4 from deep and 4-of-4 at the line.
  Stuffed the stat sheet with nine points, nine rebounds (career-high seven offensive), three assists and a co-career-best three steals in the triumph versus No. 23 Georgia (1/15/25).
  In his first SEC action, a win over No. 23/RV Arkansas (1/5/24), became the fifth player—sixth occurrence—in the last 20 seasons (2005-25) to post 13 points, 18 boards and five assists in a contest, including the first to do so in league play, with the rebound total a career high and the most by a Volunteer since Jarnell Stokes on 3/25/14, plus the five assists a co-career best.
  Put up seven points, a game-high 12 rebounds, two assists and one block against Middle Tennessee State (12/23/24).
  Totaled seven points and a game-best 14 rebounds versus Miami (12/10/24) in the Jimmy V Classic.
  Registered 11 points and a game-best 10 rebounds were summed to the rimmy hover Syracuse (12/3/24), shoting 6-of-7 at the line to set season bests in makes and attempts.

- makes and attempts.
- Recorded nine points and a then-season-best 13 rebounds against UT Martin (11/27/24), adding two blocks

- Recorded nine points and a tnen-season-best 1s rebounds against UT Martin (II/27/4), adding two plocks.

  Totaled 10 points in the win over No. 13/14 Baylor (I1/22/24) to help the team win the Baha Mar Championship crown.

  Facing his former school, tallied 14 points, eight rebounds and three assists in a victory against Virginia (11/21/24) to start play at the Baha Mar Championship.

  Produced 23 points, nine rebounds, four assists and two blocks versus Austin Peay (11/17/24), becoming the third Volunteer in the last 20 seasons (2005-25) to record that line, alongside Admiral Schofield (1/29/19) and Grant Williams (11/21/18), plus shot 11-of-14 from the field to tie a career best in makes.
- Turned in an 18-point, 10-rebound double-double against Montana (11/13/24), adding a then-co-career-high three assists and two steals.

#### AS A JUNIOR IN 2023-24 AT CHARLOTTE

- One of two 49ers to appear in all 31 games, earning 30 starts to tie for second-most on the team.

  Averaged 12.8 points, 8.5 rebounds, 1.7 assists and 1.1 blocks in 32.1 minutes per game, while shooting 48.7 percent on field goals, 37.6 percent from deep and 81.8 percent at the line.

  Paced the team in rebounding, defensive rebounding (7.0), blocks, minutes, 3-point percentage, made 3-pointers (56) and free-throw
- percentage.

  Finished second in scoring and offensive rebounding (1.5), as well as third in assists, field-goal percentage, made field goals (130), made free
- Finished second in scoring and oriensive rebounding (1.5), as well as third in assists, field-goal percentage, made field goals (130), made free throws (81), free-throw attempts (99), plus co-third in total steals (22).

  Amassed 10 double-doubles, eight more than all his teammates combined.

  One of three DI players to average at least 12.5 points and 8.0 rebounds per game on 48/37/81 shooting splits, alongside UT Martin's Jacob Crews (First Team All-OVC) and Boston College's Quinten Post (Second Team All-ACC).

  Per KenPom, placed No. 41 in defensive rebounding percentage (25.4) and No. 49 in true shooting percentage (63.7).

  Tied for No. 23 in the country in defensive rebounding average (7.0), placed No. 39 in total defensive rebounds (217) and tied for No. 58 in double-doubles.

- double-doubles.

  Finished second in the AAC in defensive rebounding average and total defensive rebounds (217), as well as fourth in rebounding average, total rebounds (262) and double-digit rebounding performances (12), while tying for fourth in double-doubles.

  Placed sixth in the league in free-throw percentage, ninth in blocks average and total blocks (35), No. 10 in 3-point percentage and No. 15 in
- both field-goal percentage and minutes average.

  In league-only action, finished third in defensive rebounding average (6.4) and total defensive rebounds (115), seventh in rebounding average (7.9) and total rebounds (142), ninth in blocks average (1.1) and total blocks (20), No. 11 in 3-point percentage (37.6), No. 14 in minutes average (3.2), co-No. 14 in total minutes (598) and co-No. 15 in made 3-pointers per game (1.9).

  Led Charlotte in games with five-plus (27), 10-plus (12) and 13-plus (five) rebounds, as well as in outings with two-plus (17) and four-plus
- (two) made 3-pointers.
- Finished second on the team in outings with 10-plus (20), 15-plus (12) and 22-plus (three) points, as well as in multiple-block contests (six), while ranking first in showings with four-plus blocks (three).

#### AS A SOHOMORE IN 2022-23 AT CHARLOTTE

- S A SUHUMONE IN 2022-23 AT CHARLOTTE
  Played in 35 of 36 contests, missing one due to illness, and garnered 22 starting opportunities.
  Averaged 7.7 points and 4.1 rebounds in 21.4 minutes per game, shooting 47.6 percent from the field, 33.6 percent beyond the arc and 77.5 percent at the stripe.
  Placed second on the team in total blocks (17), third in total rebounding, co-third in total offensive rebounds (28), fourth in scoring and co-fourth in total steals (22).
- Logged one double-double, becoming the first 49er in nearly nine years—the last was Shawn Lester on 1/30/14—to post at least 20 points and 10 rebounds in under 31 minutes of action.

  Amassed 10 double-digit scoring performances, with 16-plus thrice and 20 once.

  Grabbed at least five rebounds on 17 occasions, with seven-plus five times and 11 twice.

  Hit three-plus 3-pointers seven times, multiple steals six times, multiple assists four times and two blocks thrice.

- Posted the second-best single-game field-goal percentage (min. 5 FGA) by a 49er with an 87.5 clip (7-of-8).

- AS A FRESHMAN IN 2021-22 AT VIRGINIA

   Played in 16 games, averaging 2.1 points in 6.3 minutes per contest.

   Totaled 33 points, 15 rebounds and five blocks in 100 minutes, shooting 36.4 percent (8-of-22) from 3-point range.

   Grabbed multiple rebounds in five outings, twice scored nine-plus points and twice hit multiple 3-pointers.

#### HIGH SCHOOL

- Attended ProGenius Ulm while competing for Orange Academy Ratiopharm, a ProA team in Germany.

  Averaged 13.3 points, 5.2 rebounds and 1.8 assists per game across 21 outings in 2020-21, shooting 44.7 percent from the floor and 33.3
- percent beyond the arc.
  Also played three games for Ratiopharm Ulm, a Bundesliga (BBL) team, that same year.
  Played with Spurs guard Jeremy Sochan, a top-10 NBA pick in 2022, for Orange Academy Ratiopharm in 2020-21.
  Debuted for the Polish National Team in Feb. 2020 during FIBA EuroBasket qualifying competition.

- Born Aug. 27, 2002, in Pula, Croatia, as Igor Miličić Jr., and also holds Polish citizenship.
  Parents are Igor Miličić Sr., and Barbara Miličić, while he also has two younger brothers, Zoran and Teo.
  Father played professional basketball for 20 years, 1993-2013, winning three Polish Cups and one Belgian Cup, plus claiming the Polish
  League assists title in 2011.
- League assists title in 2011.
  Father, who has coached professionally since 2014 and won two more Polish Cups, has served as the head coach of the Polish National Team since Oct. 2021 and was most recently also the head coach of GeVi Napoli Basket, a Serie A team he led to the 2023-24 Italian Cup title, from June 2023 to Nov. 2024.
  Interests outside of basketball include going to the beach and hanging out with friends.
  Favorite athlete is Kobe Bryant because of his mentality.
  Best sports memory is winning the U-16 Polish championship in 2018.
  Committed to Tennessee over Baylor, BYU, Clemson and Nebraska.
  Chose Tennessee because of Rick Barnes, the program's success putting players in the NBA, the great culture and the opportunity to win games in the NCAA Tournament.
  First player in Tennessee history from Croatia and, after wearing No. 24 his initial three years, first to wear No. 7.
  Wears his socks inside-out for games and possesses a standing reach just shy of 9-0.

- Wears his socks inside-out for games and possesses a standing reach just shy of 9-0. Recipient of the Holland Family Athletic Scholarship.

* at Virgin	nia	^ at Ch	arlotte															
CHAR.	66-52	1747	26.5	228-473	.482	97-271	.358	112-139	.806	73-334-407	6.2	133-1	74	106	52	44	665	10.1
TOTAL	111-81	2610	23.5	343-722	.475	137-392	.349	169-217	.779	134-501-635	5.7	208-3	143	152	79	68	992	8.9
2024-25	29-29	763	26.3	104-220	.473	32-99	.323	54-72	.750	58-155-213	7.3	73-2	66	43	22	20	294	10.1
2023-24^	31-30	998	32.1	130-267	.487	56-149	.376	81-99	.818	45-217-262	8.5	77-1	53	61	35	22	397	12.8
2022-23^	35-22	748	21.4	98-206	.476	41-122	.336	31-40	.775	28-117-145	4.1	56-0	21	45	17	22	268	7.7
2021-22	16-0	100	6.5	11-29	.5/9	8-22	.364	3-6	.500	3-12-15	0.9	2-0	3	3	5	4	55	2.1

# 34 FELIX OKPARA

#### JR Forward | 6-11 | 235 | Retail & Merchandising Management Lagos, Nigeria | Ohio State | Link Academy (Mo.)



Points:	16 // at Vanderbilt, 1/18/25
Rebounds:	12 // vs. Mississippi State, 1/21/25
Assists:	2 // at Texas, 1/11/25
Steals:	1 (6x) // last vs. Alabama, 3/1/25
Blocks:	4 (3x) // last at Oklahoma, 2/8/25
Field Goals:	7 // at Vanderbilt, 1/18/25
3-Pointers:	1 // vs. Mississippi State, 1/21/25
Free Throws:	4 (5x) // last at Kentucky, 2/11/25
Minutes:	35:37 // at Auburn, 1/25/25

#### CAREER HIGHS (includes two seasons at Ohio State)

Points:	16 (2x) // last at Vanderbilt, 1/18/25
Rebounds:	15 // at Indiana, 1/6/24
Assists:	2 (7x) // last at Texas, 1/11/25
Steals:	4 // vs. North Carolina (N), 12/17/22
Blocks:	5 (4x) // last at Michigan, 1/15/24
Field Goals:	7 (2x) // last at Vanderbilt, 1/18/25
3-Pointers:	1 (2x) // last vs. Mississippi State, 1/21/25
Free Throws:	4 (6x) // last at Kentucky, 2/11/25
Minutes:	35:37 // at Auburn, 1/25/25

#### SEC HIGHS

Points:	16 // at Vanderbilt, 1/18/25
Rebounds:	12 // vs. Mississippi State, 1/21/25
Assists:	2 // at Texas, 1/11/25
Steals:	1 (4x) // last vs. Alabama, 3/1/25
Blocks:	4 (2x) // last at Oklahoma, 2/8/25
Field Goals:	7 // at Vanderbilt, 1/18/25
3-Pointers:	1 // vs. Mississippi State, 1/21/25
Free Throws:	4 (4x) // last at Kentucky, 2/11/25
Minutes:	35:37 // at Auburn, 1/25/25

#### PRODUCTION TRACKER

	2024-25	Career
Scored 10+ Points	11	23
Scored 15+ Points	2	3
Led the Vols in Scoring		
Had 5+ Rebounds	22	54
Had 10+ Rebounds	2	9
Led the Vols in Rebounding	9	9
Had 3+ Offensive Rebounds	15	35
Had a Double-Double	1	3
Had Multiple Blocks	16	53
Led the Vols in Blocks	18	18

#### CAREER STATS

	GP-GS	Min	Avg	FG-A	Pct	3FG-A	Pct	FT-A	Pct	Off-Def-Rebs	Avg	PF-FO	Ast	TO	Blk	Stl	Pts	Avg
2022-23*	35-11	541	15.5	61-104	.587	1-5	.200	16-26	.615	47-80-127	3.6	61-2	9	18	44	14	139	4.0
2023-24*	35-34	824	23.5	99-169	.586	0-6	.000	33-56	.589	79-145-224	6.4	100-5	18	34	83	14	231	6.6
2024-25	30-30	764	25.5	96-163	.589	1-1	1.000	41-58	.707	73-121-194	6.5	68-0	10	34	54	6	234	7.8
TOTAL	100-75	2130	21.3	256-430	5 .587	2-12	.167	90-140	.643	199-346-545	5.5	229-7	37	86	181	34	604	6.0
OSU	70-45	1365	19.5	160-273	.586	1-11	.091	49-82	.598	126-225-351	5.0	161-7	27	52	127	28	370	5.3

Last name pronounced: ock-PAR-uh Full bio can be found **HERE** on UTsports.com

### AS A JUNIOR IN 2024-25

- S A JUNIOR IN 2024-25

  Compiled 13 points on 6-of-10 shooting, a team-high seven rebounds and a game-best two blocks, entering the top 10 on Tennessee's single-season leaderboard (54) in the latter category, at Ole Miss (3/5/25).

  Posted 15 points, one shy of his career high, along with seven rebounds and two blocks in the triumph at LSU (2/25/25), finishing with perfect marks from the floor (6-of-6) and the line (3-of-3).

  Had 12 points, six boards, three blocks and a 4-of-5 free throw clip, tying a career best in makes, in the win over No. 15/16 Missouri (2/5/25).

  Posted 10 points, a co-team-high eight rebounds and two blocks in the win over No. 5/6 Florida (2/1/24), shooting 4-of-5 from the floor and making both his free throws.

  Totaled six points, a team-high nine rebounds, a team-best two blocks, one assist and one steal at top-ranked Auburn (1/25/25).

  Compiled nine points and a season-best 12 rebounds in a season-high 32 minutes of action in the win over No. 14 Mississippi State (1/21/25), plus tied a career high with 16 points by shooting 7-of-7 from the floor, including throwing down five alley-oop dunks, at Vanderbilt (1/18/25) to become the third Volunteer in the last 17 seasons (2008-25) to hit seven-plus field goals without a miss, as well as the first person from any school to do so in an SEC road game in over a year, adding a season-high four blocks to his line.

  Compiled seven points, a game-best nine rebounds and a game-leading three blocks, the latter all in the last 10 minutes, in the triumph at Texas (1/11/25), adding multiple assists for the first time as a Volunteer.

  Had eight points, seven boards and a game-high three blocks at eighth-ranked Florida (1/7/25) in his first SEC road outing. In his first SEC contest, seored 10 points in the victory over No. 23/RV Arkansas (1/4/25).

  Scored 12 points on 4-of-5 shooting, converting a quartet of dunks, versus Middle Tennessee State (12/23/24).

  Turned in a nine-point, nine-rebound showing against Western Carolina (12/17/24), grabbing six boar

#### AS A SOPHOMORE IN 2023-24

- A SUPROMORE IN 2025-24
  Appeared in 35 of 36 games, missing one due to illness, and earned 34 starting nods.
  Appeared 6.6 points, 6.4 rebounds and 2.3 blocks in 23.5 minutes per game, finishing with a 58.6 percent field-goal clip.
  Tied for the eighth-most total blocks in a single season in Ohio State history with 83.
  Paced the team in field-goal percentage, total rebounding, offensive rebounding (2.3), blocks and dunks (49), as well as ranked fourth in scoring and made field goals (99).
  One of two DI players, alongside NCAA blocked shots leader Isaiah Cozart of Eastern Kentucky, to notch 60-plus blocks and register at least one in every appearance.
- One of two DI players, alongside NCAA blocked shots leader Isaiah Cozart of Eastern Kentucky, to notch 60-plus blocks and register at Is one in every appearance.

  Per KenPom, registered a 10.2 block percentage to rank No. 18 in DI, as well as posted an 11.1 offensive rebound percentage. Played the second-most minutes (824) of anyone with at least a 10.0 block percentage and 11.0 offensive rebound percentage, while only eight other Power Six players hit those marks at even 250-plus minutes: Connecticut's Donovan Clingan (788), Houston's J'a'vier Francis (765), UCF's Ibrahima Diallo (608), Auburn's Dylan Cardwell (509), Ole Miss' Jamarion Sharp (489), Kentucky's Ugonna Onyenso (450), lowa State's Hason Ward (445) and St. John's' Zuby Ejiofor (370).
  Placed ninth nationally in total blocks and No. 11 in blocks per game, with all but two of the players above him in each category logging more minutes per contest.
- Ranked fourth nationally with 25 multiple-block showings, trailing only Purdue's Zach Edey, Eastern Kentucky's Isaiah Cozart and Creighton's Ryan Kalkbrenner
- Creighton's Ryan Kalkbrenner.
  Finished second in the Big Ten in blocks average and third in total blocks, as well as ninth in total offensive rebounds (79), No. 10 in offensive rebounding average, co-No. 13 in total rebounds (224) and No. 14 in rebounding average.
  In league-only action, placed second in both blocks average (2.4) and total blocks (47), plus co-sixth in both offensive rebounding average (2.2) and total offensive rebounds (45), as well as co-No. 12 in total rebounds (128) and co-No. 14 in rebounding average (6.4). Scored in double figures on nine occasions, posting 14-plus points three times.
  Grabbed five-plus boards 25 times, reaching seven-plus in 18 games, 10-plus in five outings and 14-plus twice, all team highs.
  Pulled down at least five offensive boards in five contests and logged seven twice, both marks leading the team.
  Recorded 25 multiple-block performances, posting at least three in 14 of them and four-plus in six, all team highs.
  Tallied half the team's double-digit rebounding outings, including notching the two top single-game totals (15 and 14).
  Compiled all but one of Ohio State's 15 three-block showings and all six of its four-block outings.
  Tied for the most offensive rebounds (seven, twice) in a single game by a Buckeye.
  Ended the year by averaging 13.7 points per game on 63.3 percent (19-of-30) 2-point shooting across three NIT games.

#### AS A FRESHMAN IN 2022-23

- S A FRESHMAN IN 2022-23
  One of five Buckeyes to compete in all 35 games, he started 11 contests, including each of the final nine.
  Averaged 4.0 points, 3.6 rebounds and 1.3 blocks in 15.5 minutes per game, while shooting 58.7 percent from the floor.
  Recorded 44 total blocks, the sixth-most by a freshman in Ohio State history.
  Led the team in field-goal percentage and blocks, plus placed third in offensive rebounding (1.3) and fifth in total rebounding.
  Compiled two double-doubles, third-most among Buckeyes.
  If qualified, would have ranked No. 27 nationally in block percentage (8.8), per KenPom.
  Placed fifth in the Big Ten in both blocks per game and total blocks, and was the conference's only player with 32-plus rejections (top-13 in the league) who averaged under 21.0 minutes per game.
  In league-only action, finished co-seventh in total blocks (24) and eighth in blocks per game (1.2).
  Scored in double figures three times plus blocked multiple shots a team-best 12 times with four-plus a team-leading twice.

- In league-only action, finished co-seventh in total blocks (24) and eighth in blocks per game (1.2).

  Scored in double figures three times, plus blocked multiple shots a team-best 12 times, with four-plus a team-leading twice.

  Pulled down at least five rebounds in seven contests, reaching eight-plus in three and tallying 12 twice.

  Registered multiple steals three times, as well as twice notched two assists.

  Accumulated five of the team's eight three-block performances, including the top two single-game figures (five and four).

  Posted the top single-game steal total (four) by a Buckeye and tied for the second-most offensive rebounds (six) in an outing.

- GH SCHOOL
  Unanimously considered a four-star recruit and a top-four prospect in the state of Missouri.
  Finished No. 68 overall in the On3 Consensus rankings, including ninth among centers.
  Ranked as the No. 62 recruit in the nation by ESPN and the No. 71 overall prospect by Rivals.
  Spent his final prep year at Link Academy, where he played alongside future Volunteers Cameron Carr and Julian Phillips.
  Recorded over 8.0 points, 6.0 rebounds and 2.0 blocks per game as a senior, aiding his team to a 34-2 record and a runner-up finish at GEICO

- Nationals.

  Set a school record with 160 shots in three years at Hamilton Heights Christian Academy in Chattanooga, Tenn.

  Averaged approximately 11.0 points, 8.0 rebounds and 2.0 blocks per game during his junior campaign.

  Logged 113 blocked shots, then a single-season school record, as a sophomore, breaking the prior mark by 43.

  Swatted 16 shots against Lighthouse Christian on 2/12/2/20 to set a school record, breaking his own mark of 10 against Core4Prep on 11/19/19. In addition to Carr and Phillips, played alongside Omaha Biliew (Wake Forest/lowa State), Trey Green (Xavier), Damien Mayo Jr. (Southern Illinois/Missouri State), Ethan Lathan (Boise State), Tarris Reed Jr. (Connecticut/Michigan) and Jordan Walsh (Boston Celtics/Arkansas), among others at Link among others, at Link.

  First-round NBA Draft choices Shai Gilgeous-Alxander and Nickeil Alexander-Walker are notable Hamilton Heights alumni.

- Born April 20, 2004, in Lagos, Nigeria, as Felix Eberechukwu Okpara Moved to the United States in August 2018, settling in Chattanooga, Tenn. Parents are Kennedy and Joy Okpara, while his American host parents are Adam and Brittany Levitt. Has an older sister (Gold), an older brother (David), a younger brother (Kennedy) and a younger sister (Molly). In his host family, has an older sister (Avery), a younger brother (Reid) and a younger sister (Copelyn). Adam, Brittany and Avery Levitt all attended Tennessee. Interests outside of basketball include fashion, movies and video games. Played soccer while growing up in Nigeria and did not begin playing basketball until a few months before moving to the USA. Favorite athlete is Giannis Antetokoumpo because he can relate to him on and off the court, plus because of his work ethic. Chose Tennessee both because he wanted to be closer to home and due to his love for the coaching staff and players. Third player in Tennessee history from Nigeria, joining Yemi Makanjuola (2011-13) and Emmanuel Negedu (2008-09). Has a standing reach over 9-4 and a wingspan just shy of 7-3, plus generates 1,626 pounds of vertical force in his isometric belt test. Recipient of The John Stokely Family Athletic Endowment.
- 0 .6 0 .3

<sup>\*</sup> at Ohio State

# **Z** CADE PHILLIPS

**SEASON HIGHS** Points:

Rebounds: Assists:

Steals:

Blocks:

Field Goals:

3-Pointers:

Minutes:

Points: Rebounds:

Assists:

Steals:

Blocks:

Field Goals:

3-Pointers:

Minutes:

SEC HIGHS

Rebounds:

Field Goals:

3-Pointers:

Minutes:

Free Throws:

Points:

Assists:

Steals: Blocks:

Free Throws:

Free Throws:

CAREER HIGHS

(FD)

13 // vs. Austin Peay, 11/17/24

9 // vs. Austin Peay, 11/17/24

3 (2x) // last vs. Georgia, 1/15/25

1(8x) // last at Texas A&M, 2/22/25

5 // vs. Norfolk State, 12/31/24

6 // vs. Syracuse, 12/3/24

5 // vs. Miami, 12/10/24

28:06 // vs. Florida, 2/1/25

13 // vs. Austin Peay, 11/17/24

9 // vs. Austin Peay, 11/17/24

3 (2x) // last vs. Georgia, 1/15/25 1 (9x) // last at Texas A&M, 2/22/25

5 // vs. Norfolk State, 12/31/24

6 // vs. Syracuse, 12/3/24

5 // vs. Miami, 12/10/24

28:06 // vs. Florida, 2/1/25

10 // vs. Georgia, 1/15/25

3 // vs. Georgia, 1/15/25 1 (4x) // last at Texas A&M, 2/22/25

3 // vs. Florida, 2/1/25

5 // vs. Georgia, 1/15/25

3 // at Kentucky, 2/11/25 28:06 // vs. Florida, 2/1/25

6 (2x) // last at Oklahoma, 2/8/25

**SO** Forward | 6-9 | 216 | Business Management Jacksonville, Ala. | Link Academy (Mo.)

# O @CADEPHILLIPS12

Full bio can be found HERE on UTsports.com

- AS A SOPHOMORE IN 2024-25
- Notched five points, three rebounds and a 3-of-4 free-throw clip at No. 15/18 Kentucky (2/11/25).
  Played a career-high 28 minutes and put up seven points on 3-of-5 shooting, three rebounds (all offensive) and a game-best three blocks in the triumph over No. 5/6 Florida (2/1/25).
- Logged 10 points on a 5-of-6 field-goal clip in the victory over No. 23 Georgia (1/15/25), adding four rebounds
- and a career-high-tying three assists.

  Registered 10 points and a career-high five blocks, the latter the first such performance by a Volunteer in 2024-
- 25, versus Norfolk State (12/31/24). Stuffed the stat sheet with five points, seven rebounds, a career-high three assists and one steal versus Western
- Carolina (12/17/24). Scored nine points, all in the second half, against Miami (12/10/24) in the Jimmy V Classic, throwing down two alley-oop dunks and going 5-of-6 at the line to set career highs in both makes and attempts.
- Made his first five shots and finished with 12 points on 6-of-8 shooting, setting a career high in makes, in the win versus Syracuse (12/3/24), adding six rebounds, two assists and two blocks, with the assist mark tying a career best.
- Finished with six points, six rebounds and two blocked shots versus UT Martin (11/27/24).
- Posted 11 points on a perfect 4-of-4 field-goal clip in the triumph against No. 13/14 Baylor (11/2/24) in the Baha
- Mar Championship final, throwing down three dunks.
  Totaled 13 points on 5-of-7 shooting and pulled down a co-game-high nine rebounds versus Austin Peay (11/17/24), setting career bests in each category.
- Totaled six points on a perfect 3-of-3 field-goal clip in the win at Louisville (11/9/24), plus grabbed a then-
- career-high six rebounds in a career-best 21 minutes. Set then-career highs in minutes (20), points (seven), rebounds (four) and made field goals (three) in the season-opening triumph against Gardner-Webb (11/4/24), plus tied his then-top tally in assists (two).

#### AS A FRESHMAN IN 2023-24

- Played in 13 contests, including nine of the first 13, and finished with 18 rebounds in 78 minutes on the floor. · Shot 8-of-9 (88.9 percent) from the free-throw line and went 2-of-3 (66.7 percent) from the field, with both
- makes coming via dunks.

- Pulled down multiple rebounds in five appearances and blocked a shot in four.

  Placed third on the team with four "One Fly, We All Fly" pregame dunks.

  Finished with two points, a then-career-high-tying three rebounds and a then-career-best two assists in 10 minutes of action against Vanderbilt (2/17/24). Scored four points on a perfect 4-of-4 free-throw tally in the win over George Mason (12/5/23)
- Made his official Tennessee debut in the season-opening victory against Tennessee Tech (11/6/23).

#### HIGH SCHOOL

- Tabbed as four-star recruit by ESPN, as well as a four-star prospect by 247Sports, On3 and Rivals.
  Finished No. 144 in the 247Sports Composite rankings, as well as No. 148 on the On3 Consensus list, the latter good for first among Alabamians and No. 20 at the center position.
- Spent the final year of his prep career at Link Academy, where he played alongside future Volunteers Cameron Carr and Ben Linnemeyer.
- Averaged 10.0 points and 7.0 rebounds per game, helping the team go 27-1, win the GEICO Nationals championship and finish No. 1 in both the ESPN and MaxPreps national rankings.
- Attended Jacksonville High School during his junior campaign, averaging 13.3 points, 8.2 rebounds and 4.5 blocks per game, while shooting 57.0 percent from the floor.

  Totaled 109 blocked shots in 24 games as a junior, including 11 in the regional final, en route to ASWA 4A All-
- State recognition.
- Previously attended Westbrook Christian School in Rainbow City, Ala., where he played varsity basketball from eighth grade through his sophomore year, averaging 19.0 points and 9.0 rebounds per game during his last vear there.
- · Played football his first two years of high school, earning all-state honorable mention as a linebacker during his
- sophomore campaign and collecting multiple scholarship offers.

  Competed with The Skills Factory on the Nike AAU circuit.

  In addition to Carr and Phillips, played alongside Elliot Cadeau (North Carolina), Corey Chest (LSU), Ryan Forrest (North Carolina A&T/Northwestern State), Jacolb Fredson-Cole (Oklahoma), Tyler McKinley (Cincinnati)
- and Ja'Kobe Walter (Toronto Raptors/Baylor), among others, at Link. Country music artist Riley Green and 1996 Pulitzer Prize winner Rick Bragg also attended Jacksonville High School.

# PRODUCTION TRACKER

2	024-25	Career
Scored 5+ Points	10	10
Scored 10+ Points	5	5
Had 5+ Rebounds	8	8
Had 10+ Rebounds		
Led the Vols in Rebounding	2	2
Had Multiple Offensive Rebound	ds 11	13
Had a Double-Double		
Had Multiple Blocks	5	5
Led the Vols in Blocks	4	4
Had Multiple Steals		

#### **PERSONAL**

- Born Aug. 16, 2004, in Birmingham, Ala., as John Caden Phillips, but goes by Cade
- Parents are John David Phillips, who works in the steel industry, and Reagan Phillips, who has her own psychology clinic.
- Father played quarterback and defensive back at Alabama, appearing in 17 games from 1996-98, with Tennessee finishing second in his recruitment.

  Mother, then Reagan Croyle, played basketball from 1996-99 at Alabama, where she was also the homecoming

- Has two younger brothers, Will and Gibbs.
  Grew up on Big Oak Ranch, a large Christian home for children run by members of his family, in both Springville, Ala., and Southside, Ala.
- Grandfather, John Croyle, was an All-American defensive lineman under Paul "Bear" Bryant at Alabama. Uncle, Brodie Croyle, played quarterback at Alabama and was a 2006 NFL Draft third-round pick of the Kansas City Chiefs, for whom he competed with for five years. Interests outside of basketball include camping with teammates and adventure activities such as cliff jumping
- and rock climbing.
- Favorite athlete is his father.
- Best sports memory is winning the GEICO Nationals title during his senior year of high school. Committed to Tennessee over Alabama, Auburn, Clemson and Georgia.
- Chose Tennessee because he loved the people, in particular Rick Barnes, Gregg Polinsky and team chaplain
- Chris Walker.

  Owns a 7-2 wingspan, a standing reach of just under 9-0 and a max trap bar deadlift (565 pounds) of 2.62 times his body weight, plus added 12.5 pounds and upped his standing vertical jump by 2.63 inches between arriving on campus and starting his freshman season.
- Recipient of the Richard & Melba Jackson Athletic Scholarship Endowment.

#### **CAREER STATS**

	GP-GS	Min	Avg	FG-A	Pct	3FG-A	Pct	FT-A	Pct	Off-Def-Rebs	Avg	PF-FO	Ast	TO	Blk	Stl	Pts	Avg
2023-24	13-0	78	6.0	2-3	.667	0-0	.000	8-9	.889	9-9-18	1.4	11-0	5	3	4	1	12	0.9
2024-25	30-0	435	14.5	55-86	.640	0-1	.000	28-52	.538	50-53-103	3.4	47-0	20	14	26	8	138	4.6
TOTAL	43-0	513	11.9	57-89	.640	0-1	.000	36-61	.590	59-62-121	2.8	58-0	25	17	30	9	150	3.5

# 5 ZAKAI ZEIGLER

SEASON HIGHS Points:

Rebounds:

Field Goals:

3-Pointers: Free Throws

Minutes: CAREER HIGHS

Points: Rebounds:

Assists:

Steals:

Blocks: Field Goals:

3-Pointers:

Minutes: SEC HIGHS

Points:

Assists:

Steals:

Blocks: **Field Goals:** 

Free Throws:

PRODUCTION TRACKER

Scored 10+ Points

Scored 20+ Points

Had 5+ Rebounds

Had 5+ Assists

**CAREER STATS** 

Led the Vols in Scoring

Led the Vols in Assists

Had Multiple Steals

Led the Vols in Steals

Had a Positive Assist/TO Ratio 26

Made Multiple 3-Pointers

Minutes:

Rebounds:

Free Throws:

Assists:

Steals:

Blocks:

(SED)

22 // vs. Vanderbilt, 2/15/25 10 // vs. Western Carolina, 12/17/24

6 // vs. Georgia, 1/15/25

15 (2x) // last at Ole Miss, 3/5/25

1 (8x) // last at Texas A&M, 2/22/25

7 (4x) // last vs. Vanderbilt, 2/15/25

4 (3x) // last vs. Missouri, 2/5/25

10 // at Texas A&M, 2/22/25 39:14 // at Auburn, 1/25/25

26 (2x) // at Kentucky, 2/3/24

6 // vs. Georgia, 1/15/25

9 // at Miss. State, 1/10/24

11 // at Vanderbilt, 1/18/22

5 // vs. Norfolk State, 1/2/24

40:00 (4x) // last vs. Creighton (N), 3/29/24

26 (2x) // at Kentucky, 2/3/24

9 // vs. Texas A&M, 2/24/24

15 // at Ole Miss, 3/5/25

6 // vs. Georgia, 1/15/25 2 // at LSU, 1/21/23

9 // at Miss. State, 1/10/24 4 (8x) // last vs. Missouri, 2/5/25

11 // at Vanderbilt, 1/18/22 40:00 (2x) // last at Texas A&M, 2/10/24

2024-25

23

14

24

28

14

79

a

24 62

17

69

86

69 54

95

2 // at LSU, 1/21/23

10 // vs. Western Carolina, 12/17/24 15 (2x) // last at Ole Miss, 3/5/25 SR Guard | 5-9 | 172 | Retail & Merchandising Management Long Island, N.Y. | Our Saviour Lutheran School



Name pronounced: Zuh-KY ZEE-Glur Full bio can be found **HERE** on UTsports.com

- HONORS

  2024-25: Bob Cousy Award Finalist, Midseason Top 10 Watch List & Top 20 Preseason Watch List... Naismith Trophy Midseason Team & Preseason Watch List ... Wooden Award Midseason Top 25 Watch List ... The Athletic Midseason All-America Honorable Mention ... College Hoops Today Early Season First Team All-American ... AP National Player of the Week (12/30/24) ... SEC Player of the Week (12/30/24) ... Blue Ribbon Yearbook Preseason Second Team All-American ... Jay Bilas Preseason Third Team All-American ... Preseason First Team All-SEC (Media) ... Preseason First Team All-SEC (Coaches) ... Lute Olson Player of the Year Award Early Soason Watch List
- Season Watch List
  2023-24: SEC Defensive Player of the Year (Coaches) ... First Team All-SEC (Coaches) ... SEC All-Defensive Team (Coaches) ... Second Team All-SEC (AP)
  ... Naismith Defensive Player of the Year Semifinalist & Watch List ... Lefty Driesell Defensive Player of the Year Finalist ... NCAA Midwest Region AllTournament Team ... Bob Cousy Award Midseason Top 10 List & Preseason Watch List Preseason First Team All-SEC (Coaches) ... Preseason Second Team
- Hurster (Media)

  All-SEC (Media)

  10022-23: Second Team All-SEC (Coaches, Media) ... SEC All-Defensive Team ... Naismith Defensive Player of the Year semifinalist ... Lefty Driesell Defensive Player of the Year Finalist ... USBWA All-District IV Team ... NABC Second Team All-District 20 ... SEC Player of the Week (1/30/23) Naismith Trophy Preseason Watch List ... Preseason First Team All-SEC (Coaches) ... Preseason Second Team All-SEC (Media)

  2021-22: SEC All-Defensive Team ... SEC All-Freshman Team

### CAREER

- Currently ranks fourth in SEC history and second in Tennessee history with 688 assists.

  Entered the top 10 on the SEC's all-time assists list in his 123rd appearance, a victory over No. 15/16 Missouri (2/5/25), and reached the top five in his 126th

- Entered the top 10 on the SEC's all-time assists list in his 123rd appearance, a victory over No. 15/16 Missouri (2/5/25), and reached the top five in nis 12brd game, a win against Vanderbilt (2/15/25). In his 122nd outing, versus No. 12 Kentucky (1/28/25), became the second player ever to reach 1,300 points, 600 assists and 200 steals at an SEC school, alongside Arkansas' Kareem Reid (1995-99). Tied, broke and extended the program's all-time steals record on 1/15/25 against No. 23 Georgia, logging a career-best six takeaways to up his total to 215, eclipsing the prior mark of 212 by Santiago Vescovi (2019-24). Fourth three-time All-SEC Defensive Team pick ever, joining Reginald Buckner (2010-13), Jeffrey Taylor (2009-12) and Jarvis Varnado (2007-10). Lone UT player with over five points/assists double-doubles, logging eight in his first three campaigns and extending his mark to 10 as a senior. One of 10 players, including the second Volunteer, to lead the SEC in assists per game in back-to-back years, alongside Sahvir Wheeler (2020-22), Alex Caruso (2013-15), Nick Calathes (2007-09), Derrick Timmerman (2000-03), Detrick White (1997-99), Chuck Evans (1991-93), Terry Coner (1984-87; three times).

  Owns the program record for career assists in NCAA Tournament play (38) and is third in assists per NCAA Tournament game (6.3).

  S A SENIOR IN 2024-25
- AS A SENIOR IN 2024-25
- Owns the program record for career assists in NCAA Tournament play (38) and is third in assists per NCAA Tournament game (6.3).

  S A SENIOR IN 2024-25

  Totaled eight points, a career-high-tying 15 assists and a game-best three steals at Ole Miss (3/5/25), becoming the first SEC player in the last 20 seasons (2005-25) with 15-plus assists in a league road game and/or a regulation road game, as well as the second DI player with two 15-assist performances in 2024-25 and the first Volunteer with two in a career.

  Notched 15 points, including 13 in the final 16 minutes, and four assists in the comeback win against sixth-ranked Alabama (3/1/25).

  Notched 15 points, including 13 in the final 16 minutes, and four assists in the comeback win against sixth-ranked Alabama (3/1/25).

  Notched 16 points, 13 of which came in the final 12:37, along with seven assists, two steals and a key late block in the triumph at seventh-ranked Texas A&M (2/22/25), going 10-6-12 from the line to match a career high in attempts and finish one shy of his top mark in makes.

  Scored a team-high 22 points, all in the second half in which he shot 7-of-9 from the floor and 5-of-6 at the line, and dished out a game-best eight assists in the comeback victory over Vanderbilt (215/525), plus moved into the top five on the SEC's all-time scing list.

  Led all players in points (17) and assists (six) at No. 15/18 Kentucky (2/11/25), finishing 7-of-11 from the floor to tie a season high in makes, plus entered the top 25 on Tennessee's all-time scoring list.

  Put up 17 points, nine assists and four steals in the triumph at Oklahoma (2/8/25), finishing 6-of-8 from the floor with a 3-of-4 3-point clip. Scored a season-high 21 points in the victory against No. 15/16 Missouri (2/5/25), booting 4-of-4 from 3-point range (a career first) and 7-of-7 at the line, adding a game-high eight assists to move into the top 10 in SEC history (636) and on Temessee's single-season leaderboard (164).

  Did not play against No. 5/6 Florida (2/1/25) due to a right knee injury

- place on Tennessee's career assists list.

  Had 17 points and a career-high 15 assists, tied for the fifth-most ever by a Vol and the top figure since 1987, against Middle Tennessee State (12/23/24), becoming the third SEC player in the last 20 seasons (2005-25) with 15-plus in both categories, plus shot 8-of-9 at the line to set season highs in each area.

  Was one assist shy against Western Carolina (12/17/24) of the second triple-double in UT history, notching 10 points, a career-best 10 boards and nine assists. Registered his ninth-career double-double with 13 points and a game-high 10 assists in the nimmy V Classic win over Maimi (12/10/24).

  Entered the top 10 in program history in made 3-pointers and the top three in steals in the victory over Syracuse (12/3/24), finishing with 14 points, eight assists and a season-best four steals.

  Just missed a double-double against UT Martin (11/27/24), totaling 11 points and nine assists, plus chipped in two steals.

  Just missed a double-double against UT Martin (11/27/24), totaling 11 points and nine assists, plus chipped in two steals.

  Had 19 points, eight assists, three rebounds, one steal and one block versus Austin Peay (11/17/24), joining Trae Golden (2011-12) as the only Vols with that line in the last 20 seasons (2005-25), plus shot 7-of-8 from the floor to become the first UT guard to shoot over 85.0 percent on eight-plus attempts since Admiral Schofield (12/29/8) and became the eighth Vol to reach 500 career assists.

  Had 11 points, a game-high seven assists, six boards, a steal and a block, with just one turnover, versus Montana (11/13/24), going 3-of-4 from deep.

  Finished with 19 points, seven assists and three steals at Louisville (11/9/24), going 7-of-13 from the field, including 4-of-7 from deep.

  Opened with 13 points and nine assists versus Gardner-Webb (11/4/24), adding two steals to move into the top five on UT's career list.

  Among the six Volunteers to appear in all 36 affairs, starting each of the final 30.

- Opened with 13 points and nine assists versus Gardner-Webb (11/4/24), adding two steals to move into the top five on UT's career list.

  SA JUNIOR IN 2023-24

  Among the six Volunteers to appear in all 36 affairs, starting each of the final 30.
  Finished with the third-most assists (218) in a season in program history, trailing only Rodney Woods (227 in 1974-75) and Johnny Darden (221 in 1976-77), while also placing No. 15 among all SEC players in the last 45 seasons (1979-2024).
  Placed fourth at UT in single-season A/T ratio (2,79), seventh in APG (6,06), ninth in steals (62) and No. 14 in minutes (1,138).
  Averaged 11.8 points, 2.8 rebounds, 6.1 assists and 17. steals in 31.6 minutes per game, plus shot 34.4 percent from beyond the arc.
  Led the team in assists, steals and minutes, while ranking second in scoring, made 3-pointers (72), made free throws (84) and free-throw attempts (119).
  Tied for second on the team with three double-doubles, all with points and assists.
  Became the second player in Tennessee history to win SEC Defensive Player of the Year, joining Yves Pons (2019-20), and the third individual under 6-foot to do so, alongside Tremont Waters (2018-19) and Tyler Ulis (2015-16).
  Became the fifth SEC player in at least the last 45 seasons (1979-2024) with multiple 13-assist outings in a single campaign, joining Sahvir Wheeler (2020-21), Phil Pressey (2012-13), Dee Bost (2011-12) and John Wall (2009-10).
  Totaled four of the nine double-digit assist outings by an SEC player and notched both performances of 12-plus assists.
  One of seven DI players with 13-plus assists multiple times and one of 12 with seven-plus assists at least 20 times.
  Finished No. 12 in Di in total assists, No. 22 in APG, No. 28 in assist rate (min. 400 MP, 34.1), No. 31 in A/T ratio and co-No. 56 in steals.
  Led the SEC in assists per game for the second straight year, the 10th person ever to do so, and also paced the league in total assists.

  Led the SEC in assist 5(70) in SEC-conly action, while also ranking second in steals (2.1), t

- GH SCHOOL

  Graduated from Our Saviour Lutheran School (Bronx, N.Y.), transferring in late senior year with the intent to do a postgrad year, but inked with UT in August.

  Spent most of 2020-21, including basketball season, at Immaculate Conception High School in Montclair, N.J., averaging 20.0 ppg and 4.6 apg.

  Had a breakout showing in six games at the 2021 Peach Jam with the New York Lightning, averaging 15.3 points and 5.5 assists per game, while boasting a

  4.7 assist-to-turnover ratio and connecting on 50.0 percent of his 3-point attempts.

  Facing future Peach Jam winner Team Final, had 23 points on 7-for-8 3-point shooting, adding 10 assists, three steals and no turnovers.

- ERSONAL
  Born Aug. 2, 2002, in Long Island, N.Y., as Zakai Za'Miek Zeigler, to mother Charmane Zeigler.
  Younger half-brother, Armoni, plays basketball at Saint Peter's and the two met in the opening round of the 2024 NCAA Tournament.
  Also competed in football growing up, playing running back, quarterback and safety.
  Continues a storied history of Vols from the New York City area, following Ernie Grunfeld (Forest Hills), Tobias Harris (Dix Hills), Bernard King (Brooklyn),
  Kevin Punter Jr. (Bronx), Ed Wiener (Brooklyn), Brian Williams (Bronx) and Howard Wood (East Hampton).
  Shortest scholarship Vol since 5-7 Ralph Parton (1979-90), but is co-first on the team with a +S.5 wingspan and has added 24.2 pounds since getting to UT.
  Recipient of both the Larry Pratt Athletic Scholarship Endowment and the Earl Keister II Basketball Endowment.

	GP-GS	Min	Avg	FG-A	Pct	3FG-A	Pct	FT-A	Pct	Off-Def-Rebs	Avg	PF-FO	Ast	то	Blk	Stl	Pts	Avg
2021-22	35-1	774	22.1	94-247	.381	44-125	.352	75-89	.843	5-61-66	1.9	61-0	93	60	3	60	307	8.8
2022-23	30-15	860	28.7	105-280	.375	51-164	.311	60-72	.833	10-72-82	2.7	67-1	161	68	6	59	321	10.7
2023-24	36-30	1138	31.6	134-341	.393	72-209	.344	84-119	.706	11-90-101	2.8	48-0	218	78	3	62	424	11.8
2024-25	29-29	993	34.2	118-297	.397	51-158	.323	104-127	.819	16-73-89	3.1	54-1	216	87	8	58	391	13.5
TOTAL	130-75	3770	29.0	451-1165	.387	218-656	.332	323-407	.794	42-296-338	2.6	230-2	688	293	20	239	1443	11.1



**21** CAMPBELL DUNCAN

**FR** Guard | 6-6 | 200 | Biomedical Engineering Austin, Texas | Anderson



Full bio can be found **HERE** on UTsports.com

### AS A FRESHMAN IN 2024-25

- Scored the first two points of his career on a basket in the final minute of the victory over Western Carolina (12/17/24).
- Made his collegiate debut versus Austin Peay (11/17/24), playing the final 2:01 of the contest.

### **HIGH SCHOOL**

- Averaged 18.0 points and 9.0 rebounds per game as a senior, earning First Team All-District 26 6A and *Austin American-Statesman* All-Central Texas Honorable Mention accolades.
- Made the THSCA Academic All-State Elite Team after posting a 4.65 GPA as a senior and graduated with a 4.48 mark.
- Posted 14.0 ppg and 7.0 rpg his junior season, collecting Second Team All-District 26 6A distinction.
- · Helped team to a 14-0 league record, area title and regional quarterfinal trip in both his freshman and sophomore years.
- · National Honor Society member and three-year golf letter winner, helping his team to a state title as a sophomore.

### **PERSONAI**

- Born Oct. 16, 2005, in Austin, Texas, as Campbell James Duncan, his nickname is "Dunc," he lists Patrick Mahomes as his favorite athlete and he enjoys fishing and golfing.
- Parents are Clayton Duncan, a senior VP at a healthcare company, and Stephanie Duncan, who works in network security sales, plus has a younger sister, Parker.
- Sister signed with Arkansas volleyball team, mother played volleyball at Texas and grandfather, Bob Spurck, played basketball at Tulane.
- Best sports memories are a game-winner against Del Valle High School in a district game as a junior and making the third round of the state playoffs as a sophomore.

	GP-GS	Min	Avg	FG-A	Pct	3FG-A	Pct	FT-A	Pct	Off-Def-Rebs	Avg	PF-FO	Ast	TO	Blk	Stl	Pts	Avg
2024-25	3-0	5	1.6	1-1	1.000	0-0	.000	0-0	.000	0-0-0	0.0	0-0	0	0	0	0	2	0.7



35 BEN LINNEMEYER

FR Guard | 6-6 | 205 | Communication Studies Columbia, Mo. | Link Academy



Full bio can be found **HERE** on UTsports.com

### **HIGH SCHOOL**

- Spent his final two years—his senior season and a post-graduate year—at Link Academy, where he played alongside future Volunteers Cameron Carr and Cade Phillips in 2022-23.
- Averaged 14.2 points, 5.4 rebounds and 4,0 assists per game his final year at Link, plus shot 90.0 percent at the line.
- Helped the team go 27-1, win the GEICO Nationals championship and finish No. 1 in both the ESPN and MaxPreps national rankings as a senior.
- Team captain as a junior at Rock Bridge High School, where he was a two-year starter.
- · Helped his team finish second in the conference and reach the district title game his sophomore year.
- National Honor Society and honor roll student.

### PERSONAL

- Born Nov. 24, 2004, in Chicago as Benjamin Scott Linnemeyer and lived there until he was two.
- Parents are Scott Linnemeyer, who works in real state, and Kara Linnemeyer, a lawyer.
- Has an older sister, Kate.
- Interests outside of basketball include baseball, football and shoes, while his favorite athlete is Jimmy Butler.
- Best sports memory is winning GEICO Nationals in Fort Myers, Fla., as a senior.
- Second player in Tennessee history from the state of Missouri, joining Derrick Walker (2017-19).

GP-GS FT-A Off-Def-Rebs Min FG-A Pct 3FG-A Pct Pct PF-FO Stl Pts Ava Ava Ast TO Blk Ava 2024-25



**24** GAVIN PAULL

**FR** Guard | 5-11 | 158 | Electrical Engineering Austin, Texas | Westlake



Full bio can be found **HERE** on UTsports.com

### AS A FRESHMAN IN 2024-25

• Debuted as a collegian against Austin Peay (11/17/24), taking the court for the final 2:01 of the game.

### **HIGH SCHOOL**

- Four-year varsity letter winner helped his team compile a 127-17 (.882) overall record, a 56-4 (.933) mark in district play and four straight district titles during his prep career, plus was in National Honor Society and the math club.
- Two-time UIL First Team All-District 26-6A selection, claiming the honor as both a junior and senior.
- Averaged 15.0 ppg, 4.0 rpg and 4.0 apg as a senior captain, earning UIL District 26-6A Offensive Player of the Year.
- Posted 12.0 ppg, 3.0 apg and 2.0 rpg per game as a junior, collecting all-area and team offensive player of the year.
- Aided team to a 38-2 tally and state semifinal berth as a sophomore after a 30-2 mark and state final bid as a freshman.
- Brad Buckman and Chris Mihm, the latter of whom spent nine years in the NBA, also attended Westlake before competing under Rick Barnes during his tenure at Texas.

### DERSONAI

- Born Aug. 9, 2005, in Austin, Texas, as Gavin Putney Paull.
- Parents are Jason Paull, the chief strategy office of an applied science company, and Kristin Paull, who works in hospitality, plus has two older brothers, Nathan and Jackson.
- Interests outside of basketball include other sports, spending time with friends, TV and video games, while his favorite athlete is Steph Curry because he is fun to watch.
- Best sports memory is hitting a game-winning shot in the bi-district 6A playoffs as a junior.

	GP-GS	Min	Avg	FG-A	Pct	3FG-A	Pct	FT-A	Pct	Off-Def-Rebs	Avg	PF-FO	Ast	TO	Blk	Stl	Pts	Avg
2024-25	3-0	5	1.6	0-1	.000	0-0	.000	0-0	.000	0-2-2	0.7	0-0	0	0	0	0	0	0.0

# **RECORD, RESULTS & GAME HIGHS**

Record:	Overall	Home	Away	Neutral	ОТ	vs. T25	vs. T10
All Games	24-6	15-1	6-5	3-0	0-0	8-4	3-2
Conference	11-6	7-1	4-5	0-0	0-0	6-4	3-2
Non-Conference	13-0	8-0	2-0	3-0	0-0	1-0	0-0

<b>Date</b> 11/4	<b>Time</b> 7 p.m.	TV SECN+	<b>Opponent</b> Gardner-Webb	Result W, 80-64	<b>Attend.</b> 17,813	<b>High Pts.</b> Lanier (18)	<b>High Reb.</b> Okpara (9)	<b>High Ast.</b> Zeigler (9)	<b>High Stl.</b> Mashack (4)	<b>High Blk.</b> Estrella (1) Okpara (1)	<b>High Min.</b> Zeigler(32:321)
11/9	12 p.m.	ACCN	at RV/ Louisville	W, 77-55	16,976	Lanier (19) Zeigler (19)	Mashack (7)	Zeigler (7)	Mashack (3) Zeigler (3)		Zeigler (33:51)
11/13	7 p.m.	SECN+	Montana	W, 92-57	16,916	Miličić (18)	Okpara (10)	Zeigler (7)	Gainey (2) Miličić (2)	Okpara (2)	Miličić(33:24)
11/17	3 p.m.	SECN+	RV/ Austin Peay	W, 103-68	17,232	Miličić (23)	Miličić (9) Phillips (9)	Zeigler (8)	Lanier (4)	Okpara (3)	Zeigler (31:07)
11/21	9:30 p.m.	CBSSN	vs. Virginia^	W, 64-42	2,077	Lanier (26)	Miličić (8)	Zeigler (6)	Mashack (4)	Okpara (3)	Zeigler (35:46)
11/22	9:30 p.m.	CBSSN	vs. #13/14 Baylor^	W, 77-62	2,119	Lanier (25)	Mashack (6)	Zeigler (9)	Zeigler (3)	four (1)	Zeigler (38:21)
11/27	4 p.m.	SECN+	UT Martin	W, 78-35	17,314	Lanier (18)	Miličić (13)	Zeigler (9)	Zeigler (2)	Okpara (4)	Zeigler (29:45)
12/3	7:30 p.m.	ESPN	Syracuse+	W, 96-70	21,678	Lanier (26)	Miličić (10)	Zeigler (8)	Zeigler (4)	Phillips (2)	Zeigler (32:30)
12/10	6:30 p.m.	ESPN	vs. Miami%	W, 75-62	14,846	Lanier (22)	Miličić (9)	Zeigler (10)	Mashack (3)	Gainey (2)	Mashack (37:24)
12/14	5:30 p.m.		at RV/RV Illinois	W, 66-64	15,544	Gainey (23)	Miličić (14)	Gainey (2) Zeigler (2)	Mashack (4)	four (1)	Miličić(36:58)
12/17	7 p.m.	SECN+	Western Carolina	W, 84-36	16,866	Lanier (19)	Zeigler (10)	Zeigler (9)	Gainey (5) Mashack (5)	Gainey (2) Miličić (2)	Zeigler (33:37)
12/23	7 p.m.	SECN	Middle Tennessee	W, 82-64	20,706	Lanier (23)	Miličić (12)	Zeigler (15)	Lanier (2) Mashack (2)	Gainey (2)	Zeigler (38:01)
12/31	3 p.m.	SECN+	Norfolk State	W, 67-52	19,616	Lanier (24)	Miličić (10)	Zeigler (6)	Lanier (2) Zeigler (2)	Phillips (5)	Zeigler(38:22)
1/4	1 p.m.	ESPN	#23/RV Arkansas*	W, 76-52	21,678	Lanier (29)	Miličić (8)	Zeigler (7)	Gainey (3) Mashack (3) Zeigler (3)	Miličić (1)	Zeigler(37:43)
1/7	7 p.m.	ESPN2	at #8/8 Florida*	L, 43-73	11,011	Lanier (10) Zeigler (10)	Lanier (7) Miličić (7) Okpara (7)	Mashack (2)	Lanier (3)	Okpara (3)	Zeigler (36:06)
1/11	6 p.m.	ESPN	at Texas*	W, 74-70	10,195	Zeigler (16)	Okpara (9)	Zeigler (8)	Lanier (1) Miličić (1)	Okpara (3)	Zeigler(36:29)
1/15	8 p.m.	SECN	#23/23 Georgia*	W, 74-56	19,239	Gainey (19)	Miličić (9)	Zeigler (7)	Zeigler (6)	Okpara (3)	Lanier (32:27)
1/18	3:30 p.m.		at Vanderbilt*	L, 75-76	14,316	Lanier (17)	Mashack (5) Miličić (5)	Zeigler (10)	Mashack (2)	Okpara (4)	Gainey (33:31)
1/21	7 p.m.	ESPN2	#14/14 Miss. State*	W, 68-56	21,678	Lanier (23)	Okpara (12)	Zeigler (7)	Zeigler (5)	Gainey (2)	Zeigler (37:34)
1/25	8:30 p.m.	TBD	at #1/1 Auburn*	L, 51-53	9,121	Zeigler (14)	Okpara (9)	Zeigler (5)	Mashack (2)	Miličić (2)	Zeigler(39:14)
									Zeigler (2)	Okpara (2)	
1/28	7 p.m.	ESPN	#12/12 Kentucky*	L, 73-78	22,272	Miličić (19)	Miličić (9)	Zeigler (6)	Dubar (2) Mashack (2) Zeigler (2)	Okpara (2)	Zeigler(34:49)
2/1	12 p.m.	ESPN	#5/6 Florida*	W, 64-44	21,678	Lanier (19)	Mashack (8) Okpara (8)	Gainey (5)	Gainey (3)	Phillips (3)	Gainey(36:42)
2/5	7 p.m.	SECN	#15/16 Missouri*	W, 85-81	20,002	Miličić (21) Zeigler (21)	Miličić (10)	Zeigler (8)	Miličić (2)	Miličić (4)	Lanier (34:31)
2/8	12 p.m.	ESPN	at RV/ Oklahoma*	W, 70-52	10,162	Lanier (21)	Gainey (6) Phillips (6)	Zeigler (9)	Zeigler (4)	Okpara (4)	Zeigler (33:11)
2/11	7 p.m.	ESPN	at #15/18 Kentucky*	L, 64-75	20,076	Zeigler (17)	Miličić (9)	Zeigler (6)	Miličić (2) Zeigler (2)	Okpara (1)	Zeigler (35:09)
2/15	1 p.m.	SECN	Vanderbilt*	W, 81-76	21,678	Zeigler (22)		Zeigler (8)	Miličić (2)	Dubar (1)	Zeigler (36:53)
2/22	12 p.m.	ESPN	at #7/7 Texas A&M*	W, 77-69	12,989	Lanier (30)	Okpara (7)	Zeigler (7)	Gainey (3)	Phillips (2)	Lanier (35:09)
2/25	9 p.m.	SECN	at LSU*	W, 65-59	8,522	Zeigler (17)	Lanier (9)	Miličić (3) Zeigler (3)	Gainey (2) Zeigler (2)	Okpara (2)	Mashack (36:12)
3/1	4 p.m.	ESPN	#6/6 Alabama*	W, 79-76	22,392	Gainey (18) Lanier (18)	Okpara (9)	Zeigler (4)		Okpara (2)	
3/5	9 p.m.	ESPN2	at RV/RV Ole Miss*	L, 76-78	9,038	Gainey (17)	Okpara (7)	Zeigler (15)	Zeigler (3)	Okpara (2)	Zeigler (36:39)
3/8	2 p.m.	SECN	South Carolina*								

<sup>\* -</sup> SEC game

All times Eastern

A breakdown of how many times each player has led Tennessee in each category can be found on Page 17

<sup>^ -</sup> Baha Mar Championship (Nassau, Bahamas)

<sup>+ -</sup> ACC/SEC Challenge

<sup>%</sup> - Jimmy V Classic (New York, N.Y.)

# **GAME-BY-GAME COMPARISON**

	Date	Result	FG-A	Dc+	3P-A	Pct	FT-A	Pct	Rebounds O-D-Total	PF	Pts	Α	то	Stl	Blk	Min	Pts. at Half
Gardner-Webb	Date	W, 80-42	24-55		6-23	26.1	10-15	66.7	10-22-32	19	64	8 8	15	<b>Sti</b>	2 2	40	<b></b>
at #12/12 Tennessee	Nov 1	VV, OU 42	28-55		8-23	34.8	16-21	76.2	8-21-29	15	80	16	11	9	2	40	44
at RV/ Louisville	: 1100.4	W, 77-55	16-60		10-39		13-13	100.0	13-13-26	13	55	11	15	12	4	40	26
#12/12 Tennessee	Nov. 9	VV, 77-33	30-53		10-39	52.6	7-11	63.6	12-28-40	18	77	12	20	8	4	40	40
Montana	INOV. 3	W, 92-57	18-52		7-25	28.0	14-19	73.7	4-13-17	21	57	8	11	9	0	40	31
at #11/9 Tennessee	Nov 17	VV, 32 37	31-51	60.8	9-21	42.9	21-25		7-31-38	16	92	24	13	6	6	40	40
	1100, 13	W, 103-68					14-17	82.4	11-14-25	25	68	10	13	6	2	40	29
RV/ Austin Peay at #11/9 Tennessee	Nov. 17	W, 103-66	37-58		5-14	30.3 35.7	24-33		13-30-43	25 17	103	22	11	10	10	40	52 52
	INOV. 17	W C4 42	37-58 14-49									9		0			
Virginia	Nav. 21	W, 64-42			6-20	30.0	8-11	72.7 50.0	11-23-34	15	42	_	18	-	5 7	40	21
vs. #11/9 Tennessee	INOV. ZI	\\\\ 77.C2	26-66		9-25	36.0	5-10		18-25-43	12	64	11	7	8		40	22
#13/14 Baylor	N 00	W, 77-62	25-59		6-22	27.3	6-8	75.0	15-14-29	15	62	12	12	4	1	40	20
vs. #11/9 Tennessee	NOV. 22	147 70 75	24-56		12-27	44.4		77.3	9-19-28	14	77	18	15	8	4	40	47
UT Martin	07	W, 78-35	12-53		6-31	19.4	5-7	71.4	10-14-24	14	35	8	18	7	0	40	20
at #7/6 Tennessee	Nov. 27		30-63		10-37	27.0	8-10	80.0	20-29-49	8	78	22	11	6	9	40	35
Syracuse		W, 96-70	26-53		6-19	31.6	12-21	57.1	5-21-26	17	70	10	11	6	2	40	35
at #3/3 Tennessee	Dec. 3		<u>35-65</u>		10-29		16-24		13-27-40	18	96	16	8	9	3	40	45
#1/1 Miami		W, 75-62	24-61		8-33	24.2	6-10	60.0	11-22-33	12	62	11	14	9	1	40	25
vs. Tennessee	Dec. 10		25-42		10-25	40.0	15-18	83.3	5-30-35	10	75	16	11	5	5	40	38
at RV/RV Illinois		W, 66-64	15-51		4-23	17.4	30-36		12-25-37	21	64	6	11	2	1	40	30
#1/1 Tennessee	Dec. 14		20-62		6-24	25.0	20-28		17-25-42	24	66	6	6	7	4	40	31
Western Carolina		W, 84-36	14-64	21.9	6-39	15.4	2-4	50.0	14-23-37	14	36	6	23	5	3	40	15
at #1/1 Tennessee	Dec. 17		32-69	46.4	8-27	29.6	12-14	85.7	14-34-48	8	84	22	10	17	6	40	38
Middle Tennessee		W, 82-64	24-59	40.7	9-30	30.0	7-14	50.0	6-23-29	21	64	5	11	7	2	40	40
at #1/1 Tennessee	Dec. 23		27-56	48.2	10-22	45.5	18-23	78.3	8-32-40	13	82	19	11	6	4	40	34
Norfolk State		W, 67-52	22-59	37.3	2-13	15.4	6-8	75.0	13-20-33	19	52	6	13	2	4	40	28
at #1/1 Tennessee	Dec. 31		23-54	42.6	8-31	25.8	13-16	81.3	10-21-31	11	67	14	6	7	8	40	35
#23/RV Arkansas		W, 76-52	20-53	37.7	6-29	20.7	6-13	46.2	9-20-29	19	52	9	15	8	10	40	27
at #1/1 Tennessee	Jan. 4	,	27-69			38.5	12-15	80.0	24-27-51	16	76	18	13	10	1	40	42
at #8/8 Florida		L. 43-73	27-68		6-20	30.0	13-17	76.5	19-36-55	19	73	14	11	7	5	40	34
#1/1 Tennessee	Jan. 7	L, 10 70	12-56		4-29	13.8	15-25	60.0	13-25-38	13	43	6	12	7	5	40	15
at Texas	001117	W, 74-70	26-62		7-25	28.0	11-14	78.6	14-13-27	17	70	9	5	7	4	40	31
#1/1 Tennessee	Jan. 11	11, 7 1 70	25-56			43.5	14-20		17-24-41	16	74	16	15 15	2	4	40	33
#23/23 Georgia	Juli. II	W, 74-56	20-53		6-21	28.6		83.3	11-18-29	15	56	9	19	6	2	40	26
at #6/6 Tennessee	Jan. 15	VV, 74 30	28-66		8-27	29.6	10-10	100.0	18-17-35	13	74	16	10	11	6	40	25
at Vanderbilt	Jan. IJ	L, 75-76	26-56		8-21	38.1	16-19	84.2	12-17-29	16	76	12	11	4	5	40	41
#6/6 Tennessee	Jan. 18	L, 73-70	24-50		10-21	47.6	17-21	81.0	8-17-25	16	75	16	11	4	6	40	35
-		W, 68-56			10-33	30.3	8-12	66.7	10-21-31	14	56	8	11	5	3	40	16
#14/14 Mississippi Si		VV, 00-30	19-56 23-55		10-33	35.7	0-12 12-13	92.3	11-25-36	12	68	o 15	10	7	4	40	34
at #6/7 Tennessee	Jan. 21	I F1 F7															
at #1/1 Auburn	lan 2F	L, 51-53	18-59		3-20	15.0		73.7	16-26-42	16	53	11 10	11 12	8 7	9	40	22
#6/7 Tennessee	Jan. 25	1 77 70	17-54		4-22	18.2	13-16	81.3	10-27-37	18	51			3	<u>6</u> 3	40	20
#12/12 Kentucky		L, 73-78	25-50		12-24	50.0	16-24		8-30-38	17	78	14	13	_	_	40	30
at #8/8 Tennessee	Jan. 28		25-72		11-45		12-17		18-23-41	18	73	14	5	8	4	40	33
#5/6 Florida	F	W, 64-44				14.8	14-19		10-27-37	13	44	5	13	6	5	40	21
at #8/8 Tennessee	⊢eb. T	14/ 05 01	24-60		6-22	27.3	10-15		12-28-40	14	64	15	7	7	7	40	24
#15/16 Missouri		W, 85-81	25-60		12-30		19-29		11-19-30	24	81	11	3	8	0	40	34
at #4/4 Tennessee	Feb. 5		27-54		10-15	66.7	21-30		11-27-38	19	85	21	11	3	8	40	28
at RV/ Oklahoma		W, 70-52			6-23	26.1	12-12		6-15-21	12	52	8	12	8	0	40	25
#4/4 Tennessee	Feb. 8		29-48		9-21	42.9	3-5	60.0	5-30-35	11	70	18	19	8	8	40	45
at #15/18 Kentucky		L, 64-75	26-52			50.0	11-14	78.6	3-23-26	14	75	13	8	5	4	40	33
#5/4 Tennessee	Feb. 11		23-54		3-18	16.7	15-19	78.9	8-25-33	16	64	11	9	6	2	40	26
Vanderbilt		W, 81-76	27-59			44.4	10-14		7-24-31	21	76	13	6	3	2	40	44
at #5/4 Tennessee	Feb. 15		29-52	55.8	9-21	42.9	14-22		4-26-30	13	81	17	5	1	5	40	31
at #7/7 Texas A&M		W, 77-69	23-59	39.0	5-30	16.7	18-20	90.0	14-24-38	16	69	16	12	5	4	40	32
#6/6 Tennessee	Feb. 22		23-54	42.6	13-27	48.1	18-20	90.0	8-21-29	20	77	15	10	7	5	40	36
at LSU		W, 65-69	21-51		7-27	25.9	10-16		8-20-28	19	59	8	10	9	4	40	23
#5/5 Tennessee	Feb. 25		23-56		6-22	27.3	13-21		17-27-44	17	65	9	11	6	2	40	26
#6/6 Alabama		W, 79-76	25-60		9-24	37.5	17-26		13-30-43	21	76	12	12	8	5	40	42
at #5/5 Tennessee	March 1	,	26-61		8-21	38.1	19-26		7-25-32	22	79	13	12	6	5	40	38
		1 70 70		45.6	5-19	26.3	11-14		15-22-37	16	78	15	5	3	0	40	36
		L. /b-/8	31-00														
at RV/RV Ole Miss	March 5	L, 76-78												4	4		
	March 5	L, /b-/8	25-54		12-31	38.7	14-17		8-25-33	16	76	23	8			40	41

at #4/4 Tennessee March 8

# **SPECIALTY STATS**

Opponent (Date)	W/L	Bigge UT	est Lead OPP		Lead Changes		l Time OPP	Tied	Off Turnove	's In Paint UT-OPP +/-	Second Chance	Fast-Break UT-OPP +/-	Bench UT-OPP +/-
Gardner-Webb (11/4)	W	27	0	2	O	38:58	0:00	1:02	20-16 +4	38-34 +4	7-12 -5	13-0 +13	29-14 +15
at Louisville (11/9)	W	26	0	0	0	39:02	0:00	0:58	20-12 +8	40-10 +30	15-5 +10	6-4 +2	19- <b>39</b> -20
Montana (11/13)	W	38	1	1	2	39:21	0:13	0:26	15-4 +11	38-22 +16	5-5 0	20-0 +20	29-12 +17
Austin Peay (11/17)	W	37	3	0	1	38:11	1:21	0:28	25-14 +11	<b>64</b> -22 <b>+42</b>	17-17 0	<b>27</b> -6 +21	34-13 +21
vs. Virginia (11/21)	W	26	2	2	6	32:50	3:05	4:05	30-2 +28	28-14 +14	19-5 +14	5-0 +5	11-17 -6
vs. #13/14 Baylor (11/22)	W	28	<u>0</u>	0	0	39:51	0:00	0:09	13-20 -7	24-34 -10	15-12 +3	<u>2-0</u> +2	30-7 +23
UT Martin (11/27)	W	43	0	1	0	38:02	0:00	1:58	24-7 +17	36-10 +26	19-10 +9	10-5 +5	23-28 -5
Syracuse (12/3)	W	32	2	1	1	37:35	1:24	1:01	19-10 +9	44-28 +16	16-7 +9	13-12 +1	32-35 -3
vs. Miami (12/10)	W	18	1	5	2	35:58	0:35	3:27	14-9 +5	22-28 -6	7-13 -6	10-9 +1	17-17 0
at Illinois (12/14)	W	4	8	14	13	10:18	23:49	5:53	12-6 +6	22-22 0	8-8 0	4-5 -1	30-12 +18
Western Carolina (12/17)	W	48	6	0	1	35:10	4:32	0:18	<b>32</b> -0 + <b>32</b>	44-14 +30	10-9 +1	22-0 <b>+22</b>	<b>37</b> -14 <b>+23</b>
Middle Tennessee (12/23)	W	18	6	4	2	27:37	8:40	3:43	11-9 +2	32-26 +6	9-8 +1	11-13 -2	17-31 -14
Norfolk State (12/31)	W	20	0	0	0	39:31	0:00	0:29	16-6 +10	26-28 -2	12-4 +8	8-12 -4	20-2 +18
#23/RV Arkansas (1/4)	W	27	3	3	4	34:00	3:09	2:51	13-6 +7	26-22 +4	16-10 +6	3-8 -5	9-7 +2
at #8/8 Florida (1/7)	Ĺ	0	36	0	0	0:00	38:58	1:02	9-12 -3	14-40 -26	<u>4</u> - <b>19</b> <u>-15</u>	3- <b>22</b> -19	7-25 -18
at Texas (1/11)	W	7	5	12	6	15:09	13:42	11:09	8- <b>21</b> -13	28-16 +12	17-10 +7	5-14 -9	28-9 +19
#23/23 Georgia (1/15)	W	22	5	4	4	22:46	13:30	3:44	19-9 +10	36-28 +8	17-10 +7	13-7 +6	29-14 +15
at Vanderbilt (1/18)	Ĺ	8	16	2	2	9:13	27:55	2:52	21-21 0	28-34 -6	9-18 -9	6-9 -3	8-20 -12
#14/14 Miss. State (1/21)	W	20	0	0	0	39:15	0:00	0:45	19-15 +4	18-18 0	13-14 -1	14-4 +10	14-21 -7
at #1/1 Auburn (1/25)	Ĺ	4	6	12	10	24:19	6:19	9:22	13-8 +5	24-28 -4	16- <b>19</b> -3	6-4 +2	10-24 -14
#12/12 Kentucky (1/28)	Ī	3	11	3	2	1:23	35:23	3:14	15-5 +10	24-20 +4	20-8 +12	7-5 +2	16-7 +9
#5/6 Florida (2/1)	W	21	4	3	3	23:11	13:58	2:51	9-3 +6	34-14 +20	10-3 +7	5-8 -3	7-20 -13
#15/16 Missouri (2/5)	W	14	11	4	4	20:27	17:15	2:18	3-8 -5	34-18 +16	11-17 -6	0-16 -16	14-37 -23
at RV/ Oklahoma (2/8)	W	28	3	1	2	37:07	2:05	0:48	10-14 -4	36-20 +16	11-4 +7	4-2 +2	14-13 +1
at #15/18 Kentucky (2/11)	Ĺ	3	11	4	4	2:25	35:27	2:08	8-12 -4	32-28 +4	15-3 +12	6-15 -9	13-26 -13
Vanderbilt (2/15)	W	6	16	5	7	7:27	30:50	1:43	7-11 -4	36-28 +8	4-9 -5	9-6 +3	13-27 -14
at #7/7 Texas A&M (2/22)	W	8	9	8	11	13:51	19:45	6:24	17-15 +2	18-30 -12	8-10 -2	3-8 -5	18-12 +6
at LSU (2/25)	W	15	3	4	4	33:59	1:32	4:29	13-14 -1	32-20 +12	<b>27</b> -8 <b>+19</b>	10-8 +2	6-8 -2
#6/6 Alabama (3/1)	W	5	9	9	10	11:24	21:11	7:25	20-19 +1	28-32 -4	7-14 -7	6-11 -5	27-25 +2
at RV/RV Ole Miss (3/5)	Ë	9	4	13	12	28:05	5:05	6:50	10-17 -7	20- <b>46</b> -26	9-13 -4	2-15 -13	24-24 0
South Carolina (3/8)	_	•					0.00	0.00	'' '	10.0			
TOTALS	24-6	48	36	117	113	776:25	329:43	93:52	465-325 +140	926-734 +192	373-304+69	253-228+25	585-560 +25
SEC	11-6	28	36	87	85	324:01	286:04		214-210 +4	468-442 +26	214-189 +25	102-162 -60	257-319 -62

**Bold** = season high for UT/OPP (or highest UT +/-) <u>Underline</u> = season low for UT/OPP (or lowest UT +/-)

# **GAME-BY-GAME POINTS, REBOUNDS & ASSISTS**

Onnement (Date)		Cameron			Jordan	Grant	Chaz	Jahmai	lgor Miličić Jr.	Felix	Cade Phillips	Zakai Zeigler
<b>Opponent (Date)</b> Gardner-Webb (11/4)	Boswell DNP-INJ	<b>Carr</b> 2-1-2	<b>Dubar</b> DNP	Estrella 4-2-0	<b>Gainey</b> 16-2-1	Hurst DNP	<b>Lanier</b> 18-1-0	10-4-1	8-4-1	Okpara 2-9-0	7-4-2	13-1-9
at Louisville (11/9)	2-0-0	0-2-0	DNP	2-5-0	9-4-4	DNP	19-2-1	3-7-0	7-2-0	10-6-0	6-6-0	19-2-7
Montana (11/13)	0-1-1	13-2-2	DNP	8-1-1	4-3-2	0-0-0	13-1-4	8-3-1	18-10-5	13-4-0	4-3-1	11-6-7
Austin Peay (11/17)	0-1-3	4-1-0	DNP	DNP-IN.J	15-2-2	2-1-0	5-3-1	10-3-2	23-9-4	12-7-1	13-9-1	19-3-8
vs. Virginia (11/21)	2-1-0	DNP-INJ	4-3-0	DNP-INJ	5-7-1	0-0-0	26-4-0	7-5-1	14-8-3	4-6-0	0-0-0	2-4-6
vs. #13/14 Baylor (11/22)	0-0-0	DNP-INJ	3-4-1	DNP-INJ	16-1-1	DNP	25-4-1	2-6-2	10-1-3	3-3-0	11-4-1	7-3-9
UT Martin (11/27)	0-1-2	DNP-INJ	7-3-1	DNP-INJ	8-0-3	2-0-0	18-2-2	7-6-4	9-13-1	10-11-0	6-6-0	11-3-9
Syracuse (12/3)	0-0-0	DNP-INJ	3-2-0	DNP-INJ	12-6-2	4-0-0	26-4-2	5-2-0	11-10-2	8-7-0	12-6-2	14-2-8
vs. Miami (12/10)	DNP	DNP-INJ	DNP-INJ	DNP-INJ	8-5-0	DNP	22-3-1	7-5-2	16-9-2	0-5-0	9-1-1	13-5-10
at Illinois (12/14)	0-3-0	DNP-INJ	5-5-0	DNP-INJ	23-2-2	DNP	17-2-1	6-3-0	7-14-1	0-3-0	2-5-0	6-2-2
Western Carolina (12/17)	0-0-0	DNP-INJ	13-2-0	DNP-INJ	17-2-2	0-0-1	19-7-4	5-3-2	4-5-1	9-9-0	5-7-3	10-10-9
Middle Tennessee (12/23)	DNP-INJ	X	3-2-0	DNP-INJ	10-6-0	DNP	23-4-1	6-2-0	7-12-2	12-3-0	4-2-1	17-4-15
Norfolk State (12/31)	0-0-0	X	0-2-0	DNP-INJ	10-3-3	DNP	24-2-2	2-3-0	5-10-3	6-5-0	10-2-0	10-2-6
#23/RV Arkansas (1/4)	0-0-0	X	0-2-1	DNP-INJ	7-5-2	DNP	29-2-0	3-3-3	13-18-5	10-4-0	2-6-0	12-5-7
at #8/8 Florida (1/7)	0-2-1	X	0-1-1	DNP-INJ	7-2-0	DNP	10-7-0	0-4-2	8-7-0	8-7-1	0-1-0	10-2-1
at Texas (1/11)	DNP	X	12-6-0	DNP-INJ	12-0-2	DNP	10-4-1	6-2-2	7-6-1	7-9-2	4-4-0	16-3-8
#23/23 Georgia (1/15)	0-0-0	X	0-1-1	DNP-INJ	19-7-1	DNP	5-4-0	11-1-1	9-9-3	4-7-0	10-4-3	16-2-7
at Vanderbilt (1/18)	0-0-0	X	3-2-0	DNP-INJ	5-1-3	DNP	17-2-0	2-5-2	16-5-1	16-4-1	0-1-1	16-3-10
#14/14 Miss. State (1/21)	0-0-0	X	2-2-0	DNP-INJ	10-2-2	DNP	23-2-1	10-3-3	3-7-3	9-12-0	2-5-1	9-2-7
at #1/1 Auburn (1/25)	0-0-0	X	1-0-0	DNP-INJ	8-4-1	DNP	10-2-0	7-6-1	4-2-1	6-9-1	1-2-1	14-6-5
#12/12 Kentucky (1/28)	0-0-0	X	7-4-1	DNP-INJ	6-4-1	DNP	15-4-0	6-3-0	19-9-4	4-7-2	3-0-0	13-4-6
#5/6 Florida (2/1)	0-2-3	X	4-5-3	DNP-INJ	16-4-5	DNP	19-5-0	8-8-4	DNP-ILL	10-8-0	7-3-0	DNP-INJ
#15/16 Missouri (2/5)	0-0-0	X	0-1-0	DNP-INJ	10-4-3	DNP	10-6-1	7-2-1	21-10-5	12-6-1	4-4-2	21-3-8
at RV/ Oklahoma (2/8)	0-1-1	X	5-1-0	DNP-INJ	5-6-1	DNP	21-5-2	2-2-2	8-4-3	8-3-0	4-6-0	17-4-9
at #15/18 Kentucky (2/11)	DNP	X	0-0-0	DNP-INJ	8-5-3	DNP	10-6-1	0-3-0	16-9-1	8-4-0	5-3-0	17-1-6
Vanderbilt (2/15)	0-1-0	X	3-0-0	DNP-INJ	9-4-3	DNP	21-8-1	9-6-0	10-2-3	6-6-1	1-1-0	22-0-8
at #7/7 Texas A&M (2/22)	DNP	X	2-1-0	DNP-INJ	14-3-3	DNP	30-5-0	4-5-3	5-3-2	4-7-0	2-2-0	16-2-7
at LSU (2/25)	0-1-0	Х	0-1-1	DNP-INJ	5-2-1	DNP	14-9-0	9-8-1	4-7-3	15-7-0	1-2-0	17-0-3
#6/6 Alabama (3/1)	0-0-0	X	6-0-1	DNP-INJ	18-3-1	DNP	18-4-2	11-6-2	3-5-3	5-9-0	3-2-0	15-1-4
at RV/RV Ole Miss (3/5) South Carolina (3/8)	0-2-1	X	7-2-2	DNP-INJ	17-3-1	DNP	15-4-0	7-4-2	9-3-2	13-7-0	0-2-0	8-4-15

# HIGHS & LOWS

Individual Category	Tennessee	Opponent
Points	30 by Chaz Lanier at Texas A&M (2/22/25)	30 by Money Williams vs. Montana (11/13/24)
Points in a Half	25 (1H) by Chaz Lanier vs. Baylor in Nassau (11/22/24)	22 (2H) by Tamar Bates vs. Missouri (2/5/25)
Field Goals Made	11 by Igor Miličić Jr., vs. Autin Peay (11/17/24)	11 by Tre Johnson at Texas (1/11/25)
Field Goals Made in a Half	9 (1H) by Chaz Lanier vs. Baylor in Nassau (11/22/24)	8 (2H) by Jaemyn Brakefield at Ole Miss (3/5/25)
Field Goals Attempted	23 by Chaz Lanier vs. Virginia in Nassau (11/21/24)	20 by Johni Broome at Auburn (1/25/25)
Field-Goal Percentage (min. 5 made)	100.0 (7-7) Felix Okpara at Vanderbilt (1/18/25)	100.0 (5-5) by Koby Brea vs. Kentucky (1/28/25)
all with 5+ makes listed	100.0 (6-6) Felix Okpara at LSU (2/25/25)	
7.D.: L. M. L.	100.0 (5-5) by Jahmai Mashack vs. Georgia (1/15/25)	C.
3-Pointers Made	8 by Chaz Lanier at Texas A&M (2/22/25)	6 by Jason Edwards vs. Vanderbilt (2/15/25)
3-Pointers Attempted	16 by Chaz Lanier vs. Norfolk State (12/31/24)	12 by Reyne Smith at Louisville (11/9/24)
	100.0 (1.0) - 7.1 -	12 by Josh Hubbard vs. Mississippi State (1/21/25)
3-Point Percentage (min. 2 made)	100.0 (4-4) by Zakai Zeigler vs. Missouri (2/5/25)	100.0 (3-3) by Koby Brea vs. Kentucky (1/28/25)
Free Throws Made	10 by Zakai Zeigler at Texas A&M (2/22/25)	10 by Money Williams vs. Montana (11/13/24)
		10 by Kasparas Jakučionis at Illinois (12/14/24)
	101 7 1 7 7 1 1 7 7 1 1 1 7 7 1 1 1 1 1	10 by Wade Taylor IV at Texas A&M (2/22/25)
Free Throws Attempted	12 by Zakai Zeigler at Texas A&M (2/22/25)	14 by Kasparas Jakučionis at Illinois (12/14/24)
Free-Throw Percentage (min. 3 made)	100.0 (7-7) by Zakai Zeigler vs. Gardner-Webb (11/4/24)	100.0 (7-7) by Chad Baker-Mazara (1/25/25)
	9 100.0 (7-7) by Zakai Zeigler vs. Missouri (2/5/25)	
Total Rebounds	18 by Igor Miličić Jr., vs. Arkansas (1/4/25)	15 by Rueben Chinyelu at Florida (1/7/25)
		15 by Amari Williams vs. Kentucky (1/28/25)
Offensive Rebounds	7 by Igor Miličić Jr., vs. Georgia (1/15/25)	8 by Johni Broome at Auburn (1/25/25)
Defensive Rebounds	12 by Igor Miličić Jr., vs. Arkansas (1/4/25)	13 by Amari Williams vs. Kentucky (1/28/25)
Assists	15 by Zakai Zeigler vs. Middle Tennessee (12/23/24)	9 by Wade Taylor IV at Texas A&M (2/22/25)
Blocks	5 by Cade Phillips vs. Norfolk State (12/31/24)	4 by Johni Broome at Auburn (1/25/25)
Steals	6 by Zakai Zeigler vs. Georgia (1/15/25)	6 by Chucky Hepburn at Louisville (11/9/24)
Turnovers	11 by Zakai Zeigler at Louisville (11/9/24)	7 by Kasparas Jakučionis at Illinois (12/14/24)
Minutes Played	39:14 by Zakai Zeigler at Auburn (1/25/25)	37:18 by Kasparas Jakučionis at Illinois (12/14/24)
Dunks	5 by Felix Okpara vs. Austin Peay (11/17/24)	2 by Chris Bell vs. Syracuse (12/3/24)
	5 by Felix Okpara at Vanderbilt (1/18/25)	2 by Alijah Martin at Florida (1/7/25)
		2 by Otega Oweh vs. Kentucky (1/28/25)
		2 by Otega Oweh at Kentucky (2/11/25)
Team Category	Tennessee	Opponent
Points	103 vs. Austin Peay (11/17/24)	81 vs. Missouri (2/5/25)
Low	43 at Florida (1/7/25)	35 vs. UT Martin (11/27/24)
Points in a Half	57 (2H) vs. Missouri (2/5/25)	48 (2H) vs. Kentucky (1/28/25)
Low	15 (1H) at Florida (1/7/25)	15 x2; (2H) vs. UT Martin (11/27/24) and (1H) vs. Western Carolina (12/17/24)
Field Goals Made	37 vs. Austin Peay (11/17/24)	31 at Ole Miss (3/5/25)
Low	12 at Florida (1/7/25)	12 vs. UT Martin (11/27/24)
Field Goals Made in a Half	19 x3; last (2H) vs. Syracuse (12/3/24)	18 at Ole Miss (3/5/25)
Low	4 (1H) at Florida (1/7/25)	4 (2H) vs. UT Martin (11/27/24)
Field Goals Attempted	72 vs. Kentucky (1/28/25)	68 x2; at Florida (1/7/25) and at Ole Miss (3/5/25)
Low	46 vs. Baylor in Nassau (11/22/24)	49 vs. Virginia in Nassau (11/21/24)
Field-Goal Percentage	63.8 (37-58) vs. Austin Peay (11/17/24)	50.0 x2; (25-50) vs. Kentucky (1/28/25) and (26-52) at Kentucky (2/11/25)
Low	21.4 (12-56) at Florida (1/7/25)	21.9 (14-64) vs. Western Carolina (12/17/24)
3-Pointers Made	13 at Texas A&M (2/22/25)	12 x4; last vs. Vanderbilt (2/15/25)
Low	4 x2; at Florida (1/7/25) and at Auburn (1/25/25)	2 vs. Norfolk State (12/31/24)
3-Pointers Attempted	45 vs. Kentucky (1/28/25)	39 x2; last vs. Western Carolina (12/17/24)
Low	14 vs. Austin Peay (11/17/24)	13 vs. Norfolk State (12/31/24)
3-Point Percentage	66.7 (10-15) vs. Missouri (2/5/25)	50.0 x2; (12-24) vs. Kentucky (1/28/25) and (12-24) at Kentucky (2/11/25)
Low	13.8 (4-29) at Florida (1/7/25)	14.8 (4-27) vs. Florida (2/1/25)
Free Throws Made	24 vs. Austin Peay (11/17/24)	30 at Illinois (12/14/24)
Low	5 vs. Virginia in Nassau (11/21/24)	2 vs. Western Carolina (12/17/24)
Free Throws Attempted	33 vs. Austin Peay (11/17/24)	36 at Illinois (12/14/24)
Low	10 3x; last vs. Georgia (1/15/25)	4 vs. Western Carolina (12/17/24)
Free-Throw Percentage	100.0 (10-10) vs. Georgia (1/15/25)	100.0 x2; (13-13) at Louisville (11/9/24) and (12-12) at Oklahoma (2/8/25)
Low	50.0 (5-10) vs. Virginia in Nassau (11/21/24)	46.2 (6-13) vs. Arkansas (1/4/25)
Total Rebounds	51 vs. Arkansas (1/4/25)	56 at Florida (1/7/25)
Low	25 at Vanderbilt (1/18/25)	17 vs. Montana (11/13/24)
Offensive Rebounds	24 vs. Arkansas (1/4/25)	19 at Florida (1/7/25)
Low	4 vs. Vanderbilt (2/15/25)	3 at Kentucky (2/11/25)
Defensive Rebounds	34 vs. Western Carolina (12/17/24)	37 at Florida (1/7/25)
Low	17 x2; vs. Georgia (1/15/25) and at Vanderbilt (1/18/25)	13 x3; last at Texas (1/11/25)
Assists	24 vs. Montana (11/13/24)	14 x2; at Florida (1/7/25) and vs. Kentucky (1/28/25)
Low	6 x2; at Illinois (12/14/24) and at Florida (1/7/25)	5 x2; vs. Middle Tennessee (12/23/24) and vs. Florida (2/1/25)
Blocks	10 vs. Austin Peay (11/17/24)	10 vs. Arkansas (1/4/25)
Low	1 vs. Arkansas (1/4/25)	0 x5; last at Ole Miss (3/5/25)
Steals	17 vs. Western Carolina (12/17/24)	12 at Louisville (11/9/24)
Low	1 vs. Vanderbilt (2/15/25)	0 vs. Virginia in Nassau (11/21/24)
Turnovers	20 at Louisville (11/9/24)	23 vs. Western Carolina (12/17/24)
Low	5 x2; vs. Kentucky (1/28/25) and vs. Vanderbilt (2/15/25)	5 x2; at Texas (1/11/25) and at Ole Miss (3/5/25)
Fouls	24 at Illinois (12/14/24)	25 vs. Austin Peay (11/17/24)
Low	8 x2; vs. UT Martin (11/27/24) and vs. Western Carolina (12/17/24)	12 vs. Miami in New York City (12/10/24)
Dunks	8 x4; last vs. Georgia (1/15/25)	4 vs. Kentucky (1/28/25)
Low	1 x2; vs. Mississippi State (1/21/25) and vs. Alabama (3/1/25)	0 x8; last vs. Georgia (1/15/25)
	, Hississippi state (1/21/25) and vs. Alabania (3/1/25)	5 A5, 145t 45. Georgia (1/15/25)

### **BOX SCORES** NСДД NO. Name 7 Igor Milicis Jr. 34 Felix Okpara 2 Chaz Lanier 5 Zakai Zeigler 15 Jahmai Masha. 11 Jordan Gainey 12 Cade Phillips 3 J.P. Estrella 3 Cameron Carr Bishop Boswell Shooling By Period 1\*F F0% 11:27 40.7% 3PTN 2-11 18:2% FT% 8-10 80% 2\*d F0% 13:28 46.4% 3PTN 4:12 33:3% FT% 2-5 40% GM F0% 24:55 45:5% 3PT% 6:23 26:1% FT% 10:15 66:7% Dead Bill Rebounds:4,1 Shooting By Period 1st FG% 16-27 59.3% 3PT% 48 50.0% FT% 45 50.0% 2pt FG% 14-26 53.8% 3PT% 6-11 54.5% 3PT% 3-6 50% 3PT% 10-19 52.6% 3PT% 10-19 52.6% 3PT% 10-19 52.6% 56.6% 3PT% 10-19 52.6% 56.6 Shooling By Period 1<sup>st</sup> FO% 10-29 34.5%, 3PT% 4-15 28.7%, FT% 7-9 77.8%, 2<sup>st</sup> FO% 8-23 34.8%, 3PT% 3-10 30.0%, FT% 7-10 70%, QM FO% 18-52 34.6%, 3PT% 7-25 28.0%, FT% 14-19 73.7%, Dead Ball Rebounds: 4, 6 NO. Name Shooling By Period 1st FG% 12:21 57.1%. 3PT% 4:9 44.4%. FT% 12:14 85.7%. 2nd FG% 19:30 63.3%. 3PT% 5:12 41.7%. FT% 9:11 81.8%. GM FG% 31:51 60.8%. 3PT% 9:21 42.9%. FF% 9:12 58.0%. Dead Ball Rebounds 4.0 NO. Name 7 Igor Miscic Jr. 34 Felix Okpara 5 Zakai Zeigler 15 Jahmai Masha 11 Jordan Gainey 13 J.P. Estrella 12 Cade Phillips 43 Cameron Carr 3 Bishop Bosswel Shooling By Period 1st FGW 15:31 48.4%, 3PT% 5:14 35.7%, FFW 9:10 90%, 3PT% 3-9 33.3%, FFW 7:11 63.6%, GM FGW 8:25 55 90.9%, 3PT% 8:23 34.6%, FFW 16:21 76.2%, Deat Relieberaries 1. NO. Name O James Scott 25 Aboubacar Tracre 1 J Vonne Hadley 5 Terrence Edwards. 24 Chucky Hepburn 7 Kasean Pryor 6 Reyne Smith 93 Noath Waterman 3 Koren Johnson Water Jester Shooting By Period 1st F0% 8-33 24.2% S9T% 5-23 21.7% F7% 5-5 100% 3PT% 5-16 31.3% F7% 8-8 100% 0M F0% 16-60 26.7% 3PT% 10-39 25.6% F7% 13-13 100.0% Dead Ball Rebounds: 2,0 NO. Name 7 Igor Milicic Jr. 34 Fetix Okpara 2 Chaz Lanier 5 Zakai Zeigler 15 Jahmai Masha 11 Jordan Gainey 12 Cade Philips 43 Cameron Carr | MONY | TENN | Points from | MONT | TENN | Points from | MONT | TENN | Points from | MONT | TENN | Point of the first from | MONT | TENN | Point of the first from | MONT | TENN | Point of the first from | Tenn | Game Time: 9:30 PM Game Duration: 1:53 Attendance: 2,119 Austin Peay State NCAA VCAA Virginia - 42 Shooting By Period 1# FGW 7-24 22.2% 5PT% 2-10 20.0% FT% 5-7 71.4% 2\*\*d FG% 7-25 28.0% 3PT% 4-10 40.0% FT% 3-4 75% GM FGW 14-49 28.6% 3PT% 6-20 30.0% FT% 8-11 72.7% Date Fig. 8-11 72.7% NO. Name 7 Igor Milcic Jr. 34 Felix Okpara 2 Chaz Larrier 5 Zakai Zeigler 15 Jahmai Mashack 12 Cade Phillips 11 Jordan Gainey 8 Darlinstone Dubar 3 Bishop Bos well eam . Name Sai Witt Shooling By Period 1<sup>M</sup> FG% 17:33 51:5% 3PT% 10:22 45:5% FT% 3-4 75% 2<sup>nd</sup> FG% 7:13 53:8% 3PT% 2-5 40.0% FT% 14:48 77:8% GM FG% 24:46 52:2% SPT% 12:27 44.4% FT% 17:22 77:3% | New York NO. Name 7 Igor Milcie Jr. 34 Felix Okpara 2 Chaz Lanier 5 Zakal Zeigler 5 Jahmal Masha. 11 Jordan Gainey 12 Cade Philips 13 Cameron Carr 1 Bishop Boswell 1 Campbell Duncar 3 Grant Hurst Gade\*\* \$\text{shooting By Period}\$ \$14\text{ FO%}, 9.30 30.0%\$ \$\text{ \$97\text{ \$8\$} 4.12 33.3%\$\$ \$FF\text{ \$0.2 07\$} \$0.2\text{ \$103\text{ \$8\$} 44.4\text{ \$9\$}\$ \$0.3\text{ \$97\text{ \$103\text{ \$8\$} 44.4\text{ \$9\$}\$} \$0.7\text{ \$103\text{ \$8\$} 44.4\text{ \$9\$}\$ \$0.7\text{ \$97\text{ \$103\text{ \$8\$} 63.5\text{ \$97\text{ \$9\$}\$}\$ \$0.7\text{ \$97\text{ \$9\$} 5.3\text{ \$0.5\text{ \$9\$}\$}\$ \$0.7\text{ \$97\text{ \$9\$} 5.10 50.0\text{ \$9\$}\$ \$0.6\text{ \$103\text{ \$103\text{ \$103\text{ \$9\$} 44.4\text{ \$9\$}\$}\$ \$0.7\text{ \$9\$} 5.3\text{ \$0.5\text{ \$103\text{ Shooling By Period 1st FG% 9-29 31.0%. 9FT% 2-10 20.0%. FT% 0-0 00. 2nd FG% 16-30 53.3%. 9FT% 4-12 33.3%. FT% 6-8 75%. GM FG% 25-59 42.4%. 9FT% 6-8 75%. Data Ball Rebounds: 2-0. Shooting By Period 1<sup>st</sup> F0% 19-27 70.4% 3PT% 2-4 50.0% FT% 12-15 80% 2<sup>st</sup> F0% 18-31 50.1% 3PT% 3-10 30.0% FT% 12-16 66.7% GM F0% 37-66 62.8% 3PT% 5-14 30.7% FT% 2-4-33 72.7% Dead Ball Rebounds 2,0 NO. Name 7 Igor Milicio Jr. 34 Felix Okpara 2 Chaz Lanier 5 Zakai Zeigler 15 Jahmai Mazhack 11 Jordan Gainey 12 Cade Philips 12 Cade Philips 3 Bishop Boswell 23 Grant Hurst NO. Name 15 Norchad Omier 17 Josh Ojjanwuna 2 Jayden Nunn 3 Jeremy Rosch 7 V.J. Edgecombe 32 Jalen Celestine 1 Robert Wright | Points from UT BU | Period by Period Scoring | Turnovers | 13 | 20 | 1st | 2nd | TOT | Paint | 24 | 34 | UT | 47 | 30 | 77 | Fast Breaks | 2 | 0 | Bench | 30 | 7 | Game Time: 4:01 PM Game Duration: 1:47 Attendance: 17,014 Game Time: 7:31 PM Game Duration: 2:02 Attendance: 21,670 Official Basketball Box Score - Final Miami (FL) at Tennessee 21024 Madison Square Garden, New Yor VC44 | Shooling By Period | 14.25 | 56.05 | 371% | 4.9 | 44.4% | FF% | 371% | 4.9 | 44.4% | FF% | 3.10 | 30% | 2<sup>nd</sup> FG% | 12.28 | 42.9% | 371% | 2.10 | 20.0% | FF% | 2.10 | 20.0% | FF% | 3.11 | 81.9% | 3.11 | 81.9% | 3.11 | 81.9% | 3.11 | 81.9% | 3.11 | 81.9% | 3.11 | 81.9% | 3.11 | 81.9% | 3.11 | 81.9% | 3.11 | 81.9% | 3.11 | 81.9% | 3.11 | 81.9% | 3.11 | 81.9% | 3.11 | 81.9% | 3.11 | 81.9% | 3.11 | 81.9% | 3.11 | 81.9% | 3.11 | 81.9% | 3.11 | 81.9% | 3.11 | 81.9% | 3.11 | 81.9% | 3.11 | 81.9% | 3.11 | 81.9% | 3.11 | 81.9% | 3.11 | 81.9% | 3.11 | 81.9% | 3.11 | 81.9% | 3.11 | 81.9% | 3.11 | 81.9% | 3.11 | 81.9% | 3.11 | 81.9% | 3.11 | 81.9% | 3.11 | 81.9% | 3.11 | 81.9% | 3.11 | 81.9% | 3.11 | 81.9% | 3.11 | 81.9% | 3.11 | 81.9% | 3.11 | 81.9% | 3.11 | 81.9% | 3.11 | 81.9% | 3.11 | 81.9% | 3.11 | 81.9% | 3.11 | 81.9% | 3.11 | 81.9% | 3.11 | 81.9% | 3.11 | 81.9% | 3.11 | 81.9% | 3.11 | 81.9% | 3.11 | 81.9% | 3.11 | 81.9% | 3.11 | 81.9% | 3.11 | 81.9% | 3.11 | 81.9% | 3.11 | 81.9% | 3.11 | 81.9% | 3.11 | 81.9% | 3.11 | 81.9% | 3.11 | 81.9% | 3.11 | 81.9% | 3.11 | 81.9% | 3.11 | 81.9% | 3.11 | 81.9% | 3.11 | 81.9% | 3.11 | 81.9% | 3.11 | 81.9% | 3.11 | 81.9% | 3.11 | 81.9% | 3.11 | 81.9% | 3.11 | 81.9% | 3.11 | 81.9% | 3.11 | 81.9% | 3.11 | 81.9% | 3.11 | 81.9% | 3.11 | 81.9% | 3.11 | 81.9% | 3.11 | 81.9% | 3.11 | 81.9% | 3.11 | 81.9% | 3.11 | 81.9% | 3.11 | 81.9% | 3.11 | 81.9% | 3.11 | 81.9% | 3.11 | 81.9% | 3.11 | 81.9% | 3.11 | 81.9% | 3.11 | 81.9% | 3.11 | 81.9% | 3.11 | 81.9% | 3.11 | 81.9% | 3.11 | 81.9% | 3.11 | 81.9% | 3.11 | 81.9% | 3.11 | 81.9% | 3.11 | 81.9% | 3.11 | 81.9% | 3.11 | 81.9% | 3.11 | 81.9% | 3.11 | 81.9% | 3.11 | 81.9% | 3.11 | 81.9% | 3.11 | 81.9% | 3.11 | 81.9% | 3.11 | 81.9% | 3.11 | 81.9% | 3.11 | 81.9% | 3.11 | 81.9% | 3.11 | 81.9% | 3.11 | 81.9% | 3.11 | 81.9% | 3.11 | 81.9% | 3.11 | 81.9% | 3.11 | 81.9% | 3.11 | 81.9% | 3.11 | 81.9% | 3.11 | 81.9% | 3.11 | 81.9% | 3.11 | 81.9% | 3.11 | 81.9% | 3.11 | 81.9% | 3.11 | 81.9% | 3.11 | 81.9% | 3.11 | 81.9% | 3.11 | 81.9% | 3.11 | 81.9% | 3.1 NO. Name 7 Vladmer Salaridze 94 Lamine Niang 11 Tarence Guinyard 4 Afan Trika 6 Matja Žužić 10 Josus Grallon 11 AJ Hopkins 15 Carlos Cortijo 25 Stefano Faloppa 35 Filip Radsković 0 Andrija Bukumirović Miami (FL) - 6 Shooding By Period 1<sup>st</sup> FGN 927 33.3% 3PTN 6-18 33.3% FTN 1-2 957 3PTN 2-15 13.3% FTN 58 62.5% 3PTN 8-3 32.5% 3PTN 8-33 32.2% FFN 6-10 60.0% Dad Ball Ribbonris: 0,0 NO. Name 1 Donnie Freeman 4 Chris Bell 44 Eddie Lampkin 3 Lucas Taylor 5 Jaquan Carlos 5 Jaquan Carlos 6 Elijah Moore 10 Naheem McLeod 13 Jyare Davis 6 Petar Majstorovic 0 Kyle Guffe, Jr. 11 Chance Westry Team NO. Name 2 Brandon Johnson 1 Lynn Kidd 11 A.J. Staton-McCray 23 Austin Swartz 24 Nijel Pack 3 Jalii Bethea 0 Matthew Cleveland 10 Paul Djobet 9 Divine Ugordukwu 5 Jalen Blackmon 4 Isaiah Johnson-Arigi Team NO. Name 7 Igor Milcic Jr. 34 Felix Okpara 2 Chaz Lanier 5 Zakai Zegler 5 Jahmai Machack 11 Jordan Gainey 12 Cade Philips 8 Darlinstone Dubar 3 Grant Hurst NO. Name 7 Igor Milci Jr. 34 Felix Okpara 2 Char Lanier 5 Jakna Zielger 15 Jahmal Mashack 11 Jordan Gliney 12 Cade Philips 10 Darlinstone Dubar 1 Bishop Boswell 1 Campbell Duncan 1 Grant Hurst Gavin Paul Shooting By Period 1st FO% 12-30 40.0% 3PT% 6-22 27.3% FT% 5-6 83.3% 204 FO% 18-33 54.5% 3PT% 4-15 22.7% FT% 3-4 75% GM FO% 30-63 47.6% GM FO% 30-63 47.6% FT% 6-10 80.0% Dead Ball Rebounds 1.0 Shooting By Period 1\*\* FG% 16-34 47.1% 3PT% 215 13.3% FT% 11-13 84.6% 2nd FG% 19-31 61.9% 3PT% 8-14 57.1% FT% 5-11 45.5% GM FG% 35-65 53.8% 3PT% 10-29 34.5% FT% 16-24 68.7% Shooling By Period 1<sup>st</sup> FG% 13:31 41:9% 3PT% 7:17 41:2% FT% 55 100:32 2d FG% 12:21 57:5% 2d FG% 12:21 57:5% 3d FG% 13:35 42:1% 3d FG% 25:42 48:1% 3d FG% 25:4 | Points from | CUSE | TENN | Period by Period Scoring | Turnovers | 10 | 19 | 1st | 2nd | TOT | Paint | 28 | 44 | Second Chance | 7 | 16 | CUSE | 35 | 35 | 70 | Fast Breaks | 12 | 13 | Bench | 35 | 32 | TENN | 45 | 51 | 96 | Official Basketball Box Score - Final Western Carolina at Tennessee 12/17/24 Food City Center, Knorvilla, Tennessee 2024-2025 Men's Basketball NO. Name 7 Igor Milicio Jr. 34 Felix Okpara 2 Chaz Lanier 5 Zskai Zeigler 5 Jahmai Mashao 1 Jordan Gainey Cade Philips Darlinstone Dube Bishop Per Shooting By Period 1st FG% 6-28 21.4% 3PT% 2-10 20.0% FF% 17-24 70.8% 2nd FG% 14-34 41.2% 3PT% 4-14 28.6% FF% 3-4 75% GM FG% 20-62 32.3% 3PT% 6-24 25.0% FF% 20-28 71.4% Dead Ball Rebearder, 7.0 NO. Name 22 Kamari Lands 44 Essam Mostati 2 Jlynn Counter 3 Jestin Porter 4 Justin Bufford 10 Torey Alston 13 Chris Loofe 24 Camryn Westo 11 Tre Green Shooting By Period 14 FG% 15-31 48-4% 3PT% 4-13 30.8% FT% 4-5 30.8% 5FT% 4-6 80.6% 3PT% 4-14 28-6% FT% 8-9 88-9% GM FG% 32-89 48-4% SPT% 8-27 22-0% FT% 12-14 85-7% Duel Ball Rebounder, 20 Shooting By Period 1<sup>81</sup> FG% 6-25 24.0% 3PT% 1-1-22 8-1% FT% 17-22 8-1% 2<sup>94</sup> FG% 9-26 34.6% 3PT% 9-26 34.6% 3PT% 13-15 86.7% GM FG% 15-51 22.4% 3PT% 4-23 17.4% FT% 30-36 83.3% Data Fill References 5.1 NO. Name 7 Igor Milcic Jr. 34 Felix Okpara 2 Chaz Lanier 5 Zakal Zeigler 15 Jahmai Mashack 12 Cade Philips 8 Darlinstone Duba 11 Jordan Gainey 3 Bishop Boswell 23 Grant Hurst 21 Campbell Duncar Shooting By Period 1<sup>st</sup> FG/s. 11:27 40.7% 3PTN. 5:11 45.5% FF/s. 7:11 63.6% 2<sup>nd</sup> FG/s. 16:29 55.2% 3PTN. 5:11 45.5% FF/s. 11:22 91.7% GM FG/s. 27:56 48.2% 3PTN. 10:22 45.5% FF/s. 18:23 78.3% Dead Ball Rabounds: 3.0 FT Rebounds Found | FT | Rebounds | NO. Name 7 Igor Milicic Jr. 34 Feix Okpara 2 Chaz Lanier 5 Zakai Zeigler 15 Jahmai Masha: 11 Jordan Gainey 12 Cade Philips 8 Darinstone Dub Morez Johns Carey Booth

# **BOX SCORES**

NCAA				N	orfolk S	State by Cent	at Te	nness					Game Time: 3:01 PM Game Duration: 1:54 Attendance: 19,616	NCA
	_										Officials: To	erry Oglesby, Olan	dis Poole, Brian Dorsey	
Norfolk State - 52	Re			ET	Rabour	vle	Foule				Blocke	Shootin	a By Period	Arkansas
NO. Name	Min	M-A	M-A	M-A	OR DR	TOT	PF FD	TP A	s to	ST	BS BA	1 <sup>st</sup> FG%	12:30 40:0%	NO. No
		3-7	0-2	1-2	1 2					0	1 0 -7	3PT%	1-7 14.3%	3 Ad
9 Jalen Myers I														9 Jo
														11 Ka
		8-16	2-3							0	0 4 -13	3P1% FT%	3.4 75%	
11 Jaylani Darden	19:46	1-3	0-1	0-0		4	4 0	2		0	0 1 -7			
					1 5	6	2 1		1 1			3PT%	2-13 15.4%	24 Bil
									2					4 Tr
									1 1			Dead E	fall Rebounds: 3, 2	44 Zv
Team	00.47	0.0	0.0				0 0		2	0	0 0 1			
Totals		22-59	2-13	6-8	13 20	33	19 11		3 13	2	4 8 -15			Totals
									Tech	nical	Fouls::NONE			
Tennessee - 67	Re													Tennesse
	March   Marc													
NO. Name							PF F				BS BA			
7 Igor Milicio Jr.														34 Fe
34 Felix Okpara C						5								2 Ch
15 Jahmai Mashack C	3 16:53	1-2	0-0	0-0	2 1	3		1 2	0 1	1	1 1 14			
12 Cade Phillips			0-0					10				GM FG%	23.54 42.6%	
	27:41		0-4						3 0			3PT%		
8 Darlinstone Dubar							1 (							
	02:46	0-0	0-0	0-0			1 (			0	0 0 0	Dead E	fall Rebounds: 2, 2	
		22 54	0.21	12 16						7	0 4 145			Totals
Totals		20.04	0.91	13-16	10 21	31		9 07				!		
HODE	TEN								reun	iicai	rouisNOIVE	-		
	Chart Larger   Clip7x4   518   6x8   52   0 2   2   1   1   64   2   0   2   1   0   15   0													
Marries   Marr														
Mone														
March   Marc														
### Abid State 10    March   State 10   File   Property   Control   Control   Property   The State   The State   Control   Property   The State   T														
Time with Lead 00.00	Nortice State of Temperature													
	March   19													
Column   C														
Column   C														
	Section   Property													
Tennessee - 74	Northe State of Tennessee													
	Standard   Fig. 20													
	Name													
0. Name   Mary														
Column														
	And State 1 2													
	Christian trips													
	0 Christian log			6 Sc										
	Statistical Content   Terminal Process   Terminal Proces													
Note   1														
Nortice   1971   Property   1972														
Team	## Allers - 19   Name													
	Notice   19th													
Team Totals	Section   Property													
Team		25-56 cord: 11	10-23	14-2	3 4	4 41	16	0 7 74	0 0 3 16 15 Techi	0 2 nical	4 4 4 Fouls::NONE	FT% Dead E	14-20 70.0% Sall Rebounds: 6, 0	2 De 25 Ju 13 Dy Team Totals
Team Totals  Texas - 70  NO. Name	Re	25-56 cord: 11 FG M-A	10-23 -5 (0-3) 3P M-A	14-2 FT M-A	3 4 0 17 2 Rebor	1 7 4 41 unds	Foul	0 7 74	0 0 3 16 15 Techi	0 2 nical	4 4 4 Fouls: NONE	FT% Dead E Shootin 1st FG%	14-20 70.0% fall Rebounds: 6, 0	2 De 25 Ju 13 Dy Team Totals
Team Totals  Texas - 70  NO. Name	Re	25-56 cord: 11 FG M-A	10-23 -5 (0-3) 3P M-A	14-2 FT M-A	3 4 0 17 2 Rebor	1 7 4 41 unds	Foul PF F	0 7 74 8 TP	0 0 3 16 15 Techi	0 2 nical	4 4 4 Fouls: NONE Blocks BS BA +/-	Shootin 1st FG% 3PT%	14-20 70.0% Sall Rebounds: 6, 0 g By Period 12-30 40.0% 4-13 30.8%	2 De 25 Ju 13 Dy Team Totals
Team Totals  Texas - 70  NO. Name  5 Kadin Shedrick 1 6 Arthur Kaluma 1	Min F 31:59 F 30:57	25-56 cord: 11 FG MA 1-3 1-5	10-23 I-5 (0-3) ISP M-A 0-0 0-3	14-2 FT M-A 2-2 2-2	3 4 0 17 2 Rebot on on on 7 0 2 4	unds	Foul	0 7 74 8 TP	0 0 3 16 15 Techi	0 2 nical ST 0 1	4 4 4 4 Fouls: NONE  Blocks BS BA * 1 1 -1 2 0 7	Shootin 1st PG% 3PT% FT%	14-20 70.0% sall Rebounds: 6, 0 g By Period 12-30 40.0% 4-13 30.8% 3-4 75%	2 De 25 Ju 13 Dy Team Totals
Team Totals  Texas - 70  NO. Name  5 Kadin Shedrick 6 Arthur Kaluma 0 Jordan Pope 0 Jordan Pope	Min F 31:59 F 30:57 G 31:52	25-56 cord: 11 FG BA 1-3 1-5 7-14	10-23 3P M-A 0-0 0-3 2-7	FT M-A 2-2 2-2 1-2	Rebor OR DR 7 0 2 4 0 1	unds 1 TOT 7 6	Foul PF F 4 4 4 1 3 4 1	0 7 74 8 TP 1 4 1 4	0 0 3 16 15 Techi	o st	Blocks BS BA +/- 1 1 -1 2 0 7 0 1 -6	Shootin 1st FG% 3PT% FT% 2nd FG%	14-20 70.0% sall Rebounds: 6, 0 g By Period 12-30 40.0% 4-13 30.8% 3-4 75% 14-32 43.8%	2 De 25 Ju 13 Dy Team Totals  Tennesse  NO. No. 7 Igr 34 Fe 2 CF
Team Totals  Texas - 70  NO. Name  5 Kadin Shedrick 6 Arthur Kaluma 0 Jordan Pope 12 Trannon Mark	Min F 31:59 F 30:57 G 31:52 G 24:52	25-56 cord: 11 FG BA 1-3 1-5 7-14 4-11	10-23 3P M-A 0-0 0-3 2-7 1-3	14-2 FT M-A 2-2 2-2 1-2 1-1	Rebor OR DR 7 0 2 4 0 1 0 0	unds 1 TOT 7 6 1	Foul PF F 4 4 1 3 4 1 1 1	0 7 74 8 TP 1 4 1 4 17 10	0 0 3 16 15 Techi	0 2 st 0 1 1 2	Blocks BS BA +/- 1 1 -1 2 0 7 0 1 -6 0 0 -4	Shootin 1st FG% 3PT% FT% 2nd FG% 3PT%	14-20 70.0% sall Rebounds: 6, 0 g By Period 12-30 40.0% 4-13 30.8% 3-4 75% 14-32 43.8% 3-12 25.0%	2 De 25 Ju 13 Dy Team Totals NO. No 7 lg: 34 Fe 2 Ct 5 Za
Team Totals Teas-70  NO. Name 5 Kadin Shedrick 6 Arthur Kaluma 0 Jordan Pope 12 Trannon Mark 20 Te Johnson C20 Te Johnson	Min F 31:59 F 30:57 G 31:52 G 24:52 G 35:36	25-56 cord: 11 FG BA 1-3 1-5 7-14 4-11 11-17	10-23 3P M-A 0-0 0-3 2-7 1-3 4-8	14-2 FT M-A 2-2 2-2 1-2 1-1 0-0	Rebor OR DR 7 0 2 4 0 1 0 0 0 3	unds 1 TOT 7 6 1 0 3	Foul PF F 4 4 4 1 3 4 1 1 1 1 1 1 1 1 1 1 1 1 1 1	0 7 74 8 TP 1 4 1 4 1 17 10 1 26	0 0 0 3 16 15 Techi	0 ST 0 1 1 2 0	Blocks BS BA +/- 1 1 -1 2 0 7 0 1 -6 0 0 -4 1 0 0	Shootin 1st FG% 3PT% FT% 2nd FG% 3PT% FT%	14-20 70.0% sall Rebounds: 6, 0 gg By Period 12-30 40.0% 4-13 30.9% 3-4 75% 14-32 43.8% 3-12 25.0% 8-10 80%	2 De 25 Ju 13 Dy Team Totals  Tennesse  NO. Ne 7 lg: 34 Fe 2 Cr 5 Za 15 Ja
Team Totals  Texas - 70  NO. Name  5 Kadin Shedrick 6 Arthur Kaluma 1 Jordan Pope 12 Tramon Mark 20 Tre Johnson C Julian Larry	Min F 31:59 F 30:57 G 31:52 G 24:52 G 35:36 22:00	25-56 cord: 11 FG M-A 1-3 1-5 7-14 4-11 11-17 2-7	10-23 3P M-A 0-0 0-3 2-7 1-3 4-8 0-2	FT M-A 2-2 2-2 1-2 1-1 0-0 2-2	Rebor OR DR 7 0 2 4 0 1 0 0 0 3 1 1	7 4 41 7 6 1 0 3 2	Foul PF F 4 4 4 1 1 1 1 1 1 1 1 1 1 1 1 1 1 1	0 7 74 8 TP 1 4 1 4 17 10 1 26 6	0 0 0 3 16 15 Techi	0 ST 0 1 1 2 0 2	Blocks BS BA +/- 1 1 -1 2 0 7 0 1 -6 0 0 -4 1 0 0 0 2 -7	Shootin 1st FG% 3PT% FT% 2nd FG% 3PT% FT% GM FG%	14-20 70.0% sall Rebounds: 6, 0  19 By Period 12-30 40.0% 4-13 30.8% 3-4 75% 14-32 43.8% 3-12 25.0% 8-10 80% 26-62 41.9%	2 De 25 Ju 13 Dy Team Totals  Tennessi  NO. No. 7 lg: 34 Fe 2 Ct 5 Za 15 Ja 12 Ca
Tesm Totals  Texas - 70  NO. Name  5 Kadn Shedrick  6 Arthur Kaluma  0 Jordan Pope  (20 Tre-Johnson  1 Julian Larry  2 Jayson Kent	Min F 31:59 F 30:57 G 24:52 G 24:52 G 35:36 22:00 14:43	25-56 cord: 11 FG MA 1-3 1-5 7-14 4-11 11-17 2-7 0-4	10-23 3P M-A 0-0 0-3 2-7 1-3 4-8 0-2 0-2	FT M-A 2-2 2-2 1-2 1-1 0-0 2-2 2-3	Reboo OR DR 7 0 2 4 0 1 0 0 0 3 1 1 0 0	unds 1 TOT 7 6 1 0 3 2	Foul PF F 4 4 4 1 3 4 1 1 1 3 3 1 0 2	0 7 74 S TP 1 1 1 1 1 1 1 1 1 1 1 1 1 1 1 1 1 1	0 0 0 3 3 16 15 Techi  AS TO 0 1 2 1 0 0 0 1 1 0 1 1 4 1 1 1 1 1	0 ST 0 1 1 2 0 2 1	Blocks 88 BA */- 1 1 -1 2 0 7 0 1 -6 0 0 -4 1 0 0 0 2 -7 0 0 -6	Shootin 1st FG% 3PT% FT% 2nd FG% 3PT% FT% GM FG% 3PT%	14-20 70.0%   Sall Rebounds: 6, 0  g By Period 12-30 40.0%   4-13 30.6%   3-4 75%   14-32 43.6%   3-12 25.0%   8-10 80%   25-62 41.5%   7-25 28.0%	2 De 25 Jul 13 Dy Team Totals  Tennesse  NO. No. 7 Igg 34 Fe 2 Ch 5 Za 15 Ja 12 Ca 11 Jo 8 De 8
Team   Totals	Min F 31:59 F 30:57 G 24:52 G 24:52 G 35:36 22:00 14:43	25-56 cord: 11 FG MA 1-3 1-5 7-14 4-11 11-17 2-7 0-4	10-23 3P M-A 0-0 0-3 2-7 1-3 4-8 0-2 0-2	FT M-A 2-2 2-2 1-2 1-1 0-0 2-2 2-3	Reboo or or or 2 4 0 1 0 0 2 4 0 1 0 0 0 3 1 1 0 0 2 1	unds too 7 6 1 0 3 2 0 3	Foul PF F 4 4 4 1 3 4 1 1 1 3 3 1 0 2	0 7 74 8 TP 10 1 4 1 17 10 1 26 6 1 2 1 1	0 0 0 3 3 16 15 Techi	0 ST 0 1 1 2 0 2 1	Blocks 88 BA */- 1 1 -1 2 0 7 0 1 -6 0 0 -4 1 0 0 0 2 -7 0 0 -6	Shootin 1st FG% 3PT% FT% 2st FG% 3PT% FT% GM FG% 3PT% FT%	14-20 70.0%   Sall Rebounds: 6, 0  In Sall Rebounds: 6	2 De 25 Jul 13 Dy Team Totals  Tennesse  NO. No. 7 Igg 34 Fe 2 Ch 5 Za 15 Ja 12 Ca 11 Jo 8 De 8
Team Totals Totals Tetas - 70 Tetas - 70  No. Name  5 Kadin Shedick 1 6 Arbur Kaluma 1 0 Jordan Pope 12 Tramon Mark 20 Tre Johnson 1 Julian Larry 25 Jayson Kerl 21 Zerk Cnyema Team	Min F 31:59 F 30:57 G 31:52 G 24:52 G 35:36 22:00 14:43 08:01	25-56 cord: 11 FG BA 1-3 1-5 7-14 4-11 11-17 2-7 0-4 0-1	10-23 3P M-A 0-0 0-3 2-7 1-3 4-8 0-2 0-2 0-2	FT M-A 2-2 2-2 1-1 0-0 2-2 2-3 1-2	Reboo or or or 0 17 20 0 17 20 0 1 0 0 0 3 1 1 0 0 2 1 2 3	unds i TOT 7 6 1 0 3 2 0 3 5	Foul PF F 4 4 4 1 1 1 1 3 3 1 0 2 3 3 1	0 7 74 8 TP 10 1 26 6 1 2 1 0	0 0 3 16 15 Techi  AS TO 0 1 2 1 0 0 0 1 1 1 4 1 1 1 1 0 0 0	0 2 ST 0 1 1 2 0 2 1 0	Blocks 85 BA 64-1 1 1 -1 2 0 0 1 -6 0 0 0 -6 0 0 0 -3	Shootin 1st FG% 3PT% FT% 2st FG% 3PT% FT% GM FG% 3PT% FT%	14-20 70.0%   Sall Rebounds: 6, 0  In Sall Rebounds: 6	2 Dt 25 Jul 25 Jul 26 Jul 26 Jul 27 J
Team   Totals	Min F 31:59 F 30:57 G 31:52 G 24:52 G 35:36 22:00 14:43 08:01	25-56 cord: 11 FG BA 1-3 1-5 7-14 4-11 11-17 2-7 0-4 0-1	10-23 3P M-A 0-0 0-3 2-7 1-3 4-8 0-2 0-2 0-2	FT M-A 2-2 2-2 1-1 0-0 2-2 2-3 1-2	Reboo or or or 0 17 20 0 17 20 0 1 0 0 0 3 1 1 0 0 2 1 2 3	unds 1 TOT 7 6 1 0 3 2 0 3 5	Foul PF F 4 4 4 1 1 1 1 3 3 1 0 2 3 3 1	0 7 74 8 TP 10 1 26 6 1 2 1 0	0 0 0 3 3 16 15 Techn  AS TO 0 1 1 2 1 0 0 0 1 1 1 1 1 1 1 1 1 1 1 0 0 0 0	0 ST 0 1 1 2 0 2 1 0	Blocks BS BA 4.5 1 1 -1 2 0 7 0 1 -6 0 0 -4 1 1 0 0 0 2 -7 0 0 -6 0 0 -3	Shootin 1st FG% 3PT% FT% 3PT% FT% 3PT% FT% GM FG% 3PT% FT% Dead E	14-20 70.0%   Sall Rebounds: 6, 0  In Sall Rebounds: 6	2 Dt 25 Jul 25 Jul 26 Jul 26 Jul 27 J
Team Totals Teas-70  No. Name S Kadin Shedrick I Arthur Kaluma O Jordan Pope 12 Transon Mak CO Te Johnson I Julian Lany 25 Jayson Kentl Team Totals	Re Min F 31:59 F 30:57 G 31:52 G 24:52 G 35:36 22:00 14:43 08:01	25-56 cord: 11 FG MA 1-3 1-5 7-14 4-11 11-17 2-7 0-4 0-1 26-62	10-23 3P MA 0-0 0-3 2-7 1-3 4-8 0-2 0-2 0-2 0-0	FT M-A 2-2 2-2 1-2 1-1 0-0 2-2 2-3 1-2 11-14	3 4 0 17 20 0R DR 7 0 2 4 0 1 1 0 0 0 3 1 1 1 0 0 2 1 2 3 14 13	1 7 4 41 1 TOT 7 6 1 0 3 2 0 3 5	Foul PF F 4 4 4 1 3 4 1 1 3 3 1 3 3 1 3 1 7 1 1	0 7 74 TP 1 10 1 26 6 6 1 1 0 0 1 0 0 1 0 0 0 0 0 0 0 0 0	0 0 0 3 3 16 15 Techn	0 ST 0 1 1 2 0 2 1 0 7 7 nical	4 4 4 4   4   Fouls: NONE   Blocks   88 BA   66   1 1 1 -1   2 0 7   6   0 0 4   1 0 0 0 2   7   6   0 0 0 3   3   4 4 4 4   4   Fouls: NONE	Shootin 1st FG% 3PT% FT% 3PT% FT% 3PT% FT% GM FG% 3PT% FT% Dead E	14-20 70.0%   Sall Rebounds: 6, 0  In Sall Rebounds: 6	2 Dt 25 Jul 25 Jul 26 Jul 26 Jul 27 J
Team Totals  NO. Name  5 Rada Shedrick  6 Affar Kalluma  1 o Jordan Pope  20 Tre-Johnson  1 Julian Larry  25 Jayson Kert  21 Zerk Ovyema Team Totals  TENN	Be Min F 31:59 F 30:57 G 31:52 G 24:52 G 25:30 14:43 08:01	25-56 cord: 11 FG MA 1-3 1-5 7-14 4-11 11-17 2-7 0-4 0-1 26-62	10-23 3P MA 0-0 0-3 2-7 1-3 4-8 0-2 0-2 0-0 7-25	FT M-A 2-2 2-2 1-2 1-1 0-0 2-2 2-3 1-2 11-14	Rebot on DR	1 7 4 41 41 41 4 41 4 41 4 41 4 41 4 41	Foul PF F 4 4 4 1 3 3 1 1 1 1 3 3 3 1 1 7 1 1	0 7 74 TP 1 10 1 26 6 6 1 1 0 0 1 0 0 1 0 0 0 0 0 0 0 0 0	0 0 0 3 3 16 15 Techn  AS TO 0 1 2 1 1 0 1 1 1 1 1 1 1 1 1 1 1 1 1 1	0 ST 0 1 1 2 0 2 1 0 7 7 inical	4	Shootin 1st FG% 3PT% FT% 3PT% 5PT% 3PT% FT% GM FG% 3PT% FT% Dead E	14-20 70.0%   Sall Rebounds: 6, 0  In Sall Rebounds: 6	2 Dt 25 July 13 Dy Team Totals  Tennesses  NO. No
Team   Totals	Re Min F 31:59 F 30:57 G 31:52 G 35:36 22:00 14:43 08:01 TEXAS 5 (1 <sup>st</sup> 6:1	25-56  25-56  ECOT: 11  FG  MA  1-3  1-5  7-14  4-11  11-17  2-7  0-4  0-1  26-62	10-23 -5 (0-3) 3P MA 0-0 0-3 2-7 1-3 4-8 0-2 0-2 0-0 7-25	FT M-A 2-2 2-2 1-2 1-1 0-0 2-2 2-3 1-2 11-14	Rebool 17 2 4 0 1 1 1 0 0 0 3 1 1 1 0 0 2 1 1 2 3 14 13	unds 1 TOT 7 6 1 0 3 2 0 3 5 5 1 27	Foul PF F 4 4 4 1 3 4 1 1 1 3 3 1 0 1 3 3 1 1 7 1 1	0 7 74 TP 1 10 1 26 6 6 1 1 0 0 1 0 0 1 0 0 0 0 0 0 0 0 0	0 0 0 3 3 16 15 Techn  AS TO 0 1 2 1 1 0 1 1 1 1 1 1 1 1 1 1 1 1 1 1	0 ST 0 1 1 2 0 2 1 0 7 7 inical	4	Shootin 1st FG% 3PT% FT% 3PT% 5PT% 3PT% FT% GM FG% 3PT% FT% Dead E	14-20 70.0%   Sall Rebounds: 6, 0  In Sall Rebounds: 6	2 Dt 25 day 25 d
Team Totals  NO. Name  5 Rada Sedroix 5 Rada Sedroix 6 Anthur Kallman 0 Jodon Pipe 12 Tramon Mark 12 Tramon Mark 12 Julian Larry 22 Jayon Kert 22 Jayon Kert 22 Jayon Kert 22 Jayon Kert 21 Zelf Oppens Team TERM TERM Biggest lead TERM TERM Biggest Scoring Final (**C)  Team Control  TERM TERM TERM TERM TERM TERM TERM TER	Re Min F 31:59 F 30:57 G 31:52 G 35:36 22:00 14:43 08:01 TEXAS 5 (1 <sup>st</sup> 6:1	25-56  cord: 111  FG  MA  1-3  1-5  7-14  4-11  11-17  2-7  0-4  0-1  26-62	10-23 -5 (0-3) 3P MA 0-0 0-3 2-7 1-3 4-8 0-2 0-0 7-25	FT N-A 2-2 2-2 1-2 1-1 1-14 11-14 om	Reboil	unds t TOT 7 6 1 0 3 2 0 3 5 5 7 1 27	Foul PF F 4 4 4 1 1 1 1 1 3 3 1 0 1 3 1 1 1 1 1 1 1 1 1	0 7 74 74 77 74 77 74 77 74 77 74 77 74 77 74 77 75 77 75 77 77 77 77 77 77 77 77 77	0 0 0 3 3 16 15 Techi  Techi  0 1 1 2 1 0 0 0 1 1 0 0 0 0 0 9 5 Techi  1st	o ST O 1 1 2 0 2 1 0 7 7 nical	4	Shootin 1st FG% 3PT% FT% 3PT% 5PT% 3PT% FT% GM FG% 3PT% FT% Dead E	14-20 70.0%   Sall Rebounds: 6, 0  In Sall Rebounds: 6	2 Dt 25 July 2
Team Teatas  NO. Name  S Kadin Shedrick  S Hard Shedrick  Team  Teats  Te	Re Min F 31:59 F 30:57 G 31:52 G 35:36 22:00 14:43 08:01 TEXAS 5 (1 <sup>st</sup> 6:1	25-56  cord: 111  FG  MA  1-3  1-5  7-14  4-11  11-17  2-7  0-4  0-1  26-62  3 Po  Tu  Pa  Se	10-23 3P MA 0-0 0-3 2-7 1-3 4-8 0-2 0-2 0-0 7-25	FT M-A 2-2 2-2 1-2 1-1 1-14 com rs	Reboil on the control of the control on the control	1 7 4 41 1 TOT 7 6 1 0 3 2 0 3 5 1 27	Foul	0 7 74 74 77 74 77 74 77 74 77 74 77 74 77 74 77 75 77 75 77 77 77 77 77 77 77 77 77	0 0 0 3 3 16 15 Techi  Techi  0 1 1 2 1 0 0 0 1 1 0 0 0 0 0 9 5 Techi  1st	o ST O 1 1 2 0 2 1 0 7 7 nical	4	Shootin 1st FG% 3PT% FT% 3PT% 5PT% 3PT% FT% GM FG% 3PT% FT% Dead E	14-20 70.0%   Sall Rebounds: 6, 0  In Sall Rebounds: 6	2 Dt 25 July 2
Team Trates Teams - 70  MO. Name  No. Name  S. Rodn's Drastock S. Rodn's Drastock S. Rodn's Rodnes O. Jordan Page C. Track Name O. Jordan Page C. Track Name C. Track C.	Re Min F 31:59 5 30:57 5 33:52 5 20:52 32:52 20:00 14:43 08:01 TEXAS 5 (1 <sup>58</sup> 6:1)	25-56  production of the content of	10-23 3P MA 0-0 0-3 2-7 1-3 4-8 0-2 0-2 0-0 7-25 ints frr	FT M-A 2-2 2-2 1-2 1-1 1-14 com rs	Reboil 0 17 2 1 17 2 1 17 2 1 17 2 1 17 2 1 17 2 1 17 2 1 17 2 1 17 1	1 7 4 4 41 1 1 1 1 1 1 1 1 1 1 1 1 1 1 1	16: Foul PF F F 4 4 4 1 1 1 1 1 3 3 1 1 1 1 1 1 1 1 1 1	0 7 74 8 TP 10 10 10 10 10 10 10 10 10 10 10 10 10	0 0 0 3 3 16 15 Technical	0   ST   0   1   1   2   0   2   1   0     7   nical     1   1   1   1   1   1   1   1   1	4 4 4 4 Fouls:NONE  Blocks 85 8A 4- 1 1 1 -1 2 0 7 0 0 1 -6 0 0 0 -4 1 0 0 0 -6 0 0 0 -3  4 4 4 -4  Fouls:NONE  Cooring  TOT  74	Shootin 1st FG% 3PT% FT% 3PT% 5PT% 3PT% FT% GM FG% 3PT% FT% Dead E	14-20 70.0%   Sall Rebounds: 6, 0  In Sall Rebounds: 6	2 Dt 25 July 13 Dy 16am Totals  Tennesses  NO. No. No. No. 15 Ze Ct 15 July 2 Gt 11
Team   Trains   Team   Trains   Team   Trains   Team   T	Part													
Team Trates Teams - 70  MO. Name  No. Name  S. Rodn's Drastock S. Rodn's Drastock S. Rodn's Rodnes O. Jordan Page C. Track Name O. Jordan Page C. Track Name C. Track C.	Re Min F 31:59 5 30:57 5 33:52 5 20:52 32:52 20:00 14:43 08:01 TEXAS 5 (1 <sup>58</sup> 6:1)	25-56  production of the content of	10-23 3P MA 0-0 0-3 2-7 1-3 4-8 0-2 0-2 0-0 7-25 ints frr	14-2 FT M-A 2-2 2-2 1-2 1-1 0-0 2-2 2-3 1-2 11-14 There is	Reboo OR DR 7 0 0 17 2 Reboo OR DR 7 0 0 1 0 0 0 2 4 4 0 1 0 0 0 2 2 1 2 3 14 13 TENM 8 28 17 5 28	1 7 4 41 41 41 41 41 41 41 41 41 41 41 41 4	Foul	0 7 74 8 TP 1 10 1 26 6 1 1 1 1 1 1 1 1 1 1 1 1 1 1 1 1	0 0 0 3 3 16 15 Technical	0   ST   0   1   1   2   0   2   1   0     7   nical     1   1   1   1   1   1   1   1   1	4 4 4 4 Fouls:NONE  Blocks 85 8A 4- 1 1 1 -1 2 0 7 0 0 1 -6 0 0 0 -4 1 0 0 0 -6 0 0 0 -3  4 4 4 -4  Fouls:NONE  Cooring  TOT  74	Shootin 1st FG% 3PT% FT% 3PT% 5PT% 3PT% FT% GM FG% 3PT% FT% Dead E	14-20 70.0% all Rebounds 6, 0  g By Period  12-30 40.0% 4-13 30.9% 3-4 79% 4-13 30.9% 3-14 79% 4-13 79%	2 Dt 25 July 13 Dy 16am Totals  Tennesses  NO. No. No. No. 15 Ze Ct 15 July 2 Gt 11
Team	Re Min F 31:59 5 30:57 5 33:52 5 20:52 32:52 20:00 14:43 08:01 TEXAS 5 (1 <sup>58</sup> 6:1)	25-56  production of the content of	10-23 3P MA 0-0 0-3 2-7 1-3 4-8 0-2 0-2 0-0 7-25 ints frr	FT M-A 2-2 1-2 1-1 0-0 2-2 1-3 1-2 11-14 om rs	Reboil   R	unds 1 TOT 7 6 1 0 3 2 0 3 5 1 27	Foul PF F 4 4 4 1 3 4 1 1 1 3 3 3 3 3 3 1 1 7 1 1 1 1 1 1 1 1	0 7 74 8 TP 6 1 1 1 1 1 1 1 1 1 1 1 1 1 1 1 1 1 1	0 0 0 3 3 16 15 Techn  AS TCC  0 0 1 2 1 0 0 0 1 1 0 0 0 0 0 0 0 0 0 0	0   ST   0   1   1   2   0   2   1   0     7   nical     1   1   1   1   1   1   1   1   1	4 4 4 4 Fouls:NONE  Blocks 85 8A 4- 1 1 1 -1 2 0 7 0 0 1 -6 0 0 0 -4 1 0 0 0 -6 0 0 0 -3  4 4 4 -4  Fouls:NONE  Cooring  TOT  74	Shootin 1st FG% 3PT% FT% 3PT% 5PT% 3PT% FT% GM FG% 3PT% FT% Dead E	14-20 7075, all Rebounds 6, 0  g By Period 12-30 40,075 4-13 30,875 3-4 775 14-12 20,875 14-12 20,875 14-12 20,875 14-12 20,875 14-12 20,875 14-12 20,875 14-14 78,875 14-14 7	2 Dt 25 July 13 Dy Team Totals  Tennesse NO. No
Team Trates Teams - 70  MO. Name  No. Name  S. Rodn's Drastock S. Rodn's Drastock S. Rodn's Rodnes O. Jordan Page C. Track Name O. Jordan Page C. Track Name C. Track C.	Re Min F 31:59 5 30:57 5 33:52 5 20:52 32:52 20:00 14:43 08:01 TEXAS 5 (1 <sup>58</sup> 6:1)	25-56  production of the content of	10-23 3P MA 0-0 0-3 2-7 1-3 4-8 0-2 0-2 0-0 7-25 ints frr	FT M-A 2-2 1-2 1-1 0-0 2-2 1-3 1-2 11-14 om rs	Reboil   R	1 77 4 41 1 TOT 7 6 1 0 3 2 0 3 5 1 27 1 1 1 1 1 5 1 1 1 1 1 5 1 1 1 1 1 1 1 1	Foul PF F 4 4 4 1 3 4 1 1 3 3 3 3 1 1 1 7 1 1 1 1 1 1 1 1 1 1	0 7 74 8 TP 1 1 1 1 1 1 1 1 1 1 1 1 1 1 1 1 1 1	0 0 0 3 3 16 15 Techn  AS TCC  0 0 1 2 1 0 0 0 1 1 0 0 0 0 0 0 0 0 0 0	0   ST   0   1   1   2   0   2   1   0     7   nical     1   1   1   1   1   1   1   1   1	4 4 4 4 Fouls:NONE  Blocks 85 8A 4- 1 1 1 -1 2 0 7 0 0 1 -6 0 0 0 -4 1 0 0 0 -6 0 0 0 -3  4 4 4 -4  Fouls:NONE  Cooring  TOT  74	Shootin 1st FG% 3PT% FT% 3PT% 5PT% 3PT% FT% GM FG% 3PT% FT% Dead E	14-20 7.07% all Rebounds 6, 0  g By Period 12-30 40.0% 4-13 30.8% 3-4 75% 14-12 20.8% 14-12 30.12 25.0% 14-14 78.8% 2-2-2-2-2-2-2-2-2-2-2-2-2-2-2-2-2-2-2-	2 Dt 25 July 13 Dy Team Totals  Tennesse NO. No
Team	Re Min F 31:59 5 30:57 5 33:52 5 20:52 32:52 20:00 14:43 08:01 TEXAS 5 (1 <sup>58</sup> 6:1)	25-56  production of the content of	10-23 3P MA 0-0 0-3 2-7 1-3 4-8 0-2 0-2 0-0 7-25 ints frr	FT M-A 2-2 1-2 1-1 0-0 2-2 1-3 1-2 11-14 om rs	Reboil   R	1 77 4 41 1 TOT 7 6 1 0 3 2 0 3 5 1 27 1 1 1 1 1 5 1 1 1 1 1 5 1 1 1 1 1 1 1 1	Foul PF F 4 4 4 1 3 4 1 1 3 3 3 3 1 1 1 7 1 1 1 1 1 1 1 1 1 1	0 7 74 8 TP 1 1 1 1 1 1 1 1 1 1 1 1 1 1 1 1 1 1	0 0 0 3 3 16 15 Techn  AS TCC  0 0 1 2 1 0 0 0 1 1 0 0 0 0 0 0 0 0 0 0	0   ST   0   1   1   2   0   2   1   0     7   nical     1   1   1   1   1   1   1   1   1	4 4 4 4   4   4   4   4   4   5   6   6   6   6   6   6   6   6   6	Shootin set (Fox 3PT% FT% 3PT% FT% GM FOX 3PT% FT% Dead E	14-20 7075 all Rebounds 6, 0 g By Period 12-30 40,075 4-13 30,95 3-4 775 14-22 41,95 14-22 41,95 14-22 41,95 14-23 50,95 14-24 19,7 14-25 20,95 14-14 78,95 15 30,95 16 30,95	2 Dt 25 July 13 Dy Team Totals  Tennesse  NO. No
Team	Rem Min F 31:59 5 30:57 5 30:5	25-56 cord: 11 FG MA 1-3 1-5 7-14 4-11 11-17 2-7 0-4 0-1 26-62 55) Fa Fa Be	10-23 3P MA 0-0 0-3 2-7 1-3 4-8 0-2 0-2 0-0 7-25 ints fremover int cond 0 st Brei mich	FT M-A 2-2 2-2 1-2 1-1 1-14 oom rs	Reboil   R	1 77 4 41 1 100 7 6 1 0 3 2 0 3 5 5 1 127 1 11 1 15 5 5 5 6 6 6 7 6 7 6 7 6 7 6 7 6 7 6 7 6	Foul     Foul	0 7 74 1 4 1 17 10 1 26 6 2 1 1 0 0 TENN TEXAS	0 0 0 3 3 16 15 Techn  AS TCC  0 0 1 2 1 0 0 0 1 1 0 0 0 0 0 0 0 0 0 0	0   ST   0   1   1   2   0   2   1   0     7   nical     1   1   1   1   1   1   1   1   1	4 4 4 4 Fouls: NONE Blocks 88 BA 96 1 1 1 -1 2 0 7 0 1 6 0 0 -4 1 0 0 0 -5 0 0 0 -3 1 4 4 -4 70 Officials: Part	Shootin state of the state of t	14-20 7075  18 Fisbounds 6, 0  18 Fisbounds 6, 0  18 Fisbounds 6, 0  19 Fireford  12-30 60%  14-31 30.8%  3-4 79%  14-41 30.8%  3-4 79%  14-22 43.8%  3-8 10.8%  3-12 25.0%  3-8 10.8%  3-12 25.0%  3-	2 Dt 25 July 13 Dy Team Totals  Tennesse  NO. No
Team Teatish Teatis - 70  NO. Name  5 Kadin Shedrick 5 Kadin Shedrick 10 Judent Page 10 Judent Page 10 Judent Page 11 Julian Larry 25 Jayann Kent 21 Zerik (Orgenia Team Teatish  Biggest lead 7 (2 <sup>66</sup> 0.22) Best Scotting Ruin (1 <sup>66</sup> 5.1)  Each Changes 6 Times Teat 12 Team Manistration 1500 J	Re Min F 31:59 F 30:57 F 30:57 F 30:59 G 32:52	25-56 cord: 11 FG MA 1-3 1-5 7-14 4-11 11-17 2-7 0-4 0-1 26-62 Fa Be Be	10-23 3P AA 0-0 0-3 2-7 1-3 4-8 0-2 0-2 0-0 7-25  7-25  ints free rnover int cond ( st Bree nch	FT M-A 2-2 2-2 1-2 1-2 1-1 1-14 om rs	Rebot   Rebo	1 7 4 41 1 1 1 1 1 1 1 1 1 1 1 1 1 1 1 1	Foul PF F 4 4 1 1 1 1 3 3 1 1 1 1 1 1 1 1 1 1 1 1	0 7 74 1 4 1 1 7 1 1 1 2 6 6 1 2 1 1 1 1 1 1 1 1 1 1 1 1	0 0 0 3 3 16 15 Technical Section 1 16 15 16 16 16 16 16 16 16 16 16 16 16 16 16	0   ST   0   1   1   2   0   2   1   0     2   1   0     2   1   0     2   1   0     41   39     39	4	FITS  Dead E  Shootin  1st Fors. 2st Fors. Dead E  Shootin	14-20 70%   In Richards 6, 0 In Richards 7, 0 In Richards	2 Dt 25 July 13 Dy Team Totals  Tennesses  NO. Na Team Totals  Tennesses  11 2 2 Ct 5 2 2 Ct 15 2 2 Ct 15 2 2 Ct 15 2 Ct 15 2 2 Ct 15
Team	Company   Comp													
Team   Trotals   Team   Trotals   Team   Trotals   Team	Re Min F 31:59 5 30:57 5 3 34:52 5 32:50 6 5 14:43 14:24 14:45 14:	25-56  cord: 11  FG  MA  1-3  1-5  7-14  4-11  11-17  2-7  0-4  0-1  26-62  FG  Be  Be	10-23 3P 0-0 0-3 2-7 1-3 4-8 0-2 0-2 0-0 17-25 7-25 7-25 1-4 (3-3) 3P 0-8 7-25 1-4 (3-3) 3P 0-8 1-4 (3-3) 3P 0-8 1-4 (3-3) 3P	FT M-A 2-2 2-2 1-2 1-1 0-0 2-2 1-2 11-14 oom rs	Reboo   Rebo	1 7 4 41 41 41 41 41 41 41 41 41 41 41 41 4	Foul   Foul	0 7 74 1 4 1 1 7 10 1 26 6 6 70 1 1 1 1 1 1 1 1 1 1 1 1 1 1 1 1 1 1	0 0 0 3 3 16 15 Technology   0 1 2 0 1 0 0 1 1 0 0 0 0 0 0 0 0 0 0 0	0   ST   0   1   1   2   0   2   1   0   2   1   0   39   ST   2	4 4 4 4   4   4   Fouls:NONE   Blocks   85   84   45   85   86   87   87   87   87   87   87   87	FTs  Dead I  Shoofing I  FTs  Jef FGs  JPTs  Jef FGs  JPTs  CM FGs  Dead I  Shoofing I  Sh	14-20 700%  all Richards 6, 0  all Richards 6, 0  all Richards 6, 0  all Richards 7, 0  all Richards 7, 0  all Richards 7, 0  all Richards 7, 0  all Richards 1, 1  a	2 Dt 25 July 13 Dy Team Totals  Tennesses 15 Za 12 Co 2 Co 15 Za 15 Za 12 Co 2 Co 15 Za 15
Team	Rec Min F 31:59 8 12:50 13:42 13:42 13:42 Rec Min F 32:07 13:42 13	25-56  BA  1-3  1-5  1-1  1-17	10-23 SP MA 0-0 0-3 1-3 4-8 0-2 0-0 0-3 4-8 0-2 0-0 0-3 3-8 ints free int cond 0 st Bree inch	FT MA 2-2 2-2 1-2 1-1 0-0 2-2 1-2 11-14 om sis 01/21 FT MA 0-0 0-0 0-0 0-0 0-0 0-0 0-0 0-0 0-0 0-	Rebot   Rebo	1 7 4 41 1 1 1 1 1 1 1 1 1 1 1 1 1 1 1 1	Foul   Foul	0 7 74 8 TP 1 10 1 26 6 6 1 1 10 0 6 70 TENN  TEXAS	0 0 0 3 3 16 15 Techn  AS TO 1 1 0 1 1 1 1 1 1 1 1 1 1 1 1 1 1 1 1	0 ST 0 1 1 2 0 2 1 0 0 2 2 1 0 0 3 2 2 1 0 3 3 9 ST 2 2 2	4	FTs Dead 1 Shooting to Fore yet Fore 3PTs FTs FTs FTs FTs FTs FTs FTs FTs FTs F	14-00 T/OSS  all Richards 6, 0  g By Period  12-00 6, 0-05  14-13 30.85  3-4 755  3-4 755  3-4 755  3-4 22 40.85  3-8 3-10  3-10  3-10  40  Carea Trans. 742 PM  Carea Trans. 742	2 Dr. 25 July 1
Team Trates  Teams - 70  No. Name  S. Rodn's Shadok's  Team Totals  TENN  Biggest lead  TENN  Biggest lead  TENN  Totals	Rec Min F 31:59 G 32:52 G 32:5	25-56  coord: 11  FG  MA  1-3  1-5  7-14  4-11  11-17  2-7  0-4  0-1  26-62  Pa  FG  Be  Coord: 15  FG  MA  1-4  4-6  0-2	10-23 3P MA 0-0 0-3 1-5 0-2 1-3 4-8 0-2 0-0 17-25 ints fri rnover int cond (  st Brei nch  3P M-A 0-2 2-4 0-0 0-2 2-4 0-0 0-2 2-4 0-0 0-2 2-4	FT M-A 2-2 2-2 1-2 1-1 1-14 com rs Chance aks 01-21 FT M-A 0-0 0-0 1-3	Rebot   Rebo	1 7 4 41 1 1 1 1 1 1 1 1 1 1 1 1 1 1 1 1	Foul PF F F F F F F F F F F F F F F F F F F	0 7 74 8 TP 4 1 17 10 1 26 6 2 1 1 0 0 6 70 TENN  TEXA:  TEXA:  TEXA:  TEXA:  TEXA:	0 0 0 3 3 16 15 Techn  AS TO 0 1 1 0 0 0 1 1 0 0 0 0 1 1 0 1 1 1 1	0 ST 2 2 0 ST 2 2 0 0	4	FPs. Dead I I I I I I I I I I I I I I I I I I I	14-20 700% g By Period g By Period 12-20 400% 14-10 30.95 14-10 30	2 Dt 25 Ju 2
Team Totals  No. Name  5 Kada Sedock  5 Kada Sedock  5 Kada Sedock  5 Kada Sedock  1 Julian	Rem Min F 31.59 F 30.57 G 32.52 G 32.5	25-56  FG  MA  1-3  1-5  7-14  4-11  11-17  0-4  0-1  26-62  FG  FG  Be  Fa  Be  Fa  Be  Fa  Be	10-23 3P MA 0-0 0-3 1-3 4-8 0-2 0-0 17-25  7-25  7-25  7-25  1-3 4-8 0-2 0-0 0-2 0-0  7-25	FT MA 2-2 1-2 1-1 1-14 om S Chance sks 01-21 1-3 2-2 1-3 2-2 1-3 1-2 1-3 1-3 2-2 1-3 1-3 2-2 1-3 1-3 1-3 1-3 1-3 1-3 1-3 1-3 1-3 1-3	Rebot   Rebo	1 7 4 41 41 41 41 41 41 41 41 41 41 41 41 4	Foul	0 7 74 8 TP 1 10 1 26 6 70 TENN  TENN  TEXAS  TENN  TEXAS	0 0 0 3 3 3 16 15 Techn  AS TO 0 1 1 0 0 0 0 1 1 0 0 0 0 0 0 0 1 1 0 0 0 0 0 0 1 1 0	0   ST   0   1   1   2   0   2   1   0     2   1   0     39     ST   2   2   2   0   0   0   0   0   0   0	4	FTh Dead 1 Shooting to Frita yet FGN, 3PTN, FTN, FTN, FTN	14-20 T/00% g By Paried 12-20 40 00 12-20 40 00 12-20 40 00 14-20	2 Dt 25 July 2

c	aa,					01/21/	25 Fc	od Ci	y Cen	er, K	norvi	a, Te								Atten	dance: 21,67
liss	ssippi State - 56		Re	cord: 15	5-4 (3-3)											01	ficials	: Pat A	dams, Steven Ar	iderson, Ja	mes Breedi
				FG	3P	FT	Re	bou	ınds	Fo	uls	70	AS			Blo	icks	+/-	Shoot	ng By Pi	eriod
NO	. Name		Min	M-A	M-A	M-A	OR	DR	TOT	PF	FD	IP	AS	10	51	88	BA	+/-	1 <sup>st</sup> FG%	6-27	22.2%
4	Cameron Matthews	F	36:34	1-4	0-2	0-0	2	6	8	4	0	2	2	5	2	0	0	-8	3PT%	3-15	20.0%
22	RJ Melendez	F	22.07	4-6	2-4	0-0	0	2	2	4	1	10	0	0	2	0	0	7	FT%	1-2	50%
23	Michael Nwoko	С	21:03	0-2	0-0	1-3	1	3	4	1	3	1	1	0	0	2	1	-9	2 <sup>nd</sup> FG%	13-29	44.8%
0	Claudell Harris Jr.	G	22:12	2-6	2-6	2-2	0	3	3	0	3	8	1	0	0	0	0	-3	3PT%	7-18	38.9%
12	Josh Hubbard	G	34:12	5-16	4-12	0-0	1	1	2	1	2	14	2	2	0	0	1	-11	FT%	7-10	70%
2	Riley Kugel		25:08	3-12	2-7	4-5	1	1	2	2	2	12	1	1	1	0	1	-13	GM FG%	19-56	33.9%
3	KeShawn Murphy		20.36	4-8	0-0	1-2	3	1	4	2	1	9	1	1	0	1	1	-7	3PT%	10-33	30.3%
5	Shawn Jones Jr.		18.08	0-2	0-2	0-0	0	1	1	0	0	0	0	1	0	0	0	-16	FT%	8-12	66.7%
ез	m						2	3	5			0		1					Dead	Ball Rebo	unds:6,1
ot	els			19-56	10-33	8-12	10	21	31	14	12	56	8	11	5	3	4	-12			
_				•	•								Te	echn	ical	Fou	ls::N	ONE			
enn	essee - 68		Re	cord: 17	7-2 (4-2)																
				FG	3P	FT	B	lebo	unds	F	ouls	_				Bl	ocks		Shoot	ng By Pi	eriod
NO	Name		Min	M-A	M-A	M-A	0	R DE	tot s	PI	FD	II.	AS	10	151	BS	BA	+/-	1 <sup>st</sup> FG%	12-29	41.4%

			FG	3P	FT	Re	bou	inds	Fo	uls	TD	AS	то	от	Blo	cks	+/-	Shoot	ng By Po	riod
NO.	Name	Min	M-A	M-A	M-A	OR	DR	TOT	PF	FD	II.	АЗ	10	31	BS	BA	4,1-	1 <sup>st</sup> FG%	12-29	41.4%
7	Igor Milicio Jr. F	25:29	1-5	1-4	0-0	1	6	7	2	0	3	1	3	0	0	1	13	3PT%	6-15	40.0%
34	Felix Okpara C	31:38	2-6	1-1	4-5	3	9	12	3	4	9	0	2	0	1	0	3	FT%	4-4	100%
2	Chaz Lanier G	31:19	8-17	5-12	2-2	0	2	2	1	1	23	1	0	2	0	1	10	2 <sup>nd</sup> FG%	11-26	42.3%
5	Zakai Zeigler G	37:34	3-8	1-3	2-2	0	2	2	2	2	9	7	4	5	0	0	11	3PT%	4-13	30.8%
15	Jahmai Mashack G	27:23	4-6	2-2	0-0	1	2	3	1	2	10	3	1	0	0	0	-2	FT%	8-9	88.9%
11	Jordan Gainey	24:43	3-7	0-3	4-4	1	1	2	2	2	10	2	0	0	2	0	15	GM FG%	23-55	41.8%
12	Cade Phillips	13:24	1-1	0-0	0-0	3	2	5	0	2	2	1	0	0	1	0	12	3PT%	10-28	35.7%
8	Darlinstone Dubar	07:09	1-5	0-3	0-0	1	1	2	1	1	2	0	0	0	0	1	-1	FT%	12-13	92.3%
3	Bishop Boswell	01:21	0-0	0-0	0-0	0	0	0	0	0	0	0	0	0	0	0	-1	Dead	Ball Rebo	unds: 0, 0
Tea	n					1	0	1			0		0							
Tota	ls		23-55	10-28	12-13	11	25	36	12	14	68	15	10	7	4	3	12			
												Te	chni	ical	Foul	s::N	ONE			
	MSST	TEN	N	Points	from	ı	MSS	TITE	NN	16	orlo	d bu	Dox	lad!	Daas	On m				

VC	44					02/01/	25 Fo	od Ci	ty Cent	er, K	orvi			00							dance: 21,)
Floric	ia - 44		Re	cord: 18						_								icials: J	oe Lindsay, Ola		
NO.	. Name		Min	FG M-A	3P M-A	FT M-A			nds TOT		uls FD		AS	то	ST	Blo BS		<b>*/-</b>	Shooti 1 <sup>st</sup> FG%	7-27	25.9%
21	Alex Condon	F	21:59	1-6	0-1	2-4	0	5	5	3	3	4	1	0	2	2	2	-10	3PT%	2-13	15.4%
9	Rueben Chinyelu	C	17:59	1-2	0-0	0-0	2	2	4	2	2	2	1	0	0	1	1	-12	FT%	5-6	83.3%
1	Walter Clayton Jr.	G	26.55	3-13	2-9	2-2	0	2	2	1	2	10	0	3	1	0	1	-14	2nd FG%	6-26	23.1%
5	Will Richard	G	33.21	1-2	0-1	0-0	1	4	5	1	0	2	2	3	1	2	0	-10	3PT%	2-14	14.3%
15	Alijah Martin	G	33.28	2-12	2-9	0-0	1	2	3	2	0	6	0	0	1	0	1	-22	FT%	9-13	69.2%
10	Thomas Haugh		25:12	1-6	0-3	4-5	1	9	10	2	3	6	1	3	0	0	1	-7	GM FG%	13-53	24.5%
11	Denzel Aberdeen		24:02	1-6	0-3	6-8	0	1	1	0	4	8	0	0	1	0	0	-10	3PT%	4-27	14.8%
4	Sam Alexis		14:50	3-6	0-1	0-0	0	0	0	2	0	6	0	3	0	0	1	-11	FT%	14-19	73.7%
20	Isaiah Brown		02:14	0-0	0-0	0-0	0	0	0	0	0	0	0	0	0	0	0	-4	Dead	Ball Rebo	unds: 5, 0
Tear	m						5	2	7			0		1				•			
Tota	ıls			13-53	4-27	14-19	10	27	37	13	14	44	5	13	6	5	7	-20			

				FG	3P	FT	Re	bou	ınds	Fo	uls					Blo	icks		Shooti	ng By Po	riod
NO.	Name		Min	M-A	M-A	M-A	OR	DR	TOT	PF	FD	IP	AS	10	SI	BS	BA	+/-	1 <sup>st</sup> FG%	9-31	29.0%
34	Felix Okpara	С	26:01	4-5	0-0	2-2	2	6	8	3	1	10	0	1	0	2	0	9	3PT%	2-13	15.4%
2	Chaz Lanier	G	36:15	6-14	5-9	2-2	0	5	5	0	2	19	0	1	1	0	2	16	FT%	4.9	44.4%
8	Darlinstone Dubar	G	25:49	2-10	0-4	0-2	1	4	5	1	1	4	3	0	0	1	0	15	2nd FG%	15-29	51.7%
11	Jordan Gainey	G	36:42	5-13	1-5	5-6	0	4	4	3	5	16	5	1	3	0	1	19	3PT%	4-9	44.4%
15	Jahmai Mashack	G	36:14	4-10	0-1	0-0	3	5	8	3	1	8	4	1	2	1	1	20	FT%	6-6	100%
12	Cade Phillips		28:06	3-5	0-1	1-3	3	0	3	4	3	7	0	2	0	3	0	16	GM FG%	24-60	40.0%
3	Bishop Boswell		10:53	0-3	0-2	0-0	0	2	2	0	0	0	3	1	1	0	1	5	3PT%	6-22	27.3%
Tear	n				•		3	2	5			0		0					FT%	10-15	66.7%
Tota	ls			24-60	6-22	10-15	12	28	40	14	13	64	15	7	7	7	5	20	Dead	Ball Rebo	unds: 2, 2
													Te	chn	ical	Foul	ls::N	ONE			

	FLA	TENN	Points from	F1.4	Trans				
Biggest lead	4 (45) 40-00)	or rolld cook	Turnovers	FLA	IERN	Period b	y Pe	riod S	coring
			Turnovers	3	9			2nd	TOT
Best Scoring Run	4(1st 16:23)	9(2 <sup>nd</sup> 18:08)	Paint	14					
Lead Changes		3	Second Chance	3	10	FLA	21	23	44
Times Tied		3	Fast Breaks	8	5				64
Time with Lead	13:58	23:11	Bench	20	7	TENN	24	40	64

VC	AA,						Ark 125 Fi	cans	sketba 385 8 Sty Cer 2025 M	t Te	enn	esse de, Te	e	••						Game E Attend	Time: 1:05 Duration: 2 dance: 21)
Arkar	1585 - 52		Res	ord: 11														fficials	: Don Daily, Co.		
NO	Name		Min	FG M-A	3P M-A	FT M-A	Re	DR	nds TOT	Fo	uls FD	TP	AS	то	ST	Blo 88	cks BA	+/-	1 <sup>st</sup> FG%	ng By Po 10-24	ariod 41.7%
3	Adou Thiero	F	25:10	3-7	0-2	0-4	0	5	5	4	3	6	3	2	2	2	0	-11	3PT%	4-12	33.3%
9	Jonas Aidoo	F	28:40	2-3	0-1	0-2	0	5	5	2	1	4	0	1	2	3	0	-9	FT%	38	37.5%
11	Karter Knox	F	17:13	2-4	2-4	0-0	0	0	0	2	0	6	0	2	0	1	0	-4	2nd FG%	10-29	34.5%
2	Boogie Fland	G	35:14	5-15	2-9	0-0	3	0	3	2	4	12	3	1	3	0	0	-21	3PT%	2-17	11.8%
21	D.J. Wagner	G	36:27	6-12	1-5	4-5	0	2	2	2	3	17	3	4	0	0	0	-21	FT%	35	60%
1	Johnell Davis		24:45	0-4	0-4	0-0	1	1	2	1	1	0	0	1	0	0	0	-22	GM FG%	20-53	37.7%
24	Rilly Richmond III		09:47	1-4	0-0	0-0	1	1	2	1	0	2	0	1	1	0	1	-2	207%	6.20	20.7%

							•	_	-			-	•				·				
													Te	chn	ical	Foul	s::N	ONE			
Tennessee	e - 76		Re	cord: 1	4-0 (1-0)																
				FG	3P	FT	Re	bou	ınds	Fc	uls	-	AS	70	0.7	Blo	icks	+/-	Shoot	ing By P	eriod
NO. Nan	me		Min	M-A	M-A	M-A	OR	DR	TOT	PΕ	FD	IP	AS	10	51	BS	BA	*/-	1st FG%	15-37	40.59
	r Milicic Jr.	F	36:06	4-11	2-5	3-5	6	12	18	3	4	13	5	4	1	1	0	17	3PT%	5-14	35.79
34 Feli:	ix Okpara	C	23.26	4-8	0-0	2-2	3	1	4	3	1	10	0	0	0	0	2	18	FT%	7-8	87.59
2 Cha	az Lanier	G	35:07	10-20	5-9	4-4	0	2	2	2	3	29	0	1	0	0	1	26	2 <sup>nd</sup> FG%	12-32	37.59
5 Zak	ai Zeigler	G	37:43	4-11	2-5	2-2	2	3	5	1	4	12	7	2	3	0	2	28	3PT%	5-12	41.79
15 Jah	mai Mashack	G	21:58	1-4	0-0	1-2	0	3	3	3	2	3	3	0	3	0	1	8	FT%	5-7	71.49
11 Jord	dan Gainey		25:06	3-10	1-6	0-0	3	2	5	1	4	7	2	3	3	0	1	14	GM FG%	27-69	39.19
12 Cad	de Phillips		11:24	1-2	0-0	0-0	4	2	6	3	1	2	0	0	0	0	1	9	3PT%	10-26	38.59
	finstone Dubar		08:03	0-3	0-1	0-0	1	1	2	0	0	0	1	1	0	0	2	4	FT%	12-15	80.09
3 Bish	hop Boswell		01:08	0-0	0-0	0-0	0	0	0	0	0	0	0	1	0	0	0	-4	Dead	Ball Rebo	ounds:1,
Team				•	•	•	5	1	6			0		1		•					
Totals				27-69	10-26	12-15	24	27	51	16	19	76	18	13	10	1	10	24			
													Te	chn	ical	Foul	s:N	ONE			

	HOGS	TENN	Points from	HOGS	TENN	Period b	v Pe	riod S	coring
		27 (2 <sup>nd</sup> 0:57)	Turnovers	6	13				TOT
Best Scoring Run	5(2 <sup>nd</sup> 14:54)	12(1 <sup>st</sup> 8:38)	Paint	22	26		27	25	52
Lead Changes		4	Second Chance	10	16	HOGS	2/	25	52
Times Tied		3	Fast Breaks	8	3	TENN	42	34	76
Time with Lead	03:09	34:00	Bench	7	9	IENN	42	34	76

VC	14]					01/15/	25 Fo	od Ci	ia at ly Cent 025 Me	er, K	naxvi	le, Ter								Atten	dance: 11
Seore	(a - 56		Re	cord: 14	1-3 (2-4	ь											Off	idals: 1	Terry Oglesby	Owen Shor	st, Keith F
			-	FG	3P	FT	Re	bou	inds	Fo	uls	70		то	07	Blo	icks		Shor	iting By P	eriod
NO.	Name		Min	M-A	M-A	M-A	on	DR	тот	PF	FD	IP	AS	10	51	85	BA	+/-	1st FG%	10-26	38.5
10	RJ Godfrey	F	17:41	2-6	0-0	2-2	0	1	1	3	2	6	0	2	0	0	1	3	3PT	6 2-8	25.0
14	Asa Newell		32:15	4-8	1-2	4-4	3	2	5	1	3	13	1	2	1	0	2	-30	FT%	4.4	100
0	Blue Cain	G	30:07	2-9	0-4	1-2	1	1	2	0	1	5	1	0	1	0	1	-17	2 <sup>nd</sup> FG%	10-27	37.0
5	Silas Demary Jr.		28:41	4-9	4-7	0-0	0	4	4	1	3	12	2	3	2	1	0	-7	3PT	6 4-13	30.8
7	Tyrin Lawrence	G	22:56	2-7	0-2	2-2	0	3	3	3	1	6	0	1	2	0	1	3	FT%	6-8	75
1	Dakota Leffew		23:40	3-7	1-5	1-2	1	1	2	3	1	8	1	6	0	0	0	-27	GM FG%	20-53	37.7
6	Somto Cyril		19:19		0-0	0-0	0	3	3	2	1	0	1	1	0	1	0	-19	3PT	6 6-21	28.6
2	De'Shayne Montgomery		14:36	1-3	0-1	0-0	0	1	1	2	0	2	2	0	0	0	1	-6	FT%	10-12	83.3
25	Justin Abson		10:15	2-3	0-0	0-0	2	2	4	0	0	4	1	2	0	0	0	8	Des	d Ball Reb	ounds: 5
13	Dylan James		00:31	0-0	0-0	0-0	0	0	0	0	0	0	0	0	0	0	0	2			
Tear	1						4	0	4			0		2							
Tota	ls			20-53	6-21	10-12	11	18	29	15	12	56	9	19	6	2	6	-18			
_							_			_		_	T	chr	ical	Fou	is: N	ONE			

******	rssee - 74		ne	FG	3P	FT			inds	е.	t.					Blo	. Ber		Chart	na By P	and and
													AS	TO	ST			+/-			
NU.	Name		Min	M-A	M-A		OR	DR			FD				_	85			1st FG%	9-33	27.3
7	Igor Milicic Jr.		31:39	3-7	1-4	2-2	7	2	9	3	3	9	3	3	3	0	0	19	3PT%	3-15	20.0
34	Felix Okpara		23:25	2-4	0-0	0-0	3	4	7	1	1	4	0	1	0	3	0	14	FT%	4-4	100
2	Chaz Lanier		32:27	2-16	1-9	0-0	1	3	4	2	0	5	0	1	0	0	0	12	2nd FG%	19-33	57.6
5	Zakai Zeigler	G	30:57	5-14	4-8	2-2	2	0	2	2	3	16	7	2	6	1	0	17	3PT%	5-12	41.7
15	Jahmai Mashack	G	27:11	5-5	1-1	0-0	0	1	1	2	3	11	1	1	1	2	0	14	FT%	6-6	100
12	Cade Phillips		14:23	5-6	0-0	0-0	3	1	4	1	1	10	3	0	0	0	0	6	GM FG%	28-66	42.4
11	Jordan Gainey		27:19	6-12	1-4	6-6	2	5	7	2	4	19	1	1	1	0	1	13	3PT%	8-27	29.6
8	Darlinstone Dubar		10:34	0-2	0-1	0-0	0	1	1	0	0	0	1	0	0	0	1	-3	FT%	10-10	100.0
3	Bishop Boswell		02:06	0-0	0-0	0-0	0	0	0	0	0	0	0	0	0	0	0	-2	Dead	Ball Reb	ounds:1
Tear	n				•	•	0	0	0			0		1							
Tota	ls			28-66	8-27	10-10	18	17	35	13	15	74	16	10	11	6	2	18			
											Tec	hnir	al F	nuls	-Mili	nio Ji	200	3:46			

	UGA	TENN	Points from	UGA	TENN	Period b	o Das	ind S	corina
		22 (2 <sup>rd</sup> 1:32)		9	19	i chou c			TOT
Best Scoring Run 9(	2 <sup>nd</sup> 10:52)	11(2 <sup>nd</sup> 16:48)		28	36	IIGA	26	30	56
Lead Changes	-	4	Second Chance	10	17	UGA	26	30	56
Times Tied	_	4	Fast Breaks	7	13	TENN	or	49	74
Time with Lead	13:30	22:46	Bench	14	29	IENN	25	49	/4

								2024	25 Mer	ris Ba	aket	usli					Ott	icials: I	loug Shows, Byr	on Jarrett,	Jeb Ha
	essee - 51			FG	3P	FT	Re	bou	inds	Fo	uls	TO	40	то	от	Blo	cks	4/-	Shooti	ng By Po	eriod
NO.	Name		Min	M-A	M-A	M-A	OR	DR	TOT	PΕ	FD	15	A3	10	31	85	BA	*1"	1st FG%	7-25	28.
7	Igor Milicic Jr.	F	26:34	1-6	0-3	2-2	1	1	2	4	3	4	1	1	0	2	2	0	3PT%	0-11	0.
34	Felix Okpara	C	35:57	3-5	0-0	0-0	1	8	9	3	1	6	1	2	1	2	2	-1	FT%	6-8	7
2	Chaz Lanier	G	27:14	4-11	2-6	0-0	0	2	2	2	1	10	0	1	0	0	1	5	2nd FG%	10-29	34.
5	Zakai Zeigler	G	39:14	4-15	0-6	6-6	0	6	6	1	6	14	5	1	2	0	2	1	3PT%	4-11	36.
15	Jahmai Mashack	G	29:34	2-4	0-1	3-4	3	3	6	2	2	7	1	0	2	1	0	-14	FT%	7-8	87.
11	Jordan Gainey		25:04		2-5	0-0	1	3	4	5	1	8	1	1	1	0	1	0	GM FG%	17-54	31.
8	Darlinstone Dubar		0121	0-0	0-0	1-2	0	0	0	0	1	1	0	2	0	0	0	-3	3PT%	4-22	18.
12	Cade Phillips		13:52	0-2	0-0	1-2	2	0	2	0	1	1	1	2	1	1	0	0	FT%	13-16	81.
3	Bishop Boswell		01:10	0-1	0-1	0-0	0	0	0	1	0	0	0	0	0	0	1	2	Dead	Ball Rebo	ounds

lubu	m - 53		Re	cord: 18	-1 (6-0	0															
				FG	3P	FT	Re	bou	nds	Fo	uls	70		то		Blo	ocks	4/-	Shooti	ng By Po	eriod
NO.	Name		Min	M-A	M-A	M-A	on	DR	TOT	PΨ	FD	IP	AS	10	51	85	BA	+/-	1st FG%	7-32	21.9%
10	Chad Baker-Mazara	F	32:58	0-5	0-2	7-7	0	5	5	4	5	7	1	1	2	2	0	-2	3PT%	1-10	10.0%
31	Chaney Johnson	F	25:12	5-8	0-2	0-0	3	1	4	2	0	10	0	0	1	1	1	4	FT%	7-9	77.8%
44	Dylan Cardwell	C	18:07	1-1	0-0	2-4	2	1	3	2	2	4	1	0	2	1	0	-1	2nd FG%	11-27	40.7%
2	Denver Jones	G	31:32	0-8	0-5	2-2	0	3	3	1	3	2	2	4	0	0	1	-6	3PT%	2-10	20.0%
13	Miles Kelly	G	33:30	2-8	2-4	0-0	1	3	4	4	1	6	2	2	0	1	0	-3	FT%	7-10	70%
4	Johni Broome		32:33	7-20	1-3	1-3	8	6	14	1	4	16	2	1	0	4	3	3	GM FG%	18-59	30.5%
0	Tahaad Petiford		14:28	3-9	0-4	2-3	1	1	2	2	3	8	1	1	3	0	1	14	3PT%	3-20	15.0%
5	Chris Moore		03:02	0-0	0-0	0-0	0	3	3	0	0	0	1	0	0	0	0	5	FT%	14-19	73.7%
3	Jahki Howard		05:27	0-0	0-0	0-0	0	0	0	0	0	0	1	0	0	0	0	0	Dead	Ball Rebo	ounds:3,
8	Ja'Heim Hudson		03:11	0-0	0-0	0-0	0	0	0	0	0	0	0	0	0	0	0	-4			
Tear	n						1	3	4	Г		0		2				ì			
Tota	ils			18-59	3-20	14-19	16	26	42	16	18	53	11	11	8	9	6	2			
					_		_			_		_	_	_		_					

	TEN	AUB	Points from	TEN	AUB	Period	h 0	-1-46		
Biggest lead	4 (2 <sup>nd</sup> 2:07)	6 (1 <sup>st</sup> 7:38)	Turnovers	13	8	Period	1st	2nd	TOT	
Best Scoring Run	6(1 <sup>st</sup> 4:07)	6(1 <sup>st</sup> 11:49)	Paint	24	28	-	-			
Lead Changes		0	Second Chance	16	19	TEN	20	31	51	
Times Tied	1	2	Fast Breaks	6	4	AUB	22	31	53	
Time with Lead	06:19	24:19	Bench	10	24	AUB	22	31	53	

				FG	3P	FT	Re	bou	nds	Fo	uls		AS			Blo	icks	4/-	Shooti	ng By Po	eriod
NO.	Name		Min	M-A	M-A	M-A	OR	DR	тот	PF	FD	TP	AS	то	ST	os	DA	+/-	1st FG%	13-32	40.6
11	Trent Pierce	F	15:21	1-5	0.3	0.0	2	1	3	0	0	2	1	0	1	0	1	-7	3PT%	6-17	35.3
25	Mark Mitchell	F	31:14	0-6	0-1	4-6	1	1	2	3	3	4	2	0	1	0	2	-6	FT%	2-2	100
0	Anthony Robinson II		05:43	0-3	0-1	0-0	0	0	0	4	0	0	0	0	3	0	0	3	2nd FG%	12-28	42.9
2	Tamar Bates	G	29:44		4-10	6-8	0	1	1	4	5	22	0	1	1	0	1	-13	3PT%	6-13	46.2
12	Tony Perkins	G	29:52	5-7	3-3	3-5	1	4	5	4	3	16	5	0	0	0	2	-3	FT%	17-27	63
31	Caleb Grill		32:03	4-5	2-3	1-2	1	2	3	1	2	11	0	0	2	0	0	2	GM FG%	25-60	41.7
	Josh Gray		22:48	0-3	0.0	3-4	3	7	10	2	3	3	0	1	0	0	1	7	3PT%	12-30	40.0
	Jacob Crews		09:42	3-8	2-7	0-0	2	1	3	1	0	8	0	1	0	0	0	4	FT%	19-29	65.5
	T.O. Barrett		07:35	2-4	0-1	0-0	0	0	0	2	0	4	2	0	0	0	1	6	Dead	Ball Rebo	ounds:
	Marques Warrick		10:08	3-4	1-1	1-2	0	1	1	1	2	8	1	0	0	0	0	1			
	Peyton Marshall		01:52	1-1	0-0	0-0	0	0	0	1	0	2	0	0	0	0	0	0			
4	Marcus Allen		02:44	0-0	0-0	1-2	0	0	0	1	1	1	0	0	0	0	0	-8			
23	Aidan Shaw		01:15	0-0	0.0	0-0	0	0	0	0	0	0	0	0	0	0	0	-6			
Tear	n						1	1	2			0		0							
Tota	ls			25-60	12-30	19-29	11	19	30	24	19	81	11	3	8	0	8	À			
													Te	chn	ical	Fou	is::N	ONE			
Tenne	ssee - 85		Re	cord: 1	9-4 (6-4)																
				FG	3P	FT	R	ebou	ınds	F	ouls	TP		-	ST	BI	ocks	+/-	Shooti	ng By Po	eriod
NO.	Name		Min	M-A	M-A	16-A	OR	DR	TOT	PE	FD	IP	AS	10	151	os	DA.	+/-	1 <sup>st</sup> FG%	12-25	48.0
7	Igor Milicia Jr.	F	31:36	8-10	2-3	3-4	4	6	10	2	- 4	21	5	3	2	4	0	7	3PT%	4-5	80.0
34	Felix Okpara	С	26:38	4-10	0.0	4-5	4	2	6	4	- 4	12	1	1	0	3	0	6	FT%	0-4	

Biggest le	ead	11 (2 <sup>nd</sup> 19:03)	14 (2"	d 4:30)	Turn	overs		1	8	+	3	۱ř	u 101	u 0,			1 10				
		MIZZOU		NN	Point	s from		МБ	zzol	JITE	NN	16	erio	d by	Dar	ind S	cori	na			
													Te	chni	cal I	Foul	s::N	ONE			
Totals				27-54	10-15	21-30	11	27	38	19	24	88	21	11	3	8	0	4			
Team							0	2	2			0		1							
3 Bish	op Boswe	II .	01:32	0.0	0.0	0-0	0	0	0	0	0	0	0	0	0	0	0	4	Dead	Ball Rebo	unds: 6, 1
8 Darli	nstone Du	ibar	02:58	0.2	0.0	0-2	1	0	1	2	1	0	0	1	0	0	0	-7	FT%	21-30	70.0%
12 Cade	Phillips		13:21	2-4	0.0	0-2	2	2	4	1	2	4	2	0	1	1	0	-2	3PT%	10-15	66.7%
11 Jorda	an Gainey		33:39	2-7	1-2	5-8	0	4	4	4	4	10	3	1	0	0	0	1	GM FG%	27-54	50.0%
15 Jahn	nai Masha	ick G	21:32	3-5	1-1	0-0	0	2	2	2	0	7	1	1	0	0	0	-7	FT%	21-26	80.8%
5 Zaka	i Zeigler	G	34:13	5-9	4-4	7-7	0	3	3	1	6	21	8	2	0	0	0	8	3PT%	6-10	60.0%
2 Chap	Lanier		34:31	3-7	2-5	2-2				3	3	10			0		0	10	and FG%	15-29	51.7%

C	na <sub>n</sub>				01/07/2	t5 Exacte	Te ch As	nne	esser t Steph 25 Mer	e at	t Flo	rida		, Gair			als: D	oug Sho	ws.	Ron Groow	Atten	Duration: dance: 11 Voyard-T
enne	ssee - 43		Re	cord: 14	3P		Re	hor	ınds	Fr	nuis					Blo	cks		r	Shooti	na By P	eriod
NO.	Name		Min	M-A	M-A	M-A	OR	DR	TOT	PF	FD	TP	AS	то	ST	88		4/-	1	# FG%	4-29	13.89
7	Igor Milicic Jr.	F	28:46	2-7	1-5	3-4	1	6	7	2	3	8	0	0	2	0	0	-24	ı	3PT%	0-14	0.09
34	Felix Okpara	C	29:16	2-3	0-0	4-6	2	5	7	2	3	8	1	0	1	3	1	-20	ı	FT%	7-8	87.59
2	Chaz Lanier	G	29:30	3-16	1-9	3-5	1	6	7	0	3	10	0	3	3	0	2	-22	2	nd FG%	8-27	29.69
5	Zakai Zeigler	G	36:06	4-12	1-6	1-2	1	1	2	2	3	10	1	3	2	0	0	-29	ı	3PT%	4-15	26.73
15	Jahmai Mashack	G	24:57	0-3	0-3	0-2	2	2	4	1	- 1	0	2	2	0	1	0	-22	ı	FT%	8-17	47.19
11	Jordan Gainey		26:52	1-11	1-3	4-5	2	0	2	3	5	7	0	2	0	1	1	-14	G	M FG%	12-56	21.43
12	Cade Phillips		03:19	0-0	0-0	0-1	0	1	1	2	- 1	0	0	0	0	0	0	-8	П	3PT%	4-29	13.83

-	ia - 73			FG	3P	FT	D,	har	nda	Ea	ada.					Dia	cks		Chanti	na By Po	wind
NO.	. Name		Min	M-A	M-A	M-A	OR	DR	inds TOT	PF	FD	TP	AS	то	ST	BS	BA	+/-	1 <sup>st</sup> FG%	14-37	37.89
21	Alex Condon	F 2	80:08	5-12	0-1	2-2	5	7	12	3	2	12	4	0	0	2	3	27	3PT%	2-12	16.79
9	Rueben Chinyelu	C 2	2:30	2-5	0-0	0-1	5	10	15	4	1	4	1	2	1	1	0	15	FT%	4-5	809
1	Walter Clayton Jr.	G 2	9:50	3-10	1-6	0-0	1	3	4	4	0	7	5	4	0	2	0	25	2nd FG%	13-31	41.9
5	Will Richard	G 3	5:31	3-9	1-4	0-0	3	1	4	1	1	7	1	1	2	0	0	29	3PT%	4-8	50.0
15	Alijah Martin	G 3	34:18	6-14	2-5	4-5	1	5	6	1	3	18	1	0	2	0	1	22	FT%	9-12	759
10	Thomas Haugh	2	1:49	2-5	0-0	3-4	0	3	3	2	4	7	2	1	1	0	0	19	GM FG%	27-68	39.79
11	Denzel Aberdeen	2	0:21	5-11	2-4	4-5	1	1	2	2	2	16	0	1	1	0	1	14	3PT%	620	30.09
4	Sam Alexis	0	19:33	1-2	0-0	0-0	0	4	4	2	0	2	0	2	0	0	0	-1	FT%	13-17	76.55
Tear	n	•					3	3	6			0		1					Dead	Ball Rebo	ounds: 1
Tota	ils			27-68	6-20	13-17	19	37	56	19	13	73	14	12	7	5	5	30			

	TEN	FLΔ			_				
			Points from	TEN	FLA	Period	by P	eriod S	Scorino
		36 (2 <sup>nd</sup> 6:14)		9	12		1st	2nd	TOT
Best Scoring Run	7(2 <sup>nd</sup> 4:02)	12(1 <sup>st</sup> 13:42)	Paint	14	40				
Lead Changes		0	Second Chance	4	19	TEN	15	28	43
Times Tied		0	Fast Breaks	3	22	FLΔ		39	70
Time with Lead	00:00	38:58	Bench	7	25	FLA	34	39	73

Tenne	essee - 75		Re	cord: 1				_				_	_	_		_		_			_
				FG	3P	FT	R	bou	inds	Fo	uls	TP	ΔS	то	ST	Blc	icks	4/-		ng By Pi	
NO.	. Name		Min	M-A	M-A	M-A	OR	DR	TOT	PF	10				٠.	83	BA		1 <sup>st</sup> FG%	11-26	42.3
7	Igor Milicio Jr.	F	33:22	5-8	2-4	4-4	0	5	5	3	3	16	1	1	0	0	1	-8	3PT%	7-14	50.0
34	Felix Okpara		27:16	7-7	0-0	2-3		2	4	3	2	16	1	0	0	4	0	9	FT%	6-8	75
2	Chaz Lanier	G	31:04	5-11	4-6	3-4	0	2	2	1	3	17	0	5	0	1	1	2	2 <sup>nd</sup> FG%	13-24	54.2
5	Zakai Zeigler	G	32:50	4-11	2-5	6-6	2	1	3	4	4	16	10	3	1	0	1	8	3PT%	3-7	42.9
15	Jahmai Mashack	G	23:37	1-4	0-1	0-0	1	4	5	1	0	2	0	0	2	0	0	-10	FT%	11-13	84.6
11	Jordan Gainey		33:31	1-6	1-3	2-4	0	1	1	1	2	5	3	0	1	0	2	5	GM FG%	24-50	48.0
12	Cade Phillips		08.56	0-0	0-0	0-0	0	1	1	3	0	0	1	0	0	1	0	-3	3PT%	10-21	47.6
8	Darlinstone Dubar		07:16	1-3	1-2	0-0	2	0	2	0	2	3	0	0	0	0	0	0	FT%	17-21	81.0
3	Bishop Boswell		02:08	0-0	0-0	0-0	0	0	0	0	0	0	0	0	0	0	0	-8	Dead	Ball Rebo	unds:
Tear	n					•	1	1	2			0		2							
Tota	de			24-50	10-21	17-21	8	17	25	16	16	75	16	11	4	6	5	-1			

				FG	3P	FT	Re	bot	ınds	Fo	uls	TO	AS	70		Blo	cks	+/-	Shoot	ing By P	
NO.	Name		Min	M-A	M-A	M-A	OR	DR	тот	PF	FD	IP	AS	10	51	BS	BA	+/-	1 <sup>st</sup> FG%	13-28	
5	Tyler Nickel	т	23:02	4-8	4-7	1-1	0	0	0	1	2	13	1	0	0	0	1	-1	3PT%	3-11	
99	Devin McGlockton		27:49		0-1	4-4	2	0	2	2	2	8	1	1	0	1	1	1	FT%	12-14	
1	Jason Edwards	G	29:43	6-10	3-6	3-3	0	2	2	3	3	18	3	0	0	0	0	12	2 <sup>nd</sup> FG%	13-28	
11	A.J. Hoggard	G	27:05	4-12	1-4	2-2	0	3	3	2	2	11	6	3	0	0	1	6	3PT%	5-10	
30	Chris Manon	G	12:46	2-5	0-1	2-2	1	0	1	4	2	6	0	0	1	2	0	11	FT%	4-5	
2	MJ Collins		25:59	2-6	0.2	0-0	0	3	3	0	0	4	0	0	1	0	2	-5	GM FG%	26-56	
4	Grant Huffman		12:42	0-1	0-0	0-0	0	2	2	2	0	0	0	2	0	0	1	-4	3PT%	8-21	
22	Jaylen Carey		22:55	5-6	0-0	4-6	5	5	10	0	4	14	1	3	1	1	0	-7	FT%	16-19	
3	Tyler Tanner		17:59	1-4	0-0	0-1	0	0	0	2	1	2	0	0	1	1	0	-8	Dead	Ball Reb	١
Tean	1						4	2	6			0		2							
Tota	s			26-56	8-21	16-19	12	17	29	16	16	76	12	11	4	5	6	1			

	UT	Vandy							
			Points from	UT	Vandy	Period b	ov Da	2 boi	coring
Biggest lead	8 (1 <sup>st</sup> 12:21)	16 (2 <sup>nd</sup> 10:57)	Turnovers	21	21			2nd	TOT
Best Scoring Run	9(2 <sup>nd</sup> 0:02)	12(2 <sup>nd</sup> 16:39)	Paint	28	34	-	-	21100	
Lead Changes		2	Second Chance	9	18	UT	35	40	75
Times Tied		2	Fast Breaks	6	9			35	76
Time with Lead	09:13	27:55	Bench	8	20	Vandy	41	35	76

	_																	Officia	abs: O
- 1	Kent	ucky - 78		Re	cord: 1	55 (4-3)													
					FG	3P	FT	Re	bot	inds	Fo	uls	TD	40	то	от	Blo	cks	a.l.
		. Name		Min	M-A	M-A	M-A	on	DR	TOT	PF	FD	ir.	AO	10	31	88	BA	40*
	15	Ansley Almonor	F	29:43	4-7	4-7	0-0	0	2	2	2	0	12	3	1	0	0	0	9
	22			24:04	3-5	0-0	4-6	2	13	15	2	4	10	4	3	0	0	1	20
	00	Otega Oweh	G	33:59	4-11	0-1	6-9	2	4	6	2	6	14	1	2	1	1	2	10
	2	Jaxson Robinson	G	34:31	6-16	4-9	1-2	1	3	4	1	1	17	1	2	0	1	1	12
	4	Koby Brea	G	31:11	5-5	3-3	5-7	0	3	3	3	5	18	3	1	1	1	0	0
	7	Andrew Carr		01:29	0-0	0-0	0-0	0	0	0	0	0	0	0	1	0	0	0	-2
	10	Brandon Garrison		15:55	1-2	0-1	0-0	1	1	2	1	1	2	1	0	0	0	0	-16
	11	Travis Perry		05:07	0-1	0-1	0-0	0	0	0	2	0	0	0	0	0	0	0	-6
	9	Trent Noah		08:50	2-2	1-1	0-0	0	1	1	2	0	5	0	0	0	0	0	-1
	5	Collin Chandler		15:12	0-1	0-1	0-0	1	1	2	2	1	0	1	1	1	0	0	-1

				FG	3P	FT	Re	bou	ınds	Fo	uls	70	AS			Blo	cks	al-	Shooti	ng By Po	riod
NO.	Name		Min	M-A	M-A	M-A	on	DR	TOT	PF	FD	IP	AS	10	51	85	BA	+/-	1st FG%	10-33	30.3
7	Igor Milicio Jr.	F	30:38	6-10	4-8	3-4	1	8	9	4	4	19	4	0	0	0	0	-17	3PT%	5-20	25.1
34	Felix Okpara	C	23:55	2-5	0-0	0-2	5	2	7	1	0	4	2	0	0	2	0	-11	FT%	8-12	66.3
2	Chaz Lanier	G	31:02	5-14	3-10	2-2	1	3	4	1	2	15	0	0	1	0	1	-5	2nd FG%	15-39	38.5
5	Zakai Zeigler	G	34:49	5-18	1-11	2-3	2	2	4	2	5	13	6	1	2	0	2	-14	3PT%	6-25	24.1
15	Jahmai Mashack	G	29:19	1-5	0-0	4-4	1	2	3	3	3	6	0	0	2	0	0	-8	FT%	4-5	8
11	Jordan Gainey		20:41	2-9	2-8	0-0	2	2	4	2	1	6	1	3	0	0	0	8	GM FG%	25-72	34.3
8	Darlinstone Dubar		17:26	3-9	1-7	0-0	0	4	4	1	0	7	1	1	2	1	0	20	3PT%	11-45	24.
12	Cade Phillips		08:02	1-1	0-0	1-2	0	0	0	4	2	3	0	0	0	1	0	-2	FT%	12-17	70.6
3	Bishop Boswell		04:10	0-1	0-1	0-0	0	0	0	0	0	0	0	0	1	0	0	4	Dead	Ball Rebo	unds:
Tean	n			•	•		6	0	6			0		0							
Tota	ls			25-72	11-45	12-17	18	23	41	18	17	73	14	5	8	4	3	-5			

							recii	ilicai i	ouis	IONE
	UKY	TENN	Points from	IIKV	TENN	Period b				
Biggest lead	11 (2 <sup>nd</sup> 12:24)	3 (151 0:39)	Turnovers	5	15	Period t				
Best Scoring Run	6(1 <sup>st</sup> 17:16)	11(1510:39)		20	24		1st	2nd	TOT	
Lead Changes	6(1**17:16)	11(1-0:39)	Second Chance		20	UKY	30	48	78	
	2				20					
Times Tied	3		Fast Breaks	5	7	TENN	33	40	73	
Time with Lead	35:23	01:23	Bench	7	16					
						Score - Final				

				FG	3P	FT	Re	bou	inds	Fo	uls			то		Blo	icks		Shoot	ing By Po	riod
NO.	Name		Min	M-A	M-A	M-A	on	DR	TOT	Pf	FD	ΤP	AS	10	ST	85	BA	+/-	1 <sup>st</sup> FG%	18-26	69.29
7	Igor Milicio Jr.	F	24:52	3-5	1-2	1-1	0	4	4	3	2	8	3	3	0	1	0	11	3PT%	7-12	58.39
34	Felix Okpara	C	20:38	4-6	0-0	0-0	1	2	3	3	0	8	0	1	0	4	0	-1	FT%	2-3	66.79
2	Chaz Lanier	G	32:02	9-17	3-10	0-0	1	4	5	0	0	21	2	1	0	0	0	12	2 <sup>nd</sup> FG%	11-22	50.09
5	Zakai Zeigler	G	33:11	6-8	3-4	2-4	2	2	4	1	7	17	9	4	4	0	0	14	3PT%	2-9	22.29
15	Jahmai Mashack	G	25:31	1-3	0-1	0-0	0	2	2	0	1	2	2	2	1	1	0	14	FT%	1-2	509
11	Jordan Gainey		26:34	2-5	1-3	0-0	1	5	6	0	0	5	1	3	2	0	0	17	GM FG%	29-48	60.49
12	Cade Phillips		21:07	2-2	0-0	0-0	0	6	6	3	2	4	0	1	1	2	0	11	3PT%	9-21	42.99
8	Darlinstone Dubar		11:11	2-2	1-1	0-0	0	1	1	0	0	5	0	0	0	0	0	14	FT%	3.5	60.09
3	Bishop Boswell		04:54	0-0	0-0	0-0	0	1	1	1	0	0	1	3	0	0	0	-2	Dead	Ball Rebo	unds: 1,
Tear	n						0	3	3			0		1							
Tota	is			29-48	9-21	3-5	5	30	35	11	12	70	18	19	8	8	0	18			
													Т	echr	ical	Fou	ls::N	ONE			
Oklah	oma - 52		Re	ord: 16	7 (3-7)																
				50													o Berry			D. D.	

				FG	3P	FT	Re	bou	ınds	Fo	uls	70		то	~~	Blo	cks	4/-	Shooti	ng By P	eriod
NO.	Name		Min	M-A	M-A	M-A	OR	DR	TOT	Pf	FD	IP	AS	10	51	85	BA	+/-	1 <sup>st</sup> FG%	11-28	39.
10	Sam Godwin	F	13:31	1-4	0.0	2-2	4	2	6	0	4	4	0	0	0	0	1	-6	3PT%	3-10	30.1
14	Jalon Moore	F	31:14	4-12	2-5	2-2	0	4	4	3	2	12	0	1	1	0	2	-11	FT%	0-0	
0	Jeremiah Fears		28:01	3-8	0-3	2-2	0	1	1	1	1	8	1	3	2	0	1	-22	2nd FG%	6-25	24.1
2	Brycen Goodine	G	22:09	2-7	1-4	4-4	0	2	2	2	2	9	1	0	1	0	1	-14	3PT%	3-13	23.
15	Duke Miles	G	24:53		2-5	0-0	0	3	3	1	0	6	2	2	1	0	1	-5	FT%	12-12	10
1	Kobe Elvis		12:17	0-1	0-1	0-0	0	0	0	1	0	0	1	1	0	0	0	-19	GM FG%	17-53	32
5	Mohamed Wague		13:02		0-0	0-0	1	0	1	1	0	2	0	0	0	0	0	4	3PT%	6-23	26.
7	Dayton Forsythe		20:39	1-3	0-1	2-2	0	2	2	2	2	4	0	3	1	0	1	-2	FT%	12-12	100.0
35	Glenn Taylor Jr.		22:23	2-7	0-3	0-0	0	1	1	1	0	4	2	0	2	0	1	-7	Dead	Ball Reb	ounds:
45	Luke Northweather		09:51	0-0	0-0	0-0	0	0	0	0	0	0	1	1	0	0	0	-11			
24	Jacolb Fredson-Cole		02:00	1-1	1-1	0-0	0	0	0	0	0	3	0	0	0	0	0	3			
Tear	n						1	0	1			0		1							
Tota	is			17-53	6-23	12-12	6	15	21	12	11	52	8	12	8	0	8	-18			

		- (	Turriovers	9	14		1st	2nd	TOT	П
Best Scoring Run	9(2 <sup>rid</sup> 5:30)	7(2 <sup>nd</sup> 2:09)	Paint	36	20	TENN	45	ne.	70	ı
Lead Changes	2	2	Second Chance	11	4	IENN	45	25	/0	ı
Times Tied	-		Fast Breaks	4	2	OU	or	27	52	ı
Time with Lead	37:07	02:05	Bench	14	13	00	25	2/	52	ı
							•			

# **TENNESSEE BASKETBALL**



Rupp A 25 Mer								Micial	is: Joe	Lind	isay	, Vladinir		edal, AJ Desa
Inds TOT		uls FD	ΤP	AS	то	ST	Blc 88	cks BA	+/-	ſ		Shooti FG%	ng By Po 9-26	riod 34.6%
9	1	4	16	1	1	2	0	1	-4	Ш		3PT%	0-5	0.0%
4	2	2	8	0	1	1	1	1	-13	Ш		FT%	8-9	88.9%
6	4	3	10	1	0	0	0	1	-10	1	nd	FG%	14-28	50.0%
1	2	2	17	6	4	2	0	0	-12	Ш		3PT%	3-13	23.1%
3	3	0	0	0	1	0	1	1	0	Ш		FT%	7-10	70%
5	2	1	Ω	3	1	0	0	0	.12	H,	٠.,	row.	00.54	40.00

										c	tticial	is: Joe I	indsay, Vladim	r Voyard-T	adal, AJ De
FT	Re	bou	ınds	Fo	ouls	TD	AO	то	от	Blo	cks	+/-	Shoot	ing By Pi	ariod
M-A	OR	DR	TOT	PF	FD	115	AS	10	31	83	BA	4/*	1 <sup>st</sup> FG%	9-26	34.6%
1-3	3	6	9	1	4	16	1	1	2	0	1	-4	3PT%	0-5	0.0%
4-4	0	4	4	2	2	8	0	1	1	1	1	-13	FT%	8-9	88.9%
4-4	2	4	6	4	3	10	1	0	0	0	1	-10	2 <sup>nd</sup> FG%	14-28	50.0%
3-4	0	1	1	2	2	17	6	4	2	0	0	-12	3PT%	3-13	23.1%
0-0	1	2	3	3	0	0	0	1	0	1	1	0	FT%	7-10	70%
0-0	0	5	5	2	1	8	3	1	0	0	0	-12	GM FG%	23-54	42.6%
3-4	1	2	3	2	2	5	0	0	0	0	0	5	3PT%	3-18	16.7%

G	35:09	7-11	0-2	3-4	0	1	1	2	2	17	6	4	2	0	0	-12	3PT%	3-13	23.1%
G	26:20	0-1	0-0	0-0	1	2	3	3	0	0	0	1	0	1	1	0	FT%	7-10	70%
	32:10	4-12	0-4	0-0	0	5	5	2	1	8	3	1	0	0	0	-12	GM FG%	23-54	42.6%
	11:30	1-2	0-0	3-4	1	2	3	2	2	5	0	0	0	0	0	5	3PT%	3-18	16.7%
	03.58	0-2	0-1	0-0	0	0	0	0	0	0	0	1	1	0	0	-9	FT%	15-19	78.9%
					1	1	2			0		0					Dead	Ball Rebo	unds: 4, 1
		23-54	3-18	15-19	8	25	33	16	14	64	11	9	6	2	4	-11			
											Te	echn	ical	Fou	ls::N	ONE			
	Re	cord: 17	-7 (6-5	)															
		FG	3P	FT	R	lebo	unds	F	ouls	TP	40	то	от	Blo	ocks	4/-	Shoot	ing By Pi	arlod
	Min	M-A	M-A	M-A	٥	R DR	TOT	PF	FD	1"	l <sub>A2</sub>	10	101	88	BA	+/-	1 <sup>st</sup> FG%	12-29	41.4%
F	22:19	4-5	2-3	3-3	1	- 0	- 1	3	2	13	0	0	0	0	0	-6	3PT%	7.14	50.0%

Kenti	ucky - 75		Record	: 17-7 (6-5	)															
			FC	3P	FT	Re	ebou	inds	Fo	uls	ΤD	40	то	от	Blo	cks	a/-	Shoot	ng By Pi	riod
NO.	. Name	Mi	16-	A M-A	M-A	OR	DR	TOT	PF	FD	115	A3	10	31	88	BA	***	1 <sup>st</sup> FG%	12-29	41.4%
15	Ansley Almonor	F 22:	9 4-	5 2-3	3-3	1	0	- 1	3	2	13	0	0	0	0	0	ф	3PT%	7-14	50.0%
22	Amari Williams	F 21:	11 3-	5 0-0	0-1	0	3	3	4	3	6	2	3	0	1	0	16	FT%	2-2	100%
00	Otega Oweh (	31:	15 4-1	1 1-1	4-6	2	4	6	2	3	13	2	0	0	2	2	8	2nd FG%	14-23	60.9%
1		3 21:			0-0	0	3	3	1	2	6	4	0	3	0	0	8	3PT%	5-10	50.0%
4		33:			0-0	0	1	1	0	2	11	2	0	2	0	0	10	FT%	9-12	75%
7	Andrew Carr	19:	7 0-	3 0-2	2-2	0	2	2	0	2	2	0	2	0	0	0	16	GM FG%	26-52	50.0%
11	Travis Perry	12:	5 3-	4 2-3	0-0	0	0	0	1	0	8	0	1	0	0	0	-9	3PT%	12-24	50.0%
10	Brandon Garrison	17:	3 2-	5 1-3	0-0	0	5	5	2	1	5	1	2	0	1	0	-4	FT%	11-14	78.6%
9	Trent Noah	185	6 3-	4 3-4	2-2	0	2	2	1	1	11	1	0	0	0	0	18	Dead	Ball Rebo	unds: 0, 0
5	Collin Chandler	02:	4 0-	0-0	0-0	0	0	0	0	0	0	1	0	0	0	0	-2			
Tea	m					0	3	3	Г		0		0							
Tota	sis		26-	52 12-24	11-14	3	23	26	14	16	75	13	8	5	4	2	11			

							Te	chnica	el Fouls:
	TEN	UKY	Points from	TEN	UKY	Period	hy P	eriod S	Scoring
			Turnovers	8	12	-	1st	2nd	TOT
Best Scoring Run	5(1 <sup>st</sup> 16:51)	7(2 <sup>nd</sup> 2:41)	Paint	32	28				
Lead Changes		4	Second Chance	15	3	TEN	26	38	64
Times Tied		4	Fast Breaks	6	15	UKY	33	42	75
Time with Lead	02:25	35:27	Bench	13	26	UKT	33	42	/5

C	u,					02252	5 Mars	arich	Asser 25 Mer	nbly (	enter	, Bat	n Rou	ge		Officia	alac Jo	se Line	hay, Y	Aladimir Vo		dance: 8, Brian Don
enn	rssee - 65		Re	FG	3P	5) FT	Da	har	ınds	E	uls					Dia	cks		-	Choose	ng By Pi	riod
NO.	Name		Min	M-A	M-A	M-A			TOT			TP	AS	то	ST		BA	4/-	12	FG%	1027	37.0%
7	Igor Milicic Jr.	F	27:08	2-9	0-3	0-2	4	3	7	1	3	4	3	1	1	0	2	8		3PT%	4-13	30.8%
34	Felix Okpara	C	27:54	6-6	0-0	3-3	2	5	7	2	2	15	0	2	0	2	0	6		FT%	2-4	50%
2	Chaz Lanier	G	35:40	5-11	3-8	1-2	0	9	9	3	2	14	0	1	0	0	0	8	2"	d FG%	13-29	44.8%
5	Zakai Zeigler	G	34:34	6-14	1-5	4-6	0	0	0	2	5	17	3	4	2	0	0	3		3PT%	2.9	22.2%
15	Jahmai Mashack	G	36:12	2-5	1-2	4-6	4	4	8	4	4	9	1	0	1	0	1	5		FT%	11-17	64.7%
11	Jordan Gainey		17:25	2-7	1-3	0-0	0	2	2	2	0	5	1	2	2	0	1	0	GI	M FG%	23-56	41.1%
12	Cade Phillips		12:06	0-3	0-0	1-2	1	1	2	2	2	1	0	0	0	0	0	0		3PT%	6-22	27.3%
8	Darlinstone Dubar		05:28	0-1	0-1	0-0	1	0	1	0	1	0	1	1	0	0	0	-1		FT%	13-21	61.9%
3	Bishop Boswell		03:33	0-0	0-0	0-0	0	1	1	1	0	0	0	0	0	0	0	1	_	Dead	Ball Rebo	unds: 4, 0

				FG	3P	FT	Re	bou	ınds	Fo	uis					Blo	cks		Shoot	ing By Pi	arlod
NO.	Name		Min	M-A	M-A	M-A	OR	DR	TOT	PF	FD	TP	AS	то	ST	88	BA	+/-	1st FG%	1027	37.0%
10	Daimion Collins	F	20:56	4-4	1-1	0-3	1	2	3	4	3	9	0	2	1	2	0	-10	3PT%	3-15	20.0%
0	Vyctorius Miller	G	27:27	6-11	3-6	2-3	1	2	3	4	2	17	0	0	1	0	1	-1	FT%	0-1	0%
3	Curtis Givens III	G	28:31	3-9	2-7	0-0	1	2	3	1	3	8	0	3	1	0	0	-3	2 <sup>nd</sup> FG%	11-24	45.8%
4	Dji Bailey	G	36:27	2-8	0-3	1-2	1	1	2	1	1	5	2	0	3	0	1	-4	3PT%	4-12	33.3%
5	Cam Carter	G	34:41	3-10	1-6	5-5	0	1	1	2	3	12	2	2	0	0	0	0	FT%	10-15	66.7%
1	Jordan Sears		1522	0-4	0-3	2-2	0	1	1	3	1	2	1	1	2	0	0	-1	GM FG%	21-51	41.2%
6	Robert Miller III		19:04	2-2	0-0	0-1	2	7	9	4	3	4	3	1	0	2	0	4	3PT%	7-27	25.9%
2	Mike Williams III		13.59	1-2	0-1	0-0	0	0	0	0	1	2	0	1	1	0	0	-13	FT%	10-16	62.5%
11	Corey Chest		03:33	0-1	0-0	0-0	0	0	0	0	0	0	0	0	0	0	0	-2	Dead	Ball Rebo	ounds: 1. I
Tear	n		•	•	•	•	2	4	6			0		0				•			
Total	4			21 51	7.27	10.10	0	20	20	10	17	EO.	0	10	9		2	0			

	TENN	LSU							
E			Points from	TENN	LSU	Period b	w Pe	riod S	coring
		3 (1 <sup>36</sup> 16:41)	Turnovers	13	14		1st	2nd	TOT
Best Scoring Run	7(1 <sup>st</sup> 5:42)	7(2 <sup>nd</sup> 0:46)	Paint	32	20				
Lead Changes	- 4		Second Chance	27	8	TENN	26	39	65
Times Tied	- 4		Fast Breaks	10	8	LSU	23	36	59
Time with Lead	33:59	01:32	Bench	6	8	LSU	23	36	59

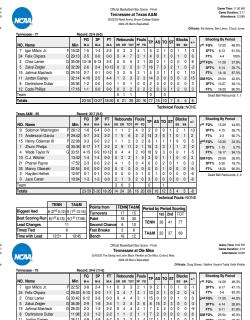


VANDY   TENN	Team						2	1	3		- 1	0		0				
VANDY   TENN	Totals			29-5	2 9-21	14-22	4 :	26 :	30	13 2	D)	81	17	5	1	5	2	5
Biggest lead   16 (1st 4.24) 6 (2st 5.28)   Points from   VANDY   TENN   Period by Period Scoring   Turnovers   11 7   Stat 2nd   TOT   Period Scoring   Turnovers   11 7   Stat 2nd   TOT   Period Scoring   Total Period Scoring   Total Period Scoring   Total Period Scoring   Turnovers   11 7   Stat 2nd   TOT   Period Scoring   Total Period S											Te	chn	ical l	ouls	:Ze	igle	r 2 <sup>nd</sup>	16:5
Seet Scoring Run   8(1 <sup>st</sup> 826)   9(2 <sup>nd</sup> 12:30)   Paint   28   36   VANDY   44   32   76					Points	from	V.	AND	Υþ	ENN	li	Perio	od b	/ Per	iod	So	orina	1
ead Changes 7 Second Chance 9 4 VANDY 44 32 76					Turno	vers	Т	11	Т	7	۱ħ			1st	2n	d	TOT	1
ead Changes 7   Second Chance 9 4   111111111111111111111111111111111	Best Scoring Run	8(158 8:26)	9(2 <sup>nd</sup> 12:	30)	Paint		Т	28	Т	36	۱ŀ							1
	Lead Changes		7	$\neg$	Secon	d Chanc	e	9	Т	4	Ш	VAI	NDY	44	3	2	76	
Fines Tied 5 Fast Breaks 6 9 TENN 31 50 81	Times Tied		5	$\neg$	Fast B	reaks	Т	6	Т	9	۱ħ	TE		04			04	1
Time with Lead 30:50 07:27 Bench 27 13 IENN 31 50 81	Time with Lead	30:50	07:27	_	Bench		Т	27	7	13	Ш	IE	NIN	31	9	,	81	

Uaba	ma - 76		Re	cord: 2	3-6 (12-	4)											2		ton Daily, Courtr	-,	
				FG	3P	FT	Re	bou	inds	Fo	uls			то		Blo	cks	+/-	Shooti	ng By Po	riod
NO.	Name		Min	M-A	M-A	M-A	OR	DR	TOT	PΕ	FD	IP	AS	10	51	BS	BA	4/-	1 <sup>st</sup> FG%	15-28	53.6
4	Grant Nelson	F	27:33	2-8	0-2	3-5	2	10	12	4	4	7	1	0	0	2	1	-1	3PT%	4-10	40.0
11	Clifford Omoruyi	C	23:12	2-5	0-0	1-2	2	5	7	2	1	5	0	2	0	1	0	-7	FT%	8-15	53.3
0	Labaron Philon	G	32:20	4-9	1-3	4-5	0	2	2	3	3	13	4	2	5	1	0	3	2nd FG%	10-32	31.3
1	Mark Sears	G	37:02	7-16	4-9	6-6	0	2	2	2	5	24	4	2	0	0	2	7	3PT%	5-14	35.7
8	Chris Youngblood	G	26:15	1-4	0-2	0-0	1	2	3	1	0	2	1	1	0	0	0	-4	FT%	9-11	81.8
10	Mouhamed Dioubate		19:20	3-5	0-0	2-3	2	4	6	3	3	8	1	1	1	1	0	-3	GM FG%	25-60	41.3
15	Jarin Stevenson		14:32	2-4	1-2	0-0	3	2	5	3	2	5	1	0	1	0	1	5	3PT%	9-24	37.5
2	Aden Holloway		16:21	4-9	3-6	0-3	0	1	1	3	3	11	0	2	1	0	1	-10	FT%	17-26	65.4
22	Aiden Sherrell		03:26	0-0	0-0	1-2	0	1	1	0	1	1	0	0	0	0	0	-5	Dead	Ball Rebo	unds:
Tear	n				_		3	1	4			0		2				•			
Tota	ls			25-60	9-24	17-26	13	30	43	21	22	76	12	12	8	5	5	-3			

enne	ssee - 79		Re	cord: 24	l-5 (11-	5)															
				FG	3P	FT	Re	bou	ınds	Fo	uls	70		то		Blo	cks	4/-	Shootin	ng By Po	riod
NO.	Name		Min	M-A	M-A	M-A	OR	DR	TOT	PΕ	FD	IP	AS	10	51	88	BA	+/-	1st FG%	13-34	38.2
7	Igor Milicic Jr.	F	19:39	1-2	1-2	0-0	0	5	5	5	0	3	3	3	0	0	0	0	3PT%	4-14	28.6
34	Felix Okpara	C	35:20	2-8	0-0	1-1	3	6	9	4	1	5	0	2	1	2	1	1	FT%	8-10	80
2	Chaz Lanier	G	32:48	7-16	2-8	2-4	0	4	4	2	5	18	2	2	1	0	0	7	2 <sup>nd</sup> FG%	13-27	48.1
5	Zakai Zeigler	G	29:56	4-10	2-3	5-9	0	1	1	2	5	15	4	2	1	0	3	3	3PT%	4-7	57.
15	Jahmai Mashack	G	34:07	3-5	1-1	4-5	1	5	6	2	4	11	2	1	3	2	0	5	FT%	11-16	68.8
11	Jordan Gainey		29:06	6-13	0-2	6-6	0	3	3	1	5	18	1	0	0	0	1	3	GM FG%	26-61	42.6
12	Cade Phillips		06:16	1-2	0-0	1-1	1	1	2	3	1	3	0	0	0	0	0	6	3PT%	8-21	38.
8	Darlinstone Dubar		10:32	2-5	2-5	0-0	0	0	0	3	0	6	1	0	0	1	0	-9	FT%	19-26	73.
3	Bishop Boswell		02:17	0-0	0-0	0-0	0	0	0	0	0	0	0	1	0	0	0	-1	Dead	Ball Rebo	unds:
Fear	n						2	0	2			0		1				$\Box$			
fota	ls			26-61	8-21	19-26	7	25	32	22	21	79	13	12	6	5	5	3			

	BAMA	TENN	Points from	BAMA	TENN	Period b	. n		
Biggest lead	9 (2 <sup>nd</sup> 10:15)	5 (1 <sup>st</sup> 17:03)	Turnovers	19	20	Period b			TOT
Best Scoring Run	10(1 <sup>st</sup> 2:04)	7(2 <sup>nd</sup> 0:00)	Paint	32	28				
Lead Changes	11		Second Chance	14	7	BAMA	42	34	76
Times Tied	9	1	Fast Breaks	11	6	TENN	38		79
Time with Lead	21:11	11:24	Bench	25	27	IENN	30	41	/9



11	Jordan Gainey		28:11	4-9	4-9	5-7	0	3	3	1	4	17	1	1	1	0	0	2	3PT%	12-31	38.7%
12	Cade Phillips		06:03	0-0	0-0	0-0	1	1	2	2	1	0	0	0	0	0	0	-2	FT%	14-17	82.4%
3	Bishop Boswell		03:21	0-0	0-0	0-0	0	2	2	0	0	0	1	0	0	0	0	0	Dead	Ball Rebo	ounds: 2,
Tean	1					•	2	0	2	Г		0		1							
Tota	ls			25-54	12-31	14-17	8	25	33	16	16	76	23	8	4	4	0	-2			
													Te	chn	ical	Foul	s::N	ONE			
Die M	lss - 78		Re	cord: 21	-9 (10-	7)															
				FG	3P	FT	Re	bout	nds	Fo	Ę	70	AS	70		Blo	cks	,	Shooti	ing By Pi	eriod
NO.	Name		Min	M-A	M-A	M-A	OR	DR	тот	PF	FD	IP	AS	10	51	BS	ВА	+/-	1# FG%	13-29	44.8%
0	Malk Dia	F	16:27	5-7	1-1	2-4	1	4	5	3	2	13	0	0	0	0	1	4	3PT%	5-11	45.5%
3	Sean Pedulla	G	35:59	3-11	1-5	0-0	2	2	4	0	2	7	6	2	0	0	1	-3	FT%	5-7	71.4%
	Jaylen Murray		25:30		1-3	0-1	0	2	2	2	1	9	2	1	0	0	0	6	2 <sup>nd</sup> FG%	18-39	46.2%
	Matthew Murrell		33:08		1-5	1-1	0	4	4	1	1	12	1	1	1	0	0	1	3PT%	0-8	0.0%
	Dre Davis	G	29:20	5-13	1-4	2-2	5	5	10	5	3	13	3	1	2	0	2	6	FT%	6-7	85.7%
4	Jaemyn Brakefield		23:42	8-9	0-1	3-3	1	1	2	3	3	19	2	0	0	0	0	8	GM FG%	31-68	45.6%
	Davon Barnes		23:38	0-3	0-0	0-0	2	1	3	0	1	0	0	0	0	0	0	1	3PT%	5-19	26.3%
7	Davon Barnes																				
1	Mikeal Brown-Jones		08:11	1-3	0-0	3-3	0	1	1	2	3	5	1	0	U	0	0	-6	FT%	11-14	78.6%
1				1-3	0-0	3-3 0-0	0	0	0	2 0	0	0	0	0	0 0	0 0	0	1		11-14 Ball Rebo	78.6% ounds: 0,

Totals			31-68	5-19	11-14	15 22	37	16	3 16	78	15	5	3	0	4	2
											T	echn	ical	Foul	s::N	ONE
	TN	OM	re	oints	from	TN	OM	a				eriod	0		3	
Biggest lead	9 (1 <sup>st</sup> 6:28)	4 (2 <sup>nd</sup> 2:3		urnov		10	17	Η	Pen		ist I	2nd		OT	4	
Best Scoring Run	6(2 <sup>nd</sup> 18:32)	9(1814:3	8) P	aint		20	46	1	-	_		_	_	_	1	
Lead Changes	1	2	S	econo	Chanc	e 9	13	1	TN	1	41	35		76		
Times Tied	1	3	F	ast B	eaks	2	15	1	ON	.	36	42	T	78	1	
Time with Lead	28:05	05:05	8	lench		24	24	1	UN	١.	30	42		/8		



# 2024-25 Tennessee Men's Basketball Combined Team Statistics In Conference games

Page 1/1 as of Mar 06, 2025

**Game Records** 

Record	Overall	Home	Away	Neutral
ALL GAMES	11-6	7-1	4-5	0-0
CONFERENCE	11-6	7-1	4-5	0-0
NON-CONFERENCE	0-0	0-0	0-0	0-0

Score by Periods				
Team	1st	2nd	ОТ	тот
Tennessee	532	663	0	1195
Opponents	517	607	0	1124

**Team Box Score** 

NI.	Diaman				Tota	ıl	3-Poi	nt	F-Thre	ow		Rebo	unds	;				A TO BLK STL P				
NO.	Player	GP-GS	MIN	AVG	FG-FGA	FG%	3FG-3FGA	3FG%	FT-FTA	FT%	OFF	DEF	TOT	AVG	PF	DQ	Α	то	BLK	STL	PTS	AVG
2	LANIER, Chaz	17-17	555:20	32.7	98-240	.408	51-140	.364	30-37	.811	7	72	79	4.6	29	0	9	19	2	9	277	16.3
5	ZEIGLER, Zakai	16-16	558:56	34.9	72-178	.404	29-82	.354	66-82	.805	13	29	42	2.6	31	0	111	44	3	35	239	14.9
11	GAINEY, Jordan	17-1	478:05	28.1	54-158	.342	20-74	.270	48-60	.800	13	46	59	3.5	35	1	33	19	5	17	176	10.4
7	MILICIC JR., Igor	16-16	433:05	27.1	52-112	.464	23-59	.390	28-38	.737	31	75	106	6.6	45	1	38	29	12	12	155	9.7
34	OKPARA, Felix	17-17	485:37	28.6	58-102	.569	1-1	1.000	28-37	.757	41	75	116	6.8	43	0	9	17	36	4	145	8.5
15	MASHACK, Jahmai	17-17	467:55	27.5	37-80	.463	9-20	.450	19-27	.704	21	50	71	4.2	37	0	27	15	9	18	102	6.0
8	DUBAR, Darlinstone	17-1	162:07	9.5	19-60	.317	10-37	.270	4-10	.400	12	17	29	1.7	12	0	11	7	3	4	52	3.1
12	PHILLIPS, Cade	17-0	205:51	12.1	20-35	.571	0-1	.000	9-21	.429	24	24	48	2.8	35	0	8	6	12	4	49	2.9
3	BOSWELL, Bishop	14-0	52:53	3.8	0-6	.000	0-5	.000	0-0	.000	0	8	8	0.6	3	0	7	7	0	2	0	0.0
Tea	ım										36	23	59					17				
Tot	al	17	3400		410-971	.422	143-419	.341	232-312	.744	198	419	617	36.3	270	2	253	180	82	105	1195	70.3
Op	ponents	17	3400		389-972	.400	130-424	.307	216-294	.735	186	386	572	33.6	289	3	187	178	65	103	1124	66.1

### **Team Statistics**

	UT	OP
Scoring	1195	1124
Points per game	70.3	66.1
Scoring margin	+4.2	
Field goals-att	410-971	389-972
Field goal pct	.422	.400
3 point fg-att	143-419	130-424
3-point FG pct	.341	.307
3-pt FG made per game	8.4	7.6
Free throws-att	232-312	216-294
Free throw pct	.744	.735
F-Throws made per game	13.6	12.7
Rebounds	617	572
Rebounds per game	36.3	33.6
Rebounding margin	+2.6	
Assists	253	187
Assists per game	14.9	11.0
Turnovers	180	178
Turnovers per game	10.6	10.5
Turnover margin	-0.1	
Assist/turnover ratio	1.4	1.3
Steals	105	103
Steals per game	6.2	6.3
Blocks	82	65
Blocks per game	4.8	3.8
Winning streak	0	
Home win streak	4	
Attendance	170617	105430
Home games-Avg/Game	8-21327	9-11714
Neutral site-Avg/Game	-	0-0

### **Team Results**

Date	Opponent		Score	Att.
01/04/2025	Arkansas	W	76-52	21678
01/07/2025	at Florida	L	43-73	11011
01/11/2025	at Texas	W	74-70	10195
01/15/2025	Georgia	W	74-56	19239
01/18/2025	at Vanderbilt	L	75-76	14316
01/21/2025	Mississippi St.	W	68-56	21678
01/25/2025	at Auburn	L	51-53	9121
01/28/2025	Kentucky	L	73-78	22272
02/01/2025	Florida	W	64-44	21678
02/05/2025	Missouri	W	85-81	20002
02/08/2025	at Oklahoma	W	70-52	10162
02/11/2025	at Kentucky	L	64-75	20076
02/15/2025	Vanderbilt	W	81-76	21678
02/22/2025	at Texas A&M	W	77-69	12989
02/25/2025	at LSU	W	65-59	8522
03/01/2025	Alabama	W	79-76	22392
03/05/2025	at Ole Miss	L	76-78	9038



# 2024-25 Tennessee Men's Basketball Combined Team Statistics All games

Page 1/1 **as of Mar 06, 2025** 

Game Records

Record	Overall	Home	Away	Neutral
ALL GAMES	24-6	15-1	6-5	3-0
CONFERENCE	11-6	7-1	4-5	0-0
NON-CONFERENCE	13-0	8-0	2-0	3-0

Score by Periods				
Team	1st	2nd	ОТ	тот
Tennessee	1033	1203	0	2236
Opponents	869	986	0	1855

**Team Box Score** 

ıea	m Box Score																					
N <sub>0</sub>	Player				Tota	l	3-Poi	nt	F-Thre	ow		Reb	ounds									
IVO.	riayei	GP-GS	MIN	AVG	FG-FGA	FG%	3FG-3FGA	3FG%	FT-FTA	FT%	OFF	DEF	TOT	AVG	PF	DQ	Α	то	BLK	STL	PTS	AVG
2	LANIER, Chaz	30-30	935:11	31.2	188-440	.427	102-251	.406	54-69	.783	15	103	118	3.9	49	1	29	31	3	25	532	17.7
5	ZEIGLER, Zakai	29-29	993:13	34.2	118-297	.397	51-158	.323	104-127	.819	16	73	89	3.1	54	1	216	87	8	58	391	13.5
11	GAINEY, Jordan	30-1	824:01	27.5	103-259	.398	39-124	.315	84-105	.800	24	78	102	3.4	57	1	56	30	14	33	329	11.0
7	MILICIC JR., Igor	29-29	763:23	26.3	104-220	.473	32-99	.323	54-72	.750	58	155	213	7.3	73	2	66	43	22	20	294	10.1
34	OKPARA, Felix	30-30	764:01	25.5	96-163	.589	1-1	1.000	41-58	.707	73	121	194	6.5	68	0	10	34	54	6	234	7.8
15	MASHACK, Jahmai	30-30	847:44	28.3	61-130	.469	16-42	.381	42-56	.750	36	87	123	4.1	68	0	42	29	19	49	180	6.0
43	CARR, Cameron	4-0	42:13	10.6	5-8	.625	2-5	.400	7-9	.778	1	5	6	1.5	5	0	4	1	2	0	19	4.8
13	ESTRELLA, J.P.	3-0	30:43	10.2	6-9	.667	0-0	.000	2-3	.667	3	5	8	2.7	4	0	1	0	2	0	14	4.7
12	PHILLIPS, Cade	30-0	434:60	14.5	55-86	.640	0-1	.000	28-52	.538	50	53	103	3.4	47	0	20	14	26	8	138	4.6
8	DUBAR, Darlinstone	25-1	253:11	10.1	34-89	.382	15-54	.278	7-14	.500	16	36	52	2.1	19	0	13	12	4	7	90	3.6
23	HURST, Grant	6-0	09:42	1.6	4-8	.500	0-3	.000	0-0	.000	0	1	1	0.2	2	0	1	1	0	1	8	1.3
21	DUNCAN, Campbell	3-0	04:54	1.6	1-1	1.000	0-0	.000	0-0	.000	0	0	0	0.0	0	0	0	0	0	0	2	0.7
3	BOSWELL, Bishop	24-0	91:38	3.8	2-10	.200	0-5	.000	1-2	.500	5	10	15	0.6	8	0	13	12	0	4	5	0.2
24	PAULL, Gavin	3-0	04:54	1.6	0-1	.000	0-0	.000	0-0	.000	0	2	2	0.7	0	0	0	0	0	0	0	0.0
Tea	am										55	42	97					26				
Tot	tal	30	6000		777-1721	.451	258-743	.347	424-567	.748	352	771	1123	37.4	454	5	471	320	154	211	2236	74.5
Оp	ponents	30	6000		645-1709	.377	216-774	.279	349-477	.732	321	633	954	31.8	515	6	297	363	92	178	1855	61.8

# **Team Statistics**

	UT	OP
Scoring	2236	1855
Points per game	74.5	61.8
Scoring margin	+12.7	
Field goals-att	777-1721	645-1709
Field goal pct	.451	.377
3 point fg-att	258-743	216-774
3-point FG pct	.347	.279
3-pt FG made per game	8.6	7.2
Free throws-att	424-567	349-477
Free throw pct	.748	.732
F-Throws made per game	14.1	11.6
Rebounds	1123	954
Rebounds per game	37.4	31.8
Rebounding margin	+5.6	
Assists	471	297
Assists per game	15.7	9.9
Turnovers	320	363
Turnovers per game	10.7	12.1
Turnover margin	+1.4	
Assist/turnover ratio	1.5	0.0
Steals	211	178
Steals per game	7.0	5.9
Blocks	154	92
Blocks per game	5.1	3.3
Winning streak	0	
Home win streak	4	
Attendance	318758	137950
Home games-Avg/Game	16-19922	11-1254
Neutral site-Avg/Game	-	3-6347

# **Team Results**

Date	Opponent		Score	Att.
11/04/2024	Gardner-Webb	W	80-64	17813
11/09/2024	at Louisville	W	77-55	16976
11/13/2024	Montana	w	92-57	16916
11/17/2024	Austin Peay	w	103-68	17232
11/21/2024	vs Virginia	W	64-42	2077
11/22/2024	vs Baylor	W	77-62	2119
11/27/2024	UT Martin	w	78-35	17314
12/03/2024	Syracuse	w	96-70	21678
12/10/2024	vs Miami (FL)	w	75-62	14846
12/14/2024	at Illinois	w	66-64	15544
12/17/2024	Western Caro.	w	84-36	16866
12/23/2024	Middle Tenn.	w	82-64	20706
12/31/2024	Norfolk St.	w	67-52	19616
01/04/2025	Arkansas	W	76-52	21678
01/07/2025	at Florida	L	43-73	11011
01/11/2025	at Texas	W	74-70	10195
01/15/2025	Georgia	w	74-56	19239
01/18/2025	at Vanderbilt	L	75-76	14316
01/21/2025	Mississippi St.	w	68-56	21678
01/25/2025	at Auburn	L	51-53	9121
01/28/2025	Kentucky	L	73-78	22272
02/01/2025	Florida	w	64-44	21678
02/05/2025	Missouri	w	85-81	20002
02/08/2025	at Oklahoma	w	70-52	10162
02/11/2025	at Kentucky	L	64-75	20076
02/15/2025	Vanderbilt	W	81-76	21678
02/22/2025	at Texas A&M	W	77-69	12989
02/25/2025	at LSU	W	65-59	8522
03/01/2025	Alabama	w	79-76	22392
03/05/2025	at Ole Miss	L	76-78	9038

# BROADCAST MEDIA CHEAT SHEET | Projected starters noted with orange numbers

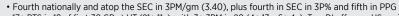




luh-NEER

5th • G • 6-5 • 207 • Nashville, Tenn. / North Florida / The Ensworth School

			-, -					
	GP-GS	PPG	RPG	APG	MPG	FG%	3P%	FT%
24-25	30-30	17.7	3.9	1.0	31.2	42.7	40.6	78.3
Career	134-79	10.9	3.3	1.2	25.1	46.0	40.7	84.0
Car. Hi	ghs Pts	: 35 I	<b>Reb:</b> 10	Ast:	5 <b>Stl</b> :	5 <b>B</b> II	k: 2	Min: 48



• 17+ PTS in 19 of first 30 GP at UT (21+ 11x), with 3+ 3PM in 20 (4+ 13x, 6+ 4x); Two DI offers as HS senior

- 30 PTS (8-13 3P) at #7 Texas A&M (2/22/25); Only player with 30+ in AP top-10 SEC road win in last 20 years
- Averaged 25.5 ppg on 13-22 3P at Baha Mar Champ. (won MVP, SEC POTW & two NPOTW honors) • 2023-24 First Team All-ASUN, finishing first in 3P% (44.0) and 3PM/gm (3.31), second in PPG (19.7)
- and FT% (88.0), third in FGM (214) and sixth in FG% (51.0); Per KenPom, No. 13 in DI in TS% (66.3) • Fifth in DI last year in 3P%, eighth in 3PM/gm, No. 33 in FT%, No. 42 in PPG; Co-fourth with 3+ 3PM 23x





### BISHOP BOSWELL

Fr. • G • 6-4 • 203 • Charlotte, N.C. / Myers Park

	GP-GS	PPG	RPG	APG	MPG	FG%	3P%	FT%
Career	24-0	0.2	0.6	0.5	3.8	20.0	-	50.0
Car. Hi	ghs Pts	:2	<b>Reb:</b> 3	Ast:	3 Stl	:1 BII	<b>k:</b> 0	Min: 11

• Tied a career-high with 3 AST in win over #5/6 Florida (2/1/25) with Zakai Zeigler out due to injury Unanimous four-star recruit finished No. 61 in ESPN's national rankings and No. 69 on Rivals' list

Averaged 11.5 ppg, 5.9 apg, 5.0 rpg and 1.8 spg as a senior (HighSchoolOT.com First Team All-State)

• Played two years of HS football, earning all-conference honors as a wide receiver as a sophomore

· Same hometown as six former UT players, including first-rounder Jaden Springer (2020-21), SEC Player of the Year Tony White (1983-87) and two-time SEC Player of the Year Grant Williams (2016-19)





LAST 14 GP 15.5p, 73a, 2.3s, 36.9 3P% **ZAKAI ZEIGLER** 

Zuh-KY ZEE-Glur Sr • G • 5-9 • 172 • Long Island N.Y. / Our Saviour Lutheran School

			,,	, -					
	GP-GS	PPG	RPG	APG	MPG	FG%	3P%	FT%	i
24-25	29-29	13.5	3.1	7.4	34.2	39.7	32.3	81.9	
Career	130-75	11.1	2.6	5.3	29.0	38.7	33.2	79.4	Ī
Car. Hi	ahs Pts	: 26	<b>Reb:</b> 10	Ast:	15 Stl:	6 <b>B</b> l	<b>k</b> : 2	Min: 40	,

• Fourth nationally in APG (7.4); Ninth-rated player in DI by KenPom.com and No. 10 by EvanMiya.com

• On pace to be ninth Power Five player this century with 13.5 PPG, 7.0 APG & 2.0 SPG (A. Baldwin, B. Smith, M. Nowell, K. Dunn, T. Ford, B. Knight, C. Thomas, O. Cook); 6+ AST in 24 of 29 GP (8+ in 14)

- One of 10 to twice lead SEC in APG; One of two ever in SEC with 1300 PTS, 600 AST & 200 STL (K. Reid) UT leader in STL (239), No. 2 in AST (688; No. 4 in SEC); Over 2x as many PTS/AST D-D (11) as any other Vol
- Blue Ribbon Yearbook Preseason Second Team All-American: Preseason First Team All-SEC choice
- UT's second SEC DPOY: Fourth 3x SEC All-Defensive Team honoree ever: 2023-24 First Team All-SEC





### IGOR MILIČIĆ JR.

EE-gore MILL-ih-chich

	GP-GS	PPG	RPG	APG	MPG	FG%	3P%	FT%
24-25	29-29	10.1	7.3	2.3	26.3	47.3	32.3	75.0
Career	111-81	8.9	5.7	1.3	23.5	47.5	34.9	77.9
Car. Hi	ghs Pts	: 26 I	<b>Reb:</b> 18	Ast:	5 <b>Stl</b> :	3 <b>BI</b>	<b>k:</b> 5	Min: 44

Among five in SEC in last 15 years with 19P/9R/4A 3x in a season (Broome, T. Radford, B. Simmons, G. Williams)

- Tallied 10+ PTS and/or REB 16x at UT with four D-D; 23 PTS on 11/14 FG vs. Austin Peay (11/17/24)
- 13 PTS, 18 REB & 5 AST vs. #23 Arkansas (1/4/25) in first SEC game (most REB by Vol since 3/23/14) • 2023-24 Third Team All-AAC, placing second in DRPG (7.0), fourth in RPG (8.5), fourth in D-D (10),
- sixth in FT% (81.8), ninth in BPG (1.1) and No. 10 in 3P% (37.6); Tied for No. 23 nationally in DRPG
- One of three in DI to average 12.5 ppg and 8.0 rpg on 48/37/81 shooting splits last year (J. Crews, Q. Post)
- Played for Polish National Team in 2024 Olympic Qualifying; Father, Igor Sr., is team's head coach





DARLINSTONE DUBAR

DAR-lin-stone doo-BAR

5th • G • 6	3-6 • 220 • C	Charlotte	e, N.C. / Ho	ofstra/l	owa Stat	e / Scotl	and Can	ıpus (Pa
	GP-GS	PPG	RPG	APG	MPG	FG%	3P%	FT%
24-25	25-1	3.6	2.1	0.5	10.1	38.2	27.8	50.0
Career	141-107	10.3	4.5	1.0	24.5	51.2	36.9	69.3
Car Hi	ahe Dte	• 70 I	2 <b>ob</b> • 1/	Act.	5 C+1-	5 RI	k- 1	din: 4

- Had 12 PTS, season-high 6 REB and 3-of-5 3P tally at Texas (1/11/25), plus hit go-ahead 3P with 3:57 left • 2023-24 Second Team All-CAA, ranking third in FGM (223), sixth in PPG (17.8), eighth in 3PM (73)
- and No. 10 in RPG (6.8); Per KenPom, No. 38 nationally in TS% (62.3) and No. 44 in eFG% (63.9)
- One of six in DI last year with 585 PTS, 220 REB, 45 AST, 35 STL and 30 BLK, joining Devin Carter, Tristan Enaruna, Kyle Filipowski, Riley Minix and Great Osobor (only one with with under 50 TOV)
- Scored 16+ points 21 times in 2023-24 (20+ 12x) and logged 10+ rebounds eight times (12+ twice)
- Totaled 24 points on 7-of-11 3Ps at #21/19 Duke on 12/12/23; Owns a liberal arts degree from Hofstra





# AST TWO GP , 36.4 3P%, 84.6 FT% JORDAN GAINEY

Sr. • G • 6-4 • 190 • Tucson, Ariz. / USC Upstate / South Kent School (Conn.)

	GP-GS	PPG	RPG	APG	MPG	FG%	3P%	FT%
24-25	30-1	11.0	3.4	1.9	27.5	39.8	31.5	80.0
Career	130-62	11.6	2.8	1.9	27.0	40.8	36.3	80.9
Car. Hi	ghs Pts	: 28	Reb: 7	Ast:	6 Stl	5 <b>BI</b>	<b>k:</b> 3	Min: 44

- Scored 12+ points in 12 of first 30 games of 2024-25 after doing so seven total times in 2023-24
- Tallied 23 points, his most at UT, and game-winning buzzer-beater at Illinois (12/14/24), with 18 in last 14 min.
- Had 16 PTS, 5 AST, 4 REB & 3 STL vs. #5/6 Florida (2/1/25) in first UT start (last Vol with that line was 2/7/24) • Last season, seventh Vol in 32 years (1992-2024) with 87.0 FT% on at least 1.5 FTA/gm (min. 10 GP)
- Two-time All-Big South (first team in 2022-23) and the 2021-22 Big South Freshman of the Year
- Registered a 49.3 3P% (74-of-150) in 2021-22, which would have led the nation if he qualified
- · Eldest son of associate head coach Justin Gainey; Initially inked with Pima C.C. (Ariz.) as 2020 recruit





### **CADE PHILLIPS**

So. • F • 6-9 • 216 • Jacksonville, Ala. / Link Academy (Mo.)

	GP-GS	PPG	RPG	APG	MPG	FG%	3P%	FT%
24-25	30-0	4.6	3.4	0.7	14.5	64.0	0.0	53.8
Career	43-0	3.5	2.8	0.6	11.9	64.0	0.0	59.0
Car. Hi	ghs Pts	:13 I	<b>Reb:</b> 9	Ast:	3 <b>Stl</b>	:1 BI	<b>k:</b> 5	Min: 28

- Would be top-50 nationally in OR% (14.0) if qualified, per KenPom; 3+ OREB in 11 of 30 GP this year
- Logged 10+ PTS 5x and 6+ REB 7x in 2024-25; Highs of 13 PTS and 9 REB vs. Austin Peay (11/17/24) • Played more total minutes (79) in first five games of 2024-25 than he did in all of 2023-24 (78)
- Helped lead Link Academy to a 27-1 record, GEICO Nationals title and ESPN final No. 1 ranking
- · His dad (John David Phillips), uncle (Brodie Croyle) and grandfather (John Croyle) played football at Alabama, while mom (Reagan Phillips) played basketball there; Dad and uncle also wore No. 12
- Grew up on Big Oak Ranch, a large Christian home for children run by members of his family, in Alabama





### J.P. ESTRELLA

Uh-STRELL-Uh

On L .	0-11 - 200	n.ong	IDOIOUE	JII, IVIdi	IIC / DIE	WSIEI A	AUdue	IIIY (IV.N.
	GP-GS	PPG	RPG	APG	MPG	FG%	3P%	FT%
24-25	3-0	4.7	2.7	0.3	10.2	66.7	-	66.7
Career	28-0	1.9	1.0	0.1	5.5	70.0	-	70.6
Car Hi	ahe Dte	- Q	Dah. 5	Act.	1 SH	· - RI	<b>k</b> • 1	Min: 15

• Announced on 11/25/24 as out for the season for a surgery on his left foot (only 3 GP in 2024-25)

- One of 21 in DI (just two in SEC) to shoot 71% on 20+ FGA in 2023-24; High of 15 mins. in Elite Eight
- Unanimous four-star, top-80 recruit ranked as high as No. 57 by Rivals; UT's first player from Maine
- Attended local South Portland HS for two years and led the team to a state title as a junior in 2021-22, averaging 20.2 ppg, 11.8 and 4.1 bpg; Transferred to Brewster Academy his senior year
- Mother, Allie, played at Boston College from 1995-99 (her career ended at UT in NCAA Round of 32)





### LAST THREE GP 9.0p, 6.0r, 1.7a, 1.3s JAHMAI MASHACK

Juh-MY MAY-Shack Sr. • G • 6-4 • 202 • Fontana, Calif. / Etiwanda

	GP-GS	PPG	RPG	APG	MPG	FG%	3P%	FT%
24-25	30-30	6.0	4.1	1.4	28.3	46.9	38.1	75.0
Career	129-51	4.1	2.6	1.2	17.6	44.3	35.3	66.9
Car. Hi	ghs Pts	: 16	<b>Reb:</b> 8	Ast:	5 Stl	: 5 BI	k: 2	<b>Min:</b> 36

- Seventh in DI since 2010-11, per CBB Ref, with a career 6.32 defensive box plus/minus (DBPM), good for second-best among active players; Leads all DI players in single-season DBPM in 2024-25 (7.3)
- Had 11 PTS, 6 REB, 3 STL & 2 BLK against #6 Alabama (3/1/25) and hit game-winning buzzer-beater
- Went 5-5 on FGs in victory over #23 Georgia (1/15/25), the fifth UT guard in last 20 years to do so
- Baha Mar Champ. All-Tourn. Team; Tabbed CBB's best defender by Jon Rothstein, NDPOY by Ron Slay · Second year on of NCAA MBB Oversight Committee's Student-Athlete Engagement Group; Chair of SEC MBB Leadership Council (third year as UT's rep.); Father, mother, brother, sister all are/were DI athletes





Jr. • F • I	6-11 • 235	<ul> <li>Lago</li> </ul>	ıs, Nigeri	ia / Ohi	io State	/Link	Acader	ny (Mo.)
	GP-GS	PPG	RPG	APG	MPG	FG%	3P%	FT%
24-25	30-30	7.8	6.5	0.3	25.5	58.9	100.0	70.7
Career	100-75	6.0	5.5	0.4	21.3	58.7	16.7	64.3
Car. Hi	ighs Pts	: 16	<b>Reb:</b> 15	Ast:	2 <b>Stl</b> :	4 B	l <b>k:</b> 5	Min: 35

- No. 16 among active DI players in career BPG (1.81); Of 195 FGM last two years, 109 are via dunks (55.9%)
- Co-career high 16 PTS at Vanderbilt (1/18/25) on 7-7 FG (fourth time in last 20 years a Vol went 7-7)
- Had 15 PTS on 6-6 FG at LSU (2/25/25); One of 13 in SEC in last 20 years with two 6-6+ FG games in a season
- 2+ BLK 41 times in last two years, No. 5 in DI, behind Kalkbrenner, Broome, J. Vander Baan, M. Rubin • One of two DI players in 2023-24, alongside NCAA blocks leader Isaiah Cozart, to notch 60-plus
- blocks and register at least one in every appearance; Finished with 83, good for ninth nationally Unanimous four-star recruit, ranked No. 62 by ESPN; Prep teammate of VFL/NBA draftee Julian Phillips