# **TENNESSEE**



## MEN'S BASKETBALL

12 SEC CHAMPIONSHIPS | 26 ALL-AMERICANS | 13 SEC PLAYERS OF THE YEAR | 52 NBA DRAFT PICKS

## THE MATCHUP

#### #2/#2 TENNESSEE VOLUNTEERS

18-3, 7-1 SEC

Head Coach: Rick Barnes (Lenoir-Rhyne, 1977) Record at Tennessee: 168-84 (.667) / 8th year Career Record: 772-398 (.660) / 36th year

vs. Florida: 8-2 / all with Tennessee

## **FLORIDA GATORS**

12-9, 5-3 SEC

Head Coach: Todd Golden (St. Mary's [Calif.], 2008) Record at Florida: 12-9 (.571) / 1st year Career Record: 69-45 (.605) / 4th year

vs. Tennessee: First meeting

#### GAME 22 | TENNESSEE at FLORIDA - Wednesday, Feb. 1, 2023 | 7:01 p.m. ET | Gainesville, Fla. | Exactech Arena (10,151)



#### **BROADGAST INFORMATION**

TV | ESPN2

Kevin Fitzgerald, PxP Jimmy Dykes, analyst Todd Jones, producer

VIDEO STREAM

ESPN.com and ESPN app

RADIO | Vol Network

Bob Kesling, PxP Bert Bertelkamp, analyst Tim Berry, engineer

SATELLITE RADIO | SiriusXM

SiriusXM: 81 | SXM App: 81



FLORIDAGATORS.COM

#### **PROBABLE STARTERS**

Tennessee			Ht.	Wt.	Yr.	Hometown	PPG	RPG	Other
G	5	Zakai Zeigler	5-9	171	So.	Long Island, N.Y.	11.2	4.3	5.1 apg
G	25	Santiago Vescovi	6-3	192	Sr.	Montevideo, Uruguay	12.2	4.3	.354 3FG%
F	2	Julian Phillips	6-8	198	Fr.	Blythewood, S.C.	9.7	5.1	2.0 orpg
F	30	Josiah-Jordan James	6-6	224	Sr.	Charleston, S.C.	10.1	4.5	.353 3FG%
F	13	Olivier Nkamhoua	6-9	236	Sr.	Helsinki, Finland	11.0	5.1	.597 FG%
Florida		Ht.	Wt.	Yr.	Hometown	PPG	RPG	Other	
G	11	Kyle Lofton	6-3	188	Gr.	Hillside, N.J.	8.5	2.9	3.1 apg
G	0	Myreon Jones	6-3	177	Gr.	Birmingham, Ala.	5.1	3.0	2.2 apg
G	5	Will Richard	6-4	206	So.	Fairburn, Ga.	10.2	4.5	.402 3FG%
G	24	Riley Kugel	6-5	207	Fr.	Orlando, Fla.	6.8	2.3	.429 FG%
F	12	Colin Castleton	6-11	250	5th	Deland, Fla.	14.9	7.6	3.2 bpg

## ONE FLY, WE ALL FLY

#### THE SERIES

- · Tennessee leads its all-time series with Florida, 80-58, dating to 1927.
- But when the series is contested in Gainesville, the Gators hold a 36-26 advantage. • Tennessee is 1-4 in its last five trips
- to Exactech Arena, with the lone win in that span coming in 2019. when the Vols were ranked No. 3.
- · The Volunteers won last season's lone meeting, rallying from a 13-point deficit to post a 78-71 victory in Knoxville. See Page 4.
- Santiago Vescovi was 5-for-8 from 3-point range in last season's win over Florida. His 23 points tied a then-career-high.
- The Vols have won six straight SEC true road games (nine straight SEC games away from home including the 2022 SEC Tournament).
- · In SEC road games, the Vols are undefeated and allowing only 54.0 points per game.
- · Tennessee's four-game win streak is the longest active win streak among league teams.

## **SCOUTING REPORT**

- The Vols have held the No. 2 spot in the NCAA's NET ratings since Jan. 3.
- During SEC play, Tennessee leads the league in scoring defense (55.1 ppg), field-goal percentage (.478), 3-point percentage (.356), FT percentage (.777), assists (17.6) and assist/turnover ratio (1.42).
- In its last 24 games against SEC opponents, the Vols are 22-2 with wins over every league opponent except Alabama (no meetings).
- Reigning SEC Player of the Week Zakai Zeigler is averaging a league-best 7.3 assists during SEC play and has dished out 27 assists in UT's last three games.
- In UT's two wins last week, Santiago **Vescovi** led the team in rebounding with 7.5 per game. He is three 3-point makes shy of fourth place on the program's all-time list.
- Tennessee has two wins over teams with a current top-10 NET rating-No. 8 Kansas and No. 9 Texas. UT is one of only six teams in the country that can claim that.

## THE NATION'S BEST DEFENSE

- · For the 10th straight week, the Volunteers own the best adjusted defensive efficiency in the country per KenPom, allowing only 84.1 points per 100 possessions. For more on UT's defense, see Page 3.
- · Tennessee owns the nation's best scoring defense (54.5 ppg), fieldgoal percentage defense (.345) and 3-point defense (.220).
- 10 times this season, the Vols have held their opponents to 50 points or less
- Only three teams have reached the 70-point mark against these Vols.
- · Only four opposing players have scored 20 or more points against the Vols this season.
- In 21 games, Tennessee opponents have managed to make only 103 3-pointers-just 4.9 per game.
- · Tennessee has trailed at the break only three times this season and is outscoring its opponents 35.5 ppg to 25.0 ppg in first-half action (+10.5 ppg).

## **2022-23 SCHEDULE**

18-3
7-1
11-2
10-1
4-1
4-1

DATE	OPPONENT (TV) TIM	E/RESUL
028	vs. Gonzaga (Exh.)	W, 99-80
N7	Tennessee Tech (SEC Network+)	W, 75-43
N13	vs. Colorado (ESPN)	L. 78-60
N16	Florida Gulf Coast (SEC Network+)	W. 81-50
N23	1-vs. Butler (ESPN2)	W. 71-4
N24	1-vs. USC (ESPN2) W	, 73-66 O
N25	1-vs. #3 Kansas (ESPN)	W, 64-50
N30	McNeese State (SEC Network)	W, 76-40
D4	Alcorn State (SEC Network+)	W, 94-40
D7	Eastern Kentucky (SEC Network)	W, 84-4
D11	2-vs. #13 Maryland (FOX Sports 1)	W. 56-5
D17	at #9 Arizona (ESPN2)	L, 75-70
D21	Austin Peay (SEC Network+)	W, 86-4
D28	at Ole Miss* (SEC Network)	W, 63-5
J3	Mississippi State* (ESPNU)	W, 87-5
J7	at South Carolina* (SEC Network)	W, 85-4
J10	Vanderbilt* (SEC Network)	W. 77-6
J14	Kentucky* (ESPN)	L, 63-5
J17	at Mississippi State* (ESPN2)	W, 70-5
J21	at LSU* (ESPN)	W, 77-5
J25	Georgia* (SEC Network)	W, 70-4
J28	3-vs. #10 Texas (ESPN)	W, 82-7
F1	at Florida* (ESPN2)	7 p.m
F4	#25 Auburn* (ESPN)	2 p.m
F8	at Vanderbilt* (SEC Network)	7 p.n
F11	Missouri* (SEC Network)	6 p.n
F15	Alabama* (ESPN2/ESPNU)	7 p.n
F18	at Kentucky* (CBS)	1 p.n
F21	at Texas A&M* (TBD)	7 p.n
F25	South Carolina* (SEC Network)	6 p.n
F28	Arkansas* (TBD)	9 p.n
M4	at Auburn* (ESPN/ESPN2) Noon,	2 or 4 p.m
M8-12	4-SEC Tournament	

#### Schedule Key

1-Battle 4 Atlantis (Paradise Island, Bahamas.) 2-Hall of Fame Invitational (New York, N.Y.) 3-SEC/Big 12 Challenge 4-SEC Tournament (Nashville, Tenn..)

All Times Eastern: Opponent Rankings are AP



Are you viewing these game notes on a wifi-enabled device? If so, click on any game's score above to view the video highlights from that contest.

## **WINNING IS A HABIT**

The Volunteers have finished with single-digit losses in four of the previous five seasons. Tennessee is the **only** program in the SEC that can make that claim. The Vols boast a .737 win percentage dating to the start of the 2017-18 campaign (137-49).

# **OUICK FACTS**

#### **THE BASICS**

Location: Knoxville, Tenn. Founded: 1794 Conference: Southeastern Enrollment: 33,805 Colors: Orange & White Nickname: Volunteers Mascot: Smokey Band: Pride of the Southland

University President: Randy Boyd Knoxville Chancellor: Dr. Donde Plowman Faculty Athletics Rep: Dr. Matt Harris Director of Athletics: Dr. Danny White Athletic Department Phone: 865-974-1220 Ticket Office Phone: 1-800-332-VOLS (8657)

#### **COURT FACTS**

#### THOMPSON-BOLING ARENA

Normal Capacity: 21,678 Record in Arena: 436-139 (.758), 36th season Record on Current Court: 104-21 (.832), 8th season Largest Crowd: 25,610 vs. Kentucky (1/21/89) Largest Crowd at Current Capacity: 22,326 vs. Gonzaga (1/7/09)

## **MEDIA INFORMATION**

#### **CREDENTIALS**

Outlets interested in obtaining credentials to cover Tennessee basketball home games must apply for credentials via Sports Systems:

www.sportssystems.com/clients/seccredentials/

Applications for single-game credentials should be submitted at least five days in advance of the game(s) one plans to cover.

#### **COVERING PRACTICE**

Only select Tennessee basketball practices are open to the media. Contact Associate AD Tom Satkowiak (tomsid@tennessee.edu) for dates and times. See Page 289 of the Tennessee Media Guide for specific coverage guidelines.

## **WEEKLY PRESS CONFERENCES**

Rick Barnes and select Tennessee players are typically available for interviews twice weekly during the season (in addition to postgame availabilities). For a particular week's schedule, please email Tom Satkowiak (tomsid@ tennessee.edu).

## **MEDIA RELATIONS STAFF**



**TOM SATKOWIAK** Associate AD for Communications Rick Barnes Requests Cell: 865-696-2897 Email: TomSID@tennessee.edu Twitter: @TomSatkowiak



**WYETH WILSON** Media Relations Graduate Assistant Student-Athlete Requests Cell: 865-308-1466 Email: wyethwilson@tennessee.edu Twitter: @WyethWilson



## TENNESSEE ROSTER

No.	Name	Pos.	Ht.	Wt.	CI.	Hometown (Previous School)
0	Jonas Aidoo	F	6-11	241	So.	Durham, N.C. (Liberty Heights Athletic Institute)
11	Tobe Awaka	F	6-8	250	Fr.	Hyde Park, N.Y. (Cardinal Hayes High School)
32^	Kidd Brizek	F	6-6	194	Fr.	Powdersville, S.C. (Powdersville High School)
35^	Colin Coyne	F	6-9	239	Jr.	Fredericksburg, Va. (University of Mary Washington [Va.])
10	Freddie Dilione V	G	6-5	180	Fr.	Fayetteville, N.C. (Word of God Christian Academy)
1	B.J. Edwards	G	6-3	188	Fr.	Knoxville, Tenn. (Knoxville Catholic HS)
21^	Kent Gilbert	G	6-1	178	Jr.	Greenville, N.C. (D.H. Conley HS)
30	Josiah-Jordan James	G	6-6	224	Sr.	Charleston, S.C. (Porter-Gaud School)
44	D.J. Jefferson	G	6-5	207	Fr.	Richardson, Texas (Minnesota Prep Academy)
24^	Alec Kegler	F	6-4	212	So.	Clarksville, Tenn. (Roane State Community College)
4	Tyreke Key	G	6-2	211	Gr.	Celina, Tenn. (Indiana State University)
15	Jahmai Mashack	G	6-4	201	So.	Fontana, Calif. (Etiwanda HS)
13	Olivier Nkamhoua	F	6-9	236	Sr.	Helsinki, Finland (Bishop Walsh School [Md.])
2	Julian Phillips	F	6-8	198	Fr.	Blythewood, S.C. (Link Academy [Mo.])
33	Uroš Plavšić	F	7-1	265	Sr.	Ivanjica, Serbia (Arizona State University)
3^	Evan Shiflet	G	6-2	197	Fr.	Nashville, Tenn. (Christ Presbyterian Academy)
31^	Isaiah Sulack	G	6-5	192	Jr.	Knoxville, Tenn. (Bossier Parish [La.] CC)
25	Santiago Vescovi	G	6-3	192	Sr.	Montevideo, Uruguay (NBA Global Academy)
5	Zakai Zeigler	G	5-9	171	So.	Long Island, N.Y. (Our Saviour Lutheran School)

<sup>^</sup>walk-on

## **STAFF**

Head Coach: Rick Barnes

Record at Tennessee: 168-84 (8th Year) Overall Record: 772-398 (36th Year) Associate Head Coach: Justin Gainey Assistant Coach: Rod Clark Assistant Coach: Gregg Polinsky

Sports Performance Coach: Garrett Medenwald

Athletic Trainer: Chad Newman

Director of Basketball Operations: Mary-Carter Eggert Director of Player Development: Bryan Lentz Director of Video and Analytics: Luke Schapker Director of Recruiting: Lucas Campbell

Graduate Assistants: Keith Clemons and Riley Collins

#### PRONUNCIATION GUIDE

Jonas <b>Aidoo</b>	AY-doo
Tobe Awaka	toe-BAY uh-WAH-kuh
Kidd Brizek	BRY-zick
Freddie <b>Dilione</b>	dill-ee-ON
Jahmai Mashack	juh-MY MAY-shack
Garrett Medenwald	MAY-dihn-wald
Olivier Nkamhoua	oh-LIV-ee-AY KAHM-wuh
Uroš Plavšić	Ü-rōsh PLÄV-chich
Santiago Vescovi	sahn-tee-AH-go VESS-co-vee
Zakai Zeigler	zuh-KY ZEE-glur

SOCIAL















## BY THE NUMBERS



Tennessee this season has won 11 games by a margin of 20 points or more. That ties for the most such wins in a season in program history.

16.0

The leading scorer for Tennessee's opponents is averaging 16.0 points so far this season. The high is 23 by Colorado's KJ Simpson.



During the Barnes era, Tennessee has appeared in the top three of the AP poll 11 times. The Vols made three total appearances pre-Barnes.

## **NOTEWORTHY**

#### VOLS ENJOYED IMPRESSIVE JANUARY

- Tennessee went 7-1 in the month of January and enter February just two wins shy of the 20-win mark.
- The Vols owned a +18.9 scoring margin, a +7.5 rebound margin and a +2.5 turnover margin in January while shooting .493 from the field and .365 from deep.

#### NO DROPOFF POST-KC

 Kennedy Chandler starred for the Vols as a stellar one-and-done point guard last season before being selected 38th overall in the NBA Draft. Check out how Zakai Zeigler's sophomore stats this season stack up against Chandler's stats from last year.

PLAYER	GP	PPG	RPG	APG   TOTAL	A/T
Chandler	21	13.2	2.9	5.05   106	1.89
Zeigler	21	11.2	3.0	5.14   108	2.30

#### **OLIVIER DELIVERING ON OFFENSE**

- Senior forward Olivier Nkamhoua is shooting 37-of-54 (.685) from the field since the calendar flipped to 2023.
- Overall this season, he has shot 50 percent or better from the field in all but five games.
- He is one of only five players in Division I to have three or more games this season in which he scored 20 or more points while shooting 80 percent or better.
- On Jan. 7 at South Carolina, he tied a Tennessee program record by shooting 10-for-10 from the field during a 21 and 10 double-double performance.
- He also starred in the Vols' big win over Texas on Jan. 28, dropping a career-high 27 on 12-of-15 shooting.
- A starter in every game, Nkamhoua is UT's secondleading rebounder (5.09 rpg) and third-leading scorer (11.0 ppg). His 44 assists also are third-most on the team

#### **TOP-10 TAKEDOWNS**

- Tennessee has won six of its last seven games against AP top-10 opponents. The lone loss was this season's 75-70 setback at No. 9 Arizona on Dec. 17.
- The Vols toppled No. 10 Texas on Jan. 28 and No. 3 Kansas in November. Last season, UT beat teams ranked Nos. 3, 4, 5 and 6.
- At Thompson-Boling Arena, the Vols have won five straight games against AP top-10 teams, with another possible top-10 home showdown looming on Feb. 15 vs. Alabama.

#### VOLS' DEFENSE FEROCIOUS

- The Vols in January achieved the <u>best</u> defensive efficiency rating in the 22-year history of analytics guru **Ken Pomeroy's** website, KenPom.com, at 80.6.
- Tennessee still leads the nation in KenPom's defensive efficiency at 84.1 points per 100 possessions.
- Tennessee's scoring defense of 54.5 ppg is the best in the country.
- The Vols lead the country in 3-point percentage defense (.220) by a wide margin. Auburn is second with a percentage of .266. Since at least 1999-2000, no Division I team has held its opponents under 25 percent shooting from 3-point range over the course of an entire season.
- Tennessee has held 12 of 21 opponents to 33 percent shooting or worse.
- The Vols average 32.1 deflections and 19.9 points off turnovers per game.

#### FG% DEFENSE: HISTORICAL CONTEXT

- Tennessee's field-goal defense and 3-point defense are both on pace to be the best on record in Division I dating to at least 1999-2000.
- Starting with the 2019-20 season, the 3-point line moved from 20'9" to 22'13/4". That change has led to lower 3FG% defenses for the annual NCAA leader.

FG% DEF.	TEAM, SEASON	NOTE
.345	Tennessee, 2022-23	18-3 thru 21 games
.352	Stanford, 1999-2000	Pac-10 champs NCAA 2nd
.354	Kentucky, 2014-15	SEC champs; Final Four
.361	Memphis, 2019-20	21-10 record
.361	Kansas, 2012-13	Big 12 champs; Sweet 16
.363	Florida State, 2010-	11 Sweet 16

3FG% DE	F. TEAM, SEASON	NOTE
.220	Tennessee, 2022-23	18-3 thru 21 games
.253	Norfolk State, 2004-05	i
.262	UC Irvine, 2021-22	15-10 record
.264	Colgate, 2020-21	Patriot Tourney champs
.265	Rhode Island, 2014-15	23-10 record; NIT
.269	VCU, 2007-08	

#### WHO TO ATTACK?

 Running offense vs. these Vols is a tough task. Below are the stats when each player is the primary defender on an opponent field-goal attempt.

PLAYER	FG% vs.	2FGs	3FGs
Uroš Plavšić, F	.176 (6-34)	4-24	2-10
Josiah-Jordan James, G	.231 (12-52)	6-21	6-31
Zakai Zeigler, G	.235 (32-136)	13-51	19-85
Julian Phillips, F	.240 (23-96)	14-47	9-49
Olivier Nkamhoua, F	.328 (40-122)	25-55	15-67
Tyreke Key, G	.333 (30-90)	17-49	13-41
Jahmai Mashack, G	.333 (20-60)	14-37	6-23
Santiago Vescovi, G	.353 (36-102)	22-45	14-57
Jonas Aidoo, F	.364 (20-55)	17-42	3-13

# TENNESSEE OPPONENTS FACING 40-MINUTE FIGHT FOR 50

- 10 times this season, Tennessee's opponent has failed to score more than 50 points.
- No team in Division I has held its opponent to 50 or fewer more times than Tennessee this season (10).
   Houston and Rutgers each have nine such outings.
- Even defending national champion Kansas topped out at an even 50 points when the Vols defeated the thirdranked Jayhawks in the Battle 4 Atlantis title game.

## **VOLS LIMITING TOP SCORERS**

- Thus far in SEC play, the opposing team's leading scorer has struggled to match their average against the Vols.
- In fact, only one of those players has matched or exceeded his average entering the game.

PLAYER, TEAM	BEFORE	vs. UT	VARIANCE
Matthew Murrell, UM	15.6 ppg	5	-10.6
Tolu Smith, MSU	14.8 ppg	9	-5.8
GG Jackson, South Carolina	16.9 ppg	0	-16.9
Liam Robbins, Vanderbilt	12.9 ppg	18	+5.1
Oscar Tshiebwe	15.8 ppg	15	-0.8
Tolu Smith, MSU	14.0 ppg	11	-3.0
KJ Williams, LSU	17.9 ppg	16	-1.9
Terry Roberts, Georgia	15.9 ppg	11	-4.9
Marcus Carr, Texas	17.6 ppg	11	-6.6



## **SPECIALTY STAT TRACKER**

Opponent	Off TOs	Paint	2nd Chance	FB	Bench
Tennessee Tech	28	20	22	16	38
vs. Colorado	14	10	11	3	34
Florida Gulf Coas	t 20	28	16	8	20
vs. Butler	18	36	12	7	22
vs. USC	25	30	8	7	19
vs. #3 Kansas	18	20	16	1	21
McNeese State	30	22	14	16	23
Alcorn State	36	50	20	20	20
Eastern Kentucky	/ 18	38	25	16	20
vs. #13 Maryland	15	24	13	6	24
at #9 Arizona	12	34	2	10	29
Austin Peay	22	56	14	20	25
at Ole Miss	15	30	16	8	26
Mississippi State	20	42	9	6	36
at South Carolina	20	36	20	8	35
Vanderbilt	10	34	8	6	22
Kentucky	18	36	4	2	13
at Mississippi St.	13	22	11	4	6
at LSU	33	30	20	10	25
Georgia	25	36	6	4	32
#10 Texas	11	40	15	2	3
at Florida	-	-	-	-	
Auburn	-	-	-	-	
at Vanderbilt	-	-	-	-	
Missouri	-	-	-	-	
Alabama	-	-	-	-	
at Kentucky	-	-	-	-	
at Texas A&M	-	-	-	-	
South Carolina	-	-	-	-	
Arkansas	-	-	-	-	
at Auburn	-	-	-	-	
Total +/-	+177	+156	+89	+20	+48
Season Highs	36	56	25	20	38

## **FAST BREAK**

The Volunteers under head coach **Rick Barnes** are 5-3 at home against border-rival Kentucky, defeating the Wildcats in Thompson-Boling Arena in 2016, 2017, 2018, 2019 and 2022.

## THE OPPONENT

## NOTING THE GATORS



#### **STAT LEADERS**

SCORING

Colin Castleton	21-21	313	14.9
Will Richard	20-18	204	10.2
REBOUNDING	G-GS	Rebs.	RPG
Colin Castleton	21-21	160	7.6
Alex Fudge	20-11	97	4.9
ASSISTS	G-GS	Asts.	APG
Kyle Lofton	19-18	58	3.1
Colin Castleton	21-21	55	2.6

G-GS

PPG\_

Pts.

BLOCKS	G-GS	Blks.	BPG
Colin Castleton	21-21	67	3.2
Alex Fudge	20-11	15	0.8

STEALS	G-GS	Stls.	SPG
Colin Castleton	21-21	21	1.0
Trey Bonham	21-13	20	1.0

## ABOUT FLORIDA

- Florida (12-9, 5-3 SEC) is coming off a 64-50 loss at No. 5 Kansas State in the SEC/Big 12 Challenge Saturday, but has won five of its last six games in SEC play.
- The Gators' three SEC losses—at Auburn and twice against Texas A&M-have come by a combined eight points.
- Wednesday's matchup against Tennessee marks Florida's ninth Quadrant 1 game of the season. The Gators, who are currently ranked No. 50 in the NET rankings, are 1-7 in Quad 1 games so far this season, with the lone win coming at Mississippi
- Todd Golden is in his first season as Florida's head coach, arriving in Gainesville after three seasons as the head coach at San Francisco, where he led the Dons to a 57-36 (.613) record and an appearance in the 2022 NCAA Tournament. As a player, Golden starred at Saint Mary's from 2004-2008, leading the Gaels to two NCAA Tournament appearances.
- Once again leading the way for the Gators this season is 2022 second-team All-SEC selection and fifth-year player Colin Castleton, who has team-leading totals in points (14.9 ppg), rebounds (7.6 rpg), blocks (3.2 bpg) and steals (1.0 spg).
- Castleton's 67 total blocks this season, as well as his 3.2 blocks per game, rank third in all of Division I. As a team, Florida blocks 6.0 shots per game, which is also third among all Division I teams.
- Castleton has failed to reach double-figure scoring in only three games this season and is averaging 15.5 ppg in SEC play.
- · Florida's defense ranks eighth in the nation in adjusted defensive efficiency, according to KenPom. The Gators' offense ranks 147th.

## LAST CLASH WITH THE GATORS

- Solid play on both ends in the second half helped No. 18 Tennessee come from behind to defeat Florida, 78-71, on Jan. 26, 2022, at Thompson-Boling Arena.
- · Santiago Vescovi scored a career-high-tying 23 points. His big night came primarily from beyond the arc, as he sank 5-of-8 from 3-point range.
- Freshmen Kennedy Chandler and Zakai Zeigler also scored in double figures with 17 and 11, respectively. Zeigler was accurate from beyond the 3-point arc, making 3-of-5. Chandler was automatic from the free-throw line, making all six of his attempts.
- The Big Orange out-rebounded Florida, 34-24 and tallied 22 assists to Florida's 15.
- Tennessee finished the game 17-for-18 (.944) at the free-throw line
- · Florida began the game shooting 5-of-6 on 3-pointers and 8-of-11 from the floor. Tennessee's offense found an answer after the under-12 media timeout, sinking three treys in a row-two from Ziegler and one from Chandler-to bring the Big Orange back from a 13-point deficit to within four. Vescovi cashed in eight points in the last two minutes, as Tennessee trailed, 42-34, at the break.
- · Tennessee played a complete second half to complete the comeback over the Gators. The Vols held Florida to only 29 points in the period and capitalized on an 11-2 run lasting five minutes in the middle of the frame. UT fired at a 50 percent clip from the floor in the second half and could not miss at the line, making all 13 attempts from the charity stripe.

#### GOLDEN FACED BARNES AS A PLAYER

- · Florida head coach Todd Golden was a senior at Saint Mary's when the Gaels faced Rick Barnes' Texas squad in Austin, Texas on Jan. 5, 2008. The 14th-ranked Longhorns logged an 81-62 win over the 24th-ranked Gaels.
- · D.J. Augustin led Texas with 30 points. Golden started and totaled six points, five rebounds and three assists in 26 minutes of action.

## VOLS' ASSIST RATE THIRD IN NCAA

- Tennessee has assisted on 67.0 percent of its made baskets this season. That assist rate ranks third-best among all Division I teams.
- Zakai Zeigler and Santiago Vescovi lead the way with 108 (5.1 apg) and 56 (3.1 apg) assists, respectively.
- During SEC play, the Vols are assisting on 63.8 percent of their made field goals.

## WIN/LOSS COMPARISON

· Several statistical differences stand out in a comparison of Tennessee's wins vs. its losses.

WINS	STATISTIC	LOSSES
76.2	Points Per Game	64.0
51.6	Points Allowed Per Game	72.0
.461	Field-Goal Percentage	.361
.358	3-Point Percentage	.247
41.3	Rebounds Per Game	30.3
29.7	Rebounding Defense	42.7
+11.6	Rebound Margin	-12.3
.454	Santiago Vescovi FG%	.211
.632	Olivier Nkamhoua FG%	.391
10.8	Julian Phillips PPG	3.0
5.7	Julian Phillips RPG	1.7
7.6	Julian Phillips FG Attempts Per Game	4.3

## SOPHOMORES SHINING

- As freshmen, Jonas Aidoo and Jahmai Mashack combined for 1.7 points and 1.8 rebounds per game.
- This season, that duo's production has increased to 8.6 points and 7.3 rebounds per game.
- Adding in the contributions of All-America candidate Zakai Zeigler, UT's sophomore trio accounts for 19.8 points per game.

## **ROCKY TOP HONORS WATCH**

#### Josiah-Jordan James

SEC Head Coaches

- Preseason All-SEC Second Team
- SEC & National Media
- Preseason All-SEC Second Team Naismith Memorial Basketball Hall of Fame
- Julius Erving Award Watch List (1 of 20) USA TODAY Network
- Preseason All-SEC Second Team The Almanac | Field of 68
- 100 Players to Watch (No. 72 nationally)

#### Julian Phillips

• SEC Freshman of the Week (Jan. 23, 2023)

Battle 4 Atlantis

· All-Tournament Team

## Santiago Vescovi

Atlanta Tipoff Club

- Naismith Trophy Watch List (1 of 50) SEC
- SEC Player of the Week (Nov. 28, 2022)
- Preseason All-SEC First Team (Coaches)
- Preseason All-SEC Second Team (Media) Battle 4 Atlantis
- MVP
- All-Tournament Team

Naismith Memorial Basketball Hall of Fame

- Jerry West Award Watch List (1 of 20) USA TODAY Network
- Preseason All-SEC First Team CBS Sports
- 100 Best Players in College Basketball (No. 55) The Almanac | Field of 68

- 100 Players to Watch (No. 37 nationally)
- Preseason All-SEC First Team

#### Zakai Zeigler

Naismith Memorial Basketball Hall of Fame

- 2022 Basketball Hall of Fame Invitational MVP Atlanta Tipoff Club
- Naismith Trophy Watch List (1 of 50)
- Naismith Defensive Player of the Year Watch List
- SEC Player of the Week (Jan. 30, 2023) SEC Head Coaches
- Preseason All-SEC First Team
- SEC & National Media
- Preseason All-SEC Second Team

CBS Sports

- 100 Best Players in College Basketball (No. 91) Jon Rothstein | CBS Sports
- Breakout Players (1 of 20 nationally)
- Preseason SEC Defensive Player of the Year
- Preseason All-SEC First Team
- "No-Brainer" Breakout Players (1 of 5 nationally)



#### 302 WEEKS IN THE TOP 25 RANKINGS

 During his 36 seasons as a head coach, Rick Barnes has guided his teams to a total of 302 weeks (releases) in the Associated Press Top 25 rankings. That includes 134 total weeks in the top 10.

SCHOOL	WEEKS IN TOP 25	WEEKS IN TOP 10	HIGH
George Mason	n 0	0	NR
Providence	2	0	20
Clemson	34	14	2
Texas	180	84	1
Tennessee	86	36	1
TOTAL	302	134	

#### VOLS PERFECT AT NO. 2

 Tennessee is undefeated when it's ranked No. 2 in the AP poll at tipoff. The Vols defeated Auburn and topranked Memphis consecutively in February of 2008.

#### UNPRECEDENTED RUN IN THE POLLS

- Per research by Knoxville News Sentinel writer Mike Wilson, Tennesssee this week is ranked in the top five of the AP poll for the 18th time in the past five seasons.
- Tennessee was ranked in the top five of the AP poll just 17 times in the prior 70 seasons.

## MEDIA PICKS VOLS THIRD IN SEC

- A preseason poll of SEC and national media projected Tennessee to finish third in the SEC race this season, behind Kentucky and Arkansas.
- The Vols went 14-4 in SEC play last season to finish second in the league standings before proceeding to earn the SEC's automatic NCAA Tournament bid by winning the SEC Tournament in Tampa.

## **DEFENSE TO OFFENSE: KILL SHOTS**

- Analytics expert Evan Miyakawa (EvanMiya.com) coined and tracks college hoops "Kill Shots," a very fun stat unless you're on the business end. A Kill Shot is a run of 10 or more consecutive points by one team.
- Tennessee this season has reeled off 21 kill shots.
   Across all of Division I, only Houston (24), Rutgers (22), Liberty (22) and Missouri (22) have logged more kill shots this season.
- The Vols have surrendered just three kill shots all season

# REBOUNDING PROVING KEY TO TENNESSEE'S SUCCESS THIS SEASON

- Tennessee owns a +11.6 rebound margin in its wins this season, but it has a -12.3 rebound margin in its three losses.
- UT's rebounding margin of +8.1 rpg leads the SEC and ranks fifth nationally.
- Even in SEC play, UT's rebounding margin is a healthy +6.9.
- Tennessee ranks 15th in the nation in offensive rebounding, pulling down 13.3 per game. The Vols are converting those offensive boards into 13.4 secondchance points per game.

## STARTING OFF HOT

Updated: Jan. 30

- In four of Tennessee's eight SEC games, opponents have been scoreless at the first media timeout.
- During league play, Tennessee's average lead at the first media timeout is 4.5 points (8.5 to 4.0).
- In UT's home rout of Mississippi State on Jan. 3, the Vols opened the game with a 16-0 run.

#### SIGHTS SET ON STEALS RECORD

• This year's team is flirting with the Tennessee singleseason record for steals per game:

RANK	SPG	STEALS/GAMES	SEASON
1.	10.03	301/30	2005-06
2.	9.73	292/30	1988-89
3.	9.60	336/35	2006-07
	9.43	198/21	2022-23
4.	9.31	326/35	2021-22
5.	9.28	334/36	2007-08

# ZEIGLER ELEVATED TO STARTER'S ROLE, SHINING

- After coming off the bench for Tennessee's first 17 games, sophomore guard Zakai Zeigler has started each of the last four.
- Between his points (22) and assists (10) in the Jan.
   28 win over No. 10 Texas, he was responsible for 45 of UT's 82 points.
- Despite having a backup role for more than half of the regular season, he still averages the second-most minutes among this year's Vols (29.2 mpg).
- Zeigler brings an invaluable element of fire and toughness when he enters the game. Rick Barnes often says Zeigler has a knack for impacting the game outside of just scoring.
- During SEC play, Zeigler leads the league in assists (7.3 apg) and ranks third in steals (2.38 spg) and fourth in assist/turnover ratio (3.41).
- The last Vol to average more than 5.0 assists per game in SEC play was **Jordan Bone** in 2019 (5.9 apg).
- In eight career games against top-10 opponents, he averages 13.1 points per game.

## NATIONAL POLLS

# **ASSOCIATED PRESS POLL**

upaaı	ed: Jan. 30		
Rank	School	Record	Points
1	Purdue (62)	21-1	1550
2	Tennessee	18-3	1443
3	Houston	20-2	1415
4	Alabama	18-3	1312
5	Arizona	19-3	1310
6	Virginia	16-3	1258
2 3 4 5 6 7 8 9	Kansas State	18-3	1190
8	Kansas	17-4	1034
9	UCLA	17-4	993
10	Texas	17-4	939
11	Baylor	16-5	905
12	Gonzaga	18-4	837
13	Iowa State	15-5	832
14	Marquette	17-5	769
15	TCU	16-5	752
16	Xavier	17-5	689
17	Providence	17-5	438
18	Saint Mary's	19-4	419
19	Florida Atlantic	21-1	392
20	Clemson	18-4	340
21	Indiana	15-6	250
22	San Diego State	17-4	170
23	Miami	16-5	146
24	UConn	16-6	131
25	Auburn	16-5	117

Receiving Votes: Missouri 74, College of Charleston 68, Illinois 56, Creighton 51, New Mexico 47, North Carolina 47, NC State 39, Boise State 31, Duke 24, Rutgers 17, Texas A&M 16, Northwestern 13, Memphis 10, Arkansas 9, Pittsburgh 9, West Virginia 2, Nevada 2, Oral Roberts 2, Saint Louis 1

**Dropped from Rankings:** College of Charleston 18, New Mexico 25

## **USA TODAY COACHES' POLL**

Rank	School	Record	Points
1	Purdue (32)	21-1	800
2	Tennessee	18-3	731
3 4 5 6	Houston	20-2	708
4	Virginia	16-3	662
5	Alabama	18-3	659
6	Kansas State	18-3	649
7	Arizona	19-3	605
8	Kansas	17-4	557
T-9	Texas	17-4	508
T-9	UCLA	17-4	508
11	Baylor	16-5	428
12	Marquette	17-5	411
13	Iowa State	15-5	410
14	Gonzaga	18-4	393
15	Xavier	17-5	364
16	TCU	16-5	349
17	Providence	17-5	279
18	Saint Mary's	19-4	269
19	Clemson	18-4	212
20	Florida Atlantic	21-1	162
21	Miami	16-5	97
22	Indiana	15-6	93
T-23	UConn	16-6	81
T-23	Auburn	16-5	81
25	Illinois	15-6	67

Receiving Votes: San Diego State 51, College of Charleston 45, Duke 38, NC State 33, Creighton 26, Rutgers 24, Texas A&M 21, North Carolina 16, Missouri 16, New Mexico 12, USC 11, Northwestern 9, Boise State 6, Michigan State 3, Pittsburgh 2, Saint Louis 2, UC Santa Barbara 1, Temple 1

**Dropped from Rankings:** College of Charleston 18, Duke 25

## TRACKING TENNESSEE

	AP	Coaches
Pre	11	11
11/14	22	17
11/21	22	21
11/28	13	13
12/5	7	7
12/12	6	7
12/19	8	11
12/26	7	10
1/2	8	9
1/9	5	5
1/16	9	9
1/23	4	4
1/30	2	2
2/6	-	-
2/13	-	-
2/20	-	-
2/27-	-	
3/13	-	-

Ratings Tracker (through Jan. 29)BartTorvik.com1ESPN.com BPI2EvanMiya.com2Haslametrics.com2KenPom.com1NCAA NET Rankings2Sagarin1

Tennessee's Quad 1 Games: 4-1 Quad 1 Wins: 8 Kansas, 9 Texas, 38 Maryland, 54 Mississippi State

Tennessee's Quad 2 Games: 3-2 Tennessee's Quad 3 Games: 5-0 Tennessee's Quad 4 Games: 6-0

## 2022 SEC STANDINGS (thru Jan. 30)

	SEC	Pct.	Н	Α	ALL	Pct.	Н	Α	N	Streak
#4 Alabama	8-0	1.000	4-0	4-0	18-3	.857	10-0	6-1	2-2	L1
#2 Tennessee	7-1	.875	3-1	4-0	18-3	.857	10-1	4-1	4-1	W4
Texas A&M	7-1	.875	4-0	3-1	15-6	.714	10-1	4-2	1-3	W2
#25 Auburn	6-2	.750	3-1	3-1	16-5	.762	10-1	4-3	2-1	L2
Florida	5-3	.625	3-1	2-2	12-9	.571	7-3	3-3	2-3	L1
Kentucky	5-3	.625	3-1	2-2	14-7	.667	11-2	2-3	1-2	L1
Georgia	4-4	.500	3-1	1-3	14-7	.667	11-1	1-5	2-1	W1
Missouri	4-4	.500	3-1	1-3	16-5	.762	12-2	2-3	2-0	W2
Arkansas	3-5	.375	3-1	0-4	14-7	.667	11-1	0-5	3-1	L1
Vanderbilt	3-5	.375	2-2	1-3	10-11	.476	7-5	2-4	1-2	L2
LSU	1-7	.125	1-3	0-4	12-9	.571	9-4	0-4	3-1	L8
Ole Miss	1-7	.125	0-4	1-3	9-12	.429	6-6	1-5	2-1	L3
Mississippi State	1-7	.125	1-3	0-4	13-8	.619	8-3	1-4	4-1	W1
South Carolina	1-7	.125	0-4	1-3	8-13	.381	6-4	2-5	0-4	L5

# Olivier Nkamhoua tied the program record for field goal makes in a game without a miss when he went 10-for-10 at South Carolina on Jan. 7.

## #INAM | "IT'S NOT ABOUT ME."

#### WINDICATORS

- Dating to the start of last season, Tennessee is 20-2 when it makes at least 10 3-pointers.
- The Vols are 9-1 during **Olivier Nkamhoua's** career when he records three or more assists.
- The Vols are 6-0 when freshman **Julian Phillips** grabs three or more offensive rebounds.
- Tennessee under **Rick Barnes** is 91-11 when holding its opponent below a .390 field-goal percentage.
- Tennessee under Rick Barnes is 77-3 when it takes a double-digit lead into halftime.

#### INTERNATIONAL FLAVOR

- •Tennessee head coach **Rick Barnes** has vastly expanded the program's recruiting pipelines since arriving on Rocky Top, including internationally. The 2022-23 roster includes three international student-athletes.
- Since his hiring in 2015, Barnes has signed eight international players for the Vols.
- The Vols' three international team members this season are Olivier Nkamhoua, from Helsinki, Finland, Uroš Plavšic, from Ivanjica, Serbia and Santiago Vescovi, from Montevideo, Uruguay.

## VOLS AD WHITE HAS HOOPS DNA

- Tennessee's director of athletics, **Danny White**, played college basketball at both Towson (1998-2000) and Notre Dame (2000-02).
- White's father, Kevin White, is a legendary career AD who recently retired following a long career at Duke. Danny's older brother, Mike White, played basketball at Ole Miss and is now the head coach at Georgia.

# ZEIGLER FAMILY RELOCATES TO ROCKY TOP FOLLOWING TRAGEDY

- On Feb. 26, 2022, Zakai Zeigler's mother's apartment complex in Queens, New York was destroyed by fire. His mother, Charmane Zeigler, and Zakai's specialneeds nephew, Nori—who Charmane is raising—lost everything.
- On March 2, with the assistance of Tennessee Athletics' compliance office and administration, Zeigler launched a <u>GoFundMe</u> fundraiser. Tennessee fans responded in extraordinary fashion, collectively donating more than \$363,000 in less than 24 hours before the fundraiser was closed.
- Over the summer, thanks to the generosity of Vol Nation, Charmane and Nori permanently relocated to Knoxville.

#### STATISTICAL SAY-WHATS?

- The Tennessee backcourt trio of Santiago Vescovi (46), Zakai Zeigler (36) and Tyreke Key (32) have combined to make 114 3-pointers this season. Tennessee's opponents to date have made a total of only 103 3-pointers vs. the Vols.
- During its dominant 85-42 victory at South Carolina on Jan. 7, Tennessee took a 43-21 lead into the halftime break. The Vols could have gone scoreless in the second half and still won the game.
- In SEC road games, Tennessee is undefeated and has not allowed the home team to reach the 60-point mark.
- With UT's win over Texas on Jan. 28, Rick Barnes has now beaten 197 Division I programs during his career.

# "QUOTABLES"

## **COMMENTS THAT TELL A STORY**

"They're a handful to deal with. You have to match their physicality... We've got a really good team. We really haven't gotten out-toughed this year or outphysicaled. Today we did."

- Rodney Terry, Texas Interim Coach

"What I think that they do so good defensively is they blow up every screen with their physical presence and size. So, even if you set a down screen and you try to curl it, they do a good job riding guys off screen so the screen never really materializes. They are good at that. Really good."

- Bill Self, Kansas Head Coach

"They are just so much more physical than what we are. We don't have the bodies to throw at them in a way that they can throw at us. I like (Rick Barnes') team. I think if they shoot the ball consistently behind the arc, they are going to be a hard team to deal with, because they rebound and they can certainly defend."

- Bill Self, Kansas Head Coach

"Forget about pro potential. Forget about recruiting rankings. How many point guards in America would you take over Zakai Zeigler to run your team? There aren't many."

- Jon Rothstein, CBS Sports (after watching UT's exhibition win over Gonzaga)

"There's no sense of entitlement on his part at all. He's come in, he just wanted to work hard... be accepted. I think he's earned his teammates' respect, because, in his own way, he's just gone about working hard, and he certainly wants to be coached. He wants to get better."

- Rick Barnes (on five-star freshman Julian Phillips)

"Everybody (on this team) hates to lose. Everybody has a will to win. It doesn't matter if it's a four-on-four drill, a three-on-three drill, one-on-one or just live scrimmages. Everybody hates to lose. Everybody's upset. That's always something good to see out of a team."

- Josiah-Jordan James (on the competitiveness of this UT team)



# SANTIAGO VESCOVI... TENNESSEE CAREER RECORDS

	FLAILN, ILAND	OMITES	31 03
1	Chris Lofton, 2004-08	128	431
2	Allan Houston, 1989-93	128	346
3	JaJuan Smith, 2004-08	126	253
4	Tony Harris, 1997-2001	121	240
5	Santiago Vescovi, 2019-pres.	99	237
6	Brandon Wharton, 1995-99	115	231
	PLAYER, YEARS 3FG MA	KES PER	GAME

1		PLAYER, YEARS 3FG N	AKES PER GAME
	1	Chris Lofton, 2004-08	3.37
	2	Allan Houston, 1989-93	2.70
		Santiago Vescovi, 2019-pre	s. 2.39
	3	Brandon Wharton, 1995-99	2.009
	4	JaJuan Smith, 2004-08	2.008

#### 2022 A YEAR TO REMEMBER

- Tennessee posted a 29-7 overall record during the calendar year 2022. That win total was tied for seventh-best in Division I.
- In 2022, the Vols were 4-0 against teams ranked in the AP top five.
- Among Division I programs, only Kansas (21) and Baylor (13) had more Quad 1 wins during the 2022 calendar year than Tennessee (12).
- The Associated Press issued 19 top-25 polls during the 2022 calendar year, and Tennessee appeared in each of them. The Vols reached an AP poll high of No. 5 in 2022.
- The Volunteers posted a perfect 15-0 record at Thompson-Boling Arena in 2022 as well.

#### PERFECT ATTENDANCE: 2022 AP POLL

- The Associated Press issued 19 college basketball top-25 polls during the 2022 calendar year, and Rick Barnes' Tennessee Vols were included in all 19.
- UT was ranked in the top 10 five times in 2022.
- Tennessee's best 2022 ranking was No. 5 in last season's year-end poll. This season, the Vols have been ranked as high as No. 6, the week of Dec. 12.

#### DYNAMIC QUARTET SIGNS WITH UT

- The Vols signed four dynamic prospects on Nov.
   9, giving Tennessee a signing class ranked No. 8 nationally according to 247Sports and Rivals.
- Those signees, set to enroll this summer, are guard Cameron Carr (Eden Prairie, Minnesota), point guard Freddie Dilione V (Fayetteville, North Carolina), forward J.P. Estrella (Scarborough, Maine) and forward Cade Phillips (Jacksonville, Alabama).
- Dilione on Nov. 16 was named to the 2023 Jersey Mike's Naismith Boys High School Player of the Year watch list.
- Dilione enrolled at UT in January and is practicing with the Vols the rest of this season.

# BARNES' VOLS HAVE PINNED MANY BLUE-BLOOD PELTS TO THE WALL

- Tennessee under head coach Rick Barnes has logged several wins over college basketball "blue bloods."
- The list of highly successful programs that have suffered losses to the Vols dating to 2015-16 includes Kentucky (nine times), Kansas (twice), Gonzaga, Purdue, North Carolina, Maryland and Arizona.

# TENNESSEE LED SEC IN TOTAL CONFERENCE WINS LAST FIVE YEARS

- Tennessee captured 69 total wins over SEC opponents (regular season and SEC Tournament) over the last five seasons—more than any other program.
- Kentucky ranked second during that span with 67 total SEC wins, while Auburn ranked third with 62.
- During that same time frame, the Vols also were the most successful league school in the SEC Tournament, recording a conference-best eight SEC Tournament wins
- Only Auburn (122) had more *overall* victories than Tennessee (119) in the last five seasons.

# HEAD COACH ROSTER PROVING UT IS AN #EVERYTHINGSCHOOL

- Rick Barnes is one of six (!!) active UT head coaches who have guided their Tennessee program to a No. 1 national ranking.
- Five of those coaches, including Barnes, led their team to a No. 1 ranking within the last five years.

Poll   Years
CFP   2022
Six Polls   2022
ITA   2022
AP, Coaches   2019
Golfweek   2018
NFCA   2014, 2007

#### SANTI MORE THAN JUST A SNIPER

- Santiago Vescovi last season developed into a much more balanced scorer. During his first two seasons as a Vol, he made just 45 total 2-point field goals. Last season alone, made 43 2-point field goals many of them layups.
- This season, 36 percent of Vescovi's makes have been 2-point field goals (26 of 72).

# PHILLIPS' FIELD-GOAL PERCENTAGE IMPROVED DURING SEC PLAY

- Prior to SEC play, freshman forward Julian Phillips was shooting .347 from the field. But in conference games, he has boosted that shooting percentage to an efficient .490.
- Overall this season, Phillips is giving the Vols 9.7 points, 5.1 rebounds and 1.7 assists per game. He has attempted a team-high 91 free throws—making them at an .813 clip.
- He ranks sixth among all major-conference Division I freshmen with 2.05 offensive rebounds per game.

# SIXTH-LEADING SCORER, KEY ADDS SAVVY VET TO VOLS' BACKCOURT

- Indiana State graduate transfer and Tennessee native Tyreke Key. has been an immediate-impact addition for the Vols this season.
- Key logs minutes at both point guard and shooting guard. He is shooting .356 from 3-point range and is the team's fifth-leading scorer with 8.6 ppg.
- Hailing from Celina, Tennessee—a two-hour drive northwest of Knoxville—Key ascended to sixth on Indiana State's all-time scoring list while averaging 14.5 points per game over four full seasons. Key departed Indiana State as the school's sixth all-time leading scorer with 1,650 career points.
- During his senior season at Clay County, Key scored 1,380 points, breaking the 25-year-old TSSAA state record for most points in a single season that was held by former Kentucky star Tony Delk.

## COMPREHENSIVE EXCELLENCE

- Tennessee's men's hoops squad isn't the only team enjoying routine success on Rocky Top.
- During the 2021-22 academic year, Tennessee won the SEC Men's All-Sports Trophy and finished second in the SEC Women's All-Sports standings. The Vols and Lady Vols captured five SEC team titles in 2021-22.
- Tennessee teams currently ranked in their respective national top 25 polls include men's basketball (No. 2), baseball (preseason No. 2), football (No. 6), men's tennis (No. 6), men's golf (No. 7), men's swimming & diving (No. 8), women's indoor track & field (No. 9), softball (preseason No. 12), women's swimming & diving (No. 12), men's cross country (No. 20) and women's tennis (No. 24).
- Tennessee football defeated No. 7 Clemson in the Capital One Orange Bowl on Dec. 30, 31-14. With that triumph, the Vols' 2022 season featured victories over three of the previous four national champions.

## **VOLS CAPTURED TITLE IN ATLANTIS**

- Twice during the 2022 calendar year, the Vols won three games in three days to capture tournament titles. In March, Tennessee won the SEC Tournament in Tampa. And in November, the Big Orange earned the trophy at the Battle 4 Atlantis in the Bahamas.
- In its victories over Butler, USC and No. 3 Kansas, Tennessee posted a +15.7 ppg scoring margin and a +9.0 rpg rebounding margin.
- Senior guard Santiago Vescovi won the Battle 4
   Atlantis MVP award and was joined on the five-man All-Tournament Team by true freshman wing
   Julian Phillips, who scored a season-high 25 in the
   semifinal triumph over USC.

## **TEAM STAT RANKINGS (SEC & NCAA)**

Category   Stat	SEC	NCAA	SEC*
Scoring Offense   74.4	6	123	73.1   4
Scoring Defense   54.5	1	1	55.1   1
Scoring Margin   +19.9	1	2	+18.0   2
FG Pct.   .447	5	180	.478   1
FG Pct. Defense   .345	1	1	.355   2
3FG Pct.   .339	3	182	.356   1
3FG Pct. Defense   .220	1	1	.239   3
Free Throw Pct.   .731	5	112	.777   1
Rebounds Per Game   39.7	2	12	36.9   6
Rebound Defense   31.6	4	-	30.0   2
Rebound Margin   +8.1	1	5	+6.9   3
Off. Rebs Per Game   13.3	4	15	10.9   9
Def. Rebs Per Game   26.4	4	81	26.0   T-5
Assists Per Game   17.6	1	8	17.6   1
Assist/Turnover   1.3	3	39	1.4   1
Turnovers Per Game   13.1	8	219	12.4   9
Turnover Margin   +3.6	2	25	+2.8   3
Blocks Per Game   4.1	8	69	4.5   4
Steals Per Game   9.4	3	15	7.9   3
Fouls Per Game   16.8	8	181	17.5   -
SEC thru Jan. 30   NCAA thru Jan. 2	29	* Conferer	nce games <u>only</u>

to thru Jan. 50 | NCAA thru Jan. 29 Conference games

## **GAMES STARTED**

	Streak	2022-23	Career	SEC
Jonas Aidoo	-	-	-	
Tobe Awaka	-	-	-	-
B.J. Edwards	-	-	-	-
Josiah-Jordan James	4	5	77	48
D.J. Jefferson	-	-	-	-
Tyreke Key	-	15	112	5
Jahmai Mashack	-	2	2	-
Olivier Nkamhoua	21	21	43	19
Julian Phillips	21	21	21	8
Uroš Plavšić	-	17	41	27
Santiago Vescovi	3	17	93	61
Zakai Zeigler	4	6	7	3

## **NON-CONFERENCE BREAKDOWN**

Team	<b>Current Record</b>	Date/Result
Tennessee Tech	10-13	W, 75-43
vs. Colorado	12-11	L, 78-66
Florida Gulf Coas	st 14-9	W, 81-50
vs. Butler	11-12	W, 71-45
vs. USC	15-6	W, 73-66 OT
vs. #3 Kansas	17-4	W, 64-50
McNeese State	5-17	W, 76-40
Alcorn State	9-11	W, 94-40
Eastern Kentucky	y 14-9	W, 84-49
vs. #13 Maryland	14-7	W, 56-53
at #9 Arizona	19-3	L, 75-70
Austin Peay	8-15	W, 86-44
#10 Texas	17-4	W, 82-71



## THOMPSON-BOLING ARENA



CAPACITY: 21,678 | OVERALL RECORD IN 36 SEASONS AT THOMPSON-BOLING ARENA: 436-139

## **FACILITIES NOTES**

#### HOME HOOPS DURING THE BARNES ERA

- The Volunteers own a 104-21 record at Thompson-Boling Arena under the direction of head coach Rick Barnes.
- With Barnes on the bench, Tennessee is 50-17 at home against SEC opposition.
- Barnes has led the Vols to an 11-7 home record against AP top-25 opponents.

#### AVG. HOME ATTENDANCE DURING THE BARNES ERA

Average	NCAA Rank
14,233	17th
13,637	20th
16,210	8th
19,034	4th
18,990	4th
4,191 (COVID)	N/A
18,202	5th
17,897	5th
	14,233 13,637 16,210 19,034 18,990 4,191 (COVID) 18,202

#### SEASON TICKETS EXCEED 13K AGAIN

 For the fourth straight full-capacity season, Tennessee has sold more than 13,000 season tickets (14,387).

## 20.000 STRONG

- Since Rick Barnes was named head coach prior to the 2015-16 campaign, Tennessee has played in front of 24 <u>home</u> crowds of 20,000 or larger.
- The Vols have already hosted two sellout crowds of 21,678 this season vs. Kentucky (Jan. 14) and Texas (Jan. 28), with upcoming home games against Auburn and Alabama also sold out.

#### **ELITE ATTENDANCE**

- For each of the last three non-COVID-impacted seasons, Tennessee finished in the top five nationally in average home attendance. The Vols have drawn an average of 17,265 fans for nine games at Thompson-Boling Arena this season.
- The Vols have ranked among the top 20 in men's college basketball attendance for 17 consecutive years, including 10 seasons ranked in the top five nationally.
- Tennessee's total number of season tickets sold this year (14,387) exceeded last year's average home attendance of all but 13 Division I programs. In other words, before selling any single-game tickets, the Vols were likely assured of finishing near the top 15 nationally in average home attendance for 2022-23.

#### 2022-23 AVERAGE HOME ATTENDANCE LEADERS

1. Kentucky	19,734	6. Creighton	16,874
2. North Carolina	19,277	7. Kansas	16,300
<ol><li>Arkansas</li></ol>	18,990	8. Indiana	15,634
4. Tennessee	17,897	9. Illinois	14,902
5. Syracuse	17,802	10. Purdue	14,876

# VOLS, LADY VOLS BOAST NCAA'S SECOND HIGHEST **COMBINED** ATTENDANCE

• The Vols and Lady Vols combined for a total attendance of 414,891 last season—second-most of any school in the country.

#### 2021-22 COMBINED BASKETBALL ATTENDANCE

Rank	School	iotal Attendance
1.	Arkansas	421,152
2.	Tennessee	414,891
3.	Kentucky	409,951
4.	Iowa State	404,828
5.	Nebraska	366,688
6.	Indiana	344,803

# NUMBERS PROVE TENNESSEE HAS NATION'S MOST PASSIONATE FANS

- Tennessee in 2021-22 was yet again the only school in America to rank in the top 10 in average home attendance for football, men's basketball and women's basketball.
- In football, the Vols ranked ninth with an average home attendance of 86,386 in 2021.
- In hoops, the Vols and Lady Vols finished the season ranked fifth (18,202) and sixth (7,728), in the NCAA, respectively.

# ONE FLY, WE ALL FLY: 15:00 PREGAME APPOINTMENT VIEWING

- Tennessee basketball's newest tradition only dates to the 2018-19 season, but it has become appointment viewing during pregame warmups.
- At approximately the 15:00 mark on the pregame clock, the Vols execute their "One Fly, We All Fly" unified slam dunk.
- Each game's "dunker" is determined by feel—the Vol who is feeling especially bouncy that day is identified.
   His teammates then begin circling the paint before the dunker explodes toward the rim.
- When the dunker takes flight, so too do each of his teammates. As the ball is slammed and the Vols land in unison, Tennessee fans in attendance let out a roar. The Vols then briefly return to the locker room for final pregame preparations.
- Teams across all levels of basketball across the globe—including multiple NBA teams (even **LeBron** weighed in on Instagram)—have replicated OFWAF, which is believed to have been named by VFL **Admiral Schofield**.

## **LARGEST VENUES & LEGENDS IN THE RAFTERS**

## **LARGEST COLLEGE ARENAS**

The Carrier Dome (Syracuse)	35,446
2. Greensboro Coliseum (UNC Greensboro)	23,000
3. KFC Yum! Center (Louisville)	22,090
4. Dean Smith Center (North Carolina)	21,750
5. Thompson-Boling Arena (Tennessee)	21,678
6. Capital One Arena (Georgetown)	20,600
7. Rupp Arena (Kentucky)	20,500
8 PNC Arena (NC State)	19,700
9. Bud Walton Arena (Arkansas)	19,368
10. Marriott Center (BYU)	18,987

## **LEGENDS IN THE RAFTERS**

RETIRED NUMBERS Name Retired on Ray Mears (coach) March 1, 2006 John Ward (broadcaster) March 1, 2006 Bernard King Ernie Grunfeld 53 Feb. 13, 2007 March 2, 2008 March 6, 2011 Allan Houston RETIRED JERSEYS March 1, 2014 Dale Ellis

Jan. 14, 2022



Tennessee retired Chris Lofton's jersey on Jan. 14, 2023.

Chris Lofton

## PRO HOOPS NOTES

#### SIX VOLS DRAFTED SINCE 2019

- · Over the last four NBA Drafts, six Tennessee Vols have been selected. That includes three first-round selections.
- · Three Vols (Grant Williams, Admiral Schofield and Jordan Bone) were drafted in 2019. A pair of one-anddone phenoms were selected in 2021 (Keon Johnson and Jaden Springer). And last July, point guard **Kennedy Chandler** was drafted in the second round.
- To add context to the "Rick Barnes effect" on Tennessee's talent influx, only six Vols were drafted in the 20 years preceding Barnes' arrival on Rocky Top.

## MEDENWALD HAS VOLS WOWING **GMs AT NBA DRAFT COMBINE**

- After training under Tennessee's jacked genius sports performance coach Garrett "G" Medenwald, Vols have been going off annually at the NBA Draft Combine.
- Point guard Jordan Bone turned heads at the 2019 NBA Draft Combine, besting all participants in the 3/4 court sprint with a time of 3.03. For historical context, that time was better than Derrick Rose (3.05) and Russell Westbrook (3.08). Bone also finished first in the standing vertical, shuttle and lane agility drills.
- · Also at the 2019 Combine, forward Grant Williams topped all participants by bench-pressing 185 pounds 20 times. He ended up as a first-round pick (Boston).
- At the 2021 Draft Combine, UT wing Keon Johnson shattered the event's all-time record with a max vertical leap of 48 inches (not a typo).
- At last summer's NBA Draft Combine 6-0 point guard Kennedy Chandler posted the best max vertical leap among all participants at 41.5 inches. And Chandler's 2.89-second shuttle run was the second-best.

#### NBA DRAFT EXPLORATION LED TO VESCOVI MEETING HIS IDOL, MANU

- Santiago Vescovi tested the NBA Draft waters this past summer, communicating with several teams and conducting workouts with the Cleveland Cavaliers and the San Antonio Spurs.
- · During Vescovi's workout with the Spurs, he met Naismith Memorial Basketball Hall of Famer Manu Ginóbili, who now serves as a special advisor for basketball operations with the organization he won four NBA titles with.
- · Growing up in Uruguay, Vescovi idolized and modeled his game after Ginóbili, who hailed from neighboring Argentina.

#### VOLS WELL REPRESENTED IN THE NBA

- Seven Tennessee alums are active in the NBA, including five who were recruited and coached by Rick Barnes.
- Forward **Tobias Harris** (2010-11) is a regular starter for the Philadelphia 76ers and is one of the team's top scorers. This is his 12th NBA season.
- San Antonio Spurs guard Josh Richardson (2011-15) is in his eighth year in the NBA. Richardson averaged 10.2 points and shot .415 from 3-point range in 65 games last season.
- Now in his fourth NBA season, forward Grant Williams (2016-19) comes off a 2021-22 campaign that saw him average a career-best 7.8 points per game while helping fuel the Boston Celtics to the NBA Finals.
- Admiral Schofield (2015-19) is also a fourth-year pro in his second season with the Orlando Magic.
- · After being drafted in the first round in 2021, one-anddone guards Keon Johnson (2020-21) and Jaden Springer (2020-21), are in their second NBA seasons with the Portland Trail Blazers and Philadelphia 76ers, respectively.
- · Kennedy Chandler, coming off a standout one-year stint with the Vols, was drafted 38th overall in this past summer's NBA Draft by his hometown Memphis Grizzlies and is in his rookie campaign in 2022-23.
- New York Knicks Vice President for Player Leadership & Development Allan Houston (1989-93) continues to play a key insider's role with the franchise he once starred for. He also serves as GM of the NBA G-League's Westchester Knicks.

#### HARRIS EARNS NBA LONGEVITY

- VFL Tobias Harris, who starred with the Vols as a oneand-done phenom in 2010-11, has built one of the most successful NBA careers among Tennessee alums.
- Entering this season, Harris's 797 NBA games played ranked fourth among former Vols. And his 13.084 NBA points also ranked fourth behind only Bernard King, Dale Ellis and Allan Houston.

## BARNES' KD CONNECTION PUTS HIM IN RARE MVP COMPANY

- · Rick Barnes is one of only three active college head coaches who has developed an NBA MVP, as Kevin **Durant** was honored as the NBA MVP in 2014.
- The other active head coaches who have produced an NBA MVP are Kentucky's John Calipari (Derrick Rose [Memphis], 2011) and Santa Clara's Herb Sendek (James Harden [Arizona State], 2018).





## LAST THREE GAMES

			Tota	ıl	3-Po	int	F-Thr	ow	R	lebou	ınds									
Player	gp-gs	min avg	fg-fga	fg%	3fg-fga	3fg%	ft-fta	ft%	off	def	tot	avg	pf	dq	а	to I	olk	stl	pts	avg
Zakai Zeigler	3-3	97 32.3	16-30	.53	8-21	.38	5-5	1.000	0	7	7	2.3	3	0	27	4	2	8	45	15.0
Josiah-Jordan Jam	3-3	80 26.7	16-36	.44	5-15	.33	5-6	.83	6	15	21	7.0	5	0	3	5	0	4	42	14.0
Olivier Nkamhoua	3-3	73 24.3	17-26	.65	0-3	.00	3-4	.75	4	13	17	5.7	9	0	3	3	4	1	37	12.3
Santiago Vescovi	3-3	95 31.7	8-18	.44	6-15	.40	4-4	1.000	1	16	17	5.7	8	1	8	3	0	5	26	8.7
Julian Phillips	3-3	72 24.0	4-17	.23	2-6	.33	9-11	.81	2	5	7	2.3	7	0	8	4	0	3	19	6.3
Tobe Awaka	3-0	28 9.3	6-7	.85	0-0	.00	4-4	1.000	1	4	5	1.7	4	0	0	0	0	0	16	5.3
Tyreke Key	3-0	63 21.0	6-20	.30	3-9	.33	1-2	.50	5	5	10	3.3	1	0	0	1	0	1	16	5.3
Jonas Aidoo	3-0	44 14.7	6-14	.42	0-2	.00	2-4	.50	8	5	13	4.3	4	0	2	2	1	0	14	4.7
Uros Plavsic	2-0	20 10.0	3-6	.50	0-0	.00	1-8	.12	5	4	9	4.5	3	0	2	2	1	0	7	3.5
Jahmai Mashack	3-0	26 8.7	3-7	.42	0-1	.00	1-2	.50	2	3	5	1.7	3	0	0	1	0	2	7	2.3
B.J. Edwards	1-0	2 2.0	0-0	.00	0-0	.00	0-0	.00	0	0	0	0.0	0	0	0	0	0	0	0	0.0
Team									1	3	4					2				
Total	3	600	85-181	.47	24-72	.33	35-50	.70	35	80	115	38.3	47	1	53	27	8	24	229	76.3
Opponents	3	600	63-158	.39	15-62	.24	27-46	.58	26	65	91	30.3	54	-	31	48	3	13	168	56.0



## **CAREER RECORDS**

Overall Record: 772-398
Conference Games (regular season): 352-241
Non-Conference Games (regular season): 349-94
Conference Tournament: 41-32
NCAA Tournament: 25-26
Overtime Games: 34-40
One-Point Games: 19-25
vs. AP Top 25: 120-190

## **VS. CURRENT SEC HEAD COACHES**

COACH	All	Tenn	Tex	Clem	Prov	GMU
Calipari, John	12-10	10-8	2-2	-	-	-
Davis, Kermit	4-1	4-1	-	-	-	-
Gates, Dennis	-	-	-	-	-	-
Golden, Todd	-	-	-	-	-	-
Jans, Chris	2-0	2-0	-	-	-	-
McMahon, Matt	2-0	2-0	-	-	-	-
Musselman, Eric	3-2	3-2	-	-	-	-
Oats, Nate	1-3	1-3	-	-	-	-
Paris, Lamont	2-0	2-0	-	-	-	-
Pearl, Bruce	5-9	4-7	1-2	-	-	-
Stackhouse, Jerry	7-0	7-0	-	-	-	-
White, Mike	8-2	8-2	-	-	-	-
Williams, Buzz	4-1	4-1	-	-	-	-
TOTAL	49-27	46-23	3-4			

#### vs. BARNES...

V3. DARRILS	
Calipari, John	was 1-2 at Memphis; 8-10 at Kentucky
Davis, Kermit	is 1-4 at Ole Miss
Gates, Dennis	no meetings
Golden, Todd	no meetings
Jans, Chris	is 0-2 at Mississippi State
McMahon, Matt	is 0-1 at LSU; 0-1 at Murray State
Musselman, Eric	is 2-3 at Arkansas
Oats, Nate	is 3-1 at Alabama
Paris, Lamont	is 0-1 at South Carolina; 0-1 at UTC
Pearl, Bruce	was 2-1 at Tennessee; 7-4 at Auburn
Stackhouse, Jerry	is 0-7 at Vanderbilt
White, Mike	is 0-1 at Georgia; was 2-8 at Florida
Williams, Buzz	is 1-3 at Texas A&M

# ► COACH BARNES: CAREER BREAKDOWN

Year

School

Year	SCHOOL	OVE	eraii	Conte	rence	FINISN	Postseason	Kanking	RPI/NEI
1987-88	George Mason	20-10	.667	9-5	.643	T-2nd		-/-	103
Totals	One Season	20-10	.667	9-5	.643				
1988-89	Providence	18-11	.621	7-9	.438	T-6th	NCAA Tournament First Round	-/-	29
1989-90	Providence	17-12	.586	8-8	.500	T-6th	NCAA Tournament First Round	-/-	36
1990-91	Providence	19-13	.594	7-9	.438	T-7th	NIT Quarterfinals	-/-	53
1991-92	Providence	14-17	.452	6-12	.333	9th		-/-	119
1992-93	Providence	20-13		9-9	.500	T-4th	NIT Semifinals	-/-	41
1993-94	Providence	20-10	.667	10-8	.556	T-4th	NCAA Tournament First Round	-/-	23
Totals	Six Seasons	108-76	.587	47-55	.461				50.2
1994-95	Clemson	15-13	.536	5-11	.313	T-6th	NIT First Round	-/-	33
1995-96	Clemson	18-11	.621	7-9	.438	6th	NCAA Tournament First Round	-/-	44
1996-97	Clemson	23-10	.697	9-7	.563	4th	NCAA Tournament Sweet Sixteen	14/8	39
1997-98	Clemson	18-14	.563	7-9	.438	T-4th	NCAA Tournament First Round	-/-	25
Totals	Four Seasons	74-48		28-36	.438	1 -1011	1107 Ut Tournament First Round		35.3
		7.1.							
1998-99	Texas	19-13	.594	13-3	.813	1st	NCAA Tournament First Round	-/-	45
1999-00	Texas	24-9	.727	13-3	.813	2nd	NCAA Tournament Second Round	15/21	8
2000-01	Texas	25-9	.735	12-4	.750	T-2nd	NCAA Tournament First Round	18/-	13
2001-02	Texas	22-12	.647	10-6	.625	T-3rd	NCAA Tournament Sweet Sixteen	-/T18	15
2002-03	Texas	26-7	.788	13-3	.813	2nd	NCAA Tournament Final Four	5/3	5
2003-04	Texas	25-8	.758	12-4	.750	T-2nd	NCAA Tournament Sweet Sixteen	12/10	9
2004-05	Texas	20-11	.645	9-7	.563	T-5th	NCAA Tournament First Round	-/-	38
2005-06	Texas	30-7	.811	13-3	.813	T-1st	NCAA Tournament Elite Eight	9/9	10
2006-07	Texas	25-10	.714	12-4	.750	3rd	NCAA Tournament Second Round	11/16	26
2007-08	Texas	31-7	.816	13-3	.813	T-1st	NCAA Tournament Elite Eight	7/5	6
2008-09	Texas	23-12	.657	9-7	.563	T-4th	NCAA Tournament Second Round	-/23	38
2009-10	Texas	24-10	.706	9-7	.563	T-6th	NCAA Tournament First Round	-/-	35
2010-11	Texas	28-8	.778	13-3	.813	2nd	NCAA Tournament Third Round	8/16	11
2010-11	Texas	20-14	.588	9-9	.500	6th	NCAA Tournament Second Round	-/-	57
2012-13	Texas	16-18	.471	7-11	.389	7th		-/-	121
2012-13	Texas	24-11	.686	11-7	.569	T-3rd	CBI Opening Round NCAA Tournament Third Round	-/-	41
2013-14	Texas	20-14	.588	8-10	.444	T-6th	NCAA Tournament Second Round		51
		402-180	.691	186-95	.662	1-0111	NCAA Tournament Second Round	-/-	31.1
Totals	17 Seasons	402-180	.091	100-95	.002				31.1
2015-16	Tennessee	15-19	.441	6-12	.333	12th		-/-	142
2015-16	Tennessee	16-16		8-10	.333	9th		-/-	80
							NCAA Taurnament Casand Daund		
2017-18	Tennessee	26-9	.743	13-5	.722	T-1st	NCAA Tournament Second Round	13/16	10
2018-19	Tennessee	31-6	.838	15-3	.833	T-2nd	NCAA Tournament Sweet Sixteen	6/5	
2019-20	Tennessee	17-14	.548	9-9	.500	8th	Postseason cancelled due to COVID-15		63
2020-21	Tennessee	18-9	.667	10-7	.588	4th	NCAA Tournament First Round	-/-	13
2021-22	Tennessee	27-8	.771	14-4	.778	T-2nd	NCAA Tournament Second Round	5/15	7
2022-23	Tennessee	18-3	.857	7-1	.875				
Totals	8 Seasons	168-84	.667	82-51	.617				47.1
OVERALL	76th Consor	772 700	660	752 2/1	EQ.4				40.1
OVERALL	36th Season	772-398	.000	332-241	.594				40.1

Overall Conference Finish Postseason

Ranking RPI/NET

■ DIV	ISION I WINS - ACT	TIVE HEAD COACHES	
RANK	COACH	SCHOOL	WINS
1	Jim Boeheim	Syracuse	1,011
2	Bob Huggins	West Virginia	858
3	Cliff Ellis	Coastal Carolina	826
4	John Calipari	Kentucky	782
<u>4</u> 5	Bill Self	Kansas	780
6	Rick Barnes	Tennessee	772
7	Dana Altman	Oregon	723
8	Rick Pitino	Iona	698
9	Jim Larrañaga	Miami (Fla.)	685
10	Tom Izzo	Michigan State	680
11	Mark Few	Gonzaga	676
12	Kelvin Sampson	Houston	644
13	Leonard Hamilton	Florida State	603
14	Fran Dunphy	LaSalle	588
15	Steve Alford	Nevada	573

#### ■ NCAA TOURNAMENTS - ACTIVE SEC COACHES

through Jan. 29

RANK	COACH	SCHOOL	BERTHS
1	Rick Barnes	Tennessee	26
2	John Calipari	Kentucky	19
3	Bruce Pearl	Auburn	11
4	Buzz Williams	Texas A&M	8
5	Kermit Davis	Ole Miss	6
T-6	Eric Musselman	Arkansas	5
T-6	Nate Oats	Alabama	5
8	Michael White	Georgia	4
T-9	Chris Jans	Mississippi State	3
T-9	Matt McMahon	LSU	3
T-11	Todd Golden	Florida	1
T-11	Dennis Gates	Missouri	1
T-11	Lamont Paris	South Carolina	1
14	Jerry Stackhouse	Vanderbilt	0
through	2021-22 season		

#### ■ NCAA TOURNAMENT WINS - ACTIVE SEC COACHES

RANK	COACH	SCHOOL	WINS
1	John Calipari	Kentucky	46
2	Rick Barnes	Tennessee	25
3	Bruce Pearl	Auburn	16
4	Buzz Williams	Texas A&M	10
5	Eric Musselman	Arkansas	9
6	Michael White	Georgia	7
7	Nate Oats	Alabama	5
T-8	Kermit Davis	Ole Miss	2
T-8	Matt McMahon	LSU	2
10	Chris Jans	Mississippi State	1
T-11	Dennis Gates	Missouri	0
T-11	Todd Golden	Florida	0
T-11	Lamont Paris	South Carolina	0
T-11	Jerry Stackhouse	Vanderbilt	0

#### through 2021-22 season

■ 20-WIN SEASONS - ACTIVE HEAD COACHES										
RANK	COACH	20-WIN SEASONS								
1	Jim Boeheim	34								
2	Bob Huggins	28								
3	John Calipari	26								
4	Bill Self	25								
5	Dana Altman	24								
6	Mark Few	23								
T-7	Rick Barnes	22								
T-7	Rick Pitino	22								

through 2021-22 season

#### BARNES 16th ON DIVISION I WINS LIST

- In December of 2019, **Rick Barnes** became the 22nd alltime men's head coach to log 700 Division I victories.
- Barnes currently ranks 16th on the all-time Division I list with 772 wins.
- Barnes ranks sixth among *active* coaches (see chart on the left).

#### **RACKING UP TOP-FIVE WINS**

• Tennessee has defeated nine AP top-five foes during the **Rick Barnes** era.

DATE	OPPONENT	SITE	SCORE
Jan. 24, 2017	#4 Kentucky	Knoxville	W, 82-80
Dec. 9, 2018	#1 Gonzaga	Phoenix	W, 76-73
March 2, 2019	#4 Kentucky	Knoxville	W, 71-52
March 16, 2019	#4 Kentucky	Nashville	W, 82-78
Feb. 15, 2022	#4 Kentucky	Knoxville	W, 76-63
Feb. 26, 2022	#3 Auburn	Knoxville	W, 67-62
March 12, 2022	#5 Kentucky	Tampa	W, 69-62
Oct. 28, 2022	#2 Gonzaga (Exh.)	Frisco	W, 99-80
Nov. 25, 2022	#3 Kansas	Bahamas	W, 64-50

# CONTEXTUALIZING TENNESSEE'S SUCCESS VS. UK UNDER BARNES

- From 1995-2015—a period that spanned the tenures of six UT head coaches—Tennessee's record against Kentucky was a combined 9-33, including a 7-26 mark against ranked UK squads.
- The Vols under Rick Barnes are 10-8 vs. Kentucky over eight seasons, with a 9-5 record against ranked UK teams.
- For <u>five</u> of UT's Barnes-era wins over the Wildcats, Kentucky was ranked in the top five of the AP Top 25.

#### BARNES' COACHING TREE EXPANSIVE

 Rick Barnes has seen 13 of his assistant coaches move on to become head coaches in the Division I or professional ranks.

COACH	HEAD COACHING JOBS
Kim English	George Mason*
Dennis Felton	Western Kentucky, Georgia, Cleveland State
Fran Fraschilla	Manhattan, St. John's, New Mexico
Frank Haith	Miami (Fla.), Missouri, Tulsa
Rob Lanier	Siena, Georgia State, SMU*
Ken McDonald	Western Kentucky, Austin Toros (NBGL)
Chris Ogden	Texas-Arlington
Desmond Oliver	ETSU*
Michael Schwartz	East Carolina*
Herb Sendek	Miami (Ohio), NC State, Arizona State
Larry Shyatt	Clemson, Wyoming
Ricky Stokes	Virginia Tech, East Carolina
Rodney Terry	Fresno State, UTEP, Texas*

orange = former Tennessee assistants

\* current





#### Keep up with the Vols on Twitter:

@JOnasAid00 - Jonas Aidoo, Forward
@kiddbrizek - Kidd Brizek, Forward
@BJ\_Edwards5- B.J. Edwards, Guard
@kgilbert799 - Kent Gilbert, Guard
@jjjames30 - Josiah-Jordan James, Guard
@4buck4t\_ - D.J. Jefferson, Guard
@TyrekeKey - Tyreke Key, Guard
@JahmaiM - Jahmai Mashack, Guard
@olivier\_rn - Olivier Nkamhoua, Forward
@julianphillips - Julian Phillips, Forward
@urosp33 - Uroš Plavšic, Forward
@evan\_shiflet - Evan Shiflet, Guard
@isaiahsulack - Isaiah Sulack, Guard
@Realzakaiz - Zakai Zeigler - Guard

See player bio pages for Instagram handles.



Here is a list of reporters who regularly cover the Tennessee basketball beat and tweet about the Vols:

@FrankDeLucaTV - Frank DeLuca. WBIR-TV @cdortch - Chris Dortch, Blue Ribbon @vincesports - Vince Ferrara, The Sports Animal @jimmyhyams - Jimmy Hyams, Sports Animal WNML @volguest\_rob - Rob Lewis, Volguest.com @benmckee14 - Ben McKee, GoVols247.com @troy\_provost - Troy Provost-Heron, Maryville Daily Times @TimOwensTV - Tim Owens, WATE-TV @AndrewD\_Peters - Andrew Peters, The Daily Beacon @grantramey - Grant Ramey, GoVols247.com @ZackRickensTV - Zack Rickens, WVLT-TV @wesrucker247 - Wes Rucker, GoVols247.com @wvltrick - Rick Russo, WVLT-TV @rschump00 - Ryan Schumpert, RockyTopInsider.com @Reece\_VH - Reece Van Haaften, WATE-TV @KarthikV\_ - Karthik Venkataraman, WBIR-TV @teresamwalker - Teresa Walker, Associated Press @treywallace\_ - Trey Wallace, Outkick.com @josh\_ward - Josh Ward, Sports Animal WNML @bymikewilson - Mike Wilson, Knoxville News Sentinel

## **BARNES vs. THE SEC**

#### vs. Southeastern Conference: 145-81

OPPONENT	All	Tenn	Tex	Clem	Prov	GMU
Alabama	3-6	3-5	-	-	0-1	-
Arkansas	8-7	5-6	3-1	-	-	-
Auburn	4-7	4-7	-	-	-	-
Florida	8-2	8-2	-	-	-	-
Georgia	6-7	5-5	1-1	0-1	-	-
Kentucky	11-10	10-8	0-1	1-1	-	-
LSU	5-9	4-6	1-3	-	-	-
Ole Miss	7-3	7-3	-	-	-	-
Mississippi State	14-2	11-2	3-0	-	-	-
Missouri	17-10	6-3	10-7	1-0	-	-
South Carolina	15-4	10-4	-	4-0	1-0	-
Tennessee	2-2	-	2-2	-	-	-
Texas A&M	31-9	6-2	23-7	2-0	-	-
Vanderbilt	14-3	13-3	1-0	-	-	-

## ON THE BENCH



#### JUSTIN GAINEY

## Associate Head Coach • NC State, 2000

- Gainey, who boasts 16 years of Division I coaching and administrative experience, is in second season on the Tennessee staff after joining the program in April 2021.
- Immediately prior to coming to Tennessee, Gainey spent the 2020-21 season as the associate head coach at Marquette; he also coached at Marquette from 2014-17.
- In between his stints in Milwaukee, Gainey was an assistant coach at Santa Clara in 2017-18 and Arizona from 2018-20.
- · A native of High Point, North Carolina, was a standout point guard at NC State from 1996-2000 (giving some of Rick Barnes' Clemson squads fits).



## ROD CLARK

## Assistant Coach • Lindsey Wilson College (Ky.), 2015

- Clark, a young and energetic rising star in the profession at age 29, is in just his fourth season as a collegiate assistant in 2022-23 and his second at Tennessee. • A native of Kansas City, Missouri, Clark spent the 2020-21 season as an assistant coach at Austin Peay State University in Clarksville, Tennessee.
- His first stop as a collegiate coach came in the Horizon League as an assistant coach at the University of Illinois at Chicago in 2019-20.
- From 2017-19, Clark honed his coaching skills as the top assistant coach at Sunrise Christian Academy in Kansas—a national prep basketball powerhouse.



## **GREGG POLINSKY**

## Assistant Coach • Northern Arizona, 1981

- In his second year on the Tennessee staff after serving as a volunteer analyst during the 2021-22 campaign.
- A native of St. Louis, Missouri, Polinsky was a Division I head coach at Georgia Southern from 1995-99.
- Spent more than 20 years in NBA scouting and front-office roles with the New Jersey/Brooklyn Nets and the Detroit Pistons.
- Had tenures at Texas and Alabama early in his collegiate coaching career during the 1980s.



## **GARRETT MEDENWALD**

## Director of Sports Performance • Wisconsin-Whitewater, 2013

- Eighth season at Tennessee; he had three previous years of experience working alongside head coach Rick Barnes at Texas from 2012-15.
- As a football running back at UW-Whitewater, he helped lead the Warhawks to back-to-back national championships in 2010 and 2011.
  An elite powerlifter, Medenwald was a national qualifier in Olympic weightlifting and was a coach and co-founder of the UW-Whitewater Olympic Lifting Club.
- Native of Green Bay, Wisconsin (lifelong Green Bay Packers fan).



## **CHAD NEWMAN**

## Athletic Trainer • Tennessee, 1994

- 27th season with the Tennessee basketball program.
- Under his care, the Vols have advanced to postseason play 19 times, including 15 NCAA Tournament berths and six Sweet Sixteen appearances.
- 2009 Tennessee Athletic Trainer's Society (TATS) Athletic Trainer of the Year.
- Native of Chattanooga, Tennessee



## BRYAN LENTZ

## Director of Player Development • Lenoir-Rhyne, 2000

- Fifth season at Tennessee; is a North Carolina native.
- Had four previous years of experience as a member of Rick Barnes' basketball staff at Texas.
- His father, John Lentz, was a legendary head coach at Lenoir-Rhyne College in Hickory, N.C., and was Barnes' roommate during college.
- Spent the 2014-18 seasons as an assistant coach at Appalachian State University in Boone, N.C.



## **MARY-CARTER EGGERT**

## Director of Basketball Operations • Tennessee, 2011

- A two-time Tennessee graduate, Eggert is in her eighth season working in the lead basketball operations role.
- One of very few women currently holding the role of director of basketball operations with a men's program at a major-conference school.
- Spent three years on UT's media relations staff, working closely with the Tennessee football program from 2012 to 2014.
- Native of Richmond, Virginia



## **LUKE SCHAPKER**

## Director of Video and Analytics • Bowling Green, 2018

- Schapker is in his fifth year with the Tennessee basketball program in 2021-22 after first joining the program as a graduate manager in 2018.
- Viewed by Rick Barnes as an indispensable member of the Tennessee staff, he is among Barnes' most trusted analytical minds.
- He earned a master's degree in Sport Management from Tennessee in 2020.
- He spent four years as a men's basketball student manager at Bowling Green State University in Ohio.



#### LUCAS CAMPBELL

## Director of Recruiting • Tennessee, 2019

- Returned to Tennessee in June of 2022 to serve his alma mater in the role Director of Recruiting on Rick Barnes' staff.
- A former four-year guard for the Volunteers (2015-19), Campbell coordinates all aspects of the program's recruiting efforts.
- Spent the 2021-22 season as ETSU's director of basketball operations under head coach Desmond Oliver (a former Barnes assistant at Tennessee).
- · Was a member of Tennessee's 2018 SEC Championship team and played on back-to-back NCAA Tournament teams as an upperclassman.



# **U JONAS AIDOO**

**SO** Forward | 6-11 | 241 | Journalism & Electronic Media Durham, North Carolina | Liberty Heights Athletic Institute



## SEASON HIGHS

Points:	15 // at South Carolina, 1/7/23
Rebounds:	13 // at Ole Miss, 12/28/22
Assists:	4 // vs. Mississippi State, 1/3/23
Steals:	3 // vs. Kansas, 11/25/22
Blocks:	5 // vs. McNeese State, 11/30/22
Field Goals:	6 // at South Carolina, 1/7/23
3-Pointers:	2 // at South Carolina, 1/7/23
Free Throws:	3 // vs. McNeese State, 11/30/22
Minutes:	28:50 // at Ole Miss, 12/28/22

#### **CAREER HIGHS**

Points:	15 // at South Carolina, 1/7/23
Rebounds:	13 // at Ole Miss, 12/28/22
Assists:	4 // vs. Mississippi State, 1/3/23
Steals:	3 // vs. Kansas, 11/25/22
Blocks:	5 // vs. McNeese State, 11/30/22
Field Goals:	6 // at South Carolina, 1/7/23
3-Pointers:	2 // at South Carolina, 1/7/23
Free Throws:	3 (3x) // last vs. McNeese St., 11/30/22
Minutes:	28:50 // at Ole Miss, 12/28/22

## **SEC HIGHS**

	1 01 11: 10 /00 /00
Rebounds: 13 // a	t Ole Miss, 12/28/22
Assists: 4 // vs	s. Mississippi State, 1/3/23
<b>Steals:</b> 1 (3x)	// last at South Carolina, 1/7/23
Blocks: 4 // at	Mississippi State, 1/17/23
Field Goals: 6 // at	South Carolina, 1/7/23
<b>3-Pointers:</b> 2 // at	South Carolina, 1/7/23
Free Throws: 3 (2x)	// last vs. Arkansas, 3/5/22
<b>Minutes:</b> 28:50	// at Ole Miss, 12/28/22

## PRODUCTION TRACKER

	2022-23	Career
Scored 5+ Points	11	14
Scored 10+ Points	2	2
Had 5+ Rebounds	9	14
Had 10+ Rebounds	1	1
Led the Vols in Rebounding	6	6
Had 3+ Offensive Rebounds	7	12
Had a Double-Double		
Had Multiple Blocks	6	9
Led the Vols in Blocks	10	14
Had a Positive Assist/TO Rati	io 6	8

## **OOOD**

Last name pronounced: AY-doo

#### **2022-23 SEASON**

- In his last 10 games, has made 26 of 47 field goal attempts (.553) after shooting just 15-for-41 (.366) during his first 10 games this season.
- Tied for third in the SEC with 1.6 blocks per game in conference play.
- Averaging 17.0 mpg this season compared to just 7.8 mpg last season as a freshman.
- Had an eight-point, seven-rebound performance at LSU (1/21/23) in which he grabbed five offensive boards.
- Scored a career-high 15 points at South Carolina (1/7/23) on 6-of-9 shooting, including 2-for-3 from beyond the arc—making multiple threes in a game for the first time in his collegiate career.
- Pulled down a career-high 13 rebounds—six of which were offensive—in a career-high 29 minutes in the SEC opener at Ole Miss (12/28/22). Also scored eight points and blocked three shots.
- Blocked five shots—a career-high and tied for the 10th-most single-game blocks in program history—scored a career-high seven points and grabbed six rebounds against McNeese State (11/30/22).
- Filled the stat sheet in the win over #3 Kansas (11/25/22), totaling team-highs in rebounds (9) and blocks (2), as well as recording five points and three steals.

#### OTHER NOTABLES

ODDONENT

- Worked diligently in the offseason to extend his shooting range.
- Saw an increase in minutes last season after Olivier Nkamhoua's season-ending ankle injury on Feb. 5, 2022.
- Boasts the longest wingspan on the team at 7'5.5", and his standing reach extends to 9'4", second-highest on the squad. Alters a lot of shots around the rim and is one of the team's best rim protectors.
- Was rated as high as No. 21 nationally in the Class of 2021 by Rivals.com, and he was tabbed as the top prospect in the state of North Carolina by the 247sports.com composite.

St. MIN. EG-EGA. DCT. 3EG-EGA. DCT. ET-ETA. DCT. OFF. DEF. TOT. DE. A. T/O. RI.K. STI. DTS.

- A growth spurt prior to his sophomore year of high school added five inches to his frame.
- Has more than 425,000 followers and nine million "likes" on TikTok (@jonasaidoo).

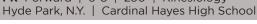
## 2022-23 GAME-BY-GAME STATS

OPPONENT	DATE	St	MIN	FG-FGA	PCI	3FG-FGA	PCI	FI-FIA	PCI	OFF	DEF	101	PF	Α	1/0	BLK	SIL	PIS
vs. Gonzaga (exh.)	10/28/22		16	4-6	.667	1-3	.333	0-0	.000	0	2	2	1	3	0	1	0	9
Tennessee Tech	11/7/22		10	1-4	.250	1-2	.500	0-0	.000	2	0	2	0	0	0	0	1	3
vs. Colorado	11/13/22		7	0-0	.000	0-0	.000	2-2	1.000	0	1	1	2	0	2	0	0	2
Florida Gulf Coast	11/16/22		11	0-2	.000	0-1	.000	0-0	.000	2	1	3	2	2	0	0	0	0
vs. Butler	11/23/22		24	2-2	1.000	0-0	.000	0-0	.000	1	2	3	3	0	1	2	2	4
vs. USC	11/24/22		25	2-10	.200	0-1	.000	2-2	1.000	5	4	9	0	1	2	0	2	6
vs. Kansas	11/25/22		24	2-3	.667	1-2	.500	0-0	.000	4	5	9	2	1	0	2	3	5
McNeese State	11/30/22		16	2-5	.400	0-0	.000	3-4	.750	2	4	6	3	1	0	5	0	7
Alcorn State	12/4/22		21	3-5	.600	0-1	.000	0-0	.000	3	4	7	3	1	1	1	0	6
Eastern Kentucky	12/7/22		13	2-5	.400	1-1	1.000	1-2	.500	1	3	4	1	1	2	0	0	6
vs. Maryland	12/11/22							ILLNES	S									
at Arizona	12/17/22		12	1-5	.200	0-1	.000	0-0	.000	1	3	4	3	1	0	0	0	2
Austin Peay	12/21/22		18	5-7	.714	0-0	.000	0-1	.000	4	5	9	1	0	0	1	1	10
at Ole Miss	12/28/22		29	4-8	.500	0-1	.000	0-0	.000	6	7	13	1	2	2	3	0	8
Mississippi State	1/3/23		13	1-2	.500	0-0	.000	0-0	.000	1	4	5	3	4	1	1	1	2
at South Carolina	1/7/23		20	6-9	.667	2-3	.667	1-2	.500	1	2	3	1	1	2	2	1	15
Vanderbilt	1/10/23		22	3-5	.600	0-1	.000	2-2	1.000	0	2	2	3	1	1	1	0	8
Kentucky	1/14/23		14	0-1	.000	0-1	.000	0-0	.000	0	4	4	0	1	1	1	0	0
at Mississippi State	1/17/23		17	1-1	1.000	0-0	.000	0-0	.000	1	3	4	2	0	0	4	0	2
at LSU	1/21/23		20	3-5	.600	0-1	.000	2-2	1.000	5	2	7	2	0	1	1	0	8
Georgia	1/25/23		18	3-7	.429	0-0	.000	0-2	.000	3	3	6	1	0	1	0	0	6
Texas	1/28/23		6	0-2	.000	0-1	.000	0-0	.000	0	0	0	1	2	0	0	0	0
at Florida	2/1/23																	
Auburn	2/4/23																	
at Vanderbilt	2/8/23																	
Missouri	2/11/23																	
Alabama	2/15/23																	
at Kentucky	2/18/23																	
at Texas A&M	2/21/23																	
South Carolina	2/25/23																	
Arkansas	2/28/23																	
at Auburn	3/4/23																	

	GP-GS	Min	Avg	FG-A	Pct	3FG-A	Pct	FT-A	Pct	Off-Def-Rebs	Avg	PF-FO	Ast	TO	Blk	Stl	Pts	Avg
2021-22	19-0	148	7.8	13-40	.325	0-0	.000	14-17	.824	19-23-42	2.2	19-0	3	5	10	4	40	2.1
2022-23	20-0	340	17.0	41-88	.466	5-17	.294	13-19	.684	42-59-101	5.1	34-0	19	17	24	11	100	5.0
TOTAL	39-0	488	12.5	54-128	422	5-17	294	27-36	750	61-82-143	3.7	53-0	22	22	34	15	140	3.6

# **11 Tobe awaka**

FR Forward | 6-8 | 250 | Kinesiology





#### Name pronounced: toe-BAY uh-WAH-kuh

#### **2022-23 SEASON**

- Ranks fifth among all Division I players in offensive rebounding percentage (25.7%) and fifth in total rebounding percentage (22.6%).
- In games where he plays 15 or more minutes (three games), is averaging 8.3 rebounds per contest.
- Tennessee's current leader in field goal percentage (.643) among rotation players.
- Coming off a career-high 10 points during the win over Georgia (1/25/23) on 3-for-3 shooting from the field and 4-for-4 at the free-throw line in just 13 minutes.
- Grabbed six rebounds—four offensive—in just 11 minutes at South Carolina (1/7/23), also scoring five points.
- · Scored a career-high nine points on 4-of-5 shooting and grabbed six rebounds in just 16 minutes against Mississippi State (1/3/23).
- Pulled down 11 rebounds in just 17 minutes against Austin Peay (12/21/22), also scoring six points on 3-of-5 shooting.
- Had a breakout performance in Brooklyn against #13 Maryland (12/11/22) in his first extended action of the season, posting season-highs with seven points and eight rebounds in 17 minutes. Was a team-leading +17 in the win.
- Scored his first collegiate points against Florida Gulf Coast (11/16/22), tallying four points and five boards in just seven minutes.

#### **OTHER NOTABLES**

- Was quick to impress coach Rick Barnes with a fierce work ethic upon enrollment in July.
- Arguably the most physical player on this Tennessee roster and has gained more than 15 pounds since he
- Increased the "peak force" on his isometric pull by 135 pounds between July and November.
- Named the 2022 New York Gatorade Player of the Year—an award that former Vol and current Philadelphia 76ers swingman Tobias Harris won in 2010.
- Was a teammate for one summer with current Tennessee point guard Zakai Zeigler with the New York Lightning AAU program in the EYBL.
- Other notable alums of Cardinal Hayes High School in the Bronx include filmmaker Martin Scorsese, TV host Regis Philbin, NBA player Jamal Mashburn, rapper Jim Jones and comedian George Carlin.

## **SEASON HIGHS**

Points:	10 // vs. Georgia, 1/25/23
Rebounds:	11 // vs. Austin Peay, 12/21/22
Assists:	1 (6x) // last at South Carolina, 1/7/23
Steals:	1 (3x) // last vs. Maryland, 12/11/22
Blocks:	2 // at Mississippi State, 1/17/23
Field Goals:	4 // vs. Mississippi State, 1/3/23
3-Pointers:	//
Free Throws:	4 // vs. Georgia, 1/25/23
Minutes:	17:14 // vs. Maryland, 12/11/22

Points:	//
Rebounds:	//
Assists:	//
Steals:	//
Blocks:	//
Field Goals:	//
3-Pointers:	//
Free Throws:	//
Minutes:	//

## **SEC HIGHS**

Points:	10 // vs. Georgia, 1/25/23
Rebounds:	6 (2x) // last at South Carolina, 1/7/23
Assists:	1 (2x) // last at South Carolina, 1/7/23
Steals:	//
Blocks:	2 // at Mississippi State, 1/17/23
Field Goals:	4 // vs. Mississippi State, 1/3/23
3-Pointers:	//
Free Throws:	4 // vs. Georgia, 1/25/23
Minutes:	15:52 // vs. Mississippi State, 1/3/23

#### PRODUCTION TRACKER

	2022-23
Scored 5+ Points	5
Scored 10+ Points	1
Led the Vols in Scoring	
Had 5+ Rebounds	6
Had 10+ Rebounds	1
Led the Vols in Rebounding	1
Had Multiple Steals	
Drew Multiple Charges	
Had a Positive Assist/TO Ratio	1

## 2022-23 GAME-BY-GAME STATS

OPPONENT	DATE St	MIN	FG-FG/	A PCT	3FG-FGA	PCT	FT-FT/	A PCT	OFF	DEF	TOT	PF	Α	T/O	BLK	STL	PTS
vs. Gonzaga (exh.)	10/28/22	9	1-1	1.000	0-0	.000	2-2	1.000	0	3	3	2	0	0	0	0	4
Tennessee Tech	11/7/22	6	0-1	.000	0-0	.000	0-0	.000	2	1	3	1	0	0	0	1	0
vs. Colorado	11/13/22	3	0-0	.000	0-0	.000	0-0	.000	0	0	0	1	0	0	1	0	0
Florida Gulf Coast	11/16/22	7	2-4	.500	0-0	.000	0-0	.000	3	2	5	3	1	1	0	0	4
vs. Butler	11/23/22	2	0-0	.000	0-0	.000	0-0	.000	0	0	0	0	0	0	1	0	0
vs. USC	11/24/22						DNP										
vs. Kansas	11/25/22						DNP										
McNeese State	11/30/22	5	1-1	1.000	0-0	.000	0-2	.000	2	1	3	0	0	0	0	0	2
Alcorn State	12/4/22	9	1-3	.333	0-0	.000	0-0	.000	3	2	5	1	1	1	0	0	2
Eastern Kentucky	12/7/22	4	0-0	.000	0-0	.000	0-2	.000	1	3	4	0	0	1	0	1	0
vs. Maryland	12/11/22	17	3-6	.500	0-0	.000	1-2	.500	5	3	8	1	1	0	1	1	7
at Arizona	12/17/22	7	2-2	1.000	0-0	.000	0-0	.000	1	1	2	4	0	0	0	0	4
Austin Peay	12/21/22	17	3-5	.600	0-0	.000	0-0	.000	4	7	11	0	1	1	0	0	6
at Ole Miss	12/28/22	6	1-2	.500	0-0	.000	2-2	1.000	1	1	2	3	1	1	0	0	4
Mississippi State	1/3/23	16	4-5	.800	0-0	.000	1-1	1.000	3	3	6	1	0	1	0	0	9 5 0
at South Carolina	1/7/23	11	2-4	.500	0-0	.000	1-1	1.000	4	2	6	2	1	1	0	0	5
Vanderbilt	1/10/23	2	0-0	.000	0-0	.000	0-0	.000	0	0	0	0	0	0	0	0	
Kentucky	1/14/23	6	1-1	1.000	0-0	.000	0-0	.000	0	1	1	0	0	0	0	0	2
at Mississippi State	1/17/23	10	1-1	1.000	0-0	.000	2-3	.667	0	1	1	2	0	0	2	0	4
at LSU	1/21/23	12	2-3	.667	0-0	.000	0-0	.000	0	0	0	3	0	0	0	0	4
Georgia	1/25/23	13	3-3	1.000	0-0	.000	4-4	1.000	0	3	3	1	0	0	0	0	10
Texas	1/28/23	3	1-1	1.000	0-0	.000	0-0	.000	1	1	2	0	0	0	0	0	2
at Florida	2/1/23																
Auburn	2/4/23																
at Vanderbilt	2/8/23																
Missouri	2/11/23																
Alabama	2/15/23																
at Kentucky	2/18/23																
at Texas A&M	2/21/23																
South Carolina	2/25/23																
Arkansas	2/28/23																
at Auburn	3/4/23																

	GP-GS	Min	Avg	FG-A	Pct	3FG-A	Pct	FT-A	Pct	Off-Def-Rebs	Avg	PF-FO	Ast	TO	Blk	Stl	Pts	Avg
2022-23	19-0	156	8.2	27-42	.643	0-0	.000	11-17	.647	30-32-62	3.3	23-0	6	7	5	3	65	3.4
TOTAL	19-0	156	8.2	27-42	.643	0-0	.000	11-17	.647	30-32-62	3.3	23-0	6	7	5	3	65	3.4

# **35 COLIN GOYNE**

**JR** Forward | 6-9 | 239 | Business Analytics Fredericksburg, Va. | University of Mary Washington (Va.)



2 // vs. Mississippi State, 1/3/23
1 // vs. Mississippi State, 1/3/23
//
//
2 // vs. Mississippi State, 1/3/23
1 // vs. Mississippi State, 1/3/23
//
//
1:49 // vs. Mississippi State, 1/3/23

#### CAREER HIGHS

Points:	//
Rebounds:	//
Assists:	//
Steals:	//
Blocks:	//
Field Goals:	//
3-Pointers:	//
Free Throws:	//
Minutes:	//

## **SEC HIGHS**

Points:	2 // vs. Mississippi State, 1/3/23
Rebounds:	1 // vs. Mississippi State, 1/3/23
Assists:	//
Steals:	//
Blocks:	2 // vs. Mississippi State, 1/3/23
Field Goals:	1 // vs. Mississippi State, 1/3/23
3-Pointers:	//
Free Throws:	//
Minutes:	1:49 // vs. Mississippi State, 1/3/23



#### • Appeared in the final minute of the win at South Carolina (1/7/23).

- Scored his first career points in the closing minutes of the win over Mississippi State (1/3/23), also pulling down a rebound and blocking two shots.
- Made his Tennessee debut in the final minute of the win over McNeese State (11/30/22).
- Walk-on forward was the last addition to this season's roster, joining the program in August.
- · Played two seasons at Division III University of Mary Washington in his hometown of Fredericksburg, Virginia.
- His father, Kevin Coyne, played basketball at the United States Naval Academy from 1983-85.
- Associate Head Coach Justin Gainey: "Colin is an ideal walk-on. His responsibility is to help the bigs, bang
  with them, be physical with them, and also to make them guard him. He's been great. He's abeen a great late
  addition to this team. He's as selfless as they come. He's all about the team, all about winning, and I am excited
  and glad to have him a part of our program."

## 2022-23 GAME-BY-GAME STATS

OPPONENT	DATE	St	MIN	FG-FGA	PCT	3FG-FGA	PCT	FT-FTA	PCT	OFF	DEF	TOT	PF	Α	T/O	BLK	STL	PTS
vs. Gonzaga (exh.)	10/28/22							DNP										
Tennessee Tech	11/7/22							DNP										
vs. Colorado	11/13/22							DNP										
Florida Gulf Coast	11/16/22							DNP										
vs. Butler	11/23/22							DNP										
vs. USC	11/24/22							DNP										
vs. Kansas	11/25/22							DNP										
McNeese State	11/30/22		1	0-0	.000	0-0	.000	0-0	.000	0	0	0	0	0	0	0	0	0
Alcorn State	12/4/22							DNP										
Eastern Kentucky	12/7/22							DNP										
vs. Maryland	12/11/22							DNP										
at Arizona	12/17/22							DNP										
Austin Peay	12/21/22							DNP										
at Ole Miss	12/28/22							DNP										
Mississippi State	1/3/23		2	1-1	1.000	0-0	.000	0-0	.000	0	1	1	0	0	0	2	0	2
at South Carolina	1/7/23		1	0-0	.000	0-0	.000	0-0	.000	0	0	0	0	0	0	0	0	0
Vanderbilt	1/10/23							DNP										
Kentucky	1/14/23							DNP										
at Mississippi State	1/17/23							DNP										
at LSU	1/21/23							DNP										
Georgia	1/25/23							DNP										
Texas	1/28/23							DNP										
at Florida	2/1/23																	
Auburn	2/4/23																	
at Vanderbilt	2/8/23																	
Missouri	2/11/23																	
Alabama	2/15/23																	
at Kentucky	2/18/23																	
at Texas A&M	2/21/23																	
South Carolina	2/25/23																	
Arkansas	2/28/23																	
at Auburn	3/4/23																	

	GP-GS	Min	Avg	FG-A	Pct	3FG-A	Pct	FT-A	Pct	Off-Def-Rebs	Avg	PF-FO	Ast	TO	Blk	Stl	Pts	Avg
2022-23	3-0	4	1.3	1-1	1.000	0-0	.000	0-0	.000	0-1-1	0.3	0-0	0	0	2	0	2	0.7
TOTAL	3-0	4	1.3	1-1	1.000	0-0	.000	0-0	.000	0-1-1	0.3	0-0	0	0	2	0	2	0.7

# 1 B.J. EDWARDS

FR Guard | 6-3 | 188 | Exploratory Knoxville, Tenn. | Knoxville Catholic High School



#### SEASON HIGHS

Points:	5 // vs. Tennessee Tech, 11/7/22
Rebounds:	2 (2x) // last vs. McNeese State, 11/30/22
Assists:	3 // vs. Alcorn State, 12/4/22
Steals:	1 // vs. McNeese State, 11/30/22
Blocks:	1 // vs. Tennessee Tech, 11/7/22
Field Goals:	2 // vs. Tennessee Tech, 11/7/22
3-Pointers:	1 (2x) // last vs. McNeese State, 11/30/22
Free Throws:	1 // vs. McNeese State, 11/30/22
Minutes:	9:27 // vs. Alcorn State, 12/4/22

Points:	//
Rebounds:	//
Assists:	//
Steals:	//
Blocks:	//
Field Goals:	//
3-Pointers:	//
Free Throws:	//
Minutes:	//

## SEC HIGHS

Points:	//
Rebounds:	1 // at South Carolina, 1/7/23
Assists:	//
Steals:	//
Blocks:	//
Field Goals:	//
3-Pointers:	//
Free Throws:	//
Minutes:	3:34 // at South Carolina, 1/7/23

## PRODUCTION TRACKER

	2022-23
Scored 5+ Points	1
Scored 10+ Points	
Led the Vols in Scoring	
Made Multiple 3-Pointers	
Had 5+ Rebounds	
Had 5+ Assists	
Led the Vols in Assists	
Had Multiple Steals	
Led the Vols in Steals	
Had a Positive Assist/TO Ratio	2

## © @SWAGGYB.5

## **2022-23 SEASON**

- Appeared in the closing minutes of the win at South Carolina (1/7/23) and against Georgia (1/25/23).
- In his first extended action of the season, played 10 minutes against Alcorn State (12/4/22) and dished out a season-high three assists.
- In four minutes against McNeese State (11/30/22), scored four points—including his second career 3-pointer grabbed two rebounds and had one steal and one assist.
- Scored two points and grabbed two rebounds in the closing minutes of the Battle 4 Atlantis win over Butler (11/23/22).
- Made his Tennessee debut in the season-opener against Tennessee Tech (11/7/22), scoring five points on 2-for-2 shooting and blocking one shot in just over three minutes.
- Recorded a rebound and a steal in two minutes of action during the exhibition win over #2 Gonzaga (10/28/22).

#### **OTHER NOTABLES**

- A 2022 Mr. Basketball finalist for the state of Tennessee, he scored 2,240 total points in high school.
- As a sophomore in 2019-20, he helped lead the Knoxville Catholic to the Division II-AA state championship—the school's first-ever state title.
- In that 2020 state championship game, his Fighting Irish squad defeated a Briarcrest Christian team led by former Vol and 2022 NBA Draft pick Kennedy Chandler.
- His father, Brian Edwards Sr., played college football at ETSU.
- Played his AAU ball with the BMaze Elite program, founded by former Tennessee point guard Bobby Maze (2008-10).

## 2022-23 GAME-BY-GAME STATS

OPPONENT	DATE	St	MIN	FG-FGA	PCT	3FG-FGA	PCT	FT-FTA	PCT	OFF	DEF	тот	PF	Α	T/O	BLK	STL	PTS
vs. Gonzaga (exh.)	10/28/22		2	0-0	.000	0-0	.000	0-0	.000	0	1	1	0	0	0	0	1	0
Tennessee Tech	11/7/22		3	2-2	1.000	1-1	1.000	0-0	.000	0	0	0	0	0	0	1	0	5
vs. Colorado	11/13/22							DNP										
Florida Gulf Coast	11/16/22		4	0-1	.000	0-0	.000	0-0	.000	0	0	0	0	0	0	0	0	0
vs. Butler	11/23/22		2	1-1	1.000	0-0	.000	0-0	.000	1	1	2	0	0	1	0	0	2
vs. USC	11/24/22							DNP										
vs. Kansas	11/25/22							DNP										
McNeese State	11/30/22		4	1-2	.500	1-1	1.000	1-2	.500	1	1	2	0	1	0	0	1	4
Alcorn State	12/4/22		10	0-0	.000	0-0	.000	0-0	.000	0	1	1	0	3	1	0	0	0
Eastern Kentucky	12/7/22		3	0-0	.000	0-0	.000	0-0	.000	0	0	0	0	0	0	0	0	0
vs. Maryland	12/11/22							DNP										
at Arizona	12/17/22							DNP										
Austin Peay	12/21/22		7	0-1	.000	0-1	.000	0-0	.000	0	1	1	0	0	1	0	0	0
at Ole Miss	12/28/22							DNP										
Mississippi State	1/3/23							DNP										
at South Carolina	1/7/23		4	0-0	.000	0-0	.000	0-0	.000	0	1	1	0	0	0	0	0	0
Vanderbilt	1/10/23							DNP										
Kentucky	1/14/23							DNP										
at Mississippi State	1/17/23							DNP										
at LSU	1/21/23							DNP										
Georgia	1/25/23		2	0-0	.000	0-0	.000	0-0	.000	0	0	0	0	0	0	0	0	0
Texas	1/28/23							DNP										
at Florida	2/1/23																	
Auburn	2/4/23																	
at Vanderbilt	2/8/23																	
Missouri	2/11/23																	
Alabama	2/15/23																	
at Kentucky	2/18/23																	
at Texas A&M	2/21/23																	
South Carolina	2/25/23																	
Arkansas	2/28/23																	
at Auburn	3/4/23																	

	GP-GS	Min	Avg	FG-A	Pct	3FG-A	Pct	FT-A	Pct	Off-Def-Rebs	Avg	PF-FO	Ast	TO	Blk	Stl	Pts	Avg
2022-23	9-0	39	4.3	4-7	.571	2-3	.667	1-2	.500	2-5-7	8.0	0-0	4	3	1	1	11	1.2
TOTAL	9-0	39	4.3	4-7	.571	2-3	.667	1-2	.500	2-5-7	0.8	0-0	4	3	1	1	11	1.2

# **21 KENT GILBERT**



**JR** Guard | 6-1 | 178 | Recreation & Sport Management Greenville, North Carolina | D.H. Conley High School



## SEASON HIGHS

Points:	//
Rebounds:	1 (2x) // last vs. Austin Peay, 12/21/22
Assists:	//
Steals:	//
Blocks:	//
Field Goals:	//
3-Pointers:	//
Free Throws:	//
Minutes:	3:43 // vs. Austin Peay, 12/21/22

#### **CAREER HIGHS**

Points:	3 // vs. USC Upstate, 12/14/21
Rebounds:	1 (3x) // last vs. Austin Peay, 12/21/22
Assists:	//
Steals:	1 // vs. USC Upstate, 12/14/21
Blocks:	//
Field Goals:	1 // vs. USC Upstate, 12/14/21
3-Pointers:	1 // vs. USC Upstate, 12/14/21
Free Throws:	//
Minutes:	3:43 // vs. Austin Peay, 12/21/22

## **SEC HIGHS**

Points:	//
Rebounds:	//
Assists:	//
Steals:	//
Blocks:	//
Field Goals:	//
3-Pointers:	//
Free Throws:	//
Minutes:	//



## © @KGILBERT799

- Junior walk-on has seen action in nine career games, including four this season.
- Scored his first career points on a deep 3-pointer against USC Upstate (12/14/21) last season.
- Was no stranger to the Tennessee basketball program, as his father, current East Carolina AD Jon Gilbert, was the
  executive senior associate AD and the men's basketball administrator at Tennessee when Rick Barnes was hired.
- Graduated from D.H. Conley High School in Greenville, North Carolina.
- Attended Christian Academy of Knoxville (CAK) as a high school freshman before moving to Hattiesburg, Mississippi.
- Associate Head Coach Justin Gainey: "Kent is our oldest scout team member. He's been through it and knows what it takes. This year, we expect him to be the leader on that team and keep those guys mentally in check because it can be tough. It can be monotonous on that scout team, just running defenses over and over and running other teams' plays. We expect for him to compete on both sides of the ball and to play like a veteran and really take ownership of that scout team."

## 2022-23 GAME-BY-GAME STATS

OPPONENT

vs. Gonzaga (exh.)	10/28/22						DNP										
Tennessee Tech	11/7/22	2	0-0	.000	0-0	.000	0-0	.000	0	0	0	0	0	0	0	0	0
vs. Colorado	11/13/22						DNP										
Florida Gulf Coas	st 11/16/22						DNP										
vs. Butler	11/23/22						DNP										
vs. USC	11/24/22						DNP										
vs. Kansas	11/25/22						DNP										
McNeese State	11/30/22	1	0-1	.000	0-1	.000	0-0	.000	0	0	0	0	0	0	0	0	0
Alcorn State	12/4/22	3	0-3	.000	0-2	.000	0-0	.000	1	0	1	0	0	0	0	0	0
Eastern Kentucky	y 12/7/22						DNP										
vs. Maryland	12/11/22						DNP										
at Arizona	12/17/22						DNP										
Austin Peay	12/21/22	4	0-0	.000	0-0	.000	0-0	.000	0	1	1	1	0	2	0	0	0
at Ole Miss	12/28/22						DNP										
Mississippi State	1/3/23						DNP										
at South Carolina	, , -						DNP										
Vanderbilt	1/10/23						DNP										
Kentucky	1/14/23						DNP										
at Mississippi Stat							DNP										
at LSU	1/21/23						DNP										
Georgia	1/25/23						DNP										
Texas	1/28/23						DNP										
at Florida	2/1/23																
Auburn	2/4/23																
at Vanderbilt	2/8/23																
Missouri	2/11/23																
Alabama	2/15/23																
at Kentucky	2/18/23																
at Texas A&M	2/21/23																
South Carolina	2/25/23																
Arkansas	2/28/23																
at Auburn	3/4/23																

DATE St MIN FG-FGA PCT 3FG-FGA PCT FT-FTA PCT OFF DEF TOT PF A T/O BLK STL PTS

	GP-GS	Min	Avg	FG-A	Pct	3FG-A	Pct	FT-A	Pct	Off-Def-Rebs	Avg	PF-FO	Ast	TO	Blk	Stl	Pts	Avg
2020-21	1-0	3	3.0	0-0	.000	0-0	.000	0-0	.000	0-0-0	0.0	0-0	0	0	0	0	0	0.0
2021-22	4-0	7	1.8	1-2	.500	1-2	.500	0-0	.000	0-1-1	0.3	1-0	0	1	0	1	3	0.8
2022-23	4-0	10	2.5	0-4	.000	0-3	.000	0-0	.000	1-1-2	0.5	1-0	0	2	0	0	0	0.0
TOTAL	9-0	20	2.2	1-6	.167	1-5	.200	0-0	.000	1-2-3	0.3	2-0	0	3	0	1	3	0.3

# **30 JOSIAH-JORDAN JAMES**



SR Guard | 6-6 | 224 | Communication Studies Charleston, South Carolina | Porter-Gaud School





Points:	22 // at LSU, 1/21/23
Rebounds:	8 // vs. Colorado, 11/13/22
Assists:	4 (2x) // last vs. Kentucky, 1/14/23
Steals:	3 (2x) // last at LSU, 1/21/23
Blocks:	2 // vs. Colorado, 11/13/22
Field Goals:	9 // at LSU, 1/21/23
3-Pointers:	4 (3x) // last at LSU, 1/21/23
Free Throws:	4 // vs. Florida Gulf Coast, 11/16/22
Minutes:	33:31 // at Mississippi State, 1/17/23

#### CARFER HIGHS

Points:	23 // at Georgia, 3/1/22
Rebounds:	13 (2x) // last vs. Oregon St., 3/19/21
Assists:	6 (3x) // last vs. Florida, 2/29/20
Steals:	5 (2x) // last vs. Texas A&M, 2/1/22
Blocks:	4 (2x) // last at Colorado, 12/4/21
Field Goals:	9 // at LSU, 1/21/23
3-Pointers:	4 (6x) // last at LSU, 1/21/23
Free Throws:	4 // vs. Florida Gulf Coast, 11/16/22
Minutes:	39:53 // vs. Florida, 2/29/20

## **SEC HIGHS**

Points:	23 // at Georgia, 3/1/22
Rebounds:	12 // vs. South Carolina, 1/11/22
Assists:	6 (2x) // last vs. Florida, 2/29/20
Steals:	5 // vs. Texas A&M, 2/1/22
Blocks:	3 (3x) // last vs. Texas A&M, 3/13/22
Field Goals:	9 // at LSU, 1/21/23
3-Pointers:	4 (3x) // last at LSU, 1/21/23
Free Throws:	9 // vs. Vanderbilt, 2/12/22
Minutes:	39:53 // vs. Florida, 2/29/20

## PRODUCTION TRACKER

	2022-23	Career
Scored 10+ Points	6	42
Scored 15+ Points	3	14
Led the Vols in Scoring	3	10
Led the Vols in Rebounding	4	28
Led the Vols in Assists		13
Had a Double-Double		4
Had 3+ Steals	2	14
Led the Vols in Steals	1	25
Made Multiple 3-Pointers	7	41
Had a Positive Assist/TO Rati	io 7	47

## O @JOSIAH.J.JAMES

#### **2022-23 SEASON**

- After missing eight of the season's first 13 games due to knee soreness, has now played in eight straight games with four straight starts.
- In four games since being reinserted into the starting lineup, is averaging 13.8 ppg and 6.3 rpg.
- According to Synergy, opponents this season are shooting 12-for-52 (.231) when he is the primary defender.
- Scored 14 points and had seven rebounds in the win over #10 Texas (1/28/23)—his third double-figure scoring outing in his last four games.
- Posted a season-high 22 points with four made 3-pointers and a team-high-tying seven rebounds at LSU (1/21/23), earning a start and playing 30+ minutes for the second straight game.
- Making his first start since Nov. 16 and playing a season-high 34 minutes, hit three 3-pointers and scored 13
  points at Mississippi State (1/17/23).
- Scored 12 points at South Carolina (1/7/23) and connected on a pair of threes for the second straight game.
- After missing four straight games due to knee soreness, returned against Mississippi State (1/3/23) to play 17 minutes and put up eight points on 3-of-5 shooting along with four assists.

#### OTHER NOTABLES

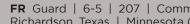
- Completed his degree in Communication Studies in December.
- Preseason All-SEC pick is simply one of the most versatile players in college basketball.
- Has increased his 185-pound bench press reps from nine a year ago to 16 reps this preseason.
- Played 32 total games last season—averaged 6.8 ppg over his first 16 games and 13.7 ppg in his final 16 games.
- Averaged 14.0 points, 6.3 rebounds, 3.0 assists and 1.3 blocks per game while shooting 9-for-17 (.529) from 3-point range to propel UT to last year's SEC Tournament title and make the All-Tournament Team.
- At 6'6" tall, he boasts a wingspan of 6'11.75".
- Sparked a streak of McDonald's All-Americans who signed with Tennessee that now extends to four straight years.
- Attended the same high school as current NBA players Khris Middleton (Bucks) and Aaron Nesmith (Pacers).

## 2022-23 GAME-BY-GAME STATS

OPPONENT	DATE	St	MIN	FG-FGA	PCT	3FG-FGA	PCT	FT-FTA	PCT	OFF	DEF	TOT	PF	Α	T/O	BLK	STL	PTS
vs. Gonzaga (exh.)	10/28/22							INJ										
Tennessee Tech	11/7/22		18	3-6	.500	2-5	.400	0-0	.000	1	3	4	1	1	1	0	2	8
vs. Colorado	11/13/22		28	5-11	.455	4-8	.500	1-1	1.000	2	6	8	1	2	1	2	3	15
Florida Gulf Coast	11/16/22	g	25	5-8	.625	4-6	.667	4-4	1.000	1	5	6	4	2	1	0	0	18
vs. Butler	11/23/22							INJ										
vs. USC	11/24/22							INJ										
vs. Kansas	11/25/22							INJ										
McNeese State	11/30/22							INJ										
Alcorn State	12/4/22		14	1-5	.200	0-4	.000	0-0	.000	0	2	2	0	3	0	0	1	2
Eastern Kentucky	12/7/22		16	0-7	.000	0-4	.000	1-2	.500	2	2	4	3	0	2	0	2	1
vs. Maryland	12/11/22							INJ										
at Arizona	12/17/22							INJ										
Austin Peay	12/21/22							INJ										
at Ole Miss	12/28/22							INJ										
Mississippi State	1/3/23		17	3-5	.600	2-2	1.000	0-0	.000	0	0	0	1	4	0	0	1	8
at South Carolina	1/7/23		17	4-9	.444	2-5	.400	2-2	1.000	1	2	3	0	2	1	0	0	12
Vanderbilt	1/10/23		16	2-7	.286	1-6	.167	2-2	1.000	0	1	1	1	0	0	0	0	7
Kentucky	1/14/23		28	2-8	.250	1-6	.167	0-0	.000	0	5	5	2	4	1	0	0	5
at Mississippi State	1/17/23	g	34	5-12	.417	3-7	.429	0-0	.000	0	4	4	1	2	1	0	1	13
at LSU	1/21/23	g	31	9-16	.563	4-6	.667	0-0	.000	2	5	7	3	1	2	0	3	22
Georgia	1/25/23	g	20	2-9	.222	0-5	.000	2-2	1.000	2	5	7	0	0	1	0	0	6
Texas	1/28/23	g	29	5-11	.455	1-4	.250	3-4	.750	2	5	7	2	2	2	0	1	14
at Florida	2/1/23																	
Auburn	2/4/23																	
at Vanderbilt	2/8/23																	
Missouri	2/11/23																	
Alabama	2/15/23																	
at Kentucky	2/18/23																	
at Texas A&M	2/21/23																	
South Carolina	2/25/23																	
Arkansas	2/28/23																	
at Auburn	3/4/23																	

	GP-GS	Min	Avg	FG-A	Pct	3FG-A	Pct	FT-A	Pct	Off-Def-Rebs	Avg	PF-FO	Ast	TO	Blk	Stl	Pts	Avg
2019-20	27-26	806	29.9	68-184	.370	29-79	.367	35-45	.778	28-121-149	5.5	68-3	79	68	23	23	200	7.4
2020-21	25-17	674	27.0	69-177	.390	28-91	.308	35-45	.778	51-111-162	6.5	55-2	51	30	25	36	201	8.0
2021-22	32-30	932	29.1	112-289	.388	56-173	.324	48-60	.800	42-149-191	6.0	93-5	55	37	34	46	328	10.3
2022-23	13-5	293	22.5	46-114	.404	24-68	.353	15-17	.882	13-45-58	4.5	19-0	23	13	2	14	131	10.1
TOTAL	97-78	2705	27.9	295-764	.386	137-411	.333	133-167	.796	134-426-560	5.8	235-10	208	148	84	119	860	8.9

# **44** D.J. JEFFERSON



FR Guard | 6-5 | 207 | Communication Studies Richardson, Texas | Minnesota (Minn.) Preparatory Academy



## **SEASON HIGHS**

Points:	//
Rebounds:	//
Assists:	//
Steals:	//
Blocks:	//
Field Goals:	//
3-Pointers:	//
Free Throws:	//
Minutes:	//

Points:	//
Rebounds:	//
Assists:	//
Steals:	//
Blocks:	//
Field Goals:	//
3-Pointers:	//
Free Throws:	//
Minutes:	//

## **SEC HIGHS**

Points:	//
Rebounds:	//
Assists:	//
Steals:	//
Blocks:	//
Field Goals:	//
3-Pointers:	//
Free Throws:	//
Minutes:	//

## PRODUCTION TRACKER

	2022-23	Career
Scored 5+ Points		
Scored 10+ Points		
Made Multiple 3-Pointers		
Had 5+ Rebounds		
Had 3+ Assists		
Led the Vols in Assists		
Had Multiple Steals		
Led the Vols in Steals		
Had Multiple Blocks		
Had a Positive Assist/TO Rati	io	

## © @4BUCK3T\_

- Rick Barnes announced in early November plans for Jefferson to redshirt the 2022-23 season.
- One of Tennessee's most gifted players from a pure athleticism standpoint.
- A four-star prospect in the Class of 2022, he was rated as the nation's No. 45 prospect and the No. 1 prospect in the state of Minnesota by On3.
- Initially signed with Tulsa in November of 2021 but was released and reopened his recruitment following coach Frank Haith's dismissal following the 2021-22 season.
- Tennessee's first-ever men's basketball player from the Dallas-Fort Worth metroplex area.

## 2022-23 GAME-BY-GAME STATS

OPPONENT

•	22 0
vs. Gonzaga (exh.)	10/28/22
Tennessee Tech	11/7/22
vs. Colorado	11/13/22
Florida Gulf Coas	: 11/16/22
vs. Butler	11/23/22
vs. USC	11/24/22
vs. Kansas	11/25/22
McNeese State	11/30/22
Alcorn State	12/4/22
Eastern Kentucky	12/7/22
vs. Maryland	12/11/22
at Arizona	12/17/22
Austin Peay	12/21/22
at Ole Miss	12/28/22
Mississippi State	1/3/23
at South Carolina	1/7/23
Vanderbilt	1/10/23
Kentucky	1/14/23
at Mississippi State	1/17/23
at LSU	1/21/23
Georgia	1/25/23
Texas	1/28/23
at Florida	2/1/23
Auburn	2/4/23
at Vanderbilt	2/8/23
Missouri	2/11/23
Alabama	2/15/23
at Kentucky	2/18/23
at Texas A&M	2/21/23
South Carolina	2/25/23
Arkansas	2/28/23
at Auburn	3/4/23
	·

DATE St MIN FG-FGA PCT 3FG-FGA PCT FT-FTA PCT OFF DEF TOT PF A T/O BLK STL PTS

## **CAREER STATS**

GP-GS Min Avg FG-A Pct 3FG-A Pct FT-A Pct Off-Def-Rebs Avg PF-FO Ast Blk Stl Pts Avg

2022-23

TOTAL

# **24** ALEC KEGLER



**SO** Forward | 6-4 | 212 | Communication Studies Clarksville, Tenn. | Roane State (Tenn.) Community College



// //
//
//
//
//
//
//
//
//
1:57 // vs. Austin Peay, 12/21/22

#### CARFER HIGHS

//
//
//
//
//
//
//
//
//

## **SEC HIGHS**

Points:	//
Rebounds:	//
Assists:	//
Steals:	//
Blocks:	//
Field Goals:	//
3-Pointers:	//
Free Throws:	//
Minutes:	//



## O @AK24.\_

- Made his Tennessee debut in the final minute against Alcorn State (12/4/22) and also appeared late in the win over Austin Peay (12/21/22).
- Walk-on forward joined the program in the summer of 2022.
- Earned his degree from Roane State Community College in Harriman, Tennessee, in 2022.
- With Kegler leading the way, Roane State in 2022 made its first-ever trip to the NJCAA DI National Tournament in Hutchinson, Kansas, where it fell to Shelton State.
- Born in Layton, Utah, but grew up in Clarksville, Tennessee, where he attended Northeast High School.
- Associate Head Coach Justin Gainey: "Alec is a new, versatile scout team member. He can play inside and outside and is a guy we need to be able to guard multiple positions on scout team and be that tough matchup offensively for our guys when we start getting into scouts."

## 2022-23 GAME-BY-GAME STATS

OPPONENT

vs. Gonzaga (exh.)	10/28/22						DNP										
Tennessee Tech	11/7/22						DNP										
vs. Colorado	11/13/22						DNP										
Florida Gulf Coas	t 11/16/22						DNP										
vs. Butler	11/23/22						DNP										
vs. USC	11/24/22						DNP										
vs. Kansas	11/25/22						DNP										
McNeese State	11/30/22						DNP										
Alcorn State	12/4/22	1	0-0	.000	0-0	.000	0-0	.000	0	0	0	0	0	0	0	0	0
Eastern Kentucky	12/7/22						DNP										
vs. Maryland	12/11/22						DNP										
at Arizona	12/17/22						DNP										
Austin Peay	12/21/22	2	0-1	.000	0-0	.000	0-0	.000	0	0	0	1	0	0	0	0	0
at Ole Miss	12/28/22						DNP										
Mississippi State	1/3/23						DNP										
at South Carolina							DNP										
Vanderbilt	1/10/23						DNP										
Kentucky	1/14/23						DNP										
at Mississippi State							DNP										
at LSU	1/21/23						DNP										
Georgia	1/25/23						DNP										
Texas	1/28/23						DNP										
at Florida	2/1/23																
Auburn	2/4/23																
at Vanderbilt	2/8/23																
Missouri	2/11/23																
Alabama	2/15/23																
at Kentucky	2/18/23																
at Texas A&M	2/21/23																
South Carolina	2/25/23																
Arkansas	2/28/23																
at Auburn	3/4/23																

DATE St MIN FG-FGA PCT 3FG-FGA PCT FT-FTA PCT OFF DEF TOT PF A T/O BLK STL PTS

	GP-GS	Min	Avg	FG-A	Pct	3FG-A	Pct	FT-A	Pct	Off-Def-Rebs	Avg	PF-FO	Ast	TO	Blk	Stl	Pts	Avg
2022-23	2-0	3	1.5	0-1	.000	0-0	.000	0-0	.000	0-0-0	0.0	1-0	0	0	0	0	0	0.0
TOTAL	2-0	3	1.5	0-1	.000	0-0	.000	0-0	.000	0-0-0	0.0	1-0	0	0	0	0	0	0.0

# **TYREKE KEY**

GR Guard | 6-2 | 211 | Agricultural Leadership (Graduate Level) Celina, Tenn. | Indiana State University / Clay County High School





Points:	17 (2x) // last vs. Eastern Ky., 12/7/22
Rebounds:	7 // at LSU, 1/21/23
Assists:	5 // vs. Austin Peay, 12/21/22
Steals:	3 // vs. Tennessee Tech, 11/7/22
Blocks:	1 // vs. Vanderbilt, 1/10/23
Field Goals:	5 // vs. Tennessee Tech, 11/7/22
3-Pointers:	4 // vs. Tennessee Tech, 11/7/22
Free Throws:	9 // vs. Colorado, 11/13/22
Minutes:	35:04 // vs. Maryland, 12/11/22

#### **CAREER HIGHS**

Points:	34 // vs. Evansville, 2/17/21
Rebounds:	10 (2x) // last vs. Loyola-Chicago, 1/10/21
Assists:	5 (2x) // last vs. Austin Peay, 12/21/22
Steals:	6 // at Valparaiso, 2/13/19
Blocks:	2 (5x) // last at Illinois State, 1/16/21
Field Goals:	14 // vs. Evansville, 2/17/21
3-Pointers:	5 (2x) // vs. Evansville, 2/17/21
Free Throws:	18 // vs. Tennessee State, 12/18/19
Minutes:	42 // at Valparaiso, 2/13/19

## SEC HIGHS

Points:	11 // vs. Auburn, 11/16/17
Rebounds:	7 // at LSU, 1/21/23
Assists:	3 // vs. Auburn, 11/16/17
Steals:	1 (2x) // last at LSU, 1/21/23
Blocks:	1 // vs. Vanderbilt, 1/10/23
Field Goals:	4 (2x) // last at LSU, 1/21/23
3-Pointers:	2 (3x) // last at LSU, 1/21/23
Free Throws:	3 (2x) // last at Ole Miss, 12/29/22
Minutes:	28:22 // vs. Georgia, 1/25/23

## PRODUCTION TRACKER

	2022-23	Career
Scored 10+ Points	7	87
Scored 20+ Points		28
Scored 30+ Points		5
Made 10+ Free Throws		7
Led the Vols in Scoring	3	3
Made Multiple 3-Pointers	12	52
Had 5+ Rebounds	2	51
Had a Double-Double		2
Had 3+ Steals	1	13
Had a Positive Assist/TO Rati	io 4	50

## TYREKEKEY

- 2022-23 SEASON
- One of Tennessee's most consistent deep threats—leads the team in 3-point percentage (.356) and ranks third in 3-point makes (32). Has made multiple 3-pointers in 12 of 20 games this season.
- Reached double figures scoring for the first time in conference play at LSU (1/21/23), producing 10 points and a season-high seven rebounds while coming off the bench for the first time since November.
- Was Tennessee's second-leading scorer with nine points against #13 Maryland (12/11/22) and hit a free throw to extend the Vols lead to three points in the closing seconds.
- Was one of three Vols in double figures during the win over #3 Kansas (11/25/22), scoring 10 points.
- Scored a game-high 17 points off the bench against Tennessee Tech (11/7/22) in his Tennessee debut on 4-for-8 shooting from 3-point range while also recording three steals in 25 minutes.
- · Making his first appearance in a Tennessee uniform, scored a game-high 26 points on 8-for-12 shooting, including 4-for-7 from 3-point range, in the exhibition win over #2 Gonzaga (10/28/22).

- One of the strongest players on the team, he trap-bar deadlifted 2.7 times his bodyweight in August (575 pounds).
- Uses his strength to effectively isolate and score over defending guards.
- In each of his last two active seasons, he was a first-team All-Missouri Valley Conference performer.
- Sat out last season following shoulder surgery in November of 2021.
- When he entered the NCAA Transfer Portal on March 16, 2022, he ranked sixth on Indiana State's all-time scoring list with 1,650 career points and was riding a streak of 86 consecutive starts dating to Feb. 24, 2018.
- Named Tennessee's Class A "Mr. Basketball" as a senior in 2016-17 after leading the state with a 37.4-point scoring average and setting the Tennessee high school record for points scored in a season (1,383), breaking a 25-year-old record held previously by Tony Delk (1,312).
- Finished his high school career—at Clay County High School in his hometown of Celina, Tennessee—with 3,237 points scored, which was 10th-most in Tennessee high school basketball recorded history.

DATE St MIN FG-FGA PCT 3FG-FGA PCT FT-FTA PCT OFF DEF TOT PF A T/O BLK STL PTS

Has already completed one master's degree, in Sport Management, from Indiana State.

## 2022-23 GAME-BY-GAME STATS

OPPONENT

OFFORLINI	DAIL	Ji	LIIIA	I G-I GA	FCI	JI U-I UA	FCI	11-11/	ı FCI	OII	DLI	101	FF	~	1/0	DLK	JIL	FIJ
vs. Gonzaga (exh.)	10/28/22		27	8-12	.667	4-7	.571	6-7	.857	2	2	4	1	2	4	0	1	26
Tennessee Tech	11/7/22		25	5-10	.500	4-8	.500	3-3	1.000	1	3	4	1	1	2	0	3	17
vs. Colorado	11/13/22		30	2-9	.222	2-5	.400	9-11	.818	1	5	6	2	2	1	0	2	15
Florida Gulf Coast	11/16/22	g	21	2-5	.400	0-3	.000	2-3	.667	0	3	3	3	1	2	0	1	6
vs. Butler	11/23/22	g	25	3-6	.500	1-2	.500	2-4	.500	0	2	2	3	2	2	0	1	9
vs. USC	11/24/22	g	25	2-7	.286	1-5	.200	3-4	.750	0	1	1	1	0	0	0	0	8
vs. Kansas	11/25/22	g	23	3-6	.500	2-3	.667	2-2	1.000	0	1	1	1	2	2	0	0	10
McNeese State	11/30/22	g	27	2-7	.286	2-6	.333	4-7	.571	2	1	3	1	2	2	0	1	10
Alcorn State	12/4/22	g	29	3-7	.429	3-7	.429	2-4	.500	0	1	1	4	2	2	0	1	11
Eastern Kentucky	12/7/22	g	28	4-10	.400	2-7	.286	7-7	1.000	0	3	3	2	2	1	0	0	17
vs. Maryland	12/11/22	g	35	2-6	.333	2-4	.500	3-6	.500	0	3	3	2	0	1	0	1	9
at Arizona	12/17/22	g	34	3-10	.300	2-7	.286	0-0	.000	3	0	3	1	1	3	0	1	8
Austin Peay	12/21/22	g	19	3-8	.375	2-5	.400	0-0	.000	1	2	3	2	5	2	0	1	3
at Ole Miss	12/28/22	g	18	0-2	.000	0-2	.000	3-5	.600	0	3	3	1	1	2	0	0	3
Mississippi State	1/3/23	g	21	2-5	.400	2-5	.400	0-0	.000	0	3	3	3	2	2	0	0	6
at South Carolina	1/7/23	g	25	1-7	.143	1-4	.250	0-0	.000	1	3	4	3	2	2	0	0	<u>3</u> 8
Vanderbilt	1/10/23	g	24	3-8	.375	2-4	.500	0-0	.000	2	0	2	0	2	1	1	0	
Kentucky	1/14/23	g	31	2-6	.333	1-4	.250	2-2	1.000	0	1	1	2	2	0	0	1	7
at Mississippi State	1/17/23							ILLNES	S									
at LSU	1/21/23		18	4-10	.400	2-5	.400	0-0	.000	4	3	7	0	0	0	0	1	10
Georgia	1/25/23		28	2-7	.286	1-2	.500	0-0	.000	1	1	2	0	0	0	0	0	5
Texas	1/28/23		17	0-3	.000	0-2	.000	1-2	.500	0	1	1	1	0	1	0	0	1
at Florida	2/1/23																	
Auburn	2/4/23																	
at Vanderbilt	2/8/23																	
Missouri	2/11/23																	
Alabama	2/15/23																	
at Kentucky	2/18/23																	
at Texas A&M	2/21/23																	
South Carolina	2/25/23																	
Arkansas	2/28/23																	
at Auburn	3/4/23																	

	GP-GS	Min	Avg	FG-A	Pct	3FG-A	Pct	FT-A	Pct	Off-Def-Rebs	Avg	PF-FO	Ast	то	Blk	Stl	Pts	Avg
2017-18	30-13	843	28.1	82-228	.360	23-71	.324	63-88	.716	25-102-127	4.2	61-1	45	43	8	29	250	8.3
2018-19	31-31	1064	34.3	181-345	.525	43-96	.448	133-169	.787	26-84-110	3.5	61-1	53	49	1	33	538	17.4
2019-20	30-30	999	33.3	145-323	.449	56-144	.389	121-143	.846	12-126-138	4.6	63-3	51	55	7	21	467	15.6
2020-21	23-23	780	33.9	133-282	.472	31-98	.316	98-117	.838	22-101-123	5.3	35-0	47	41	8	25	395	17.2
2021-22								INACTIVE										
2022-23	20-15	503	25.2	48-139	.345	32-90	.356	43-60	.717	16-40-56	2.8	33-0	29	28	1	14	171	8.6
TOTAL	134-112	4189	31.3	589-1317	7 .447	185-499	.371	458-577	.794	101-453-554	4.1	253-5	225	216	25	122	1821	13.6

# **15** Jahmai Mashack

**SO** Guard | 6-4 | 201 | Psychology Fontana, California | Etiwanda High School



#### SEASON HIGHS

Points:	13 // vs. Alcorn State, 12/4/22
Rebounds:	7 // vs. Alcorn State, 12/4/22
Assists:	5 // vs. Austin Peay, 12/21/22
Steals:	4 (2x) // last at South Carolina, 1/7/23
Blocks:	2 // vs. Eastern Kentucky, 12/7/22
Field Goals:	5 // vs. Alcorn State, 12/4/22
3-Pointers:	1 (5x) // last vs. Austin Peay, 12/21/22
Free Throws:	4 // vs. Eastern Kentucky, 12/7/22
Minutes:	27:56 // vs. Eastern Kentucky, 12/7/22

#### CARFER HIGHS

Points:	13 // vs. Alcorn State, 12/4/22
Rebounds:	7 // vs. Alcorn State, 12/4/22
Assists:	5 // vs. Austin Peay, 12/21/22
Steals:	4 (2x) // last at South Carolina, 1/7/23
Blocks:	2 // vs. Eastern Kentucky, 12/7/22
Field Goals:	5 // vs. Alcorn State, 12/4/22
3-Pointers:	1 (6x) // last vs. Austin Peay, 12/21/22
Free Throws:	4 // vs. Eastern Kentucky, 12/7/22
Minutes:	27:56 // vs. Eastern Kentucky, 12/7/22

## **SEC HIGHS**

Points:	4 (2x) // last vs. Georgia, 1/25/23
Rebounds:	3 (3x) // last at South Carolina, 1/7/23
Assists:	3 // at Ole Miss, 12/28/22
Steals:	4 // at South Carolina, 1/7/23
Blocks:	1 (3x) // last at South Carolina, 1/7/23
Field Goals:	2 (2x) // last vs. Georgia, 1/25/23
3-Pointers:	//
Free Throws:	1 (4x) // last at LSU, 1/21/23
Minutes:	22:06 // at Ole Miss, 12/28/22

## PRODUCTION TRACKER

	2022-23	Career
Scored 5+ Points	8	8
Scored 10+ Points	2	2
Led the Vols in Scoring		
Made Multiple 3-Pointers		
Had 5+ Rebounds	4	5
Had Multiple Offensive Rebound	ds 7	10
Had Multiple Assists	6	8
Had Multiple Steals	8	11
Led the Vols in Steals	4	4
Had a Positive Assist/TO Rati	o 4	7

## O @JMASH.21

Name pronounced: juh-MY MAY-shack

#### 2022-23 SEASON

- According to KenPom, logs a steal on 5.5 percent of opponents' possessions during which he was on the court; has six games this season with three or more steals.
- · According to Synergy, opponents this season are shooting 20-for-60 (.333) when he is the primary defender.
- Playing 16.0 mpg this season compared to 4.4 mpg last season as a freshman.
- Was the primary defender on Ole Miss leading scorer Matthew Murrell, holding Murrell to just five points on 1-for-11 shooting during the Vols' SEC-opening road win (12/28/22). Was a team-high +12 in the win.
- Made an all-around impact against Austin Peay (12/21/22) with five points, a career-high five assists, five rebounds and a team-high three steals.
- Hit a clutch 3-pointer just before the shot clock expired with 4:42 remaining to extend Tennessee's lead back to five points against #13 Maryland (12/11/22).
- Making his first career start, had a career-best outing against Alcorn State (12/4/22)—posting career-high totals in points (13), rebounds (7), steals (4) and minutes (27).
- Scored seven points—including three on an and-one dunk in transition—and had three steals against USC (11/24/22).
- Provided a spark off the bench in the first half against Butler (11/23/22), scoring six points and recording two steals.
- Had a breakout performance against Florida Gulf Coast (11/16/22), scoring a career-high 10 points along with recording four rebounds, two assists and two steals in a career-high 23 minutes.
- Rick Barnes said after Tennessee's exhibition win vs. Gonzaga (10/28/22) that Mashack was the team's most improved player from last season.

#### OTHER NOTABLES

- Appointed to serve on the 2022-23 SEC Men's Basketball Leadership Council.
- Also selected for UT's prestigious VOLeaders Academy in 2022-23, a year-long student-athlete leadership curriculum.
- Rated as high as No. 50 among nationwide prospects in the Class of 2021 by Rivals.com.
- His mother ran track at UNLV before graduating from Cal; she serves as the CEO of Coaching Without Walls.
- His older brother, Kwesi Mashack, played cornerback on the University of Arizona football team from 2014-17.

## 2022-23 GAME-BY-GAME STATS

OPPONENT	DATE	St	MIN	FG-FGA	PCT	3FG-FGA	PCT	FT-FTA	\ PCT	OFF	DEF	TOT	PF	Α	T/O	BLK	STL	PTS
vs. Gonzaga (exh.)	10/28/22		15	1-3	.333	0-1	.000	0-2	.000	0	2	2	5	1	0	0	0	2
Tennessee Tech	11/7/22		19	2-4	.500	1-3	.333	0-0	.000	1	1	2	1	3	3	0	3	5
vs. Colorado	11/13/22		14	1-4	.250	0-0	.000	0-0	.000	3	2	5	4	0	1	0	0	2
Florida Gulf Coast	11/16/22		23	4-7	.571	0-1	.000	2-2	1.000	0	4	4	2	2	1	0	2	10
vs. Butler	11/23/22		23	3-6	.500	0-1	.000	0-0	.000	0	1	1	1	1	1	0	2	6
vs. USC	11/24/22		14	3-4	.750	0-0	.000	1-1	1.000	1	0	1	1	1	1	0	3	7
vs. Kansas	11/25/22		20	1-3	.333	0-0	.000	0-0	.000	2	0	2	1	1	4	1	1	2
McNeese State	11/30/22		21	1-3	.333	1-2	.500	1-2	.500	2	1	3	1	3	2	0	1	4
Alcorn State	12/4/22	g	27	5-10	.500	1-3	.333	2-4	.500	3	4	7	2	2	1	0	4	13
Eastern Kentucky	12/7/22	g	28	2-8	.250	0-2	.000	4-4	1.000	3	2	5	2	1	1	2	3	8
vs. Maryland	12/11/22		10	2-5	.400	1-1	1.000	0-3	.000	1	0	1	1	0	0	0	0	5
at Arizona	12/17/22		11	1-1	1.000	0-0	.000	0-0	.000	0	0	0	2	0	2	0	1	2
Austin Peay	12/21/22		22	2-7	.286	1-2	.500	0-1	.000	3	2	5	0	5	0	0	3	5
at Ole Miss	12/28/22		22	0-0	.000	0-0	.000	1-2	.500	1	2	3	0	3	1	0	2	1
Mississippi State	1/3/23		17	2-2	1.000	0-0	.000	0-0	.000	1	1	2	3	2	2	1	0	4
at South Carolina	1/7/23		16	0-6	.000	0-2	.000	0-0	.000	1	2	3	2	0	2	1	4	0
Vanderbilt	1/10/23		6	0-1	.000	0-0	.000	0-0	.000	2	0	2	1	0	1	0	0	0
Kentucky	1/14/23		5	0-0	.000	0-0	.000	0-0	.000	0	1	1	1	0	0	0	0	0
at Mississippi State	1/17/23		13	0-4	.000	0-2	.000	0-0	.000	1	0	1	1	1	1	0	0	0
at LSU	1/21/23		10	1-2	.500	0-1	.000	1-2	.500	1	1	2	1	0	0	0	0	3
Georgia	1/25/23		9	2-5	.400	0-0	.000	0-0	.000	1	1	2	1	0	0	0	1	4
Texas	1/28/23		7	0-0	.000	0-0	.000	0-0	.000	0	1	1	1	0	1	0	1	0
at Florida	2/1/23																	
Auburn	2/4/23																	
at Vanderbilt	2/8/23																	
Missouri	2/11/23																	
Alabama	2/15/23																	
at Kentucky	2/18/23																	
at Texas A&M	2/21/23																	
South Carolina	2/25/23																	
Arkansas	2/28/23																	
at Auburn	3/4/23																	

	GP-GS	Min	Avg	FG-A	Pct	3FG-A	Pct	FT-A	Pct	Off-Def-Rebs	Avg	PF-FO	Ast	TO	Blk	Stl	Pts	Avg
2021-22	27-0	120	4.4	7-17	.412	1-3	.333	4-9	.444	11-9-20	0.7	21-0	8	9	2	11	19	0.7
2022-23	21-2	337	16.0	32-82	.390	5-20	.250	12-21	.571	27-26-53	2.5	29-0	25	25	5	31	81	3.9
TOTAL	48-2	457	9.5	39-99	.394	6-23	.261	16-30	.533	38-35-73	1.5	50-0	33	34	7	42	100	2.1

# <mark>13 OLIVIER NKAMHO</mark>UA



SR Forward | 6-9 | 236 | Public Relations Helsinki, Finland | Bishop Walsh School (Md.)

## OLIVIER.R.N

Name pronounced: oh-LIV-ee-AY KAHM-wuh

## **2022-23 SEASON**

- Since the calendar flipped to 2023 (eight games), shooting 37-for-54 (.685) from the field. Has shot 50 percent or better from the field in all but five games this season.
- Is one of just five players in Division I this season to have three or more games in which he scored 20 or more points while shooting 80 percent or better from the field.
- · One of two players to start every game this season, is the Vols' second-leading rebounder (5.1 rpg), thirdleading scorer (11.0 ppg) and third on the team in assists (2.1 apg).
- Has recorded 44 assists this season (2.1 apg); had 41 total in his first three seasons (76 games).
- Posted a career-high 27-point effort on 12-of-15 shooting to lead all scorers in the win over #10 Texas (1/28/23). also pulling down a team-high-tying eight rebounds. His 12 made field goals were also a career-high.
- Tied the program record for field goal makes without a miss in a single game at South Carolina (1/7/23), shooting 10-for-10 and scoring a season-high 21 points. Also pulled down 10 rebounds, giving him his thirdcareer double-double.
- Scored a season-high-tying 20 points on 9-of-11 shooting against Austin Peay (12/21/22), also posting five assists.
- Provided a major offensive boost for the Vols at #9 Arizona (12/17/22), scoring 16 points on 7-for-12 shooting-including two made 3-pointers-and dishing five assists.
- Recorded a double-double in the exhibition win over #2 Gonzaga (10/28/22), pulling down what would have been a career-high-tying 14 rebounds and scoring 11 points.

#### OTHER NOTABLES

- After starting UT's first 22 games last season, suffered a season-ending left ankle injury at South Carolina (2/5/22).
- Spent much summer with the Finnish National Team for FIBA World Cup qualifiying, seeing action against Lithuania, Israel, Belgium and Estonia.
- Spent the 2021-22 academic year enrolled in Tennessee Athletics' VOLeaders Academy leadership curriculum, which culminated in a summer trip to Rwanda.
- His mother is Scottish/Finnish, and his father hails from Cameroon.
- Owns an impressive (for his height) 7'1.25" wingspan.

Points:	27 // vs. Texas, 1/28/23
Rebounds:	10 (2x) // last at South Carolina, 1/7/23
Assists:	6 // vs. Alcorn State, 12/4/22
Steals:	2 // vs. Austin Peay, 12/21/22
Blocks:	3 // vs. Eastern Kentucky, 12/7/22
Field Goals:	12 // vs. Texas, 1/28/23
3-Pointers:	2 // at Arizona, 12/17/22
Free Throws:	7 (2x) // last vs. Alcorn State, 12/4/22
Minutes:	37:25 // vs. USC, 11/24/22

Points:	27 // vs. Texas, 1/28/23
Rebounds:	14 // vs. UT Martin, 11/9/21
Assists:	6 // vs. Alcorn State, 12/4/22
Steals:	3 // vs. Tennessee Tech, 12/18/20
Blocks:	3 (4x) // last vs. Eastern Ky., 12/7/22
Field Goals:	12 // vs. Texas, 1/28/23
3-Pointers:	2 (4x) // last at Arizona, 12/17/22
Free Throws:	7 (2x) // last vs. Alcorn State, 12/4/22
Minutes:	37:25 // vs. USC, 11/24/22

## SEC HIGHS

Points:	21 // at South Carolina, 1/7/23
Rebounds:	10 // at South Carolina, 1/7/23
Assists:	3 (2x) // last vs. Florida, 1/26/22
Steals:	1 (8x) // last vs. Georgia, 1/25/23
Blocks:	3 (2x) // last vs. Texas A&M, 2/1/22
Field Goals:	10 // at South Carolina, 1/7/23
3-Pointers:	1 (6x) // last at Miss. State, 1/17/23
Free Throws:	6 // vs. Arkansas, 2/11/20
Minutes:	32:39 // at Alabama, 12/29/21

## PRODUCTION TRACKER

	2022-23	Career
Scored 10+ Points	10	20
Scored 20+ Points	4	6
Led the Vols in Scoring	4	9
Had 5+ Rebounds	12	32
Had 10+ Rebounds	2	5
Led the Vols in Rebounding	4	13
Had a Double-Double	1	3
Had Multiple Assists	12	18
Had Multiple Blocks	3	15
Had Multiple Dunks	5	9

## 2022-23 GAME-BY-GAME STATS

OPPONENT	DATE	St	MIN	FG-FGA	PCT	3FG-FGA	PCT	FT-FTA	PCT	OFF	DEF	TOT	PF	Α	T/O	BLK	STL	PTS
vs. Gonzaga (exh.)	10/28/22	f	27	4-7	.571	0-1	.000	3-4	.750	1	13	14	2	2	3	0	0	11
Tennessee Tech	11/7/22	f	24	2-4	.500	0-1	.000	2-2	1.000	1	1	2	1	3	2	2	1	6
vs. Colorado	11/13/22	f	31	1-8	.125	0-4	.000	2-4	.500	3	7	10	3	2	4	1	0	4
Florida Gulf Coast	11/16/22	f	26	5-7	.714	1-1	1.000	7-12	.583	1	0	1	3	2	1	1	1	18
vs. Butler	11/23/22	f	21	3-6	.500	0-0	.000	3-5	.600	0	1	1	3	3	1	1	1	9
vs. USC	11/24/22	f	38	5-8	.625	0-0	.000	2-2	1.000	2	4	6	2	1	1	1	1	12
vs. Kansas	11/25/22	f	26	3-5	.600	1-1	1.000	0-0	.000	2	5	7	3	1	5	1	0	7
McNeese State	11/30/22	f	22	5-8	.625	0-1	.000	1-2	.500	1	5	6	2	1	3	0	0	11
Alcorn State	12/4/22	f	25	6-9	.667	1-1	1.000	7-7	1.000	1	3	4	1	6	2	1	0	20
Eastern Kentucky	12/7/22	f	30	5-6	.833	0-1	.000	0-0	.000	1	7	8	1	1	3	3	0	10
vs. Maryland	12/11/22	f	35	3-13	.231	1-2	.500	1-2	.500	5	4	9	4	3	1	1	0	8
at Arizona	12/17/22	f	29	7-12	.583	2-4	.500	0-0	.000	0	4	4	3	5	1	0	1	16
Austin Peay	12/21/22	f	23	9-11	.818	0-0	.000	2-3	.667	1	4	5	0	5	2	0	2	20
at Ole Miss	12/28/22	f	21	4-8	.500	0-0	.000	0-0	.000	0	1	1	5	2	1	0	0	8
Mississippi State	1/3/23	f	19	5-5	1.000	0-0	.000	0-0	.000	0	0	0	0	2	3	0	0	10
at South Carolina	1/7/23	f	22	10-10	1.000	1-1	1.000	0-0	.000	4	6	10	0	0	2	0	1	21
Vanderbilt	1/10/23	f	29	2-7	.286	0-1	.000	2-2	1.000	2	3	5	1	2	1	1	0	6
Kentucky	1/14/23	f	13	1-3	.333	0-1	.000	0-1	.000	0	2	2	3	1	2	0	1	2
at Mississippi State	1/17/23	f	28	2-3	.667	1-1	1.000	2-2	1.000	1	8	9	4	1	3	1	0	7
at LSU	1/21/23	f	17	1-4	.250	0-1	.000	0-0	.000	1	2	3	4	0	1	1	0	2
Georgia	1/25/23	f	22	4-7	.571	0-2	.000	0-0	.000	1	5	6	3	0	1	2	1	8
Texas	1/28/23	f	34	12-15	.800	0-0	.000	3-4	.750	2	6	8	2	3	1	1	0	27
at Florida	2/1/23																	
Auburn	2/4/23																	
at Vanderbilt	2/8/23																	
Missouri	2/11/23																	
Alabama	2/15/23																	
at Kentucky	2/18/23																	
at Texas A&M	2/21/23																	
South Carolina	2/25/23																	
Arkansas	2/28/23																	
at Auburn	3/4/23																	

	GP-GS	Min	Avg	FG-A	Pct	3FG-A	Pct	FT-A	Pct	Off-Def-Rebs	Avg	PF-FO	Ast	TO	Blk	Stl	Pts	Avg
2019-20	30-0	343	11.4	39-70	.557	1-5	.200	19-31	.613	33-58-91	3.0	47-0	10	31	15	4	98	3.3
2020-21	24-0	172	7.2	26-46	.565	0-0	.000	4-9	.444	12-20-32	1.3	25-0	4	6	6	6	56	2.3
2021-22	22-22	473	21.5	75-151	.497	13-29	.448	26-36	.722	40-84-124	5.6	44-2	27	33	25	10	189	8.6
2022-23	21-21	535	25.5	95-159	.597	8-23	.348	34-48	.708	29-78-107	5.1	48-1	44	41	18	10	232	11.0
TOTAL	97-43	1523	15.7	235-426	5 .552	22-57	.386	83-124	.669	114-240-354	3.6	164-3	85	111	64	30	575	5.9

# **2 JULIAN PHILLIPS**

FR Forward | 6-8 | 198 | Communication Studies Blythewood, S.C. | Link Academy (Mo.)



#### SEASON HIGHS

Points:	25 // vs. USC, 11/24/22
Rebounds:	11 // at Mississippi State, 1/17/23
Assists:	6 // vs. Georgia, 1/25/23
Steals:	2 (4x) // last at LSU, 1/21/23
Blocks:	2 (2x) // last vs. Eastern Ky., 12/7/22
Field Goals:	7 // vs. USC, 11/24/22
3-Pointers:	2 (2x) // last at LSU, 1/21/23
Free Throws:	10 // vs. USC, 11/24/22
Minutes:	37:56 // at Mississippi State, 1/17/23

#### CARFER HIGHS

Points:	//
Rebounds:	//
Assists:	//
Steals:	//
Blocks:	//
Field Goals:	//
3-Pointers:	//
Free Throws:	//
Minutes:	//

## **SEC HIGHS**

Points:	18 // at Mississippi State, 1/17/23
Rebounds:	11 // at Mississippi State, 1/17/23
Assists:	6 // vs. Georgia, 1/25/23
Steals:	2 (2x) // last at LSU, 1/21/23
Blocks:	1 (3x) // last at Miss. State, 1/17/23
Field Goals:	6 (2x) // last at Miss. State, 1/17/23
3-Pointers:	2 (2x) // last at LSU, 1/21/23
Free Throws:	5 // vs. Georgia, 1/25/23
Minutes:	37:56 // at Mississippi State, 1/17/23

#### PRODUCTION TRACKER

	2022-23
Scored 10+ Points	10
Scored 20+ Points	1
Led the Vols in Scoring	2
Made Multiple 3-Pointers	2
Had 5+ Rebounds	13
Had a Double-Double	2
Had 5+ Assists	1
Had Multiple Steals	4
Had Multiple Blocks	2
Had a Positive Assist/TO Ratio	7

## © @JU1IANPHILLIPS

#### **2022-23 HONORS**

- SEC Freshman of the Week (Jan. 23)
- Battle 4 Atlantis All-Tournament Team

#### **2022-23 SEASON**

- According to Synergy, opponents this season are shooting 23-for-96 (.240) when he is the primary defender.
- Averaging 2.0 orpg overall this season, which ranks fifth-most among major-conference freshmen.
- Ranks 12th among SEC players in free-throw attempts (91) and ninth in the conference in free-throw makes (74).
- Was named SEC Freshman of the Week after averaging 14.0 ppg and 7.5 rpg in a pair of SEC road games against Mississippi State (1/17/23) and LSU (1/21/23), shooting 4-for-7 (.571) from 3-point range.
- Scored in double figures in back-to-back SEC games for the first time in his career—compiling 10 points, four rebounds and two steals at LSU (1/21/23).
- Authored his highest-scoring SEC game as a Vol and second-career double-double with 18 points and 11 rebounds at Mississippi State (1/17/23), coming on strong after halftime with 13 second-half points.
- Recorded his highest scoring total in over a month against Vanderbilt (1/10/23), scoring 15 points on 6-of-9 shooting as well as posting six rebounds and three assists.
- Made the Battle 4 Atlantis All-Tournament Team after leading the Vols with 13.3 points in UT's three wins.

#### **OTHER NOTABLES**

OPPONENT

- Worked relentlessly in the weight room over the summer with Garrett Medenwald to add strength.
- The fourth McDonald's All-American to sign with Tennessee in as many years, following Josiah-Jordan James (2019), Jaden Springer (2020) and Kennedy Chandler (2021).

DATE St MIN FG-FGA PCT 3FG-FGA PCT FT-FTA PCT OFF DEF TOT PF A T/O BLK STL PTS

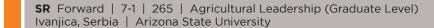
- Rated as the nation's No. 13 overall prospect in the Class of 2022 by ESPN and Rivals and No. 18 overall by 247 Sports.
- Led Link Academy (Mo.) to a 33-2 record and the championship game of the GEICO National Championships.
- His parents, Kim and Chamberlain, both served with and retired from the U.S. Army.

## 2022-23 GAME-BY-GAME STATS

OFFORLINI	DAIL	Ji	Lillia	10-10A	FCI	310-10	A FCI	11-11/	· rci	OII		101	FF	_	1/0	DLK	JIL	FIJ
vs. Gonzaga (exh.)	10/28/22	f	20	4-5	.800	3-3	1.000	1-2	.500	1	1	2	3	1	0	1	0	12
Tennessee Tech	11/7/22	f	24	3-9	.333	0-4	.000	2-2	1.000	3	3	6	1	3	0	1	0	8
vs. Colorado	11/13/22	f	15	1-6	.167	0-3	.000	3-4	.750	1	0	1	3	0	0	0	0	5
Florida Gulf Coast	11/16/22	f	27	1-3	.333	0-0	.000	9-12	.750	1	4	5	1	2	2	1	1	11
vs. Butler	11/23/22	f	27	3-8	.375	0-1	.000	5-6	.833	2	4	6	3	2	2	1	1	11
vs. USC	11/24/22	f	38	7-13	.538	1-1	1.000	10-12	.833	4	4	8	2	2	1	1	2	25
vs. Kansas	11/25/22	f	29	2-7	.286	0-2	.000	0-0	.000	2	4	6	3	1	1	0	0	4
McNeese State	11/30/22	f	30	3-9	.333	1-2	.500	5-8	.625	3	2	5	0	4	1	2	2	12
Alcorn State	12/4/22	f	22	5-10	.500	1-3	.333	7-7	1.000	2	2	4	2	3	0	1	1	18
Eastern Kentucky	12/7/22	f	25	4-10	.400	1-3	.333	7-10	.700	5	5	10	4	2	3	2	0	16
vs. Maryland	12/11/22	f	27	1-10	.100	0-0	.000	4-4	1.000	5	5	10	4	1	3	0	0	6
at Arizona	12/17/22	f	23	0-5	.000	0-2	.000	2-2	1.000	0	1	1	2	1	2	1	1	2
Austin Peay	12/21/22	f	18	3-5	.600	0-1	.000	3-3	1.000	1	4	5	3	0	1	1	0	9
at Ole Miss	12/28/22	f	26	2-5	.400	0-1	.000	0-0	.000	2	4	6	2	0	0	0	2	4
Mississippi State	1/3/23	f	27	5-6	.833	1-1	1.000	0-0	.000	2	5	7	2	1	2	0	0	11
at South Carolina	1/7/23	f	25	3-4	.750	1-1	1.000	1-2	.500	0	1	1	2	1	0	0	1	8
Vanderbilt	1/10/23	f	28	6-9	.667	0-1	.000	3-4	.750	2	4	6	2	3	1	1	1	15
Kentucky	1/14/23	f	18	1-2	.500	0-0	.000	0-0	.000	1	2	3	4	0	2	1	0	2
at Mississippi State	1/17/23	f	37	6-12	.500	2-4	.500	4-4	1.000	5	6	11	2	2	5	1	0	18
at LSU	1/21/23	f	24	2-6	.333	2-3	.667	4-4	1.000	1	3	4	4	1	1	0	2	10
Georgia	1/25/23	f	22	0-7	.000	0-2	.000	5-7	.714	0	1	1	0	6	2	0	1	5
Texas	1/28/23	f	26	2-4	.500	0-1	.000	0-0	.000	1	1	2	3	1	1	0	0	4
at Florida	2/1/23																	
Auburn	2/4/23																	
at Vanderbilt	2/8/23																	
Missouri	2/11/23																	
Alabama	2/15/23																	
at Kentucky	2/18/23																	
at Texas A&M	2/21/23																	
South Carolina	2/25/23																	
Arkansas	2/28/23																	
at Auburn	3/4/23																	

	GP-GS	Min	Avg	FG-A	Pct	3FG-A	Pct	FT-A	Pct	Off-Def-Rebs	Avg	PF-FO	Ast	TO	Blk	Stl	Pts	Avg
2022-23	21-21	538	25.6	60-150	.400	10-36	.278	74-91	.813	43-65-108	5.1	49-0	36	30	14	15	204	9.7
TOTAL	21-21	538	25.6	60-150	.400	10-36	.278	74-91	.813	43-65-108	5.1	49-0	36	30	14	15	204	9.7

# **33 UROŠ PLAVŠIĆ**







Points:	19 // vs. Kentucky, 1/14/23
Rebounds:	8 // at South Carolina, 1/7/23
Assists:	3 (3x) // last vs. Austin Peay, 12/21/22
Steals:	3 // vs. Vanderbilt, 1/10/23
Blocks:	1 (8x) // last vs. Georgia, 1/25/23
Field Goals:	9 // vs. Kentucky, 1/14/23
3-Pointers:	//
Free Throws:	3 (2x) // last vs. Vanderbilt, 1/10/23
Minutes:	25:23 // vs. Kentucky, 1/14/23

#### **CAREER HIGHS**

Points:	19 // vs. Kentucky, 1/14/23
Rebounds:	10 // at Georgia, 3/1/22
Assists:	3 (3x) // last vs. Austin Peay, 12/21/22
Steals:	3 // vs. Vanderbilt, 1/10/23
Blocks:	1 (18x) // last vs. Georgia, 1/25/23
Field Goals:	9 // vs. Kentucky, 1/14/23
3-Pointers:	//
Free Throws:	6 // at Alabama, 12/29/21
Minutes:	27:38 // vs. LSU, 1/22/22

## **SEC HIGHS**

Points:	19 // vs. Kentucky, 1/14/23
Rebounds:	10 // at Georgia, 3/1/22
Assists:	2 (4x) // last vs. Georgia, 1/25/23
Steals:	3 // vs. Vanderbilt, 1/10/23
Blocks:	1 (11x) // last vs. Georgia, 1/25/23
Field Goals:	9 // vs. Kentucky, 1/14/23
3-Pointers:	//
Free Throws:	6 // at Alabama, 12/29/21
Minutes:	27:38 // vs. LSU, 1/22/22

## PRODUCTION TRACKER

reer
24
9
2
1
12
6
3
15

## © @UROSP33

Name pronounced: Ü-rōsh PLÄV-chich

#### **2022-23 SEASON**

- Second among rotation players in field goal percentage (.633).
- According to Synergy, opponents this season are shooting 6-for-34 (.176) when he is the primary defender.
- · Coming off the bench for the first time in more than a year, scored seven points and had six rebounds against Georgia (1/25/23) in 14 minutes.
- Was Tennessee's go-to offensive threat against Kentucky (1/14/23), scoring a career-high 19 points on 9-for-11 shooting in a season-high 26 minutes of action.
- Put up an 11-point, six-rebound effort against Vanderbilt (1/10/23) while gathering a career-high three steals.
- Grabbed a season-high eight rebounds at South Carolina (1/7/23) and also chipped in six points in 15 minutes.
- Was perfect from the field against Mississippi State (1/3/23), shooting 5-for-5 and scoring 10 points in 15 minutes of action.
- Posted season-high totals with 13 points and seven rebounds against Eastern Kentucky (12/7/22), also dishing out a career-high-tying three assists.
- Returned from injury to start against Butler (11/23/22), posting a seven-point, six-rebound effort in just 16 minutes.
- Was 6-for-6 from the field and scored 13 points in the exhibition against #2 Gonzaga—also dishing out four assists and blocking three shots, both of which would have stood as career highs.

#### **OTHER NOTABLES**

- Completed his degree in Recreation & Sport Management over the summer.
- Finished last season as the team leader in field-goal percentage, shooting a career-best (.573).
- Capped off last season with a nine-point, nine-rebound effort vs. Michigan (3/19/22) in the NCAA Tournament.
- Has good feel as a passer; keeps the offense flowing and creates opportunities for the guards.
- His standing reach of 9'4.75" is the highest on the team; his 7'4" wingspan is second-longest on the squad.
- Has competed with fellow Serbian and NBA MVP Nikola Jokić, as well as against Croatian NBA center Ivica Zubac.

## 2022-23 GAME-BY-GAME STATS

OPPONENT	DATE	St	MIN	FG-FGA	PCT	3FG-FGA	PCT	FT-FTA	PCT	OFF	DEF	TOT	PF	Α	T/O	BLK	STL	PTS
vs. Gonzaga (exh.)	10/28/22	f	20	6-6	1.000	0-0	.000	1-2	.500	1	2	3	4	4	1	3	0	13
Tennessee Tech	11/7/22	f	11	1-3	.333	0-0	.000	0-0	.000	2	0	2	2	0	2	0	1	2
vs. Colorado	11/13/22	f	3	0-0	.000	0-0	.000	0-0	.000	0	0	0	0	0	0	0	0	0
Florida Gulf Coast	11/16/22							INJ										
vs. Butler	11/23/22	f	16	3-6	.500	0-0	.000	1-2	.500	2	4	6	2	0	2	0	0	7
vs. USC	11/24/22	f	15	1-3	.333	0-0	.000	0-1	.000	0	3	3	1	1	1	0	1	2
vs. Kansas	11/25/22	f	15	1-3	.333	0-0	.000	0-0	.000	2	4	6	2	2	3	0	1	2
McNeese State	11/30/22	f	13	1-1	1.000	0-0	.000	2-5	.400	2	3	5	2	3	0	0	1	4
Alcorn State	12/4/22	f	16	6-6	1.000	0-0	.000	0-0	.000	1	3	4	0	2	0	1	1	12
Eastern Kentucky	12/7/22	f	22	5-6	.833	0-0	.000	3-4	.750	3	4	7	1	3	0	1	1	13
vs. Maryland	12/11/22	f	14	1-2	.500	0-0	.000	0-0	.000	3	2	5	4	1	1	1	0	2
at Arizona	12/17/22	f	19	3-5	.600	0-0	.000	0-2	.000	2	4	6	3	0	1	0	2	6
Austin Peay	12/21/22	f	16	3-5	.600	0-0	.000	0-2	.000	1	2	3	2	3	2	0	0	6
at Ole Miss	12/28/22	f	12	0-1	.000	0-0	.000	0-0	.000	0	3	3	1	0	2	0	0	0
Mississippi State	1/3/23	f	15	5-5	1.000	0-0	.000	0-0	.000	0	3	3	2	1	1	1	0	10
at South Carolina	1/7/23	f	15	3-5	.600	0-0	.000	0-0	.000	4	4	8	2	0	1	0	0	6
Vanderbilt	1/10/23	f	15	4-7	.571	0-0	.000	3-3	1.000	4	2	6	1	0	0	1	3	11
Kentucky	1/14/23	f	26	9-11	.818	0-0	.000	1-2	.500	2	1	3	5	1	1	1	0	19
at Mississippi State	1/17/23	f	21	1-4	.250	0-0	.000	0-0	.000	1	1	2	3	0	0	1	0	2
at LSU	1/21/23							ILLNESS	5									
Georgia	1/25/23		14	3-5	.600	0-0	.000	1-4	.250	2	4	6	2	2	2	1	0	7
Texas	1/28/23		6	0-1	.000	0-0	.000	0-4	.000	3	0	3	1	0	0	0	0	0
at Florida	2/1/23																	
Auburn	2/4/23																	
at Vanderbilt	2/8/23																	
Missouri	2/11/23																	
Alabama	2/15/23																	
at Kentucky	2/18/23																	
at Texas A&M	2/21/23																	
South Carolina	2/25/23																	
Arkansas	2/28/23																	

	GP-GS	Min	Avg	FG-A	Pct	3FG-A	Pct	FT-A	Pct	Off-Def-Rebs	Avg	PF-FO	Ast	TO	Blk	Stl	Pts	Avg
2019-20	16-3	117	7.3	16-38	.421	0-0	.000	10-15	.667	8-7-15	0.9	25-0	3	9	0	3	42	2.6
2020-21	16-1	71	4.4	7-15	.467	0-0	.000	4-10	.400	10-7-17	1.1	5-0	5	2	3	1	18	1.1
2021-22	35-21	494	14.1	59-103	.573	0-1	.000	30-54	.556	56-84-140	4.0	61-0	17	29	7	14	148	4.2
2022-23	19-17	284	14.9	50-79	.633	0-0	.000	11-29	.379	34-47-81	4.3	36-1	19	19	8	11	111	5.8
TOTAL	86-42	966	11.2	132-235	.562	0-1	.000	55-108	.509	108-145-253	2.9	127-1	44	59	18	29	319	3.7

# **3 EVAN SHIFLET**

FR Guard | 6-2 | 197 | Kinesiology Nashville, Tenn. | Christ Presbyterian Academy



Points:	//
Rebounds:	//
Assists:	//
Steals:	//
Blocks:	//
Field Goals:	//
3-Pointers:	//
Free Throws:	//
Minutes:	//

#### CAREER HIGHS

Points:	//
Rebounds:	//
Assists:	//
Steals:	//
Blocks:	//
Field Goals:	//
3-Pointers:	//
Free Throws:	//
Minutes:	//

## **SEC HIGHS**

Points:	//
Rebounds:	//
Assists:	//
Steals:	//
Blocks:	//
Field Goals:	//
3-Pointers:	//
Free Throws:	//
Minutes:	//



## @EVAN.SHIFLET

Last name pronounced: SHIFF-lett

- Walk-on guard joined the program in the summer of 2022.
- Bench pressed 1.87x his body weight during the preseason.
- Scored 1,025 career points at Nashville's Christ Presbyterian Academy.
- His father, Jason Shiflet, played college football at Tennessee Wesleyan in Athens, Tennessee.
- · His older brother, Aaron, is a right-handed pitcher on the baseball team at Western Kentucky.
- Associate Head Coach Justin Gainey: "Evan is another guy who has been limited with injury. He is working his way back, and we expect for him to kind of watch what Kent and Isaiah are doing and try to learn from them as much as possible. He's a guard, and we need him to compete every day and help make guys like Santi, Tyreke, B.J. and Zakai better."

## 2022-23 GAME-BY-GAME STATS

OPPONENT

vs. Gonzaga (exh.)	10/28/22	DNP
Tennessee Tech	11/7/22	DNP
vs. Colorado	11/13/22	DNP
Florida Gulf Coast	: 11/16/22	DNP
vs. Butler	11/23/22	DNP
vs. USC	11/24/22	DNP
vs. Kansas	11/25/22	DNP
McNeese State	11/30/22	DNP
Alcorn State	12/4/22	DNP
Eastern Kentucky	12/7/22	DNP
vs. Maryland	12/11/22	DNP
at Arizona	12/17/22	DNP
Austin Peay	12/21/22	DNP
at Ole Miss	12/28/22	DNP
Mississippi State	1/3/23	DNP
at South Carolina	1/7/23	DNP
Vanderbilt	1/10/23	DNP
Kentucky	1/14/23	DNP
at Mississippi State	1/17/23	DNP
at LSU	1/21/23	DNP
Georgia	1/25/23	DNP
Texas	1/28/23	DNP
at Florida	2/1/23	
Auburn	2/4/23	
at Vanderbilt	2/8/23	
Missouri	2/11/23	
Alabama	2/15/23	
at Kentucky	2/18/23	
at Texas A&M	2/21/23	
South Carolina	2/25/23	
Arkansas	2/28/23	
at Auburn	3/4/23	

DATE St MIN FG-FGA PCT 3FG-FGA PCT FT-FTA PCT OFF DEF TOT PF A T/O BLK STL PTS

## **CAREER STATS**

GP-GS Min Avg FG-A Pct 3FG-A Pct FT-A Pct Off-Def-Rebs Avg PF-FO Ast TO Blk Stl Pts Avg

2022-23

TOTAL

# **31** ISAIAH SULACK

JR Guard | 6-5 | 192 | Supply Chain Management Knoxville, Tennessee | Bossier Parish (La.) Community College



## SEASON HIGHS

Points:	//
Rebounds:	1 // at South Carolina, 1/7/23
Assists:	//
Steals:	//
Blocks:	//
Field Goals:	//
3-Pointers:	//
Free Throws:	//
Minutes:	1:49 // vs. Mississippi State, 1/3/23

## **CAREER HIGHS**

Points:	//
Rebounds:	1 // at South Carolina, 1/7/23
Assists:	//
Steals:	//
Blocks:	//
Field Goals:	//
3-Pointers:	//
Free Throws:	//
Minutes:	2:17 // vs. Presbyterian, 11/30/21

## SEC HIGHS

Points:	//
Rebounds:	1 // at South Carolina, 1/7/23
Assists:	//
Steals:	//
Blocks:	//
Field Goals:	//
3-Pointers:	//
Free Throws:	//
Minutes:	1:49 // vs. Mississippi State, 1/3/23



## (isalahsulack

- Has made five career appearances for the Vols.
- Made his season debut in the closing minutes against Mississippi State (1/3/23), also appeared at South Carolina and grabbed one rebound (1/7/23).
- · Was sidelined for most of last season with an injury suffered in practice and was granted a medical redshirt.
- This is the walk-on guard's third year at Tennessee after transferring from junior college.
- Earned his associate's degree from Bossier Parish Community College in Louisiana in the spring of 2020.
- Knoxville native graduated from Christian Academy of Knoxville (CAK) in 2017.
- Associate Head Coach Justin Gainey: "Isaiah is another veteran member of the scout team. He has been limited
  from a physical standpoint, but we expect him to be engaged and help coach guys up from the sideline and
  assist Kent in in taking control of that team."

## 2022-23 GAME-BY-GAME STATS

OPPONENT	DATE S	St M	1IN	FG-FGA	PCT	3FG-FGA	PCT	FT-FTA	PCT	OFF	DEF	тот	PF	Α	T/O	BLK	STL	PTS
vs. Gonzaga (exh.)	10/28/22							DNP										
Tennessee Tech	11/7/22							DNP										
vs. Colorado	11/13/22							DNP										
Florida Gulf Coast	11/16/22							DNP										
vs. Butler	11/23/22							DNP										
vs. USC	11/24/22							DNP										
vs. Kansas	11/25/22							DNP										
McNeese State	11/30/22							DNP										
Alcorn State	12/4/22							DNP										
Eastern Kentucky	12/7/22							DNP										
vs. Maryland	12/11/22							DNP										
at Arizona	12/17/22							DNP										
Austin Peay	12/21/22							DNP										
at Ole Miss	12/28/22							DNP										
Mississippi State	1/3/23		2	0-1	.000	0-0	.000	0-0	.000	0	0	0	0	0	0	0	0	0
at South Carolina	1/7/23		1	0-0	.000	0-0	.000	0-0	.000	1	0	1	0	0	1	0	0	0
Vanderbilt	1/10/23							DNP										
Kentucky	1/14/23							DNP										
at Mississippi State	1/17/23							DNP										
at LSU	1/21/23							DNP										
Georgia	1/25/23							DNP										
Texas	1/28/23							DNP										
at Florida	2/1/23																	
Auburn	2/4/23																	
at Vanderbilt	2/8/23																	
Missouri	2/11/23																	
Alabama	2/15/23																	
at Kentucky	2/18/23																	
at Texas A&M	2/21/23																	
South Carolina	2/25/23																	
Arkansas	2/28/23																	
at Auburn	3/4/23																	

	GP-GS	Min	Avg	FG-A	Pct	3FG-A	Pct	FT-A	Pct	Off-Def-Rebs	Avg	PF-FO	Ast	TO	Blk	Stl	Pts	Avg
2020-21	-	-	-	-	-	-	-	-	-	-	-	-	-	-	-	-	-	-
2021-22	3-0	5	1.7	0-1	.000	0-0	.000	0-0	.000	0-0-0	0.0	0-0	0	0	0	0	0	0.0
2022-23	2-0	3	1.5	0-1	.000	0-0	.000	0-0	.000	1-0-1	0.5	0-0	0	1	0	0	0	0.0
TOTAL	5-0	8	1.6	0-2	.000	0-0	.000	0-0	.000	1-0-1	0.2	0-0	0	1	0	0	0	0.0

# **25 SANTIAGO VESCOVI**

SR Guard | 6-3 | 192 | Management

Montevideo, Uruguay | NBA Global Academy (Canberra, Australia)



Name pronounced: sahn-tee-AH-go VESS-co-vee

## 2022-23 HONORS

- Battle 4 Atlantis Tournament MVP / SEC Player of the Week (Nov. 28)
- Watch Lists: Naismith Award and Jerry West Award (top shooting guard)

#### **2022-23 SEASON**

- Second in the SEC in 3-point percentage (.415) and 3-point makes per game (2.4) during conference play.
- Over the course of his first nine games of the season, was 22-of-79 (.278) from 3-point range. In nine games since, is 24-of-51 (.471) from beyond the arc.
- Ranks fifth in Tennessee history in career made 3-pointers (237; three shy of tying for fourth).
- Has tied for the team lead in rebounds in each of Tennessee's last two games (7.5 rpg).
- Team leader in scoring (12.2 ppg), minutes (31.7 mpg) and 3-point makes (46).
- Ranks 21st among all Division I players and third among SEC players with 2.2 steals per game.
- Was limited due to foul trouble in the first half, but scored a team-high 15 points—12 in the second half—against Vanderbilt (1/10/23) on 6-for-9 shooting with six rebounds.
- Became the 10th Vol in program history to make five or more threes in a game without a miss, going 5-for-5 from beyond the arc against Austin Peay (12/21/22)—scoring 18 total points along with five assists and three steals.
- Named Battle 4 Atlantis Tournament MVP and SEC Player of the Week after averaging 13.3 ppg, 4.3 rpg and 3.3 apg at the event—highlighted by a 20-point, six-rebound performance in the title game vs. #3 Kansas (11/25/22).

#### **OTHER NOTABLES**

- Preseason All-SEC selection has 237 made 3-pointers in 99 career games (2.40 pg); the only all-time Vols with more made threes per game are All-Americans Chris Lofton (3.37) and Allan Houston (2.70).
- Currently ranks 46th in program history with 1,124 career points.
- A 2022 first-team All-SEC selection, his 102 3-point makes last year were the fourth-most ever by a Vol in a single season; he joined Chris Lofton (2004-08) as the only Vols ever to make at least 100 triples in a season.
- Competed with the Uruguayan National Team during 2023 FIBA World Cup Americas qualifying rounds last summer.

#### SEASON HIGHS

Points:	22 // at Ole Miss, 12/28/22
Rebounds:	8 (2x) // last vs. Texas, 1/28/23
Assists:	5 (4x) // last vs. Austin Peay, 12/21/22
Steals:	5 (2x) // last vs. Georgia, 1/25/23
Blocks:	1 (2x) // last vs. McNeese State, 11/30/22
Field Goals:	8 // at Ole Miss, 12/28/22
3-Pointers:	5 (2x) // last vs. Austin Peay, 12/21/22
Free Throws:	5 // vs. Colorado, 11/13/22
Minutes:	37:09 // at Ole Miss, 12/28/22

#### **CAREER HIGHS**

Points:	23 (3x) // last vs. Florida, 1/26/22
Rebounds:	11 // at Arkansas, 2/19/22
Assists:	8 (3x) // last vs. UNCG, 12/11/21
Steals:	5 (2x) // last vs. Georgia, 1/25/23
Blocks:	2 (2x) // last vs. Auburn, 2/26/22
Field Goals:	8 (2x) // last at Ole Miss, 12/28/22
3-Pointers:	6 (4x) // last vs. Longwood, 3/17/22
Free Throws:	8 // vs. Georgia, 2/10/21
Minutes:	41:39 // vs. Ole Miss, 1/5/22

## **SEC HIGHS**

Points:	23 (2x) // last vs. Florida, 1/26/22
Rebounds:	11 // at Arkansas, 2/19/22
Assists:	8 // vs. Arkansas, 2/11/20
Steals:	5 // vs. Georgia, 1/25/23
Blocks:	2 (2x) // last vs. Auburn, 2/26/22
Field Goals:	8 (2x) // last at Ole Miss, 12/28/22
3-Pointers:	6 (2x) // last at Texas A&M, 1/9/21
Free Throws:	6 (2x) // last vs. Auburn, 2/26/22
Minutes:	41:39 // vs. Ole Miss, 1/5/22

## PRODUCTION TRACKER

	2022-23	Career
Scored 10+ Points	11	60
Scored 20+ Points	2	8
Led the Vols in Scoring	6	27
Made Multiple 3-Pointers	14	67
Had 5+ Rebounds	8	38
Had 5+ Assists	4	25
Led the Vols in Assists	6	32
Had Multiple Steals	12	42
Led the Vols in Steals	10	36
Had a Positive Assist/TO Rati	io 13	65

## 2022-23 GAME-BY-GAME STATS

OPPONENT	DATE	St	MIN	FG-FGA	PCT	3FG-FGA	PCT	FT-FTA	PCT	OFF	DEF	TOT	PF	Α	T/O	BLK	STL	PTS
vs. Gonzaga (exh.)	10/28/22	g	33	3-12	.250	3-7	.429	0-0	.000	0	2	2	2	7	2	1	0	9
Tennessee Tech	11/7/22	g	30	3-8	.375	3-8	.375	0-0	.000	2	6	8	0	5	3	0	3	9
vs. Colorado	11/13/22	g	35	2-13	.154	2-11	.182	5-5	1.000	0	3	3	3	3	4	1	5	11
Florida Gulf Coast	11/16/22	g	24	3-5	.600	2-3	.667	0-1	.000	3	3	6	3	3	1	0	3	8
vs. Butler	11/23/22	g	31	5-9	.556	3-7	.429	0-0	.000	0	3	3	0	3	2	0	3	13
vs. USC	11/24/22	g	37	3-13	.231	1-8	.125	0-0	.000	0	4	4	2	5	1	0	1	7
vs. Kansas	11/25/22	g	36	6-16	.375	5-14	.357	3-4	.750	0	6	6	2	2	4	0	1	20
McNeese State	11/30/22	g	33	5-13	.385	4-12	.333	2-2	1.000	1	4	5	2	3	2	1	2	16
Alcorn State	12/4/22							INJ										
Eastern Kentucky	12/7/22							INJ										
vs. Maryland	12/11/22	g	37	2-11	.182	1-9	.111	2-3	.667	1	6	7	2	3	1	0	3	7
at Arizona	12/17/22	g	36	2-12	.167	1-7	.143	4-4	1.000	0	2	2	2	5	1	0	1	9
Austin Peay	12/21/22	g	29	6-8	.750	5-5	1.000	1-2	.500	1	1	2	0	5	1	0	3	18
at Ole Miss	12/28/22	g	37	8-14	.571	3-7	.429	3-7	.429	0	1	1	1	1	1	0	2	22
Mississippi State	1/3/23	g	27	4-8	.500	4-8	.500	2-2	1.000	0	3	3	1	2	1	0	2	14
	1/7/23	g	24	5-9	.556	2-4	.500	0-0	.000	0	4	4	3	4	0	0	2	12
Vanderbilt	1/10/23	g	27	6-9	.667	3-6	.500	0-0	.000	0	6	6	3	3	1	0	0	15
Kentucky	1/14/23	g	32	4-13	.308	1-6	.167	4-5	.800	0	1	1	3	1	1	0	4	13
at Mississippi State								INJ										
at LSU	1/21/23	g	31	2-7	.286	2-7	.286	0-0	.000	0	2	2	0	3	0	0	0	6
Georgia	1/25/23	g	29	3-4	.750	2-3	.667	0-0	.000	0	7	7	3	4	2	0	5	8
Texas	1/28/23	g	35	3-7	.429	2-5	.400	4-4	1.000	1	7	8	5	1	1	0	0	12
at Florida	2/1/23																	
Auburn	2/4/23																	
at Vanderbilt	2/8/23																	
Missouri	2/11/23																	
Alabama	2/15/23																	
at Kentucky	2/18/23																	
at Texas A&M	2/21/23																	
South Carolina	2/25/23																	
Arkansas	2/28/23																	
at Auburn	3/4/23																	

	GP-GS	Min	Avg	FG-A	Pct	3FG-A	Pct	FT-A	Pct	Off-Def-Rebs	Avg	PF-FO	Ast	TO	Blk	Stl	Pts	Avg
2019-20	19-19	575	30.3	63-169	.373	36-100	.360	42-51	.824	10-52-62	3.3	61-2	70	67	3	23	204	10.7
2020-21	27-23	790	29.3	71-183	.388	53-142	.373	40-49	.816	8-93-101	3.7	62-0	84	51	1	32	235	8.7
2021-22	35-35	1093	31.2	145-351	.413	102-253	.403	73-92	.793	25-129-154	4.4	87-1	111	56	8	59	465	13.3
2022-23	18-18	570	31.7	72-179	.402	46-130	.354	30-39	.769	9-69-78	4.3	35-1	56	27	2	40	220	12.2
TOTAL	99-95	3028	30.6	351-882	.398	237-625	.379	185-231	.801	52-343-395	4.0	245-4	321	201	14	154	1124	11.4

# **5** ZAKAI ZEIGLER

**SO** Guard | 5-9 | 171 | Mathematics Long Island, New York | Our Saviour Lutheran School



SF		

Points:	24 // at Mississippi State, 1/17/23
Rebounds:	6 (4x) // last at Miss. State, 1/17/23
Assists:	10 (3x) // last vs. Texas, 1/28/23
Steals:	5 // vs. Alcorn State, 12/4/22
Blocks:	2 // at LSU, 1/21/23
Field Goals:	8 // at Arizona, 12/17/22
3-Pointers:	4 // at Mississippi State, 1/17/23
Free Throws:	9 // at Ole Miss, 12/28/22
Minutes:	40:00 // at Mississippi State, 1/17/23

Points:	24 // at Mississippi State, 1/17/23
Rebounds:	6 (5x) // last at Miss. State, 1/17/23
Assists:	10 (3x) // last vs. Texas, 1/28/23
Steals:	5 (3x) // last vs. Alcorn State, 12/4/22
Blocks:	2 // at LSU, 1/21/23
Field Goals:	8 // at Arizona, 12/17/22
3-Pointers:	4 (2x) // last at Miss. State, 1/17/23
Free Throws:	11 // at Vanderbilt, 1/18/22
Minutes:	40:00 // at Mississippi State, 1/17/23

## SEC HIGHS

Points:	24 // at Mississippi State, 1/17/23
Rebounds:	6 (2x) // last at Miss. State, 1/17/23
Assists:	10 (2x) // last at LSU, 1/21/23
Steals:	5 (2x) // last at Miss. State, 2/9/22
Blocks:	2 // at LSU, 1/21/23
Field Goals:	7 // at Mississippi State, 1/17/23
3-Pointers:	4 (2x) // last at Miss. State, 1/17/23
Free Throws:	11 // at Vanderbilt, 1/18/22
Minutes:	40:00 // at Mississippi State, 1/17/23

## PRODUCTION TRACKER

	2022-23	Career
Scored 10+ Points	14	31
Scored 20+ Points	3	3
Led the Vols in Scoring	4	8
Made Multiple 3-Pointers	12	25
Had 5+ Rebounds	3	6
Had 5+ Assists	10	16
Led the Vols in Assists	15	21
Had Multiple Steals	14	32
Led the Vols in Steals	10	23
Had a Positive Assist/TO Rati	o 14	35

## © @REALZAKAIZ

Name pronounced: zuh-KY ZEE-glur

#### **2022-23 HONORS**

- Watch Lists: Naismith Trophy, Naismith Defensive Player of the Year
- SEC Player of the Week (Jan. 30)
- Basketball Hall of Fame Invitational Game MVP (Dec. 11)

#### **2022-23 SEASON**

- Averaging a league-leading 7.3 apg in SEC play.
- In four games since returning to the starting lineup: 17.3 ppg and 7.8 apg in 34.3 mpg.
- In his last three games, has 27 assists and just four turnovers (6.75 ratio).
- Since the start of SEC play (nine games), he is responsible for 29.8 ppg (12.3 ppg scoring, 17.6 ppg via assists).
- In his last six games against top-10 teams, is averaging 15.8 ppg. In four games this season against ranked teams, is averaging 17.3 ppg.
- · One of just four Vols to ever record three or more career points/assists double-doubles, has done so three times in eight games.
- Ranks second in the SEC and 16th in Division I with 2.3 steals per game this season.
- According to Synergy, opponents this season are shooting 32-for-136 (.235) when he is the primary defender.
- Recorded a third-career double-double with a 22-point, 10-assist effort against #10 Texas (1/28/23)—just the seventh game in program history in which a player had 20 or more points and 10 or more assists.
- Accounted for 38 total points via scoring and assists at LSU (1/21/23) and recorded his second-career double-double with 12 points and 10 assists. Also recorded a pair of blocks and steals.
- Made his first start since November at Mississippi State (1/17/23), became the first Vol in more than three years to play 40 minutes in a regulation game—scoring a career-high 24 points, including 16 in the second half.

#### **OTHER NOTABLES**

• After his family's New York City apartment was destroyed in a fire last winter, Tennessee fans pledged more than \$363,000 in fewer than 48 hours through a GoFundMe effort. The funds enabled his family to permanently relocate to Knoxville later in the spring.

## 2022-23 GAME-BY-GAME STATS

OPPONENT	DATE	St	MIN	FG-FGA	PCT	3FG-FGA	PCT	FT-FTA	PCT	OFF	DEF	TOT	PF	Α	T/O	BLK	STL	PTS
vs. Gonzaga (exh.)	10/28/22	g	31	5-11	.455	2-6	.333	1-2	.500	1	3	4	4	8	1	0	3	13
Tennessee Tech	11/7/22	g	28	4-14	.286	2-12	.167	2-2	1.000	0	2	2	3	5	2	0	2	12
vs. Colorado	11/13/22	g	34	4-12	.333	2-6	.333	2-3	.667	0	2	2	2	4	2	0	1	12
Florida Gulf Coast	11/16/22		32	2-7	.286	1-4	.250	1-3	.333	0	6	6	2	1	2	0	1	6
vs. Butler	11/23/22		29	3-10	.300	1-4	.250	3-4	.750	1	3	4	0	5	4	0	3	10
vs. USC	11/24/22		33	1-6	.167	0-3	.000	4-4	1.000	0	3	3	1	3	3	0	2	6
vs. Kansas	11/25/22		27	4-10	.400	3-5	.600	3-4	.750	0	3	3	2	3	3	0	4	14
McNeese State	11/30/22		27	2-4	.500	2-4	.500	0-0	.000	0	0	0	1	3	1	0	2	6
Alcorn State	12/4/22		23	3-5	.600	2-3	.667	2-2	1.000	1	2	3	3	4	3	1	5	10
Eastern Kentucky	12/7/22		31	2-8	.250	1-3	.333	8-10	.800	1	5	6	2	5	3	0	4	13
vs. Maryland	12/11/22		25	5-13	.385	2-5	.400	0-1	.000	0	3	3	3	3	1	0	1	12
at Arizona	12/17/22		29	8-11	.727	3-6	.500	2-2	1.000	1	5	6	4	1	2	0	1	21
Austin Peay	12/21/22		25	2-6	.333	0-4	.000	0-0	.000	0	1	1	2	3	1	1	1	4
at Ole Miss	12/28/22		29	2-9	.222	0-4	.000	9-10	.900	1	0	1	2	3	2	1	2	13
Mississippi State	1/3/23		24	4-7	.571	3-5	.600	0-0	.000	0	4	4	2	10	2	0	3	11
at South Carolina	1/7/23		19	1-5	.200	1-2	.500	0-0	.000	0	3	3	3	8	2	0	4	3
Vanderbilt	1/10/23		31	2-5	.400	1-2	.500	2-2	1.000	0	4	4	3	9	3	0	0	7
Kentucky	1/14/23		27	3-12	.250	0-3	.000	0-0	.000	0	0	0	4	7	2	0	1	6
at Mississippi State	1/17/23	g	40	7-14	.500	4-10	.400	6-6	1.000	1	5	6	3	4	5	0	3	24
at LSU	1/21/23	g	37	5-12	.417	2-8	.250	0-0	.000	0	2	2	0	10	1	2	2	12
Georgia	1/25/23	g	23	4-8	.500	3-7	.429	0-0	.000	0	2	2	3	7	0	0	4	11
Texas	1/28/23	g	37	7-10	.700	3-6	.500	5-5	1.000	0	3	3	0	10	3	0	2	22
at Florida	2/1/23																	
Auburn	2/4/23																	
at Vanderbilt	2/8/23																	
Missouri	2/11/23																	
Alabama	2/15/23																	
at Kentucky	2/18/23																	
at Texas A&M	2/21/23																	
South Carolina	2/25/23																	
Arkansas	2/28/23																	
at Auburn	3/4/23																	

	GP-GS	Min	Avg	FG-A	Pct	3FG-A	Pct	FT-A	Pct	Off-Def-Rebs	Avg	PF-FO	Ast	TO	Blk	Stl	Pts	Avg
2021-22	35-1	774	22.1	94-247	.381	44-125	.352	75-89	.843	5-61-66	1.9	61-0	93	60	3	60	307	8.8
2022-23	20-5	573	28.7	68-178	.382	33-100	.330	44-53	.830	6-55-61	3.1	45-0	98	44	5	46	213	10.7
TOTAL	55-6	1347	24.5	162-425	.381	77-225	.342	119-142	.838	11-116-127	2.3	106-0	191	104	8	106	520	9.5

## THE LAST TIME...

#### **LAST TIME A TENNESSEE PLAYER...**

- **Scored 40 Points:** 43 by Grant Williams at Vanderbilt (1/23/19)
- **Scored 35 Points:** 43 by Grant Williams at Vanderbilt (1/23/19)
- **Scored 30 Points:** 30 by Jaden Springer vs. Georgia (2/10/21)
- Scored 25 Points: 27 by Olivier Nkamhoua vs. Texas (1/28/23)
- Scored 30 Or More Points In Back-To-Back Games: Chris Lofton with 34 vs. Memphis (12/6/06) and 32 vs. Western Kentucky (12/16/06)
- Scored 25 or More Points in Back-To-Back Games:
  Admiral Schofield with 30 vs. #1 Gonzaga (12/9/18) and 29 at Memphis (12/15/18)
- Scored 20 or More Points in Five Consecutive Games: Seven Games: Kevin Punter Jr. with 24 vs. Gardner-Webb (11/22/15), 26 vs. Army West Point (11/24/15), 24 vs. George Washington (12/27/15), 23 vs. Nebraska (11/28/15), 27 at Butler (12/12/15), 24 vs. Florida Atlantic (12/16/15) and 23 vs. Gonzaga (12/19/15)
- **Grabbed 20 Rebounds:** 20 by Jeronne Maymon vs. Memphis (11/22/11)
- **Grabbed 15 Rebounds:** 17 by Kyle Alexander at Missouri (1/8/19)
- **Grabbed 10 Offensive Rebounds:** 10 by Jeronne Maymon vs. NC State (12/18/13)
- **Made 15 Field Goals:** 15 (15-19) by Dyron Nix vs. Tennessee Tech (11/25/88)
- Made 10 Field Goals: 12 (12-15) by Olivier Nkamhoua vs. Texas (1/28/23)
- Attempted 25 Field Goals: 27 (14-27) by Allan Houston vs. LSU (2/10/90)
- **Attempted 20 Field Goals:** 20 (13-20) by Kennedy Chandler at Colorado (12/4/21)
- **Made 8 3-pointers:** 8 (8-11) by Jordan McRae at Georgia (3/2/13)
- Made 7 3-pointers: 7 (7-10) by Victor Bailey Jr. vs. South Carolina (2/17/21)
- **Made 6 3-pointers:** 6 (6-8) by Santiago Vescovi vs. Longwood (3/17/22)
- **Attempted 15 3-pointers:** 15 (6-15) by Chris Lofton at Vanderbilt (2/26/08)
- **Attempted 10 3-pointers:** 10 (4-10) by Zakai Zeigler at Mississippi State (1/17/23)
- Made 15 Free Throws: 23 (23-23) by Grant Williams at Vanderbilt (1/23/19)
- Made 10 Free Throws: 10 (10-12) by Julian Phillips vs. USC (11/24/22)
- Attempted 20 Free Throws: 23 (23-23) by Grant Williams at Vanderbilt (1/23/19)
- Attempted 15 Free Throws: 23 (23-23) by Grant Williams at Vanderbilt (1/23/19)
- **Had 15 Assists:** 15 by Fred Jenkins vs. Georgia (2/28/87) **Had 10 Assists:** 10 by Zakai Zeigler vs. Texas (1/28/23)
- **Had 6 Steals:** 7 by Kennedy Chandler vs. Presbyterian (11/30/21)
- Had 5 Steals: by Santiago Vescovi vs. Georgia (1/25/23)
- **Had 5 Blocks:** 5 by Jonas Aidoo vs. McNeese State (11/30/22)
- **Played Every Second Of A Game:** 40 minutes by Zakai Zeigler at Mississippi State (1/14/23)
- Converted A 4-Point Play: Santiago Vescovi vs. Colorado (11/13/22)

Hit A Shot At The Buzzer To Send A Game To Overtime:

Robert Hubbs III hit a driving layup as time expired to tie the game 67-67. Tennessee won 76-73 in overtime at Vanderbilt (2/11/15).

- Hit A Shot In The Closing Seconds To Send A Game To Overtime: Josiah-Jordan James made a transition 3-pointer with 31 seconds left in regulation, tying the game at 44. Tennessee went on to lose, 57-52, in overtime, to Texas Tech (12/7/21).
- Hit A Shot At The Buzzer To Win A Game: With 1.7 seconds to play, Josiah-Jordan James inbounded the ball to Lamonté Turner, who hit a game-winning 3-pointer from the corner after coming off a John Fulkerson screen; the Vols beat VCU, 72-69 at the Emerald Coast Classic (11/30/19)
- **Hit A Closing-Seconds Shot To Win A Game:** Grant Williams made a go-ahead driving layup with 3 seconds left to play in UT's 73-71 victory at Ole Miss (2/27/19)
- Scored 20 or more points in a first half: Jordan McRae (20 of his 24) vs. South Carolina (2/8/14)
- Scored 20 or more points in a second half: Grant Williams (25 of his 43) at Vanderbilt (1/23/19)
- Had A Triple-Double: Tyler Smith (12 points, 10 rebounds, 10 assists) vs. UNC Asheville (12/3/08)

  The only triple-double in Tennessee basketball history

#### **LAST TIME TENNESSEE...**

Scored 110 Points: 124 vs. UNC Asheville (11/17/09) Scored 105 Points: 106 vs. Arkansas (1/15/19) Scored 100 Points: 102 vs. Saint Joseph's (12/21/20)

Allowed 100 Points: 107 at Kentucky (1/15/22)

- Scored 60 Points in a Half: 62 (2nd half) vs. East Carolina (11/20/09)
- **Did Not Score 20+ Points in a Half:** 19 (1st half) vs. Ole Miss (1/5/22)
- Grabbed 55 Rebounds: 58 vs. UT Martin (11/18/08) Grabbed 50 Rebounds: 56 vs. Eastern Kentucky (12/7/22)
- Made 40 Field Goals: 42 (42-72) vs. Tennessee Tech (12/18/20)
- Attempted 90 Field Goals: 91 (38-91) vs. LSU (2/10/90) Attempted 80 Field Goals: 80 (29-80) vs. Purdue (11/22/17) Attempted 70 Field Goals: 71 (19-71) vs. Texas Tech (12/7/21)
- **Made 15 3-pointers:** 17 (17-40) vs. UT Martin (11/9/21) **Made 10 3-pointers:** 12 (12-32) at LSU (1/21/23)
- **Attempted 35 3-pointers:** 37 (10-37) vs. Colorado (11/13/22)
- Attempted 30 3-pointers: 32 (12-32) at LSU (1/21/23)
- Made 45 Free Throws: 45 (45-60) vs. George Washington (12/28/00)
- Made 40 Free Throws: 45 (45-60) vs. George Washington (12/28/00)
- **Did Not Miss a Free Throw:** 3-3 vs. Mississippi State (1/3/23)
- **Attempted 55 Free Throws:** 60 (45-60) vs. George Washington (12/28/00)

Had 30 Assists: 30 vs. Tusculum (1/4/14) Had 25 Assists: 28 vs. Mississippi State (1/3/23) Had 20 Steals: 21 vs. North Carolina A&T (12/23/09) Had 15 Steals: 17 vs. Tennessee Tech (11/7/22) Had 12 Blocks: 12 vs. Tennessee Tech (12/29/18)

- **Never trailed in a game:** vs. South Carolina (1/7/23)
- Faced a 25-Point Deficit: Final score at Kentucky (1/15/22); lost 107-79
- Faced a 20-Point Deficit: Final score at Kentucky (1/15/22); lost 107-79
- Faced a 15-Point Deficit: Trailed 51-35 in the second half at Texas (1/29/22); lost 52-51
- Overcame a 20-Point Deficit To Win: Trailed 13-34 in first half, won 84-77 vs. Kentucky (2/2/16)
- Overcame a 15-Point Deficit To Win: Trailed 48-31 in second half at Kentucky (3/2/20); won 81-73
- Overcame a 10-Point Deficit To Win: Trailed 27-17 in first half at Ole Miss (12/28/22); won 63-59
- Overcame a 15-Point Halftime Deficit To Win: Trailed 35-50 at halftime, won 111-105 in overtime vs. Texas (12/23/06)
- Overcame a 10-Point Halftime Deficit To Win: Trailed 42-31 at halftime, won 81-73 at Kentucky (3/3/20)
- **Did Not Make A 3-Pointer:** 0 (0-8) vs. Duke (11/21/11) Active 3-point streak: 385 games
- **Played a Half Without a Committing a Turnover:** Second half vs. George Washington (11/27/15)
- Had Six Players Score In Double Figures in Same Game: Olivier Nkamhoua (20), Julian Phillips (18), Jahmai Mashack (13), Uros Plavsic (12), Tyreke Key (11) and Zakai Zeigler (10) vs. Alcorn State (12/4/22)
- Had Seven Players Score In Double Figures in Same Game: Vincent Yarbrough (18), Charles Hathaway (12), Harris Walker (12), Marcus Haislip (12), Isiah Victor (11), Tony Harris (11), Terrence Woods (11) vs. ETSU (11/19/00)
- Had Two Players Record Double-Doubles in Same Game: Jordan Bowden (13 pts, 12 rebs) and Lamonté Turner (17 pts, 12 assts) vs. Chattanooga (11/25/19)
- Tennessee Did Not Have A Player Score in Double Figures: vs. Wisconsin (12/28/19)
- Opponent Did Not Have A Player Score in Double Figures: vs. McNeese State (11/30/22)
- Had Three Players Score 20+ Points in Same Game: Jordan McRae (21), Josh Richardson (20) and Jarnell Stokes (20) vs. Virginia (12/30/13)
- Had Two Players Score 25+ Points in Same Game: Armani Moore (29) and Kevin Punter Jr. (26) vs. Army West Point (11/24/15)
- **Tennessee Player was Called for a Technical Foul:** Uros Playsic at Arizona (12/17/22)
- Tennessee Player was Ejected: Yemi Makanjuola (type-2 flagrant foul) at Vanderbilt (1/24/12)
- Tennessee Head Coach was Called for a Technical Foul: Rick Barnes vs. Alabama (1/2/21)
- **Tennessee Head Coach was Ejected:** Bruce Pearl vs. College of Charleston (12/31/10)
- **Opposing Player was Ejected:** Omar Payne of Florida (3/12/21)
- **Opposing Head Coach was Ejected:** Mark Fox of Georgia (2/4/12)

## **RECORD & RESULTS**

Record:	Overall	Home	Away	Neutral
All Games	18-3	10-1	4-1	4-1
Conference	7-1	3-1	4-0	0-0
Non-Conference	11-2	7-0	0-1	4-1

Date	Time	Opponent	Score	Attendance	Hig	gh Points	High Rebounds	High Assists
Oct. 28	9 p.m.	vs. #2 Gonzaga   Exh. (PPV.COM)	W, 99-80	2,738	26	Tyreke Key	14 Olivier Nkamhoua	8 Zakai Zeigler
Nov. 7	7 p.m.	Tennessee Tech (SEC Network+)	W, 75-43	17,957	17	Tyreke Key	8 Santiago Vescovi	5 Santiago Vescovi
								5 Zakai Zeigler
Nov. 13	2 p.m.	vs. Colorado (ESPN)	L, 78-66	12,482	15	Josiah-Jordan James	10 Olivier Nkamhoua	4 Zakai Zeigler
						Tyreke Key		
Nov. 16	7 p.m.	Florida Gulf Coast (SEC Network+)	W, 81-50	16,524		Josiah-Jordan James	6 Josiah-Jordan James	3 Santiago Vescovi
					18	Olivier Nkamhoua	6 Santiago Vescovi	
							6 Zakai Zeigler	
Nov. 23	7:30 p.m.	1-vs. Butler (ESPN2)	W, 71-45	890	13	Santiago Vescovi	6 Julian Phillips	5 Zakai Zeigler
							6 Uros Plavsic	
Nov. 24	1:30 p.m.	1-vs. USC (ESPN2)	W, 73-66			Julian Phillips	9 Jonas Aidoo	5 Santiago Vescovi
Nov. 25	7:30 p.m.	1-vs. #3 Kansas (ESPN)	W, 64-50	2,018		Santiago Vescovi	9 Jonas Aidoo	3 Zakai Zeigler
Nov. 30	7:15 p.m.	McNeese State (SEC Network)	W, 76-40	15,927	16	Santiago Vescovi	6 Jonas Aidoo	4 Julian Phillips
							6 Olivier Nkamhoua	
Dec. 4	6 p.m.	Alcorn State (SEC Network+)	W, 94-40	16,481	20	Olivier Nkamhoua	7 Jonas Aidoo	6 Olivier Nkamhoua
							7 Jahmai Mashack	
Dec. 7	7 p.m.	Eastern Kentucky (SEC Network)	W, 84-49	15,746		Tyreke Key	10 Julian Phillips	5 Zakai Zeigler
Dec. 11	4:30 p.m.	2-vs. #13 Maryland (FOX Sports 1)	W, 56-53	8,028	12	Zakai Zeigler	10 Julian Phillips	3 Olivier Nkamhoua
								3 Santiago Vescovi
								3 Zakai Zeigler
Dec. 17	10:30 p.m.	at #9 Arizona (ESPN2)	L, 75-70	14,688	21	Zakai Zeigler	6 Uros Plavsic	5 Olivier Nkamhoua
							6 Zakai Zeigler	5 Santiago Vescovi
Dec. 21	6 p.m.	Austin Peay (SEC Network+)	W, 86-44	18,120	20	Olivier Nkamhoua	11 Tobe Awaka	5 Tyreke Key
								5 Jahmai Mashack
								5 Olivier Nkamhoua
								5 Santiago Vescovi
Dec. 28	5 p.m.	at Ole Miss* (SEC Network)	W, 63-59	7,013	22	Santiago Vescovi	13 Jonas Aidoo	3 Jahmai Mashack
Jan. 3	7 p.m.	Mississippi State* (ESPNU)	W, 87-53	16,697	14	Santiago Vescovi	7 Julian Phillips	10 Zakai Zeigler
Jan. 7	3:30 p.m.	at South Carolina* (SEC Network)	W, 85-42	10,704	21	Olivier Nkamhoua	10 Olivier Nkamhoua	8 Zakai Zeigler
Jan. 10	9 p.m.	Vanderbilt* (SEC Network)	W, 77-68	16,255	15	Julian Phillips	6 Julian Phillips	9 Zakai Zeigler
					15	Santiago Vescovi	6 Uros Plavsic	
							6 Santiago Vescovi	
Jan. 14	Noon	Kentucky* (ESPN)	L, 63-56	21,678	19	Uros Plavsic	5 Josiah-Jordan James	7 Zakai Zeigler
Jan. 17	7 p.m.	at Mississippi State* (ESPN2)	W, 70-59	8,797	24	Zakai Zeigler	11 Julian Phillips	4 Zakai Zeigler
Jan. 21	4 p.m.	at LSU* (ESPN)	W, 77-59	10,462	22	Josiah-Jordan James	7 Jonas Aidoo	10 Zakai Zeigler
							7 Josiah-Jordan James	
Jan. 25	7 p.m.	Georgia* (SEC Network)	W, 70-41	19,802	11	Zakai Zeigler	7 Josiah-Jordan James 7 Santiago Vescovi	7 Zakai Zeigler
Jan. 28	6 p.m.	3-#10 Texas* (ESPN)	W, 82-71	21,678	27	Olivier Nkamhoua	8 Olivier Nkamhoua	10 Zakai Zeigler
Julii. 20	о р.п.	3 #10 Texas (ESTN)	W, 02 71	21,070	21	Olivici (Mallilloda	8 Santiago Vescovi	To Zukul Zeigiei
Feb. 1	7 p.m.	at Florida* (ESPN2)					3 34111490 1636011	
Feb. 4	2 p.m.	#25 Auburn* (ESPN)						
Feb. 8	7 p.m.	at Vanderbilt* (SEC Network)						
Feb. 11	6 p.m.	Missouri* (SEC Network)						
Feb. 15	7 p.m.	Alabama* (ESPN2/ESPNU)						
Feb. 18	1 p.m.	at Kentucky* (CBS)						
Feb. 21	7 p.m.	at Texas A&M* (TBD)						
Feb. 25	6 p.m.	South Carolina* (SEC Network)						
Feb. 28	9 p.m.	Arkansas* (TBD)						
March 4	TBD	at Auburn* (TBD)						
March 8-12	Z	4-SEC Tournament						

<sup>1-</sup>Battle 4 Atlantis (Paradise Island, Bahamas)
2-Hall of Fame Invitational (New York, N.Y., Barclays Center)
3-SEC/Big 12 Challenge
4-SEC Tournament (Nashville, Tenn.)
\*-Southeastern Conference Game
Rankings listed are Associated Press; All Times Eastern

## TENNESSEE BASKETBALL

# **GAME-BY-GAME COMPARISON**

									Rebounds								Pts. at
	Date	Result	FG-A	Pct	3FG-A		FT-A	Pct	O-D-Total	PF	Pts	Α	TO	Blk	Stl	Min	Half
vs. #2 Gonzaga			29-67	.433	7-24	.292	15-26	.577	12-23-35	19	80	17	8	3	9	200	54
#11 Tennessee	Oct. 28	W, 99-80	36-63	.571	13-28	.464	14-21	.667	7-33-40	24	99	28	11	6	5	200	50
Tennessee Tech			13-40	.325	5-17	.294	12-19	.632	6-22-28	10	43	5	22	0	8	200	16
at #11 Tennessee	Nov. 7	W, 75-43	26-65	.400	14-44	.318	9-9	1.000	16-21-37	11	75	21	15	4	17	200	27
vs. Colorado			27-62	.435	8-26	.308	16-21	.762	11-36-47	21	78	12	19	6	12	200	32
#11 Tennessee	Nov. 13	L, 78-66	16-63	.254	10-37	.270	24-30		12-26-38	21	66	13	15	5	11	200	34
Florida Gulf Coast			14-46	.304	5-24	.208	17-22	.773	8-19-27	26	50	8	17	3	5	200	20
at #22 Tennessee	Nov. 16	W, 81-50	24-49	.490	8-19	.421	25-37	.676	13-28-41	23	81	16	11	2	9	200	37
vs. Butler			15-47	.319	5-23	.217	10-15	.667	9-20-29	20	45	7	23	5	10	200	23
#22 Tennessee	Nov. 23	W, 71-45	26-54	.481	5-15	.333	14-21	.667	11-26-37	15	71	16	16	5	13	200	28
vs. USC	NI: 04	W 77 CC OT	27-60	.450	5-15	.333	7-8	.875	9-28-37	23	66	11	20	8	7	200	34
#22 Tennessee	Nov. 24	W, 73-66 OT		.375	3-18	.167	22-26	.846	14-24-38	10	73	14	11	2	12	200	37
vs. #3 Kansas	Na. 25	\\\ C4 F0	17-53	.321	5-21	.238	11-17	.647	10-17-27	14	50	11	16	1	11	200	25
#22 Tennessee	Nov. 25	W, 64-50	22-53 16-56	.415	12-27	.444	8-10 6-11	.800	15-30-45 18-20-38	16 29	64 40	13 4	24 24	4	10 8	200	33 14
McNeese State	Nov. 70	W 76 40			2-17	.118		.545							10		30
at #13 Tennessee Alcorn State	Nov. 30	W, 76-40	23-54 13-48	.426 .271	11-29 1-16	.063	19-34 13-16	.559 .813	17-23-40 8-15-23	12 20	76 40	21	11 22	8	7	200	22
at #13 Tennessee	Dec. 4	W, 94-40	33-63	.524	8-24	.333	20-24		17-27-44	16	94	27	11	5	13	200	49
Eastern Kentucky	Dec. 4	VV, 94-40	15-68	.221	6-35	.333	13-18	.722	18-22-40	30	49	6	16	3	9	200	21
at #7 Tennessee	Dec. 7	W, 84-49	24-60	.400	5-21	.238	31-41	.756	20-36-56	30 16	84	15	16	8	9 11	200	32
vs. #13 Maryland	Dec. /	VV, 04-49	17-52	.327	2-24	.083	17-22	.773	8-32-40	20	53	9	12	5	3	200	17
#7 Tennessee	Dec. 11	W, 56-53	19-66	.288	7-21	.333	11-21	.524	21-27-48	21	56	12	11	3	6	200	34
at #9 Arizona	Dec. II	vv, 30-33	23-54	.426	5-24	.208	24-27	.889	10-28-38	15	75	15	15	3	4	200	35
#6 Tennessee	Dec. 17	L, 75-70	27-63	.429	8-27	.296	8-10	.800	9-21-30	24	70	14	12	1	8	200	35
Austin Peay	DCC. 17	L, 73 70	14-55	.255	5-26	.192	11-14	.786	11-15-26	16	44	10	15	2	6	200	22
at #8 Tennessee	Dec. 21	W, 86-44	36-64		8-18	.444	6-12	.500	17-30-47	12	86	27	13	3	11	200	52
at Ole Miss	DCC. ZI	VV, 00 44	19-51	.373	8-25	.320	13-18	.722	7-21-28	21	59	7	15	4	4	200	34
#7 Tennessee	Dec. 28	W. 63-59	21-49	.429	3-15	.200	18-26	.692	11-27-38	16	63	13	14	4	8	200	28
Mississippi State	DCC: 20	11, 05 55	21-53	.396	4-18	.222	7-17	.412	10-9-19	10	53	12	12	1	8	200	22
at #8 Tennessee	Jan. 3	W, 87-53	36-52	.692	12-21	.571	3-3	1.000	7-27-34	18	87	28	15	5	7	200	46
at South Carolina	000	, 0, 00	12-48	.250	4-26	.154	14-15	.933	7-14-21	11	42	5	18	5	13	200	21
#8 Tennessee	Jan. 7	W, 85-42	35-68	.515	10-22	.455	5-7	.714	18-30-48	18	85	19	14	3	13	200	43
Vanderbilt		,	22-58	.379	6-27	.222	18-20	.900	12-18-30	15	68	7	8	4	7	200	39
at #5 Tennessee	Jan. 10	W, 77-68	28-58	.483	7-21	.333	14-15	.933	12-24-36	15	77	20	11	5	4	200	37
Kentucky			18-51	.353	5-16	.313	22-25	.880	13-30-43	18	63	14	19	1	6	200	33
at #5 Tennessee	Jan. 14	L, 63-56	23-57	.404	3-21	.143	7-10	.700	4-19-23	24	56	17	11	3	7	200	26
at Mississippi State			19-57	.333	7-26	.269	14-22	.636	14-17-31	17	59	9	10	3	10	200	23
#9 Tennessee	Jan. 17	W, 70-59	23-51	.451	10-24	.417	14-15	.933	11-28-39	18	70	10	17	9	4	200	23
at LSU			21-44	.477	4-16	.250	10-17	.588	7-22-29	16	56	8	19	0	2	200	22
#9 Tennessee	Jan. 21	W, 77-59	29-65	.446	12-32	.375	7-8	.875	14-20-34	17	77	15	8	4	8	200	39
Georgia			16-55	.291	4-22	.182	5-12	.417	11-28-39	16	41	6	20	2	5	200	22
at #4 Tennessee	Jan. 25	W, 70-41	26-62	.419	6-21	.286	12-19	.632	10-33-43	14	70	19	9	3	12	200	35
#10 Texas			26-59	.441	7-24	.292	12-17	.706	8-15-23	22	71	17	9	1	6	200	28
at #4 Tennessee	Jan. 28	W, 82-71	30-54	.556	6-19	.316	16-23	.696	11-27-38	16	82	19	10	1	4	200	40
at Florida																	
#2 Tennessee	Feb. 1																
#25 Auburn																	
at #2 Tennessee	Feb. 4																
at Vanderbilt	F 1 0																
Tennessee	Feb. 8																
Missouri	F=k 11																
at Tennessee	Feb. 11																
Alabama at Tennessee	Fob 1E																
at Kentucky	Feb. 15																
•	Feb. 18																
Tennessee at Texas A&M	ren. 10																
	Ech 21																
Tennessee South Carolina	Feb. 21																
at Tennessee	Feb. 25																
Arkansas	I EN. ZJ																
at Tennessee	Feb. 28																
at Auburn	1 CD. 20																
Tennessee	March 4																
Termicosco	Flui CH 4																

Rankings listed are Associated Press

# **GAME-BY-GAME POINTS, REBOUNDS & ASSISTS**

	Jonas Aidoo	Tobe Awaka	B.J. Edwards	Kent Gilbert	Josiah-J. James	Tyreke Key	Jahmai Mashack	Olivier Nkamhoua	Julian Phillips	Uroš Plavšić	Santiago Vescovi	Zakai Zeigler
#2 Gonzaga (Exh.)	9-2-3	4-3-0	0-1-0	DNP	INJ	26-4-2	2-2-1	11-14-2	12-2-1	13-3-4	9-2-7	13-4-8
Tennessee Tech	3-2-0	0-3-0	5-0-0	0-0-0	8-4-1	17-4-1	5-2-3	6-2-3	8-6-3	2-2-0	9-8-5	12-2-5
vs. Colorado	2-1-0	0-0-0	DNP	DNP	15-8-2	15-6-2	2-5-0	4-10-2	5-1-0	0-0-0	11-3-3	12-2-4
Florida Gulf Coast	0-3-2	4-5-1	0-0-0	DNP	18-6-2	6-3-1	10-4-2	18-1-2	11-5-2	INJ	8-6-3	6-6-1
vs. Butler	4-3-0	0-0-0	2-2-0	DNP	INJ	9-2-2	6-1-1	9-1-3	11-6-2	7-6-0	13-3-3	10-4-5
vs. USC	6-9-1	DNP	DNP	DNP	INJ	8-1-0	7-1-1	12-6-1	25-8-2	2-3-1	7-4-5	6-3-3
vs. #3 Kansas	5-9-1	DNP	DNP	DNP	INJ	10-1-2	2-2-1	7-7-1	4-6-1	2-6-2	20-6-2	14-3-3
McNeese State	7-6-1	2-3-0	4-2-1	0-0-0	INJ	10-3-2	4-3-3	11-6-1	12-5-4	4-5-3	16-5-3	6-0-3
Alcorn State	6-7-1	2-5-1	0-1-3	0-1-0	2-2-3	11-1-2	13-7-2	20-4-6	18-4-3	12-4-2	INJ	10-3-4
Eastern Kentucky	6-4-1	0-4-0	0-0-0	DNP	1-4-0	17-3-2	8-5-1	10-8-1	16-10-2	13-7-3	INJ	13-6-5
vs. #13 Maryland	ILL	7-8-1	DNP	DNP	INJ	9-3-0	5-1-0	8-9-3	6-10-1	2-5-1	7-7-3	12-3-3
at #9 Arizona	2-4-1	4-2-0	DNP	DNP	INJ	8-3-1	2-0-0	16-4-5	2-1-1	6-6-0	9-2-5	21-6-1
Austin Peay	10-9-0	6-11-1	0-1-0	0-1-0	INJ	8-3-5	5-5-5	20-5-5	9-5-0	6-3-3	18-2-5	4-1-3
at Ole Miss	8-13-2	4-2-1	DNP	DNP	INJ	3-3-1	1-3-3	8-1-2	4-6-0	0-3-0	22-1-1	13-1-3
Mississippi State	2-5-4	9-6-0	DNP	DNP	8-0-4	6-3-2	4-2-2	10-0-2	11-7-1	10-3-1	14-3-2	11-4-10
at South Carolina	15-3-1	5-6-1	0-1-0	DNP	12-3-2	3-4-2	0-3-0	21-10-0	8-1-1	6-8-0	12-4-4	3-3-8
Vanderbilt	8-2-1	0-0-0	DNP	DNP	7-1-0	8-2-2	0-2-0	6-5-2	15-6-3	11-6-0	15-6-3	7-4-9
Kentucky	0-4-1	2-1-0	DNP	DNP	5-5-4	7-1-2	0-1-0	2-2-1	2-3-0	19-3-1	13-1-1	6-0-7
at Mississippi State	2-4-0	4-1-0	DNP	DNP	13-4-2	ILL	0-1-1	7-9-1	18-11-2	2-2-0	INJ	24-6-4
at LSU	8-7-0	4-0-0	DNP	ILL	22-7-1	10-7-0	3-2-0	2-3-0	10-4-1	ILL	6-2-3	12-2-10
Georgia	6-6-0	10-3-0	0-0-0	DNP	6-7-0	5-2-0	4-2-0	8-6-0	5-1-6	7-6-2	8-7-4	11-2-7
#10 Texas	0-0-2	2-2-0	DNP	DNP	14-7-2	1-1-0	0-1-0	27-8-3	4-2-1	0-3-0	12-8-1	22-3-10

at Florida

#25 Auburn

at Vanderbilt

Missouri Alabama

at Kentucky

at Texas A&M

South Carolina

Arkansas

at Auburn

Rankings listed are Associated Press

		ARTERS				1			_		_
OPPONENT	1	2	3	4	5	OPPONENT	1	2	3	4	5
#2 Gonzaga   Exh.	Zeigler	Vescovi	Phillips	Nkamhoua	Plavsic	Georgia	Zeigler	Vescovi	Phillips	James	Nkamhoua
Tennessee Tech	Zeigler	Vescovi	Phillips	Nkamhoua	Plavsic	#10 Texas	Zeigler	Vescovi	Phillips	James	Nkamhoua
vs. Colorado	Zeigler	Vescovi	Phillips	Nkamhoua	Plavsic	at Florida					
Florida Gulf Coast	Key	Vescovi	Phillips	James	Nkamhoua	#25 Auburn					
vs. Butler	Key	Vescovi	Phillips	Nkamhoua	Plavsic	at Vanderbilt					
vs. USC	Key	Vescovi	Phillips	Nkamhoua	Plavsic	Missouri					
vs. #3 Kansas	Key	Vescovi	Phillips	Nkamhoua	Plavsic	Alabama					
McNeese State	Key	Vescovi	Phillips	Nkamhoua	Plavsic	at Kentucky					
Alcorn State	Key	Mashack	Phillips	Nkamhoua	Plavsic	at Texas A&M					
Eastern Kentucky	Key	Mashack	Phillips	Nkamhoua	Plavsic	South Carolina					
vs. #13 Maryland	Key	Vescovi	Phillips	Nkamhoua	Plavsic	Arkansas					
at #9 Arizona	Key	Vescovi	Phillips	Nkamhoua	Plavsic	at Auburn					
Austin Peay	Key	Vescovi	Phillips	Nkamhoua	Plavsic						
at Ole Miss	Key	Vescovi	Phillips	Nkamhoua	Plavsic						
Mississippi State	Key	Vescovi	Phillips	Nkamhoua	Plavsic						
at South Carolina	Key	Vescovi	Phillips	Nkamhoua	Plavsic						
Vanderbilt	Key	Vescovi	Phillips	Nkamhoua	Plavsic						
Kentucky	Key	Vescovi	Phillips	Nkamhoua	Plavsic						
at Mississippi State	Zeigler	James	Phillips	Nkamhoua	Plavsic						
at LSU	Zeigler	Vescovi	Phillips	James	Nkamhoua						

## TENNESSEE BASKETBALL

# HIGHS & LOWS

Individual Category	Tennessee	Opponent
Points	27 by Olivier Nkamhoua vs. Texas (1/28/23)	23 by KJ Simpson, Colorado (11/13/22)
Points (Half)	16 by Zakai Zeigler (2nd Half) at Mississippi State (1/17/23)	15 by KJ Simpson, Colorado (2nd) and by Boogie Ellis, USC (1st)
Field Goals Made	12 by Olivier Nkamhoua vs. Texas (1/28/23)	8 by Sir'Jabari Rice, Texas (1/28/23)
Field Goals Attempted	16 by S. Vescovi vs. Kansas (11/25/22) and J. James at LSU (1/21/23)	18 by Jahmir Young, Maryland (12/11/22)
Field Goal Percentage (min. 5 made)	1.000 (10-10) by Olivier Nkamhoua at South Carolina (1/7/23)	.833 (5-6) by Trae Hannibal, LSU (12/21/23)
3-Pointers Made	5 by Santiago Vescovi vs. Kansas (11/25/22) and vs. Austin Peay (12/21/22)	4 by three opposing players
3-Pointers Attempted	14 by Santiago Vescovi vs. Kansas (11/25/22)	9 by five players, last by Sir'Jabari Rice, Texas (1/28/23)
3-Point Percentage (min. 2 made)	1.000 (5-5) by Santiago Vescovi vs. Austin Peay (12/21/22)	1.000 (4-4) by Jaemyn Brakefield, Ole Miss (12/28/22)
Free Throws Made	10 by Julian Phillips vs. USC (11/24/22)	10 by Liam Robbins, Vanderbilt (1/10/23)
Free Throws Attempted	12 by Olivier Nkamhoua vs. FGCU and Julian Phillips (2x)	12 by Liam Robbins, Vanderbilt (1/10/23)
	• • • • • • • • • • • • • • • • • • • •	
Free Throw Percentage (min. 3 made)	1.000 (7-7), by multiple Vols, last by Tyreke Key vs. EKU (12/7/22)	1.000 (9-9) by Pelle Larsson, Arizona (12/17/22)
Offensive Rebounds	6 by Jonas Aidoo at Ole Miss (12/28/22)	8 by Tolu Smith, Mississippi State (1/17/23)
Defensive Rebounds	8 by Olivier Nkamhoua at Mississippi State (1/17/23)	9 by KJ Simpson, Colorado (11/13/22) and O. Tshiebwe, UK (1/14/23)
Total Rebounds	13 by Jonas Aidoo at Ole Miss (12/28/22)	13 by Oscar Tshiebwe, Kentucky (1/14/23)
Assists	10 by Zakai Zeigler three times, last vs. Texas (1/28/23)	7 by Jahmir Young, Maryland (12/11/22)
Blocks	5 by Jonas Aidoo vs. McNeese State (11/30/22)	4 by Joshua Morgan, USC (11/24/22)
Steals	5 by S. Vescovi, twice, and Z. Zeigler vs. Alcorn State (12/4/22)	4 by Jayden Taylor, Butler (11/23/22)
Minutes Played	40:00 by Zakai Zeigler at Mississippi State (1/17/23)	43:20 by Drew Peterson, USC (11/24/22)
	_	
Team Category	Tennessee	Opponent
Points	94 vs. Alcorn State (12/4/22)	78 by Colorado (11/13/22)
Low	56 vs. Maryland (12/11/22) and vs. Kentucky (1/14/23)	40 by McNeese State (11/30/22) and Alcorn State (12/4/22)
Points (Half)	52 (2nd Half) vs. EKU (12/7/22) and (1st Half) vs. Austin Peay (12/21/22)	
Low Field Goals Made	22 (2nd Half) vs. Maryland (12/11/22) 36 vs. Austin Peay (12/21/22) and vs. Mississippi State (1/3/23)	14 (1st Half) by McNeese State (11/30/22) 28 by Vanderbilt (1/10/23)
Low	16 vs. Colorado (11/13/22)	12 by South Carolina (1/7/23)
Field Goals Attempted	68 at South Carolina (1/7/23)	68 by Eastern Kentucky (12/7/22)
Low	49 vs. Florida Gulf Coast (11/16/22) and at Ole Miss (12/28/22)	40 by Tennessee Tech (11/7/22)
Field Goal Percentage	.692 (36-52) vs. vs. Mississippi State (1/3/23)	.477 (21-44) by LSU (1/21/23)
Low	.254 (16-63) vs. Colorado (11/13/22)	.221 (15-68) by by Eastern Kentucky (12/7/22)
3-Pointers Made	14 vs. Tennessee Tech (11/7/22)	8 by Colorado (11/13/22) and by Ole Miss (12/28/22)
Low	3 vs. USC (11/24/22), at Ole Miss (12/28/22) and vs. Kentucky (1/14/23)	1 by Alcorn State (12/4/22)
3-Pointers Attempted	44 vs. Tennessee Tech (11/7/22)	35 by Eastern Kentucky (12/7/22)
Low	15 vs. Butler (11/23/22) and at Ole Miss (12/28/22)	15 by USC (11/24/22)
3-Point Percentage	.571 (12-21) vs. Mississippi State (1/3/23)	.333 (5-15) by USC (11/24/22)
Low	.143 (3-21) vs. Kentucky (1/14/23)	.063 (1-16) by Alcorn State (12/4/22)
Free Throws Made	31 vs. Eastern Kentucky (12/7/22)	24 by Arizona (12/17/22)
Low	3 vs. Mississippi State (1/3/23)	5 by Georgia (1/25/23)
Free Throws Attempted	41 vs. Eastern Kentucky (12/7/22)	27 by Arizona (12/17/22)
Low Free Throw Percentage	3 vs. Mississippi State (1/3/23) 1.000 (9-9) vs. Tennessee Tech (11/7/22)	8 by USC (11/24/22) .933 (14-15) by South Carolina (1/7/23)
Low	.500 (6-12) vs. Austin Peay (12/21/22)	.412 (7-17) by Mississippi State (1/3/23)
Personal Fouls	24 at Arizona (12/17/22) and vs. Kentucky (1/14/23)	30 by Eastern Kentucky (12/7/22)
Low	10 vs. USC (11/24/22)	10 by Tennessee Tech (11/7/22) and by Mississippi State (1/3/23)
Total Rebounds	56 vs. Eastern Kentucky (12/7/22)	47 by Colorado (11/13/22)
Low	23 vs. Kentucky (1/14/23)	19 by Mississippi State (1/3/23)
Offensive Rebounds	21 vs. Maryland (12/11/22)	18 by McNeese State (11/30/22) and by Eastern Kentucky (12/7/22)
Low	4 vs. Kentucky (1/14/23)	6 by Tennessee Tech (11/7/22)
Assists	28 vs. Mississippi State (1/3/23)	15 by Eastern Kentucky (12/7/22) and by Arizona (12/17/22)
Low	12 vs. Maryland (12/11/22)	3 by Alcorn State (12/4/22)
Turnovers	24 vs. Kansas (11/25/22)	24 by McNeese State (11/30/22)
Low	8 at LSU (1/21/23)	8 by Vanderbilt (1/10/23)
Blocks	9 at Mississippi State (1/17/23)	8 by USC (11/24/22)
Low	1 at Arizona (12/17/22) and vs. Texas (1/28/23)	0 by Tennessee Tech (11/7/22) and by LSU (1/21/23)
Steals	17 vs. Tennessee Tech (11/7/22)	12 by Colorado (11/13/22)
Low	4 three times, last vs. Texas (1/28/23)	2 by LSU (1/21/23)
Dunks	7 vs. Alcorn State (12/4/22)	Not tracked
Low	0 2x	

## **SUPERLATIVES**

iames	Totals	Average
11	196,865	17,897
5	53,664	10,733
5	23,850	4,770
21	272,379	12,970
	11 5 5	11 196,865 5 53,664 5 23,850

TENNESSEE'S RECORD WHEN
Leading at halftime
Leading with 10:00 remaining
Leading with 5:00 remaining
In Overtime1-0
Tennessee out-rebounds opponent
Tennessee commits more turnovers5-0 Opponent commits more turnovers12-3 Same amount of turnovers1-0
Tennessee shoots 50 percent or better5-0 Opponent shoots 50 percent or better0-0
Tennessee shoots less than 50 percent13-3 Opponent shoots less than 50 percent18-3
Tennessee shoots better than opponent
Tennessee has more free-throw attempts9-1 Opponent has more free-throw attempts9-2 Same amount of free-throw attempts0-0
Tennessee bench outscores opponent bench14-1 Opponent bench outscores Tennessee bench4-2 Benches score the same0-0
Tennessee scores less than 50       .0-0         Tennessee scores between 50-59       .1-1         Tennessee scores between 60-69       .2-1         Tennessee scores between 70-79       .8-1         Tennessee scores between 80-89       .6-0         Tennessee scores between 90-99       .1-0         Tennessee scores 100 or more       .0-0
Opponent scores less than 50
In November       6-1         In December       5-1         In January       7-1         In February       0-0         In March       0-0
On Monday       1-0         On Tuesday       3-0         On Wednesday       7-0         On Thursday       1-0         On Friday       1-0         On Saturday       3-2         On Sunday       2-1

_	Lineups	(listed i	n order of p	oositions	5, 1-5)									
W-L	., .,				. ·									
10-2	3,	,	hillips, Nka											
3-0			i, Phillips, .											
2-0			Phillips, Nk											
1-1			i, Phillips, N		,									
1-0			hillips, Jam											
1-0	Zeigler, .	James,	Phillips, N	kamhou	a, Plavs	sic								
Margin of	f Victory/I	Defeat 3	4 5	6	7 8	,	9	10	11-15	16-	10	20-24	25+	
Wins		1	1 -	-	1 -		1	-	3	10-	19	1	9	
Losses		-	- 1	_	1 -		-	_	1	_		-	-	
					į									
	t Half Point			(40 /04 /				st Secor					(40 /7/00	
Tennessee			Austin Peay		22)			nnessee	52			rn Kentucky	/ (12/ //22	2)
Opponent	ts 39	Van	derbilt (1/1	0/23)			Ор	ponents	46	Cold	orado	(11/13/22)		
Eowast Ei	rst Half Po	inte					Eo	west Sec	ond Ua	If Doints				
Tennessee			1ississippi S	tato (1/	17/27)			mest set inessee				and (12/11/2	)))	
			leese State					ponents				n State (12/		
Opponent	15 14	MICI	veese state	(11/30/	ZZ)		Οþ	ponents	10	VS. F	AICOIT	ii State (IZ/	4/22)	
Largest H	alftime Le	ad					Lai	rgest Ma	rgin of	Victorv				
Tennessee			Austin Peay	ı (12/21/	22)			nessee	-	-	Alcori	n State (12/	4/22)	
Opponent			tucky (1/14		-/			ponents				(11/13/22)	,,	
					Car 2									•
Tennessee	s Controll	<b>ea</b> 12	Points Le					o <b>cks Lead</b> nas Aido				<b>uble-Double</b> kai Zeigler	s Sea Ca 3	ar 3
Opponent		9	Olivier N			9		ias Aldoi vier Nkai			1	ian Phillips	-	2
Opportent	.ა	J	Zakai Zei			8		vier inkai ian Philli		9 22 7 7		vier Nkamh	_	3
How Score	ed First Po	inte	Josiah Ja	_	3 10	-		s Plavsio		4 6		vier inkairiir siah James		3 4
3-Pointer	eu riist Pu	5	Tyreke K			3		kai Zeigle		3 3	1	eke Key		2
Lay-up		5	Julian Ph	-		2		oe Awak		1 1	l i yi	eke Key		_
Jump Sho	t	4	Uros Play			2		lin Coyne		i i	Ch	arges Draw	n Sea C	:a
Hook/Ove			0103110	7510	' 2			siah Jam		1 25		eke Kev		7
Free Throv		2	Reb. Lea	der*	Sea Ca	r		eke Key		1 1	1 -	siah James		16
Dunk	••	1	Julian Ph			6	-	ntiago Ve		- 2	1	ian Phillips		5
Tip-in		i	Jonas Ai			5		ımai Mas		- 1		kai Zeigler		10
			Santiago			- 1	Jui					ntiago Vesc		16
Scored UT	Γ's First Po	ints	Josiah Ja		4 28		10+	Points	Se	a Car		vier Nkamho		10
Julian Phil		5	Olivier N			- 1		kai Zeigle			"		'	_
Josiah Jan	•	4	Uros Play		3 12	-		ntiago Ve			Flo	or Burns		
Tyreke Key		4	Zakai Zei			2		vier Nkar			1 -	ving Efforts)	Sea Ca	ar
Uros Plavs		3	Jonas Ai			1		ian Philli			1 '	eke Key		11
Olivier Nk		2	Tobe Aw		1	1		eke Key		7 87		ian Phillips		10
Santiago \	Vescovi	2	Jahmai N	1ashack	1	1		iah Jam		6 43		ntiago Vesc		19
Zakai Zeig	ler	1					Urc	s Plavsio	С .	5 9	Zak	kai Zeigler	8 1	19
			Assists L		Sea Ca	r		nmai Mas		2 2		nas Aidoo		7
First Off U			Zakai Zei	5	14 19			nas Aido		2 2	1	nmai Masha		7
Jonas Aid		15	Santiago			-	Tob	oe Awak	a	1 1	1 -	vier Nkamho		
Tyreke Key		5	Olivier N			4				_		oe Awaka		3
Josiah Jan		4	Jahmai N			2		+ Points		a Car		siah James		31
Zakai Zeig		4	Tyreke K			1		vier Nkai				. Edwards	-	1
Jahmai Ma		2	Julian Ph			1		kai Zeigle		3 3		os Plavsic	1	7
Tobe Awa		1	Josiah Ja	imes	- 16	0		ntiago Ve			Ker	nt Gilbert	-	1
Uros Plavs		. 1	Steals Le		Son C-	,		siah Jam ian Philli		1 3 1 1	E	e Throws in		
includes n	nultiple subs	i							•		1 -			
Dunks	Son	Car	Santiago				ıyı	eke Key		- 28	1	al Four Min		10
	mhoua 19		Zakai Zei	-	10 22	5	10.	- Reboui	nda Sa	2 C2#		kai Zeigler	16-1 Ovi 10-1	
Jonas Aid			Jahmai N Julian Ph			2		ian Philli		a Car 3 3		ntiago Vesc ian Phillips		-9
Julian Phil			Uros Plav			4		vier Nkaı				vier Nkamh		-9 -8
Uros Plavs			Josiah Ja		1 29			nas Aido		1 1	1	os Plavsic		-3
Jahmai Ma			Tyreke K			1		nas Aldoi ne Awaki		1 1		eke Key		-7
Tobe Awa			Olivier N			i		siah Jam		- 9	1 -	. Edwards		-2
Josiah Jan			0		-	.		eke Key		- 2	1	siah James		-2
								s Plavsio		- 1	1	oe Awaka		-6
								ntiago Ve			1	so includes ai		_
							201			•	"			
							10+	Assists	Se	a Car	* In	cludes all ties	;	
								kai Zeigle		3 3	1			
								<u> </u>			1			
											1			
			1			- 1					1			

## **BOX SCORES**



Tennessee Tech at Tennessee

Tenn	essee Tech - 43		Re	cord: 0-	1																	
				FG	3P	FT	Re	bou	nds	Fo	uls	TD	۸0	то	ет	Blo	cks	+/-		Shooti	ng By Pe	riod
NO.	Name		Min	M-A	M-A	M-A	OR	DR	TOT	PF	FD	11-	AS	10	31	BS	BA	+/-	1 <sup>st</sup>	FG%	4-22	18.2%
3	Daniel Ramsey	F	16:01	0-3	0-0	1-2	1	2	3	2	2	1	1	0	0	0	1	-9		3PT%	1-9	11.1%
0	Ty Perry	G	24:54	3-7	2-5	0-0	0	0	0	2	0	8	1	1	1	0	0	-29		FT%	7-9	77.8%
1	Diante Wood	G	16:52	0-2	0-0	1-2	0	3	3	0	2	1	1	4	0	0	0	-14	2 <sup>nc</sup>	FG%	9-18	50.0%
5	Brett Thompson	G	27:36	3-7	1-3	8-10	0	6	6	0	5	15	1	3	3	0	1	-15		3PT%	4-8	50.0%
13	Jayvis Harvey	G	20:36	1-3	0-1	0-0	0	0	0	2	0	2	0	1	0	0	1	-27		FT%	5-10	50%
4	Nolan Causwell		10:33	0-1	0-0	0-0	0	2	2	0	0	0	0	2	1	0	0	-13	GN	FG%	13-40	32.5%
2	Jaylen Sebree		20:33	0-6	0-4	1-2	0	4	4	1	1	1	0	3	0	0	0	-7		3PT%	5-17	29.4%
12	Erik Oliver		23:33	3-4	1-2	0-0	0	1	1	1	0	7	0	1	1	0	0	-8		FT%	12-19	63.2%
10	Grant Slatten		19:45	2-3	1-1	1-3	0	1	1	1	1	6	1	2	2	0	0	-9	_	Dead	Ball Rebo	unds: 7, 0
11	Grant Strong		10:16	0-3	0-1	0-0	0	2	2	0	0	0	0	1	0	0	1	-14				
35	Jerome Beya		05:18	1-1	0-0	0-0	1	0	1	1	0	2	0	0	0	0	0	-6				
30	Bogdan Zimonjic		02:40	0-0	0-0	0-0	0	0	0	0	0	0	0	1	0	0	0	-4				
51	Marcus Lee Jr.		01:23	0-0	0-0	0-0	0	0	0	0	0	0	0	2	0	0	0	-5				
Tear	n						4	1	5			0		1								
Tota	ıls			13-40	5-17	12-19	6	22	28	10	11	43	5	22	8	0	4	-32				
				•			_			_			T	echn	ical	Fou	leN	ONF				

													•					0			
Tenne	essee - 75		Re	cord: 1-0	0																
				FG	3P	FT	Re	bou	ınds	Fo	uls	TP	AS			Blo	cks	,	Shooti	ng By P	eriod
NO.	Name		Min	M-A	M-A	M-A	OR	DR	TOT	PF	FD	IP	AS	10	31	BS	BA	+/-	1st FG%	9-29	31.0%
2	Julian Phillips	F	24:02	3-9	0-4	2-2	3	3	6	1	3	8	3	0	0	1	0	22	3PT%	4-21	19.0%
13	Olivier Nkamhoua	F	23:23	2-4	0-1	2-2	1	1	2	1	1	6	3	2	1	2	0	24	FT%	5-5	100%
33	Uros Plavsic	F	10:23	1-3	0-0	0-0	2	0	2	2	0	2	0	2	1	0	0	9	2 <sup>nd</sup> FG%	17-36	47.2%
5	Zakai Zeigler	G	28:01	4-14	2-12	2-2	0	2	2	3	1	12	5	2	2	0	0	11	3PT%	10-23	43.5%
25	Santiago Vescovi	G	30:35	3-8	3-8	0-0	2	6	8	0	1	9	5	3	3	0	0	24	FT%	4-4	100%
0	Jonas Aidoo		10:29	1-4	1-2	0-0	2	0	2	0	0	3	0	0	1	0	0	2	GM FG%	26-65	40.0%
4	Tyreke Key		24:59	5-10	4-8	3-3	1	3	4	1	3	17	1	2	3	0	0	30	3PT%	14-44	31.8%
15	Jahmai Mashack		19:03	2-4	1-3	0-0	1	1	2	1	1	5	3	3	3	0	0	13	FT%	9-9	100.0%
30	Josiah-Jordan James		17:43	3-6	2-5	0-0	1	3	4	1	0	8	1	1	2	0	0	10	Dead	Ball Reb	ounds: 1, 0
11	Tobe Awaka		06:08	0-1	0-0	0-0	2	1	3	1	0	0	0	0	1	0	0	6			
1	B.J. Edwards		03:23	2-2	1-1	0-0	0	0	0	0	0	5	0	0	0	1	0	4			
21	Kent Gilbert		01:51	0-0	0-0	0-0	0	0	0	0	0	0	0	0	0	0	0	5			
Tear	n						1	1	2			n		n							

26-65 14-44 9-9 16 21 37 11 10 75 21 15 17 4 0 32

	TECH	TENN	Points from	TECH	TENN	Period b	D.	-ii C	
Biggest lead	0 (1st 20:00)	32 (2 <sup>nd</sup> 0:08)	Turnovers	10	28	Period L	_		-
	,	. ,	Turriovers	-	_		1st	2nd	TOT
Best Scoring Run	8(1 <sup>st</sup> 1:43)	10(1 <sup>st</sup> 11:43)	Paint	12	20	TEOU	40	07	40
Lead Changes		0	Second Chance	2	22	TECH	16	27	43
Times Tied		0	Fast Breaks	2	16	TENN	27	48	75
Time with Lead	00:00	39:07	Bench	16	38	IEMN	21	40	75

- The Volunteers made it happen on both ends of the floor, and Tyreke Key shined in his Rocky Top debut, leading the team in scoring with 17 points and shooting 4-of-8 from beyond the arc.
- UT chucked up the second-most 3-point tries in program history, attempting 44 on the night. 14 of those shots found the net after the Vols had 13 games with double-digit made 3-pointers a year ago.
- The lockdown defense was a team effort, as the Vols logged 17 steals in the game, tying a Barnes-era high. Nine different Vols had a steal in the game, and the staunch defense was led by Key, Santiago Vescovi and Jahmai Mashack, who each recorded three. For Mashack, it set a new career high.

						11/13/	Со	lora idgest	sketba Ido a tone A 2-23 Ma	nt To	enr Nasi	iess hvile,	ee				Offic	cials: 1	Ferry Oglesby,	Game D Attend	Time: 1:02 F Auration: 2: Jance: 12,4 Patrick Eva
Colo	ado - 78		Re	FG	2-1 3P	FT	В.,	beer	ınds	En	ulo					Plo	cks		Shoot	ng By P	orted
NO.	Name		Min	M-A	M-A	M-A			TOT		rD	ITP	AS	то	ST	BS	BA	+/-	1st FG%	12-34	35.3%
34	Lawson Lovering	С	19:28	1-2	0-0	1-1	1	4	5	3	1	3	2	4	2	1	0	7	3PT%	3-13	23.1%
0	Luke O'Brien	G	17:58	1-5	0-3	0-0	0	1	1	1	1	2	0	1	1	0	0	0	FT%	5-8	62.5%
3	Jalen Gabbidon	G	25:26	2-9	1-4	3-5	1	2	3	2	4	8	1	1	2	1	1	7	2nd FG%	15-28	53.6%
11	Javon Ruffin	G	11:57	2-5	0-2	1-1	1	2	3	3	1	5	0	3	1	0	0	-4	3PT%	5-13	38.5%
14	Ethan Wright	G	18:10	3-5	2-4	0-0	0	1	1	0	1	8	1	2	2	1	0	14	FT%	11-13	84.6%
1	Julian Hammond III		25:44	4-6	1-2	0-0	1	2	3	1	3	9	3	1	0	0	1	10	GM FG%	27-62	43.5%
2	KJ Simpson		28:56	7-16	2-7	7-9	1	9	10	2	5	23	3	2	1	0	1	5	3PT%	8-26	30.8%

													Te	chni	cal I	Foul	s: No	DNE			
Tota	als			27-62	8-26	16-21	11	36	47	21	21	78			12		5	12			
Tea	n						3	2	5			0		0	_			$\Box$			
32	Nique Clifford		12:36	0-2	0-1	1-2	0	4	4	3	1	1	1	2	0	0	1	3			
23	Tristan da Silva		20:23	5-7	2-3	2-2	0	2	2	3	1	14	1	2	1	0	0	9	Dead B	ali Kebol	unds: 2, 1
13	J'Vonne Hadley		19:22	2-5	0-0	1-1	3	7	10	3	3	5	0	1	2	3	1	9			
2	KJ Simpson		28:56	7-16	2-7	7-9	1	9	10	2	5	23	3	2	1	0	1	5	3PT% FT%	8-26 16-21	30.8% 76.2%
1	Julian Hammond III		25:44	4-6	1-2	0-0	1	2	3	1	3	9	3	1	0	0	1	10	GM FG%	27-62	43.5%
14	Ethan Wright	G	18:10	3-5	2-4	0-0	0	1	1	0	1	8	1	2	2	1	0	14	FT%	11-13	84.6%
11	Javon Ruffin	G	11:57	2-5	0-2	1-1	1	2	3	3	1	5	0	3	1	0	0	-4	3PT%	5-13	38.5%
3	Jalen Gabbidon	G	25:26	2-9	1-4	3-5	1	2	3	2	4	8	1	1	2	1	1	7	2 <sup>nd</sup> FG%	15-28	53.6%
0	Luke O'Brien	G	17:58	1-5	0-3	0-0	0	1	1	1	1	2	0	1	1	0	0	0	FT%	5-8	62.5%
34	Lawson Lovering	С	19:28	1-2	0-0	1-1	1	4	5	3	1	3	2	4	2	1	0	7	3PT%	3-13	23.1%

														~							
Tenr	essee - 66		Reco	ord:	1-1																
			F	FG	3P	FT	Re	bοι	ınds	Fo	uls	тп	40	то	ет	Blo	cks	+/-	Shootin	ng By Pe	eriod
NO.	Name	M	in N	M-A	M-A	M-A	OR	DR	TOT	PF	FD	115	Α3	10	31	BS	BA	+/-	1st FG%	6-26	23.1%
2	Julian Phillips	F 14:	39 1	1-6	0-3	3-4	1	0	1	3	3	5	0	0	0	0	1	-9	3PT%	5-17	29.4%
13	Olivier Nkamhoua	F 31:	10 1	1-8	0-4	2-4	3	7	10	3	4	4	2	4	0	1	1	-11	FT%	17-21	819
33	Uros Plavsic	F 02:	53 0	0-0	0-0	0-0	0	0	0	0	0	0	0	0	0	0	0	-3	2nd FG%	10-37	27.09
5	Zakai Zeigler	G 34:	32 4-	-12	2-6	2-3	0	2	2	2	4	12	4	2	1	0	1	-19	3PT%	5-20	25.0%
25	Santiago Vescovi	G 35:	12 2-	-13	2-11	5-5	0	3	3	3	3	11	3	4	5	1	1	-9	FT%	7-9	77.8%
0	Jonas Aidoo	07:	43 0	0-0	0-0	2-2	0	1	1	2	1	2	0	2	0	0	0	1	GM FG%	16-63	25.4%
4	Tyreke Key	29:	59 2	2-9	2-5	9-11	1	5	6	2	5	15	2	1	2	0	1	-8	3PT%	10-37	27.0%
30	Josiah-Jordan James	27:	26 5-	-11	4-8	1-1	2	6	8	1	1	15	2	1	3	2	1	0	FT%	24-30	80.0%
15	Jahmai Mashack	13:	48 1	1-4	0-0	0-0	3	2	5	4	0	2	0	1	0	0	0	-1	Dead B	all Rebo	unds: 4,
11	Tobe Awaka	02:	38 0	0-0	0-0	0-0	0	0	0	1	0	0	0	0	0	1	0	-1			
Tea	m						2	0	2			0		0				$\exists$			
Tot	ale		16	263	10_37	24_30	12	26	38	21	21	66	13	15	11	5	6	-12			

	BUFFS	TENN	Points from	BUFFS	TENN	Period by	. D	110	
Biggest lead	14 (2 nd 5:01)	a et a		DOLLO	I LIAIA	Period by	/ Per	10a 5	coring
				16	14		1st	2nd	тот
Best Scoring Run	9 (2 <sup>nd</sup> 5:01)	8 (1 st 6:44)	Paint	34	10	DUEEG		1	
Lead Changes	6		Second Chance	11	11	BUFFS	32	46	78
Times Tied	4		Fast Breaks	12	3	TENN	34	32	66
Time with Lead	19:39	18:04	Bench	52	34	IENN	34	32	00

- The neutral-site affair took place at Bridgestone Arena in downtown Nashville.
- Buffs KJ Simpson and Tristan da Silva combined for 24 second-half points as Colorado shot 15-of-28 (53.6 percent) from the floor and converted 10-of-11 (90.9) tries from the free-throw line in a half that saw CU overtake the Vols and never look back
- Tennessee starting big man **Uros Plavsic** went down with an ankle injury three minute into the game and did not return.
- Simpson finished with 23 points and 10 rebounds for the Buffs, securing his first career double-double.



FGCU at Tennessee 11/16/22 Thompson-Boling Arena, Kno: 2022-23 Tennessee Men's Ba

FGCL	J - 30	ne	cora: 2-	2														
			FG	3P	FT	Re	bou	nds	Fo	uls	ΤP	AS	то	ст	Blo	cks	+/-	
NO.	Name	Min	M-A	M-A	M-A	OR	DR	TOT	PF	FD	ır	АЗ	10	31	BS	BA	+/-	18
10	Zach Anderson F	31:04	3-6	2-4	3-4	1	4	5	2	4	11	1	4	1	2	0	-28	ıllı
43	Andre Weir C	14:19	1-4	0-1	4-4	0	5	5	4	4	6	0	2	0	0	1	-9	ıllı
1	Dahmir Bishop G	20:14	2-4	1-2	4-4	1	0	1	2	4	9	1	1	1	0	0	-13	2 <sup>n</sup>
2	Caleb Catto G	25:13	1-4	1-4	2-3	0	1	1	2	5	5	3	5	0	0	0	-15	
11	Isaiah Thompson G	24:18	2-6	0-2	0-0	0	1	1	4	2	4	1	1	0	0	0	-23	
0	Dakota Rivers	19:41	3-8	1-5	0-0	2	2	4	3	0	7	0	0	1	0	0	-17	GI
4	Cyrus Largie	21:08	1-3	0-1	3-4	0	1	1	1	2	5	0	1	0	1	1	-17	ıllı
5	Chase Johnston	18:31	0-5	0-3	0-0	0	1	1	4	0	0	1	0	1	0	0	-15	ıl
12	Franco Miller Jr.	13:43	0-5	0-2	0-0	0	0	0	2	0	0	1	2	1	0	0	-11	_
23	Sam Onu	09:29	0-0	0-0	0-1	1	2	3	2	1	0	0	1	0	0	0	-12	ı
15	Blaise Vespe	02:20	1-1	0-0	1-2	1	0	1	0	1	3	0	0	0	0	0	5	ı
Tear	n		•			2	2	4			0		0					ì
Tota	ls		14-46	5-24	17-22	8	19	27	26	23	50	8	17	5	3	2	-31	ı

/-	Shootii	ng By Pe	eriod
	1st FG%	6-24	25.0%
8	3PT%	2-15	13.3%
9	FT%	6-7	85.7%
3	2 <sup>nd</sup> FG%	8-22	36.4%
5	3PT%	3-9	33.3%
3	FT%	11-15	73.3%
7	GM FG%	14-46	30.4%
7	3PT%	5-24	20.8%
5	FT%	17-22	77.3%
1	Dead	Ball Rebo	unds: 1, 0

Technical Fouls:Miller Jr. 2<sup>nd</sup>6:47

enne	9SS88 - 81		He	cora: 2-	1													
				FG	3P	FT	Re	bou	ınds	Fo	uls	TP	۸.	то	ст	Blo	cks	+/
NO.	Name		Min	M-A	M-A	M-A	OR	DR	TOT	PF	FD	IP	AS	10	31	BS	BA	+/-
2	Julian Phillips	F	26:58	1-3	0-0	9-12	1	4	5	1	8	11	2	2	1	1	1	27
13	Olivier Nkamhoua	F	25:56	5-7	1-1	7-12	1	0	1	3	6	18	2	1	1	1	1	29
4	Tyreke Key	G	21:29	2-5	0-3	2-3	0	3	3	3	3	6	1	2	1	0	0	12
25	Santiago Vescovi	G	24:22	3-5	2-3	0-1	3	3	6	3	1	8	3	1	3	0	0	26
30	Josiah-Jordan James	G	24:38	5-8	4-6	4-4	1	5	6	4	2	18	2	1	0	0	0	35
5	Zakai Zeigler		32:14	2-7	1-4	1-3	0	6	6	2	3	6	1	2	1	0	0	18
0	Jonas Aidoo		10:59	0-2	0-1	0-0	2	1	3	2	0	0	2	0	0	0	0	-2
15	Jahmai Mashack		22:33	4-7	0-1	2-2	0	4	4	2	3	10	2	1	2	0	0	19
11	Tobe Awaka		06:58	2-4	0-0	0-0	3	2	5	3	0	4	1	1	0	0	1	-5
1	B.J. Edwards		03:53	0-1	0-0	0-0	0	0	0	0	0	0	0	0	0	0	0	-4
Tear	n						2	0	2			0		0				
Tota	ls			24-49	8-19	25-37	13	28	41	23	26	81	16	11	9	2	3	31
										•			Te	chni	ical	Foul	s::N	ONI

Shooti	ng By Pe	riod
1 <sup>st</sup> FG%	9-22	40.9%
3PT%	6-12	50.0%
FT%	13-20	65%
2 <sup>nd</sup> FG%	15-27	55.6%
3PT%	2-7	28.6%
FT%	12-17	70.6%
GM FG%	24-49	49.0%
3PT%	8-19	42.1%
FT%	25-37	67.6%

	FGCU	TENN	Points from	EGCII	TENN				
Biggest lead	2 (1st 15:49)	37 (2 <sup>nd</sup> 2:20)	Turnovers		20	Period b			
	,	,	Turriovers	13	_		1st	2nd	TOT
Best Scoring Run	5(1 <sup>st</sup> 6:30)	14(1 <sup>st</sup> 8:32)	Paint	14	28	F0011			
Lead Changes		4	Second Chance	4	16	FGCU	20	30	50
Times Tied		2	Fast Breaks	7	8	TENN	37	44	81
Time with Lead	00:46	35:29	Bench	15	20	IENN	3/	44	61

- Tennessee limited Florida Gulf Coast to 14-of-46 shooting (30.4 percent).
- FGCU entered the game off a program-record 17 made 3-pointers on three days prior against NAIA Ave Maria, but the Volunteers defense refused to let the Eagles beat them from deep. The Eagles made just 5-of-24 shots from beyond the arc (20.8 percent).
- Tennessee held the Eagles to just 20 points in the first half, the fourth time in the last two seasons a Vols' opponent has had 20 points or fewer in a first half. The Vols led 37-20 at the break.
- · The Vols finished with four players in double-digit scoring. Complementing James and Nkamhoua's nights were freshman Julian Phillips, who sank 9-of-12 free throws, and Jahmai Mashack, who posted a career-high 10 points on 4-of-7 shooting while draining a pair of free tosses.



**Butler at Tennessee** 

Butler - 45 TP AS TO ST Blocks NO. Name M-A OR DR TOT 41 Simas Lukosiu 15 Manny Bates C 20:48 G 36:10 2 4 2 2 3 1 3 3 2 1 2 2 2 1 1 1 2 0 4 1 1 0 2 0 0 0 0 3 4 1 1 1 0 1 2 4 3 0 2 1 1 0 0 0 0 0 0 2 2 0 1 1 0 2 2 3 3 6 3 1 4 0 0 0 Eric Hunter Jr. 0-5 0-2 4-6 0-0 0-1 0-3 0-2 0-0 0-0 4-5 0-0 1-2 2-2 0-0 3 Chuck Harris G 26:11 2-7 5-8 0-3 2-5 0-4 0-2 3 1 0 0 0 13 Jayden Taylor
0 D.J. Hughes
14 Pierce Thomas
12 Myles Tate
22 Connor Turnbull G 32:40 19:12

۸0	то	ст	Blo	cks	+/-		Shooti	ng By Pe	riod
но	10	31	BS	BA	+/-	1 <sup>st</sup>	FG%	7-22	31.8%
1	6	0	0	0	-21		3PT%	4-13	30.8%
1	1	1	2	0	-11		FT%	5-6	83.3%
1	4	1	1	0	-21	2 <sup>nc</sup>	FG%	8-25	32.0%
3	2	0	0	0	-9		3PT%	1-10	10.0%
1	3	4	1	1	-10		FT%	5-9	55.6%
0	1	0	1	2	-15	GM	FG%	15-47	31.9%
0	4	3	0	2	-24		3PT%	5-23	21.7%
0	1	1	0	0	-14		FT%	10-15	66.7%
0	0	0	0	0	-5	_	Dead	Ball Rebo	unds: 2, 1
	1								
7	23	10	5	5	-26				
Te	echn	ical	Fou	ls::N	ONE				

Tenn	essee - 71	Re	cord: 3-	1													
			FG	3P	FT	Re	bou	nds	Fo	uls	TP	AS	Τ0	СТ	Blo	cks	+/-
NO.	Name	Min	M-A	M-A	M-A	OR	DR	тот	PF	FD	IP	AS	10	31	BS	ВА	+/-
2	Julian Phillips F	27:21	3-8	0-1	5-6	2	4	6	3	3	11	2	2	1	1	1	17
13	Olivier Nkamhoua F	21:06	3-6	0-0	3-5	0	1	1	3	3	9	3	1	1	1	0	8
33	Uros Plavsic F	15:43	3-6	0-0	1-2	2	4	6	2	2	7	0	2	0	0	1	-1
4	Tyreke Key G	24:26	3-6	1-2	2-4	0	2	2	3	4	9	2	2	1	0	1	11
25	Santiago Vescovi G	31:40	5-9	3-7	0-0	0	3	3	0	2	13	3	2	3	0	0	16
5	Zakai Zeigler	28:56	3-10	1-4	3-4	1	3	4	0	6	10	5	4	3	0	1	27
15	Jahmai Mashack	23:38	3-6	0-1	0-0	0	1	1	1	0	6	1	1	2	0	1	32
0	Jonas Aidoo	24:12	2-2	0-0	0-0	1	2	3	3	0	4	0	1	2	2	0	18
1	B.J. Edwards	01:29	1-1	0-0	0-0	1	1	2	0	0	2	0	1	0	0	0	1
11	Tobe Awaka	01:29	0-0	0-0	0-0	0	0	0	0	0	0	0	0	0	1	0	1
Tear	n					4	5	9			0		0				•
Tota	ls		26-54	5-15	14-21	11	26	37	15	20	71	16	16	13	5	5	26

Shooti	ng By Pe	riod
1st FG%	9-22	40.9%
3PT%	1-7	14.3%
FT%	9-13	69.2%
2 <sup>nd</sup> FG%	17-32	53.1%
3PT%	4-8	50.0%
FT%	5-8	62.5%
GM FG%	26-54	48.1%
3PT%	5-15	33.3%
FT%	14-21	66.7%

Technical Fouls::NONE

	BUT	TEN							
			Points from	BUT	TEN	Period	by D	oriod C	corina
Biggest lead	6 (1St 14-04)	28 (2 <sup>nd</sup> 1:05)				renou	Dyr	silou c	
	, ,	, ,	Turriovers	13	18		1st	2nd	TOT
Best Scoring Run	5(1st 17:22)	14(2 <sup>nd</sup> 19:18)	Paint	14	36				
_ead Changes		1	Second Chance	5	12	BUT	23	22	45
Times Tied		0	Fast Breaks	8	7	TEN	28	43	71
Time with Lead	17:09	21:22	Bench	7	22	IEN	20	+3	/ 1

- Defensively, the Vols held Butler to 31.9 percent shooting—their season-low shooting percentage.
- Despite missing 11 of its first 16 shots, Tennessee finished the night shooting 48.1 percent (26-for-54) from the field.
- After Tennessee closed the first half on a 10-0 run, the teams played back and forth to open the second half until a quick spurt by Butler cut Tennessee's lead to just two points at 36-34 with 14:47 remaining.
- The Vols then responded to the Bulldog threat with a 17-1 run to extend their lead to 18 points and take control of the game. Tennessee never led by fewer than 14 and led by as many as 28 points late in the second half.

NO. Name

Min

## **BOX SCORES**



Official Basketball Box Score - Fina Tennessee at Southern California 11/24/22 Atlantis Resort - Imperial Arena, Paradise 2022 Bad Boy Mowers Battle 4 Atlantis

88.99

32.19

10.0% 75%

33.39 50.09 88 9

Official Basketball Box Score -McNeese State at Tenn 0/22 Thompson-Boling Arena, Knoxvi 2022-23 Tennessee Men's Bask

als: K.B. Burdett Jr., Vladimir Voyard-Tadal, Mc

FG% 6-26 3PT% 0-7 FT% 2-2

Tenn	essee - 73		Re	cord: 4-	1																
				FG	3P	FT	Re	bou	nds	Fo	uls		AS		~=	Blo	cks	,	Shooti	ng By Pe	ric
NO.	Name		Min	M-A	M-A	M-A	OR	DR	TOT	PF	FD	TP	AS	10	31	BS	BA	+/-	1st FG%	14-33	
2	Julian Phillips	F	37:44	7-13	1-1	10-12	4	4	8	2	6	25	2	1	2	1	3	7	3PT%	1-6	
13	Olivier Nkamhoua	F	37:25	5-8	0-0	2-2	2	4	6	2	1	12	1	1	1	1	1	5	FT%	8-9	
33	Uros Plavsic	F	14:28	1-3	0-0	0-1	0	3	3	1	3	2	1	1	1	0	0	-12	2 <sup>nd</sup> FG%	9-28	:
4	Tyreke Key	G	25:17	2-7	1-5	3-4	0	1	1	1	3	8	0	0	0	0	1	-4	3PT%	1-10	
25	Santiago Vescovi	G	36:52	3-13	1-8	0-0	0	4	4	2	1	7	5	1	1	0	1	7	FT%	6-8	
0	Jonas Aidoo		25:28	2-10	0-1	2-2	5	4	9	0	2	6	1	2	2	0	2	17	:OT FG%	1-3	- ;
5	Zakai Zeigler		33:24	1-6	0-3	4-4	0	3	3	1	6	6	3	3	2	0	0	13	3PT%	1-2	
15	Jahmai Mashack		14:22	3-4	0-0	1-1	1	0	1	1	1	7	1	1	3	0	0	2	FT%	8-9	
Tear	n						2	1	3			0		1					GM FG%	24-64	
Tota	ls			24-64	3-18	22-26	14	24	38	10	23	73	14	11	12	2	8	7	3PT%	3-18	
	-												T	oobr	iool	Ear	le ··N	ONE	FT%	22-26	

South	ern California - 66		Rec	ord: 4-2																	
				FG	3P	FT	Re	bou	nds	Fo	uls	ΤD	AS	Τ0	СТ	Blo	cks	+/-	Shooti	ng By Pe	riod
NO.	Name		Min	M-A	M-A	M-A	OR	DR	тот	PF	FD	IP	AS	10	31	BS	BA	+/-	1st FG%	14-28	50.0%
24	Joshua Morgan	F	25:58	3-5	0-0	0-0	2	3	5	4	0	6	1	1	1	4	0	-2	3PT%	4-9	44.49
2	Reese Dixon-Waters	G	39:52	2-8	0-2	2-2	0	5	5	4	2	6	0	5	1	2	0	-4	FT%	2-3	66.7%
5	Boogie Ellis	G	35:12	7-14	3-6	4-5	0	3	3	3	2	21	4	3	0	0	0	-1	2 <sup>nd</sup> FG%	11-28	39.3%
13	Drew Peterson	G	43:20	4-10	0-2	1-1	1	5	6	4	5	9	5	7	1	0	0	-7	3PT%	1-5	20.0%
22	Tre White	G	33:21	5-11	1-3	0-0	0	4	4	1	1	11	0	2	0	1	1	-6	FT%	5-5	1009
0	Kobe Johnson		22:16	4-8	1-2	0-0	3	2	5	1	0	9	1	0	3	1	1	-7	:OT FG%	2-4	50.0%
1	Malik Thomas		05:59	0-0	0-0	0-0	0	1	1	2	0	0	0	1	1	0	0	-3	3PT%	0-1	0.09
33	Kijani Wright		19:02	2-4	0-0	0-0	2	3	5	4	0	4	0	0	0	0	0	-5	FT%	0-0	09
Tear	n						1	2	3			0		1					GM FG%	27-60	45.0%
Tota	ls			27-60	5-15	7-8	9	28	37	23	10	66	11	20	7	8	2	-7	3PT%	5-15	33.3%
													Т	echr	ical	Fou	s::N	ONE	FT%	7-8	87.5%

	TEN	USC								
Biggest lead	= (.ct=)	. (end .e. ee)	Points from	IEN	USC	Perio	d by	Peri	od Sc	oring
		4 (2 <sup>nd</sup> 16:55)	Turriovers	25	7		1st	2nd	OT1	TOT
Best Scoring Run	10(2 <sup>nd</sup> 10:48)	9(2 <sup>nd</sup> 16:55)	Paint	30	36					
Lead Changes	1	1	Second Chance	8	8	TEN	37	25	11	73
Times Tied	8	3	Fast Breaks	7	6	USC	34	28		66
Time with Lead	28:08	08:47	Bench	19	13	USC	34	20	4	00
							•	•		•

- With Tennessee trailing 62-60 with just over a minute to play in regulation, Julian Phillips (game-high 25 points) found Olivier Nkamhoua on the block for a contested layup that tied the game.
- On the subsequent possession, the Vols forced a missed USC 3-pointer and Phillips gathered the rebound with 34 seconds remaining. Tennessee had a shot to win the game in the closing seconds, but Santiago Vescovi's 3-point attempt was off the mark.
- Tennessee and USC played back and forth for the first three minutes of the overtime period, as Trojan guard Boogie Ellis' baseline jumper knotted the score at 66 with 2:09 remaining in OT.
- On the ensuing trip down the court, Vescovi drained a 3-pointer from the wing as the shot clock wound down to give the Vols a 69-66 lead.
- From there, Tennessee forced three straight USC turnovers and Zakai Zeigler was 4-for-4 at the line to seal the win.
- Ellis finished with 21 points to lead the Trojans, who committed 20 turnovers in the game. The Vols

conv	verted those miscues	into	25 p	oints.																	
NC	TAA.			2022		Te:	nne 2 Atla	ketball SSEE ntis Re Battle 4	at sort,	Kai Parai	nsas dise Is	land	ip Gan	ne	01	ficials	:: Mke	Robe	rts, Jamie	Game Du Attend	ne: 7:30 PM ration: 1:54 ance: 2,018 ymie Styons
Tenne	Officials: Mike Roberts, Jame Lucke, Raymie Styons  Nessee - 64  Record: 5-1  Rebounds   Fouls   TP   AS   TO   ST   Blocks   +-   Shooting By Period																				
	FC 2D FT Pohounds Fould   Plocks   Chasting Du Paried																				
NO.	D. Name   FG   3P   FT   Rebounds   Fouls   Fouls   TP   AS   TO   ST   Blocks   +/-   Shooting By Period   1st   FG%   12-27   44.4%																				
2	Julian Phillips F	29:32	2-7	0-2	0-0	2	4	6	3	3	4	1	1	0	0	0	13		3PT%	7-13	53.8%
13	Olivier Nkamhoua F	25:20	3-5	1-1	0-0	2	5	7	3	2	7	1	5	0	1	0	2		FT%	2-2	100%
33	Uros Plavsic F	15:03	1-3	0-0	0-0	2	4	6	2	0	2	2	3	1	0	0	7	2 <sup>n</sup>	d FG%	10-26	38.5%
4	Tyreke Key G	22:47	3-6	2-3	2-2	0	1	1	1	3	10	2	2	0	0	0	1		3PT%	5-14	35.7%
25	Santiago Vescovi G	36:08	6-16	5-14	3-4	0	6	6	2	3	20	2	4	1	0	0	15		FT%	6-8	75%
0	Jonas Aidoo	23:26	2-3	1-2	0-0	4	5	9	2	0	5	1	0	3	2	0	13	GI	I FG%	22-53	41.5%
5	Zakai Zeigler	27:38	4-10	3-5	3-4	0	3	3	2	3	14	3	3	4	0	1	10		3PT%	12-27	44.4%
15	Jahmai Mashack	20:06	1-3	0-0	0-0	2	0	2	1	0	2	1	4	1	1	0	9		FT%	8-10	80.0%
Tear	n					3	2	5			0		2						Dead	Ball Rebo	unds: 1, 0
Tota	ils		22-53	12-27	8-10	15	30	45	16	14	64	13	24	10	4	1	14				

			•		•							Te	echn	ical	Fou	ls::N	ONE			
Kans	ns - 50	Re	cord: 6-	1																
			FG	3P	FT	Re	bou	nds	Fo	uls	ΤP	40	то	ет	Blo	cks	+/-	Shooti	ng By P	eriod
NO.	Name	Min	M-A	M-A	M-A	OR	DR	TOT	PF	FD	IP	AS	10	31	BS	BA	+/-	1st FG%	8-28	28.6%
10	Jalen Wilson F	39:16	3-15	1-5	7-8	2	2	4	2	6	14	3	1	1	0	2	-14	3PT%	3-11	27.3%
24	KJ Adams, Jr. F	22:26	2-7	0-0	0-3	6	1	7	1	2	4	3	2	2	0	2	-10	FT%	6-8	75%
3	Dajuan Harris G	17:38	1-2	0-0	0-0	0	1	1	5	2	2	2	4	2	0	0	-2	2 <sup>nd</sup> FG%	9-25	36.0%
4	Gradey Dick G	32:24	2-8	2-5	1-2	1	3	4	1	2	7	2	0	1	0	0	-9	3PT%	2-10	20.0%
15	Kevin McCullar G	30:15	2-5	0-3	3-4	0	7	7	0	4	7	0	3	2	0	0	-15	FT%	5-9	55.6%
23	Ernest Udeh Jr.	07:14	0-0	0-0	0-0	0	2	2	0	0	0	0	1	1	0	0	1	GM FG%	17-53	32.1%
0	Bobby Pettiford	02:40	0-0	0-0	0-0	0	0	0	0	0	0	1	2	0	0	0	0	3PT%	5-21	23.8%
1	Joseph Yesufu	27:19	6-11	2-6	0-0	0	0	0	3	0	14	0	2	1	0	0	-6	FT%	11-17	64.7%
11	MJ Rice	13:14	1-5	0-2	0-0	0	0	0	1	0	2	0	0	1	0	0	-10	Dead	Ball Rebo	ounds: 2, 0
21	Zach Clemence	02:59	0-0	0-0	0-0	1	0	1	0	0	0	0	0	0	0	0	-5			
20	Michael Jankovich	03:07	0-0	0-0	0-0	0	0	0	1	0	0	0	0	0	0	0	0			
35	Zuby Ejiofor	01:28	0-0	0-0	0-0	0	0	0	0	0	0	0	0	0	1	0	0			
Tear	n					0	1	1			0		1							
Tota	ls		17-53	5-21	11-17	10	17	27	14	16	50	11	16	11	1	4	-14			

							ie	chnica	i Fouis:
	TEN	KAN	Points from	TFN	KAN	D	n		
Biggest lead	18 (2 <sup>nd</sup> 7:01)	0 (1 <sup>st</sup> 20:00)		18	21	Period	1st	2nd	TOT
Best Scoring Run	11(2 <sup>nd</sup> 7:01)	7(2 <sup>nd</sup> 5:27)	Paint	20	18	TEN.			
Lead Changes	0	)	Second Chance	16	8	TEN	33	31	64
Times Tied	0	)	Fast Breaks	1	8	KAN	25	25	50
Time with Lead	38:37	00:00	Bench	21	16	KAN	25	25	50

- In it's third all-time appearance at the Battle 4 Atlantis, Tennessee dominated Kansas to win its first championship at the event.
- Santiago Vescovi, who was named Tournament MVP, scored a game-high 20 points with five made 3-pointers. Zakai Zeigler added 14 with three made 3-pointers, while Tyreke Key was Tennessee's third double-figure scorer with 10 points.
- The win marked the Vols' fifth straight win over an AP top-10 team and fourth over a top-five team. It also snapped a 17-game win streak dating to last season for the defending national champion Jayhawks and gave Tennessee its first holiday tournament title since 2010.
- Tennessee held Kansas to 32 percent shooting as a team

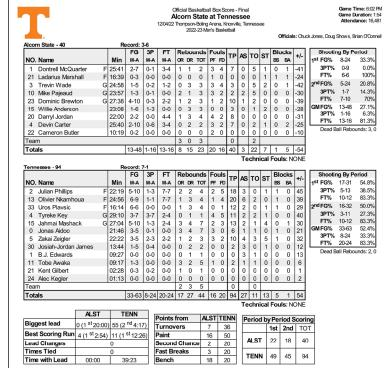
NO.	Name		Min	M-A	M-A	M-A	OR	DR	TOT	PF	FD					BS	BA		1st Fe		6-26	23.1%
12	Dionjahe Thon	nas F	13:40	2-4	0-1	2-2	3	0	3	5	2	6	0	1	0	2	0	-10		PT%	0-7	0.0%
1	Trae English	G	27:56	4-11	0-2	0-1	0	1	1	3	3	8	1	3	3	0	1	-24		Т%	2-2	100%
5	Johnathan Mas	ssie G	27:38	0-8	0-2	2-2	4	3	7	3	1	2	1	5	0	0	3	-30	2 <sup>nd</sup> F		10-30	33.3%
22	Harwin Franco	ois G	26:44	0-2	0-2	0-0	0	3	3	3	0	0	0	0	2	0	0	-36		PT%	2-10	20.0%
24	Christian Shur	nate G	34:09	4-12	0-3	0-4	6	6	12	5	3	8	1	4	0	1	1	-29		Г%	4-9	44.4%
2	Donovan Oday	y	19:16	1-7	0-2	0-0	2	3	5	2	1	2	0	3	2	0	2	-12	GMF		16-56	28.6%
23	Malachi Rhode	es	19:41	2-5	0-1	2-2	0	1	1	5	1	6	1	2	0	1	0	-17		PT% T%	2-17 6-11	11.8% 54.5%
3	Rhyjon Blackw	/ell	13:30	1-2	1-1	0-0	1	0	1	2	0	3	0	1	0	0	0	-10				unds: 3, 1
10	Roberts Berze	•	16:52	2-5	1-3	0-0	0	1	1	1	1	5	0	1	1	0	1	-12	D	380 B	all Rebot	unas: 3, 1
0	Tyron McMillar	1	00:34	0-0	0-0	0-0	0	0	0	0	0	0	0	0	0	0	0	0				
Tear	n						2	2	4			0		4								
Tota	als			16-56	2-17	6-11	18	20	38	29	12	40	4	24	8	4	8	-36				
													Te	chni	ical	Foul	s: N	ONE				
Tenn	essee - 76		R	ecord: (	6-1																	
				FG	3P	FT	R	ebo	unds	Fc	uls	ТР	۸6	то	ет	Blo	cks	+/-			ıg By Pe	eriod
NO.	Name		Min	M-A	M-A	M-A	OF	RDR	TOT	PF	FD	l	~	١.٠	٥.	BS	BA	۱۰٬۰۱	1 <sup>st</sup> F	3%	9-26	34.6%
2	Julian Phillips	F	31:03	3-9	1-2	5-8	3	2	5	0	6	12	4	1	2	2	1	30		PT%	3-12	25.0%
13	Olivier Nkamho	oua F	22:16	5-8	0-1	1-2	1	5	6	2	2	11	1	3	0	0	2	29		Т%	9-18	50%
33	Uros Plavsic	F	12:40	1-1	0-0	2-5	2	3	5	2	6	4	3	0	1	0	0	18	2 <sup>nd</sup> F		14-28	50.0%
4	Tyreke Key	G	27:02	2-7	2-6	4-7	2	- 1	3	1	5	10	2	2	1	0	0	23		PT%	8-17	47.1%
25	Santiago Vesc	ovi G	32:49	5-13	4-12	2-2	1	4	5	2	1	16	3	2	2	1	0	37		T%	10-16	62.5%
0	Jonas Aidoo		15:57	2-5	0-0	3-4	2	4	6	3	3	7	1	0	0	5	1	9	GMF		23-54 11-29	42.6% 37.9%
5	Zakai Zeigler		26:57	2-4	2-4	0-0	0	0	0	1	0	6	3	1	2	0	0	22		Γ% Γ%	11-29	55.9%
15	Jahmai Masha	ck	20:41	1-3	1-2	1-2	2	1	3	1	3	4	3	2	1	0	0	9	_			unds: 8, 1
11	Tobe Awaka		05:06	1-1	0-0	0-2	2	1	3	0	1	2	0	0	0	0	0	0	D	sau ba	all Repor	unas: 6, 1
1	B.J. Edwards		03:47	1-2	1-1	1-2	1	1	2	0	2	4	1	0	1	0	0	4				
21	Kent Gilbert		00:51	0-1	0-1	0-0	0		0	0	0	0	0	0	0	0	0	0				
35	Colin Coyne		00:51	0-0	0-0	0-0	0	_	0	0	0	0	0	0	0	0	0	-1				
Tear							1	1	2	╙		0	╙	0	_							
Tota	als			23-54	11-29	19-34	17	23	40	12	29	76	21	11	10	8	4	36				
													Te	chni	ical	Foul	s: N	ONE				
		MCNS	1	ENN	1	Points	fun		I BA	ICN	ет	ENN	n n			_						
Bigg	est lead	0 (1 <sup>st</sup> 20:00	37 (	2 <sup>nd</sup> 0:5	- I F	Points Turno			IV	4	3 1	30	4	Peri	od k	y Pe	_	_				
Bes	Scoring Run	4 (1 st 6.38		nd 16.4		Paint	ver	5	+	24	+	22	1			1st	2n	d T	ОТ			
	d Changes	+(1 0.00	0	. 10		Secon	d C	han	се	14	$^{+}$	14	11	MC	NS	14	26	3	40			

Lead Changes Times Tied Fast Breaks 30 46 Time with Lead 38:00 16 23 · Defense highlighted the game for the Big Orange, while the offensive side of the floor showcased balance and the ability to capitalize on opportunities. The Vols forced McNeese into 24 turnovers on the night, 10 coming by way of the steal, and also swatted away 10 shots. Then, on the other end of the floor, UT outscored the Cowboys 30-4 in points-off-turnovers.

Second Chance 14 14

• Four different Vols scored in double-figures, and an unselfish offensive attack saw Tennessee record an assist on 21-of-23 made baskets in the game, with the two non-assisted buckets being put-backs.

• Tennessee turned up the heat after halftime. The Vols opened the second half on a 10-0 run and steadily increased that margin, topping out at a 37-point lead.



- The Volunteers outscored Alcorn State 50-16 in the paint on the evening, throwing down a seasonhigh seven dunks and almost doubling the Braves in rebounds, 44-23. That domination down low led to a 54-point margin of victory, tying for the eighth-best in program history.
- The Vols opened the second half on a 14-2 run and added to its advantage the entire half. Tennessee utterly dominated in the paint in the final 20 minutes, outscoring Alcorn 26-4 down low.
- For the first time since March 7, 2015, Tennessee wore orange uniforms at home, as Alcorn's dark (road) uniforms were unavailable.

NC44

## **BOX SCORES**

Totals

# Official Basketball Box Score - Final **Eastern Kentucky at Tennessee** 207/22 Thompscn-Boling Arena, Kroxville, Tenness 2022-23 Tennessee Men's Basketball

Official Basketball Box Score - Fir Tennessee at Arizona

-							LULL	2010	of III Roots	300 11	6113	DEADIN	ALCOH.				Offic	iale · V	Vill Howard, Cou	rtney Gre	en A.I De
Easte	rn Kentucky - 49		Re	cord: 4	<b>l-</b> 5												JIII	AU . V		uny Gre	G1, 7 1.0. DC
				FG	3P	FT	Re	bou	nds	Fo	uls	тп	AC	то	ет	Blo	cks	+/-	Shootin	g By P	eriod
NO.	Name		Min	M-A	M-A	M-A	OR	DR	TOT	PF	FD	IP.	AS	10	31	BS	BA	-/-	1st FG%	6-29	20.7%
10	Devontae Blanton	F	25:10	2-13	0-4	0-0	3	4	7	2	2	4	2	3	3	1	1	-16	3PT%	2-17	11.8%
24	Michael Moreno	F	26:14	2-11	2-7	0-0	4	4	8	2	0	6	1	4	1	0	1	-27	FT%	7-11	63.6%
50	Isaiah Cozart	F	25:33	2-4	0-0	1-2	3	2	5	2	3	5	0	0	0	2	1	-24	2 <sup>nd</sup> FG%	9-39	23.1%
1	Tayshawn Comer	G	24:08	2-9	0-3	2-3	0	0	0	5	2	6	0	3	2	0	2	-19	3PT%	4-18	22.2%
5	Cooper Robb	G	11:03	1-6	0-5	0-0	0	2	2	5	1	2	2	0	1	0	1	-10	FT%	6-7	85.7%
12	Michael Wardy		11:33	0-3	0-1	0-0	0	2	2	0	0	0	0	1	1	0	0	-7	GMFG%	15-68	22.1%
14	John Ukomadu		13:46	1-5	0-2	0-0	5	1	6	4	0	2	0	0	0	0	1	-8	3PT% FT%	6-35 13-18	17.1% 72.2%
2	Leland Walker		21:33	3-9	2-6	5-7	0	1	1	1	5	13	0	3	0	0	0	-22			
3	DaShawn Jackson		22:31	1-4	1-4	2-3	1	2	3	3	2	5	1	0	0	0	1	-20	Dead B	all Kebo	unds: 3, 0
0	Turner Buttry		08:20	1-3	1-2	0-0	0	0	0	3	0	3	0	0	0	0	0	-6			
11	Jackson Holt		07:15	0-1	0-1	3-3	0	0	0	2	1	3	0	1	0	0	0	-12			
15	Dardan Kapiti		02:54	0-0	0-0	0-0	0	0	0	1	0	0	0	0	1	0	0	-4			
Tea	m						2	4	6			0		1							

											Гес	hnic	al F	ouls	: Ro	bb 2	110 1	6:52			
Tenr	iessee - 84		R	ecord: 8	3-1																
				FG	3P	FT	Re	bou	nds	Fo	uls	T.	40	то	СТ	Blo	cks	+/-	Shootin	g By P	eriod
NO.	. Name		Min	M-A	M-A	M-A	OR	DR	TOT	PF	FD	IP	AS	10	31	BS	BA	-/-	1st FG%	8-34	23.5%
2	Julian Phillips	F	25:33	4-10	1-3	7-10	5	5	10	4	5	16	2	3	0	2	1	27	3PT%	2-15	13.3%
13	Olivier Nkamhoua	F	29:28	5-6	0-1	0-0	1	7	8	1	1	10	1	3	0	3	0	28	FT%	14-17	82.4%
33	Uros Plavsic	F	21:50	5-6	0-0	3-4	3	4	7	1	3	13	3	0	1	1	0	23	2 <sup>nd</sup> FG%	16-26	61.5%
4	Tyreke Key	G	28:12	4-10	2-7	7-7	0	3	3	2	4	17	2	1	0	0	0	22	3PT%	3-6	50.0%
15	Jahmai Mashack	G	27:56	2-8	0-2	4-4	3	2	5	2	3	8	1	1	3	2	2	20	FT%	17-24	70.8%
30	Josiah-Jordan James		16:38	0-7	0-4	1-2	2	2	4	3	1	1	0	2	2	0	0	11	GMFG%	24-60	40.0%
5	Zakai Zeigler		30:40	2-8	1-3	8-10	1	5	6	2	10	13	5	3	4	0	0	26	3PT%	5-21	23.8%
0	Jonas Aidoo		13:01	2-5	1-1	1-2	1	3	4	1	1	6	1	2	0	0	0	12	FT%	31-41	75.6%
11	Tobe Awaka		03:48	0-0	0-0	0-2	1	3	4	0	1	0	0	1	1	0	0	2	Dead B	all Rebo	unds: 4, 1
1	B.J. Edwards		02:54	0-0	0-0	0-0	0	0	0	0	0	0	0	0	0	0	0	4			
Tea	m						3	2	5			0		0							
Tot	als			24-60	5-21	31-41	20	36	56	16	29	84	15	16	11	8	3	35			

15-68 6-35 13-18 18 22 40 30 16 49 6 16 9 3 8 -35

						recrimica	II FOL	115. IV.	/INC
	EKU	TENN	Points from	FKU	TENN	Period b	n, Do	riad C	corina
Biggest lead	5 (1 <sup>st</sup> 18:29)	38 (2 <sup>nd</sup> 0:52)		5	18	renout	1st		TOT
Best Scoring Run	5 (1 st 18:29)	15 (2 <sup>nd</sup> 17:34)	Paint	18	38				
Lead Changes		3	Second Chance	13	25	EKU	21	28	49
Times Tied		2	Fast Breaks	7	16	TENN	32	52	84
Time with Lead	05:53	32:24	Bench	26	20	IENN	32	52	64
							_		

- The Vols dominated in the second half and owned the glass throughout the game, out-rebounding EKU 56-40, marking Tennessee's highest rebound total of the Barnes era and UT's highest tally since Nov. 8, 2008, when it logged 58 against UT Martin. Most impressively, 20 came on the offensive side, which the Big Orange turned into 25 second-chance points.
- In the first half, Tennessee crashed the glass on both ends, but specifically the offensive side. The Vols keyed in on their height advantage to pull down 13 offensive boards and turned that into 14 secondchance points, compared to EKU's one. Each of UT's eight players to take the floor scored in the period, led by Phillips, who contributed eight points in the half. Tennessee led 32-21 at the break.

	744					# <b>7</b> ]	Ten:	nes 2 Bar	ketbali <b>See 2</b> clays C ball Hal	at #	13 I r, Bro	Mary oklyn,	land	i		Offic	ials: J	oe Linc	say, Clarence A	Game Du Attend	ne: 4:30 PM ration: 2:10 ance: 8,028 Owen Short
#7 Te	nnessee - 56		Re	FG	1 3P	FT	Do	hou	nds	E	ulo					Die	cks	_	Shootii	ng By Pe	riod
NO.	. Name		Min	M-A	M-A	M-A			TOT	-		TP	AS	то	ST	BS	BA	+/-	1 <sup>st</sup> FG%	11-39	28.2%
2	Julian Phillips	F	27:12	1-10	0-0	4-4	5	5	10	4	3	6	1	3	0	0	1	2	3PT%	3-10	30.0%
13	Olivier Nkamhoua	F	35:17	3-13	1-2	1-2	5	4	9	4	2	8	3	1	0	1	1	5	FT%	9-15	60%
33	Uros Plavsic	F	13:22	1-2	0-0	0-0	3	2	5	4	1	2	1	1	0	1	0	-6	2 <sup>nd</sup> FG%	8-27	29.6%
4	Tyreke Key	G	35:04	2-6	2-4	3-6	0	3	3	2	3	9	0	1	1	0	0	5	3PT%	4-11	36.4%
25	Santiago Vescovi	G	37:07	2-11	1-9	2-3	1	6	7	2	4	7	3	1	3	0	0	-4	FT%	2-6	33.3%
11	Tobe Awaka		17:14	3-6	0-0	1-2	5	3	8	1	1	7	1	0	1	1	2	17	GM FG%	19-66	28.8%
5	Zakai Zeigler		25:20	5-13	2-5	0-1	0	3	3	3	4	12	3	1	1	0	1	-4	3PT%	7-21	33.3%
15	Jahmai Mashack		09:24	2-5	1-1	0-3	1	0	1	1	2	5	0	0	0	0	0	0	FT%	11-21	52.4%
Tear	m						1	1	2			0		3					Dead	Ball Rebo	unds: 4, 1
Tota	als			19-66	7-21	11-21	21	27	48	21	20	56	12	11	6	3	5	3			
													Τe	chni	ical	Foul	s::N	ONE			

		_		_								- 10	ecnn	iicai	rou	IS:.IV	ONE			
#13 N	aryland - 53	Re	FG	2 3P	FT	Re	bou	nds	Fo	uls		AS	τ0		Blo	cks	,	Shooti	ng By Pe	eriod
NO.	Name	Min	M-A	M-A	M-A	OR	DR	тот	PF	FD	IP	AS	10	51	BS	BA	+/-	1 <sup>st</sup> FG%	3-24	12.5%
10	Julian Reese F	23:29	4-6	0-0	0-0	1	7	8	4	1	8	0	3	2	0	1	7	3PT%	2-16	12.5%
24	Donta Scott F	37:06	4-11	0-6	1-2	1	7	8	3	2	9	1	3	0	2	0	1	FT%	9-11	81.8%
0	Donald Carey G	26:15	0-5	0-4	3-3	1	1	2	4	5	3	1	1	0	0	0	7	2 <sup>nd</sup> FG%	14-28	50.0%
1	Jahmir Young G	35:42	6-18	1-7	5-6	1	3	4	3	7	18	7	3	1	2	2	4	3PT%	0-8	0.0%
13	Hakim Hart G	33:58	3-8	1-6	2-3	0	5	5	0	1	9	0	1	0	0	0	-8	FT%	8-11	72.7%
15	Patrick Emilien	15:40	0-2	0-0	0-0	2	3	5	1	1	0	0	0	0	1	0	-8	GM FG%	17-52	32.7%
23	Ian Martinez	13:48	0-1	0-0	4-6	0	3	3	3	3	4	0	0	0	0	0	-10	3PT%	2-24	8.3%
2	Jahari Long	05:04	0-0	0-0	0-0	1	0	1	0	0	0	0	0	0	0	0	-10	FT%	17-22	77.3%
35	Caelum Swanton-Rodger	03:42	0-0	0-0	0-0	0	0	0	1	0	0	0	0	0	0	0	-6	Dead	Ball Rebo	ounds: 4,
11	Noah Batchelor	05:16	0-1	0-1	2-2	0	1	1	1	1	2	0	0	0	0	0	8			
Tear	n					1	2	3			0		1							
Tota	ls		17-52	2-24	17-22	8	32	40	20	21	53	9	12	3	5	3	-3			
				•								To	echn	ical	Fou	ls::N	ONE			

	Tenn.	Mary.							
Diament Is and	_		Points from	Tenn.	Mary.	Period I	y Pe	riod S	coring
Biggest lead	21 (1 <sup>st</sup> 1:49)	1 (1st 17:38)	Turnovers	15	8		1st	2nd	TOT
Best Scoring Run	8(1st 13:44)	12(2 <sup>nd</sup> 7:59)	Paint	24	30	_			
Lead Changes		2	Second Chance	13	9	Tenn.	34	22	56
Times Tied		1	Fast Breaks	6	4		47	-00	50
Time with Lead	38:13	00:33	Bench	24	6	Mary.	17	36	53
C N-4 0000 D1		I	0.10(D) 4. 7-1-1 7-1-1 (	T			•	•	

- Two New York natives played massive roles in the win for the Vols. Sophomore Zakai Zeigler (Long Island) had a team-high 12 points and was named the Basketball Hall of Fame Invitational Game MVP, while true freshman Tobe Awaka (Hyde Park) scored seven points and had eight rebounds in 17 minutes—his first extended action of the season.
- Defensively, Tennessee held Maryland to 33 percent shooting for the game, including 13 percent in the first half. The Terrapins also shot just eight percent from 3-point range for the game (2-for-24).
- The Vols were stifling on the defensive end to open the game—forcing Maryland to miss 18 of its first 20 field-goal attempts. The Terrapins made just three field goals during the first half as a whole, shooting just 13 percent (3-for-24).

Tenne	essee - 70	Re	cord: 9-	2													
			FG	3P	FT	Re	bοι	ınds	Fo	uls	TP	40	то	СТ	Blo	cks	+/-
NO.	Name	Min	M-A	M-A	M-A	OR	DR	TOT	PF	FD	IP	AS	10	31	BS	BA	+/-
2	Julian Phillips	22:41	0-5	0-2	2-2	0	1	1	2	3	2	1	2	1	1	1	-6
13	Olivier Nkamhoua	29:31	7-12	2-4	0-0	0	4	4	3	1	16	5	1	1	0	0	0
33	Uros Plavsic	19:00	3-5	0-0	0-2	2	4	6	3	3	6	0	1	2	0	0	5
4	Tyreke Key (	34:21	3-10	2-7	0-0	3	0	3	1	1	8	1	3	1	0	0	-10
25	Santiago Vescovi	35:40	2-12	1-7	4-4	0	2	2	2	4	9	5	1	1	0	2	-6
0	Jonas Aidoo	11:49	1-5	0-1	0-0	1	3	4	3	0	2	1	0	0	0	0	-7
5	Zakai Zeigler	29:00	8-11	3-6	2-2	1	5	6	4	2	21	1	2	1	0	0	1
15	Jahmai Mashack	11:10	1-1	0-0	0-0	0	0	0	2	0	2	0	2	1	0	0	4
11	Tobe Awaka	06:48	2-2	0-0	0-0	1	1	2	4	0	4	0	0	0	0	0	-6
Tear	n		•	•	•	1	1	2			0		0				
Tota	ls		27-63	8-27	8-10	9	21	30	24	14	70	14	12	8	1	3	-5

Shootii	ng By Pe	riod
1 <sup>st</sup> FG%	15-34	44.1%
3PT%	5-13	38.5%
FT%	0-0	0%
2 <sup>nd</sup> FG%	12-29	41.4%
3PT%	3-14	21.4%
FT%	8-10	80%
GM FG%	27-63	42.9%
3PT%	8-27	29.6%
FT%	8-10	80.0%
Dead	Ball Rebo	unds: 1, 0

						Т	ech	nical	Fou	ıls:F	Plavs	sic 1 <sup>s</sup>	<sup>t</sup> 17:1	8Ph	illips	2 <sup>nd</sup> 1	18:24				
na - 75		Re	cord: 10	l-1																	
			FG	3P	FT	Re	bou	ınds	Fo	uls	TD	46	τ0	СТ	Blo	cks	. /	- :	Shootir	ng By Pe	eriod
Name		Min	M-A	M-A	M-A	OR	DR	TOT	PF	FD	IP	AS	10	31	BS	ВА	+/-	1 <sup>st</sup>	FG%	11-27	40.79
Azuolas Tubelis	F	34:57	7-11	0-1	5-6	4	5	9	2	4	19	1	2	1	1	1	8	;	3PT%	2-10	20.09
Oumar Ballo	С	30:06	6-10	0-0	6-7	2	6	8	2	5	18	0	3	1	2	0	10		FT%	11-12	91.79
Courtney Ramey	G	31:14	4-10	4-9	1-2	0	5	5	3	3	13	1	3	0	0	0	7	2 <sup>nd</sup>	FG%	12-27	44.49
Pelle Larsson	G	36:26	4-10	0-3	9-9	2	6	8	1	10	17	4	4	0	0	0	9	:	3PT%	3-14	21.49
Kerr Kriisa	G	32:34	2-9	1-7	3-3	0	2	2	3	1	8	5	2	0	0	0	8	1	FT%	13-15	86.79
Cedric Henderson Jr.		13:32	0-2	0-2	0-0	1	2	3	3	0	0	0	1	0	0	0	1	GM	FG%	23-54	42.69
Henri Veesaar		08:08	0-0	0-0	0-0	0	1	1	0	0	0	2	0	1	0	0	-4	11 :	3PT%	5-24	20.89
Kylan Boswell		07:44	0-1	0-1	0-0	0	0	0	0	0	0	2	0	1	0	0	-7		FT%	24-27	88.99
Adama Bal		05:19	0-1	0-1	0-0	0	0	0	1	0	0	0	0	0	0	0	-7	_	Dead I	Ball Rebo	unds: 3,
n				•		1	1	2			0		0								
ls			23-54	5-24	24-27	10	28	38	15	23	75	15	15	4	3	1	5				
	Oumar Ballo Courtney Ramey Pelle Larsson Kerr Kriisa Cedric Henderson Jr. Henri Veesaar Kylan Boswell	. Name Azuolas Tubelis F Oumar Ballo C Courtney Ramey G Pelle Larsson G Kerr Krilsa G Cedric Henderson Jr. Henri Vessaar Kylan Boswell Adama Bal	Name	Name   Min   FAA	Name   Min   F4A   MA   MA   MA   MA   MA   MA   MA	Name   Min   Fd   Min   Min	Name	Name	Name	Name   Name	Name	Name	Name	Name	Name   Name	Name	Name    Name   Min   Feb   September   Sep	Name	Name   Min   FG   MA   MA   MA   MA   MA   MA   MA   M	Name	Name

	TENN	ARIZ	Points from	TENN	A DIZ				
Biggest lead	7 (1St 0-20)	10 (2 <sup>nd</sup> 7:22)				Period b	y Pe	riod S	coring
	,	. ,	Turnovers	12	15		1st	2nd	TOT
Best Scoring Run	6(2 <sup>nd</sup> 6:00)	7(1st 4:46)	Paint	34	30	TENIN	0.5	0.5	70
ead Changes		8	Second Chance	2	15	TENN	35	35	70
Times Tied		7	Fast Breaks	10	14	ARIZ	35	40	75
Time with Lead	10:49	23:41	Bench	29	0	ANIZ	33	40	/5

- Tennessee held the nation's highest-scoring offense 17 points below its average in the five-point loss.
- Playing without preseason All-SEC wing Josiah-Jordan James, the Vols trailed by as many as 10 points late in the second half but fought back to cut Arizona's lead all the way down to just one point.
- Tennessee and Arizona went into the halftime break tied at 35 after a first half that saw the two teams trade blows the duration of the period.
- Tennessee shot 57.9 percent (11-for-19) from the field during the opening 12 minutes of the game, but ended the half at 44.1 percent after making just four of its final 15 shot attempts of the half. The Vols limited Arizona to 40.7 percent shooting in the first half-more than 13 percent lower than their nation-leading mark of 54.7 percent.
- With a nine-point outing, Santiago Vescovi reached the 1,000-point mark for his career.

							Aus	tin F	sketba Peay Boling enness	at Are	Ter na, K	noxvi	ssee le, Te	9	9e		Offi	dale: 1	loe Lindsay, Chu	Game E Attend	Corn F
Austi	n Peav - 44		R	ecord: 6	5-7												Omic	aais: J	oe Linosay, Chi.	ick Jones,	, Gerry F
wan	iii cuy - ++		- 1	FG	3P	FT	Re	bou	ınds	Fo	uls	ть	100	то	ет	Blo	ocks	+/-		ng By P	eriod
NO.	Name		Min	M-A	M-A	M-A	OR	DR	TOT	PF	FD	I.	~	10	31	BS	BA	+/-	1st FG%	9-28	32.1
0	Sean Durugord	lon F	30:37	4-16	1-8	2-2	3	3	6	1	1	11	1	0	0	0	1	-28	3PT%	2-14	14.3
24	Jalen Ware	F	29:01	2-4	0-1	0-2	2	4	6	2	1	4	1	1	1	2	1	-22	FT%	2-2	10
4	Elijah Hutchins-	-Everett C	33:58	4-11	1-4	2-2	3	0	3	2	4	11	0	4	1	0	0	-40	2 <sup>nd</sup> FG%	5-27	18.
1	Carlos Paez	G	14:47	1-2	0-1	0-0	0	0	0	2	0	2	2	2	0	0	0	-27	3PT%	3-12	25.
41	Cameron Cope	eland G	24:05	1-8	1-4	2-2	1	1	2	2	1	5	1	3	0	0	0	-34	FT%	9-12	7:
3	Caleb Stone-Ca	arrawell	22:57	1-7	1-4	2-2	1	1	2	1	2	5	2	2	1	0	0	-15	GM FG% 3PT%	14-55 5-26	25.
14	Nathan Moore		16:59	0-2	0-1	0-0	0	4	4	2	0	0	0	0	1	0	0	-28	FT%	11-14	19.: 78.
10	Guy Fauntleroy		23:51	1-5	1-3	3-4	0	0	0	2	3	6	3	1	2	0	1	-17		lall Rebo	
23	Kelechi Okword	ogwo	03:45	0-0	0-0	0-0	0	0	0	2	0	0	0	1	0	0	0	1	Dead B	all Rebo	unas:
Tear	n						1	2	3			0		1							
Tota	als			14-55	5-26	11-14	11	15	26	16	12	44	10	15	6	2	3	-42			
NO.	Name		Min	FG M-A	3Р м-А	1		bou DR		Fo PF	FD	TP	AS	то	ST	BS	ocks Ba	+/-	1 <sup>st</sup> FG%	ng By P 22-35	62.
2	Julian Phillips	F	17:38	3-5	0-1	3-3	1	4	5	3	4	9	0	1	0	1	0	12	3PT%	6-11	54.
13	Olivier Nkamho	oua F	23:45	9-11	0-0	2-3	1	4	5	0	2	20	5	2	2	0	1	37	FT%	2-5	4
33	Uros Plavsic	F	16:13	3-5	0-0	0-2	1	2	3	2	1	6	3	2	0	0	0	11	2 <sup>nd</sup> FG%	14-29	48.
4	Tyreke Key	G	19:12	3-8	2-5	0-0	1	2	3	2	2	8	5	2	1	0	0	15	3PT%	2-7	28.
25	Santiago Vesco	ovi G	29:01	6-8	5-5	1-2	1	1	2	0	3	18	5	1	3	0	0	38	FT%	4-7	57.
5	Zakai Zeigler		25:28	2-6	0-4	0-0	0	1	1	2	1	4	3	1	1	1	0	44	GM FG% 3PT%	36-64 8-18	56.
0	Jonas Aidoo		18:33	5-7	0-0	0-1	4	5	9	1	2	10	0	0	1	1	0	36	FT%	6-12	44.4 50.0
11	Tobe Awaka		16:06	3-5	0-0	0-0	4	7	11	0	0	6	1	1	0	0	0	5		all Rebo	
15	Jahmai Mashad	ck	21:23	2-7	1-2		3	2	5	0	1	5	5	0	3	0	0	26	Dead B	ali Rebo	unus.
1	B.J. Edwards		07:01	0-1	0-1		0	1	1	0	0	0	0	1	0	0	0	-6			
21	Kent Gilbert		03:43	0-0	0-0		0	1	1	1	0	0	0	2	0	0	0	-3			
24	Alec Kegler		01:57	0-1	0-0	0-0	0	0	0	1	0	0	0	0	0	0	1	-5			
Tear							1	0	1			0		0							
Tota	als			36-64	8-18	6-12	17	30	47	12	16	86	27 To	13 chn	11	3	2 lls: N	42 ONE			
	Г	APSU	Т	ENN	٦.								16	CHIN	cal	rou	115: IV	OINE			
Biac	est lead	0 (1 st 20:00	-			Points			_	PSU	+		Р	erio		_	riod	_			
			$\rightarrow$		41	Turno	vers	•	$\overline{}$	15	-	22			_	1st	2nd	I TO	TC		
		6 (1 <sup>st</sup> 4:28)		~ 11:43		Paint	-1.0			12		56	Ш.	APS	u [	22	22	4	4		
Lea	d Changes		0		- 1	Secon		Idilio	201	11	1 1	14	1 1 1		- 1			1			

· The victory marked a historic one for coach Rick Barnes, who logged his 100th home win at Thompson-Boling Arena, in his eighth season, while Tennessee (10-2) polished off an undefeated 2022 calendar year at home, going 12-0 on Rocky Top between last season and the current one.

TENN 52

34

Fast Breaks

- The Vols forced 15 APSU turnovers and poked away 11 steals.
- Tennessee took a 52-22 lead into halftime

Times Tied

NC44

## **BOX SCORES**



Official Basketball Box Score - Final Tennessee at Ole Miss

Official Basketball Box Score - Fin Tennessee at South Carolina

NC44	
T	•

Tenn	essee - 63		Re	cord: 11	-2 (1-0	)															
				FG	3P	FT	Re	bou	nds	Fo	uls	Ŧ	AS	Τ0	СТ	Blo	cks	+/-	Shooti	ng By Pe	eriod
NO.	Name		Min	M-A	M-A	M-A	OR	DR	тот	PF	FD	IP	AS	10	31	BS	BA	+/-	1st FG%	9-24	37.59
2	Julian Phillips	T	25:55	2-5	0-1	0-0	2	4	6	2	0	4	0	0	2	0	0	0	3PT%	2-8	25.09
13	Olivier Nkamhoua	F	21:24	4-8	0-0	0-0	0	1	1	5	1	8	2	1	0	0	1	0	FT%	8-11	72.79
33	Uros Plavsic	F	11:12	0-1	0-0	0-0	0	3	3	1	0	0	0	2	0	0	0	6	2 <sup>nd</sup> FG%	12-25	48.09
4	Tyreke Key	G	18:31	0-2	0-2	3-5	0	3	3	1	4	3	1	2	0	0	0	-3	3PT%	1-7	14.39
25	Santiago Vescovi	G	37:09	8-14	3-7	3-7	0	1	1	1	6	22	1	1	2	0	0	7	FT%	10-15	66.79
0	Jonas Aidoo		28:50	4-8	0-1	0-0	6	7	13	1	2	8	2	2	0	3	2	-5	GM FG%	21-49	42.99
5	Zakai Zeigler		28:35	2-9	0-4	9-10	1	0	1	2	5	13	3	2	2	1	1	2	3PT%	3-15	20.09
11	Tobe Awaka		06:18	1-2	0-0	2-2	1	1	2	3	1	4	1	1	0	0	0	1	FT%	18-26	69.29
15	Jahmai Mashack		22:06	0-0	0-0	1-2	1	2	3	0	2	1	3	1	2	0	0	12	Dead	Ball Rebo	ounds: 4
Tear	n				•		0	5	5			0		2							
Tota	ls			21-49	3-15	18-26	11	27	38	16	21	63	13	14	8	4	4	4			

													Te	echn	ical	Foul	s::N	ONE			
Ole N	liss - 59		Re	cord: 8-	5 (0-1)																
				FG	3P	FT	Re	bou	ınds	Fo	uls	ΤD	AS	Τ0	СТ	Blo	cks	+/-	Shooti	ing By Pe	riod
NO.	Name		Min	M-A	M-A	M-A	OR	DR	TOT	PF	FD	IP	AS	10	31	BS	BA	+/-	1st FG%	12-26	46.2%
00	Jayveous McKinnis	F	14:08	2-2	0-0	1-2	2	2	4	1	1	5	0	0	1	1	0	-1	3PT%	4-12	33.3%
3	Myles Burns	F	31:36	1-4	0-1	3-4	0	6	6	4	3	5	1	0	0	0	0	-4	FT%	6-8	75%
4	Jaemyn Brakefield	F	31:21	5-9	4-4	4-6	1	3	4	2	5	18	0	4	0	1	2	-2	2 <sup>nd</sup> FG%	7-25	28.0%
2	TJ Caldwell	G	16:07	0-2	0-1	1-2	0	2	2	3	1	1	1	1	0	0	0	1	3PT%	4-13	30.8%
11	Matthew Murrell	G	33:43	1-11	1-9	2-2	0	0	0	5	1	5	3	4	1	0	0	-5	FT%	7-10	70%
24	Daeshun Ruffin		14:23	4-9	1-4	0-0	0	2	2	3	2	9	2	1	0	0	1	-4	GM FG%	19-51	37.3%
10	Theo Akwuba		25:33	2-4	0-0	2-2	1	4	5	0	2	6	0	0	2	1	1	-4	3PT%	8-25	32.0%
1	Amaree Abram		16:52	4-9	2-5	0-0	1	0	1	3	1	10	0	2	0	1	0	-1	FT%	13-18	72.2%
12	Malique Ewin		06:42	0-0	0-0	0-0	0	1	1	0	0	0	0	2	0	0	0	3	Dead	Ball Rebo	ounds: 3,
14	Tye Fagan		07:38	0-1	0-1	0-0	0	0	0	0	0	0	0	1	0	0	0	2			
21	Robert Allen		01:57	0-0	0-0	0-0	0	0	0	0	0	0	0	0	0	0	0	-5			
Tear	n						2	1	3			0		0							
Tota	ls			19-51	8-25	13-18	7	21	28	21	16	59	7	15	4	4	4	-4			

Technical Fouls::NONE

	VOLS	OM	Points from	VOLS	OM				
Biggest lead	7 (2 <sup>nd</sup> 7:52)	10 (1 <sup>st</sup> 8:24)		15	13	Period b	_	_	,
Deat Cooring Dun		- ( - /	Turriovers				1st	2nd	TOT
Best Scoring Run	7(2 <sup>110</sup> 9:12)	7(15 8:24)	Paint	30	20	VOLS	28	35	63
Lead Changes		2	Second Chance	16	8	VOLS	20	33	63
Times Tied		7	Fast Breaks	8	5	ОМ	34	25	59
Time with Lead	12:57	21:59	Bench	26	25	OW	34	23	35

- The Volunteers fell behind by as many as 10 points in the first half and trailed for nearly 22 minutes of game time but were able to secure their first true road win of the season and begin conference play in the win column.
- It marked the second straight season in which Tennessee has erased a double-figure deficit to come from behind and defeat the Rebels. Last season in Knoxville, the Vols came back from down 12 to defeat Ole Miss in overtime, 66-60.
- After the Vols trailed by six points at halftime and had played from behind for almost the entirety of the first half, Tennessee's defense put on the clamps coming out of the break-forcing Ole Miss to misfire on seven of its first eight field goal attempts of the period.
- As a team, Ole Miss shot just 28 percent in the second half, compared to 46 percent in the first half.

Official Basketball Box Score - Final Mississippi State at Tennessee 01/03/23 Thompson-Boling Arena, Knoxville, Tenness 2022-23 Tennessee Men's Basketball Officials: Pat Adams, Joe Lindsay, Courtney Green sissippi State - 53 3P FT Rebounds Fouls
M-A M-A OR DR TOT PF FD FG M-A TP AS TO ST Blocks \* FG% 7-23 3PT% 2-11 FT% 6-8 Min NO. Name D.J. Jeffries Tolu Smith F 23:06 F 22:04 2-8 3-6 1-3 3-4 1-3 -30 -28 -14 18.2% 1 4 9 0 2 15 3 1 3 0 0 0 0 3 2 2 0 2 2 2 0 0 0 2 2 0 1 4 0 1 9 1 1 2 0 0 0 dFG% 14-30 46.7% 3PT% 2-7 28.6% FT% 1-9 11.1% 14 Tyler Stevensor F 16:39 7-10 10 Dashawn Davis G 25:32 1-3 -16 -16 -10 -16 Eric Reed, Jr. Cameron Matthew Shakeel Moore G 12:31 16:25 16:47 0-2 1-2 1-4 MFG% 21-53 3PT% 4-18 FT% 7-17 13 Will McNair Jr. 15:17 0-3 -9 -15 -10 0 -2 -4 1-2 1-3 3-4 0-0 1-2 2-3 0-2 0-2 1-3 1-2 2 Jamel Horton Jr.12 KeShawn Murphy 0 Kimani Hamilton 08:20 0 0 0 Kimani Hamilton
 Martavious Russell 1-6 10:42 0-0 Isaac Stansbury 0-0 0-0 21-53 4-18 7-17 10 9 19 10 18 53 12 12 8 1 5 -34 Totals

													16	cnn	icai	rou	S: 1V	OINE			
Tenn	essee - 87		Re	cord: 1	2-2 (2-0	)															
				FG	3P	FT	Re	bou	ınds	Fo	uls	тп	۸0	то	ОТ	Blo	cks	+/-	Shootin	ng By P	eriod
NO.	Name		Min	M-A	M-A	M-A	OR	DR	TOT	PF	FD		~	10	31	BS	BA	-/-	1st FG%	17-27	63.0%
2	Julian Phillips	F	27:08	5-6	1-1	0-0	2	5	7	2	1	11	1	2	0	0	0	29	3PT%	9-14	64.3%
13	Olivier Nkamhoua	F	18:33	5-5	0-0	0-0	0	0	0	0	4	10	2	3	0	0	0	20	FT%	3-3	100%
33	Uros Plavsic	F	15:23	5-5	0-0	0-0	0	3	3	2	0	10	1	1	0	1	0	11	2 <sup>nd</sup> FG%	19-25	76.0%
4	Tyreke Key	G	20:49	2-5	2-5	0-0	0	3	3	3	0	6	2	2	0	0	0	6	3PT%	3-7	42.9%
25	Santiago Vescovi	G	26:51	4-8	4-8	2-2	0	3	3	1	2	14	2	1	2	0	1	31	FT%	0-0	0%
0	Jonas Aidoo		13:38	1-2	0-0	0-0	1	4	5	3	1	2	4	1	1	1	0	7	GMFG%	36-52	69.2%
5	Zakai Zeigler		23:57	4-7	3-5	0-0	0	4	4	2	1	11	10	2	3	0	0	24	3PT%	12-21	57.1%
30	Josiah-Jordan James		16:51	3-5	2-2	0-0	0	0	0	1	0	8	4	0	1	0	0	14	FT%	3-3	100.0%
15	Jahmai Mashack		17:20	2-2	0-0	0-0	1	1	2	3	0	4	2	2	0	1	0	6	Dead B	all Rebo	unds: 0,
11	Tobe Awaka		15:52	4-5	0-0	1-1	3	3	6	1	1	9	0	1	0	0	0	14			
31	Isaiah Sulack		01:49	0-1	0-0	0-0	0	0	0	0	0	0	0	0	0	0	0	4			
35	Colin Coyne		01:49	1-1	0-0	0-0	0	1	1	0	0	2	0	0	0	2	0	4			
Toor						_	_	^	^	-		^		^		_		$\neg$			

36-52 12-21 3-3 7 27 34 18 10 87 28 15 7 5 1 34

	MSST	TENN			
			Points from	MSST	TEN
		36 (2 <sup>nd</sup> 8:38)	Turnovers	13	20
Best Scoring Run	8 (2 nd 19:18)	16 (1 st 15:34)	Paint	20	42
Lead Changes		0	Second Chance	3	9
Times Tied		0	Fast Breaks	8	6
Time with Lead	00:00	39:38	Bench	21	36

Points from	MSST	TENN	Period b	y Pe	riod S	coring
Turnovers	13	20		1st	2nd	TOT
Paint	20	42				
Second Chance	3	9	MSST	22	31	53
Fast Breaks	8	6	TENN	46	41	87
Bench	21	36	IENN	46	41	87
			•			

Technical Fouls: NONE

- Tennessee recorded the fourth-highest field-goal percentage in program history, shooting 69.2 percent in the 34-point triumph—the largest margin of victory in the history of the 133-game series. The Vols connected on 76 percent of their field-goal attempts in the second half.
- Vols sophomore Zakai Zeigler recorded his first career double-double (11 points, 10 assists).

Tenn	essee - 85		Re	cord: 13	-2 (3-0)													
				FG	3P	FT	Re	bou	nds	Fo	uls	TP	46	то	СТ	Blo	cks	+/-
NO.	Name		Min	M-A	M-A	M-A	OR	DR	TOT	PF	FD	IP	AS	10	31	BS	BA	+/-
2	Julian Phillips	F	24:39	3-4	1-1	1-2	0	1	1	2	1	8	1	0	1	0	0	27
13	Olivier Nkamhoua	F	22:35	10-10	1-1	0-0	4	6	10	0	0	21	0	2	1	0	0	29
33	Uros Plavsic	F	14:50	3-5	0-0	0-0	4	4	8	2	2	6	0	1	0	0	1	4
4	Tyreke Key	G	25:21	1-7	1-4	0-0	1	3	4	3	2	3	2	2	0	0	0	23
25	Santiago Vescovi	G	23:05	5-9	2-4	0-0	0	4	4	3	2	12	4	0	2	0	1	26
0	Jonas Aidoo		19:41	6-9	2-3	1-2	1	2	3	1	1	15	1	2	1	2	0	23
5	Zakai Zeigler		19:10	1-5	1-2	0-0	0	3	3	3	1	3	8	2	4	0	1	24
15	Jahmai Mashack		16:17	0-6	0-2	0-0	1	2	3	2	0	0	0	2	4	1	2	12
30	Josiah-Jordan James		17:31	4-9	2-5	2-2	1	2	3	0	1	12	2	1	0	0	0	27
11	Tobe Awaka		10:55	2-4	0-0	1-1	4	2	6	2	1	5	1	1	0	0	0	20
1	B.J. Edwards		03:34	0-0	0-0	0-0	0	1	1	0	0	0	0	0	0	0	0	3
31	Isaiah Sulack		01:11	0-0	0-0	0-0	1	0	1	0	0	0	0	1	0	0	0	-2
35	Colin Coyne		01:11	0-0	0-0	0-0	0	0	0	0	0	0	0	0	0	0	0	-1
Tear	n						1	0	1			0		0				
Tota	le			35-68	10-22	5.7	18	30	48	18	11	85	10	1/	13	3	5	43

/_		Shooti	ng By Pe	riod
-	1 <sup>st</sup>	FG%	17-28	60.7%
7	il	3PT%	5-8	62.5%
9		FT%	4-5	80%
ŀ	2 <sup>nd</sup>	FG%	18-40	45.0%
3		3PT%	5-14	35.7%
6		FT%	1-2	50%
3	GN	IFG%	35-68	51.5%
4		3PT%	10-22	45.5%
2		FT%	5-7	71.4%
7		Dead	Ball Rebo	unds: 0, 0
_				

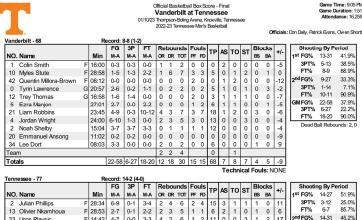
													Te	echn	ical	Foul	s::N	ONE
South	Carolina - 42		Re	cord: 7-	8 (0-2)													
				FG	3P	FT	Re	bou	ınds	Fo	uls	ΤP	AS	то	ет	Blo	cks	+/-
NO.	Name		Min	M-A	M-A	M-A	OR	DR	TOT	PF	FD	11	АЗ	10	31	BS	BA	+/-
10	Hayden Brown	F	19:53	2-3	0-1	2-2	0	2	2	4	3	6	1	1	2	1	0	-22
23	Gregory "GG" Jackson II	F	21:40	0-8	0-4	0-0	0	1	1	1	1	0	0	4	0	0	0	-33
31	Benjamin Bosmans- Verdonk	F	14:37	0-1	0-0	0-0	1	1	2	3	0	0	0	0	0	0	0	-18
2	Chico Carter, Jr.	G	31:20	1-5	1-5	2-2	0	3	3	1	3	5	1	4	2	1	0	-29
5	Meechie Johnson	G	31:42	6-16	1-9	6-6	0	2	2	0	5	19	1	5	2	0	0	-37
33	Josh Gray		16:07	1-3	0-0	0-0	5	0	5	1	1	2	0	1	2	0	0	-23
12	Zachary Davis		13:25	0-2	0-1	0-0	0	2	2	0	0	0	2	0	1	2	1	-12
1	Jacobi Wright		25:51	1-4	1-3	4-4	0	0	0	0	3	7	0	1	0	0	0	-28
4	Tre-Vaughn Minott		05:00	0-0	0-0	0-1	0	1	1	0	1	0	0	0	0	1	0	2
30	Daniel Hankins-Sanford		08:50	1-3	1-1	0-0	0	1	1	1	1	3	0	0	1	0	2	-3
44	Ford Cooper Jr.		09:29	0-3	0-2	0-0	0	0	0	0	0	0	0	1	0	0	0	-12
21	Ja'Von Benson		02:06	0-0	0-0	0-0	0	0	0	0	0	0	0	0	0	0	0	0
Tear	n						1	1	2			0		1				
Tota	ls			12-48	4-26	14-15	7	14	21	11	18	42	5	18	10	5	3	-43
										_			T		:1	F	NI	ONE

Shooti	ng By Pe	riod
1st FG%	7-27	25.9%
3PT%	1-13	7.7%
FT%	6-6	100%
2 <sup>nd</sup> FG%	5-21	23.8%
3PT%	3-13	23.1%
FT%	8-9	88.9%
GM FG%	12-48	25.0%
3PT%	4-26	15.4%
FT%	14-15	93.3%

Dead	Ball	Reb	ound	s:	0,

	TEN	USC							
			Points from	TEN	USC	Period	by P	eriod S	corina
Biggest lead	45 (2 <sup>nd</sup> 1:24)	0 (1 <sup>st</sup> 20:00)	Turnovers	20	4		1st	2nd	TOT
Best Scoring Run	15(2 <sup>nd</sup> 9:33)	5(2 <sup>nd</sup> 4:47)	Paint	36	16				
Lead Changes	C	)	Second Chance	20	2	TEN	43	42	85
Times Tied	C		Fast Breaks	8	6	usc	21	21	42
Time with Lead	39:14	00:00	Bench	35	12	USC	21	21	42

- The Vols' 43-point margin of victory marked the third-largest margin of victory in a road game in program history and largest since Feb. 8, 1965. It's also tied for the fourth-largest win over an SEC team in program history.
- Olivier Nkamhoua led the Vols in scoring and rebounding and tallied his third career double-double, posting a 21-point, 10-rebound effort. Nkamhoua's 21 points came by way of 10-for-10 shooting from the field, which tied a program record for field goal makes without a miss in a single game.



Tenr	iessee - //		ĸ	ecord: '	14-2 (4	HO)													
				FG	3P	FT	Re	bou	ınds	Fo	uls	TD	40	то	ет	Blo	cks	+/-	ΙГ
NO.	. Name		Min	M-A	M-A	M-A	OR	DR	TOT	PF	FD	115	AS	10	31	BS	BA	T/-	1
2	Julian Phillips	F	28:34	6-9	0-1	3-4	2	4	6	2	4	15	3	1	1	1	0	11	П
13	Olivier Nkamhoua	F	28:53	2-7	0-1	2-2	2	3	5	1	1	6	2	1	0	1	0	6	ıL
33	Uros Plavsic	F	14:42	4-7	0-0	3-3	4	2	6	1	2	11	0	0	3	1	2	17	2
4	Tyreke Key	G	24:28	3-8	2-4	0-0	2	0	2	0	2	8	2	1	0	1	0	13	П
25	Santiago Vescovi	G	26:28	6-9	3-6	0-0	0	6	6	3	2	15	3	1	0	0	0	12	П
0	Jonas Aidoo		21:37	3-5	0-1	2-2	0	2	2	3	1	8	1	1	0	1	1	0	ľ
11	Tobe Awaka		01:56	0-0	0-0	0-0	0	0	0	0	0	0	0	0	0	0	0	5	П
5	Zakai Zeigler		31:46	2-5	1-2	2-2	0	4	4	3	2	7	9	3	0	0	1	-1	L
15	Jahmai Mashack		05:28	0-1	0-0	0-0	2	0	2	1	0	0	0	1	0	0	0	-10	
30	Josiah-Jordan James		16:08	2-7	1-6	2-2	0	1	1	1	1	7	0	0	0	0	0	-8	
Tea	Team 0 2 2 0 2																		
Tot	otals   28-58   7-21   14-15   12   24   36   15   15   77   20   11   4   5   4   9																		
													Ta	aba	inal	Earl	. N	ONE	

S	hootir	ng By P	eriod
1st F	G%	14-27	51.9%
:	PT%	3-12	25.0%
F	т%	6-7	85.7%
2 <sup>nd</sup> F	G%	14-31	45.2%
3	PT%	4-9	44.4%
F	т%	8-8	100%
GMF	G%	28-58	48.3%
3	PT%	7-21	33.3%
L F	т%	14-15	93.3%
	Dead B	all Rebo	unds: 1, 0
l			

						recillica	rou	15. 140	INE
	VANDY	TENN	Points from	VANDY	TENN	Dealer die	. D	110	
Biggest lead	2 (1 st 0:00)	17 (2 nd 4:29)	Turnovers	15	10	Period by	_	2nd	
Best Scoring Run 7 (1 st 0:00) 9 (1 st		9 (1 st 9:11)		30	34		100		
Lead Changes	, , , , ,	2	Second Chance		8	VANDY	39	29	68
Times Tied		3	Fast Breaks	4	6	TENN	37	40	77
Time with Lead	00:51	37:28	Bench	55	22	IENN	3/	40	//

- Tennessee has now won 11 consecutive games against Vanderbilt, matching UT's longest win-streak in series history (1943-49)
- The Dores held a 39-37 lead going into halftime, just the second time this year the Vols trailed at
- The Vols responded out of the half with urgency, rattling off a quick nine-point run.

## **BOX SCORES**

T

#### Official Basketball Box Score - Final Kentucky at Tennessee 01/14/23 Thompson-Boling Arena, Knoxville, Tennessee 2022-23 Tennessee Men's Basketball

Game Time: 12:04 PM Game Duration: 2:22 Attendance: 21 678

Official Basketball Box Score - Final **Tennessee at LSU**01/21/23 Maravich Assembly Center, Baton Roug
2022-23 Men's Basketball

Game Time: 3:00 Pl Game Duration: 1:5

officials: Joe Lindsay, Olandis Poole, Owen Sh

						2022	-23 11	al II Rasa	oc iv	CIIO	Dasne	ALUGIII				Offic	ials: T	erry Oglesby, P	at Adams,	Chuck Jor
Kentı	ucky - 63	R	ecord:	11-6 (2	-3)															
			FG	3P	FT	Re	bou	ınds	Fo	uls	ть	۸۵	то	ет	Blo	cks	+/-	Shootin	ıg By Pe	eriod
NO.	Name	Min	M-A	M-A	M-A	OR	DR	TOT	PF	FD	' '	~	١.	31	BS	BA	-/-	1st FG%	11-30	36.7%
0	Jacob Toppin F	32:45	1-5	0-0	3-5	2	6	8	1	5	5	5	3	0	0	0	10	3PT%	3-10	30.0%
24	Chris Livingston F	17:53	2-5	0-0	2-2	1	3	4	2	1	6	0	1	1	1	1	-5	FT%	8-9	88.9%
34	Oscar Tshiebwe F	39:05	6-12	0-0	3-4	4	9	13	3	4	15	1	0	1	0	1	7	2 <sup>nd</sup> FG%	7-21	33.3%
1	CJ Fredrick G	36:51	4-11	3-9	2-2	0	2	2	1	3	13	1	2	0	0	0	8	3PT%	2-6	33.3%
22	Cason Wallace G	22:27	0-3	0-1	0-0	0	3	3	4	1	0	6	5	2	0	0	6	FT%	14-16	87.5%
12	Antonio Reeves	30:12	4-10	2-6	8-8	0	4	4	3	7	18	1	4	0	0	0	13	GM FG%	18-51	35.3%
3	Adou Thiero	12:37	0-3	0-0	4-4	0	0	0	3	3	4	0	2	2	0	1	-1	3PT%	5-16	31.3%
55	Lance Ware	07:15	1-1	0-0	0-0	1	2	3	1	0	2	0	1	0	0	0	-3	FT%	22-25	88.0%
33	Ugonna Onyenso	00:55	0-1	0-0	0-0	2	0	2	0	0	0	0	0	0	0	0	0	Dead B	all Rebo	unds: 0, 2
Tear	eam .						1	4			0		1							
Tota	als		18-51	5-16	22-25	13	30	43	18	24	63	14	19	6	1	3	7			

Tedifical Folia. Note:																					
Tenr	essee - 56		R	cord:	14-3 (4	-1)															
				FG	3P	FT	Re	boι	ınds	Fo	uls	ΤD	40	то	СТ	Blo	cks	+/-	Shootii	ng By Pe	riod
NO.	Name		Min	M-A	M-A	M-A	OR	DR	TOT	PF	FD		^3	ייון	31	BS	BA	+/-	1st FG%	11-25	44.0%
2	Julian Phillips	F	17:58	1-2	0-0	0-0	1	2	3	4	1	2	0	2	0	1	0	8	3PT%	2-9	22.2%
13	Olivier Nkamhoua	F	13:31	1-3	0-1	0-1	0	2	2	3	1	2	1	2	1	0	0	-9	FT%	2-3	66.7%
33	Uros Plavsic	F	25:23	9-11	0-0	1-2	2	1	3	5	2	19	1	1	0	1	0	13	2nd FG%	12-32	37.5%
4	Tyreke Key	G	31:27	2-6	1-4	2-2	0	1	1	2	4	7	2	0	1	0	0	-10	3PT%	1-12	8.3%
25	Santiago Vescovi	G	32:19	4-13	1-6	4-5	0	1	1	3	7	13	1	1	4	0	1	-1	FT%	5-7	71.4%
0	Jonas Aidoo		13:58	0-1	0-1	0-0	0	4	4	0	0	0	1	1	0	1	0	-15	GM FG%	23-57	40.4%
5	Zakai Zeigler		27:07	3-12	0-3	0-0	0	0	0	4	1	6	7	2	1	0	0	-8	3PT%	3-21	14.3%
30	Josiah-Jordan James		27:33	2-8	1-6	0-0	0	5	5	2	2	5	4	1	0	0	0	-5	FT%	7-10	70.0%
15	Jahmai Mashack		04:45	0-0	0-0	0-0	0	1	1	1	0	0	0	0	0	0	0	-8	Dead B	all Rebou	unds: 1, 4
11	Tobe Awaka		05:59	1-1	0-0	0-0	0	1	1	0	0	2	0	0	0	0	0	0			
Team							1	1	2			0		1				$\Box$			
Tota	als			23-57	3-21	7-10	4	19	23	24	18	56	17	11	7	3	1	-7			
•					•		•						Te	echn	ical	Fou	ls: N	ONE			

						i commo		13.140	140
	CATS	TENN	Points from	CATS	TENN	Period b	D.	-110	
Biggest lead	9 (2 nd 18:04)	0 (4 St 47 05)				Period I	y Pe	rioa S	coring
				11	18		1st	2nd	тот І
Best Scoring Run	Best Scoring Run 10 (1 st 12:23) 8 (1 st 17:25)			18	36				
Lead Changes	10	3	Second Chance	12	4	CATS	33	30	63
Times Tied	8	3	Fast Breaks	7	2	TENN	26	30	56
Time with Lead	25:37	11:38	Bench	24	13	IENN	Zn.	30	ac

- UK capitalized on strong rebounding, besting the Vols 43-23 on the boards. Despite being outrebounded, Tennessee found its offensive stride in the paint, doubling up the Wildcats, 36-18, in that category.
- Tennessee senior **Uros Plavsic** answered the bell in the post, dropping a career-high 19 points on 9-of-11 shooting. He did so largely battling Kentucky big **Oscar Tshiebwe**, a physical matchup on both ends of the floor that lasted the duration of the game.
- During a halftime ceremony, Tennessee legend **Chris Lofton** (2004-08) became the fifth Vol ever to have his jersey retired.

	NC	ДД
	Tenne	essee - 77
	NO.	Name
	2	Julian Phil
l	13	Olivier Nka
ı	5	Zakai Zeig

Tenne	essee - 77	-3 (6-1)																
				FG	3P	FT	Re	bou	nds	Fo	uls	TP	۸6	то	ст	Blo	cks	+/-
NO.	Name		Min	M-A	M-A	M-A	OR	DR	TOT	PF	FD	IP	AS	10	31	BS	ВА	+/-
2	Julian Phillips	F	23:10	2-6	2-3	4-4	1	3	4	4	3	10	1	1	2	0	0	15
13	Olivier Nkamhoua	F	16:47	1-4	0-1	0-0	1	2	3	4	1	2	0	1	0	1	0	-10
5	Zakai Zeigler	G	37:15	5-12	2-8	0-0	0	2	2	0	2	12	10	1	2	2	0	27
25	Santiago Vescovi	G	30:58	2-7	2-7	0-0	0	2	2	0	1	6	3	0	0	0	0	22
30	Josiah-Jordan James	G	30:45	9-16	4-6	0-0	2	5	7	3	3	22	1	2	3	0	0	22
0	Jonas Aidoo		20:07	3-5	0-1	2-2	5	2	7	2	2	8	0	1	0	1	0	26
4	Tyreke Key		17:44	4-10	2-5	0-0	4	3	7	0	2	10	0	0	1	0	0	4
11	Tobe Awaka		12:21	2-3	0-0	0-0	0	0	0	3	0	4	0	0	0	0	0	4
15	Jahmai Mashack		10:53	1-2	0-1	1-2	1	1	2	1	2	3	0	0	0	0	0	-5
Tear	n						0	0	0			0		2				
Tota	ls		29-65	12-32	7-8	14	20	34	17	16	77	15	8	8	4	0	21	
													T	echr	iical	Fou	ls::N	ONE

	Shooti	ng By Pe	riod
	1st FG%	13-33	39.4%
	3PT%	8-19	42.1%
)	FT%	5-6	83.3%
•	2 <sup>nd</sup> FG%	16-32	50.0%
	3PT%	4-13	30.8%
:	FT%	2-2	100%
	GM FG%	29-65	44.6%
	3PT%	12-32	37.5%
	FT%	7-8	87.5%
	Dead	Ball Rebo	unds: 1, 0
П			

						- 10	ecnn	icai	rou	IS:.IV	OINE										
LSU -	56		Re	cord: 12	-7 (1-6	i)															
				FG	3P	FT	Re	ebou	ınds	Fo	uls	TD	46	то	СТ	Blo	cks		Shooti	ng By P	eri
NO.	Name		Min	M-A	M-A	M-A	OR	DR	TOT	PF	FD	IP	AS	10	31	BS	ВА	+/-	1 <sup>st</sup> FG%	8-22	
12	KJ Williams	F	28:58	7-16	2-6	0-1	1	3	4	2	3	16	0	1	0	0	0	-21	3PT%	2-14	
20	Derek Fountain	F	20:22	2-3	0-0	2-2	2	1	3	3	3	6	0	3	0	0	1	-8	FT%	4-5	
1	Cam Hayes	G	26:14	1-5	1-5	0-0	0	3	3	2	2	3	4	0	0	0	0	-9	2 <sup>nd</sup> FG%	13-22	
11	Justice Williams	G	35:06	1-3	1-1	2-2	0	2	2	0	1	5	4	2	1	0	1	-14	3PT%	2-2	1
44	Adam Miller	G	28:53	1-5	0-3	1-1	0	2	2	3	1	3	0	6	0	0	1	-18	FT%	6-12	
0	Trae Hannibal		24:52	5-6	0-0	0-0	0	3	3	4	0	10	0	4	1	0	1	-15	GM FG%	21-44	
13	Jalen Reed		22:01	3-5	0-1	3-7	2	3	5	1	4	9	0	3	0	0	0	-19	3PT%	4-16	
4	Kendal Coleman		09:42	1-1	0-0	2-4	1	1	2	1	3	4	0	0	0	0	0	0	FT%	10-17	
34	34 Shawn Phillips Jr. 03:52 0-0 0-0 0-0						0	0	0	0	0	0	0	0	0	0	0	-1	Dead	Ball Reb	our
Tear	eam						1	4	5			0		0							
Tota	ls			21-44	4-16	10-17	7	22	29	16	17	56	8	19	2	0	4	-21			
							т.	aahn	iool	Eau	InN	ONE									

							Tec	hnical	Fouls::	ION
	TEN	LSU	Points from	TEN	LSU	Dariod	hy D	ariad S	Scoring	ſ
Biggest lead	27 (2 <sup>nd</sup> 11:38)	2 (1 <sup>st</sup> 19:20)	Turnovers	33	7	1 61100	1st	2nd	TOT	ĺ
Best Scoring Run	10(1st 1:20)	6(2 <sup>nd</sup> 9:32)	Paint	30	32	TEA.	-00			ı
Lead Changes	5		Second Chance	20	12	TEN	39	38	77	ı
Times Tied	0		Fast Breaks	10	1	LSU	22	34	56	ı
Time with Lead	36:59	02:21	Bench 25		23	LSU	22	34	36	ı

- Tennessee scored 33 points off of turnovers, while LSU had just seven.
- Tennessee made a total of 13 shots in the first half—eight of which were 3-point baskets.
- The win at LSU's Pete Maravich Assembly Center marked Tennessee's first win in Baton Rouge since 2015. The Vols had previously lost four straight games at LSU.
- For the first time all season, Tennessee trotted out a small-ball starting lineup of **Zakai Zeigler**, **Santiago Vescovi**, **Julian Phillips**, **Josiah-Jordan James** and **Olivier Nkamhoua**.
- Zeigler, the SEC's assists leader in conference play, compiled a 12-point, 10-assist performance while making his second consecutive start.

**NC44** 

NO. Name

2 Julian Phillips
13 Olivier Nkamhoua
33 Uros Plavsic
5 Zakai Zeigler
30 Josiah-Jordan James
0 Jonas Aidoo
11 Tobe Awaka

15 Jahmai Mashack

#### Official Basketball Box Score - Final **Tennessee at Mississippi St.** 01/17/23 Humphrey Colseum, Starkville

Rebounds Fouls
OR DR TOT PF FD

TP AS TO ST

Technical Fouls: NONE

Game Time: 6:01 PM Game Duration: 2:12

,	Shootii	ng By Pe	eriod
-	1st FG%	8-25	32.0%
5	3PT%	2-15	13.3%
	FT%	5-5	100%
1	2 <sup>nd</sup> FG%	15-26	57.7%
1	3PT%	8-9	88.9%
1	FT%	9-10	90%
	GM FG%	23-51	45.1%
	3PT%	10-24	41.7%
9	FT%	14-15	93.3%
1		Ball Rebo	

													Te	echn	ical	Fou	ls::N	ONE			
Missi	ssippi St 59		Re	cord: 12	-6 (1-5	)															
				FG	3P	FT	Re	bou	nds	Fo	uls	ΤP	40	то	СТ	Blo	cks	+/-	Shooti	ng By Pe	eriod
NO.	Name		Min	M-A	M-A	M-A	OR	DR	тот	PF	FD	IP	AS	10	31	BS	BA	+/-	1st FG%	8-26	30.8%
0	D.J. Jeffries	F	30:00	3-6	2-2	1-2	1	3	4	3	2	9	0	2	3	0	2	-12	3PT%	1-8	12.5%
1	Tolu Smith	F	29:29	4-11	0-0	3-6	8	2	10	1	5	11	0	3	0	2	2	-17	FT%	6-11	54.5%
4	Cameron Matthews	F	36:23	1-6	0-3	1-2	2	5	7	4	1	3	2	0	2	0	1	-12	2 <sup>nd</sup> FG%	11-31	35.5%
10	Dashawn Davis	G	36:00	3-10	2-6	1-2	0	2	2	2	3	9	5	3	2	0	3	-9	3PT%	6-18	33.3%
11	Eric Reed, Jr.	G	11:36	3-7	1-5	0-0	1	0	1	3	0	7	0	0	0	0	0	0	FT%	8-11	72.7%
3	Shakeel Moore		28:30	5-13	2-7	8-8	1	1	2	1	5	20	2	1	3	0	1	-11	GM FG%	19-57	33.3%
14	Tyler Stevenson		04:18	0-1	0-0	0-0	0	0	0	1	0	0	0	0	0	0	0	4	3PT%	7-26	26.9%
13	Will McNair Jr.		10:31	0-1	0-1	0-2	0	2	2	0	2	0	0	0	0	0	0	6	FT%	14-22	63.6%
30	Shawn Jones, Jr.		11:09	0-1	0-1	0-0	0	0	0	2	0	0	0	0	0	1	0	2	Dead	Ball Rebo	ounds: 4, 0
5	Kimani Hamilton		02:04	0-1	0-1	0-0	0	0	0	0	0	0	0	0	0	0	0	-6			
Tear	n						1	2	3			0		1							
Tota	ls			19-57	7-26	14-22	14	17	31	17	18	59	9	10	10	3	9	-11			

	TEN	MSU							
Biggest lead	in conditions		Points from	TEN	MSU	Period	by Pe	eriod S	coring
biggest lead	12 (2 <sup>nd</sup> 1:33)	9 (15 6:48)	Turnovers	13	20		1st	2nd	TOT
Best Scoring Run	8(2 <sup>nd</sup> 14:30)	7(1st 13:07)	Paint	22	24				
Lead Changes	7	7		11	11	TEN	23	47	70
Times Tied	8		Fast Breaks	4	7	MSU	23	36	59
Time with Lead	12:54	18:17	Bench		20	WISU	23	30	59
	•						•	•	

M-A M-A 6-12 2-4 2-3 1-1 1-4 0-0

4-10 6-6 1 5 6 3-7 0-0 0 4 4 0-0 0-0 1 3 4 0-0 2-3 0 1 1

0-2 0-0

4-4 5 6 11 2-2 1 8 9 0-0 1 1 2

Min

37:56 27:26 20:49

G 40:00 7-14 G 33:31 5-12 17:27 1-1 10:12 1-1

12:39

- Tennessee was playing without two starters—Santiago Vescovi (injury) and Tyreke Key (illness).
- Making his first start since November, **Zakai Zeigler** posted a career-high 24 points—16 of which came in the second half—along with a career-high-tying six rebounds and four assists in a career-high 40 minutes.
- Despite making just five of its first 20 shot attempts to start the game and not holding a lead in the
  first half, Tennessee was able to knot the game up at 23 at halftime thanks to a 13-4 run to end the half.
- As a team, Tennessee was 8-for-9 from 3-point range in the second half.
- Zeigler became the first Vol to play 40 minutes in a regulation game since **Jordan Bowden** did so in a win at Missouri on Jan. 7, 2020.
- Shakeel Moore led MSU with 20 points.

NC44

#### Official Basketball Box Score - Final **Georgia at Tennessee** 01/25/23 Thompson-Boling Arena, Knoxville, Tennesse 2022-23 Tennessee Basketball

Game Time: 7:01 PM Game Duration: 1:52 Attendance: 19,802

Attendance: 19,6

Georg	ia - 41		Rei	cord: 13	-7 (3-4	,												Offici
	,			FG	3P	FT	Re	bou	nds	Fo	uls	ΤP	AS	τ0	<b>0</b> T	Blo	cks	,
NO.	Name		Min	M-A	M-A	M-A	OR	DR	тот	PF	FD	IP	AS	10	51	BS	BA	+/-
12	Matthew-Alexander Moncrieffe	F	22:16	3-6	0-0	0-0	2	6	8	3	1	6	1	2	0	0	0	-14
5	Frank Anselem	С	15:57	1-5	0-0	0-0	3	4	7	2	1	2	0	0	1	0	1	-7
0	Terry Roberts	G	31:55	5-15	1-5	0-0	1	4	5	0	3	11	2	5	1	0	0	-19
3	Kario Oquendo	G	22:49	1-6	0-2	2-4	0	0	0	1	2	4	0	3	1	0	1	-25
11	Justin Hill	G	26:27	2-7	1-3	3-4	2	1	3	2	2	8	3	5	2	0	1	-21
4	Jusaun Holt		20:32	0-2	0-2	0-0	1	4	5	4	0	0	0	2	0	0	0	-19
23	Braelen Bridges		15:54	1-2	0-0	0-1	1	2	3	1	2	2	0	0	0	0	0	-21
1	Jabri Abdur-Rahim		26:27	3-9	2-7	0-2	0	4	4	3	2	8	0	1	0	2	0	-7
10	Jaxon Etter		09:01	0-2	0-2	0-0	0	1	1	0	0	0	0	1	0	0	0	-4
15	Jailyn Ingram		01:48	0-1	0-1	0-0	0	0	0	0	0	0	0	0	0	0	0	-5
13	Mardrez McBride		06:54	0-0	0-0	0-1	0	0	0	0	1	0	0	0	0	0	0	-3
Tear	n				•	•	1	2	3			0		1				
Tota	ls			16-55	4-22	5-12	11	28	39	16	14	41	6	20	5	2	3	-29
										•			Т	echr	ical	Fou	ls::N	ONE

.	Shootii	ng By Pe	riod
1	1st FG%	9-28	32.1%
1	3PT%	3-11	27.3%
1	FT%	1-2	50%
,	2 <sup>nd</sup> FG%	7-27	25.9%
5	3PT%	1-11	9.1%
)	FT%	4-10	40%
П	GM FG%	16-55	29.1%
9	3PT%	4-22	18.2%
Ч	FT%	5-12	41.7%
	Dead	Ball Rebo	unds: 2, 1
1			

essee - 70	Re	cord: 17	-3 (7-1	)												
		FG	3P	FT	Re	bou	nds	Fo	uls	T	40	Τ0	7	Blo	cks	+/-
Name	Min	M-A	M-A	M-A	OR	DR	TOT	PF	FD	IP	AS	10	31	BS	ВА	+/-
Julian Phillips F	22:05	0-7	0-2	5-7	0	1	1	0	4	5	6	2	1	0	1	6
Olivier Nkamhoua F	22:39	4-7	0-2	0-0	1	5	6	3	0	8	0	1	1	2	0	16
Zakai Zeigler G	23:05	4-8	3-7	0-0	0	2	2	3	0	11	7	0	4	0	0	18
Santiago Vescovi G	29:05	3-4	2-3	0-0	0	7	7	3	2	8	4	2	5	0	0	29
Josiah-Jordan James G	20:10	2-9	0-5	2-2	2	5	7	0	2	6	0	1	0	0	0	14
Jonas Aidoo	17:46	3-7	0-0	0-2	3	3	6	1	1	6	0	1	0	0	0	17
Tyreke Key	28:22	2-7	1-2	0-0	1	1	2	0	1	5	0	0	0	0	1	23
Uros Plavsic	13:09	3-5	0-0	1-4	2	4	6	2	3	7	2	2	0	1	0	18
Tobe Awaka	12:28	3-3	0-0	4-4	0	3	3	1	3	10	0	0	0	0	0	1
Jahmai Mashack	09:14	2-5	0-0	0-0	1	1	2	1	0	4	0	0	1	0	0	2
B.J. Edwards	01:57	0-0	0-0	0-0	0	0	0	0	0	0	0	0	0	0	0	1
[eam						1	1			0		0				
ls		26-62	6-21	12-19	10	33	43	14	16	70	19	9	12	3	2	29
	Name  Julian Phillips F Olivier Nkamhoua F Zakai Zeigler G Sanitago Vescovi G Josai-Nardan James G Jonas Aidoo Tyreke Key Uros Plavsic Tobe Awaka Jahmai Mashack B.J. Edwards	Name         Min           Julian Phillips         F         22:05           Olivier Nikamhoua         F         22:39           Zakal Zeigler         G         23:05           Santiago Vescovi         G         29:05           Josiah-Jordan James         G         20:01           Jonas Aidoo         17:46         17:46           Tyreke Key         28:22         Uros Plavsic           Tobe Awaka         12:28           Jahrnat Mashack         09:14           B.J. Edwards         01:57	Name         Min         Main         Max           Julian Phillips         F         22:05         0.7           Olivier Nkamhoua         F         22:09         0.7           Zakai Zeigler         G         20:05         4.8           Santiago Vescovi         G         29:05         3.4           Josai Abdoo         17:46         3.7         2.9           Jonas Akdoo         17:46         3.7         2.2         2.7           Uros Plavsic         13:09         3.5         2.5         2.2         2.7           Toba Awaka         12:29         3.3         3.3         3.3         3.1         2.5         8.1         2.5         8.1         2.5         8.1         6.0         0.0         1.0         0.0         1.0         0.0         0.0         1.0         0.0	Name         Min         6         3P           Julian Phillips         F         22:05         0.7         0.2           Olivier Nkamhoua         F         22:05         0.7         0.2           Zakai Zeigler         G         23:05         4.8         3.7           Santiago Vescovi         G         29:05         3.4         2.3           Josash-Jordan James         G         20:01         2.9         0.5           Joras Aldoo         17:46         3.7         0.0           Tyreke Key         28:22         2.7         1.2           Uros Plavsic         13:09         3.5         0.0           Toba Awaka         12:23         3.3         0.0           Jahmai Mashack         09:14         2.5         0.0           B.J. Edwards         01:37         0.0         0.0	Name   Min	Name         Min         G         3P         FT         Res           Julian Phillips         F         22:05         0.7         0.2         5.7         0           Olivier Nkamhoua         F         22:05         0.7         0.2         5.7         0           Zakia Zeigler         G         23:05         4.8         3.7         0.0         2         2 <td>Name         Min         F         G         SP         FT         Rebout           Julian Phillips         F         22:05         0.7         0.2         5.7         0         0.8         n.8           Julian Phillips         F         22:39         4.7         0.2         0.5         1         5         0.1         1         5           Zakai Zeigler         G         23:05         4.8         3         0.0         0.0         0.0         7           Zakai Zeigler         G         29:05         3.4         2.3         0.0         0         7         0.0         0.2         2.2         2.2         2.2         2.2         2.2         2.2         2.2         2.2         2.2         2.2         2.2         2.2         2.2         2.3         3         0.0         0         0         3         3         Tyreke Key         28:22         2.7         1.2         0.0         1.2         4         2         4         1.2         4         1.2         4         1.2         4         1.2         4         1.2         4         1.2         4         1.2         4         1.2         4         1.2         4</td> <td>Name         Min         F         G         SP         FT         Rebounds           Julian Phillips         F         22:05         0.7         0.2         5.7         0         1         2         2         2         2         2         2         2         2         2         2         2         2         2         2         2         2         7         1         2         4         3         3         0         0         7         7         2         2         2         7         7         0         0         2         3         3         6         1         1         2         4         8         3         3         0         0         1         1         1         2         1         1         2         4         1         2</td> <td>  Name</td> <td>Name         Jef by Max         Jef by Max<!--</td--><td>Name         Min         6 Min         8 Min         FT         Rebounds         Rebounds         Tept per por per por</td><td>  Name</td><td>  Name</td><td>  Name</td><td>Name         Jefs         3P         FT         Rebounds         Image: FF         TP         AS         TO         ST         Blo           Julian Philips         F         22:05         6.7         0.2         5.7         0         1.1         1.0         4         5         6         2         1         1.2         2           Julian Philips         F         22:05         6.7         0.2         5.7         0         1.5         6.8         3.0         1.1         2.2         3         0.0         1.0         2.2         2.0         0.0         1.2         2.2         3.0         1.1         0.2         4.0         0.0         0.2         2.2         2.0         0.0         1.2         2.2         3.0         0.1         1.0         2.2         2.0         0.0         <td< td=""><td>Name         Min         FG         3P         FT         Rebounds         FF         200         80         80         10         ST         Blocks         88         8A         Max         on         Brown         FF         10         TO         ST         Blocks         88         8A         10         1         1         0         4         5         6         2         1         0         1         0         4         5         6         2         1         0         1         0         4         5         6         2         1         0         1         0         4         5         6         2         1         1         0         4         5         6         2         1         1         1         0         4         5         6         2         1         1         1         0         0         0         2         2         2         0         <t< td=""></t<></td></td<></td></td>	Name         Min         F         G         SP         FT         Rebout           Julian Phillips         F         22:05         0.7         0.2         5.7         0         0.8         n.8           Julian Phillips         F         22:39         4.7         0.2         0.5         1         5         0.1         1         5           Zakai Zeigler         G         23:05         4.8         3         0.0         0.0         0.0         7           Zakai Zeigler         G         29:05         3.4         2.3         0.0         0         7         0.0         0.2         2.2         2.2         2.2         2.2         2.2         2.2         2.2         2.2         2.2         2.2         2.2         2.2         2.2         2.3         3         0.0         0         0         3         3         Tyreke Key         28:22         2.7         1.2         0.0         1.2         4         2         4         1.2         4         1.2         4         1.2         4         1.2         4         1.2         4         1.2         4         1.2         4         1.2         4         1.2         4	Name         Min         F         G         SP         FT         Rebounds           Julian Phillips         F         22:05         0.7         0.2         5.7         0         1         2         2         2         2         2         2         2         2         2         2         2         2         2         2         2         2         7         1         2         4         3         3         0         0         7         7         2         2         2         7         7         0         0         2         3         3         6         1         1         2         4         8         3         3         0         0         1         1         1         2         1         1         2         4         1         2	Name	Name         Jef by Max         Jef by Max </td <td>Name         Min         6 Min         8 Min         FT         Rebounds         Rebounds         Tept per por per por</td> <td>  Name</td> <td>  Name</td> <td>  Name</td> <td>Name         Jefs         3P         FT         Rebounds         Image: FF         TP         AS         TO         ST         Blo           Julian Philips         F         22:05         6.7         0.2         5.7         0         1.1         1.0         4         5         6         2         1         1.2         2           Julian Philips         F         22:05         6.7         0.2         5.7         0         1.5         6.8         3.0         1.1         2.2         3         0.0         1.0         2.2         2.0         0.0         1.2         2.2         3.0         1.1         0.2         4.0         0.0         0.2         2.2         2.0         0.0         1.2         2.2         3.0         0.1         1.0         2.2         2.0         0.0         <td< td=""><td>Name         Min         FG         3P         FT         Rebounds         FF         200         80         80         10         ST         Blocks         88         8A         Max         on         Brown         FF         10         TO         ST         Blocks         88         8A         10         1         1         0         4         5         6         2         1         0         1         0         4         5         6         2         1         0         1         0         4         5         6         2         1         0         1         0         4         5         6         2         1         1         0         4         5         6         2         1         1         1         0         4         5         6         2         1         1         1         0         0         0         2         2         2         0         <t< td=""></t<></td></td<></td>	Name         Min         6 Min         8 Min         FT         Rebounds         Rebounds         Tept per por	Name	Name	Name	Name         Jefs         3P         FT         Rebounds         Image: FF         TP         AS         TO         ST         Blo           Julian Philips         F         22:05         6.7         0.2         5.7         0         1.1         1.0         4         5         6         2         1         1.2         2           Julian Philips         F         22:05         6.7         0.2         5.7         0         1.5         6.8         3.0         1.1         2.2         3         0.0         1.0         2.2         2.0         0.0         1.2         2.2         3.0         1.1         0.2         4.0         0.0         0.2         2.2         2.0         0.0         1.2         2.2         3.0         0.1         1.0         2.2         2.0         0.0 <td< td=""><td>Name         Min         FG         3P         FT         Rebounds         FF         200         80         80         10         ST         Blocks         88         8A         Max         on         Brown         FF         10         TO         ST         Blocks         88         8A         10         1         1         0         4         5         6         2         1         0         1         0         4         5         6         2         1         0         1         0         4         5         6         2         1         0         1         0         4         5         6         2         1         1         0         4         5         6         2         1         1         1         0         4         5         6         2         1         1         1         0         0         0         2         2         2         0         <t< td=""></t<></td></td<>	Name         Min         FG         3P         FT         Rebounds         FF         200         80         80         10         ST         Blocks         88         8A         Max         on         Brown         FF         10         TO         ST         Blocks         88         8A         10         1         1         0         4         5         6         2         1         0         1         0         4         5         6         2         1         0         1         0         4         5         6         2         1         0         1         0         4         5         6         2         1         1         0         4         5         6         2         1         1         1         0         4         5         6         2         1         1         1         0         0         0         2         2         2         0 <t< td=""></t<>

Shooti	ng By Pe	riod									
1st FG%	13-30	43.3%									
3PT%	4-15	26.7%									
FT%	5-6	83.3%									
2 <sup>nd</sup> FG%	13-32	40.6%									
3PT%	2-6	33.3%									
FT%	7-13	53.8%									
GM FG%	26-62	41.9%									
3PT%	6-21	28.6%									
FT%	12-19	63.2%									
Dead Ball Rebounds: 4, 0											

	UGA	TENN							
					TENN	Period b	v Pe	riod S	corina
Biggest lead	4 (1 <sup>st</sup> 19:05)	31 (2 <sup>nd</sup> 1:23)	Turnovers	4	25		1st	2nd	TOT
Best Scoring Run	4(1st 19:05)	12(2 <sup>nd</sup> 8:40)	Paint	18	36				
Lead Changes		1	Second Chance	5	6	UGA	22	19	41
Times Tied		1	Fast Breaks	10	4	TENN	35	35	70
Time with Lead	03:37	35:35	Bench	10	32	IEMM	35	35	70

- Tennessee ramped up its defensive intensity as the game progressed, with Georgia scoring 17 points in the first 9:10 of play and only 13 points in next 22:55.
- UT tallied 25 points off Georgia's 20 total turnovers.
- Tennessee held an opponent to less than 50 points for the 10th time on the season, forcing Georgia to miss 20 of its 27 field goal attempts in the second half.
- Terry Roberts was the only Bulldog to score in double figures, tallying 11 points.

## **BOX SCORES**

# Official Basketball Box Score - Final **Texas at Tennessee** 01/28/23 Thompson-Boling Arena, Kroxville, Ten 2022-23 Tennessee Man's Basketball

Officials: Joe Lindsay, Tony Greene, Patrick Evans

Геха	s - 71		R	ecord: 1	17-4																
				FG	3P	FT	Re	bou	ınds	Fo	uls	Τ'n	40	то	ет	Blo	cks	+/-	Shootii	ng By Pe	riod
NO.	Name		Min	M-A	M-A	M-A	OR	DR	TOT	PF	FD	1	^3	ייו	31	BS	BA	-/-	1st FG%	11-28	39.3%
0	Timmy Allen	F	19:19	3-6	0-1	0-0	0	2	2	4	0	6	4	1	1	0	0	-13	3PT%	2-10	20.0%
1	Dylan Disu	F	28:20	1-3	0-1	0-0	0	4	4	3	2	2	2	1	1	1	0	2	FT%	4-6	66.7%
23	Dillon Mitchell	F	10:45	0-0	0-0	1-2	0	0	0	0	1	1	0	0	0	0	0	-3	2 <sup>nd</sup> FG%	15-31	48.4%
4	Tyrese Hunter	G	31:25	2-6	1-3	2-2	2	2	4	1	2	7	4	2	0	0	0	-3	3PT%	5-14	35.7%
5	Marcus Carr	G	32:41	4-12	1-6	2-2	1	3	4	4	3	11	3	1	2	0	0	0	FT%	8-11	72.7%
32	Christian Bishop		19:00	3-8	0-0	1-2	3	2	5	1	1	7	2	1	0	0	1	-21	GM FG%	26-59	44.1%
30	Brock Cunningham		15:57	3-4	1-1	4-5	1	0	1	4	2	11	1	0	0	0	0	8	3PT%	7-24	29.2%
10	Sir'Jabari Rice		31:15	8-16	3-9	2-4	0	0	0	4	4	21	1	2	0	0	0	-8	FT%	12-17	70.6%
2	Arterio Morris		11:18	2-4	1-3	0-0	0	0	0	1	0	5	0	0	2	0	0	-17	Dead B	all Rebo	unds: 3,
Tea	n						1	2	3			0		1							
Tota	als			26-59	7-24	12-17	8	15	23	22	15	71	17	9	6	1	1	-11			
					_					_		_	Τe	chn	ical	Fou	ls: N	ONE			

							10	CITI	Cui	ouis. IV	-
nessee - 82	R	cord:	18-3								
		FG	3P	FT	Rebounds	Fouls				Blocks	ī

	Tacold. 10-3																	
			FG	3P	FT	Re	bou	ınds	Fo	uls	TD	40	то	СТ	Blo	cks	+/-	Shooting
NO.	. Name	Min	M-A	M-A	M-A	OR	DR	TOT	PF	FD	IIP	~>	10	31	BS	BA	-/-	1st FG%
2	Julian Phillips F	26:10	2-4	0-1	0-0	1	1	2	3	0	4	1	1	0	0	1	14	3PT%
13	Olivier Nkamhoua F	33:03	12-15	0-0	3-4	2	6	8	2	5	27	3	1	0	1	0	16	FT%
5	Zakai Zeigler G	37:05	7-10	3-6	5-5	0	3	3	0	4	22	10	3	2	0	0	7	2 <sup>nd</sup> FG%
25	Santiago Vescovi G	35:27	3-7	2-5	4-4	1	7	8	5	5	12	1	1	0	0	0	18	3PT%
30	Josiah-Jordan James G	29:00	5-11	1-4	3-4	2	5	7	2	4	14	2	2	1	0	0	2	FT%
4	Tyreke Key	16:59	0-3	0-2	1-2	0	1	1	1	2	1	0	1	0	0	0	-4	GMFG%
33	Uros Plavsic	05:56	0-1	0-0	0-4	3	0	3	1	2	0	0	0	0	0	0	4	3PT%
0	Jonas Aidoo	06:50	0-2	0-1	0-0	0	0	0	1	0	0	2	0	0	0	0	-3	FT%
11	Tobe Awaka	02:55	1-1	0-0	0-0	1	1	2	0	0	2	0	0	0	0	0	4	Dead Bal
15	Jahmai Mashack	06:35	0-0	0-0	0-0	0	1	1	1	0	0	0	1	1	0	0	-3	
Tea	m					1	2	3			0		0					
Tota	als		30-54	6-19	16-23	11	27	38	16	22	82	19	10	4	1	1	11	

ng By Period 15-30 50.0% 3-8 37.5% 7-11 63.6% 15-24 62.5% 3-11 27.3% 9-12 75% 30-54 55.6% 6-19 31.6% 16-23 69.6% lall Rebounds: 4, 0

Technical Fouls: Vescovi 2 nd 12:28

	TEXAS	IENN
Biggest lead	3 (1 <sup>st</sup> 17:48)	22 (2 <sup>nd</sup> 13:50)
Best Scoring Run	6 (2 <sup>nd</sup> 11:28)	9 (1 <sup>st</sup> 7:15)
Lead Changes		5
Times Tied		1
Time with Lead	02:40	34:41

Points from	TEXAS	TENN	Period by Period Scoring								
Turnovers	14	11		1st	2nd	тот					
Paint	28	40									
Second Chance	8	15	TEXAS	28	43	71					
Fast Breaks	16	2	TENN	40	42	82					
Bench	44	3	IENN	40	42	82					

- The win was Tennessee's fifth straight home victory in games against team ranked in the top 10 of the AP Top 25 poll.
- $\bullet \ \text{With 22 points and 10 assists, sophomore Zakai Zeigler became one of only four Vols ever to record}\\$ at least three points/assists double-doubles.
- Olivier Nkamhoua logged a career-high 27 points on 12-for-15 shooting to go along with eight rebounds, three assists and a block.
- The Vols limited fifth-year Texas guard Marcus Carr, who entered the game averaging 17.6 points per game with a 3-point accuracy rate of 41.5 percent, to 11 points on 1-for-6 (.167) shooting from behind the arc.
- The Longhorns were led by Sir'Jabari Rice, who scored 21 off the bench.



## 2022-23 Tennessee Men's Basketball Combined Team Statistics All games

Page 1/1 as of Jan 29, 2023

**Game Records** 

Record	Overall	Home	Away	Neutral
ALL GAMES	18-3	10-1	4-1	4-1
CONFERENCE	7-1	3-1	4-0	0-0
NON-CONFERENCE	11-2	7-0	0-1	4-1

core	by	Periods	

Team	1st	2nd	ОТ	тот
Tennessee	745	807	11	1563
Opponents	525	616	4	1145

Team Box Score

No	Blaver				Tota	I	3-Poi	nt	F-Thro	ow		Rebo	ounds	5								
NO.	Player	GP-GS	MIN	AVG	FG-FGA	FG%	3FG-3FGA	3FG%	FT-FTA	FT%	OFF	DEF	TOT	AVG	PF	DQ	Α	то	BLK	STL	PTS	AVG
25	VESCOVI, Santiago	18-18	570:48	31.7	72-179	.402	46-130	.354	30-39	.769	9	69	78	4.3	35	1	56	27	2	40	220	12.2
5	ZEIGLER, Zakai	21-6	612:32	29.2	75-188	.399	36-106	.340	49-58	.845	6	58	64	3.0	45	0	108	47	5	48	235	11.2
13	NKAMHOUA, Olivier	21-21	534:24	25.4	95-159	.597	8-23	.348	34-48	.708	29	78	107	5.1	48	1	44	41	18	10	232	11.0
30	JAMES, Josiah-Jordan	13-5	291:38	22.4	46-114	.404	24-68	.353	15-17	.882	13	45	58	4.5	19	0	23	13	2	14	131	10.1
2	PHILLIPS, Julian	21-21	540:16	25.7	60-150	.400	10-36	.278	74-91	.813	43	65	108	5.1	49	0	36	30	14	15	204	9.7
4	KEY, Tyreke	20-15	505:40	25.3	48-139	.345	32-90	.356	43-60	.717	16	40	56	2.8	33	0	29	28	1	14	171	8.6
33	PLAVSIC, Uros	19-17	279:13	14.7	50-79	.633	0-0	.000	11-29	.379	34	47	81	4.3	36	1	19	19	8	11	111	5.8
0	AIDOO, Jonas	20-0	343:17	17.2	41-88	.466	5-17	.294	13-19	.684	42	59	101	5.1	34	0	19	17	24	11	100	5.0
15	MASHACK, Jahmai	21-2	336:24	16.0	32-82	.390	5-20	.250	12-21	.571	27	26	53	2.5	29	0	25	25	5	31	81	3.9
11	AWAKA, Tobe	19-0	154:28	8.1	27-42	.643	0-0	.000	11-17	.647	30	32	62	3.3	23	0	6	7	5	3	65	3.4
1	EDWARDS, B.J.	9-0	37:25	4.2	4-7	.571	2-3	.667	1-2	.500	2	5	7	0.8	0	0	4	3	1	1	11	1.2
35	COYNE, Colin	3-0	03:51	1.3	1-1	1.000	0-0	.000	0-0	.000	0	1	1	0.3	0	0	0	0	2	0	2	0.7
31	SULACK, Isaiah	2-0	03:00	1.5	0-1	.000	0-0	.000	0-0	.000	1	0	1	0.5	0	0	0	1	0	0	0	0.0
24	KEGLER, Alec	2-0	03:10	1.6	0-1	.000	0-0	.000	0-0	.000	0	0	0	0.0	1	0	0	0	0	0	0	0.0
21	GILBERT, Kent	4-0	08:53	2.2	0-4	.000	0-3	.000	0-0	.000	1	1	2	0.5	1	0	0	2	0	0	0	0.0
Tea	m										27	28	55					15				
Tot	al	21	4225		551-1234	.447	168-496	.339	293-401	.731	280	554	834	39.7	353	3	369	275	87	198	1563	74.4
Op	ponents	21	4225		385-1117	.345	103-468	.220	272-373	.729	215	448	663	31.6	390	7	186	351	62	148	1145	54.5

## **Team Statistics**

	UT	OPI
Scoring	1563	1145
Points per game	74.4	54.5
Scoring margin	+19.9	-
Field goals-att	551-1234	385-1117
Field goal pct	.447	.345
3 point fg-att	168-496	103-468
3-point FG pct	.339	.220
3-pt FG made per game	8.0	4.9
Free throws-att	293-401	272-373
Free throw pct	.731	.729
F-Throws made per game	14.0	13.0
Rebounds	834	663
Rebounds per game	39.7	31.6
Rebounding margin	+8.1	
Assists	369	186
Assists per game	17.6	8.9
Turnovers	275	351
Turnovers per game	13.1	16.7
Turnover margin	+3.6	
Assist/turnover ratio	1.3	0.5
Steals	198	148
Steals per game	9.4	7.0
Blocks	87	62
Blocks per game	4.1	3.0
Winning streak	4	
Home win streak	2	
Attendance	196865	51664
Home games-Avg/Game	11-17897	5-10333
Neutral site-Avg/Game	-	5-4770

## **Team Results**

Date	Opponent		Score	Att.
11/07/2022	Tennessee Tech	W	75-43	17957
11/13/2022	vs Colorado	L	66-78	12482
11/16/2022	FGCU	W	81-50	16524
11/23/2022	vs Butler	w	71-45	890
11/24/2022	vs Southern California	Wot	73-66	432
11/25/2022	vs Kansas	W	64-50	2018
11/30/2022	McNeese	W	76-40	15927
12/04/2022	Alcorn	W	94-40	16481
12/07/2022	Eastern Ky.	W	84-49	15746
12/11/2022	vs Maryland	W	56-53	8028
12/17/2022	at Arizona	L	70-75	14688
12/21/2022	Austin Peay	l w	86-44	18120
12/28/2022	at Ole Miss	w	63-59	7013
01/03/2023	Mississippi St.	w	87-53	16697
01/07/2023	at South Carolina	w	85-42	10704
01/10/2023	Vanderbilt	W	77-68	16255
01/14/2023	Kentucky	L	56-63	21678
01/17/2023	at Mississippi St.	W	70-59	8797
01/21/2023	at LSU	W	77-56	10462
01/25/2023	Georgia	W	70-41	19802
01/28/2023	Texas	w	82-71	21678





## 2022-23 Tennessee Men's Basketball Combined Team Statistics In Conference games

Page 1/1 as of Jan 29, 2023

**Game Records** 

Record	Overall	Home	Away	Neutral
ALL GAMES	7-1	3-1	4-0	0-0
CONFERENCE	7-1	3-1	4-0	0-0
NON-CONFERENCE	0-0	0-0	0-0	0-0

Score by Periods

ļ	Team	1st	2nd	ОТ	тот
l	Tennessee	277	308	0	585
l	Opponents	216	225	0	441

**Team Box Score** 

NI.	Diamer				Tota	ıl	3-Poir	nt	F-Thr	ow		Reb	ounds	5								
NO.	Player	GP-GS	MIN	AVG	FG-FGA	FG%	3FG-3FGA	3FG%	FT-FTA	FT%	OFF	DEF	TOT	AVG	PF	DQ	Α	то	BLK	STL	PTS	AVG
25	VESCOVI, Santiago	7-7	205:55	29.4	32-64	.500	17-41	.415	9-14	.643	0	24	24	3.4	14	0	18	6	0	15	90	12.9
5	ZEIGLER, Zakai	8-3	230:55	28.9	28-72	.389	14-41	.341	17-18	.944	2	20	22	2.8	20	0	58	17	3	19	87	10.9
30	JAMES, Josiah-Jordan	7-3	162:29	23.2	27-66	.409	13-37	.351	6-6	1.000	5	22	27	3.9	8	0	13	6	0	5	73	10.4
2	PHILLIPS, Julian	8-8	207:25	25.9	25-51	.490	6-13	.462	17-21	.810	13	26	39	4.9	18	0	14	13	3	7	73	9.1
13	NKAMHOUA, Olivier	8-8	171:48	21.5	29-47	.617	2-7	.286	4-5	.800	9	27	36	4.5	20	1	8	14	5	3	64	8.0
33	PLAVSIC, Uros	7-6	115:28	16.5	25-38	.658	0-0	.000	5-9	.556	13	18	31	4.4	16	1	4	7	5	3	55	7.9
0	AIDOO, Jonas	8-0	153:04	19.1	21-38	.553	2-7	.286	5-8	.625	17	27	44	5.5	13	0	9	9	13	2	49	6.1
4	KEY, Tyreke	7-5	166:43	23.8	14-45	.311	9-26	.346	5-7	.714	8	14	22	3.1	9	0	9	7	1	2	42	6.0
11	AWAKA, Tobe	8-0	76:01	9.5	14-19	.737	0-0	.000	10-11	.909	8	11	19	2.4	12	0	2	3	2	0	38	4.8
15	MASHACK, Jahmai	8-0	98:41	12.3	5-20	.250	0-5	.000	2-4	.500	8	8	16	2.0	10	0	6	7	2	7	12	1.5
35	COYNE, Colin	2-0	03:00	1.5	1-1	1.000	0-0	.000	0-0	.000	0	1	1	0.5	0	0	0	0	2	0	2	1.0
1	EDWARDS, B.J.	2-0	05:31	2.8	0-0	.000	0-0	.000	0-0	.000	0	1	1	0.5	0	0	0	0	0	0	0	0.0
31	SULACK, Isaiah	2-0	03:00	1.5	0-1	.000	0-0	.000	0-0	.000	1	0	1	0.5	0	0	0	1	0	0	0	0.0
Tea	am										3	9	12					9				
Tot	tal	8	1600		221-462	.478	63-177	.356	80-103	.777	87	208	295	36.9	140	2	141	99	36	63	585	73.1
Op	ponents	8	1600		148-417	.355	42-176	.239	103-146	.705	81	159	240	30.0	124	1	68	121	20	52	441	55.1

#### **Team Statistics**

	UT	OPI
Scoring	585	441
Points per game	73.1	55.1
Scoring margin	+18.0	-
Field goals-att	221-462	148-417
Field goal pct	.478	.355
3 point fg-att	63-177	42-176
3-point FG pct	.356	.239
3-pt FG made per game	7.9	5.3
Free throws-att	80-103	103-146
Free throw pct	.777	.705
F-Throws made per game	10.0	12.9
Rebounds	295	240
Rebounds per game	36.9	30.0
Rebounding margin	+6.9	-
Assists	141	68
Assists per game	17.6	8.5
Turnovers	99	121
Turnovers per game	12.4	15.1
Turnover margin	+2.8	-
Assist/turnover ratio	1.4	0.6
Steals	63	52
Steals per game	7.9	6.5
Blocks	36	20
Blocks per game	4.5	2.5
Winning streak	3	-
Home win streak	1	-
Attendance	74432	36976
Home games-Avg/Game	4-18608	4-9244
Neutral site-Avg/Game	-	0-0

## **Team Results**

Date	Opponent		Score	Att.
12/28/2022	at Ole Miss	W	63-59	7013
01/03/2023	Mississippi St.	W	87-53	16697
01/07/2023	at South Carolina	W	85-42	10704
01/10/2023	Vanderbilt	W	77-68	16255
01/14/2023	Kentucky	L	56-63	21678
01/17/2023	at Mississippi St.	W	70-59	8797
01/21/2023	at LSU	W	77-56	10462
01/25/2023	Georgia	W	70-41	19802







#### JONAS AIDOO So. • F • 6-11 • 241 • Durham, N.C./Liberty Heights Athletic Institute GP/GS PPG RPG

3.6 3.7 0.9

FT%

.750

.813

BPG FG% 3FG%

.422 .294

• Tied for the team lead in overall rebounding (5.1 rpg), pulls down 2.1 offensive rebounds per game • Shooting 26-for-47 (.553) from the field in last nine games; shot just 15-for-41 (.366) in first 10 games

- · Tied for third in the SEC with 1.6 bpg in conference play • Averaging 17.0 mpg this season compared to just 7.8 mpg last season as a freshman
- His wingspan of 7'5.5" is the longest on the team, and he has a standing reach of 9'4"
- Was rated by Rivals.com as a five-star prospect—one of three five-star signees on this UT roster





#### **B.J. EDWARDS**

Career 39/0

Fr. • G • 6-3 • 188 • Knoxville, Tenn./Knoxville Catholic High School GP/GS PPG APG SPG FG% 3FG% FT% 571 9/0 0.4 01 667 .500

 Career Highs
 Pts: 15
 Reb: 13
 Blk: 5
 Stl: 3
 Min: 29

Career Highs Pts: 5 Ast: 3 StI: 1 Reb: 2 Min: 10

<ul> <li>During SEC play, has seen action at South Carolina (1</li> </ul>	1/7) and	against	Georgia	(1/25)
---	----------	---------	---------	--------

- Saw his first extended action of the season against Alcorn State (12/4), recording three assists in 10 minutes
- A consensus four-star prospect in the Class of 2022, was rated nation's No. 71 overall prospect by Rivals
- Local product scored 2,240 career points at Knoxville Catholic High School
- Helped lead Knox Catholic to a Tennessee state championship as a sophomore in 2020
- His father, Brian Edwards Sr., played football at ETSU





#### **JULIAN PHILLIPS**

Career 21/21 10.0

Fr. • F • 6-8 • 198 • Blythewood, S.C./Link Academy (Mo.) GP/GS PPG RPG APG FG% 3FG% FT%

Reb: 11 Min: 38 Career Highs Pts: 25 Ast: 6 Stl: 2

1.7 .400 .278

SEC Freshman of the Week last we	ek; averaged 14.0 ppg and 7.5 rpg in wins	at Miss. State (1/17) and LSU (1/21)

- Tied for team lead in rebounding (5.1 rpg); has three games with 10+ rebounds this season
- Ranks 12th among SEC players in free-throw attempts (91) and ninth in free-throw makes (74)
- Pulling down 2.0 offensive rebounds per game this season—fifth-most among major-conf. freshmen
- Was rated by both Rivals.com and ESPN as the 13th-best prospect in the Class of 2022
- Became the fourth McDonald's All-American to sign with Vols in as many years







Gr. • G • 6-2 • 211 • Celina, Tenn./Indiana State University

5.1

	GP/GS	PPG	APG	RPG	FG%	3FG%	FT%
22-23	20/15	8.6	1.5	2.8	.345	.356	.717
Career	134/112	13.6	1.7	4.1	.447	.371	.794

Career Highs Pts: 34 Ast: 5 Reb: 10 Stl: 6 Min: 42

- Leads the team in 3-point percentage (.356) and third on the team in 3-point makes (32)
- Had a 10-point, seven-rebound game at LSU (1/21); came off the bench for first time since November
- One of the strongest players on the team, he can use that strength to body-up and score over defenders
- Sat out last season with a shoulder injury but was a first-team All-MVC performer the two previous years
- After playing four years at Indiana State, he left as the program's sixth all-time leading scorer (1.650 pts)
- Scored an incredible 3,237 career points at Clay County High School in Celina, Tennessee



ZAKAI ZEIGLER zuh-KY ZEE-alur So. • G • 5-9 • 171 • Long Island, N.Y./Our Saviour Lutheran School

- GP/GS PPG APG SPG FG% 3FG% 56/7 .346
- Career Highs Pts: 24 Ast: 10 Stl: 5 Reb: 6 Min: 40
- Averaging a league-best 7.3 apg in SEC play; responsible for 29.8 ppg since start of SEC play (17.6 via assists)
- In four games since returning to the starting lineup: 17.3 ppg and 7.8 apg in 34.3 mpg
- In his last three games, has 27 assists and just four turnovers (6.75 ratio)
- One of just four Vols ever to record three or more points/assists double-doubles, has three in last eight games
- · According to Synergy, opponents this season are shooting 32-for-136 (.235) when he is the primary defender
  - Is the smallest scholarship Vol since Ralph Parton in 1979-80, who was 5-7





**TOBE AWAKA** 

toe-RAY uh-WAH-kuh Fr . F . G.R . 250 . Hyde Park NV /Cardinal Hayes High School

	GP/GS	PPG	RPG	BPG	FG%	3FG%	FT%
22-23	19/0	3.4	3.3	0.3	.643	-	.647
Career	19/0	3.4	3.3	0.3	.643	-	.647

Career Highs Pts: 10 Reb: 11 Blk: 2 Stl: 1 Min: 17

	<b>ER NK/</b> 6-9 • 236					- <i>AY KAH</i> h School (	
	GP/GS	PPG	RPG	BPG	FG%	3FG%	FT%
22.27	21/21	11 ()	F 1	0.0	F07	7.40	700

Career Highs Pts: 27 Reb: 14 Blk: 3 Stl: 3 Min: 38

• Ranks fifth among all D-I players in offensive rebounding percentage (25.7%)

- In games where he plays 15+ minutes, averages 8.3 rebounds per game (three games)
- Had his breakout performance in NYC against #13 Maryland (12/11), posting season-highs with seven points and eight rebounds in 17 minutes, was a team-leading +17 in the win
- Named the 2022 Gatorade Player of the Year for the state of New York at Cardinal Hayes High School
- · Was an AAU teammate of Zakai Zeigler for one summer with the New York Lightning EYBL program
- Other alums of Cardinal Hayes HS in the Bronx include Martin Scorsese, Jamal Mashburn and Regis Philbin







	GP/GS	PPG	RPG	BPG	FG%	3FG%	FT%
22-23	21/21	11.0	5.1	0.9	.597	.348	.708
Career	97/43	5.9	3.6	0.7	.552	.386	.669

• Since the calendar flipped to 2023 (eight games), shooting 37-for-54 (.685) from the field

- Is one of just five players in Division I this season to have three or more games in which he scored 20 or more points while shooting 80 percent or better from the field
- Tied the program record for makes without a miss in a single game at South Carolina (1/7), shooting 10for-10 and scoring a season-high 21 points—also had 10 rebounds for his third-career double-double
- · Spent several weeks over the summer competing with the Finnish National Team in World Cup qualifying





#### JAHMAI MASHACK iuh-MY MAY-shack Ligh Cohool

ου. · υ	- 0-4 - 20	I . LOIIIG	IIIa, vaii	I./EIIWaii	ua myn	OUIIUUI	
	GP/GS	PPG	RPG	APG	FG%	3FG%	FT%
22-23	21/2	3.9	2.5	1.2	.390	.250	.571
Career	48/2	2.1	1.5	0.7	.394	.261	.533

Career Highs Pts: 13 Reb: 7 Ast: 5 Stl: 4 Min: 28

- According to KenPom, logs a steal on 5.5% of opponents' possessions when on court
- · According to Synergy, opponents this season are shooting 20-for-60 (.333) when he is the primary defender
- Recorded four steals in 16 minutes at South Carolina (1/7); has six games this season with 3+ steals • Playing 16.0 mpg this season compared to 4.4 mpg last season as a freshman
- · Worked to revamp his shooting form during the offseason
- Appointed to serve on the 2022-23 SEC Men's Basketball Leadership Council





## KENT GILBERT

Ir • G • 6-1 • 178 • Greenville N.C. /D.H. Conley High School

Ji. O O I 170 Oldolivillo, N.O./D.II. Odlilo, Iligii odliddi							
	GP/GS	PPG	RPG	APG	FG%	3FG%	FT%
22-23	4/0	0.0	0.5	0.0	.000	.000	-
Career	9/0	0.3	0.3	0.0	.167	.200	-

Career Highs Pts: 3 Reb: 1 Blk: -Stl: 1

- Junior walk-on has seen action in nine career games, including four this season
- Scored his first career points on a deep 3-pointer against USC Upstate (12/14/21) last season
- Graduated from D.H. Conley High School in Greenville, North Carolina
- Was no stranger to the Tennessee basketball program, as his father, current East Carolina AD Jon Gilbert, was the executive senior associate AD and the men's basketball administrator at Tennessee when Rick Barnes was hired





SANTIAGO VESCOVI sahn-tee-AH-go VESS-co-vee Sr. • G • 6-3 • 192 • Montevideo, Uruguav/NBA Global Academy

	0 0 101	momoriado, oraguaj/mbh olobal hoddollij						
	GP/GS	PPG	RPG	APG	FG%	3FG%	FT%	
2-23	18/18	12.2	4.3	3.1	.402	.354	.769	
areer	99/95	11.4	4.0	3.2	.398	.379	.801	

Career Highs Pts: 23 Reb: 11 Ast: 8 Stl: 5 Min: 42

- Second in the SEC in 3-point percentage (.415) and 3-point makes per game (2.4) during conference play
- Team leader in scoring (12.2 ppg), minutes (31.7 mpg) and 3-point makes (46) • Ranks fifth in program history for career made 3-pointers (237; three makes shy of tying for fourth)
- Named Battle 4 Atlantis MVP and SEC POW after averaging 13.3 ppg, 4.3 rpg and 3.3 apg at the event
- Has made 237 3-pointers in 99 career games; his 2.40 3FG per game are third-most in program history
- Currently ranks 46th in program history with 1,124 career points





#### JOSIAH-JORDAN JAMES

Sr. • G • 6-6 • 224 • Charleston, S.C./Porter-Gaud School

	GP/GS	PPG	RPG	APG	FG%	3FG%	FT%
22-23	13/5	10.1	4.5	1.8	.404	.353	.882
Career	97/78	8.9	5.8	2.1	.386	.333	.796
Caree	r Highs	Pts: 23	<b>Reb:</b> 13	Ast	6 <b>S</b>	<b>tl:</b> 5	Min: 40

• In four games since returning to the starting lineup, is averaging 13.8 ppg and 6.3 rpg · After missing eight of the season's first 13 games due to knee soreness, has now played in eight straight

games with four straight starts

· According to Synergy, opponents this season are shooting 12-for-52 (.231) when he is the primary defender • Harrasses opponents defensively with a 7'0.5" wingspan and incredibly active hands

• Graduated last month with a degree in Communication Studies





#### **UROS PLAVSIC** Ü-rösh PLÄV-chich Sr. • F • 7-1 • 265 • Ivanjica, Serbia/Arizona State University

	GP/GS	PPG	RPG	APG	FG%	3FG%	FT%
22-23	19/17	5.8	4.3	1.0	.633	-	.379
Career	86/42	3.7	2.9	0.5	.562	.000	.509

Career Highs Pts: 19 Reb: 10 Blk: 1 Stl: 3 Min: 28

- Second among rotation players in field-goal percentage (.633)
- Coming off the bench for the first time in over a year, had seven pts and six rebs against Georgia (1/25) in 14 mins
- · According to Synergy, opponents this season are shooting 6-for-34 (.176) when he is the primary defender
- Had a career-high 19-point performance against Kentucky (1/14) on 9-for-11 shooting • His standing reach of 9'4.75" is the highest on the team; also boasts a 7'4" wingspan
- · Completed his degree in Recreation & Sport Management over the summer