



# UTEP BASKETBALL

UTEP at WKU | Thu., March 2 | 5:30 p.m. MT | E.A. Diddle Arena | Bowling Green, Ky.

## GAME 28 AT WKU



### UTEP Miners (19-8, 12-6 C-USA)

Head Coach: Kevin Baker (Stephen F. Austin, 1994)

Career Record: 214-111 (11th season)

Record at UTEP: 92-81 (6th season)

Home: 11-3 | Road: 7-4 | Neutral: 1-1 | Streak: W2



### WKU Lady Toppers (15-12, 12-6 C-USA)

Head Coach: Greg Collins (Louisville, 1998)

Career Record: 82-62 (5th season)

Record at WKU: Same

Home: 8-4 | Road: 7-8 | Neutral: 0-0 | Streak: W1

WHERE TO WATCH  
CUSA TV

## 2022-23 SCHEDULE

Date	Opponent	Time/Result
Nov. 5	Western N.M. #	W, 72-59
Nov. 7	New Orleans	W, 83-55
Nov. 13	Kansas City	W, 68-59
Nov. 16	Texas Southern	W, 80-65
Nov. 19	Texas State	W, 72-68 (OT)
Nov. 25	vs. San Jose State \$	W, 67-54
Nov. 26	vs. Sacramento State \$	L, 63-50
Nov. 30	NM State	W, 65-61
Dec. 4	Air Force	L, 63-60
Dec. 13	NM State	W, 57-52
Dec. 18	LA Tech *	W, 62-54
Dec. 29	UAB *	W, 76-58
Dec. 31	Rice *	L, 62-53
Jan. 7	LA Tech *	W, 72-66
Jan. 11	UTSA *	W, 74-67
Jan. 14	Rice *	L, 73-62
Jan. 16	Charlotte *	W, 68-60
Jan. 19	FIU *	L, 72-70
Jan. 21	Florida Atlantic *	W, 79-78 (OT)
Jan. 28	North Texas *	L, 74-71
Feb. 2	#21 Middle Tennessee *	W, 65-62
Feb. 4	WKU *	L, 77-75
Feb. 8	Charlotte *	W, 70-64
Feb. 11	UTSA *	W, 79-52
Feb. 17	UAB *	W, 88-61
Feb. 18	North Texas *	L, 67-65
Feb. 23	FIU *	W, 83-79
Feb. 25	Florida Atlantic *	W, 63-55
March 2	WKU * (CUSA.tv)	5:30 p.m.
March 4	Middle Tennessee * (ESPN+)	1 p.m.

Bold denotes home game

# Exhibition

\$ Holiday Beach Classic (San Luis Obispo, Calif.)

\* Conference USA Game

All Times Mountain

## SERIES HISTORY

Overall: WKU, 5-3

Streak: WKU, W3

First Meeting: UTEP 92, WKU 60, 3-22-08

Last Meeting: WKU 77, at UTEP 75, 2-4-23

## ATHLETIC COMMUNICATIONS

DIRECTOR OF DIGITAL MARKETING & COMMUNICATIONS

Sven Alskog

sjalskog@utep.edu (e)

425-314-5978 (c)

915-747-6653 (o)

OFFICIAL WEBSITE: UTEPMINERS.com

## OPENING TIP

### » MINERS AND WKU TO BATTLE FOR SECOND PLACE THURSDAY

With a first-round bye in the Conference USA Championships already secured, UTEP women's basketball is set to take on WKU on Thursday at 5:30 p.m. MT/6:30 p.m. CT inside E.A. Diddle Arena. The Miners (19-8, 12-6 C-USA) and Lady Toppers (15-12, 12-6 C-USA) are tied for second in the league standings with two games each left to play. A win on Thursday is required in order to help UTEP to secure the No. 2 seed in the conference tournament.

### » SCOUTING WKU

The Lady Toppers are a balanced team featuring five players that average between 8.5 and 10.6 points per game. Freshman Acacia Hayes is the top scorer this season with 10.6 per game while shooting 47.6 percent from the floor. Hayes has garnered C-USA Freshman of the Week accolades twice this season. Jaylin Foster is a two-way standout for WKU that scores 9.7 points and 5.7 rebounds per game in addition to leading the team with 55 steals and 15 blocks. WKU takes 29 attempts from beyond the arc per contest, ranking third nationally. The team is also aggressive defensively, swiping 11.9 steals per game to rank sixth nationally. Hope Sivori is the highest volume 3-point shooter for the squad, sinking 47-of-127 (37 percent) of her attempts on the campaign.

### » A BAKER'S DOZEN

Kevin Baker has his team positioned to potentially eclipse the 2020-21 team for the high mark for conference wins during his time in El Paso. That team came away on top in 13 games, with the 2022-23 squad at 12 with two to play. Seniors Avery Crouse and Sabine Lipe were each also on the 2020-21 squad. The 19 wins this year marks the most in a season for a Baker team at UTEP. His 2017-18 and 2020-21 teams each won 17 contests.

### » 20 WINS IN REACH

UTEP last picked up 20 wins during the 2015-16 season, with that team finishing 29-5 overall while winning the regular season conference championship, eventually advancing to the quarterfinals of the WNIT. Six teams have won 20 or more games in program history.

### » LOOKING AHEAD TO C-USA CHAMPIONSHIPS

UTEP can finish anywhere from second to fourth in the final conference standings depending on results this week. The Miners control their own destiny and can finish as the No. 2 seed with wins against WKU and Middle Tennessee.

## LAST GAME'S STARTERS




**JAZION JACKSON**  
JR. / GUARD  
5-9

12.2 PPG  
5.9 RPG  
2.6 APG  
40.8 FG%  
70.4 FT%



**N'YAH BOYD**  
JR. / GUARD  
5-6

11.9 PPG  
2.9 RPG  
3.5 APG  
35.5 FG%  
64.8 FT%



**AVERY CROUSE**  
JR. / GUARD  
6-0

9.5 PPG  
4.0 RPG  
2.2 APG  
41.9 FG%  
78.1 FT%



**ELINA ARIKE**  
SO. / FORWARD  
6-2

11.4 PPG  
5.3 RPG  
1.9 APG  
49.5 FG%  
79.7 FT%



**ADHEL TAG**  
SO. / FORWARD  
6-0

7.9 PPG  
6.5 RPG  
1.9 APG  
49.4 FG%  
59.7 FT%

# GAME NOTES

## ALL-TIME SERIES VS. WKU

WKU leads the head-to-head series 5-3 over UTEP. This is just the third meeting at WKU, with each side having won once. Most recently in Bowling Green, the Lady Toppers came out on top 78-65 on Feb. 13, 2020. The Miners won 85-78 on Feb. 6, 2016 in the first game played between the two at WKU.

## WHERE TO FOLLOW

Fans can watch the game on Thursday on [CUSA.tv](#). Live stats will be available on the [WKU SIDEARM Stats Portal](#).

## ALL COMING TOGETHER

UTEP has won five of its last six games, including 27-point blowout decisions vs. UTSA and at UAB.

## RAMPING UP THE PRESSURE

The Miners came away with 16 steals in the 63-55 win over Florida Atlantic last Saturday, the second-highest total of the season behind the 17 in the opener against New Orleans. **Jazion Jackson** and **N'Yah Boyd** each swiped four steals, with **Avery Crouse** racking up three of her own.

## SPEAKING OF DEFENSE

It was a career effort on Senior Day for **Avery Crouse**, who blocked a career-high four shots vs. Florida Atlantic. She also had three steals to pair with 15 points.

## START TO FINISH

UTEP never trailed against Florida Atlantic, building a lead as large as 18 at one point in the third quarter. This is the third time this season that the Miners have not allowed the opposition to hold a lead.

## LONG STREAKS

Prior to the game last Saturday against Florida Atlantic, **Jazion Jackson** (10 games) and **Elina Arike** (eight games) had each posted impressive runs of games in double figures.

## DOUBLE-DIGIT CONFERENCE WINS

UTEP women's basketball has now won 10 or more conference games 10 times in program history. This is the second time that the team has reached double-digit wins in league play in the last three seasons.

## UNDER 60 EQUALS WINS

UTEP is 44-13 when limiting the opposition to 60 points or less under **Kevin Baker**. The Miners have added nine wins to the total already this season.

## FORCING TURNOVERS

In a display of one of the strengths of the team, UTEP has compiled 12 games of 20 or more turnovers forced, led by the season opener against New Orleans in which the Miners forced 33 turnovers.

## SUCCESS AWAY FROM HOME

UTEP is 7-4 away from home this season. The seven wins is the most away from El Paso since the 2015-16 squad went 8-3. That team went 29-5 overall on the way to winning the C-USA regular season title and advancing to the WNIT. Two teams have won 10 or more games on the road in a single season, as the 2007-08 team went 10-3 and the 2011-12 group was 11-1.

## WINNING EVERY QUARTER

The Miners have outscored opponents in each quarter over the course of the season, led by a 49-42-3 edge in the third quarter of games.

## BLANKETING THE PERIMETER

UTEP held Florida Atlantic to just one made 3-pointer last time out, marking the second time the Miners have essentially eliminated the long-distance threat this season. The Owls went 1-of-12 for the game and were held to just six assists, which also tied a season low for a UTEP opponent.

## CLOSING IN ON 1,000

**Jazion Jackson** has now scored 957 collegiate points between her time with the Miners and North Texas, including a career-high 329 already this season while leading UTEP with 12.2 points per game.

## LIMITING TURNOVERS AT HISTORIC RATE

With just 13.7 turnovers per game this season, the Miners are keeping possession of the basketball at one of the best clips in program history. The only UTEP team to average less turnovers per contest was the 2008-09 team at an average of 13.0 per game.

## SPECIAL GROUP

UTEP has had 16 games this year in which at least four different scorers reached double figures.

## NO REBOUNDS FOR YOU

UTEP has allowed opponents to only grab 32.9 rebounds per game since the beginning of C-USA play, the lowest mark in the conference over that stretch.

## RAISING THE BLOOD PRESSURE

To this point, 14 of the 18 conference games that the Miners have played have been decided by single digits. In such contests, UTEP is 9-5, with four of those losses coming by a combined nine points.

## STARTING EVERY GAME

**Jazion Jackson** and **Avery Crouse** are the lone two Miners who have started all 27 games this season. The duo has been a staple of durability throughout the season. Crouse has now started 108 career games with UTEP.

## REBOUNDING DUO

**Jazion Jackson** has continued to be active on the glass during the conference games to this point, averaging 6.5 per contest to rank tied for third in the league in C-USA tilts. **Adhel Tac** is also tied for third in C-USA play with 6.5 rebounds per game.

## LIVING AT THE LINE

UTEP averages 14.5 free throws made per game, ranking 36th nationally and third in C-USA. The Miners are averaging 21.0 attempts per game, ranking 29th nationally and first in the conference.

## CROUSE CAREER CAPSULE

Four-year starter **Avery Crouse** has scored 910 points with 412 rebounds, 201 assists and 115 steals in 109 games.

## JACKSON STEALS UPDATE

**Jazion Jackson** is tied for third in C-USA this season with 59 steals, averaging 2.2 per game.

## WHAT'S NEXT

UTEP finishes the regular season on Saturday at 1 p.m. MT/2 p.m. CT at No. 24 Middle Tennessee.



## HANDLING BUSINESS IN THE CLASSROOM

**Adhel Tac, Avery Crouse** and **Sabine Lipe** were all named to the Academic All-District Team presented by College Sports Communicators last week. To be nominated, a student-athlete must be a starter or key reserve with at least a 3.50 GPA. The three Miners comprise 20 percent of the 15 Conference USA honorees, with UTEP tying LA Tech and Middle Tennessee for the most selections in the league. These are the first Academic All-District selections for the UTEP women's basketball program since Cameasha Turner in the 2015-16 season.

## CROUSE CLIMBING 3-POINT LIST

In her collegiate career, **Avery Crouse** has made 94 triples, ranking her 12th in UTEP program history. This year, she has connected on 31 from downtown, surpassing her previous season best of 23 set during both the 2019-20 and 2021-22 campaigns.

## HIGH SCHOOL TEAMMATES

**Avery Crouse** and **Adhel Tac** each attended Sachse High in Texas. The two led Sachse to the regional quarterfinals in 2018-19 with a 32-5 record.

## BIG SEASON FOR ADHEL

**Adhel Tac** has had her best college season to date this year, posting 10 double-figure scoring games, five contests with 10 or more rebounds and two double-doubles. Tac has taken full advantage of her opportunities, increasing her averages from 1.4 points and 1.3 rebounds in seven minutes per game last season to 7.9 points and 6.5 rebounds in 26.7 minutes per game this time around.

## TEXAS FLAVOR

UTEP has a significant Texas presence on the roster this season featuring five players from the Lonestar State, including four starters in **N'Yah Boyd** (Mesquite), **Jazion Jackson** (Dallas), **Avery Crouse** (Sachse) and **Adhel Tac** (Garland) in addition to reserve **Grace Alvarez** (Houston).

## UNDEFEATED WHEN HITTING 80

UTEP has never lost when scoring 80 or more points in a game under **Kevin Baker**. Since his first season in 2017-18, the Miners are 27-0 when eclipsing 80 points. The program has not lost a game when tallying 80 since Jan. 12, 2017, a stretch of 29 games.

## TEAM COMPARISON



UTEP	CATEGORY	WKU
19-8	Record	15-12
69.5	Scoring Offense	70.0
63.7	Scoring Defense	69.3
+5.8	Scoring Margin	+0.7
42.3	Field Goal Pct.	38.6
43.8	Field Goal Pct. Defense	46.0
31.2	3-Pt. Field Goal Pct.	30.2
33.1	3-Pt. Field Goal Pct. Defense	32.6
5.6	3-Pt. Field Goal Made/Game	8.8
69.3	Free Throw Pct.	69.2
14.5	Free Throw Made/Game	13.5
35.4	Rebound Avg.	33.9
+1.7	Rebound Margin	-3.1
14.0	Assists Avg.	12.8
13.7	Turnovers Avg.	15.6
7.1	Steals Avg.	11.9
1.8	Blocks Avg.	2.0

## C-USA STANDINGS

TEAM	CONFERENCE	OVERALL
Middle Tennessee	16-2	23-4
<b>UTEP</b>	<b>12-6</b>	<b>19-8</b>
WKU	12-6	15-12
Rice	11-7	20-7
LA Tech	10-8	17-11
North Texas	8-10	11-17
UTSA	8-11	10-18
FIU	7-11	12-15
Charlotte	7-11	11-16
Florida Atlantic	5-13	12-15
UAB	4-15	12-16

### Action Around The League (March 2)

*UTSA at Charlotte	4 p.m.
*Rice at Florida Atlantic	5 p.m.
*LA Tech at FIU	5 p.m.
*North Texas at Middle Tennessee	5 p.m.
*UTEP at WKU	5:30 p.m.

All times Mountain; Games thru Feb. 28  
\*C-USA Game

## UTEP IN THE RANKINGS

TEAM (TOP-100 NCAA TEAM RANKING)	VALUE	NCAA	C-USA
Assist/turnover ratio.....1.0	78	2	
Free throw attempts/game...21.0	29	1	
Free throws made/game.....14.5	36	3	
Offensive rebounds/game....12.9	74	4	
Scoring offense .....69.7	95	5	
Turnover margin .....+4.2	34	3	
Turnovers forced/game.....17.8	78	3	
Turnovers/game.....13.6	53	2	
Winning percentage .....70.4	67	3	
















Games thru Feb. 28

## UTEP'S RECORD WHEN ...

Overall .....	19-8
Against DI .....	19-8
Playing in OT .....	2-0
Playing at home .....	11-3
Playing on the road.....	7-4
Playing on a neutral court.....	1-1
Playing during the day.....	9-6
Playing at night.....	10-2
Playing C-USA foes.....	12-6
Playing C-USA home games.....	7-3
Playing C-USA road games.....	5-3
Playing C-USA neutral games .....	0-0
Playing nonconference foes .....	7-2
Playing nonconference home games.....	4-0
Playing nonconference road games.....	2-1
Playing nonconference neutral games .....	1-1
Playing on Mondays .....	2-0
Playing on Tuesdays .....	1-0
Playing on Wednesdays .....	4-0
Playing on Thursdays .....	3-1
Playing on Fridays .....	2-0
Playing on Saturdays .....	5-5
Playing on Sundays.....	2-2
Playing in November .....	6-1
Playing in December.....	3-2
Playing in January.....	4-3
Playing in February .....	6-2
Playing in March.....	0-0
Playing in the Central time zone .....	4-2
Playing in the Eastern time zone.....	2-1
Playing in the Mountain time zone.....	12-4
Playing in the Pacific time zone.....	1-1
Shooting 50% or better .....	3-1
Shooting 40% or better .....	13-3
Shooting less than 40%.....	5-4
Opponent shoots 50% or better .....	4-2
Opponent shoots 40% or better .....	11-7
Opponent shoots less than 40%.....	7-1
Shooting better than opponent.....	9-1
Shooting equal or worse than opponent.....	10-7
Outrebounding opponents.....	9-5
Tied or outrebounded .....	10-3
Ahead at halftime .....	13-3
Behind at halftime .....	6-5
Tied at halftime .....	0-0
Committing same or less turnovers .....	17-5
Committing more turnovers.....	2-3
Having 10 or more steals.....	6-0
Shooting better than 70% from the line .....	9-4
Scoring less than 70 points.....	7-5
Scoring between 50-59 points.....	1-2
Scoring between 60-69 points.....	6-3
Scoring between 70-79 points.....	8-3
Scoring 80 points or more .....	4-0
Allowing less than 70 points.....	17-4
Allowing between 50-59 points.....	8-0
Allowing between 60-69 points.....	8-4
Allowing between 70-79 points.....	2-4
Games decided by five points or less.....	6-5
Games decided by 6-10 points.....	7-1
Games decided by 11-19 points.....	3-2
Games decided by 20+ points.....	3-0



# 2022-23 UTEP BASKETBALL STATS & FACTS

<b>0</b>		<b>MAHRI PETREE • JR. • G • 5-11 • DETROIT, MICH.</b>	<b>PPG</b> 14.5	<b>RPG</b> 4.5	<b>APG</b> 1.0	<b>FG%</b> 34.8	<b>3FG</b> 25.0	<b>FT%</b> 100	<ul style="list-style-type: none"> <li>• Multidisciplinary Studies major</li> <li>• Averaged 5.0 ppg and 2.6 rpg with 23 steals last season</li> <li>• Favorite food is mama's cooking</li> <li>• Dream vacation is Ireland</li> <li>• Favorite pro sports team is the Phoenix Mercury</li> </ul>
<b>1</b>		<b>JAZION JACKSON • JR. • G • 5-9 • DALLAS, TEXAS</b>	<b>PPG</b> 12.2	<b>RPG</b> 5.9	<b>APG</b> 2.6	<b>FG%</b> 40.8	<b>3FG</b> 37.3	<b>FT%</b> 70.4	<ul style="list-style-type: none"> <li>• Multidisciplinary Studies major</li> <li>• Averaged 9.2 ppg, 3.8 rpg, 2.9 apg and 1.1 spg last season at North Texas</li> <li>• Favorite TV show is Stranger Things</li> <li>• Hopes to play professionally and to one day be a coach</li> <li>• Favorite food is seafood</li> </ul>
<b>2</b>		<b>ERIN WILSON • JR. • G • 5-10 • AUBURNDALE, FLA.</b>	<b>PPG</b> 6.2	<b>RPG</b> 1.8	<b>APG</b> 0.2	<b>FG%</b> 46.6	<b>3FG</b> 29.0	<b>FT%</b> 61.8	<ul style="list-style-type: none"> <li>• Education major</li> <li>• Averaged 4.2 ppg and 3.2 rpg last season</li> <li>• Chicken wings are favorite food</li> <li>• Favorite pro team is the Dallas Wings</li> <li>• Dream job is to be a CEO</li> </ul>
<b>3</b>		<b>GRACE ALVAREZ • SO. • G • 5-8 • HOUSTON, TEXAS</b>	<b>PPG</b> 1.1	<b>RPG</b> 0.4	<b>APG</b> 0.4	<b>FG%</b> 29.2	<b>3FG</b> 23.5	<b>FT%</b> 50.0	<ul style="list-style-type: none"> <li>• Criminal Justice major</li> <li>• Appeared in 23 games off the bench last season as a freshman</li> <li>• Stranger Things is favorite TV show</li> <li>• Favorite food is BBQ</li> <li>• Dream job is to be a lawyer</li> </ul>
<b>4</b>		<b>VEONCE POWELL • SO. • G • 5-7 • MIAMI, FLA.</b>	<b>PPG</b> -	<b>RPG</b> -	<b>APG</b> -	<b>FG%</b> -	<b>3FG</b> -	<b>FT%</b> -	<ul style="list-style-type: none"> <li>• Geophysics major</li> <li>• Averaged 14.3 ppg and shot 43.3 percent on 3-pointers last season at Tyler JC</li> <li>• Won the NJCAA National Championship as a sophomore at Tyler JC</li> <li>• Dream job is to be a meteorologist</li> <li>• Favorite food is seafood</li> </ul>
<b>10</b>		<b>ZHANE THOMPSON • SO. • G • 5-8 • BURNSVILLE, MINN.</b>	<b>PPG</b> -	<b>RPG</b> -	<b>APG</b> -	<b>FG%</b> -	<b>3FG</b> -	<b>FT%</b> -	<ul style="list-style-type: none"> <li>• Undecided major</li> <li>• Averaged 13.1 ppg, 2.8 rpg, 1.7 apg and 1.4 spg last season at Seward County CC</li> <li>• Favorite pro team is the Los Angeles Lakers</li> <li>• Favorite food is buffalo wings</li> <li>• Dream vacation is the Bahamas</li> </ul>
<b>11</b>		<b>N'YAH BOYD • JR. • G • 5-6 • MESQUITE, TEXAS</b>	<b>PPG</b> 11.9	<b>RPG</b> 2.9	<b>APG</b> 3.5	<b>FG%</b> 35.5	<b>3FG</b> 26.3	<b>FT%</b> 64.8	<ul style="list-style-type: none"> <li>• General Business major</li> <li>• Played 26 games with 11 starts last season at Oklahoma State, tallying 47 assists</li> <li>• Favorite TV show is The Vampire Diaries</li> <li>• Enjoys seafood</li> <li>• Wants to be a realtor following college</li> </ul>
<b>12</b>		<b>THANIYA MARKS • JR. • F • 6-1 • BIRMINGHAM, ALA.</b>	<b>PPG</b> 2.2	<b>RPG</b> 1.6	<b>APG</b> 0.1	<b>FG%</b> 54.8	<b>3FG</b> 0.0	<b>FT%</b> 23.1	<ul style="list-style-type: none"> <li>• Interdisciplinary Studies major</li> <li>• Averaged 5.5 ppg and 3.3 rpg last season at Georgia Southern</li> <li>• Dream job is to play professional basketball overseas</li> <li>• Favorite food is turkey necks and lima beans</li> <li>• Dream vacation is Jamaica</li> </ul>
<b>13</b>		<b>SABINE LIPE • SR. • G • 5-9 • LIEPAJA, LATVIA</b>	<b>PPG</b> 4.5	<b>RPG</b> 1.9	<b>APG</b> 0.7	<b>FG%</b> 42.7	<b>3FG</b> 35.6	<b>FT%</b> 86.2	<ul style="list-style-type: none"> <li>• Multidisciplinary Studies and Civil Engineering major</li> <li>• Pasta is favorite food</li> <li>• Dream vacation would be South Korea</li> <li>• Favorite TV show is Crash Landing on You</li> <li>• Hopes to work in an architecture firm one day</li> </ul>
<b>15</b>		<b>AVERY CROUSE • JR. • G • 6-0 • SACHSE, TEXAS</b>	<b>PPG</b> 9.5	<b>RPG</b> 4.0	<b>APG</b> 2.2	<b>FG%</b> 41.9	<b>3FG</b> 34.1	<b>FT%</b> 78.1	<ul style="list-style-type: none"> <li>• Multidisciplinary Studies major</li> <li>• Averaged 8.0 ppg and 3.6 rpg last season while racking up 29 steals</li> <li>• Favorite food is enchiladas</li> <li>• Dream vacation is to go to the Amalfi Coast in Italy</li> <li>• A fan of the Dallas Mavericks</li> </ul>
<b>21</b>		<b>ELINA ARIKE • SO. • F • 6-2 • HELSINKI, FINLAND</b>	<b>PPG</b> 11.4	<b>RPG</b> 5.3	<b>APG</b> 1.9	<b>FG%</b> 49.5	<b>3FG</b> 22.6	<b>FT%</b> 79.7	<ul style="list-style-type: none"> <li>• Media Advertising major</li> <li>• Averaged 8.8 ppg, 6.6 rpg and 1.6 apg last season</li> <li>• Friends is favorite TV show</li> <li>• Enjoys Italian food</li> <li>• Dream vacation is Bali or Bora Bora</li> </ul>
<b>23</b>		<b>ELIANA CABRAL • SR. • G • 5-10 • MONTIJO, PORTUGAL</b>	<b>PPG</b> 5.1	<b>RPG</b> 2.1	<b>APG</b> 1.1	<b>FG%</b> 36.1	<b>3FG</b> 16.7	<b>FT%</b> 85.7	<ul style="list-style-type: none"> <li>• Multidisciplinary Studies major</li> <li>• Averaged 3.8 ppg and 2.0 rpg with 20 steals last season</li> <li>• Favorite TV show is Game of Thrones</li> <li>• Maldives is dream vacation</li> <li>• Voted funniest on the team by her peers</li> </ul>
<b>24</b>		<b>ADHEL TAC • SO. • F • 6-0 • GARLAND, TEXAS</b>	<b>PPG</b> 7.9	<b>RPG</b> 6.5	<b>APG</b> 1.9	<b>FG%</b> 49.4	<b>3FG</b> 38.1	<b>FT%</b> 59.7	<ul style="list-style-type: none"> <li>• Public Health major</li> <li>• Appeared in 24 games off the bench last season, grabbing 32 rebounds</li> <li>• Favorite TV show is Grey's Anatomy</li> <li>• Enjoys pasta, African food and chicken</li> <li>• Dream job would be to be a physician assistant or to work in the NBA (media)</li> </ul>
<b>25</b>		<b>SOLEIL MONTROSE • FR. • G • 5-10 • IRVINE, CALIF.</b>	<b>PPG</b> 3.7	<b>RPG</b> 1.4	<b>APG</b> 0.8	<b>FG%</b> 35.1	<b>3FG</b> 27.3	<b>FT%</b> 83.3	<ul style="list-style-type: none"> <li>• Biological Sciences major</li> <li>• Averaged 8.0 ppg, 4.1 rpg, 2.2 apg and 1.7 spg as a senior at Mater Dei HS</li> <li>• Wants to be a doctor following college</li> <li>• Favorite food is pasta or Puerto Rican food</li> <li>• Favorite pro team is the Golden State Warriors</li> </ul>
<b>31</b>		<b>ADELA VALKOVA • JR. • F • 6-3 • BRNO, CZECH REPUBLIC</b>	<b>PPG</b> 1.2	<b>RPG</b> 0.8	<b>APG</b> 0.0	<b>FG%</b> 54.5	<b>3FG</b> -	<b>FT%</b> 66.7	<ul style="list-style-type: none"> <li>• Multidisciplinary Studies major</li> <li>• Averaged 12.3 ppg, 8.2 rpg and 1.9 bpg last season at Weatherford College</li> <li>• Favorite TV show is Criminal Minds</li> <li>• Dream job is to be a doctor</li> <li>• Enjoys Japanese food</li> </ul>



# 2022-23 UTEP MINERS ROSTER

## NUMERICAL

No.	Name	Ht.	Pos.	Cl.	Exp.	Hometown / Previous School
0	Mahri Petree	5-11	G	Jr.	1L	Detroit, Mich. / Bradley
1	Jazion Jackson	5-9	G	Jr.	TR	Dallas, Texas / North Texas
2	Erin Wilson	5-10	G	Jr.	1L	Auburndale, Fla. / Jacksonville
3	Grace Alvarez	5-8	G	So.	1L	Houston, Texas / Heights HS
4	Veonce Powell	5-7	G	So.	TR	Miami, Fla. / Tyler JC
10	Zhane Thompson	5-8	G	So.	TR	Burnsville, Minn. / Seward County CC
11	N'Yah Boyd	5-6	G	Jr.	TR	Mesquite, Texas / Oklahoma State
12	Thaniya Marks	6-1	F	Jr.	TR	Birmingham, Ala. / Georgia Southern
13	Sabine Lipe	5-9	G	Sr.	TR	Liepaja, Latvia / Northern Colorado
15	Avery Crouse	6-0	G	Jr.	3L	Sachse, Texas / Sachse HS
21	Elina Arike	6-2	F	So.	2L	Helsinki, Finland / Mäkelänrinne Upper Secondary
23	Eliana Cabral	5-10	G	Sr.	1L	Montijo, Portugal / New Mexico JC
24	Adhel Tac	6-0	F	So.	1L	Garland, Texas / TCU
25	Soleil Montrose	5-10	G	Fr.	HS	Irvine, Calif. / Mater Dei HS
31	Adela Valkova	6-3	F	Jr.	TR	Brno, Czech Republic / Weatherford College

## ALPHBETICAL

No.	Name	Ht.	Pos.	Cl.	Exp.	Hometown / Previous School
3	Grace Alvarez	5-8	G	So.	1L	Houston, Texas / Heights HS
21	Elina Arike	6-2	F	So.	2L	Helsinki, Finland / Mäkelänrinne Upper Secondary
11	N'Yah Boyd	5-6	G	Jr.	TR	Mesquite, Texas / Oklahoma State
23	Eliana Cabral	5-10	G	Sr.	1L	Montijo, Portugal / New Mexico JC
15	Avery Crouse	6-0	G	Jr.	3L	Sachse, Texas / Sachse HS
1	Jazion Jackson	5-9	G	Jr.	TR	Dallas, Texas / North Texas
13	Sabine Lipe	5-9	G	Sr.	TR	Liepaja, Latvia / Northern Colorado
12	Thaniya Marks	6-1	F	Jr.	TR	Birmingham, Ala. / Georgia Southern
25	Soleil Montrose	5-10	G	Fr.	HS	Irvine, Calif. / Mater Dei HS
0	Mahri Petree	5-11	G	Jr.	1L	Detroit, Mich. / Bradley
4	Veonce Powell	5-7	G	So.	TR	Miami, Fla. / Tyler JC
24	Adhel Tac	6-0	F	So.	1L	Garland, Texas / TCU
10	Zhane Thompson	5-8	G	So.	TR	Burnsville, Minn. / Seward County CC
31	Adela Valkova	6-3	F	Jr.	TR	Brno, Czech Republic / Weatherford College
2	Erin Wilson	5-10	G	Jr.	1L	Auburndale, Fla. / Jacksonville

### Coaching Staff

**Head Coach:** Kevin Baker (6th season; Stephen F. Austin, '94)

**Associate Head Coach:** Todd Buchanan

**Assistant Coach/Director of Player Development:** Heather Karner

**Assistant Coach/Recruiting Coordinator:** Lexi Murphy

### Pronunciation Guide

#0	Mahri Petree	Mah-REE PEA-tree
#1	Jazion Jackson	JAZZ-ee-on
#10	Zhane Thompson	JOHN-ay
#11	N'Yah Boyd	Nye-YUH
#12	Thaniya Marks	TUH-nye-uh
#13	Sabine Lipe	Suh-BEAN LEE-pay
#21	Elina Arike	UH-lee-nuh Uh-REE-kay
#23	Eliana Cabral	El-ee-AW-nuh Cuh-BRAWL
#24	Adhel Tac	ADEL TACK
#25	Soleil Montrose	So-LAY

# CAREER HIGHS

## #3 GRACE ALVAREZ

PTS: \_\_\_\_\_ 6, 2x, last vs. New Orleans (11/7/22)  
 REB: \_\_\_\_\_ 4, at FIU (1/29/22)  
 AST: \_\_\_\_\_ 3, vs. New Orleans (11/7/22)  
 STL: \_\_\_\_\_ 1, 5x, last vs. Rice (1/14/23)  
 BLK: \_\_\_\_\_ 2, vs. UAB (12/29/22)  
 FG: \_\_\_\_\_ 2, 3x, last vs. UAB (12/29/22)  
 FGA: \_\_\_\_\_ 9, vs. Seattle (11/26/21)  
 3FG: \_\_\_\_\_ 2, 2x, last vs. New Orleans (11/7/22)  
 3FGA: \_\_\_\_\_ 9, vs. Seattle (11/26/21)  
 FT: \_\_\_\_\_ 2, at Rice (3/3/22)  
 FTA: \_\_\_\_\_ 2, 3x, last vs. San Jose State (11/25/22)  
 MIN: \_\_\_\_\_ 22, vs. Seattle (11/26/21)

## #21 ELINA ARIKE

PTS: \_\_\_\_\_ 20, vs. Middle Tennessee (2/2/23)  
 REB: \_\_\_\_\_ 15, vs. North Dakota (11/13/21)  
 AST: \_\_\_\_\_ 6, vs. Air Force (12/21/21)  
 STL: \_\_\_\_\_ 3, vs. North Dakota (11/13/21)  
 BLK: \_\_\_\_\_ 4, vs. Middle Tennessee (2/2/23)  
 FG: \_\_\_\_\_ 8, vs. Middle Tennessee (2/2/23)  
 FGA: \_\_\_\_\_ 16, at Rice (1/8/21)  
 3FG: \_\_\_\_\_ 2, vs. Middle Tennessee (1/1/22)  
 3FGA: \_\_\_\_\_ 5, vs. Middle Tennessee (1/1/22)  
 FT: \_\_\_\_\_ 10, vs. Southern Miss (2/19/22)  
 FTA: \_\_\_\_\_ 13, vs. Southern Miss (2/19/22)  
 MIN: \_\_\_\_\_ 43, vs. Air Force (12/21/21)

## #11 N'YAH BOYD

PTS: \_\_\_\_\_ \*25, at Charlotte (2/13/20)  
 REB: \_\_\_\_\_ 8, 4x, last vs. San Jose State (11/25/22)  
 AST: \_\_\_\_\_ 8, at Charlotte (2/9/23)  
 STL: \_\_\_\_\_ \*5, vs. Marshall (2/26/21)  
 BLK: \_\_\_\_\_ 1, 2x, last vs. WKU (2/4/23)  
 FG: \_\_\_\_\_ 9, 2x, last vs. Sacramento State (11/26/22)  
 FGA: \_\_\_\_\_ 20, 2x, last vs. Sacramento State (11/26/22)  
 3FG: \_\_\_\_\_ \*5, at Marshall (2/29/20)  
 3FGA: \_\_\_\_\_ 7, 2x, last vs. Texas State (11/19/22)  
 FT: \_\_\_\_\_ 9, vs. Charlotte (11/16/23)  
 FTA: \_\_\_\_\_ 15, vs. Charlotte (11/16/23)  
 MIN: \_\_\_\_\_ 41, vs. Texas State (11/19/22)

## #23 ELIANA CABRAL

PTS: \_\_\_\_\_ 15, vs. New Orleans (11/7/22)  
 REB: \_\_\_\_\_ 7, vs. Seattle (11/26/21)  
 AST: \_\_\_\_\_ 3, 3x, last vs. NM State (11/30/22)  
 STL: \_\_\_\_\_ 4, vs. NM State (11/17/21)  
 BLK: \_\_\_\_\_ 2, vs. NM State (11/30/22)  
 FG: \_\_\_\_\_ 5, 2x, last vs. New Orleans (11/7/22)  
 FGA: \_\_\_\_\_ 13, vs. New Orleans (11/7/22)  
 3FG: \_\_\_\_\_ 2, 2x, last vs. New Orleans (11/7/22)  
 3FGA: \_\_\_\_\_ 7, vs. New Orleans (11/7/22)  
 FT: \_\_\_\_\_ 6, vs. Kansas (11/27/21)  
 FTA: \_\_\_\_\_ 8, vs. Kansas (11/27/21)  
 MIN: \_\_\_\_\_ 30, vs. Kansas (11/27/21)

## #15 AVERY CROUSE

PTS: \_\_\_\_\_ 21, 2x, last vs. USM (2/29/20)  
 REB: \_\_\_\_\_ 10, at Florida Atlantic (1/21/23)  
 AST: \_\_\_\_\_ 8, at Florida Atlantic (1/21/23)  
 STL: \_\_\_\_\_ 4, 4x, last at Florida Atlantic (1/21/23)  
 BLK: \_\_\_\_\_ 4, vs. Florida Atlantic (2/25/23)  
 FG: \_\_\_\_\_ 8, at UTSA (2/20/20)  
 FGA: \_\_\_\_\_ 18, vs. Incarnate Word (1/28/20)  
 3FG: \_\_\_\_\_ 3, 8x, last at North Texas (2/18/23)  
 3FGA: \_\_\_\_\_ 8, at Texas State (12/13/21)  
 FT: \_\_\_\_\_ 7, 4x, last vs. Air Force (12/21/21)  
 FTA: \_\_\_\_\_ 10, vs. Air Force (12/21/21)  
 MIN: \_\_\_\_\_ 42, at Florida Atlantic (1/21/23)

## #1 JAZION JACKSON

PTS: \_\_\_\_\_ 26, at Florida Atlantic (1/21/23)  
 REB: \_\_\_\_\_ 11, vs. WKU (2/4/23)  
 AST: \_\_\_\_\_ 8, 5x, last at UAB (2/17/23)  
 STL: \_\_\_\_\_ 6, vs. New Orleans (11/7/22)  
 BLK: \_\_\_\_\_ \*2, 3x, last vs. Old Dominion (3/10/21)  
 FG: \_\_\_\_\_ 11, at Florida Atlantic (1/21/23)  
 FGA: \_\_\_\_\_ 21, at Florida Atlantic (1/21/23)  
 3FG: \_\_\_\_\_ 5, at LA Tech (12/18/22)  
 3FGA: \_\_\_\_\_ 8, last at LA Tech (12/18/22)  
 FT: \_\_\_\_\_ \*8, 2x, last at UTSA (2/5/22)  
 FTA: \_\_\_\_\_ 10, 5x, last at UTSA (1/11/23)  
 MIN: \_\_\_\_\_ \*43, vs. UT Arlington (11/20/21)

## #13 SABINE LIPE

PTS: \_\_\_\_\_ \*16, 2x, last at Montana State (12/2/21)  
 REB: \_\_\_\_\_ \*10, 2x, last vs. Idaho State (3/8/22)  
 AST: \_\_\_\_\_ 7, at UTSA (1/5/19)  
 STL: \_\_\_\_\_ 3, 3x, last vs. Florida Atlantic (2/21/21)  
 BLK: \_\_\_\_\_ 3, vs. Alcorn State (11/16/19)  
 FG: \_\_\_\_\_ \*6, at Montana State (12/2/21)  
 FGA: \_\_\_\_\_ 11, vs. NM State (12/2/20)  
 3FG: \_\_\_\_\_ 4, 3x, last vs. WKU (2/4/23)  
 3FGA: \_\_\_\_\_ \*6, 4x last at Idaho State (1/29/22)  
 FT: \_\_\_\_\_ \*7, vs. Idaho State (3/8/22)  
 FTA: \_\_\_\_\_ \*7, vs. Idaho State (3/8/22)  
 MIN: \_\_\_\_\_ 36, vs. NM State (11/25/20)

## #12 THANIYA MARKS

PTS: \_\_\_\_\_ \*11, 2x, last vs. Carver (12/13/21)  
 REB: \_\_\_\_\_ \*9, at Auburn (11/11/21)  
 AST: \_\_\_\_\_ \*2, vs. South Carolina State (11/26/21)  
 STL: \_\_\_\_\_ \*3, 2x, last at San Diego Christian (11/22/21)  
 BLK: \_\_\_\_\_ \*2, 2x, last vs. FIU (11/17/21)  
 FG: \_\_\_\_\_ \*5, vs. Carver (12/13/21)  
 FGA: \_\_\_\_\_ 7, 3x, last vs. Texas Southern (11/16/22)  
 3FG: \_\_\_\_\_  
 3FGA: \_\_\_\_\_  
 FT: \_\_\_\_\_ \*6, vs. Arkansas State (12/30/21)  
 FTA: \_\_\_\_\_ \*8, at Auburn (11/11/21)  
 MIN: \_\_\_\_\_ \*26, at Kennesaw State (12/17/21)

## #25 SOLEIL MONTROSE

PTS: \_\_\_\_\_ 23, vs. Texas Southern (11/16/22)  
 REB: \_\_\_\_\_ 6, vs. Texas Southern (11/16/22)  
 AST: \_\_\_\_\_ 4, vs. Texas State (11/19/22)  
 STL: \_\_\_\_\_ 2, 2x, last vs. UAB (12/29/22)  
 BLK: \_\_\_\_\_ 2, at Air Force (12/4/22)  
 FG: \_\_\_\_\_ 9, vs. Texas Southern (11/16/22)  
 FGA: \_\_\_\_\_ 18, vs. Texas Southern (11/16/22)  
 3FG: \_\_\_\_\_ 3, vs. Texas Southern (11/16/22)  
 3FGA: \_\_\_\_\_ 5, vs. Texas State (11/19/22)  
 FT: \_\_\_\_\_ 3, at Kansas City (11/13/22)  
 FTA: \_\_\_\_\_ 4, at Kansas City (11/13/22)  
 MIN: \_\_\_\_\_ 37, vs. Texas State (11/19/22)

## #0 MAHRI PETREE

PTS: \_\_\_\_\_ 24, vs. New Orleans (11/7/22)  
 REB: \_\_\_\_\_ \*10, vs. Kansas City (11/25/20)  
 AST: \_\_\_\_\_ \*4, 3x, last at Evansville (11/15/21)  
 STL: \_\_\_\_\_ 4, vs. LA Tech (2/17/22)  
 BLK: \_\_\_\_\_ 2, 3x, last vs. NM State (11/17/21)  
 FG: \_\_\_\_\_ \*8, vs. Indiana State (3/5/21)  
 FGA: \_\_\_\_\_ \*17, vs. Indiana State (3/5/21)  
 3FG: \_\_\_\_\_ 6, vs. Southern Miss (2/19/22)  
 3FGA: \_\_\_\_\_ 10, vs. Southern Miss (2/19/22)  
 FT: \_\_\_\_\_ 11, vs. New Orleans (11/7/22)  
 FTA: \_\_\_\_\_ 11, vs. New Orleans (11/7/22)  
 MIN: \_\_\_\_\_ \*38, at Saint Louis (12/6/20)

## #4 VEONCE POWELL

PTS: \_\_\_\_\_  
 REB: \_\_\_\_\_  
 AST: \_\_\_\_\_  
 STL: \_\_\_\_\_  
 BLK: \_\_\_\_\_  
 FG: \_\_\_\_\_  
 FGA: \_\_\_\_\_  
 3FG: \_\_\_\_\_  
 3FGA: \_\_\_\_\_  
 FT: \_\_\_\_\_  
 FTA: \_\_\_\_\_  
 MIN: \_\_\_\_\_

## #24 ADHEL TAC

PTS: \_\_\_\_\_ 17, vs. Charlotte (1/16/23)  
 REB: \_\_\_\_\_ 12, at LA Tech (12/18/22)  
 AST: \_\_\_\_\_ 6, at UAB (2/17/23)  
 STL: \_\_\_\_\_ 3, vs. Charlotte (1/16/23)  
 BLK: \_\_\_\_\_ 1, 9x, last vs. Florida Atlantic (2/25/23)  
 FG: \_\_\_\_\_ 8, vs. Charlotte (1/16/23)  
 FGA: \_\_\_\_\_ 15, vs. Charlotte (1/16/23)  
 3FG: \_\_\_\_\_ 1, 9x, last vs. Florida Atlantic (2/25/23)  
 3FGA: \_\_\_\_\_ 4, 2x, last vs. FIU (2/23/23)  
 FT: \_\_\_\_\_ 4, vs. NM State (11/30/22)  
 FTA: \_\_\_\_\_ 8, vs. FIU (2/23/23)  
 MIN: \_\_\_\_\_ 38, vs. Florida Atlantic (2/25/23)

## #10 ZHANE THOMPSON

PTS: \_\_\_\_\_  
 REB: \_\_\_\_\_  
 AST: \_\_\_\_\_  
 STL: \_\_\_\_\_  
 BLK: \_\_\_\_\_  
 FG: \_\_\_\_\_  
 FGA: \_\_\_\_\_  
 3FG: \_\_\_\_\_  
 3FGA: \_\_\_\_\_  
 FT: \_\_\_\_\_  
 FTA: \_\_\_\_\_  
 MIN: \_\_\_\_\_

## #31 ADELA VALKOVA

PTS: \_\_\_\_\_ 6, at FIU (1/19/23)  
 REB: \_\_\_\_\_ 2, 3x, last vs. North Texas (1/28/23)  
 AST: \_\_\_\_\_  
 STL: \_\_\_\_\_  
 BLK: \_\_\_\_\_ 1, vs. WKU (2/4/23)  
 FG: \_\_\_\_\_ 3, at FIU (1/19/23)  
 FGA: \_\_\_\_\_ 5, at FIU (1/19/23)  
 3FG: \_\_\_\_\_  
 3FGA: \_\_\_\_\_  
 FT: \_\_\_\_\_ 1, 2x, last at UAB (2/17/23)  
 FTA: \_\_\_\_\_ 2, at UAB (2/17/23)  
 MIN: \_\_\_\_\_ 8, vs. UTSA (2/11/23)

## #2 ERIN WILSON

PTS: \_\_\_\_\_ \*26, 2x, last vs. North Fla. (1/17/21)  
 REB: \_\_\_\_\_ \*11, vs. Bellarmine (2/7/21)  
 AST: \_\_\_\_\_ \*3, 2x, last vs. Bellarmine (2/6/21)  
 STL: \_\_\_\_\_ \*4, at Liberty (1/31/21)  
 BLK: \_\_\_\_\_ \*1, 4x, last vs. North Dakota (11/13/21)  
 FG: \_\_\_\_\_ \*10, vs. Bellarmine (2/7/21)  
 FGA: \_\_\_\_\_ \*20, vs. North Fla. (1/16/21)  
 3FG: \_\_\_\_\_ 3, 3x, last vs. UTSA (2/11/23)  
 3FGA: \_\_\_\_\_ \*9, at North Fla. (1/16/21)  
 FT: \_\_\_\_\_ 5, 4x, last vs. Air Force (12/21/21)  
 FTA: \_\_\_\_\_ \*9, at North Fla. (1/16/21)  
 MIN: \_\_\_\_\_ \*37, vs. Bellarmine (2/6/21)

\* Denotes Previous School

Player	Previous School
Mahri Petree	Bradley (2019-21)
Jazion Jackson	North Texas (2019-21)
Sabine Lipe	Northern Colorado (2021-22)
Erin Wilson	Jacksonville (2019-21)
N'Yah Boyd	Oklahoma State (2021-22), North Texas (2019-21)
Adhel Tac	TCU (2020-21)
Thaniya Marks	Georgia Southern (2021-22)



# 2022-23 OVERALL STATISTICS

## Game Records

Record	Overall	Home	Away	Neutral
ALL GAMES	19-8	11-3	7-4	1-1
CONFERENCE	12-6	7-3	5-3	0-0
NON-CONFERENCE	7-2	4-0	2-1	1-1

## Score by Periods

Team	1st	2nd	3rd	4th	OT	TOT
UTEP	444	462	494	454	27	1881
Opponents	417	411	423	452	22	1725

## Team Box Score

No.	Player	Total			3-Point		F-Throw		Rebounds				Other				PTS	AVG				
		GP-GS	MIN	AVG	FG-FGA	FG%	3FG-3FGA	3FG%	FT-FTA	FT%	OFF	DEF	TOT	AVG	PF	DQ			A	TO	BLK	STL
0	PETREE, Mahri	2-1	49:08	24.6	8-23	.348	1-4	.250	12-12	1.000	5	4	9	4.5	2	0	2	1	1	4	29	14.5
1	JACKSON, Jazion	27-27	898:38	33.3	111-272	.408	38-102	.373	69-98	.704	63	96	159	5.9	35	0	71	60	6	59	329	12.2
11	BOYD, N'Yah	23-20	752:25	32.7	93-262	.355	20-76	.263	68-105	.648	14	52	66	2.9	34	1	81	46	1	23	274	11.9
21	ARIKE, Elina	24-21	627:54	26.2	102-207	.493	7-31	.226	63-79	.797	53	74	127	5.3	62	2	46	47	14	20	274	11.4
15	CROUSE, Avery	27-27	851:28	31.5	88-210	.419	31-91	.341	50-64	.781	28	80	108	4.0	86	2	60	66	12	29	257	9.5
24	TAC, Adhel	27-26	719:35	26.7	84-169	.497	9-22	.409	40-67	.597	60	116	176	6.5	84	5	52	43	5	13	217	8.0
2	WILSON, Erin	27-6	415:45	15.4	62-134	.463	10-33	.303	34-55	.618	26	22	48	1.8	44	1	6	31	0	10	168	6.2
23	CABRAL, Eliana	8-1	113:30	14.2	13-36	.361	3-18	.167	12-14	.857	7	10	17	2.1	10	0	9	7	2	9	41	5.1
13	LIPE, Sabine	27-0	401:39	14.9	38-89	.427	21-59	.356	25-29	.862	10	41	51	1.9	54	1	20	20	1	13	122	4.5
25	MONTROSE, Soleil	26-6	377:12	14.5	39-110	.355	9-33	.273	10-12	.833	14	23	37	1.4	28	0	21	17	2	7	97	3.7
12	MARKS, Thaniya	18-0	117:38	6.5	17-30	.567	0-0	.000	6-26	.231	11	18	29	1.6	11	0	2	13	1	3	40	2.2
3	ALVAREZ, Grace	18-0	84:10	4.7	8-25	.320	4-17	.235	1-2	.500	2	6	8	0.4	7	0	7	5	2	2	21	1.2
31	VALKOVA, Adela	12-0	40:57	3.4	5-10	.500	0-0	.000	2-3	.667	4	6	10	0.8	2	0	0	3	1	0	12	1.0
Team											51	59	110					9				
<b>Total</b>		<b>27</b>	<b>5450</b>		<b>668-1577</b>	<b>.424</b>	<b>153-486</b>	<b>.315</b>	<b>392-566</b>	<b>.693</b>	<b>348</b>	<b>607</b>	<b>955</b>	<b>35.4</b>	<b>459</b>	<b>12</b>	<b>377</b>	<b>368</b>	<b>48</b>	<b>192</b>	<b>1881</b>	<b>69.7</b>
<b>Opponents</b>		<b>27</b>	<b>5450</b>		<b>637-1448</b>	<b>.440</b>	<b>163-489</b>	<b>.333</b>	<b>288-410</b>	<b>.702</b>	<b>257</b>	<b>651</b>	<b>908</b>	<b>33.6</b>	<b>567</b>	<b>14</b>	<b>321</b>	<b>481</b>	<b>90</b>	<b>157</b>	<b>1725</b>	<b>63.9</b>

## Team Statistics

	UTEP	OPP
<b>Scoring</b>	<b>1881</b>	<b>1725</b>
Points per game	69.7	63.9
Scoring margin	+5.8	-
<b>Field goals-att</b>	<b>668-1577</b>	<b>637-1448</b>
Field goal pct	.424	.440
<b>3 point fg-att</b>	<b>153-486</b>	<b>163-489</b>
3-point FG pct	.315	.333
3-pt FG made per game	5.7	6.0
<b>Free throws-att</b>	<b>392-566</b>	<b>288-410</b>
Free throw pct	.693	.702
F-Throws made per game	14.5	10.7
<b>Rebounds</b>	<b>955</b>	<b>908</b>
Rebounds per game	35.4	33.6
Rebounding margin	+1.7	-
<b>Assists</b>	<b>377</b>	<b>321</b>
Assists per game	14.0	11.9
<b>Turnovers</b>	<b>368</b>	<b>481</b>
Turnovers per game	13.6	17.8
Turnover margin	+4.2	-
Assist/turnover ratio	1.0	0.7
<b>Steals</b>	<b>192</b>	<b>157</b>
Steals per game	7.1	5.8
<b>Blocks</b>	<b>48</b>	<b>90</b>
Blocks per game	1.8	3.3
<b>Winning streak</b>	<b>2</b>	<b>-</b>
Home win streak	3	-
<b>Attendance</b>	<b>13971</b>	<b>7967</b>
Home games-Avg/Game	14-998	11-724
Neutral site-Avg/Game	-	2-113

## Team Results

Date	Opponent		Score	Att.
11/07/2022	New Orleans	W	83-55	758
11/13/2022	at Kansas City	W	68-59	403
11/16/2022	Texas Southern	W	80-65	711
11/19/2022	Texas St.	Wot	72-68	854
11/25/2022	vs San Jose St.	W	67-54	112
11/26/2022	vs Sacramento St.	L	50-63	113
11/30/2022	New Mexico St.	W	65-61	987
12/04/2022	at Air Force	L	60-63	742
12/13/2022	at New Mexico St.	W	57-52	808
12/18/2022	at Louisiana Tech	W	62-54	1371
12/29/2022	UAB	W	76-58	1070
12/31/2022	at Rice	L	53-62	419
01/07/2023	Louisiana Tech	W	72-66	856
01/11/2023	at UTSA	W	74-67	507
01/14/2023	Rice	L	62-73	1010
01/16/2023	Charlotte	W	68-60	755
01/19/2023	at FIU	L	70-72	618
01/21/2023	at Fla. Atlantic	Wot	79-78	776
01/28/2023	North Texas	L	71-74	1286
02/02/2023	Middle Tenn.	W	65-62	998
02/04/2023	Western Ky.	L	75-77	1403
02/08/2023	at Charlotte	W	70-64	623
02/11/2023	UTSA	W	79-52	1095
02/17/2023	at UAB	W	92-65	72
02/18/2023	at North Texas	L	65-67	1628
02/23/2023	FIU	W	83-79	1045
02/25/2023	Fla. Atlantic	W	63-55	1143



# 2022-23 C-USA ONLY STATISTICS

## Game Records

Record	Overall	Home	Away	Neutral
ALL GAMES	12-6	7-3	5-3	0-0
CONFERENCE	12-6	7-3	5-3	0-0
NON-CONFERENCE	0-0	0-0	0-0	0-0

## Score by Periods

Team	1st	2nd	3rd	4th	OT	TOT
UTEP	323	306	338	302	10	1279
Opponents	289	284	290	313	9	1185

## Team Box Score

No.	Player	Total			3-Point		F-Throw		Rebounds				PF		A		TO		BLK		STL		PTS		AVG
		GP-GS	MIN	AVG	FG-FGA	FG%	3FG-3FGA	3FG%	FT-FTA	FT%	OFF	DEF	TOT	AVG	PF	DQ	A	TO	BLK	STL	PTS				
1	JACKSON, Jazion	18-18	622:05	34.6	82-194	.423	32-73	.438	49-66	.742	42	75	117	6.5	22	0	55	36	5	36	245	13.6			
21	ARIKE, Elina	18-18	474:58	26.4	82-158	.519	5-27	.185	44-57	.772	39	55	94	5.2	54	2	38	34	8	15	213	11.8			
11	BOYD, N'Yah	15-12	498:38	33.2	61-173	.353	13-49	.265	41-66	.621	7	24	31	2.1	19	0	58	31	1	17	176	11.7			
15	CROUSE, Avery	18-18	536:11	29.8	59-136	.434	18-56	.321	31-37	.838	22	52	74	4.1	61	2	39	46	11	22	167	9.3			
24	TAC, Adhel	18-18	524:14	29.1	65-128	.508	8-20	.400	22-43	.512	42	75	117	6.5	57	4	42	30	5	11	160	8.9			
2	WILSON, Erin	18-6	337:20	18.7	53-117	.453	8-28	.286	29-45	.644	20	18	38	2.1	36	1	6	25	0	8	143	7.9			
13	LIPE, Sabine	18-0	289:13	16.1	27-62	.435	18-45	.400	15-17	.882	6	31	37	2.1	40	1	15	13	1	8	87	4.8			
25	MONTROSE, Soleil	17-0	189:36	11.2	20-56	.357	3-18	.167	4-4	1.000	7	8	15	0.9	15	0	11	10	0	4	47	2.8			
12	MARKS, Thaniya	10-0	63:05	6.3	8-15	.533	0-0	.000	2-14	.143	8	11	19	1.9	7	0	1	5	0	1	18	1.8			
31	VALKOVA, Adela	11-0	39:30	3.6	5-10	.500	0-0	.000	2-3	.667	4	5	9	0.8	2	0	0	3	1	0	12	1.1			
23	CABRAL, Eliana	2-0	06:35	3.3	0-0	.000	0-0	.000	2-2	1.000	0	1	1	0.5	1	0	1	0	0	0	2	1.0			
3	ALVAREZ, Grace	11-0	43:35	4.0	4-15	.267	1-9	.111	0-0	.000	1	4	5	0.5	3	0	0	3	2	1	9	0.8			
Team											34	42	76				6								
<b>Total</b>		<b>18</b>	<b>3625</b>		<b>466-1064</b>	<b>.438</b>	<b>106-325</b>	<b>.326</b>	<b>241-354</b>	<b>.681</b>	<b>232</b>	<b>401</b>	<b>633</b>	<b>35.2</b>	<b>317</b>	<b>10</b>	<b>266</b>	<b>242</b>	<b>34</b>	<b>123</b>	<b>1279</b>	<b>71.1</b>			
<b>Opponents</b>		<b>18</b>	<b>3625</b>		<b>427-949</b>	<b>.450</b>	<b>120-343</b>	<b>.350</b>	<b>211-298</b>	<b>.708</b>	<b>165</b>	<b>426</b>	<b>591</b>	<b>32.8</b>	<b>371</b>	<b>9</b>	<b>224</b>	<b>312</b>	<b>50</b>	<b>96</b>	<b>1185</b>	<b>65.8</b>			

## Team Statistics

	UTEP	OPP
<b>Scoring</b>	<b>1279</b>	<b>1185</b>
Points per game	71.1	65.8
Scoring margin	+5.2	-
<b>Field goals-att</b>	<b>466-1064</b>	<b>427-949</b>
Field goal pct	.438	.450
<b>3 point fg-att</b>	<b>106-325</b>	<b>120-343</b>
3-point FG pct	.326	.350
3-pt FG made per game	5.9	6.7
<b>Free throws-att</b>	<b>241-354</b>	<b>211-298</b>
Free throw pct	.681	.708
F-Throws made per game	13.4	11.7
<b>Rebounds</b>	<b>633</b>	<b>591</b>
Rebounds per game	35.2	32.8
Rebounding margin	+2.3	-
<b>Assists</b>	<b>266</b>	<b>224</b>
Assists per game	14.8	12.4
<b>Turnovers</b>	<b>242</b>	<b>312</b>
Turnovers per game	13.4	17.3
Turnover margin	+3.9	-
Assist/turnover ratio	1.1	0.7
<b>Steals</b>	<b>123</b>	<b>96</b>
Steals per game	6.8	5.3
<b>Blocks</b>	<b>34</b>	<b>50</b>
Blocks per game	1.9	2.8
<b>Winning streak</b>	<b>2</b>	<b>-</b>
Home win streak	3	-
<b>Attendance</b>	<b>10661</b>	<b>6014</b>
Home games-Avg/Game	10-1066	8-752
Neutral site-Avg/Game	-	0-0

## Team Results

Date	Opponent	Score	Att.
12/18/2022	at Louisiana Tech	W 62-54	1371
12/29/2022	UAB	W 76-58	1070
12/31/2022	at Rice	L 53-62	419
01/07/2023	Louisiana Tech	W 72-66	856
01/11/2023	at UTSA	W 74-67	507
01/14/2023	Rice	L 62-73	1010
01/16/2023	Charlotte	W 68-60	755
01/19/2023	at FIU	L 70-72	618
01/21/2023	at Fla. Atlantic	Wot 79-78	776
01/28/2023	North Texas	L 71-74	1286
02/02/2023	Middle Tenn.	W 65-62	998
02/04/2023	Western Ky.	L 75-77	1403
02/08/2023	at Charlotte	W 70-64	623
02/11/2023	UTSA	W 79-52	1095
02/17/2023	at UAB	W 92-65	72
02/18/2023	at North Texas	L 65-67	1628
02/23/2023	FIU	W 83-79	1045
02/25/2023	Fla. Atlantic	W 63-55	1143



# 2022-23 STATISTICS GAME-BY-GAME

Opponent	Date	Score	W	Total		3-Pointers		Free throws		Rebounds				PF	A	TO	BLK	STL	PTS	AVG
				FG-FGA	PCT	3FG-3FGA	PCT	FT-FTA	PCT	OFF	DEF	TOT	AVG							
New Orleans	11/07/2022	83-55	W	26-60	.433	8-20	.400	23-30	.767	15	16	31	31.0	14	21	11	0	17	83	83.0
at Kansas City	11/13/2022	68-59	W	24-68	.353	6-18	.333	14-21	.667	17	24	41	36.0	12	14	12	1	7	68	75.5
Texas Southern	11/16/2022	80-65	W	27-65	.415	5-18	.278	21-27	.778	18	20	38	36.7	23	13	15	1	11	80	77.0
Texas St.	11/19/2022	72-68	Wot	21-63	.333	6-27	.222	24-31	.774	14	37	51	40.3	16	11	12	0	4	72	75.8
vs San Jose St.	11/25/2022	67-54	W	24-56	.429	5-25	.200	14-23	.609	15	28	43	40.8	13	12	17	2	9	67	74.0
vs Sacramento St.	11/26/2022	50-63	L	17-51	.333	2-7	.286	14-20	.700	9	19	28	38.7	21	3	8	0	1	50	70.0
New Mexico St.	11/30/2022	65-61	W	21-53	.396	7-22	.318	16-20	.800	12	18	30	37.4	12	17	12	3	8	65	69.3
at Air Force	12/04/2022	60-63	L	22-54	.407	6-16	.375	10-15	.667	12	24	36	37.3	19	9	20	5	6	60	68.1
at New Mexico St.	12/13/2022	57-52	W	20-43	.465	2-8	.250	15-25	.600	4	20	24	35.8	12	11	19	2	6	57	66.9
at Louisiana Tech	12/18/2022	62-54	W	23-64	.359	7-22	.318	9-13	.692	17	19	36	35.8	16	15	11	2	10	62	66.4
UAB	12/29/2022	76-58	W	31-62	.500	3-14	.214	11-16	.688	10	30	40	36.2	18	11	14	4	9	76	67.3
at Rice	12/31/2022	53-62	L	18-52	.346	5-13	.385	12-20	.600	13	19	32	35.8	25	14	14	0	5	53	66.1
Louisiana Tech	01/07/2023	72-66	W	23-55	.418	10-21	.476	16-18	.889	14	16	30	35.4	16	16	16	0	8	72	66.5
at UTSA	01/11/2023	74-67	W	21-48	.438	6-10	.600	26-39	.667	6	26	32	35.1	19	9	13	2	1	74	67.1
Rice	01/14/2023	62-73	L	23-61	.377	2-7	.286	14-19	.737	21	13	34	35.1	17	9	14	0	5	62	66.7
Charlotte	01/16/2023	68-60	W	25-60	.417	2-17	.118	16-28	.571	22	21	43	35.6	17	9	14	2	7	68	66.8
at FIU	01/19/2023	70-72	L	29-66	.439	5-19	.263	7-14	.500	18	12	30	35.2	20	16	14	1	5	70	67.0
at Fla. Atlantic	01/21/2023	79-78	Wot	32-71	.451	6-19	.316	9-12	.750	11	26	37	35.3	22	15	15	1	12	79	67.7
North Texas	01/28/2023	71-74	L	25-55	.455	6-19	.316	15-16	.938	10	26	36	35.4	21	12	20	1	3	71	67.8
Middle Tenn.	02/02/2023	65-62	W	22-49	.449	7-20	.350	14-19	.737	10	27	37	35.5	14	14	17	4	4	65	67.7
Western Ky.	02/04/2023	75-77	L	29-58	.500	7-18	.389	10-16	.625	18	34	52	36.2	16	19	19	6	2	75	68.0
at Charlotte	02/08/2023	70-64	W	29-55	.527	2-15	.133	10-20	.500	11	12	23	35.6	18	18	11	1	9	70	68.1
UTSA	02/11/2023	79-52	W	27-61	.443	14-31	.452	11-14	.786	11	28	39	35.8	15	22	8	2	7	79	68.6
at UAB	02/17/2023	92-65	W	36-69	.522	6-14	.429	14-17	.824	4	28	32	35.6	15	24	8	0	7	92	69.6
at North Texas	02/18/2023	65-67	L	21-54	.389	8-23	.348	15-19	.789	11	22	33	35.5	20	12	11	0	3	65	69.4
FIU	02/23/2023	83-79	W	28-59	.475	6-23	.261	21-36	.583	13	18	31	35.3	16	18	15	3	10	83	69.9
Fla. Atlantic	02/25/2023	63-55	W	24-65	.369	4-20	.200	11-18	.611	12	24	36	35.4	12	13	8	5	16	63	69.7
<b>Total</b>		<b>1881</b>		<b>668-1577</b>	<b>.424</b>	<b>153-486</b>	<b>.315</b>	<b>392-566</b>	<b>.693</b>	<b>348</b>	<b>607</b>	<b>955</b>	<b>35.4</b>	<b>459</b>	<b>377</b>	<b>368</b>	<b>48</b>	<b>192</b>	<b>1881</b>	<b>69.7</b>
Opponents		1725		637-1448	.440	163-489	.333	288-410	.702	257	651	908	33.6	567	321	481	90	157	1725	63.9

## UTEP Averages

Games Played	Points/game	FG Pct	3FG Pct	FT Pct	Rebounds/game	Assists/game	Turnovers/game	Assist/Turnover ratio	Steals/game	Blocks/game
27	69.7	42.4	31.5	69.3	35.4	14.0	13.6	1.0	7.1	1.8



# 2022-23 STATISTICS

## Team Statistics

	UTEP	OPP
<b>Scoring</b>	<b>1881</b>	<b>1725</b>
Points per game	69.7	63.9
Scoring margin	+5.8	-
<b>Field goals-att</b>	<b>668-1577</b>	<b>637-1448</b>
Field goal pct	.424	.440
<b>3 point fg-att</b>	<b>153-486</b>	<b>163-489</b>
3-point FG pct	.315	.333
3-pt FG made per game	5.7	6.0
<b>Free throws-att</b>	<b>392-566</b>	<b>288-410</b>
Free throw pct	.693	.702
F-Throws made per game	14.5	10.7
<b>Rebounds</b>	<b>955</b>	<b>908</b>
Rebounds per game	35.4	33.6
Rebounding margin	+1.7	-
<b>Assists</b>	<b>377</b>	<b>321</b>
Assists per game	14.0	11.9
<b>Turnovers</b>	<b>368</b>	<b>481</b>
Turnovers per game	13.6	17.8
Turnover margin	+4.2	-
Assist/turnover ratio	1.0	0.7
<b>Steals</b>	<b>192</b>	<b>157</b>
Steals per game	7.1	5.8
<b>Blocks</b>	<b>48</b>	<b>90</b>
Blocks per game	1.8	3.3
<b>Winning streak</b>	<b>2</b>	<b>-</b>
Home win streak	3	-
<b>Attendance</b>	<b>13971</b>	<b>7967</b>
Home games-Avg/Game	14-998	11-724
Neutral site-Avg/Game	-	2-113

## Score by Periods

Team	1st	2nd	3rd	4th	OT	TOT
UTEP	444	462	494	454	27	1881
Opponents	417	411	423	452	22	1725



# 2022-23 STATISTICS

## UTEP - Game Highs

<b>POINTS</b>	92	at UAB (02/17/2023)
	83	FIU (02/23/2023)
	83	New Orleans (11/07/2022)
	80	Texas Southern (11/16/2022)
	79	UTSA (02/11/2023)
	79	at Fla. Atlantic (01/21/2023)
<b>FIELD GOALS MADE</b>	36	at UAB (02/17/2023)
	32	at Fla. Atlantic (01/21/2023)
<b>FIELD GOAL ATTEMPTS</b>	71	at Fla. Atlantic (01/21/2023)
	69	at UAB (02/17/2023)
<b>FIELD GOAL PERCENTAGE</b>	.527 (29-55)	at Charlotte (02/08/2023)
	.522 (36-69)	at UAB (02/17/2023)
<b>3 PT FG MADE</b>	14	UTSA (02/11/2023)
	10	Louisiana Tech (01/07/2023)
<b>3 PT FG ATTEMPTS</b>	31	UTSA (02/11/2023)
	27	Texas St. (11/19/2022)
<b>3 PT FG PERCENTAGE</b>	.600 (6-10)	at UTSA (01/11/2023)
	.476 (10-21)	Louisiana Tech (01/07/2023)
<b>FREE THROWS MADE</b>	26	at UTSA (01/11/2023)
	24	Texas St. (11/19/2022)
<b>FREE THROW ATTEMPTS</b>	39	at UTSA (01/11/2023)
	36	FIU (02/23/2023)
<b>FREE THROW PERCENTAGE</b>	.938 (15-16)	North Texas (01/28/2023)
	.889 (16-18)	Louisiana Tech (01/07/2023)
<b>REBOUNDS</b>	52	Western Ky. (02/04/2023)
	51	Texas St. (11/19/2022)
<b>ASSISTS</b>	24	at UAB (02/17/2023)
	22	UTSA (02/11/2023)
<b>STEALS</b>	17	New Orleans (11/07/2022)
	16	Fla. Atlantic (02/25/2023)
<b>BLOCKED SHOTS</b>	6	Western Ky. (02/04/2023)
	5	Fla. Atlantic (02/25/2023)
	5	at Air Force (12/04/2022)
<b>TURNOVERS</b>	20	North Texas (01/28/2023)
	20	at Air Force (12/04/2022)
<b>FOULS</b>	25	at Rice (12/31/2022)
	23	Texas Southern (11/16/2022)

# 2022-23 STATISTICS

## Opponent - Game Highs

<b>POINTS</b>	79		FIU (02/23/2023)
	78		at Fla. Atlantic (01/21/2023)
	77		Western Ky. (02/04/2023)
	74		North Texas (01/28/2023)
	73		Rice (01/14/2023)
<b>FIELD GOALS MADE</b>	30		Rice (01/14/2023)
	29		Western Ky. (02/04/2023)
<b>FIELD GOAL ATTEMPTS</b>	72		Texas St. (11/19/2022)
	65		Western Ky. (02/04/2023)
<b>FIELD GOAL PERCENTAGE</b>	.566	(30-53)	Rice (01/14/2023)
	.563	(27-48)	at FIU (01/19/2023)
<b>3 PT FG MADE</b>	12		Western Ky. (02/04/2023)
	11		Middle Tenn. (02/02/2023)
<b>3 PT FG ATTEMPTS</b>	30		Western Ky. (02/04/2023)
	29		Middle Tenn. (02/02/2023)
<b>3 PT FG PERCENTAGE</b>	.600	(9-15)	Louisiana Tech (01/07/2023)
	.545	(6-11)	at Louisiana Tech (12/18/2022)
<b>FREE THROWS MADE</b>	20		at Rice (12/31/2022)
	18		vs Sacramento St. (N) (11/26/2022)
<b>FREE THROW ATTEMPTS</b>	26		at Fla. Atlantic (01/21/2023)
	24		North Texas (01/28/2023)
	24		at Rice (12/31/2022)
	24		vs Sacramento St. (N) (11/26/2022)
<b>FREE THROW PERCENTAGE</b>	1.000	(7-7)	at New Mexico St. (12/13/2022)
	1.000	(5-5)	Rice (01/14/2023)
<b>REBOUNDS</b>	43		at Fla. Atlantic (01/21/2023)
	43		at Kansas City (11/13/2022)
<b>ASSISTS</b>	18		at UTSA (01/11/2023)
	17		Western Ky. (02/04/2023)
	17		Rice (01/14/2023)
<b>STEALS</b>	11		vs San Jose St. (N) (11/25/2022)
	10		Middle Tenn. (02/02/2023)
<b>BLOCKED SHOTS</b>	13		at Kansas City (11/13/2022)
	7		at UTSA (01/11/2023)
	7		vs Sacramento St. (N) (11/26/2022)
<b>TURNOVERS</b>	33		New Orleans (11/07/2022)
	24		FIU (02/23/2023)
	24		Texas Southern (11/16/2022)
<b>FOULS</b>	31		at UTSA (01/11/2023)
	28		FIU (02/23/2023)



# 2022-23 STATISTICS

## UTEP - Game Lows

<b>POINTS</b>	50	vs Sacramento St. (N) (11/26/2022)
	53	at Rice (12/31/2022)
	57	at New Mexico St. (12/13/2022)
	60	at Air Force (12/04/2022)
	62	Rice (01/14/2023)
	62	at Louisiana Tech (12/18/2022)
<b>FIELD GOALS MADE</b>	17	vs Sacramento St. (N) (11/26/2022)
	18	at Rice (12/31/2022)
<b>FIELD GOAL ATTEMPTS</b>	43	at New Mexico St. (12/13/2022)
	48	at UTSA (01/11/2023)
<b>FIELD GOAL PERCENTAGE</b>	.333 (21-63)	Texas St. (11/19/2022)
	.333 (17-51)	vs Sacramento St. (N) (11/26/2022)
<b>3 PT FG MADE</b>	2	at Charlotte (02/08/2023)
	2	Charlotte (01/16/2023)
	2	Rice (01/14/2023)
	2	at New Mexico St. (12/13/2022)
	2	vs Sacramento St. (N) (11/26/2022)
	2	
<b>3 PT FG ATTEMPTS</b>	7	Rice (01/14/2023)
	7	vs Sacramento St. (N) (11/26/2022)
<b>3 PT FG PERCENTAGE</b>	.118 (2-17)	Charlotte (01/16/2023)
	.133 (2-15)	at Charlotte (02/08/2023)
<b>FREE THROWS MADE</b>	7	at FIU (01/19/2023)
	9	at Fla. Atlantic (01/21/2023)
	9	at Louisiana Tech (12/18/2022)
<b>FREE THROW ATTEMPTS</b>	12	at Fla. Atlantic (01/21/2023)
	13	at Louisiana Tech (12/18/2022)
<b>FREE THROW PERCENTAGE</b>	.500 (10-20)	at Charlotte (02/08/2023)
	.500 (7-14)	at FIU (01/19/2023)
<b>REBOUNDS</b>	23	at Charlotte (02/08/2023)
	24	at New Mexico St. (12/13/2022)
<b>ASSISTS</b>	3	vs Sacramento St. (N) (11/26/2022)
	9	Charlotte (01/16/2023)
	9	Rice (01/14/2023)
	9	at UTSA (01/11/2023)
	9	at Air Force (12/04/2022)
<b>STEALS</b>	1	at UTSA (01/11/2023)
	1	vs Sacramento St. (N) (11/26/2022)
<b>BLOCKED SHOTS</b>	0	at North Texas (02/18/2023)
	0	at UAB (02/17/2023)
	0	Rice (01/14/2023)
	0	Louisiana Tech (01/07/2023)
	0	at Rice (12/31/2022)
	0	vs Sacramento St. (N) (11/26/2022)
	0	Texas St. (11/19/2022)
	0	New Orleans (11/07/2022)
<b>TURNOVERS</b>	8	Fla. Atlantic (02/25/2023)
	8	at UAB (02/17/2023)
	8	UTSA (02/11/2023)
	8	vs Sacramento St. (N) (11/26/2022)
<b>FOULS</b>	12	Fla. Atlantic (02/25/2023)
	12	at New Mexico St. (12/13/2022)
	12	at Kansas City (11/13/2022)

# 2022-23 STATISTICS

## Opponent - Game Lows

<b>POINTS</b>	52		UTSA (02/11/2023)
	52		at New Mexico St. (12/13/2022)
	54		at Louisiana Tech (12/18/2022)
	54		vs San Jose St. (N) (11/25/2022)
	55		Fla. Atlantic (02/25/2023)
	55		New Orleans (11/07/2022)
<b>FIELD GOALS MADE</b>	17		UTSA (02/11/2023)
	19		vs Sacramento St. (N) (11/26/2022)
<b>FIELD GOAL ATTEMPTS</b>	39		at Louisiana Tech (12/18/2022)
	41		Louisiana Tech (01/07/2023)
<b>FIELD GOAL PERCENTAGE</b>	.309	(17-55)	UTSA (02/11/2023)
	.368	(21-57)	at New Mexico St. (12/13/2022)
<b>3 PT FG MADE</b>	1		Fla. Atlantic (02/25/2023)
	1		vs San Jose St. (N) (11/25/2022)
<b>3 PT FG ATTEMPTS</b>	6		at Kansas City (11/13/2022)
	10		at North Texas (02/18/2023)
<b>3 PT FG PERCENTAGE</b>	.077	(1-13)	vs San Jose St. (N) (11/25/2022)
	.083	(1-12)	Fla. Atlantic (02/25/2023)
<b>FREE THROWS MADE</b>	5		Rice (01/14/2023)
	5		New Mexico St. (11/30/2022)
	5		vs San Jose St. (N) (11/25/2022)
	5		New Orleans (11/07/2022)
<b>FREE THROW ATTEMPTS</b>	5		Rice (01/14/2023)
	7		at New Mexico St. (12/13/2022)
	7		New Mexico St. (11/30/2022)
<b>FREE THROW PERCENTAGE</b>	.500	(9-18)	at FIU (01/19/2023)
	.542	(13-24)	North Texas (01/28/2023)
<b>REBOUNDS</b>	22		Western Ky. (02/04/2023)
	25		Louisiana Tech (01/07/2023)
<b>ASSISTS</b>	6		Fla. Atlantic (02/25/2023)
	6		at Kansas City (11/13/2022)
<b>STEALS</b>	2		UTSA (02/11/2023)
	3		at UAB (02/17/2023)
	3		at Louisiana Tech (12/18/2022)
<b>BLOCKED SHOTS</b>	0		at FIU (01/19/2023)
	1		at UAB (02/17/2023)
	1		at Charlotte (02/08/2023)
<b>TURNOVERS</b>	6		Western Ky. (02/04/2023)
	9		Texas St. (11/19/2022)
<b>FOULS</b>	15		at Air Force (12/04/2022)
	16		UTSA (02/11/2023)
	16		at Fla. Atlantic (01/21/2023)
	16		at Louisiana Tech (12/18/2022)
	16		vs Sacramento St. (N) (11/26/2022)



# 2022-23 CATEGORY LEADERS

## Points

##	Player	G	Pts	Pts/G
1	Jackson, Jazion	27	329	12.2
11	Boyd, N'Yah	23	274	11.9
21	Arike, Elina	24	274	11.4
15	Crouse, Avery	27	257	9.5
24	Tac, Adhel	27	217	8.0
2	Wilson, Erin	27	168	6.2
13	Lipe, Sabine	27	122	4.5
25	Montrose, Soleil	26	97	3.7
23	Cabral, Eliana	8	41	5.1
12	Marks, Thaniya	18	40	2.2
0	Petree, Mahri	2	29	14.5
3	Alvarez, Grace	18	21	1.2
31	Valkova, Adela	12	12	1.0

## Scoring Average

##	Player	G	Pts	Pts/G
0	Petree, Mahri	2	29	14.5
1	Jackson, Jazion	27	329	12.2
11	Boyd, N'Yah	23	274	11.9
21	Arike, Elina	24	274	11.4
15	Crouse, Avery	27	257	9.5
24	Tac, Adhel	27	217	8.0
2	Wilson, Erin	27	168	6.2
23	Cabral, Eliana	8	41	5.1
13	Lipe, Sabine	27	122	4.5
25	Montrose, Soleil	26	97	3.7
12	Marks, Thaniya	18	40	2.2
3	Alvarez, Grace	18	21	1.2
31	Valkova, Adela	12	12	1.0

## Field Goal Percentage

##	Player	FG	Att	Pct
12	Marks, Thaniya	17	30	.567
31	Valkova, Adela	5	10	.500
24	Tac, Adhel	84	169	.497
21	Arike, Elina	102	207	.493
2	Wilson, Erin	62	134	.463
13	Lipe, Sabine	38	89	.427
15	Crouse, Avery	88	210	.419
1	Jackson, Jazion	111	272	.408
23	Cabral, Eliana	13	36	.361
11	Boyd, N'Yah	93	262	.355
25	Montrose, Soleil	39	110	.355
0	Petree, Mahri	8	23	.348
3	Alvarez, Grace	8	25	.320

## Field Goal Attempts

##	Player	G	Att	Att/G
1	Jackson, Jazion	27	272	10.1
11	Boyd, N'Yah	23	262	11.4
15	Crouse, Avery	27	210	7.8
21	Arike, Elina	24	207	8.6
24	Tac, Adhel	27	169	6.3

## Field Goals Made

##	Player	G	Made	Made/G
1	Jackson, Jazion	27	111	4.1
21	Arike, Elina	24	102	4.3
11	Boyd, N'Yah	23	93	4.0
15	Crouse, Avery	27	88	3.3
24	Tac, Adhel	27	84	3.1

# 2022-23 CATEGORY LEADERS

## 3-Point FG Percentage

##	Player	3FG	Att	Pct
24	Tac, Adhel	9	22	.409
1	Jackson, Jazion	38	102	.373
13	Lipe, Sabine	21	59	.356
15	Crouse, Avery	31	91	.341
2	Wilson, Erin	10	33	.303
25	Montrose, Soleil	9	33	.273
11	Boyd, N'Yah	20	76	.263
0	Petree, Mahri	1	4	.250
3	Alvarez, Grace	4	17	.235
21	Arike, Elina	7	31	.226
23	Cabral, Eliana	3	18	.167

## 3-Point FG Attempts

##	Player	G	Att	Att/G
1	Jackson, Jazion	27	102	3.8
15	Crouse, Avery	27	91	3.4
11	Boyd, N'Yah	23	76	3.3
13	Lipe, Sabine	27	59	2.2
2	Wilson, Erin	27	33	1.2

## 3-Point FG Made

##	Player	G	Made	Made/G
1	Jackson, Jazion	27	38	1.4
15	Crouse, Avery	27	31	1.1
13	Lipe, Sabine	27	21	0.8
11	Boyd, N'Yah	23	20	0.9
2	Wilson, Erin	27	10	0.4

## Free Throw Percentage

##	Player	Made	Att	Pct
0	Petree, Mahri	12	12	1.000
13	Lipe, Sabine	25	29	.862
23	Cabral, Eliana	12	14	.857
25	Montrose, Soleil	10	12	.833
21	Arike, Elina	63	79	.797
15	Crouse, Avery	50	64	.781
1	Jackson, Jazion	69	98	.704
31	Valkova, Adela	2	3	.667
11	Boyd, N'Yah	68	105	.648
2	Wilson, Erin	34	55	.618
24	Tac, Adhel	40	67	.597
3	Alvarez, Grace	1	2	.500
12	Marks, Thaniya	6	26	.231

## Free Throw Attempts

##	Player	G	Att	Att/G
11	Boyd, N'Yah	23	105	4.6
1	Jackson, Jazion	27	98	3.6
21	Arike, Elina	24	79	3.3
24	Tac, Adhel	27	67	2.5
15	Crouse, Avery	27	64	2.4

## Free Throws Made

##	Player	G	Made	Made/G
1	Jackson, Jazion	27	69	2.6
11	Boyd, N'Yah	23	68	3.0
21	Arike, Elina	24	63	2.6
15	Crouse, Avery	27	50	1.9
24	Tac, Adhel	27	40	1.5

## Rebounds

##	Player	G	Reb	Reb/G
24	Tac, Adhel	27	176	6.5
1	Jackson, Jazion	27	159	5.9
21	Arike, Elina	24	127	5.3
15	Crouse, Avery	27	108	4.0
11	Boyd, N'Yah	23	66	2.9

## Assists

##	Player	G	Ast	Ast/G
11	Boyd, N'Yah	23	81	3.5
1	Jackson, Jazion	27	71	2.6
15	Crouse, Avery	27	60	2.2
24	Tac, Adhel	27	52	1.9
21	Arike, Elina	24	46	1.9

## Rebounds Average

##	Player	G	Reb	Reb/G
24	Tac, Adhel	27	176	6.5
1	Jackson, Jazion	27	159	5.9
21	Arike, Elina	24	127	5.3
0	Petree, Mahri	2	9	4.5
15	Crouse, Avery	27	108	4.0

## Steals

##	Player	G	Stl	Stl/G
1	Jackson, Jazion	27	59	2.2
15	Crouse, Avery	27	29	1.1
11	Boyd, N'Yah	23	23	1.0
21	Arike, Elina	24	20	0.8
24	Tac, Adhel	27	13	0.5



# 2022-23 POINTS-REBOUNDS-ASSISTS

Opponent	Date	Score		0	1	2	3	11	12	13	15	21	23	24
				PETREE, MAH	JACKSON, JA	WILSON, ERI	ALVAREZ, GR	BOYD, N'YAH	MARKS, THAN	LIPE, SABIN	CROUSE, AVE	ARIKE, ELIN	CABRAL, ELI	TAC, ADHEL
New Orleans	11/07/2022	83-55	W	24-5-1	4-4-8	0-1-0	6-0-3	DNP	4-1-0	10-1-1	3-1-2	12-5-3	15-5-2	4-2-0
at Kansas City	11/13/2022	68-59	W	5-4-1	10-1-2	0-1-0	3-0-1	8-7-1	0-2-0	2-1-0	12-7-5	DNP	7-1-1	11-10-2
Texas Southern	11/16/2022	80-65	W	DNP	12-4-1	0-1-0	0-1-0	14-3-7	8-3-0	0-1-1	7-5-3	DNP	9-6-0	7-6-1
Texas St.	11/19/2022	72-68	Wot	DNP	18-9-1	0-0-0	0-0-0	19-8-3	5-2-0	4-5-0	8-4-1	DNP	4-3-1	4-11-1
vs San Jose St.	11/25/2022	67-54	W	DNP	18-7-1	0-1-0	3-1-1	12-8-3	0-1-0	4-3-1	10-3-2	13-5-2	DNP	7-6-1
vs Sacramento St.	11/26/2022	50-63	L	DNP	0-2-0	5-1-0	DNP	18-5-1	DNP	9-1-1	6-2-0	8-5-0	DNP	4-4-1
New Mexico St.	11/30/2022	65-61	W	DNP	9-5-1	2-0-0	DNP	15-1-4	4-0-0	0-1-0	17-5-5	5-5-2	4-1-3	7-8-0
at Air Force	12/04/2022	60-63	L	DNP	6-4-1	12-3-0	0-1-1	6-3-1	0-0-1	2-0-1	17-4-1	7-8-0	0-0-1	8-8-2
at New Mexico St.	12/13/2022	57-52	W	DNP	7-6-1	6-2-0	0-0-1	6-0-3	1-1-0	4-1-0	10-3-2	16-5-1	DNP	5-4-2
at Louisiana Tech	12/18/2022	62-54	W	DNP	17-8-4	0-0-0	0-0-0	11-0-4	2-1-0	0-1-1	11-2-3	7-4-1	DNP	12-12-2
UAB	12/29/2022	76-58	W	DNP	13-9-1	6-0-0	4-1-0	20-2-1	4-2-0	3-3-1	7-3-0	8-8-4	DNP	3-8-2
at Rice	12/31/2022	53-62	L	DNP	2-9-7	0-3-0	0-0-0	11-3-2	0-2-0	5-1-0	12-3-3	6-3-0	DNP	15-4-2
Louisiana Tech	01/07/2023	72-66	W	DNP	15-5-1	2-0-0	DNP	11-1-5	2-5-1	8-2-0	11-3-2	8-0-2	2-1-1	11-8-2
at UTSA	01/11/2023	74-67	W	DNP	19-5-2	11-3-0	DNP	12-2-4	3-1-0	3-1-0	7-4-0	15-5-2	DNP	4-2-1
Rice	01/14/2023	62-73	L	DNP	11-7-3	2-1-0	0-0-0	10-1-1	2-1-0	10-3-0	5-6-3	11-6-1	0-0-0	7-3-0
Charlotte	01/16/2023	68-60	W	DNP	5-9-2	6-3-0	DNP	17-6-1	2-2-0	3-0-1	7-5-0	11-8-3	DNP	17-6-2
at FIU	01/19/2023	70-72	L	DNP	22-4-5	6-1-0	0-0-0	6-1-2	0-3-0	8-0-0	2-2-3	8-7-2	DNP	10-5-3
at Fla. Atlantic	01/21/2023	79-78	Wot	DNP	26-3-0	15-5-0	3-0-0	DNP	DNP	5-3-0	10-10-8	8-3-2	DNP	10-7-5
North Texas	01/28/2023	71-74	L	DNP	16-8-2	12-2-1	0-0-0	DNP	DNP	3-2-0	12-4-0	19-3-3	DNP	4-11-4
Middle Tenn.	02/02/2023	65-62	W	DNP	10-4-1	13-3-1	0-0-0	DNP	DNP	3-5-4	10-7-6	20-8-0	DNP	9-5-1
Western Ky.	02/04/2023	75-77	L	DNP	15-11-4	14-3-1	DNP	7-3-4	DNP	12-5-2	3-1-3	16-11-2	DNP	4-11-2
at Charlotte	02/08/2023	70-64	W	DNP	10-6-2	11-2-1	DNP	12-2-8	DNP	4-1-0	10-3-2	16-4-3	DNP	7-3-2
UTSA	02/11/2023	79-52	W	DNP	10-4-7	22-4-0	0-0-0	3-2-4	3-0-0	13-5-3	11-3-2	12-4-2	DNP	5-9-4
at UAB	02/17/2023	92-65	W	DNP	11-6-8	12-2-1	2-3-0	16-1-5	0-2-0	4-1-1	6-2-0	14-4-2	DNP	14-6-6
at North Texas	02/18/2023	65-67	L	DNP	16-4-2	3-1-0	DNP	13-3-5	DNP	3-3-0	11-9-0	16-8-4	DNP	0-1-1
FIU	02/23/2023	83-79	W	DNP	18-7-3	5-1-0	DNP	12-2-7	DNP	0-0-0	17-4-2	15-5-4	DNP	14-8-2
Fla. Atlantic	02/25/2023	63-55	W	DNP	9-8-1	3-4-1	0-1-0	15-2-5	DNP	0-1-2	15-3-2	3-3-1	DNP	14-8-1



# 2022-23 BOX SCORES



Official Basketball Box Score - Final  
**New Orleans at UTEP**  
 11/07/22 Don Haskins Center, El Paso, Texas  
 2022-23 Women's Basketball

Game Time: 7:00 PM  
 Game Duration: 1:51  
 Attendance: 758

Officials: Timothy Resch, Jess Martinez, Tala Vahed

New Orleans - 55

Record: 0-1

NO.	Name	Min	FG		3P		FT		Rebounds		Fouls		TP	AS	TO	ST	Blocks		+/-
			M.A.	M.A.	M.A.	M.A.	OR	DR	PF	FF	BS	BA							
3	Nahja Scott	F 27:08	3-5	0-0	2-2	3	3	6	5	3	8	0	8	0	2	0	0	-15	
31	Zoe Cooper	F 08:14	0-0	0-0	0-0	1	2	3	1	1	0	1	0	0	0	0	0	-7	
1	Hennessey Liu-Brown	G 28:49	4-5	0-1	0-0	0	2	2	3	1	8	4	4	3	0	0	0	-13	
14	Kyla Davis	G 24:40	2-8	2-7	0-0	0	0	0	4	0	6	1	2	1	0	0	0	-18	
20	Justice Ross	G 22:44	4-6	3-4	1-1	1	7	8	2	4	12	1	5	0	2	0	0	-2	
00	Nora Francis	G 24:14	3-7	1-3	0-2	2	2	4	3	7	1	5	0	0	0	0	0	-36	
11	Imani Williams	11:11	0-1	0-0	0-0	1	1	3	0	0	1	4	1	0	0	0	0	-15	
21	Tara Green	13:24	3-5	1-1	1-1	0	4	4	0	1	8	0	0	0	0	0	0	-3	
2	Tiana Green	21:30	2-5	1-4	1-2	0	0	0	2	1	6	1	2	0	0	0	0	-25	
10	Tommye Thompson	09:21	0-0	0-0	0-0	0	0	0	1	0	0	2	1	0	0	0	0	-12	
24	Kristen Crenshaw-Gill	03:45	0-2	0-1	0-0	0	0	0	0	0	0	0	0	0	0	0	0	-9	
Team			1	2	3	0	0	0	0	0	0	0	0	0	0	0	0	0	
Totals		21:44	8-21	5-8	8	23	31	21	14	55	10	33	6	4	0	0	0	-28	

Technical Fouls: NONE

Dead Ball Rebounds: 2, 0

UTEP - 83

Record: 1-0

NO.	Name	Min	FG		3P		FT		Rebounds		Fouls		TP	AS	TO	ST	Blocks		+/-
			M.A.	M.A.	M.A.	M.A.	OR	DR	PF	FF	BS	BA							
21	Elina Anke	F 29:58	5-12	0-0	2-3	3	2	5	1	4	12	3	2	2	0	0	4	33	
1	Jazion Jackson	G 28:49	2-8	0-1	0-0	3	1	4	0	0	4	8	4	6	0	0	0	34	
15	Avery Crouse	G 29:38	1-5	1-4	0-0	0	1	3	2	1	0	0	0	0	0	0	0	32	
23	Eliana Cabral	G 24:22	5-13	2-7	3-4	3	2	5	1	2	15	2	0	3	0	0	0	-16	
25	Soleil Montrose	G 10:45	0-1	0-0	1-2	0	1	1	1	1	1	1	0	0	0	0	0	10	
3	Grace Alvarez	G 15:46	2-4	2-3	0-0	0	0	0	2	1	6	3	2	1	0	0	0	-10	
0	Mahri Petree	G 23:12	6-11	1-2	11-11	2	3	5	2	7	24	1	0	3	0	0	0	-32	
2	Erin Wilson	10:22	0-0	0-0	0-2	1	0	1	0	1	0	0	0	0	0	0	0	-4	
13	Sabine Lipe	15:15	2-3	2-3	4-6	0	1	2	3	0	1	1	2	0	0	0	0	2	
24	Adhel Tac	06:12	1-1	0-0	2-2	0	2	2	1	1	4	0	1	0	0	0	0	-11	
12	Thaniya Marks	05:41	2-2	0-0	0-0	0	1	0	0	0	0	0	0	0	0	0	0	6	
Team			3	2	5	0	0	0	0	0	0	0	0	0	0	0	0	0	
Totals		26:50	8-20	23-30	15	16	31	14	21	83	21	17	0	11	7	0	4	28	

Technical Fouls: Team 1\*5:59

Dead Ball Rebounds: 3, 0

UNO	UTEP	Points from Turnovers	UNO	UTEP	Period by Period Scoring				
					1st	2nd	3rd	4th	TOT
Biggest lead	6 (1 <sup>st</sup> 3:53)	30 (4 <sup>th</sup> 5:04)	10	42	14	11	13	17	55
Best Scoring Run	7 (4 <sup>th</sup> 8:56)	14 (4 <sup>th</sup> 5:04)	22	30	16	21	24	22	83
Lead Changes	5	8	8	8					
Times Tied	3	9	15	15					
Time with Lead	12:44	25:50	21	48	16	21	24	22	83



Official Basketball Box Score - Final  
**UTEP at Kansas City**  
 11/13/22 Benny Center, Kansas City  
 2022-23 Women's Basketball

Game Time: 1:00 PM  
 Game Duration: 1:49  
 Attendance: 403

Officials: Michale Kramer, Christopher Cooper, Kate Davison

UTEP - 88

Record: 3-0

NO.	Name	Min	FG		3P		FT		Rebounds		Fouls		TP	AS	TO	ST	Blocks		+/-
			M.A.	M.A.	M.A.	M.A.	OR	DR	PF	FF	BS	BA							
32	Adhel Tac	F 32:53	4-10	0-0	3-5	5	5	10	4	5	11	2	3	0	0	0	3	6	
0	Mahri Petree	G 25:56	2-12	0-2	1-1	3	1	4	0	2	5	1	1	1	1	3	-1		
1	Jazion Jackson	G 31:27	4-9	1-3	1-4	0	1	1	2	2	10	2	1	3	0	0	1	12	
11	N'Yah Boyd	G 26:00	3-13	0-2	2-3	0	7	7	1	3	8	1	1	0	0	0	3	2	
15	Avery Crouse	G 38:42	3-9	2-4	4-4	0	7	7	2	7	12	5	1	0	0	2	6		
23	Eliana Cabral	14:20	3-5	1-3	0-0	1	0	1	1	0	7	1	1	1	0	0	0	6	
12	Thaniya Marks	07:07	0-0	0-0	0-0	1	1	2	0	1	0	0	0	0	0	0	0	3	
25	Soleil Montrose	14:04	3-5	1-1	3-4	0	1	1	0	3	10	1	1	2	0	1	10		
3	Grace Alvarez	03:18	1-2	0-0	0-0	0	0	0	1	0	3	1	0	0	0	0	0	3	
2	Erin Wilson	07:03	0-2	0-1	0-0	1	0	1	0	0	0	0	0	0	0	0	0	-1	
13	Sabine Lipe	01:10	1-1	0-0	0-0	1	0	1	1	0	2	0	0	0	0	0	0	-1	
Team			5	1	6	0	0	0	0	0	0	0	0	0	0	0	0	0	
Totals		24:68	6-18	14-21	17	24	41	12	23	58	14	12	7	1	13	9			

Technical Fouls: NONE

Dead Ball Rebounds: 6, 0

Kansas City - 59

Record: 2-1

NO.	Name	Min	FG		3P		FT		Rebounds		Fouls		TP	AS	TO	ST	Blocks		+/-
			M.A.	M.A.	M.A.	M.A.	OR	DR	PF	FF	BS	BA							
0	E'Lease Stafford	F 18:25	5-11	2-4	5-5	1	2	3	4	17	0	5	0	2	0	4	0	0	
35	Dani Winslow	F 40:00	1-8	0-0	0	7	10	17	2	1	4	2	5	1	0	0	0	0	
41	Jocelyn Ewell	F 35:09	1-2	0-0	0-0	1	1	4	0	2	0	0	0	0	0	0	0	-12	
20	Sana'a St. Andre	G 38:08	12-31	1-2	1-4	1	4	5	4	3	28	1	6	1	1	0	0	-10	
23	Rain Green	G 23:53	4-5	0-0	0-0	0	3	5	1	0	0	0	0	0	0	0	0	0	
24	Zaire Hamill	27:21	0-1	0-0	0-0	1	3	4	3	1	0	2	1	0	0	0	0	-12	
12	Ava Murphy	02:58	0-0	0-0	0-0	0	0	0	0	0	0	0	0	0	0	0	0	-4	
5	Tamia Ugass	09:55	1-3	0-0	2-2	1	2	3	1	2	4	0	0	2	1	0	0	-1	
11	Machia Mullens	04:01	0-0	0-0	0-0	1	1	1	0	0	1	0	0	0	0	0	0	-1	
Team			4	2	6	0	0	0	0	0	0	0	0	0	0	0	0	0	
Totals		24:61	3-6	8-11	15	28	43	23	12	59	6	21	6	13	1	9			

Technical Fouls: NONE

Dead Ball Rebounds: 1, 0

UNO	UTEP	Points from Turnovers	UNO	UTEP	Period by Period Scoring				
					1st	2nd	3rd	4th	TOT
Biggest lead	13 (4 <sup>th</sup> 9:29)	6 (1 <sup>st</sup> 5:45)	19	9	15	21	20	12	68
Best Scoring Run	6 (1 <sup>st</sup> 4:51)	7 (4 <sup>th</sup> 5:13)	30	34	15	21	12	12	68
Lead Changes	3	4	11	11					
Times Tied	3	13	11	11					
Time with Lead	29:46	08:41	22	4	16	14	16	13	59



Official Basketball Box Score - Final  
**Texas Southern at UTEP**  
 11/16/22 Don Haskins Center, El Paso, Texas  
 2022-23 Women's Basketball

Game Time: 7:00 PM  
 Game Duration: 1:57  
 Attendance: 711

Officials: Jess Martinez, Naito Acosta, Tala Vahed

Texas Southern - 65

Record: 0-4

NO.	Name	Min	FG		3P		FT		Rebounds		Fouls		TP	AS	TO	ST	Blocks		+/-
			M.A.	M.A.	M.A.	M.A.	OR	DR	PF	FF	BS	BA							
5	Jaida Belton	F 17:34	2-4	0-0	1-1	3	5	8	4	2	4	3	3	1	1	0	0	-3	
3	Taniya Lawson	G 23:11	4-7	2-4	1-2	3	3	6	3	2	11	0	0	1	0	0	0	-8	
11	Kamryn Bates	G 13:38	1-1	0-0	0-0	0	3	3	0	2	1	4	0						

# 2022-23 BOX SCORES



Official Basketball Box Score - Final  
**UTEP at San Jose St.**  
 11/25/22 Mont Alexander Center, San Jose, Oregon  
 2022-23 Women's Basketball

Game Time: 2:30 PM  
 Game Duration: 1:49  
 Attendance: 112

Officials: Mark Munoz, Kathleen Cassidy, Josh Babin

UTEP - 67      Record: 5-9

NO. Name	Min	FG	3P	FT	Rebounds	Fouls	TP	AS	TO	ST	Blocks	+/-				
		MA	MA	MA	OR	DR	FF	FD			BS	BA				
24 Adhel Tac	F 17:35	3-5	0-0	1-3	2	4	6	2	5	7	1	1	0	0	-9	
1 Jazion Jackson	G 31:46	6-12	2-6	4-4	1	6	7	1	3	18	1	5	3	0	0	16
11 N'Yah Boyd	G 33:07	3-10	1-6	5-8	3	5	8	1	6	12	3	2	1	0	2	12
15 Avery Crouse	G 35:58	4-11	2-6	0-2	1	2	3	1	2	10	2	4	1	0	0	10
25 Sollei Montrose	G 28:23	0-3	0-1	0-0	1	1	2	1	0	0	1	0	0	0	0	11
13 Sabine Lipe	G 21:01	2-6	0-4	0-0	1	2	3	2	1	4	1	2	2	0	0	4
21 Elina Arke	G 17:29	5-6	0-0	3-4	2	3	5	3	4	13	2	2	1	1	0	21
3 Grace Alvarez	G 08:31	1-3	0-2	1-2	1	0	1	1	1	3	1	0	0	0	0	-1
2 Erin Wilson	G 01:14	0-0	0-0	0-0	1	0	1	1	0	0	0	1	0	0	0	-1
31 Adela Valkova	G 01:27	0-0	0-0	0-0	0	1	1	0	0	0	0	0	0	0	0	1
12 Thanyia Marks	G 03:29	0-0	0-0	0-0	0	1	1	0	0	0	0	0	1	0	0	0
Team					2	3	5									
Totals		24-56	5-25	14-23	15	28	43	13	22	67	12	17	9	2	2	13

Shooting By Period

1 <sup>st</sup> FG%	2 <sup>nd</sup> FG%	3 <sup>rd</sup> FG%	4 <sup>th</sup> FG%	GM FG%
31.2	7.17	7.16	7.11	24.56
14.3%	12.5%	43.8%	63.3%	42.9%
50%	40%	62.5%	20.0%	52.9%
				60.9%

Technical Fouls: NONE  
 Dead Ball Rebounds: 2.0

San Jose St. - 54      Record: 1-4

NO. Name	Min	FG	3P	FT	Rebounds	Fouls	TP	AS	TO	ST	Blocks	+/-				
		MA	MA	MA	OR	DR	FF	FD			BS	BA				
11 Marisa Davis-Jones	F 31:10	4-10	0-1	2-2	4	6	10	1	2	10	0	4	1	0	0	-4
24 Amhyla Moreland	F 11:08	2-4	0-0	0-2	0	1	3	0	0	0	0	0	0	0	0	3
4 Jada Holland	G 37:53	10-20	0-1	2-2	0	5	5	2	6	20	2	2	3	1	0	-6
5 Sidney Richards	G 26:17	0-3	0-2	0-0	0	0	0	0	1	0	1	1	3	0	0	-1
12 Jasmine Singleton	G 26:28	1-5	1-3	1-2	0	2	2	4	1	4	3	0	2	0	1	-10
0 Aaron Nichols	G 20:08	3-6	0-2	2-2	1	1	2	3	1	8	3	5	1	1	0	-16
20 Sabrina Mia	G 05:14	0-4	0-4	0-0	1	1	2	2	0	0	0	0	1	0	0	-6
32 Alani Fluker	G 28:32	3-4	0-0	1	1	2	3	3	6	0	0	1	1	0	1	-14
3 Nallea Nicholas	G 09:10	1-2	0-0	0-0	1	1	2	3	2	0	0	1	0	0	0	-11
Team					1	5	6									
Totals		24-58	1-13	5-9	10	24	34	22	13	54	9	17	11	2	2	-13

Shooting By Period

1 <sup>st</sup> FG%	2 <sup>nd</sup> FG%	3 <sup>rd</sup> FG%	4 <sup>th</sup> FG%	GM FG%
0.0%	6.16	9.15	2.16	24.58
0.0%	0.0%	60.0%	16.7%	41.4%
50%	0.0%	66.7%	0.0%	55.6%
				80.0%

Technical Fouls: NONE  
 Dead Ball Rebounds: 0.0

Biggest lead	UTEP	SJSU
	13 (4 <sup>th</sup> 0:08)	11 (1 <sup>st</sup> 5:17)
Best Scoring Run	16 (4 <sup>th</sup> 0:08)	11 (1 <sup>st</sup> 5:17)
Lead Changes	9	9
Times Tied	1	1
Time with Lead	09:22	29:34

Points from Turnovers	UTEP	SJSU
	12	16
Paint	36	36
Second Chance	18	9
Fast Breaks	18	6
Bench	20	16

Period by Period Scoring	1st	2nd	3rd	4th	TOT
UTEP	9	17	20	21	67
SJSU	15	14	20	5	54



Official Basketball Box Score - Final  
**UTEP at Sacramento St.**  
 11/25/22 Mont Alexander Center, San Jose, Oregon  
 2022-23 Women's Basketball

Game Time: 12:00 PM  
 Game Duration: 1:51  
 Attendance: 113

Officials: Danielle Johnson, David Arden, Dominique Hurter

UTEP - 50      Record: 5-1

NO. Name	Min	FG	3P	FT	Rebounds	Fouls	TP	AS	TO	ST	Blocks	+/-				
		MA	MA	MA	OR	DR	FF	FD			BS	BA				
24 Adhel Tac	F 26:11	1-3	0-0	2-4	0	4	4	4	3	4	1	0	0	0	-11	
1 Jazion Jackson	G 18:23	0-1	0-1	0-0	1	1	2	3	0	0	0	0	0	0	-8	
11 N'Yah Boyd	G 39:09	9-20	0-1	0-2	1	4	5	5	1	18	1	0	0	0	-9	
15 Avery Crouse	G 40:00	1-6	1-1	3-4	1	1	2	4	2	6	0	1	0	0	-13	
25 Sollei Montrose	G 12:05	0-1	0-0	0-0	0	3	2	0	0	0	0	1	0	0	-5	
21 Elina Arke	G 30:47	2-12	0-1	4-4	2	3	5	2	4	9	0	3	0	0	-14	
13 Sabine Lipe	G 25:48	3-6	1-2	2-2	1	0	1	1	3	8	0	1	0	2	-8	
2 Erin Wilson	G 07:37	1-2	0-1	3-4	0	0	1	0	3	5	0	1	0	0	3	
Team					3	2	5									
Totals		17-51	2-7	14-20	9	19	28	21	16	50	3	8	1	0	7	-13

Shooting By Period

1 <sup>st</sup> FG%	2 <sup>nd</sup> FG%	3 <sup>rd</sup> FG%	4 <sup>th</sup> FG%	GM FG%
31.2	7.17	7.16	7.11	24.56
14.3%	12.5%	43.8%	63.3%	42.9%
50%	40%	62.5%	20.0%	52.9%
				60.9%

Technical Fouls: Arke 4<sup>th</sup> 9:38  
 Dead Ball Rebounds: 2.0

Sacramento St. - 63      Record: 5-1

NO. Name	Min	FG	3P	FT	Rebounds	Fouls	TP	AS	TO	ST	Blocks	+/-				
		MA	MA	MA	OR	DR	FF	FD			BS	BA				
24 Isnelle Natabou	C 40:00	6-7	0-0	5-5	6	8	14	1	6	17	0	3	1	0	0	20
0 Kahlajah Dean	G 32:18	3-12	1-7	7-12	1	2	3	4	9	14	5	4	1	0	0	20
1 Berthe Vestveeg	G 33:43	0-0	0-0	2-2	3	1	4	1	2	1	2	1	2	1	0	-6
20 Katie Peneueta	G 40:00	3-13	3-13	2-2	0	10	10	3	1	11	1	1	2	0	13	
21 Kaylin Randhawa	G 28:03	3-9	1-4	2-3	0	1	1	5	2	9	2	3	0	0	2	
10 Madison Bulcher	G 25:56	4-7	2-4	0-0	1	5	6	2	0	10	2	1	1	2	0	11
Team					1	2	3									
Totals		19-48	7-28	18-24	12	29	41	16	20	63	11	15	5	7	0	13

Shooting By Period

1 <sup>st</sup> FG%	2 <sup>nd</sup> FG%	3 <sup>rd</sup> FG%	4 <sup>th</sup> FG%	GM FG%
7.11	6.16	9.15	2.16	24.58
0.0%	0.0%	60.0%	16.7%	41.4%
0.0%	0.0%	66.7%	0.0%	55.6%
				80.0%

Technical Fouls: NONE  
 Dead Ball Rebounds: 4.0

Biggest lead	UTEP	SAC
	2 (3 <sup>rd</sup> 3:00)	13 (2 <sup>nd</sup> 3:50)
Best Scoring Run	14 (3 <sup>rd</sup> 8:02)	9 (4 <sup>th</sup> 9:20)
Lead Changes	4	4
Times Tied	4	1
Time with Lead	01:40	36:21

Points from Turnovers	UTEP	SAC
	12	6
Paint	12	16
Second Chance	4	10
Fast Breaks	4	11
Bench	22	10

Period by Period Scoring	1st	2nd	3rd	4th	TOT
UTEP	9	15	14	12	50
SAC	15	12	16	20	63



Official Basketball Box Score - Final  
**New Mexico St. at UTEP**  
 11/25/22 Don Hawkins Center, El Paso, Texas  
 2022-23 Women's Basketball

Game Time: 7:00 PM  
 Game Duration: 1:51  
 Attendance: 997

Officials: Kyle Galloway, Demoya Pugh, Gary Reed

New Mexico St. - 61      Record: 2-4

NO. Name	Min	FG	3P	FT	Rebounds	Fouls	TP	AS	TO	ST	Blocks	+/-				
		MA	MA	MA	OR	DR	FF	FD			BS	BA				
14 Ashlea Strawbridge	F 30:02	2-4	0-0	0-0	1	2	3	2	4	0	0	0	1	0	0	
0 Molly Kaiser	G 18:22	5-7	1-2	4-6	1	1	2	4	15	3	1	4	0	0	34	
11 Soufia Inoussa	G 29:33	2-7	1-4	1-1	0	1	1	4	3	6	1	1	0	0	5	
23 Sylena Peterson	G 13:07	2-3	0-0	0-0	2	2	4	3	4	1	1	0	0	0	5	
30 Fama Thiam	G 31:38	7-12	2-3	0-0	0	8	8	4	2	16	1	3	1	1	0	-7
10 Sabou Guerey	G 10:10	1-2	0-0	0-0	1	1	2	0	2	1	4	0	0	0	-13	
5 Mose Shida	G 15:37	1-1	0-0	0-0	1	1	1	0	2	1	0	0	0	0	-10	
1 Shania Harper	G 10:40	1-1	0-0	0-0	1	0	0	2	2	0	0	0	0	0	-4	
20 Taylor Donaldson	G 32:37	3-8	0-2	0-0	1	3	2	2	6	7	1	0	0	0	-8	
34 Taylora Grays	G 07:40	2-5	0-0	0-0	0	1	2	0	4	0	0	0	0	2	3	
3 Stanny Sanchez-Oliver	G 00:34	0-0	0-0	0-0	0	0	0	0	1	0	0	0				





# 2022-23 BOX SCORES



Official Basketball Box Score - Final  
**UTEP at FIU**  
 01/19/23 Ocean Bank Convention Center, Miami  
 2022-23 Women's Basketball  
 Officials: Scott Yarbrough, Matt Krenk, Courtney Robinson  
 Game Time: 7:00 PM  
 Game Duration: 2:06  
 Attendance: 618

UTEP - 70 Record: 12-5 (5-3)

NO. Name	Min	FG		3P		FT		Rebounds		Fouls		TP	AS	TO	ST	Blocks		+/-
		M.A.	M.A.	M.A.	M.A.	OR	DR	PF	FD	BS	BA							
21 Elina Arike	26:18	4-8	0-0	0-1	4-3	7-2	8-2	1-2	0-0	0-0	0-1							
24 Adhel Tac	25:09	4-5	1-1	1-2	2-3	5-3	10-3	3-3	0-0	0-0	4-4							
1 Jazjon Jackson	36:59	8-17	2-6	4-4	2-2	4-2	22-5	5-1	1-0	0-0	5-1							
11 N'Yah Boyd	20:37	3-9	0-2	0-1	1-0	1-1	6-2	1-1	0-0	0-0	-13							
15 Avery Crouse	36:51	1-4	0-3	0-0	0-2	2-4	1-2	3-1	1-1	1-0	-1							
25 Soleil Montrose	08:24	1-4	0-1	0-0	2-1	3-2	1-2	1-1	0-0	0-0	-7							
12 Thanyia Marks	06:40	0-1	0-0	0-4	0-3	0-4	0-0	0-0	0-0	0-0	-7							
2 Erin Wilson	13:10	2-6	0-1	2-2	1-0	1-1	3-1	6-0	1-0	0-0	-8							
13 Sabine Lipe	17:53	3-6	2-4	0-0	0-0	2-1	8-0	1-0	0-0	0-0	12							
31 Adela Valkova	06:20	3-5	0-0	0-0	2-0	2-0	0-0	0-0	0-0	0-0	2							
3 Grace Alvarez	01:39	0-1	0-1	0-0	0-0	0-0	0-0	0-0	0-0	0-0	2							
Team					1-2	2-1	2-0	0-0	0-0	0-0								
Totals		29-66	5-19	7-14	18	12	30	20	20	70	16	14	5	1	0	2		

Technical Fouls: NONE  
 Dead Ball Rebounds: 2, 1

FIU - 72 Record: 9-9 (4-4)

NO. Name	Min	FG		3P		FT		Rebounds		Fouls		TP	AS	TO	ST	Blocks		+/-
		M.A.	M.A.	M.A.	M.A.	OR	DR	PF	FD	BS	BA							
44 Maria Torres	07:17	0-0	0-0	0-0	0-1	1-0	0-0	2-0	0-0	0-0	-12							
21 Hope Butera	31:51	3-3	0-0	1-2	0-8	8-3	7-0	1-0	0-0	0-0	7							
2 Olivia Trice	33:08	3-5	1-2	1-2	0-4	4-3	8-1	4-0	0-0	0-0	6							
3 Tanajah Hayes	28:31	7-10	2-3	5-8	2-2	4-2	2-7	9-1	4-0	0-0	20							
10 Sifa Joyese	29:38	5-10	4-7	0-2	1-0	1-1	14-0	3-0	0-0	0-0	2							
1 Kalliah Henderson	34:03	6-12	1-4	1-2	3-3	6-3	14-4	4-0	0-0	0-0	-10							
0 Zaida Gonzalez	12:52	0-2	0-1	0-0	2-0	2-1	0-0	2-0	0-0	0-0	-8							
5 Mihaela Lazic	10:24	2-5	0-2	0-0	0-0	1-2	4-1	1-1	0-0	0-0	-1							
24 Sariana Rodriguez Camacho	05:23	1-1	1-1	0-0	0-1	0-0	3-0	0-0	0-0	0-0	9							
12 Ajae Youkam	06:53	0-0	0-0	1-2	0-1	1-1	3-1	1-0	2-0	0-0	-3							
Team					2-4	6-6	0-2											
Totals		27-48	9-20	9-18	10	24	34	20	20	72	15	23	4	0	1	2		

Technical Fouls: NONE  
 Dead Ball Rebounds: 2, 0

Biggest lead	UTE		FIU		Points from Turnovers	Paint	Second Chance	Fast Breaks	Bench	Period by Period Scoring				
	4 (1 <sup>st</sup> 8:55)	17 (2 <sup>nd</sup> 3:57)	25	9						1st	2nd	3rd	4th	TOT
Best Scoring Run	8 (3 <sup>rd</sup> 0:45)		10 (1 <sup>st</sup> 5:19)		42	28	10	10	22	16	13	19	22	70
Lead Changes	1		1		2	2	2	2	2	23	16	18	15	72
Times Tied	2		2		4	4	4	4	4	23	16	18	15	72
Time with Lead	02:11		36:42		2	2	2	2	2	23	16	18	15	72



Official Basketball Box Score - Final  
**UTEP at Fla. Atlantic**  
 01/21/23 Eganer R. Babler Arena, Boca Raton, FL  
 2022-23 Women's Basketball  
 Officials: Carla Fountain, Alexis Perez, Kiesha Brown  
 Game Time: 2:00 PM  
 Game Duration: 2:12  
 Attendance: 776

UTEP - 79 Record: 13-5 (5-3)

NO. Name	Min	FG		3P		FT		Rebounds		Fouls		TP	AS	TO	ST	Blocks		+/-
		M.A.	M.A.	M.A.	M.A.	OR	DR	PF	FD	BS	BA							
21 Elina Arike	26:44	3-7	0-0	2-2	1-2	3-4	3-8	2-0	1-0	0-0	25							
24 Adhel Tac	42:26	4-6	1-2	1-2	1-6	7-2	3-10	5-4	1-0	0-0	3							
1 Jazjon Jackson	35:52	11-21	2-5	2-2	1-2	3-3	4-26	0-1	4-0	0-0	10							
2 Erin Wilson	32:04	5-13	1-2	4-6	4-1	5-5	4-16	0-1	1-0	0-0	13							
15 Avery Crouse	41:48	5-15	0-5	0-0	0-10	10-5	1-10	8-5	4-1	1-1	13							
13 Sabine Lipe	18:49	2-4	1-3	0-0	0-3	3-0	0-5	0-2	1-0	0-0	-19							
25 Soleil Montrose	18:20	1-2	0-0	0-0	0-0	0-0	0-0	2-0	1-0	0-0	-23							
31 Adela Valkova	03:34	0-0	0-0	0-0	0-0	0-0	0-0	0-0	0-0	0-0	-6							
3 Grace Alvarez	05:23	1-3	1-2	0-0	0-0	0-0	1-2	3-0	0-0	0-0	-11							
Team					4-2	6-6	0-1											
Totals		32-71	6-19	9-12	11	26	37	22	16	79	15	15	12	1	2	1		

Technical Fouls: NONE  
 Dead Ball Rebounds: 2, 0

Fla. Atlantic - 78 Record: 11-7 (4-5)

NO. Name	Min	FG		3P		FT		Rebounds		Fouls		TP	AS	TO	ST	Blocks		+/-
		M.A.	M.A.	M.A.	M.A.	OR	DR	PF	FD	BS	BA							
30 Janeta Rozental	31:39	4-7	0-2	3-4	3-5	8-1	2-11	0-3	0-1	0-0	-1							
32 Amber Gaston	08:59	0-1	0-0	1-2	0-2	2-2	3-1	1-1	1-0	0-0	-8							
2 Anyia Hubbard	33:05	5-13	0-3	5-8	2-8	10-2	6-15	2-3	2-0	0-0	-2							
23 Jada Moore	22:32	2-7	0-1	0-0	2-3	5-1	0-4	2-2	0-0	0-0	6							
34 Alexa Zaph	04:54	0-1	0-0	0-1	1-1	1-1	0-0	0-0	0-0	0-0	-12							
15 Sofia Galerou	25:58	4-8	3-6	0-0	4-4	3-0	11-3	4-4	2-1	0-0	9							
1 Devyn Scott	31:15	1-6	0-2	5-6	1-1	2-1	4-7	2-2	5-2	0-0	5							
22 Dyllan Hanna	20:07	1-3	0-0	1-2	2-1	3-3	3-3	0-0	0-0	0-0	10							
20 Joyia Maddox	32:29	10-12	4-6	2-4	1-1	2-2	3-28	2-2	0-0	0-0	4							
3 Simona Hershaw	01:25	0-0	0-0	0-0	0-0	0-0	0-0	0-0	0-0	0-0	2							
10 Ajalon Gillard	02:37	0-2	0-1	0-0	0-0	0-0	0-0	0-0	0-0	0-0	0							
Team					3-6	6-6	0-1											
Totals		27-63	7-22	17-26	14	29	43	16	22	78	12	23	6	2	1	-1		

Technical Fouls: NONE  
 Dead Ball Rebounds: 5, 0

Biggest lead	UTEP		FAU		Points from Turnovers	Paint	Second Chance	Fast Breaks	Bench	Period by Period Scoring					
	8 (1 <sup>st</sup> 6:43)	9 (3 <sup>rd</sup> 8:04)	26 <th>23 <th>1st</th> <th>2nd</th> <th>3rd</th> <th>4th</th> <th>TOT</th> </th>	23 <th>1st</th> <th>2nd</th> <th>3rd</th> <th>4th</th> <th>TOT</th>						1st	2nd	3rd	4th	TOT	
Best Scoring Run	14 (3 <sup>rd</sup> 4:05)		8 (2 <sup>nd</sup> 2:37)		34	32	10	10	22	18	23	13	15	9	78
Lead Changes	8		8		2	2	2	2	2	18	23	13	15	9	78
Times Tied	10		10		4	4	4	4	4	18	23	13	15	9	78
Time with Lead	21:15		18:16		10	47	10	47	10	18	23	13	15	9	78



Official Basketball Box Score - Final  
**North Texas at UTEP**  
 01/28/23 Don Haskins Center, El Paso, Texas  
 2022-23 Women's Basketball  
 Officials: Scott Yarbrough, Demoya Pugh, Neonta Williams  
 Game Time: 1:00 PM  
 Game Duration: 2:13  
 Attendance: 1,396

North Texas - 74 Record: 8-13 (6-6)

NO. Name	Min	FG		3P		FT		Rebounds		Fouls		TP	AS	TO	ST	Blocks		+/-
		M.A.	M.A.	M.A.	M.A.	OR	DR	PF	FD	BS	BA							
35 Anyiah Johnson	16:56	7-9	0-3	0-1	3-1	4-3	14-0	1-1	0-0	0-0	13							
0 Quincy Noble	38:11	9-20	4-10	1-2	0-2	2-2	1-23	1-1	3-3	0-0	1-5							
1 Kendall McGruder	18:58	1-8	1-3	3-4	2-0	2-3	3-6	2-2	2-0	0-0	6							
4 Jordyn Carter	27:42	2-4	0-0	0-2	1-2	3-4	1-4	2-2	0-0	0-0	18							
20 Jaacklyn Moore	28:56	3-9	2-5	5-6	3-3	6-0	3-13	1-2	0-0	0-0	-1							
24 Tommisha Lampkin	22:01	2-2	0-0	1-4	2-6	8-5	5-5	1-2	0-0	0-0	-8							
2 Etesana Hardaway	28:12	2-4	0-1	1-2	0-6	6-1	2-5	6-4	1-0	0-0	2							
22 Courtney Loudemill	01:41	0-0	0-0	0-0	0-0	1-0	0-0	0-0	0-0	0-0	-5							

# 2022-23 BOX SCORES



Official Basketball Box Score - Final  
**Western Ky. at UTEP**  
 02/04/23 Don Haskins Center, El Paso, Texas  
 2022-23 Women's Basketball  
 Game Time: 1:00 PM  
 Game Duration: 2:05  
 Attendance: 1,403  
 Officials: Eric Koch, Timothy Resch, Kelly Bromfield

Western Ky. - 77  
 Record: 13-9 (10-3)

NO.	Name	Min	FG		3P		FT		Rebounds		Fouls		TP	AS	TO	ST	Blocks		+/-	
			M.A.	M.A.	M.A.	M.A.	OR	DR	OR	DR	FF	FD					BS	BA		
11	Jaylin Foster	F 36:23	3-9	1-3	1-3	1	4	5	4	4	8	1	0	0	1	1	3			
2	Aaliyah Pitts	G 26:22	2-4	1-2	0-0	1	1	2	3	1	5	4	1	2	0	0	18			
3	Alexis Mead	G 28:28	4-9	3-5	2-2	1	1	2	2	13	4	1	0	0	1	-5				
5	Mya Meredith	G 29:48	6-13	2-5	1-2	5	6	1	2	15	4	2	1	0	1	-4				
10	Acacia Hayes	G 13:25	2-3	0-1	2-2	0	0	0	3	2	6	0	0	0	0	-5				
32	Karris Allen	G 09:31	0-1	0-0	0-0	0	0	0	0	0	0	1	0	0	0	-11				
1	Hope Sivori	19:26	6-11	3-7	1-1	0	1	3	16	2	1	1	1	0	1	-4				
14	Teresa Faustino	14:43	4-9	1-4	0-1	1	1	2	0	9	0	1	2	0	1	33				
20	Macey Blevins	13:04	1-2	1-2	0-0	0	0	0	4	0	3	1	0	0	0	5				
33	Josie Gilvin	08:50	1-4	0-0	0-1	1	1	2	1	2	0	0	0	1	1	0				
Team						1	1	2												
Totals		29:55	12-30	7-12	7	15	22	24	16	77	17	8	7	2	6	2				

Technical Fouls: NONE  
 Dead Ball Rebounds: 0, 0

UTEP - 75  
 Record: 14-7 (7-5)

NO.	Name	Min	FG		3P		FT		Rebounds		Fouls		TP	AS	TO	ST	Blocks		+/-	
			M.A.	M.A.	M.A.	M.A.	OR	DR	OR	DR	FF	FD					BS	BA		
21	Elina Anike	F 27:26	6-9	0-0	4-5	6	5	11	2	6	16	2	1	0	1	0	-12			
24	Adhel Tac	F 31:24	2-3	0-0	0-2	2	9	11	2	3	4	2	1	0	1	0	4			
1	Jazion Jackson	G 32:31	5-10	2-5	3-3	3	8	11	4	15	4	7	1	1	1	-4				
2	Erin Wilson	G 24:09	6-12	0-1	2-4	2	1	3	1	14	1	2	0	0	0	1				
15	Avery Crouse	G 19:21	1-3	0-2	1-2	1	0	1	4	1	3	3	4	0	0	-6				
11	N'Yah Boyd	29:47	3-13	1-5	0-0	3	2	3	1	7	4	2	1	1	1	-10				
13	Sabine Lipe	23:32	4-5	4-5	0-0	0	5	5	3	4	12	2	1	0	1	15				
31	Adela Vankova	01:20	0-0	0-0	0-0	0	0	0	0	0	0	0	0	0	1	-1				
25	Soleil Montrose	10:30	2-3	0-0	0-0	1	1	2	1	4	1	0	0	0	0	1				
Team						2	3	5												
Totals		29:58	7-18	10-16	18	34	52	16	24	75	19	2	6	2	6	2				

Technical Fouls: NONE  
 Dead Ball Rebounds: 0, 0

Biggest lead	WKU		UTEP		Points from Turnovers	WKU	UTEP	Period by Period Scoring
	7 (2 <sup>nd</sup> 9:41)	19 (3 <sup>rd</sup> 0:47)	11 (2 <sup>nd</sup> 6:06)	19 (3 <sup>rd</sup> 0:47)				
Best Scoring Run	16 (4 <sup>th</sup> 4:40)	11 (2 <sup>nd</sup> 6:06)	23	11	23	11	1st 2nd 3rd 4th TOT	23 10 17 27 77
Lead Changes	12	2	3	12	2	12	UTEP	19 23 27 6 75
Times Tied	8	7	7	7	2	7		
Time with Lead	07:08	27:33						



Official Basketball Box Score - Final  
**UTEP at Charlotte**  
 02/02/23 Hutto Arena, Charlotte, N.C.  
 2022-23 Women's Basketball  
 Game Time: 6:00 PM  
 Game Duration: 1:56  
 Attendance: 623  
 Officials: Brian Hall, Nykesha Thompson, Natasha Curry

UTEP - 70  
 Record: 15-7 (8-5)

NO.	Name	Min	FG		3P		FT		Rebounds		Fouls		TP	AS	TO	ST	Blocks		+/-	
			M.A.	M.A.	M.A.	M.A.	OR	DR	OR	DR	FF	FD					BS	BA		
21	Elina Anike	F 29:08	7-12	0-3	2-4	2	2	4	2	5	16	3	3	1	0	0	3			
24	Adhel Tac	F 26:43	2-6	0-2	3-4	1	2	3	5	6	7	2	0	0	0	0	9			
1	Jazion Jackson	G 33:39	5-11	0-3	0-0	3	3	6	3	0	10	2	0	2	0	1	1			
2	Erin Wilson	G 23:39	5-10	1-4	2	0	2	2	3	11	1	1	1	0	0	15				
15	Avery Crouse	G 36:21	4-6	0-1	2-3	2	1	3	4	4	10	2	1	1	1	0	12			
11	N'Yah Boyd	33:43	5-8	2-4	0-3	0	2	2	1	2	12	8	4	3	0	0	3			
13	Sabine Lipe	18:46	1-2	0-1	2-2	0	1	1	1	2	4	0	1	0	0	-13				
Team						1	2													
Totals		29:55	2-15	10-20	11	23	18	22	70	18	11	9	1	1	6					

Technical Fouls: NONE  
 Dead Ball Rebounds: 3, 0

Charlotte - 64  
 Record: 10-12 (6-7)

NO.	Name	Min	FG		3P		FT		Rebounds		Fouls		TP	AS	TO	ST	Blocks		+/-	
			M.A.	M.A.	M.A.	M.A.	OR	DR	OR	DR	FF	FD					BS	BA		
1	Mya McGraw	F 28:33	1-3	0-0	2-4	1	3	4	3	3	4	0	3	1	0	0	7			
31	Keanna Lambert	F 13:27	3-3	0-0	0-0	1	1	2	4	0	6	0	2	1	0	0	6			
10	Dazia Rowson	G 28:59	2-10	1-4	4-4	0	1	1	3	2	9	3	8	2	1	0	-17			
15	Jada McMillian	G 39:45	5-8	0-1	5-8	1	3	4	2	8	15	7	3	1	0	1	-6			
20	Jacee Busick	G 35:52	3-6	1-2	1-1	3	4	7	1	2	1	1	1	1	0	0	-10			
3	Tamia Davis	25:22	1-7	1-5	2-2	1	2	3	0	1	5	2	0	0	0	-2				
13	Tracey Hueston	11:13	2-2	0-0	0-0	1	2	3	4	2	4	0	0	0	0	-11				
0	Aylesha Wade	13:04	5-7	2-4	1-2	1	2	3	5	13	0	0	1	1	0	12				
5	Nia Young	03:45	0-0	0-0	0-0	2	1	3	0	0	0	0	0	0	0	-9				
Team						3	6													
Totals		22:46	5-16	15-21	14	22	36	22	18	64	13	20	7	1	1	-6				

Technical Fouls: NONE  
 Dead Ball Rebounds: 4, 0

Biggest lead	TEP		CLT		Points from Turnovers	TEP	CLT	Period by Period Scoring
	16 (3 <sup>rd</sup> 1:46)	10 (2 <sup>nd</sup> 9:14)	6 (2 <sup>nd</sup> 9:14)	12 (2 <sup>nd</sup> 1:37)				
Best Scoring Run	12 (2 <sup>nd</sup> 1:37)	6 (2 <sup>nd</sup> 9:14)	38	26	38	26	1st 2nd 3rd 4th TOT	24 24 31 9 88
Lead Changes	2	2	10	16	2	16	UTEP	17 9 17 18 61
Times Tied	2	2	13	2	13	2		
Time with Lead	22:40	15:28						



Official Basketball Box Score - Final  
**UTSA at UTEP**  
 02/11/23 Don Haskins Center, El Paso, Texas  
 2022-23 Women's Basketball  
 Game Time: 1:00 PM  
 Game Duration: 1:40  
 Attendance: 1,095  
 Officials: Scott Yarbrough, Tiffany Bridges, Nate Acosta

UTSA - 52  
 Record: 6-17 (4-10)

NO.	Name	Min	FG		3P		FT		Rebounds		Fouls		TP	AS	TO	ST	Blocks		+/-	
			M.A.	M.A.	M.A.	M.A.	OR	DR	OR	DR	FF	FD					BS	BA		
0	Elyssa Coleman	F 33:46	7-15	0-0	5-7	3	6	9	3	11	19	0	0	1	2	0	-25			
32	Jordyn Jenkins	F 22:08	2-8	0-1	6-6	3	6	9	4	10	2	2	0	0	0	-8				
1	Hailey Atwood	G 29:30	2-5	0-0	2-2	2	1	3	1	6	2	2	0	0	0	-7				
4	Siena Guttadauro	G 23:21	2-8	1-3	0-0	0	4	4	0	5	0	1	0	0	0	-20				
22	Kyra White	G 22:00	0-6	0-4	0-0	1	2	3	2	1	0	2	1	0	0	-15				
21	Deborah Niwakamma	17:11	0-6	0-4	2-2	1	1	2	2	2	2	1	0	0	1	-14				
2	Alexis Parker	16:01	1-2	1-1	0-0	0	2	2	0	3	0	2	0	0	0	-17				
20	Maya Linton	15:25	1-2	0-0	0-0	0	2	2	0	2	3	1	2	0	0	-15				
10	Queen Ulabo	11:57	1-2	0-0	0-0	0	1	1	2	1	2	1	1	1	0	-8				
23	Kyleigh McGuire	08:41	1-1	0-0	1-2	1	0	1	2	1	3	1	1	0	0	-6				
Team						0	3	3												
Totals		17:55	2-13	16-19	11	25	36	16	15	52	11	13	2	2	2	-27				

Technical Fouls: NONE  
 Dead Ball Rebounds: 2, 0

UTEP - 79  
 Record: 16-7 (8-5)

NO.	Name	Min	FG		3P		FT		Rebounds		Fouls		TP	AS	TO	ST	Blocks		+/-
			M.A.	M.A.	M.A.	M.A.	OR	DR	OR	DR	FF	FD					BS	BA	

# 2022-23 BOX SCORES



Official Basketball Box Score - Final  
**UTEP at North Texas**  
 02/23/23 Don Haskins Center, Denton  
 2022-23 Women's Basketball

Game Time: 7:00 PM  
 Game Duration: 1:56  
 Attendance: 1,628

Officials: Bill Laranca, Motta Christensen, Kevin Sparrock

UTEP - 65

NO.	Name	Pos	FG			3P			FT			Rebounds		Fouls		TP	AS	TO	ST	Blocks		+/-	
			M/A	M/A	M/A	M/A	M/A	M/A	M/A	OR	DR	OR	DR	PF	FT					BS	BA		
21	Elina Arke	F	39:43	5-10	0-2	6-6	2	6	8	1	5	16	4	2	1	0	0	0	0	0	0	0	-2
24	Adhel Tac	F	09:59	0-0	0-0	0-0	0	0	1	5	1	0	1	1	0	0	0	0	0	0	0	0	1
1	Jazion Jackson	G	40:00	5-15	2-6	4-5	1	3	4	1	4	16	2	1	2	0	1	2	0	0	0	0	2
11	N'Yah Boyd	G	38:38	4-9	1-2	4-6	2	4	3	2	3	13	5	4	0	0	0	0	0	0	0	0	2
15	Avery Crouse	G	28:12	4-9	3-5	0-0	2	7	9	4	1	11	0	2	0	0	0	2	0	0	0	2	4
2	Erin Wilson	G	10:40	1-3	1-2	0-0	0	1	1	3	0	3	0	0	0	0	0	0	0	0	0	0	-5
13	Sabine Lipo	G	24:45	1-6	0-1	1-2	1	2	3	3	3	3	0	0	0	0	0	0	0	0	0	0	1
25	Soleil Montrose	G	08:03	1-2	1-2	0-0	0	0	0	0	1	0	3	0	0	1	0	0	0	0	0	0	-9
Team				3	1	4					0	0			0		0						
Totals				21-54	8-23	15-19	11	22	33	20	17	65	12	11	3	0	4	2					

Shooting By Period	
1 <sup>st</sup> FG%	6-14 42.9%
3PT%	4-6 66.7%
FT%	0-0 0%
2 <sup>nd</sup> FG%	7-17 41.2%
3PT%	2-7 28.6%
FT%	3-6 50%
3 <sup>rd</sup> FG%	4-13 30.8%
3PT%	1-6 16.7%
FT%	5-5 100%
4 <sup>th</sup> FG%	4-10 40.0%
3PT%	1-4 25.0%
FT%	7-8 87.5%
GM FG%	21-54 38.9%
3PT%	8-23 34.8%
FT%	15-19 78.9%

Dead Ball Rebounds: 1-0

Technical Fouls: NONE

North Texas - 67

NO.	Name	Pos	FG			3P			FT			Rebounds		Fouls		TP	AS	TO	ST	Blocks		+/-	
			M/A	M/A	M/A	M/A	M/A	M/A	M/A	OR	DR	OR	DR	PF	FT					BS	BA		
24	Tornnicha Lampkin	F	36:42	10-16	0-0	9-12	7	11	18	2	10	23	0	1	0	3	0	5					5
25	Amyah Johnson	F	09:59	1-3	0-0	1-2	0	1	1	3	1	3	0	2	1	0	0	2	1	0	0	0	-7
0	Quincy Noble	G	38:44	7-19	3-5	3-5	2	4	6	1	5	20	3	0	1	0	0	0	0	0	0	0	9
2	Ereanna Hardaway	G	33:55	0-3	0-1	0-0	2	2	4	2	2	2	0	2	2	0	0	0	0	0	0	0	-4
4	Jordyn Carter	G	30:11	3-5	0-0	0-0	2	4	6	3	1	6	2	2	1	1	0	5					5
5	Breanna Davis	F	31:01	1-3	0-1	0-0	0	2	2	3	1	2	3	2	0	0	0	0	0	0	0	0	7
20	Jasaclyn Moore	F	16:16	2-7	1-3	0-0	0	1	1	3	0	5	1	1	0	0	0	0	0	0	0	0	-5
14	Maddie Cleary	G	03:12	1-2	0-0	0-0	0	0	0	0	0	2	0	0	0	0	0	0	0	0	0	0	-10
Team				2	0	2					0	2			0		2						
Totals				25-58	4-10	13-19	15	25	40	17	20	67	11	12	5	4	0	2					

Shooting By Period	
1 <sup>st</sup> FG%	6-14 42.9%
3PT%	1-2 50.0%
FT%	4-5 80%
2 <sup>nd</sup> FG%	6-15 40.0%
3PT%	1-3 33.3%
FT%	1-2 50%
3 <sup>rd</sup> FG%	7-18 38.9%
3PT%	2-5 40%
FT%	2-5 40%
4 <sup>th</sup> FG%	6-11 54.5%
3PT%	0-0 0%
FT%	6-7 85.7%
GM FG%	25-58 43.1%
3PT%	4-10 40%
FT%	13-19 68.4%

Dead Ball Rebounds: 2-0

Technical Fouls: NONE

UTEP		UNT	
Biggest lead	8 (2 <sup>nd</sup> 3:59)	3 (4 <sup>th</sup> 6:48)	
Best Scoring Run	7 (2 <sup>nd</sup> 5:53)	6 (3 <sup>rd</sup> 2:40)	
Lead Changes	9	3	
Times Tied	13	0	
Time with Lead	29:32	03:27	

Points from	UTEP	UNT
Turnovers	10	18
Paint	25	40
Second Chance	14	16
Fast Breaks	4	9
Bench	9	9

Period by Period Scoring					
	1st	2nd	3rd	4th	TOT
UTEP	16	19	14	16	65
UNT	17	14	18	16	67



Official Basketball Box Score - Final  
**FIU at UTEP**  
 02/23/23 Don Haskins Center, El Paso, Texas  
 2022-23 Women's Basketball

Game Time: 7:00 PM  
 Game Duration: 2:38  
 Attendance: 1,545

Officials: Travis Jones, Jess Martinez, Nicole Brannon

FIU - 79

NO.	Name	Pos	FG			3P			FT			Rebounds		Fouls		TP	AS	TO	ST	Blocks		+/-	
			M/A	M/A	M/A	M/A	M/A	M/A	M/A	OR	DR	OR	DR	PF	FT					BS	BA		
12	Apa Yoakum	F	09:12	0-0	0-0	0-0	0	1	1	0	0	0	0	0	0	0	0	0	0	0	0	0	-1
21	Hope Butera	C	24:11	1-3	0-0	2-2	4	3	7	4	2	4	1	0	1	0	0	0	0	0	0	0	3
1	Kalia Henderson	G	25:18	5-10	0-1	6-7	1	2	3	4	5	16	0	5	1	1	1	1	0	0	0	-6	
2	Olivia Trice	G	35:04	2-5	2-4	6-6	1	6	7	5	4	12	2	4	1	1	0	0	0	0	0	-10	
10	Sifa Joyeuse	G	03:00	0-1	0-0	0-0	0	1	1	0	0	0	0	0	0	0	0	0	0	0	0	-5	
3	Tanajah Hayes	F	25:07	4-6	2-4	0-0	0	3	3	5	2	10	4	8	3	0	0	0	0	0	0	-1	
5	Mhalea Lazc	F	31:58	10-15	2-5	1-2	0	1	1	4	3	23	5	1	2	0	0	0	0	0	0	5	
44	Maria Torres	F	21:48	1-2	0-0	0-0	0	2	2	5	0	2	2	2	2	1	0	1	0	0	0	-7	
0	Zaida Gonzalez	F	10:05	0-1	0-1	0-0	0	1	1	0	0	0	0	0	0	0	0	0	0	0	0	0	
24	Sariana Rodriguez Camacho	F	11:17	4-6	4-6	0-0	0	3	3	0	0	2	0	2	0	0	1	0	0	0	0	-8	
Team				0	2	2					0	0			0		0						
Totals				27-49	10-21	15-17	6	25	31	28	16	79	14	24	9	2	3	4					

Shooting By Period	
1 <sup>st</sup> FG%	9-12 75.0%
3PT%	2-3 66.7%
FT%	2-2 100%
2 <sup>nd</sup> FG%	7-12 58.3%
3PT%	3-7 42.9%
FT%	1-2 50%
3 <sup>rd</sup> FG%	6-10 60.0%
3PT%	3-5 60.0%
FT%	6-6 100%
4 <sup>th</sup> FG%	6-15 40.0%
3PT%	2-6 33.3%
FT%	7-7 100%
GM FG%	27-49 55.1%
3PT%	10-21 47.6%
FT%	15-17 88.2%

Dead Ball Rebounds: 0-0

Technical Fouls: NONE

UTEP - 83

NO.	Name	Pos	FG			3P			FT			Rebounds		Fouls		TP	AS	TO	ST	Blocks		+/-
			M/A	M/A	M/A	M/A	M/A	M/A	M/A	OR	DR	OR	DR	PF	FT					BS	BA	
21	Elina Arke	F	34:09	6-9	1-2	2-3	2	3	5	1	5	15	4	2	1	0	0	0	0	0	0	10
24	Adhel Tac	F	35:37	5-9	1-4	3-8	2	6	8	5	6	14	2	3	2	1	1	1	0	0	0	10
1	Jazion Jackson	G	37:17	5-10	4-7	4-9	5	2	7	1	5	18	3	1	5	1	0	0	0	0	0	13
11	N'Yah Boyd	G	36:35	3-13	0-4	6-9	0	2	2	0	6	12	7	3	1	0	1	0	0	0	0	0
15	Avery Crouse	G	32:17	6-10	0-2	5-6	2	2	4	4	5	17	2	4	1	1	0	0	0	0	0	16
25	Soleil Montrose	G	03:25	1-1	0-0	0-0	0	0	0	0	0	0	0	0	0	0	0	0	0	0	0	-6
13	Sabine Lipo	G	03:41	0-0	0-0	0-0	0	0	0	0	0	0	0	0	0	0	0	0	0	0	0	-11
2	Erin Wilson	G	16:58	2-7	0-4	1-1	0	1	1	3	1	5	0	2	0	0	0	0	0	0	0	-14
Team				2	2	4					0	0			0		0					
Totals				28-59	6-23	21-36	13	18	31	16	28	83	18	15	10	3	2	4				

Shooting By Period	
1 <sup>st</sup> FG%	10-18 55.6%
3PT%	4-7 57.1%
FT%	0-1 0%
2 <sup>nd</sup> FG%	7-16 43.8%