

## SUN DEVIL

## MEN'S BASKETBALL







### ASU BASKETBALL GAME NOTES

### TIPPING OFF...

#### LAST TIME OUT

- Desmond Cambridge Jr. and Arizona State Men's Basketball sunk the No. 7 Arizona Wildcats on a halfcourt heave at the buzzer, 89-88, last Saturday afternoon at the McKale Memorial Center in Tucson.
- The astonishing scenes were exacerbated by comeback heroics and tense momentum swings. In front of a hostile, sold-out crowd, Arizona State (20-9, 11-7) resisted an 11-point second half swing, trailing by as many as 10 with 6:30 left in regulation.
- From that juncture, the Sun Devils allowed just one field goal and finished the contest on a 21-10 scoring advantage.
- After Arizona center Oumar Ballo went 1-2 from the free throw line with 2.9 seconds to go, Cambridge Jr. launched from beyond halfcourt and connected on one of the biggest shots in program history. He paced the Arizona State offense with 19 points and was supported by DJ Horne's 18. Five men put double-digit scoring tallies for the Sun Devils

## **LOCKING IT DOWN**

- Arizona State has been one of the best defensive teams in the country through 29 games, making it difficult on opposing offenses.
- The Sun Devils rank 11th in the nation holding opponents to just 39.2% shooting from the field.
- ASU is 7-0 this season when giving up less than 60 points and have held opponents to 40% or less from the field 15 games this season. ASU is 9-0 when opponents shoot under 35%.

#### **TURNOVER MARGIN**

- The Sun Devils are one of only five teams in the Power 5, Big East and Mountain West to have forced double digit turnovers in each conference game this season.
- The Sun Devils forced 13 turnovers in the win over No. 7 Arizona, the 20th consecutive conference game forcing double-digit turnovers, the most in the Pac-12. In fact, it's the 27th time in the last 29 games forcing double-digit turnovers, and 54 of 60 dating back to the start of last season.
- The Sun Devils have won the turnover battle in six of its last seven games. Their +2.4 turnover margin is the second-best in the Pac-12.
- Additionally, the Sun Devils have won the turnover battle in 10 of its 11 road games this season.

### MATCHUPS BY THE NUMBERS (2022-23 TOTALS AS OF 2/28)

CATEGORY	NCAA RANK	<b>AVERAGE</b>	NCAA RANK	<b>AVERAGE</b>
Points/Game	127	73.7	155	72.6
Points Allowed/Game	e 6	59.7	72	66.3
Rebounds/Game	135	35.6	165	35.1
Assists/Game	77	14.7	135	13.8
Steals/Game	28	8.6	96	7.2
Blocks/Game	82	3.9	11	5.3
Field Goal %	74	46.5%	87	46.1%
Three Point %	114	35.4%	174	34.4%
Turnovers/Game	17	10.2	174	12.3

#### **PAULEY PAVILION**

25-4 16-2 Ucla HOW TO FOLLOW... Y OVERALL

7:00 P.M. MAR. 2

**GALEN CENTER** 

13-5 **21-8 OVERALL** PAC-12

MAR. 4 9:00 P.M.



Each of Arizona State's matchups this week will be on Pac-12 Network. On Saturday at 4 PM MST when ASU takes on Utah on Pac-12 Network, Jordan Kent (pxp) and Sun Devil Men's Basketball legend Eddie House (analyst) on the call.







Live Stats for both contests will be provided by Stat Broadcast with links available at asu. statbroadcast.com

## 2022-23 SCHEDULE / RESULTS

OVERALL: 20-9 | PAC-12: 11-7 | H: 10-5 | A: 7-4 | N: 3-0

NOVEMBER (6-1)	
NOV.7   5 PM vs. Tarleton State	W, 62-59
NOV.10   7 PM vs. NAU	W, 84-68
NOV.13   1 PM at Texas Southern L	., 66-67 (OT)
NOV.16   6:30 PM VCU (Legends Clas	sic)W, 63-59
NOV.17   7PM #20 Michigan (Legends Cl	assic)W,87-62
NOV.22   7 PM vs. Grambling St.	W, 80-49
NOV.27   3 PM vs. Alcorn State	W,76-54
DECEMBER (5-2)	
DEC.1   6:30 PM at Colorado	W, 60-59
DEC. 4   5 PM vs. Stanford	W, 68-64
DEC.7 7PM at SMU	W. 75-57
DEC.12   7 PM Creighton (Las Vegas)	W.73-71
DEC. 18   5 PM vs. San Diego	W 91-67
DEC. 21   8 PM at San Francisco.	L,60-97
DEC.31   12 PM vs.#5 Arizona	L,60-69
JANUARY (4-4)	
JAN.5   6 PM vs. Washington St.	W, 77-71
JAN.8   3 PM vs. Washington	W,73-65
JAN.12   7 PM at Oregon	W, 90-73
JAN. 14   2 PM at Oregon State	W, 74-69
JAN. 19   8:30 PM vs. #5 UCLA	L, 62-74
JAN. 21   8 PM vs. USC	L, 69-77
JAN. 26   9 PM at Washington L	<u>., 66-69 (OT)</u>
JAN. 28   6 PM at Washington State	L, 58-75 <sub>-</sub>
FEBRUARY (5-2)	
FEB.2   6 PM vs. Oregon State	W, 68-57
FEB.4 8PM vs.Oregon	L,70-75
FEB.9 8PM at Stanford	W, 69-65
FEB. 11   6 PM at California V	
FEB. 16   6 PM vs. Colorado	L, 59-67
FEB.18   4 PM vs. Utah	W, 67-59
FEB. 25   12 PM at #7 Arizona	W, 89-88
MARCH	
MAR.2 7PM at #4 UCLA	
MAR.4 9PM at USC	FS1
MAR. 8-11 PAC-12 Tournament Pac	
MAR.14-APR.3 NCAA Tournament	CBS

2022 <b>Q</b> UIC	EK FACTS
GENERAL INFORMATIO	
School	Arizona State University
LocationFounded	rempe, Anz.
Fourited	140750 (2022)
Enrollment	140,759 (2022)
Nickname Colors	Sun Devils
Official Magazit	IVIdIOOITAIIU GOIU Sporta
Official Mascot Facility Affiliation	Dogart Einangial Arana
Affiliation	Desert Final Idal Arena NCAA Division I
Conformed	 DAC-19
Conference	Michael M. Crow
Athlotics Director	IVIICITAETIVI. CIOW
Accietant AD	Tiay Anderson
Associate AD/Compliance	RenLandphere
Athletics Website	= Sieve vvebb
Department Main Numbe	r (490) 065 6500
Department Mail Mullibe	1(400) 900-0092
HISTORY	
Season of Basketball	111th
First Season	1911
All-Time Record	1436-1285
All-Time Record_ NCAA Tournament Appea	1700 1200 arances 16
Sweet 16196	61 1963 1973 1975 1995
Elite 8	1961 1963 1975
FACILITY INFORMATION Stadium	   Desert Financial Arena  April 29, 1974  14,198   Idence8,071
COACHING STAFF	
Head Coach	Pobby Hurloy
Season	8th Season
Alma Mater	Ott100a3011
Record at ASLI	Dunc, 1333
Alma Mater Record at ASU Career Record	180-100
Pac-12 Record	100 123 (10 00a30113) 71_7/
Pac-12 Record Associate Head Coach	lermaine Kimbrough
Season	och hall chill brough 2nd Season
Alma Mater	Virginia Tech 2000
Assistant Coach	George Aramide
Season	acorge / ramide 2nd Season
Alma Mater _ Thompsor	Rivers I Iniversity 2009
Assistant Coach	
Season	standorn loscritilai
Season St. Jo	ohn Fisher College, 2010
TEAM INFORMATION	
	20-9
2022-23 Record	20-9 11-7
Pac-12 Record	

Current Pac-12 Standing

ATHLETICS COMMUNICATIONS Media Relations Asst.

Largest Crowd 13,363 vs. UCLA (1/19/23)

Athletics Twitter @TheSunDevils
Twitter/Instagram @SunDevilHoops

\_\_\_\_Connor.T.Smith@asu.edu

\_\_\_\_www.thesundevils.com

Home Record \_\_ Away Record

Current Streak

E-mail

Website\_

Neutral Site Record

Smith Cell

\_4th 10-5

7-4

3-0

W2

Connor Smith

602-527-5128

### COLLINS IS BALLIN'

Transfer point guard Frankie Collins has added a different dimension to the Sun Devils offense. Not only can he score at a high level, he has emerged one of the best passers in the conference. He has led the Sun Devils in assists in 18 of 28 games he's played, boasting the the highest assist rate in the Pac-12 per KenPom. Collins' 4.5 assists per game is sixth in the Pac-12. He is one of only two players in the Pac-12 to average at least 10 points, 4.5 assists, and 4.4 rebounds per game, joined by USC's Drew Peterson. Peterson averages 36.0 minutes per game while Collins does it in only 28.4 minutes per game.

#### PROTECTING THE PAINT

Arizona State continues to find themselves near the top of the national rankings in blocks and rebounds per game. 12 players have recorded at least one block this season, led by Warren Washington's 46. Washington 1.84 blocks per game put him at 38th in the country and 3rd in the Pac-12. The Sun Devils are +103 in the paint this season. ASU has won the battle in the paint in its last three games. Arizona State has capitalized on its second chance opportunities as of late, winning the battle in four of its last five games and three straight.

#### DON'T COUNT US OUT

The Sun Devils have six halftime comebacks this year and three on the road (OSU, Colorado and SMU). Four of the six comebacks have come away from home, in addition to a neutral site contest against VCU at the Legends Classic held in Brooklyn, NY. 18 of the 39 halftime comebacks under Coach Hurley have been on the road and 23 have come in Pac-12 play. The Sun Devils trailed by as many as 16 on the road against Oregon State, making it the largest comeback since they overcame a 22-point deficit against Arizona on February 25, 2020. The win was also ASU's largest road comeback since trailing by 18 at Georgia on December 15, 2018

While they didn't qualify as comebacks, in wins over Creighton and Stanford away from home, ASU withstood 16-0 and 14-0 runs respectively in the second half and still came away with a victory. Prior to their 65-57 loss to Arizona State after leading 26-25 at the half, Utah was undefeated (17-0) when taking the advantage into the break.

#### 3X PLAYER OF THE WEEK

Sun Devil Men's Basketball's Desmond Cambridge Jr. was named Pac-12 Player of the Week, the conference announced on Monday. Cambridge Jr. hit the game-winning shot from beyond half court that resulted in a dramatic 89-88 victory for Arizona State over No. 7 Arizona on Saturday. He stunned a sold-out McKale Center crowd with one of the greatest shots in program history, forever cementing his name into Sun Devil lore. The Nashville native took over late in the game, scoring nine of his 19 points - on a trio of threes - inside the final five minutes to help erase a 80-72 deficit. It is the eighth conference Player of the Week honor in his illustrious career (Ivy 4x, Pac-12 3x, Mountain West 1x).

He is the first Sun Devil to win Pac-12 Player of the Week three times in the same season since Carrick Felix also earned three weekly honors during the 2012-13 season. Dating back to when the award was first given out in 1984, Cambridge Jr. is only the fourth Sun Devil to be named Pac-12 Player of the Week three times in a season. He is now tied for third in program history with three career Pac-12 weekly conference honors despite spending only one season in Tempe, trailing only Eddie House (5) and Ike Diogu (4).

Cambridge Jr. is the only player in the conference to be named Pac-12 Player of the Week on three occasions, breaking a tie with three other individuals. Arizona State now has a total of four Pac-12 Player of the Week recipients so far this season, with Austin Nunez earning Freshman of the Week honors back in November. It is the 14th time a Sun Devil has won a Pac-12 Player of the Week award under Bobby Hurley.

### ARIZONA STATE'S 2022-23 SEASON BY THE NUMBERS (AS OF 2/28)

CATEGORY	NCAA RANK	PAC-12 RANK	AVERAGE
Points/Game	184	4	71.2
Points Allowed/Game	92	7	67.2
Rebounds/Game	41	3	37.6
Assists/Game	85	4/3	14.5
Steals/Game	103	4	7.1
Blocks/Game	19	3	5.0
Field Goal %	292	' 9	42.2
Three Point %	309	9	31.6
Turnovers/Game	109	2	11.8
Field Goal % Defense	e 11	2	39.3
Fast Break Points/Gar	ne 48	2	12.5

## BOBBY HURLEY YEAR-BY-YEAR 10TH SEASON: 180-129 (.583) ASU: 138-109 (.559; 8TH SEASON)

2022-23: 20-9 2021-22: 14-17 2020-21: 11-14 2019-20: 20-11/COVID 2018-19: 23-11/NCAA 2017-18: 20-12/NCAA 2016-17: 15-18 2015-16: 15-17

**BUFFALO (42-20/.677; TWO SEASONS)** 

#### **ROAD WARRIORS**

Arizona State picked up a signature win away from home, defeating No. 7 Arizona in the McKale Center. This continues a trend of success for the Sun Devils away from home. They have won a total of 10 games away from home, including seven road gwins. The Sun Devils also swept two road Pac-12 series this season (Oregon, Bays). It is the first time ASU has swept the Bay schools since 2019-20. ASU's seven total road wins are second in the Pac-12, more than Arizona, Utah and Oregon. It is just the third time since joining the conference and the first since the 1980-81 season that Arizona State has swept two road series in the same season. Arizona State has the second most league play road wins at six.

#### **DEFENSIVE DOMINANCE**

The Sun Devils have the fifth best two point percentage defense in the nation according to KenPom. Coach Hurley's squad is 34th in KenPom's adjusted defensive effeciency metric and 17th in opponent effective field goal percentage. KenPom also rates ASU 10th in the country in block %.

#### SHARING THE ROCK

Arizona State has had at least 20 assists five times this season. It is the most such instances through 20 games since the Sun Devils, led by James Harden, had six in the 2008-09 season.

### THE SUN DEVILS ARE...

- 15-1 when shooting at least 40% from the field & are 10-0 when shooting over 45%.
- Winners of four of their last five games.
- At 11 wins in the Pac-12 for the third time in seven non-COVID shortened seasons in the Bobby Hurley era. It happened only seven times total in the previous 38 years.

### COMFORTABLE WHEN IT'S CLOSE

Coach Hurley's team has played in a two-possession game in 12 of its first 29 contests, boasting a 9-3 record. The Sun Devils are 33-16 in two possession games over the last four seasons, trailing only Wisconsin for the most wins in the Division I during that span.

1. Wisconsin	34
2. Arizona State	33
3. Providence	31
Western Kentucky	31
Kansas	
6 Miami (FL)	29

### LEARNING FROM THE PROS

Arizona State is one of three schools to have its head men's basketball coach play in the NBA and its head baseball coach play MLB

## MEN'S BASKETBALL COACH, SCHOOL (BASEBALL COACH)

Bobby Hurley, Arizona State (Willie Bloomquist)

Speedy Claxton, Hofstra (Frank Catalanotto) Kim English, George Mason (Shawn Camp)

## THIS WEEK IN SUN DEVIL MEN'S BASKETBALL

1111	3 WLLK IN 3	AN DEATE MITH 2	DASKLIDALL				
	MONDAY	TUESDAY	WEDNESDAY	THURSDAY	FRIDAY	SATURDAY	SUNDAY
26		27	28	2	3	4	5
				at #4 UCLA 7 PM MST ESPN		at USC 9 PM MST FS1	

## 2022-23 PAC-12 STANDINGS

TEAM	PAC-12	OVERALL
#4 UCLA	16-2	25-4
#8 ARIZONA	13-5	24-5
USC	13-5	21-8
ARIZONA STATE	11-7	20-9
OREGON	10-8	16-13
UTAH	10-9	17-13
WASHINGTON STATE	10-9	15-15
WASHINGTON	8-11	16-14
COLORADO	7-12	15-15
STANFORD	6-12	12-17
OREGON STATE	4-14	10-19
CALIFORNIA	2-16	3-26

## SEASON SNAPSHOT (AS OF 2/28)

**RECORD:** 20-9

**CONFERENCE RECORD:** 11-7 (4th)

**BEST WINS:** #20 Michigan (neutral site), VCU (neutral site), at Colorado, Creighton (neutral site), at Oregon, at #7 Arizona

**ROAD WINS (6):** at Colorado (12/1), at SMU (12/7), at Oregon (1/12), at Oregon State (1/14), at Stanford (2/9), at Stanford (2/9), at Cal (2/11), at #7 Arizona (2/25)

**DOUBLE-DIGIT WINS (7):** vs. NAU, #20 Michigan (neutral site), vs. Grambling State, vs. Alcorn State, at SMU, vs. San Diego, at Oregon, vs. Oregon State

**NET:** 61

**REAL-TIME RPI:** 65

ESPN Strength of Record: 58

**KEN-POM:** 63

**UPCOMING GAME TO WATCH:** at #4 UCLA (3/2), at USC (3/4)

Heading into the Arizona game, ASU's remaining three opponents boasted a record of 63-16 (78%). It was the fourth-highest remaining winning percentage among remaining opposition in the country. They are 1-0 in that stretch so far.

## ASU'S RECORD WHEN...

AGG G REGORD WHERITI	
More Assists than opponent	14-2
More Rebounds than opponent	12-0
Leading at the Half	13-3
Trailing at the Half	6-5
More Points in Paint than opponent	16-3
More Fast Break points than opponent	t13-6
Less Turnovers than opponent	13-6
Hold opponents to 60 or less	8-0
Score 80+	6-0
Hold opponent under 40% shooting	13-3
Shooting over 50%	5-0



## 2022-23 Arizona St. Men's Basketball Combined Team Statistics All games

Page 1/1 **as of Feb 28, 2023** 

 Game Records

 Record
 Overall
 Home
 Away
 Neutral

 ALL GAMES
 20-9
 10-5
 7-4
 3-0

 CONFERENCE
 11-7
 5-5
 6-2
 0-0

 NON-CONFERENCE
 9-2
 5-0
 1-2
 3-0

Score by Periods				
Team	1st	2nd	ОТ	тот
Arizona St.	953	1079	34	2066
Opponents	930	988	30	1948

### Team Box Score

	Dia				Total		3-Poi	nt	F-Thro	ow		Reb	ounds									
NO.	Player	GP-GS	MIN	AVG	FG-FGA	FG%	3FG-3FGA	3FG%	FT-FTA	FT%	OFF	DEF	TOT	AVG	PF	DQ	Α	то	BLK	STL	PTS	AVG
4	CAMBRIDGE JR., Desmond	27-26	755:46	28.0	134-326	.411	65-196	.332	41-50	.820	22	73	95	3.5	52	1	63	34	15	43	374	13.9
23	BAGLEY, Marcus	2-2	56:46	28.4	7-22	.318	3-9	.333	8-13	.615	2	6	8	4.0	0	0	3	5	1	0	25	12.5
0	HORNE, DJ	28-27	816:55	29.2	114-322	.354	54-163	.331	47-58	.810	12	85	97	3.5	49	0	67	40	3	32	329	11.8
10	COLLINS, Frankie	28-27	793:23	28.3	98-243	.403	22-65	.338	73-112	.652	21	103	124	4.4	61	0	127	63	7	38	291	10.4
35	CAMBRIDGE, Devan	29-28	788:42	27.2	110-215	.512	24-68	.353	51-78	.654	64	96	160	5.5	75	3	25	45	27	17	295	10.2
22	WASHINGTON, Warren	27-27	710:51	26.3	98-163	.601	0-0	.000	51-80	.638	53	127	180	6.7	68	4	41	35	50	13	247	9.1
2	NUNEZ, Austin	28-2	457:16	16.3	44-106	.415	20-53	.377	18-22	.818	8	24	32	1.1	51	1	24	33	1	19	126	4.5
5	NEAL, Jamiya	24-1	358:39	14.9	37-96	.385	11-46	.239	12-18	.667	7	65	72	3.0	31	0	36	24	3	15	97	4.0
1	MUHAMMAD, Luther	29-1	285:23	9.8	39-112	.348	6-37	.162	22-26	.846	6	23	29	1.0	18	0	12	10	0	9	106	3.7
32	GAFFNEY, Alonzo	29-3	479:10	16.5	31-95	.326	11-48	.229	11-17	.647	20	65	85	2.9	61	2	16	23	16	13	84	2.9
24	BRENNAN, Duke	29-1	281:43	9.7	25-46	.543	0-0	.000	24-36	.667	38	33	71	2.4	55	0	3	13	16	6	74	2.6
11	HURLEY, Bobby	3-0	06:22	2.1	1-4	.250	1-2	.500	0-1	.000	1	0	1	0.3	0	0	0	1	0	0	3	1.0
14	BOAKYE, Enoch	16-0	55:10	3.4	5-9	.556	0-0	.000	2-5	.400	5	7	12	0.8	12	0	2	4	4	1	12	0.8
20	RONZONE, Cade	2-0	01:51	0.9	0-0	.000	0-0	.000	1-2	.500	0	0	0	0.0	1	0	0	0	0	0	1	0.5
12	BURNO, Micah	4-0	07:56	2.0	0-0	.000	0-0	.000	1-2	.500	1	1	2	0.5	1	0	1	3	0	0	1	0.3
15	OLMSTED, John	7-0	14:15	2.0	0-0	.000	0-0	.000	1-2	.500	0	3	3	0.4	2	0	0	0	1	0	1	0.1
25	WILLIAMS, Jordan	1-0	03:29	3.5	0-0	.000	0-0	.000	0-0	.000	0	0	0	0.0	0	0	1	0	0	0	0	0.0
43	RONZONE, Austin	1-0	01:24	1.4	0-0	.000	0-0	.000	0-0	.000	0	0	0	0.0	0	0	0	1	0	0	0	0.0
Tea	m										62	58	120					9				
Tot	al	29	5875		743-1759	.422	217-687	.316	363-522	.695	322	769	1091	37.6	537	11	421	343	144	206	2066	71.2
Op	ponents	29	5875		670-1706	.393	230-683	.337	378-544	.695	344	777	1121	38.7	516	12	366	414	92	174	1948	67.2

### **Team Statistics**

	ASU	OPF
Scoring	2066	1948
Points per game	71.2	67.2
Scoring margin	+4.1	-
Field goals-att	743-1759	670-1706
Field goal pct	.422	.393
3 point fg-att	217-687	230-683
3-point FG pct	.316	.337
3-pt FG made per game	7.5	7.9
Free throws-att	363-522	378-544
Free throw pct	.695	.695
F-Throws made per game	12.5	13.0
Rebounds	1091	1121
Rebounds per game	37.6	38.7
Rebounding margin	-1.0	-
Assists	421	366
Assists per game	14.5	12.6
Turnovers	343	414
Turnovers per game	11.8	14.3
Turnover margin	+2.4	
Assist/turnover ratio	1.2	0.9
Steals	206	174
Steals per game	7.1	6.0
Blocks	144	92
Blocks per game	5.0	3.2
Winning streak	2	
Home win streak	1	-
Attendance	121058	59308
Home games-Avg/Game	15-8071	11-5392
Neutral site-Avg/Game	-	3-4647

## **Team Results**

Date	Opponent	Opponent			
11/07/2022	Tarleton St.	W	62-59	6304	
11/10/2022	Northern Ariz.	W	84-68	6925	
11/13/2022	at Texas Southern	Lot	66-67	3184	
11/16/2022	vs VCU	w	63-59	5778	
11/17/2022	vs Michigan	w	87-62	5677	
11/22/2022	Grambling	w	80-49	6263	
11/27/2022	Alcorn	l w	76-54	5263	
12/01/2022	at Colorado	w	60-59	6917	
12/04/2022	Stanford	l w	68-64	7243	
12/07/2022	at SMU	w	75-57	4556	
12/12/2022	vs Creighton	l w	73-71	2485	
12/18/2022	San Diego	w	91-67	6336	
12/21/2022	at San Francisco	L	60-97	2756	
12/31/2022	Arizona	L	60-69	12582	
01/05/2023	Washington St.	w	77-71	5860	
01/08/2023	Washington	w	73-65	7020	
01/12/2023	at Oregon	w	90-73	5955	
01/14/2023	at Oregon St.	W	74-69	3789	
01/19/2023	UCLA	L	62-74	13363	
01/21/2023	Southern California	L	69-77	10505	
01/26/2023	at Washington	Lot	66-69	7332	
01/28/2023	at Washington St.	L	58-75	4120	
02/02/2023	Oregon St.	l w	68-57	8032	
02/04/2023	Oregon	L	70-75	9815	
02/09/2023	at Stanford	l w	69-65	3923	
02/11/2023	at California	Wot	70-62	2088	
02/16/2023	Colorado	L	59-67	7501	
02/18/2023	Utah	W	67-59	8046	
02/25/2023	at Arizona	W	89-88	14688	





## 2022-23 Arizona St. Men's Basketball Combined Team Statistics In Conference games

Page 1/1 as of Feb 28, 2023

**Game Records** 

Record	Overall	Home	Away	Neutral
ALL GAMES	11-7	5-5	6-2	0-0
CONFERENCE	11-7	5-5	6-2	0-0
NON-CONFERENCE	0-0	0-0	0-0	0-0

	Score by Periods				
ł	Team	1st	2nd	ОТ	тот
l	Arizona St.	579	645	25	1249
l	Opponents	606	612	20	1238

## Team Box Score

ı ea	m Box Score																					
Na	Player				Total		3-Poir	nt	F-Thro	ow		Rebo	unds	5								
NO.	riayei	GP-GS	MIN	AVG	FG-FGA	FG%	3FG-3FGA	3FG%	FT-FTA	FT%	OFF	DEF	TOT	AVG	PF	DQ	Α	то	BLK	STL	PTS	AVG
4	CAMBRIDGE JR., Desmond	18-18	548:19	30.5	99-239	.414	47-142	.331	33-39	.846	16	50	66	3.7	33	1	51	28	8	33	278	15.4
0	HORNE, DJ	17-17	498:29	29.3	66-194	.340	31-96	.323	18-21	.857	6	39	45	2.6	28	0	39	28	3	20	181	10.6
35	CAMBRIDGE, Devan	18-17	499:26	27.7	75-146	.514	10-41	.244	30-45	.667	37	57	94	5.2	52	3	15	27	17	13	190	10.6
22	WASHINGTON, Warren	16-16	466:08	29.1	64-109	.587	0-0	.000	28-43	.651	24	80	104	6.5	39	2	31	22	27	8	156	9.8
10	COLLINS, Frankie	17-16	464:34	27.3	59-131	.450	12-35	.343	35-54	.648	11	62	73	4.3	40	0	66	30	4	21	165	9.7
2	NUNEZ, Austin	17-2	285:03	16.8	22-58	.379	9-28	.321	15-18	.833	3	12	15	0.9	28	0	15	17	1	16	68	4.0
5	NEAL, Jamiya	18-0	261:03	14.5	25-67	.373	9-35	.257	7-11	.636	6	47	53	2.9	24	0	24	19	2	12	66	3.7
1	MUHAMMAD, Luther	18-1	157:37	8.8	25-70	.357	5-25	.200	5-7	.714	4	12	16	0.9	9	0	5	6	0	6	60	3.3
32	GAFFNEY, Alonzo	18-2	266:21	14.8	18-62	.290	5-30	.167	4-8	.500	13	32	45	2.5	32	1	9	13	8	7	45	2.5
24	BRENNAN, Duke	18-1	165:15	9.2	11-26	.423	0-0	.000	12-18	.667	23	22	45	2.5	35	0	3	8	11	3	34	1.9
14	BOAKYE, Enoch	9-0	30:58	3.4	3-6	.500	0-0	.000	0-1	.000	4	3	7	0.8	5	0	2	2	3	0	6	0.7
20	RONZONE, Cade	1-0	00:27	0.5	0-0	.000	0-0	.000	0-0	.000	0	0	0	0.0	1	0	0	0	0	0	0	0.0
15	OLMSTED, John	2-0	05:26	2.7	0-0	.000	0-0	.000	0-0	.000	0	1	1	0.5	0	0	0	0	0	0	0	0.0
11	HURLEY, Bobby	1-0	00:27	0.5	0-0	.000	0-0	.000	0-0	.000	0	0	0	0.0	0	0	0	0	0	0	0	0.0
12	BURNO, Micah	1-0	00:27	0.5	0-0	.000	0-0	.000	0-0	.000	0	0	0	0.0	0	0	0	1	0	0	0	0.0
Tea	ım										39	37	76					6				
Tot	tal	18	3650		467-1108	.421	128-432	.296	187-265	.706	186	454	640	35.6	326	7	260	207	84	139	1249	69.4
Op	ponents	18	3650		426-1041	.409	154-436	.353	232-320	.725	204	500	704	39.1	286	6	236	267	59	103	1238	68.8

#### **Team Statistics**

	ASU	OPI
Scoring	1249	1238
Points per game	69.4	68.8
Scoring margin	+0.6	-
Field goals-att	467-1108	426-1041
Field goal pct	.421	.409
3 point fg-att	128-432	154-436
3-point FG pct	.296	.353
3-pt FG made per game	7.1	8.6
Free throws-att	187-265	232-320
Free throw pct	.706	.725
F-Throws made per game	10.4	12.9
Rebounds	640	704
Rebounds per game	35.6	39.1
Rebounding margin	-3.6	-
Assists	260	236
Assists per game	14.4	13.1
Turnovers	207	267
Turnovers per game	11.5	14.8
Turnover margin	+3.3	-
Assist/turnover ratio	1.3	0.9
Steals	139	103
Steals per game	7.7	5.7
Blocks	84	59
Blocks per game	4.7	3.3
Winning streak	2	
Home win streak	1	-
Attendance	89967	48812
Home games-Avg/Game	10-8997	8-6102
Neutral site-Avg/Game	-	0-0

## **Team Results**

Date	Opponent		Score	Att.
12/01/2022	at Colorado	W	60-59	6917
12/04/2022	Stanford	W	68-64	7243
12/31/2022	Arizona	L	60-69	12582
01/05/2023	Washington St.	W	77-71	5860
01/08/2023	Washington	l w	73-65	7020
01/12/2023	at Oregon	W	90-73	5955
01/14/2023	at Oregon St.	l w	74-69	3789
01/19/2023	UCLA	L	62-74	13363
01/21/2023	Southern California	L	69-77	10505
01/26/2023	at Washington	Lot	66-69	7332
01/28/2023	at Washington St.	L	58-75	4120
02/02/2023	Oregon St.	W	68-57	8032
02/04/2023	Oregon	L	70-75	9815
02/09/2023	at Stanford	w	69-65	3923
02/11/2023	at California	Wot	70-62	2088
02/16/2023	Colorado	L	59-67	7501
02/18/2023	Utah	W	67-59	8046
02/25/2023	at Arizona	W	89-88	14688



## **Official Box Score** Arizona St. vs Arizona **Game Totals -- Final Statistics** February 25, 2023 at McKale Center - Tucson



## Arizona St. 89

No.	Player	S	Pts	FG	3FG	FT	OR	DR	TR	PF	Α	TO	Blk	Stl	Min	+/-
00	HORNE, DJ	G	18	7-14	3-6	1-2	0	3	3	3	7	3	1	1	35	8
04	CAMBRIDGE JR., DESMOND	G	19	8-16	3-8	0-0	1	3	4	0	4	1	0	1	32	-3
10	COLLINS, FRANKIE	G	1	0-5	0-0	1-2	0	2	2	4	5	3	1	1	23	0
22	WASHINGTON, WARREN	F	16	7-8	0-0	2-3	0	3	3	4	0	1	0	0	20	12
35	CAMBRIDGE, DEVAN	G	9	3-5	1-3	2-3	2	4	6	5	2	1	2	1	32	0
01	MUHAMMAD, LUTHER	G	2	1-3	0-2	0-0	0	0	0	0	0	1	0	0	4	0
05	NEAL, JAMIYA	F	12	5-9	2-5	0-0	0	5	5	1	3	0	1	3	27	-2
24	BRENNAN, DUKE	F	2	1-1	0-0	0-0	0	2	2	1	0	0	0	0	8	-5
32	GAFFNEY, ALONZO	F	10	4-6	2-4	0-0	2	0	2	5	2	1	0	2	19	-5
	TEAM						1	0	1	0		0				
	TOTALS		89	36-67	11-28	6-10	6	22	28	23	23	11	5	9	200	

Shootina By Period

Game	36-67	53.7%	11-28	39.3%	6-10	60.0%
2nd Half	16-33	48%	6-16	38%	5-8	63%
1st Half	20-34	59%	5-12	42%	1-2	50%
Period Period	FG	FG%	3FG	3FG%	FT	FT%

Deadball Rebounds: 1,2 Last FG: 2nd-00:00 Biggest Run: 7-0

Largest lead: By 4 at 1st-00:27 Technical Fouls: None.

## Arizona 88

No.	Player	S	Pts	FG	3FG	FT	OR	DR	TR	PF	Α	TO	Blk	Stl	Min	+/-
00	RAMEY, COURTNEY	G	14	5-11	4-10	0-0	0	5	5	2	4	4	0	2	35	1
11	BALLO, OUMAR	С	7	2-3	0-0	3-6	0	3	3	4	2	3	0	0	18	-7
22	MAINS, JORDAN	F	2	1-2	0-0	0-0	1	0	1	0	0	0	0	1	3	-1
23	LANG, MATTHEW	G	0	0-0	0-0	0-0	1	0	1	0	0	0	0	0	3	-1
45	HENDERSON JR., CEDRIC	F	19	6-11	2-4	5-6	0	1	1	2	1	0	0	3	34	1
03	LARSSON, PELLE	G	16	5-8	3-4	3-6	1	5	6	3	2	2	0	0	31	-1
04	BOSWELL, KYLAN	G	3	0-2	0-1	3-4	1	1	2	1	0	0	0	0	10	-4
10	TUBELIS, AZUOLAS	F	17	5-8	0-0	7-9	0	9	9	3	2	2	0	0	31	5
13	VEESAAR, HENRI	F	0	0-0	0-0	0-0	0	2	2	0	0	0	0	0	3	0
25	KRIISA, KERR	G	10	3-8	2-7	2-3	2	0	2	0	5	2	0	0	34	2
	TEAM						1	2	3	0		0				
	TOTALS		88	27-53	11-26	23-34	7	28	35	15	16	13	0	6	200	

Shooting By Period

Period	FG	FG%	3FG	3FG%	FT	FT%
1st Half	16-27	59%	6-12	50%	7-14	50%
2nd Half	11-26	42%	5-14	36%	16-20	80%

Deadball Rebounds: 6,0 Last FG: 2nd-00:29 Biggest Run: 9-0 Largest lead: By 10 at 2nd-06:30

Technical Fouls: None.

Game 27-53 50.9% 11-26 42.3% 23-34 67.6%

<u>Game Notes:</u>
Officials: **Dave Hall, Deldre Carr, Michael** 

Greenstein Attendance: 14688

Start Time: 02:12 PM ET End Time: 04:26 PM ET Game Duration: 2:13 Conference Game;

Score	1st	2nd	TOT
ASU	46	43	89
ARI	45	43	88

ASU led for 11:13. ARI led for 23:00. Game was tied for 5:48.

Times tied: 11 Lead Changes: 18

Points	ASU	ARI
In the Paint	30	30
Off Turns	9	16
2nd Chance	10	8
Fast Break	9	18
Bench	26	46
Per Poss	1.203 39/74	1.222 39/72

# Official Box Score Utah vs Arizona St. Game Totals -- Final Statistics February 18, 2023 at Desert Financial Arena



## Utah 59

	TOTALS		59	23-60	6-25	7-11	16	29	45	15	10	17	2	1	200	
	TEAM						4	2	6	0		0				
21	TARLAC, LUKA	G	0	0-0	0-0	0-0	0	0	0	0	0	0	0	0	2	3
13	KEITA, KEBA	C	4	1-2	0-0	2-2	3	3	6	4	0	3	1	0	10	-3
11	EXACTE, WILGUENS JR.	G	8	3-7	2-4	0-0	1	1	2	3	1	1	0	1	22	-6
05	BRENCHLEY, JAXON	G	0	0-0	0-0	0-0	0	0	0	0	0	0	0	0	0	-4
03	HOLT, BOSTYN	F	0	0-0	0-0	0-0	0	1	1	1	0	0	0	0	7	2
35	CARLSON, BRANDEN	С	12	5-14	1-6	1-2	3	5	8	2	0	2	1	0	34	-6
25	WORSTER, ROLLIE	G	5	2-7	1-3	0-0	0	0	0	1	2	2	0	0	22	2
20	STEFANOVIC, LAZAR	G	12	4-12	2-8	2-3	1	6	7	3	2	2	0	0	35	-15
10	ANTHONY, MARCO	G	12	5-11	0-2	2-3	2	5	7	0	3	4	0	0	37	-5
01	CARLSON, BEN	F	6	3-7	0-2	0-1	2	6	8	1	2	3	0	0	31	-8
No.	Player	S	Pts	FG	3FG	FT	OR	DR	TR	PF	Α	TO	Blk	Stl	Min	+/-

Shooting By Period F<u>G</u> Period FG% 3FG **3FG**% FT FT% 2-4 10-27 37% 4-12 50% 1st Half 33% 2nd Half 13-33 39% 2-13 15% 5-7 71% 63.6% Game 23-60 38.3% 6-25 24.0% 7-11

Last FG: 2nd-01:16 Largest lead: By 7 at Technical Fouls: None.

## Arizona St. 67

No.	Player	S	Pts	FG	3FG	FT	OR	DR	TR	PF	Α	TO	Blk	Stl	Min	+/-
00	HORNE, DJ	G	8	3-12	0-4	2-2	0	2	2	0	3	0	0	0	32	6
01	MUHAMMAD, LUTHER	G	4	2-8	0-1	0-0	0	0	0	0	1	0	0	0	12	7
04	CAMBRIDGE JR., DESMOND	G	15	7-16	1-8	0-0	0	3	3	3	4	2	0	4	28	9
22	WASHINGTON, WARREN	F	18	7-9	0-0	4-6	1	3	4	3	0	1	4	0	32	5
35	CAMBRIDGE, DEVAN	G	14	6-9	2-2	0-0	2	4	6	2	0	0	0	1	29	10
02	NUNEZ, AUSTIN	G	0	0-0	0-0	0-0	0	1	1	1	3	0	0	0	15	4
05	NEAL, JAMIYA	F	2	1-3	0-0	0-0	1	0	1	1	0	0	0	1	10	0
10	COLLINS, FRANKIE	G	6	2-3	0-0	2-2	1	2	3	0	5	1	0	2	23	2
24	BRENNAN, DUKE	F	0	0-3	0-0	0-0	1	2	3	3	0	1	0	0	7	1
32	GAFFNEY, ALONZO	F	0	0-0	0-0	0-0	0	1	1	2	0	0	2	0	12	-2
	TEAM						1	5	6	0		0				
	TOTALS		67	28-63	3-15	8-10	7	23	30	15	16	5	6	8	200	

Shooting By Period FT% Period FG FG% 3FG 3FG% FT 2-4 50% 1st Half 11-32 34% 1-7 14% 2nd Half 17-31 55% 2-8 25% 100% 6-6

Last FG: 2nd-00:48 Largest lead: By 8 at Technical Fouls: #24 BRENNAN,D @ 1st - 12:22;

Game 28-63 44.4% 3-15 20.0% 8-10 80.0%

Game Notes:

Officials: Kevin Brill, Nate Harris, Brandon

Rosenthal Attendance: 8046

Start Time: **11:00 PM** Conference Game;

Score	1st	2nd	TOT
UTAH	26	33	59
ASU	25	42	67

UTAH led for 19:01. ASU led for 13:54. Game was tied for 0:0.

Times tied: 11 Lead Changes: 6

Points	UTAH	ASU
In the Paint	30	40
Off Turns	2	20
2nd Chance	19	8
Fast Break	6	9
Bench	12	8
Per Poss	0.908 27/65	1.031 32/65

# Official Box Score Colorado vs Arizona St. Game Totals -- Final Statistics February 17, 2023 at Desert Financial Arena



## Colorado 67

No.	Player	S	Pts	FG	3FG	FT	OR	DR	TR	PF	Α	TO	Blk	Stl	Min	+/-
00	O'BRIEN, LUKE	G	9	3-8	2-5	1-1	3	7	10	1	3	1	0	0	36	8
02	SIMPSON, KJ	G	12	5-16	1-3	1-1	1	5	6	3	3	4	0	0	35	11
23	DA SILVA, TRISTAN	F	23	7-14	3-7	6-7	2	2	4	2	1	5	0	2	33	7
32	CLIFFORD, NIQUE	G	2	1-4	0-0	0-0	0	4	4	1	3	2	0	0	22	1
34	LOVERING, LAWSON	С	2	1-1	0-0	0-0	2	1	3	3	0	1	1	0	20	-7
01	HAMMOND III, JULIAN	G	7	3-4	1-1	0-0	0	1	1	0	1	2	0	0	12	-3
03	GABBIDON, JALEN	G	0	0-0	0-0	0-0	1	0	1	0	2	0	0	0	11	-2
11	RUFFIN, JAVON	G	10	3-5	2-4	2-2	0	7	7	0	0	0	0	1	19	16
14	WRIGHT, ETHAN	G	2	1-5	0-4	0-0	0	2	2	0	2	0	3	0	11	9
	TEAM						1	3	4	0		0				
	TOTALS		67	24-57	9-24	10-11	10	32	42	10	15	15	4	3	199	

Shooting By Period FT% Period 3**FG** FG FG% **3FG**% FT 13-29 45% 27% 3-3 100% 1st Half 3-11 2nd Half 11-28 39% 6-13 46% 7-8 88% Game 24-57 42.1% 9-24 37.5% 10-11 90.9%

Last FG: 2nd-01:11 Largest lead: By 8 at Technical Fouls: None.

## Arizona St. 59

	TOTALS		59	24-65	8-29	3-5	10	24	34	17	10	8	1	8	199	
	TEAM						1	1	2	0		0				
32	GAFFNEY, ALONZO	F	0	0-2	0-0	0-0	1	1	2	1	0	0	0	0	16	-4
24	BRENNAN, DUKE	F	2	0-1	0-0	2-4	3	0	3	2	1	0	0	0	12	-15
05	NEAL, JAMIYA	F	4	2-8	0-4	0-0	1	2	3	0	0	1	0	3	15	-6
02	NUNEZ, AUSTIN	G	0	0-2	0-1	0-0	0	0	0	3	0	1	0	1	14	-1
01	MUHAMMAD, LUTHER	G	8	4-7	0-2	0-0	0	1	1	0	0	0	0	0	11	-13
35	CAMBRIDGE, DEVAN	G	8	3-5	1-2	1-1	2	3	5	3	2	2	0	0	28	-3
22	WASHINGTON, WARREN	F	6	3-5	0-0	0-0	2	3	5	1	1	1	0	0	23	9
10	COLLINS, FRANKIE	G	4	2-6	0-0	0-0	0	4	4	3	2	2	0	2	21	1
04	CAMBRIDGE JR., DESMOND	G	12	5-16	2-11	0-0	0	5	5	2	2	0	1	1	30	1
00	HORNE, DJ	G	15	5-13	5-9	0-0	0	4	4	2	2	1	0	1	29	-9
No.	Player	S	Pts	FG	3FG	FT	OR	DR	TR	PF	Α	TO	Blk	Stl	Min	+/-

Shooting By Period Period FG FG% 3FG 3FG% FT FT% 1st Half 13-32 41% 5-14 36% 1-3 33% 2nd Half 11-33 33% 3-15 20% 2-2 100%

Last FG: 2nd-03:50 Largest lead: By 8 at Technical Fouls: None.

Game 24-65 36.9% 8-29 27.6% 3-5 60.0%

<u>Game Notes:</u>
Officials: **Mike Reed, Anthony Jordan, Eric Curry**Attendance: **7501** 

Start Time: **01:00 AM** Conference Game;

Score	1st	2nd	TOT
COLO	32	35	67
ASU	32	27	59

COLO led for 7:01. ASU led for 30:45. Game was tied for 0:0.
Times tied: 4 Lead Changes: 6

Points	COLO	ASU
In the Paint	24	22
Off Turns	12	15
2nd Chance	9	10
Fast Break	11	10
Bench	19	14
Per Poss	1.015 29/66	0.908 26/65

## **Official Box Score** Arizona St. vs California **Game Totals -- Final Statistics** February 12, 2023 at Haas Pavilion



## Arizona St. 70

No.	Player	S	Pts	FG	3FG	FT	OR	DR	TR	PF	Α	TO	Blk	Stl	Min	+/-
00	HORNE, DJ	G	12	5-17	2-6	0-0	2	3	5	2	0	3	0	0	35	11
04	CAMBRIDGE JR., DESMOND	G	24	6-15	4-13	8-8	3	0	3	0	3	1	1	2	37	10
10	COLLINS, FRANKIE	G	10	3-10	0-1	4-6	3	7	10	0	5	1	0	0	35	12
24	BRENNAN, DUKE	F	9	2-4	0-0	5-5	3	4	7	3	1	1	1	1	27	3
35	CAMBRIDGE, DEVAN	G	7	3-9	0-3	1-3	4	2	6	4	0	1	0	0	24	7
01	MUHAMMAD, LUTHER	G	0	0-0	0-0	0-0	0	0	0	0	0	0	0	0	3	-4
02	NUNEZ, AUSTIN	G	2	1-3	0-0	0-0	0	2	2	2	0	1	0	1	18	-3
05	NEAL, JAMIYA	F	0	0-1	0-1	0-0	1	2	3	3	0	2	0	0	10	-1
14	BOAKYE, ENOCH	С	2	1-2	0-0	0-0	0	0	0	1	0	1	0	0	2	2
15	OLMSTED, JOHN	F	0	0-0	0-0	0-0	0	1	1	0	0	0	0	0	5	-3
32	GAFFNEY, ALONZO	F	4	2-8	0-2	0-0	3	10	13	3	0	0	1	1	29	6
	TEAM						1	5	6	0		0				
	TOTALS		70	23-69	6-26	18-22	20	36	56	18	9	11	3	5	225	

Shooting By Period FG% Period FG 3FG 3FG% FT FT% 11-29 38% 4-14 29% 6-7 86% 1st Half 77% 2nd Half 7-34 21% 1-11 09% 10-13 5-6 83% 100% 2-2 100% 3rd Half 1-1 23-69 33.3% 6-26 23.1% 18-22 81.8%

Last FG: 3rd-00:35 Largest lead: By 8 at Technical Fouls: None.

## California 62

**Game** 

No.	Player	S	Pts	FG	3FG	FT	OR	DR	TR	PF	Α	TO	Blk	Stl	Min	+/-
01	BROWN, JOEL	G	4	1-4	0-0	2-4	1	3	4	2	7	3	0	1	42	-12
13	KUANY, KUANY	F	4	1-7	0-3	2-2	0	8	8	4	0	2	0	2	22	1
21	THIEMANN, LARS	С	4	2-6	0-0	0-0	3	3	6	4	1	1	1	0	14	-10
24	ALAJIKI, SAM	F	11	4-11	3-7	0-2	2	2	4	3	1	0	0	1	29	-3
33	CLAYTON, DEJUAN	G	11	3-12	3-8	2-4	0	2	2	1	3	2	0	1	38	-13
00	ROBERSON, MARSALIS	G	0	0-2	0-1	0-0	0	1	1	0	0	0	0	0	5	-1
02	BOWSER, MONTY	F	14	4-7	2-3	4-4	0	2	2	3	0	0	0	0	28	9
14	NEWELL, GRANT	F	14	6-12	2-5	0-0	1	4	5	2	0	0	0	1	32	5
22	OKAFOR, ND	F	0	0-1	0-0	0-1	0	4	4	1	1	1	2	0	15	-8
	TEAM						3	1	4	0		1				
	TOTALS		62	21-62	10-27	10-17	10	30	40	20	13	10	3	6	225	

Shooting By Period

Period	FG	FG%	3FG	3FG%	FT	FT%
1st Half	11-30	37%	4-13	31%	4-8	50%
2nd Half	8-22	36%	6-10	60%	5-8	63%
3rd Half	2-10	20%	0-4	00%	1-1	100%
_					_	

Last FG: 3rd-01:42 Largest lead: By 3 at Technical Fouls: None.

Game 21-62 33.9% 10-27 37.0% 10-17 58.8%

<u>Game Notes:</u>
Officials: **Mike Scyphers, Randy Heimerman, Rick** Batsell Attendance:

Start Time: 01:00 AM Conference Game;

Score	1st	2nd	3rd	TOT
ASU	32	25	13	70
Cal	30	27	5	62

ASU led for 36:53. Cal led for 1:55. Game was tied for 0:0. Times tied: 7 Lead Changes: 5

Points	ASU	Cal
In the Paint	26	18
Off Turns	9	13
2nd Chance	17	4
Fast Break	8	9
Bench	8	28
Per Poss	1.014 32/69	0.899 26/69

## **Official Box Score** Arizona St. vs Stanford Game Totals -- Final Statistics February 09, 2023 at Maples Pavilion - Stanford



## Arizona St. 69

No.	Player	S	Pts	FG	3FG	FT	OR	DR	TR	PF	Α	TO	Blk	Stl	Min	+/-
00	HORNE, DJ	G	18	6-15	4-10	2-2	2	4	6	0	0	1	0	2	30	-9
02	NUNEZ, AUSTIN	G	7	2-5	2-4	1-2	1	2	3	1	2	0	0	0	22	10
04	CAMBRIDGE JR., DESMOND	G	13	5-13	3-9	0-0	2	2	4	0	1	0	1	0	30	-4
10	COLLINS, FRANKIE	G	15	7-13	1-3	0-0	0	3	3	1	3	3	0	1	28	3
32	GAFFNEY, ALONZO	F	0	0-3	0-3	0-2	1	4	5	2	0	2	0	0	18	-11
01	MUHAMMAD, LUTHER	G	0	0-1	0-0	0-0	0	0	0	2	0	1	0	0	1	-2
05	NEAL, JAMIYA	F	4	2-6	0-3	0-0	0	3	3	0	0	0	0	0	12	14
14	BOAKYE, ENOCH	С	2	1-1	0-0	0-0	0	1	1	2	0	0	1	0	10	-4
24	BRENNAN, DUKE	F	0	0-0	0-0	0-0	1	0	1	4	0	0	2	1	18	19
35	CAMBRIDGE, DEVAN	G	10	4-8	0-1	2-4	6	4	10	3	0	2	4	1	30	4
	TEAM						1	2	3	0		1				
	TOTALS		69	27-65	10-33	5-10	14	25	39	15	6	10	8	5	200	

Shooting Ry Period

Game	27-65	41.5%	10-33	30.3%	5-10	50.0%
2nd Half	12-31	39%	7-18	39%	5-9	56%
1st Half	15-34	44%	3-15	20%	0-1	00%
Period Period	FG	FG%	3FG	3FG%	FT	FT%

Deadball Rebounds: 2,0 Last FG: 2nd-01:50 Biggest Run: 9-0 Largest lead: By 5 at 1st-01:06 Technical Fouls: None.

## Stanford 65

No.	Player	S	Pts	FG	3FG	FT	OR	DR	TR	PF	Α	TO	Blk	Stl	Min	+/-
05	O'CONNELL, MICHAEL	G	3	1-5	0-2	1-1	0	2	2	0	2	1	0	0	30	11
14	JONES, SPENCER	F	17	5-12	5-7	2-5	2	3	5	3	2	2	1	0	27	3
23	ANGEL, BRANDON	F	13	5-8	2-3	1-1	1	6	7	0	5	4	0	2	34	4
42	RAYNAUD, MAXIME	F	5	2-7	0-2	1-2	5	5	10	2	1	2	0	0	28	-7
55	INGRAM, HARRISON	F	12	4-12	2-4	2-4	5	3	8	1	5	3	0	0	32	0
01	SILVA, ISA	G	5	2-4	1-1	0-0	0	0	0	1	1	0	0	0	12	-11
10	MURRELL, MAX	F	5	2-6	1-3	0-0	0	2	2	2	0	1	0	1	19	-5
13	JONES, MICHAEL	G	5	2-8	1-7	0-0	1	4	5	2	1	1	0	0	20	-15
	TEAM						3	2	5	0		1				
	TOTALS		65	23-62	12-29	7-13	17	27	44	11	17	15	1	3 2	200	

Shooting By Period

Period	FG	FG%	3FG	3FG%	FT	FT%
1st Half	13-37	35%	6-15	40%	1-3	33%
2nd Half	10-25	40%	6-14	43%	6-10	60%

Deadball Rebounds: 3,0 Last FG: 2nd-06:08 Biggest Run: 14-0 Largest lead: By 13 at 2nd-16:25 Technical Fouls: None.

Game 23-62 37.1% 12-29 41.4% 7-13 53.8%

<u>Game Notes:</u>
Officials: **David Hall, Deron White, Jim Schipper** 

Attendance: 3923

Start Time: 10:11 PM ET End Time: 12:15 AM ET Game Duration: 2:04 Conference Game;

Score	1st	2nd	TOT
ASU	33	36	69
STA	33	32	65

ASU led for 4:53. STA led for 33:58. Game was tied for 1:10. Times tied: 1 Lead Changes: 5

Points	ASU	STA
In the Paint	24	20
Off Turns	17	12
2nd Chance	15	12
Fast Break	5	3
Bench	16	15
Per Poss	1.078 30/64	0.985 27/66

## **Official Box Score** Oregon vs Arizona St. Game Totals -- Final Statistics February 05, 2023 at Desert Financial Arena



**Oregon 75** 

No.	Player	S	Pts	FG	3FG	FT	OR	DR	TR	PF	Α	TO	Blk	Stl	Min	+/-
00	RICHARDSON, WILL	G	14	4-8	3-4	3-3	0	3	3	4	3	6	0	2	36	2
01	DANTE, N'FALY	С	18	7-11	0-0	4-4	2	3	5	3	0	2	1	1	27	1
03	BARTHELEMY, KEESHAWN	G	15	6-9	3-3	0-0	0	2	2	1	5	3	0	3	29	1
05	COUISNARD, JERMAINE	G	7	2-8	0-1	3-5	2	2	4	3	4	1	0	0	29	7
32	BITTLE, NATE	С	5	2-6	0-2	1-4	0	6	6	0	0	0	2	0	21	-1
04	RIGSBY, BRENNAN	G	0	0-0	0-0	0-0	0	0	0	0	0	0	0	0	2	3
10	WARE, KEL'EL	С	3	0-3	0-2	3-4	0	7	7	0	0	0	1	0	13	3
11	SOARES, RIVALDO	G	8	3-6	0-3	2-2	0	0	0	2	2	2	0	1	27	3
13	GUERRIER, QUINCY	F	5	1-2	1-1	2-4	1	2	3	0	0	2	0	1	16	8
	TEAM						2	5	7	0		1				
	TOTALS		75	25-53	7-16	18-26	7	30	37	13	14	17	4	8	200	

Shooting By Period **Period** FT% 3FG 3FG% FG FG% FT 1st Half 12-31 39% 2-8 25% 1-2 50% 59% 63% 17-24 71% 2nd Half 13-22 5-8 **Game** 25-53 47.2% 7-16 43.8% 18-26 69.2%

Last FG: 2nd-01:34 Largest lead: By 12 at Technical Fouls: #00 RICHARDSON,W @ 1st - 00:36;

## Arizona St. 70

No.	Player	S	Pts	FG	3FG	FT	OR	DR	TR	PF	Α	TO	Blk	Stl	Min	+/-
00	HORNE, DJ	G	18	7-17	2-7	2-2	0	4	4	2	3	2	0	3	36	0
04	CAMBRIDGE JR., DESMOND	G	6	2-8	2-6	0-0	0	4	4	1	3	3	0	1	31	6
10	COLLINS, FRANKIE	G	13	5-7	1-2	2-3	0	6	6	3	4	2	0	0	30	-1
22	WASHINGTON, WARREN	F	8	4-10	0-0	0-0	3	4	7	5	1	1	0	1	25	0
35	CAMBRIDGE, DEVAN	G	8	4-7	0-2	0-0	0	2	2	4	0	1	2	0	23	-2
01	MUHAMMAD, LUTHER	G	12	4-8	2-4	2-3	0	0	0	1	1	0	0	0	13	-5
02	NUNEZ, AUSTIN	G	0	0-0	0-0	0-0	1	0	1	1	0	1	0	1	11	-8
05	NEAL, JAMIYA	F	0	0-0	0-0	0-0	0	0	0	1	0	2	0	0	3	-3
14	BOAKYE, ENOCH	С	0	0-0	0-0	0-0	1	0	1	2	1	0	0	0	7	-7
24	BRENNAN, DUKE	F	0	0-0	0-0	0-0	0	1	1	1	0	0	0	0	2	-3
32	GAFFNEY, ALONZO	F	5	1-4	1-3	2-2	1	4	5	2	1	2	3	1	19	-2
	TEAM						0	0	0	1		0				
	TOTALS		70	27-61	8-24	8-10	6	25	31	24	14	14	5	7	200	

Game	27-61	44.3%	8-24	33.3%	8-10	80.0%
2nd Half	15-32	47%	4-14	29%	6-8	75%
1st Half	12-29	41%	4-10	40%	2-2	100%
Shooting By Per Period	iod <b>FG</b>	FG%	3FG	3FG%	FT	FT%

Last FG: 2nd-01:18 Largest lead: By 6 at Technical Fouls: #01 MUHAMMAD,L @ 1st - 07:48; #0 TEAM, @ 2nd - 11:31;

<u>Game Notes:</u>
Officials: **Mike Reed, Deldre Carr, D.G. Nelson**Attendance: **9815** 

Start Time: 03:00 AM Conference Game;

Score	1st	2nd	TOT
OREG	27	48	75
ΔSII	30	40	70

OREG led for 17:00. ASU led for 19:35.

Game was tied for 0:0.
Times tied: 4 Lead Lead Changes: 3

Points	OREG	ASU
In the Paint	32	26
Off Turns	22	21
2nd Chance	6	4
Fast Break	20	17
Bench	16	17
Per Poss	1.027 34/73	0.959

## Official Box Score Oregon St. vs Arizona St. Game Totals -- Final Statistics February 03, 2023 at Desert Financial Arena



Oregon St. 57

	TOTALS		57	20-49	8-24	9-14	7	23	30	21	10	16	1	5	199	
	TEAM						2	3	5	0		1				
24	IBEKWE, KC	C	9	3-4	0-0	3-5	4	3	7	1	0	2	1	0	12	-9
12	RATAJ, MICHAEL	F	2	1-4	0-1	0-0	0	1	1	4	0	2	0	1	16	-12
11	RYUNY, DZMITRY	F	0	0-0	0-0	0-0	1	3	4	2	0	0	0	1	11	2
01	WRIGHT, CHRISTIAN	G	6	1-2	1-2	3-4	0	2	2	1	2	1	0	1	23	-1
35	TAYLOR JR., GLENN	F	7	3-6	1-3	0-0	0	2	2	2	3	1	0	0	31	-10
34	ANDELA, RODRIGUE	F	0	0-2	0-0	0-0	0	4	4	3	0	3	0	0	15	-3
10	BILODEAU, TYLER	F	10	4-8	0-1	2-2	0	2	2	3	1	1	0	2	26	-1
04	AKANNO, DEXTER	G	9	3-6	2-5	1-3	0	2	2	4	1	3	0	0	29	-14
00	POPE, JORDAN	G	14	5-17	4-12	0-0	0	1	1	1	3	2	0	0	36	-7
No.	Player	S	Pts	FG	3FG	FT	OR	DR	TR	PF	Α	TO	Blk	Stl	Min	+/-

Game	20-49	40.8%	8-24	33.3%	9-14	64.3%
2nd Half	8-26	31%	2-11	18%	4-7	57%
1st Half	12-23	52%	6-13	46%	5-7	71%
Shooting By Period	iod <b>FG</b>	FG%	3FG	3FG%	FT	FT%

Last FG: 2nd-04:43 Largest lead: By 6 at Technical Fouls: #00 POPE,J @ 1st - 10:08;

Arizona St. 68

	TOTALS		68	22-47	7-18	17-26	9	23	32	16	18	12	2	5	199	
	TEAM						1	1	2	0		0				
32	GAFFNEY, ALONZO	F	4	2-2	0-0	0-0	0	3	3	2	0	1	2	0	14	9
24	BRENNAN, DUKE	F	3	1-2	0-0	1-2	1	1	2	3	0	0	0	0	6	-1
05	NEAL, JAMIYA	F	3	1-4	1-2	0-0	1	4	5	0	2	1	0	0	11	5
02	NUNEZ, AUSTIN	G	0	0-0	0-0	0-1	0	1	1	2	2	1	0	0	12	6
01	MUHAMMAD, LUTHER	G	0	0-0	0-0	0-0	0	0	0	0	0	1	0	0	2	-1
35	CAMBRIDGE, DEVAN	G	14	5-7	0-1	4-6	4	2	6	2	2	4	0	2	31	8
22	WASHINGTON, WARREN	F	8	4-8	0-0	0-1	0	4	4	2	2	2	0	0	28	4
10	COLLINS, FRANKIE	G	13	3-6	2-4	5-8	0	2	2	2	4	1	0	1	30	11
04	CAMBRIDGE JR., DESMOND	G	18	4-8	3-5	7-8	2	3	5	2	4	0	0	2	34	10
00	HORNE, DJ	G	5	2-10	1-6	0-0	0	2	2	1	2	1	0	0	31	4
No.	Player	S	Pts	FG	3FG	FT	OR	DR	TR	PF	Α	TO	Blk	Stl	Min	+/-

Shooting By Per	riod					
Period	FG	FG%	3FG	3FG%	FT	FT%
1st Half	11-26	42%	3-11	27%	6-10	60%
2nd Half	11-21	52%	4-7	57%	11-16	69%

Last FG: 2nd-00:49 Largest lead: By 11 at Technical Fouls: None.

Game 22-47 46.8% 7-18 38.9% 17-26 65.4%

<u>Game Notes:</u>
Officials: **Eric Curry, Kevin Brill, Nate Harris**Attendance: **8032** 

Start Time: **01:00 AM** Conference Game;

Score	1st	2nd	TOT
OSU	35	22	57
ASU	31	37	68

OSU led for 6:01. ASU led for 29:36. Game was tied for 0:0.
Times tied: 5 Lead Changes: 6

Points	OSU	ASU
In the Paint	18	28
Off Turns	6	17
2nd Chance	3	11
Fast Break	3	17
Bench	17	10
Per Poss	0.891 25/64	1.133

# Official Box Score Arizona St. vs Washington St. Game Totals -- Final Statistics January 28, 2023 at Beasley Coliseum - Pullman, Wash.



### Arizona St. 58

No.	Player	S	Pts	FG	3FG	FT	OR	DR	TR	PF	Α	TO	Blk	Stl	Min	+/-
04	CAMBRIDGE JR., DESMOND	G	15	5-12	2-4	3-3	1	2	3	1	1	1	0	1	32	-12
10	COLLINS, FRANKIE	G	16	5-13	0-2	6-8	2	4	6	3	1	1	1	3	32	-15
22	WASHINGTON, WARREN	F	12	4-9	0-0	4-6	1	5	6	2	1	5	3	0	33	-20
32	GAFFNEY, ALONZO	F	0	0-2	0-2	0-0	0	1	1	3	1	0	0	0	15	-5
35	CAMBRIDGE, DEVAN	G	8	3-9	2-3	0-0	0	5	5	3	0	0	0	1	28	-14
01	MUHAMMAD, LUTHER	G	0	0-1	0-0	0-0	0	1	1	1	0	1	0	0	6	-5
02	NUNEZ, AUSTIN	G	5	1-4	1-2	2-2	0	3	3	4	1	1	0	1	30	-7
05	NEAL, JAMIYA	F	0	0-4	0-2	0-0	0	3	3	0	3	0	0	0	20	-11
24	BRENNAN, DUKE	F	2	1-2	0-0	0-0	1	2	3	2	1	2	1	0	4	4
	TEAM						2	0	2	0		1				
	TOTALS		58	19-56	5-15	15-19	7	26	33	19	9	12	5	6	200	

Shooting By Period FT% Period FG FG% 3FG 3FG% FT 10-28 36% 43% 1-2 50% 1st Half 3-7 2nd Half 9-28 32% 2-8 25% 14-17 82% **Game** 19-56 33.9% 5-15 33.3% 15-19 78.9%

Deadball Rebounds: 3,0 Last FG: 2nd-01:40 Biggest Run: 5-0 Largest lead: By 4 at 1st-16:35 Technical Fouls: None.

## Washington St. 75

No.	Player	S	Pts	FG	3FG	FT	OR	DR	TR	PF	Α	TO	Blk	Stl	Min	+/-
05	BAMBA, TJ	G	8	2-11	1-7	3-3	0	3	3	2	0	1	0	1	27	13
11	RODMAN, DJ	F	3	1-7	0-2	1-1	3	3	6	0	2	0	0	0	24	2
23	JAKIMOVSKI, ANDREJ	F	22	7-14	5-10	3-4	4	3	7	3	3	0	0	0	31	22
24	POWELL, JUSTIN	G	20	7-14	6-11	0-0	0	3	3	2	0	1	1	0	34	5
35	GUEYE, MOUHAMED	F	11	3-11	1-2	4-6	7	8	15	1	3	4	1	1	36	14
03	MULLINS, JABE	G	3	1-2	1-2	0-0	0	3	3	1	1	1	0	0	14	11
15	DIONGUE, ADRAME	С	0	0-0	0-0	0-0	0	0	0	1	0	1	2	1	4	3
22	DARLING, DYLAN	G	0	0-0	0-0	0-0	0	1	1	3	0	1	0	0	7	6
31	HOUINSOU, KYMANY	G	8	3-6	0-0	2-4	1	3	4	2	2	3	1	1	22	9
	TEAM						1	4	5	0		0				
	TOTALS		75	24-65	14-34	13-18	16	31	47	15	11	12	5	4	200	

Shooting By Pe	eriod					
Period	FG	FG%	3FG	3FG%	FT	FT%
1st Half	13-34	38%	8-20	40%	2-3	67%
2nd Half	11-31	35%	6-14	43%	11-15	73%

24-65 36.9% 14-34 41.2% 13-18 72.2%

Deadball Rebounds: 4,0 Last FG: 2nd-00:05 Biggest Run: 9-0 Largest lead: By 17 at 2nd-00:05 Technical Fouls: None.

Game Notes: Officials: Michael Irving, Mike Scyphers, Jim

Schipper Attendance: 4120

Game

Start Time: **08:05 PM ET** End Time: **10:03 PM ET** Game Duration: **1:57** Conference Game;

	Score	1st	2nd	TOT
	ASU	24	34	58
•	WSU	36	39	75

ASU led for 7:08. WSU led for 30:19. Game was tied for 2:33.
Times tied: 0 Lead Changes: 3

Points	ASU	WSU	
In the Paint	20	18	
Off Turns	5	8	
2nd Chance	0	10	
Fast Break	2	4	
Bench	7	11	
Per Poss	0.841 26/69	1.119 31/67	

ACII WEII

## Official Box Score Arizona St. vs Washington Game Totals -- Final Statistics January 26, 2023 at Alaska Airlines Arena - Seattle



## Arizona St. 66

No.	Player	S	Pts	FG	3FG	FT	OR	DR	TR	PF	Α	TO	Blk	Stl	Min	+/-
00	HORNE, DJ	G	3	1-7	1-4	0-0	0	0	0	2	1	4	0	1	15	-16
04	CAMBRIDGE JR., DESMOND	G	26	10-24	4-13	2-2	1	5	6	3	3	4	0	2	42	-1
10	COLLINS, FRANKIE	G	15	5-10	3-6	2-2	2	4	6	4	6	3	1	4	34	12
22	WASHINGTON, WARREN	F	2	1-6	0-0	0-2	0	8	8	2	2	0	2	1	38	-4
35	CAMBRIDGE, DEVAN	G	8	2-9	0-2	4-4	0	7	7	4	0	1	1	1	38	-1
01	MUHAMMAD, LUTHER	G	2	1-4	0-2	0-0	0	2	2	2	0	1	0	1	9	-7
02	NUNEZ, AUSTIN	G	8	2-8	1-3	3-3	0	2	2	3	2	2	0	2	24	-7
05	NEAL, JAMIYA	F	0	0-1	0-1	0-0	0	2	2	1	1	0	0	0	10	9
14	BOAKYE, ENOCH	С	0	0-0	0-0	0-0	2	0	2	0	0	1	0	0	3	-5
24	BRENNAN, DUKE	F	0	0-1	0-0	0-0	1	1	2	2	0	0	0	0	5	6
32	GAFFNEY, ALONZO	F	2	1-5	0-1	0-0	0	0	0	1	1	0	0	0	7	-1
	TEAM						4	1	5	0		0				
	TOTALS		66	23-75	9-32	11-13	10	32	42	24	16	16	4	12	225	

Shooting By Period FG 3FG% FT% Period FG% 3FG FT 1st Half 6-32 19% 2-12 17% 6-6 100% 2nd Half 13-32 41% 5-15 33% 3-3 100% 3rd Half 4-11 36% 2-5 40% 2-4 50% 30.7% 9-32 Game 23-75 28.1% 11-13 84.6%

Deadball Rebounds: 1,2 Last FG: 3rd-00:18 Biggest Run: 12-0 Largest lead: By 12 at 1st-14:41 Technical Fouls: None.

**Washington 69** 

13	WILSON, LANGSTON TEAM	Г	0	0-0	0-0	0-0	0 1	0 2	0 3	0	0	0	0	0	5	/
05	BEY, JAMAL	G	1	0-1	0-0	1-2	0	2	2	1	0	0	0	0	4	2
04	FULLER II, PJ	G	2	0-1	0-0	2-2	0	0	0	0	0	0	0	0	9	-8
00	JOHNSON, KOREN	G	5	1-2	0-0	3-4	0	2	2	2	0	3	0	0	9	-4
34	MEAH, BRAXTON	С	0	0-0	0-0	0-0	2	9	11	3	0	4	0	2	42	-5
24	WILLIAMS, NOAH	G	18	6-16	1-4	5-8	1	7	8	3	3	3	1	2	35	1
23	MENIFIELD, KEYON	G	10	4-6	0-1	2-4	1	5	6	1	5	5	0	3	39	18
22	BAJEMA, COLE	G	11	3-7	3-7	2-3	1	8	9	1	1	2	0	1	41	3
01	BROOKS JR., KEION	F	22	8-23	3-8	3-5	1	6	7	3	1	5	3	0	42	1
No.	Player	S	Pts	FG	3FG	FT	OR	DR	TR	PF	Α	TO	Blk	Stl	Min	+/-

Shooting By Period

Period	FG	FG%	3FG	3FG%	FT	FT%
1st Half	12-29	41%	5-11	45%	3-6	50%
2nd Half	7-23	30%	1-8	13%	7-10	70%
3rd Half	3-4	75%	1-1	100%	8-12	67%
Game	22-56	39.3%	7-20	35.0%	18-28	64.3%

Deadball Rebounds: 3,2 Last FG: 3rd-01:50 Biggest Run: 12-0

Largest lead: By 14 at 1st-00:30 Technical Fouls: None.

Game Notes:
Officials: Michael Greenstein, Doug Shows, D.G.
Nelson

Start Time: **11:00 PM ET** Conference Game;

Score	1st	2nd	3rd	TOT
ASU	20	34	12	66
UW	32	22	15	69

ASU led for 12:44. UW led for 27:58. Game was tied for 4:19. Times tied: 2 Lead Changes: 1

Points	ASU	UW
In the Paint	18	22
Off Turns	20	11
2nd Chance	3	2
Fast Break	8	4
Bench	12	8
Per Poss	0.759 28/87	0.852 32/81

## **Official Box Score** Southern California vs Arizona St. **Game Totals -- Final Statistics** January 22, 2023 at Desert Financial Arena



## **Southern California 77**

No.	Player	S	Pts	FG	3FG	FT	OR	DR	TR	PF	Α	TO	Blk	Stl	Min	+/-
00	JOHNSON, KOBE	G	8	2-5	0-1	4-4	2	4	6	1	2	1	0	0	32	
05	ELLIS, BOOGIE	G	18	7-16	4-10	0-0	0	6	6	2	4	1	0	3	35	
13	PETERSON, DREW	G	19	7-11	3-6	2-2	1	7	8	1	4	6	2	3	38	
22	WHITE, TRE	G	12	5-10	0-0	2-2	2	5	7	5	1	3	0	0	32	
24	MORGAN, JOSHUA	F	4	1-2	0-0	2-2	1	1	2	4	0	1	1	1	25	
02	DIXON-WATERS, REESE	G	2	0-2	0-0	2-2	0	0	0	3	2	4	0	1	14	
03	IWUCHUKWU, VINCENT	F	12	5-8	0-0	2-2	3	2	5	2	0	2	1	0	14	
04	SELLERS, OZIYAH	G	2	1-3	0-1	0-0	0	0	0	0	1	0	0	0	9	
30	HORNERY, HARRISON	F	0	0-0	0-0	0-0	0	0	0	0	0	0	0	0	0	
	TEAM						4	1	5	0		0				
	TOTALS		77	28-57	7-18	14-14	13	26	39	18	14	18	4	8	199	

Shooting By Period 3FG% FT% FG FG% 3FG Period FT 1st Half 14-31 45% 3-12 25% 12-12 100% 2nd Half 54% 4-6 67% 2-2 100% 14-26

Last FG: 2nd-04:51 Largest lead: By 24 at Technical Fouls: None.

49.1% 7-18 28-57 38.9% 14-14 100.0% Game

## Arizona St. 69

No.	Player	S	Pts	FG	3FG	FT	OR	DR	TR	PF	Α	TO	Blk	Stl	Min	+/-
00	HORNE, DJ	G	0	0-5	0-1	0-0	0	0	0	2	1	2	0	0	17	
04	CAMBRIDGE JR., DESMOND	G	17	6-16	3-11	2-2	3	1	4	0	3	1	0	4	31	
10	COLLINS, FRANKIE	G	6	3-6	0-2	0-2	0	1	1	1	3	0	0	1	28	
22	WASHINGTON, WARREN	F	21	7-12	0-0	7-9	5	3	8	1	2	3	2	2	34	
35	CAMBRIDGE, DEVAN	G	7	3-6	0-0	1-2	4	1	5	5	1	0	1	0	17	
01	MUHAMMAD, LUTHER	G	2	1-6	0-1	0-0	0	2	2	0	0	0	0	1	7	
02	NUNEZ, AUSTIN	G	8	2-4	2-3	2-2	0	0	0	2	1	1	0	1	22	
05	NEAL, JAMIYA	F	4	1-4	0-2	2-2	0	5	5	4	3	2	1	0	22	
24	BRENNAN, DUKE	F	2	1-1	0-0	0-0	1	0	1	1	0	1	0	0	6	
32	GAFFNEY, ALONZO	F	2	1-5	0-2	0-0	0	1	1	0	0	1	0	0	15	
	TEAM						4	2	6	0		0				
	TOTALS		69	25-65	5-22	14-19	17	16	33	16	14	11	4	9	199	

Shooting By Period

Period	FG	FG%	3FG	3FG%	FT	FT%
1st Half	14-34	41%	2-9	22%	3-4	75%
2nd Half	11-31	35%	3-13	23%	11-15	73%

Last FG: 2nd-01:17 Largest lead: By 2 at Technical Fouls: None.

**Points** 

25-65 38.5% 5-22 22.7% 14-19 73.7% Game

<u>Game Notes:</u>
Officials: **Deldre Carr, Lewis Garrison, Mike** 

Littlewood Attendance: 10505 Start Time: 03:00 AM

Conference Game;

Score	1st	2nd	TOT
USC	43	34	77
ASU	33	36	69

USC led for 37:59. ASU led for 0:44. Game was tied for 0:0. Times tied: 1 Lead Changes: 1

In the Paint	38	34
Off Turns	20	25
2nd Chance	17	16
Fast Break	6	13
Bench	16	18
Per Poss	1.132 35/68	1.030 32/67

USC

ASU

## **Official Box Score UCLA vs Arizona St. Game Totals -- Final Statistics** January 20, 2023 at Desert Financial Arena



## **UCLA 74**

No.	Player	S	Pts	FG	3FG	FT	OR	DR	TR	PF	Α	TO	Blk	Stl	Min	+/-
00	CLARK, JAYLEN	G	10	3-9	0-2	4-5	2	6	8	1	1	2	2	3	39	12
03	BONA, ADEM	F	5	2-4	0-0	1-2	2	1	3	3	0	5	2	0	27	20
10	CAMPBELL, TYGER	G	22	7-11	0-1	8-9	2	1	3	1	1	2	0	1	34	6
24	JAQUEZ JR., JAIME	G	9	4-12	1-3	0-2	2	4	6	3	5	1	0	2	28	17
34	SINGLETON, DAVID	G	21	7-10	4-6	3-3	2	2	4	1	1	0	0	1	38	12
01	CANKA, ABRAMO	G	0	0-0	0-0	0-0	0	0	0	0	0	0	0	0	2	-3
02	ANDREWS, DYLAN	G	7	3-4	1-1	0-0	0	2	2	3	1	1	0	1	12	6
04	MCCLENDON, WILL	G	0	0-1	0-1	0-0	0	0	0	0	0	0	0	0	7	-2
12	ETIENNE, MAC	С	0	0-0	0-0	0-0	0	0	0	1	0	0	0	0	0	0
14	NWUBA, KENNETH	F	0	0-1	0-0	0-0	0	1	1	2	0	0	0	0	13	-8
	TEAM						1	2	3	0		2				
	TOTALS		74	26-52	6-14	16-21	11	19	30	15	9	13	4	8	200	

Shooting By Period FT% FG% **Period** FG 3FG 3FG% FT 9-10 9-24 38% 3-7 43% 90% 1st Half 2nd Half 17-28 61% 3-7 43% 7-11 64% Game 50.0% 6-14 76.2% 26-52 42.9% 16-21

Last FG: 2nd-00:02

Largest lead: By 12 at Technical Fouls: #02 ANDREWS,D @ 1st - 04:31;

## Arizona St. 62

	TOTALS		62	22-49	9-22	9-12	9	16	25	15	12	18	6	5	200	
	TEAM						4	0	4	0		1				
32	GAFFNEY, ALONZO	F	0	0-1	0-1	0-2	0	1	1	0	0	0	0	0	9	-9
24	BRENNAN, DUKE	F	0	0-1	0-0	0-0	0	0	0	2	0	0	0	0	3	-4
14	BOAKYE, ENOCH	С	2	1-1	0-0	0-0	0	0	0	0	1	0	1	0	4	3
05	NEAL, JAMIYA	F	0	0-1	0-0	0-0	0	1	1	2	0	1	0	0	5	-8
02	NUNEZ, AUSTIN	G	10	4-6	2-4	0-0	0	0	0	1	1	2	0	2	13	-2
01	MUHAMMAD, LUTHER	G	0	0-0	0-0	0-0	0	0	0	0	0	0	0	0	8	-6
35	CAMBRIDGE, DEVAN	G	6	3-9	0-4	0-0	3	1	4	1	1	4	2	0	31	-4
22	WASHINGTON, WARREN	F	9	2-4	0-0	5-6	1	6	7	2	2	1	3	0	33	-10
10	COLLINS, FRANKIE	G	6	2-3	2-2	0-0	0	3	3	2	3	4	0	0	30	-13
04	CAMBRIDGE JR., DESMOND	G	15	6-14	3-7	0-0	0	3	3	2	1	3	0	1	30	-2
00	HORNE, DJ	G	14	4-9	2-4	4-4	1	1	2	3	3	2	0	2	34	-5
No.	Player	S	Pts	FG	3FG	FT	OR	DR	TR	PF	Α	TO	Blk	Stl	Min	+/-

Shooting By Period FT% FG% 3FG 3FG% Period FG FT 7-10 11-24 46% 6-12 50% 70% 1st Half 44% 2nd Half 11-25 3-10 30% 2-2 100%

Last FG: 2nd-03:36 Largest lead: By 6 at Technical Fouls: #35 CAMBRIDGE,D @ 2nd - 10:32;

44.9% 9-22 40.9% 9-12 75.0% 22-49 Game

<u>Game Notes:</u>
Officials: **Keith Kimble, Mike Reed, Nate Harris** 

Start Time: 03:30 AM Conference Game;

Score	1st	2nd	TOT
UCLA	30	44	74
ASU	35	27	62

UCLA led for 15:17. ASU led for 17:30. Game was tied for 0:0.

Times tied: 8 Lead Changes: 14

Points	UCLA	ASU
In the Paint	20	20
Off Turns	24	9
2nd Chance	12	7
Fast Break	9	10
Bench	7	12
Per Poss	1.194 34/62	0.984 27/63

## **Official Box Score** Arizona St. vs Oregon St. Game Totals -- Final Statistics January 14, 2023 at Gill Coliseum - Corvallis



## Arizona St. 74

	TOTALS		74	24-49	8-18	18-27	9	20	29	19	8	13	9	9	200	
	TEAM						1	2	3	0		0				
32	GAFFNEY, ALONZO	F	4	1-1	0-0	2-2	0	0	0	2	0	1	0	0	13	1
24	BRENNAN, DUKE	F	0	0-0	0-0	0-0	0	1	1	1	0	1	3	0	10	0
05	NEAL, JAMIYA	F	6	2-3	2-3	0-0	0	3	3	2	1	1	0	1	12	1
02	NUNEZ, AUSTIN	G	7	1-3	0-1	5-5	0	0	0	0	0	1	1	2	15	5
01	MUHAMMAD, LUTHER	G	0	0-1	0-1	0-0	0	0	0	1	0	0	0	0	7	3
35	CAMBRIDGE, DEVAN	G	13	5-8	1-2	2-4	5	3	8	2	0	3	1	1	29	9
22	WASHINGTON, WARREN	F	2	1-5	0-0	0-0	1	6	7	5	0	3	1	1	27	0
10	COLLINS, FRANKIE	G	12	4-7	0-1	4-8	1	3	4	3	2	0	1	2	25	1
04	CAMBRIDGE JR., DESMOND	G	21	8-14	4-7	1-4	0	1	1	1	1	2	2	1	32	4
00	HORNE, DJ	G	9	2-7	1-3	4-4	1	1	2	2	4	1	0	1	29	1
No.	Player	S	Pts	FG	3FG	FT	OR	DR	TR	PF	Α	TO	Blk	Stl	Min	+/-

Shooting By Period

Game	24-49	49.0%	8-18	44.4%	18-27	66.7%
2nd Half	12-23	52%	2-6	33%	9-12	75%
1st Half	12-26	46%	6-12	50%	9-15	60%
Period Period	FG	FG%	3FG	3FG%	FT	FT%

Deadball Rebounds: 7,1 Last FG: 2nd-02:59 Biggest Run: 7-0

Largest lead: By 9 at 2nd-02:59
Technical Fouls: #05 NEAL,J (Admin Technical) @ 2nd

- 11:12;

## Oregon St. 69

	TOTALS		69	24-56	10-24	11-14	13	18	31	21	12	16	0	7	200	
	TEAM						3	4	7	0		1				
34	ANDELA, RODRIGUE	F	4	2-3	0-0	0-0	0	1	1	1	0	0	0	0	7	-1
11	RYUNY, DZMITRY	F	2	1-2	0-1	0-0	2	2	4	1	0	0	0	2	15	1
04	AKANNO, DEXTER	G	5	1-5	1-4	2-2	0	0	0	3	3	3	0	1	22	-3
02	KRASS, NICK	G	4	1-2	1-1	1-1	0	0	0	1	2	2	0	0	11	-2
35	TAYLOR JR., GLENN	F	13	4-7	1-3	4-4	0	2	2	2	1	6	0	1	32	-3
14	STEVENS, JAYDEN	F	6	2-5	2-4	0-0	1	2	3	0	0	0	0	0	24	-7
12	RATAJ, MICHAEL	F	17	6-9	2-2	3-5	2	2	4	3	3	2	0	2	33	-6
10	BILODEAU, TYLER	F	9	3-10	2-4	1-2	3	2	5	5	1	0	0	0	26	-3
00	POPE, JORDAN	G	9	4-13	1-5	0-0	2	3	5	5	2	2	0	1	30	-1
No.	Player	S	Pts	FG	3FG	FT	OR	DR	TR	PF	Α	TO	Blk	Stl	Min	+/-

Shooting By Period

Period	FG	FG%	3FG	3FG%	FT	FT%
1st Half	16-29	55%	7-11	64%	3-4	75%
2nd Half	8-27	30%	3-13	23%	8-10	80%

Deadball Rebounds: 1,0 Last FG: 2nd-01:44 Biggest Run: 11-0

Largest lead: By 16 at 1st-05:07 Technical Fouls: None.

24-56 42.9% 10-24 41.7% 11-14 78.6% Game

Game Notes:

Officials: David Hall, Jim Schipper, Scott Brown

Attendance: 3789

Start Time: 04:02 PM ET End Time: 06:07 PM ET Game Duration: 2:05 Conference Game;

Score	1st	2nd	TOT
ASU	39	35	74
OSLI	42	27	60

ASU led for 12:05. Game was tied for	OSU led for 24:13.
Times tied: 2	Lead Changes: 1

Points	ASU	OSU
In the Paint	28	22
Off Turns	25	12
2nd Chance	6	9
Fast Break	17	5
Bench	17	15
Per Poss	1.175 34/63	1.062 29/65

## Official Box Score Arizona St. vs Oregon Game Totals -- Final Statistics

## Game Totals -- Final Statistics January 12, 2023 at Matthew Knight Arena - Eugene



## Arizona St. 90

No.	Player	S	Pts	FG	3FG	FT	OR	DR	TR	PF	Α	TO	Blk	Stl	Min	+/-
00	HORNE, DJ	G	15	5-11	5-9	0-0	0	0	0	1	1	2	0	1	29	15
04	CAMBRIDGE JR., DESMOND	G	21	8-16	3-8	2-2	1	2	3	2	3	3	1	3	28	17
10	COLLINS, FRANKIE	G	9	3-8	1-3	2-2	1	5	6	1	8	0	0	1	27	14
22	WASHINGTON, WARREN	F	10	3-3	0-0	4-5	2	6	8	3	2	0	2	0	27	26
35	CAMBRIDGE, DEVAN	G	14	6-9	1-2	1-2	2	3	5	2	1	1	0	1	27	18
01	MUHAMMAD, LUTHER	G	8	3-6	2-4	0-0	0	1	1	0	0	0	0	0	11	2
02	NUNEZ, AUSTIN	G	9	4-5	1-1	0-0	0	1	1	1	0	1	0	1	12	3
05	NEAL, JAMIYA	F	1	0-2	0-1	1-2	1	1	2	0	3	1	0	0	12	0
14	BOAKYE, ENOCH	С	0	0-0	0-0	0-0	0	0	0	0	0	0	0	0	1	-4
24	BRENNAN, DUKE	F	3	1-2	0-0	1-1	2	2	4	4	0	0	1	0	10	-8
32	GAFFNEY, ALONZO	F	0	0-1	0-1	0-0	0	3	3	2	2	1	0	0	14	2
	TEAM						2	2	4	0		0				
	TOTALS		90	33-63	13-29	11-14	11	26	37	16	20	9	4	7	198	

Shooting By Period FG 3FG% Period FG% 3FG FT FT% 8-17 1st Half 19-34 56% 47% 0-0 0% 2nd Half 14-29 48% 5-12 42% 11-14 79% Game 33-63 52.4% 13-29 44.8% 11-14 78.6%

Deadball Rebounds: 1,1 Last FG: 2nd-01:14 Biggest Run: 10-0 Largest lead: By 29 at 2nd-10:50 Technical Fouls: None.

**Oregon 73** 

No.	Player	S	Pts	FG	3FG	FT	OR	DR	TR	PF	Α	TO	Blk	Stl	Min	+/-
00	RICHARDSON, WILL	G	16	5-13	4-8	2-3	1	2	3	2	3	1	0	4	33	-24
01	DANTE, N'FALY	С	14	6-10	0-0	2-2	2	6	8	2	0	4	1	0	25	-19
04	RIGSBY, BRENNAN	G	8	2-5	2-4	2-2	0	2	2	0	1	0	1	1	23	-7
11	SOARES, RIVALDO	G	5	2-6	1-4	0-0	0	2	2	2	3	1	0	0	26	-15
13	GUERRIER, QUINCY	F	4	2-6	0-3	0-0	1	0	1	2	1	1	0	1	21	-27
02	WILLIAMS, TYRONE	G	0	0-0	0-0	0-0	0	0	0	0	0	0	0	0	1	3
03	BARTHELEMY, KEESHAWN	G	7	2-4	0-1	3-3	0	0	0	2	0	1	0	0	12	-8
05	COUISNARD, JERMAINE	G	9	4-8	1-2	0-0	1	3	4	2	1	1	0	0	21	-5
10	WARE, KEL'EL	С	4	1-5	0-1	2-2	1	2	3	1	0	0	1	0	15	2
15	WUR, LOK	F	0	0-1	0-0	0-0	0	0	0	0	1	0	0	0	8	10
32	BITTLE, NATE	С	6	1-1	0-0	4-5	1	3	4	2	2	1	2	1	14	5
	TEAM						1	1	2	0		0				
	TOTALS		73	25-59	8-23	15-17	8	21	29	15	12	10	5	7	198	

Game	25-59	42.4%	8-23	34.8%	15-17	88.2%
2nd Half	14-30	47%	4-10	40%	12-13	92%
1st Half	11-29	38%	4-13	31%	3-4	75%
Shooting By Period <b>Period</b>	FG	FG%	3FG	3FG%	FT	FT%

Deadball Rebounds: 1,0 Last FG: 2nd-00:20 Biggest Run: 11-0 Largest lead: By 1 at 1st-17:59 Technical Fouls: None.

<u>Game Notes:</u>
Officials: **David Hall, Jim Schipper, Daryl Gelinas**Attendance: **5955** 

Start Time: **09:01 PM ET** End Time: **10:49 PM ET** Game Duration: **1:48** Conference Game;

Score	1st	2nd	TOT
ASU	46	44	90
ORE	29	44	73

ASU led for 37:36. ORE led for 1:19. Game was tied for 0:45.
Times tied: 1 Lead Changes: 2

Points	ASU	ORE
In the Paint	36	32
Off Turns	14	15
2nd Chance	8	10
Fast Break	8	10
Bench	21	26
Per Poss	1.364 38/66	1.090 32/67

# Official Box Score Washington vs Arizona St. Game Totals -- Final Statistics January 08, 2023 at Desert Financial Arena



**Washington 65** 

01	BROOKS JR., KEION	F	15	6-14	0-3	3-3	3	8	11	5	n	4	- 1	0	35	-14
01			13	0 1 1	0 5	5 5		U		,	U	٠.	-	U	55	Δ.
22	BAJEMA, COLE	G	5	1-8	1-5	2-2	0	2	2	2	1	1	0	0	29	-8
23	MENIFIELD, KEYON	G	10	5-15	0-3	0-0	1	4	5	2	8	2	0	1	38	-6
24	WILLIAMS, NOAH	G	15	5-12	3-6	2-5	1	7	8	3	2	1	0	1	27	1
34	MEAH, BRAXTON	С	3	1-2	0-0	1-1	1	3	4	4	0	0	2	0	14	-6
04	FULLER II, PJ	G	1	0-2	0-1	1-2	0	1	1	1	2	3	0	2	11	0
05	BEY, JAMAL	G	12	4-9	3-6	1-1	2	1	3	1	1	1	0	0	28	-9
12	GRANT, JACKSON	F	0	0-3	0-1	0-0	1	3	4	0	0	0	2	0	11	-8
13	WILSON, LANGSTON	F	4	2-2	0-0	0-0	1	1	2	1	0	0	0	1	6	10
	TEAM						3	1	4	0		1				
	TOTALS		65	24-67	7-25	10-14	13	31	44	19	14	13	5	5	199	

Shooting By Period Period FG FG% 3FG 3FG% FT FT% 10-31 32% 3-10 30% 3-6 50% 1st Half 2nd Half 14-36 39% 27% 7-8 88% 4-15 35.8% 7-25 Game 24-67 28.0% 10-14

Last FG: 2nd-00:09 Largest lead: By 6 at Technical Fouls: None.

## Arizona St. 73

	TOTALS		73	29-71	9-28	6-10	15	33	48	15	23	11	8	4	199	
	TEAM						3	5	8	0		1				
32	GAFFNEY, ALONZO	F	0	0-4	0-0	0-0	1	0	1	0	1	1	0	1	13	-1
24	BRENNAN, DUKE	F	2	1-2	0-0	0-0	3	0	3	0	0	0	0	0	7	0
20	RONZONE, CADE	G	0	0-0	0-0	0-0	0	0	0	1	0	0	0	0	0	-4
15	OLMSTED, JOHN	F	0	0-0	0-0	0-0	0	0	0	0	0	0	0	0	0	-4
14	BOAKYE, ENOCH	С	0	0-1	0-0	0-1	0	1	1	0	0	0	1	0	0	-4
12	BURNO, MICAH	G	0	0-0	0-0	0-0	0	0	0	0	0	1	0	0	1	-4
11	HURLEY, BOBBY	G	0	0-0	0-0	0-0	0	0	0	0	0	0	0	0	1	-4
05	NEAL, JAMIYA	F	14	6-8	2-4	0-0	1	11	12	2	3	3	0	0	25	10
02	NUNEZ, AUSTIN	G	2	1-4	0-2	0-0	0	0	0	0	0	1	0	0	10	2
01	MUHAMMAD, LUTHER	G	2	1-5	0-3	0-0	1	1	2	0	3	0	0	1	14	6
35	CAMBRIDGE, DEVAN	G	18	9-14	0-2	0-2	1	3	4	2	3	1	2	2	27	16
22	WASHINGTON, WARREN	F	7	3-6	0-0	1-1	3	9	12	3	3	0	3	0	32	12
10	COLLINS, FRANKIE	G	10	2-6	1-2	5-6	1	0	1	2	2	1	0	0	19	9
04	CAMBRIDGE JR., DESMOND	G	6	2-9	2-6	0-0	1	2	3	3	7	0	2	0	25	6
00	HORNE, DJ	G	12	4-12	4-9	0-0	0	1	1	2	1	2	0	0	25	0
No.	Player	S	Pts	FG	3FG	FT	OR	DR	TR	PF	Α	TO	Blk	Stl	Min	+/-

Shooting By Period Period FG FG% 3FG 3FG% FT FT% 28% 24% 4-5 80% 10-36 4-17 1st Half 2nd Half 19-35 54% 5-11 45% 2-5 40%

Last FG: 2nd-01:37 Largest lead: By 20 at Technical Fouls: None.

Game 29-71 40.8% 9-28 32.1% 6-10 60.0%

<u>Game Notes:</u>
Officials: **Mike Reed, Deldre Carr, Mike Scyphers**Attendance: **7020** 

Start Time: **10:00 PM** Conference Game;

Score	1st	2nd	TOT
UOW	26	39	65
ASU	28	45	73

UOW led for 8:56. ASU led for 30:05. Game was tied for 0:0.

Times tied: 3 Lead Changes: 6

Points	UOW	ASU
In the Paint	32	38
Off Turns	18	16
2nd Chance	22	14
Fast Break	16	23
Bench	17	20
Per Poss	0.890 29/73	1.028 32/71

# Official Box Score Washington St. vs Arizona St. Game Totals -- Final Statistics January 06, 2023 at Desert Financial Arena



Washington St. 71

	TEAM TOTALS		71	27-63	11-32	6-9	13	0 <b>22</b>	35	0 <b>15</b>	12	12	4	5	200	
51	·	G	_	1-4	0-2	0-0	1	0		,	U	J 4	'	'	12	-9
31	HOUINSOU, KYMANY	G	2	1-4	0-2	0-0	1	1	2	1	0	3	1	1	12	-9
22	DARLING, DYLAN	G	5	2-4	0-1	1-1	2	1	3	0	0	0	0	1	9	4
21	WILSON, JACK	С	0	0-0	0-0	0-1	0	0	0	1	0	1	0	0	2	-4
15	DIONGUE, ADRAME	С	0	0-0	0-0	0-0	0	0	0	0	0	0	0	0	1	0
13	ROSARIO, CARLOS	F	0	0-0	0-0	0-0	0	0	0	1	1	0	0	1	11	-6
03	MULLINS, JABE	G	19	7-12	5-9	0-0	0	1	1	1	0	2	0	1	24	-4
35	GUEYE, MOUHAMED	F	8	3-8	0-1	2-3	2	5	7	3	5	1	0	0	33	-2
24	POWELL, JUSTIN	G	10	3-6	2-4	2-2	0	3	3	2	0	0	0	0	29	-3
23	JAKIMOVSKI, ANDREJ	F	2	1-7	0-3	0-0	0	2	2	0	1	1	0	0	15	-4
11	RODMAN, DJ	F	16	6-12	4-8	0-1	4	8	12	1	1	0	0	0	35	-1
05	BAMBA, TJ	G	9	4-10	0-4	1-1	0	1	1	5	4	3	0	1	29	-1
No.	Player	S	Pts	FG	3FG	FT	OR	DR	TR	PF	Α	TO	Blk	Stl	Min	+/-

Game	27-63	42.9%	11-32	34.4%	6-9	66.7%
2nd Half	14-35	40%	6-18	33%	1-3	33%
1st Half	13-28	46%	5-14	36%	5-6	83%
Shooting By Period Period	FG	FG%	3FG	3FG%	FT	FT%

Last FG: 2nd-00:04 Largest lead: By 0 at Technical Fouls: None.

^ "		-	St.	77
_	1/1		.71	,,,
,			<b>U</b> .	

No.	Player	S	Pts	FG	3FG	FT	OR	DR	TR	PF	Α	TO	Blk	Stl	Min	+/-
00	HORNE, DJ	G	12	6-14	0-6	0-0	0	2	2	2	2	1	0	1	31	2
04	CAMBRIDGE JR., DESMOND	G	13	4-6	2-4	3-4	0	5	5	2	3	2	0	1	31	2
10	COLLINS, FRANKIE	G	6	2-5	0-0	2-3	0	7	7	4	2	2	0	0	28	0
22	WASHINGTON, WARREN	F	18	9-10	0-0	0-1	0	2	2	3	4	2	1	1	28	-3
35	CAMBRIDGE, DEVAN	G	7	2-5	1-2	2-3	1	5	6	1	2	1	0	1	29	1
01	MUHAMMAD, LUTHER	G	9	3-4	1-1	2-2	1	0	1	0	0	0	0	0	9	4
02	NUNEZ, AUSTIN	G	2	1-1	0-0	0-0	1	0	1	2	2	1	0	1	12	6
05	NEAL, JAMIYA	F	3	1-5	1-3	0-0	0	0	0	1	3	0	0	2	11	4
24	BRENNAN, DUKE	F	3	1-2	0-0	1-2	0	1	1	0	0	0	0	0	10	8
32	GAFFNEY, ALONZO	F	4	2-4	0-1	0-0	2	0	2	2	0	0	0	1	11	6
	TEAM						1	4	5	0		1				
	TOTALS		77	31-56	5-17	10-15	6	26	32	17	18	10	1	8	200	

Game	31-56	55.4%	5-17	29.4%	10-15	66.7%
2nd Half	12-24	50%	3-9	33%	8-12	67%
1st Half	19-32	59%	2-8	25%	2-3	67%
Shooting By Period Period	FG	FG%	3FG	3FG%	FT	FT%

Last FG: 2nd-01:32 Largest lead: By 12 at Technical Fouls: None.

<u>Game Notes:</u>
Officials: **Kevin Brill, Kelly Pfeifer, Deron White**Attendance: **5860** 

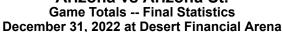
Start Time: 01:00 AM	
Conference Game;	

Score	1st	2nd	TOT
WSU	36	35	71
ASU	42	35	77

WSU led for 0:00. ASU led for 38:46. Game was tied for 0:0. Times tied: 3 Lead Changes: 0

Points	WSU	ASU
In the Paint	28	36
Off Turns	12	16
2nd Chance	15	7
Fast Break	17	20
Bench	26	21
Per Poss	1.076 30/66	1.167 36/66

## Official Box Score Arizona vs Arizona St. Game Totals -- Final Statistics





## Arizona 69

No.	Player	S	Pts	FG	3FG	FT	OR	DR	TR	PF	Α	TO	Blk	Stl	Min	+/-
00	RAMEY, COURTNEY	G	5	2-7	1-5	0-0	0	7	7	1	6	1	0	1	34	2
03	LARSSON, PELLE	G	7	1-6	1-4	4-4	1	3	4	2	0	1	0	0	24	-5
10	TUBELIS, AZUOLAS	F	21	7-14	1-2	6-8	2	7	9	4	0	3	0	1	35	5
11	BALLO, OUMAR	С	12	3-8	0-0	6-7	2	10	12	3	0	1	0	0	27	2
25	KRIISA, KERR	G	12	2-8	2-7	6-7	0	0	0	1	5	6	0	2	35	10
02	BAL, ADAMA	G	0	0-1	0-1	0-0	0	0	0	0	1	0	0	0	3	4
04	BOSWELL, KYLAN	G	0	0-0	0-0	0-0	0	0	0	1	1	0	0	0	7	2
13	VEESAAR, HENRI	F	4	2-3	0-1	0-0	1	2	3	1	2	0	2	0	15	11
45	HENDERSON JR., CEDRIC	F	8	3-6	0-2	2-2	0	3	3	1	1	1	1	0	20	14
	TEAM						4	2	6	0		0				
	TOTALS		69	20-53	5-22	24-28	10	34	44	14	16	13	3	4	200	

Game	20-53	37.7%	5-22	22.7%	24-28	85.7%
2nd Half	7-26	27%	0-10	00%	10-13	77%
1st Half	13-27	48%	5-12	42%	14-15	93%
Shooting By Period Period	FG	FG%	3FG	3FG%	FT	FT%

Last FG: 2nd-04:59 Largest lead: By 18 at Technical Fouls: None.

## Arizona St. 60

No.	Player	S	Pts	FG	3FG	FT	OR	DR	TR	PF	Α	TO	Blk	Stl	Min	+/-
00	HORNE, DJ	G	7	3-11	1-5	0-0	0	5	5	0	1	1	1	4	35	-6
04	CAMBRIDGE JR., DESMOND	G	7	3-12	1-7	0-0	1	1	2	5	0	1	0	0	22	-1
10	COLLINS, FRANKIE	G	12	6-12	0-3	0-2	0	5	5	4	6	1	0	1	22	0
22	WASHINGTON, WARREN	F	6	3-4	0-0	0-0	1	6	7	2	4	0	3	0	26	-1
35	CAMBRIDGE, DEVAN	G	9	2-8	0-4	5-6	0	2	2	5	0	2	1	0	19	11
01	MUHAMMAD, LUTHER	G	4	2-6	0-1	0-0	0	1	1	1	0	0	0	1	12	-2
02	NUNEZ, AUSTIN	G	2	1-2	0-0	0-0	0	0	0	1	1	1	0	0	17	-9
05	NEAL, JAMIYA	F	0	0-2	0-2	0-0	0	0	0	0	0	0	0	1	12	-9
24	BRENNAN, DUKE	F	6	2-3	0-0	2-2	4	2	6	2	0	0	1	0	15	-11
32	GAFFNEY, ALONZO	F	7	3-9	1-5	0-0	1	2	3	2	1	3	0	0	20	-17
	TEAM						4	1	5	0		0				
	TOTALS		60	25-69	3-27	7-10	11	25	36	22	13	9	6	7	200	

Shooting By Period Period	FG	FG%	3FG	3FG%	FT	FT%
1st Half	11-38	29%	2-16	13%	4-4	100%
2nd Half	14-31	45%	1-11	09%	3-6	50%
Game	25-69	36.2%	3-27	11.1%	7-10	70.0%

Last FG: 2nd-00:19 Largest lead: By 0 at Technical Fouls: #22 WASHINGTON,W @ 1st - 18:50;

<u>Game Notes:</u>
Officials: Randy McCall, Mike Reed, Mike Scyphers Attendance: 12582

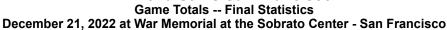
Start Time: 07:00 PM Conference Game;

Score	1st	2nd	TOT
ARIZ	45	24	69
ASU	28	32	60

ARIZ led for 38:59. ASU led for 0:00. Game was tied for 0:0. Times tied: 1 Lead Changes: 0

Points	ARIZ	ASU
In the Paint	24	36
Off Turns	14	9
2nd Chance	9	13
Fast Break	9	11
Bench	12	19
Per Poss	1.030 32/67	0.845 29/71

## Official Box Score Arizona St. vs San Francisco





## Arizona St. 60

No.	Player	S	Pts	FG	3FG	FT	OR	DR	TR	PF	Α	TO	Blk	Stl	Min	+/-
00	HORNE, DJ	G	12	4-15	2-7	2-2	0	2	2	4	1	0	0	3	29	-43
05	NEAL, JAMIYA	F	11	4-8	1-3	2-2	1	4	5	2	0	1	0	0	23	-11
10	COLLINS, FRANKIE	G	8	3-16	0-3	2-7	4	2	6	2	3	2	0	0	31	-36
22	WASHINGTON, WARREN	F	2	1-2	0-0	0-2	2	4	6	0	0	2	1	0	20	-35
35	CAMBRIDGE, DEVAN	G	6	1-5	1-3	3-5	1	2	3	3	1	2	0	1	20	-29
01	MUHAMMAD, LUTHER	G	3	1-8	0-2	1-2	0	2	2	0	0	0	0	0	15	-8
02	NUNEZ, AUSTIN	G	2	1-5	0-3	0-0	1	0	1	5	2	1	0	1	19	-14
12	BURNO, MICAH	G	0	0-0	0-0	0-0	1	0	1	0	1	0	0	0	1	6
14	BOAKYE, ENOCH	С	1	0-0	0-0	1-2	1	0	1	0	0	0	0	0	6	9
24	BRENNAN, DUKE	F	12	3-3	0-0	6-8	5	1	6	1	0	0	0	1	19	3
32	GAFFNEY, ALONZO	F	3	1-6	1-5	0-0	0	2	2	4	0	1	0	0	15	-27
	TEAM						4	1	5	2		0				
	TOTALS		60	19-68	5-26	17-30	20	20	40	23	8	9	1	6	198	

Game	19-68	27.9%	5-26	19.2%	17-30	56.7%
2nd Half	12-41	29%	3-17	18%	10-15	67%
1st Half	7-27	26%	2-9	22%	7-15	47%
Period Period	FG	FG%	3FG	3FG%	FT	FT%

Deadball Rebounds: 5,0 Last FG: 2nd-00:21 Biggest Run: 7-0 Largest lead: By 0 at -

Technical Fouls: #0 TEAM, (Coach Technical) @ 2nd - 09:22; #0 TEAM, (Coach Technical) @ 2nd - 04:15;

## San Francisco 97

	TOTALS		97	32-56	15-29	18-27	8	37	45	23	22	13	3	8	198	
	TEAM						3	3	6	0		2				
55	WILLIAMS, MARCUS	G	11	4-4	2-2	1-2	0	1	1	3	6	1	0	0	24	33
45	CIOE, JAKE	G	0	0-0	0-0	0-0	0	0	0	0	0	0	0	0	2	-8
33	MARKOVETSKYY, VOLODYMYR	С	4	1-1	0-0	2-2	1	0	1	1	1	0	0	0	5	2
30	WHITAKER, BRYCE	G	0	0-0	0-0	0-0	0	0	0	0	0	1	0	0	2	-8
15	MEEKS, ZANE	F	9	3-4	3-4	0-0	1	5	6	2	0	0	0	0	15	18
12	BIEKER, JUSTIN	G	3	1-1	0-0	1-3	0	1	1	2	1	1	0	0	7	-12
02	RISHWAIN, JULIAN	G	5	2-5	0-1	1-1	0	4	4	0	1	1	0	2	15	12
11	KUNEN, JOSH	F	3	1-3	1-2	0-0	1	5	6	3	2	1	0	1	24	28
05	GIGIBERIA, SABA	С	3	1-2	0-0	1-4	0	3	3	4	3	2	2	1	18	11
03	HAWTHORNE, ISAIAH	F	19	7-12	2-5	3-4	2	2	4	4	0	2	1	2	30	32
01	ROBERTS, TYRELL	G	14	4-8	2-4	4-6	0	6	6	3	2	2	0	1	25	38
00	SHABAZZ, KHALIL	G	26	8-16	5-11	5-5	0	7	7	1	6	0	0	1	31	39
No.	Player	S	Pts	FG	3FG	FT	OR	DR	TR	PF	Α	TO	Blk	Stl	Min	+/-

Game	32-56	57.1%	15-29	51.7%	18-27	66.7%
2nd Half	14-21	67%	6-11	55%	13-20	65%
1st Half	18-35	51%	9-18	50%	5-7	71%
Shooting By Period Period	FG	FG%	3FG	3FG%	FT	FT%

Deadball Rebounds: 5,0 Last FG: 2nd-01:51 Biggest Run: 15-0 Largest lead: By 47 at 2nd-03:50 Technical Fouls: None.

<u>Game Notes:</u>
Officials: **David Hall, Gregory Nixon, Mike Scyphers** 

Attendance: 2756

Start Time: 10:06 PM ET End Time: 12:28 AM ET Game Duration: 2:22

Score	1st	2nd	TOT
ASU	23	37	60
USF	50	47	97

ASU led for 0:00. USF led for 37:24. Game was tied for 2:17.
Times tied: 0 Lead Changes: 0

Points	ASU	USF
In the Paint	26	32
Off Turns	15	12
2nd Chance	15	15
Fast Break	20	14
Bench	21	32
Per Poss	0.845	1.329

# Official Box Score San Diego vs Arizona St. Game Totals -- Final Statistics December 19, 2022 at Desert Financial Arena



San Diego 67

No.	Player	S	Pts	FG	3FG	FT	OR	DR	TR	PF	Α	TO	Blk	Stl	Min	+/-
03	MCKINNEY III, WAYNE	G	5	2-5	1-3	0-0	2	1	3	4	2	2	1	1	26	-24
10	EARLINGTON, MARCELLUS	F	12	5-14	1-4	1-2	3	6	9	4	0	2	0	0	27	-23
12	SISOHO JAWARA, SIGU	G	15	6-11	3-7	0-1	0	3	3	1	1	4	0	1	32	-30
20	NYARKO, JEREMIAH	F	0	0-0	0-0	0-0	0	1	1	2	0	0	0	0	9	-15
50	WILLIAMS JR., ERIC	F	17	7-16	1-2	2-2	6	6	12	4	1	4	0	1	33	-15
04	TURNER, DEUCE	G	6	2-6	1-2	1-1	0	0	0	0	0	0	0	1	11	-5
05	PIERRE, BENDJI	F	7	2-9	2-7	1-1	1	1	2	3	2	2	0	1	32	-1
15	BENIWAL, NEEL	G	3	1-1	1-1	0-1	2	2	4	2	2	0	0	0	16	1
33	DAHLKE, DEVEN	G	2	1-2	0-1	0-2	0	0	0	1	0	0	0	1	7	-1
44	LYNCH, NIC	С	0	0-1	0-0	0-0	1	2	3	0	0	1	0	0	7	6
	TEAM						0	1	1	0		0				
	TOTALS		67	26-65	10-27	5-10	15	23	38	21	8	15	1	6	200	

Game	26-65	40.0%	10-27	37.0%	5-10	50.0%
2nd Half	13-31	42%	4-11	36%	3-8	38%
1st Half	13-34	38%	6-16	38%	2-2	100%
Shooting By Period Period	f FG	FG%	3FG	3FG%	FT	FT%

Last FG: 2nd-00:58 Largest lead: By 2 at Technical Fouls: #10 EARLINGTON,M @ 1st - 05:36;

Arizona St. 91

	TOTALS		91	31-66	14-30	15-22	15	28	43	17	21	11	7	8	200	
	TEAM						3	1	4	0		1				
32	GAFFNEY, ALONZO	F	0	0-2	0-2	0-0	0	0	0	4	1	0	0	0	11	-12
24	BRENNAN, DUKE	F	0	0-0	0-0	0-2	0	1	1	3	0	0	0	0	7	-3
15	OLMSTED, JOHN	F	0	0-0	0-0	0-0	0	0	0	0	0	0	0	0	1	-1
14	BOAKYE, ENOCH	С	0	0-0	0-0	0-0	0	0	0	0	0	0	0	0	1	-1
05	NEAL, JAMIYA	F	7	3-7	1-3	0-0	0	4	4	1	0	0	0	0	10	-6
02	NUNEZ, AUSTIN	G	3	1-4	1-2	0-0	1	3	4	1	1	4	0	0	18	-11
01	MUHAMMAD, LUTHER	G	5	2-4	1-1	0-0	0	0	0	1	1	1	0	0	11	2
35	CAMBRIDGE, DEVAN	G	13	4-8	1-1	4-6	7	4	11	2	3	1	1	0	30	32
22	WASHINGTON, WARREN	F	18	5-7	0-0	8-8	2	4	6	2	2	1	5	1	29	35
10	COLLINS, FRANKIE	G	12	5-9	2-2	0-0	2	3	5	2	11	2	0	4	29	34
04	CAMBRIDGE JR., DESMOND	G	23	8-14	5-11	2-3	0	5	5	0	1	0	1	2	28	33
00	HORNE, DJ	G	10	3-11	3-8	1-3	0	3	3	1	1	1	0	1	25	18
No.	Player	S	Pts	FG	3FG	FT	OR	DR	TR	PF	Α	TO	Blk	Stl	Min	+/-

Gamo	31_66	47 N%	1/1_30	<b>46 7%</b>	15_22	68 2%
2nd Half	17-34	50%	8-16	50%	8-9	89%
1st Half	14-32	44%	6-14	43%	7-13	54%
Shooting By Period Period	FG	FG%	3FG	3FG%	FT	FT%

Last FG: 2nd-01:20 Largest lead: By 27 at Technical Fouls: None.

<u>Game Notes:</u>
Officials: Michael Irving, Eric Curry, D.G. Nelson Attendance: 6336

Start Time: 12:00 AM

Score	1st	2nd	TOT
USD	34	33	67
ASU	41	50	91

USD led for 0:04. ASU led for 36:52. Game was tied for 0:0.
Times tied: 2 Lead Changes: 2

Points	USD	ASU
In the Paint	24	28
Off Turns	15	24
2nd Chance	16	11
Fast Break	17	21
Bench	18	15
Per Poss	0.971 29/69	1.282 39/71

## **Official Box Score**

## Arizona St. vs Creighton Game Totals -- Final Statistics



## December 12, 2022 at Michelob Ultra Arena - Las Vegas

Δ	riz	ΛI	าล	St.	73
$\boldsymbol{-}$		v	ıa	UL.	13

No.	Player	S	Pts	FG	3FG	FT	OR	DR	TR	PF	Α	TO	Blk	Stl	Min	+/-
00	HORNE, DJ	G	12	5-14	1-5	1-2	0	3	3	3	2	0	0	1	29	6
04	CAMBRIDGE JR., DESMOND	G	19	7-11	5-7	0-0	1	4	5	4	1	1	0	0	18	14
10	COLLINS, FRANKIE	G	5	1-12	1-3	2-5	2	3	5	1	6	2	0	1	28	4
22	WASHINGTON, WARREN	F	7	2-4	0-0	3-5	4	6	10	4	0	3	2	0	19	2
35	CAMBRIDGE, DEVAN	G	7	2-4	1-2	2-3	5	5	10	3	1	1	1	0	31	8
02	NUNEZ, AUSTIN	G	10	4-7	2-2	0-0	0	1	1	3	0	0	0	0	21	-6
05	NEAL, JAMIYA	F	6	3-7	0-2	0-0	0	3	3	1	2	1	0	1	21	-10
24	BRENNAN, DUKE	F	0	0-0	0-0	0-0	0	0	0	0	0	0	0	0	5	-1
30	MUHAMMAD, LUTHER	G	4	2-3	0-1	0-0	0	1	1	1	0	0	0	0	4	-2
32	GAFFNEY, ALONZO	F	3	1-2	1-2	0-0	0	4	4	1	1	1	0	0	25	-5
	TEAM						0	0	0	1		1				
	TOTALS		73	27-64	11-24	8-15	12	30	42	22	13	10	3	3	200	

Game	27-64	42.2%	11-24	45.8%	8-15	53.3%
2nd Half	12-28	43%	7-11	64%	7-13	54%
1st Half	15-36	42%	4-13	31%	1-2	50%
Shooting By Period Period	FG	FG%	3FG	3FG%	FT	FT%

Deadball Rebounds: 4,2 Last FG: 2nd-01:42 Biggest Run: 11-0 Largest lead: By 11 at 1st-01:45 Technical Fouls: #0 TEAM, (Coach Technical) @ 2nd -

**Creighton 71** 

	TOTALS		71	23-62	11-27	14-19	10	25	35	17	16	8	6	4	200	
	TEAM						0	0	0	0		1				
13	MILLER, MASON	F	3	1-2	1-1	0-0	0	0	0	0	0	0	0	0	9	2
05	FARABELLO, FRANCISCO	G	0	0-5	0-4	0-0	1	0	1	1	0	1	0	1	13	-9
04	MITCHELL, SHEREEF	G	4	1-3	1-2	1-2	0	1	1	2	0	0	0	1	12	-9
01	SHTOLZBERG, BEN	G	0	0-1	0-1	0-0	0	2	2	0	0	0	0	0	4	-1
55	SCHEIERMAN, BAYLOR	G	18	6-10	3-5	3-5	1	7	8	1	3	1	0	0	39	-2
33	KING, FREDRICK	С	16	8-11	0-0	0-0	5	6	11	4	1	0	5	0	25	10
24	KALUMA, ARTHUR	F	15	3-13	3-6	6-8	2	5	7	4	0	2	0	1	33	-1
23	ALEXANDER, TREY	G	12	3-8	2-3	4-4	1	1	2	2	3	0	1	1	29	1
02	NEMBHARD, RYAN	G	3	1-9	1-5	0-0	0	3	3	3	9	3	0	0	37	-1
No.	Player	S	Pts	FG	3FG	FT	OR	DR	TR	PF	Α	TO	Blk	Stl	Min	+/-

Game	23-62	37.1%	11-27	40.7%	14-19	73.7%
2nd Half	15-31	48%	6-13	46%	6-9	67%
1st Half	8-31	26%	5-14	36%	8-10	80%
Shooting By Period	od <b>FG</b>	FG%	3FG	3FG%	FT	FT%

Deadball Rebounds: 2,3 Last FG: 2nd-00:23 Biggest Run: 16-0 Largest lead: By 10 at 2nd-12:50 Technical Fouls: None.

<u>Game Notes:</u>
Officials: **Kipp Kissinger**, **Keith Kimball**, **John Gaffney** 

Start Time: **09:02 PM ET** End Time: **11:14 PM ET** Game Duration: **2:12** Neutral Court;

Score	1st	2nd	TOT
ASU	35	38	73
CRU	29	42	71

ASU led for 22:40. CRU led for 13:36. Game was tied for 3:44. Lead Changes: 3 Times tied: 5

Points	ASU	CRU
In the Paint	16	22
Off Turns	9	10
2nd Chance	10	11
Fast Break	3	14
Bench	23	7
Per Poss	1.106	1.076

## Official Box Score

## Arizona St. vs SMU Game Totals -- Final Statistics



## December 07, 2022 at Moody Coliseum (David B. Miller Court) - Dallas, Texas

Δ	riz	٥r	าล	St.	75

No.	Player	S	Pts	FG	3FG	FT	OR	DR	TR	PF	Α	TO	Blk	Stl	Min	+/-
00	HORNE, DJ	G	22	6-10	4-6	6-6	1	6	7	1	4	2	0	3	30	10
04	CAMBRIDGE JR., DESMOND	G	6	2-11	2-7	0-0	2	2	4	2	2	0	1	2	27	19
10	COLLINS, FRANKIE	G	11	3-9	0-2	5-6	0	1	1	2	5	2	1	1	31	19
22	WASHINGTON, WARREN	F	6	3-9	0-0	0-2	4	3	7	3	1	1	1	1	25	9
35	CAMBRIDGE, DEVAN	G	13	5-6	3-4	0-0	0	2	2	0	1	0	0	0	22	6
01	MUHAMMAD, LUTHER	G	0	0-3	0-2	0-0	1	0	1	0	2	0	0	0	9	2
02	NUNEZ, AUSTIN	G	0	0-1	0-1	0-0	0	1	1	2	0	2	0	0	7	2
05	NEAL, JAMIYA	F	2	1-2	0-1	0-0	0	2	2	1	3	0	0	0	16	2
14	BOAKYE, ENOCH	С	0	0-0	0-0	0-0	0	1	1	0	0	0	0	0	0	0
24	BRENNAN, DUKE	F	6	3-6	0-0	0-0	3	1	4	2	0	1	0	0	11	7
32	GAFFNEY, ALONZO	F	9	4-5	1-1	0-0	2	2	4	4	0	0	1	1	21	14
	TEAM						1	6	7	0		1				
	TOTALS		75	27-62	10-24	11-14	14	27	41	17	18	9	4	8	198	

Shooting By Period Period 3FG% FT% FG FG% 3FG FT 0% 1st Half 12-35 34% 4-16 25% 0-0 56% 75% 79% 2nd Half 15-27 6-8 11-14 Game 27-62 43.5% 10-24 41.7% 11-14 78.6%

Deadball Rebounds: 2,1

Last FG: 2nd-00:42
Biggest Run: 15-0
Largest lead: By 18 at 2nd-00:42
Technical Fouls: #24 BRENNAN,D (Class A) @ 2nd -12:35;

## **SMU 57**

No.	Player	S	Pts	FG	3FG	FT	OR	DR	TR	PF	Α	TO	Blk	Stl	Min	+/-
01	PHELPS, ZHURIC	G	19	7-18	3-8	2-3	0	1	1	4	2	4	0	2	34	-15
03	TODOROVIC, STEFAN	G	12	4-9	3-6	1-2	1	1	2	2	2	1	0	1	27	-7
10	NUTALL, ZACH	G	9	2-8	2-6	3-4	1	4	5	2	1	2	1	1	28	-10
11	WILLIAMSON, SAMUELL	F	4	1-9	0-1	2-3	4	8	12	1	2	1	2	1	31	-9
23	ODIGIE, EFE	F	8	3-6	0-0	2-2	1	3	4	1	2	1	1	1	27	-8
00	KOULIBALY, JEFFERSON	G	1	0-2	0-1	1-2	0	0	0	0	0	0	0	0	1	-4
02	SMITH, JALEN	G	4	1-2	1-2	1-2	0	0	0	1	1	1	2	0	23	-15
05	WRIGHT, RICARDO	G	0	0-0	0-0	0-0	0	0	0	0	0	0	0	0	3	-5
13	NJIE, MO	С	0	0-0	0-0	0-0	1	2	3	1	0	1	0	0	9	-9
22	AMBROSE-HYLTON, KEON	F	0	0-1	0-0	0-0	0	1	1	0	1	0	0	0	11	-8
24	LANIER, EMORY	G	0	0-0	0-0	0-0	0	0	0	2	0	1	0	0	4	0
	TEAM						4	2	6	0		0				
	TOTALS		57	18-55	9-24	12-18	12	22	34	14	11	12	6	6	198	

Game	18-55	32.7%	9-24	37.5%	12-18	66.7%
2nd Half	6-24	25%	2-10	20%	10-15	67%
1st Half	12-31	39%	7-14	50%	2-3	67%
Shooting By Period Period	FG	FG%	3FG	3FG%	FT	FT%

Deadball Rebounds: 3,0 Last FG: 2nd-01:56
Biggest Run: 8-0
Largest lead: By 11 at 1st-03:37
Technical Fouls: #10 NUTALL,Z (Class A) @ 2nd - 16:36; #01 PHELPS,Z (Class A) @ 2nd - 12:35;

<u>Game Notes:</u>
Officials: Tony Greene, Owen Shortt, John Higgins
Attendance: 4556

Start Time: 09:05 PM ET End Time: 11:15 PM ET Game Duration: 2:10

Score	1st	2nd	TOT
ASU	28	47	75
SMU	33	24	57

ASU led for 17:57. SMU led for 20:55. Game was tied for 0:48.
Times tied: 2 Lead Changes: 4

Points	ASU	SMU
In the Paint	30	16
Off Turns	14	8
2nd Chance	23	10
Fast Break	11	10
Bench	17	5
Per Poss	1.210 32/62	0.891 24/64

## Official Box Score Stanford vs Arizona St. **Game Totals -- Final Statistics** December 05, 2022 at Desert Financial Arena



## Stanford 64

No.	Player	S	Pts	FG	3FG	FT	OR	DR	TR	PF	Α	TO	Blk	Stl	Min	+/-
05	O'CONNELL, MICHAEL	G	7	2-8	1-3	2-2	1	0	1	0	3	1	0	1	29	-3
14	JONES, SPENCER	F	13	3-13	1-6	6-7	6	0	6	5	0	1	1	0	27	-9
23	ANGEL, BRANDON	F	0	0-1	0-0	0-0	1	4	5	0	4	2	0	0	16	-1
42	RAYNAUD, MAXIME	F	10	5-7	0-2	0-0	0	5	5	0	0	2	1	1	19	6
55	INGRAM, HARRISON	F	12	5-14	0-3	2-3	3	2	5	1	5	3	1	3	29	-7
01	SILVA, ISA	G	0	0-1	0-0	0-0	0	0	0	4	1	3	0	0	11	-1
10	MURRELL, MAX	F	5	2-7	1-6	0-0	0	4	4	2	1	0	3	1	18	6
11	AGARWAL, RYAN	G	3	1-1	1-1	0-0	0	0	0	0	0	2	0	0	5	-1
13	JONES, MICHAEL	G	12	4-10	2-6	2-2	1	2	3	4	1	1	0	3	25	0
22	KEEFE, JAMES	F	2	1-2	0-0	0-0	0	6	6	3	1	0	0	1	21	-10
	TEAM						1	1	2	0		0				
	TOTALS		64	23-64	6-27	12-14	13	24	37	19	16	15	6	10	200	

Game	23-64	35.9%	6-27	22 2%	12-14	85 7%
2nd Half	16-36	44%	4-14	29%	7-8	88%
1st Half	7-28	25%	2-13	15%	5-6	83%
Shooting By Period Period	FG	FG%	3FG	3FG%	FT	FT%

Last FG: 2nd-00:02 Largest lead: By 2 at Technical Fouls: None.

## Arizona St. 68

No.	Player	S	Pts	FG	3FG	FT	OR	DR	TR	PF	Α	TO	Blk	Stl	Min	+/-
00	HORNE, DJ	G	7	2-8	0-2	3-4	0	2	2	0	2	2	1	0	28	5
04	CAMBRIDGE JR., DESMOND	G	19	6-12	2-7	5-6	0	5	5	4	3	1	0	5	23	16
10	COLLINS, FRANKIE	G	11	5-11	1-4	0-0	0	4	4	3	5	5	0	2	27	3
22	WASHINGTON, WARREN	F	7	3-4	0-0	1-2	3	7	10	0	3	0	2	1	31	8
35	CAMBRIDGE, DEVAN	G	12	5-7	0-2	2-2	0	3	3	3	1	3	0	1	30	2
01	MUHAMMAD, LUTHER	G	3	1-5	0-2	1-2	0	2	2	0	0	0	0	0	12	-1
02	NUNEZ, AUSTIN	G	2	1-4	0-3	0-0	0	0	0	1	0	1	0	0	11	0
05	NEAL, JAMIYA	F	7	2-3	1-1	2-4	0	2	2	3	1	2	0	1	22	-5
14	BOAKYE, ENOCH	С	0	0-0	0-0	0-0	0	0	0	0	0	0	0	0	2	-2
24	BRENNAN, DUKE	F	0	0-1	0-0	0-0	2	2	4	1	0	2	1	1	7	-4
32	GAFFNEY, ALONZO	F	0	0-2	0-2	0-0	1	0	1	1	0	0	0	0	7	-2
	TEAM						5	3	8	0		1				
	TOTALS		68	25-57	4-23	14-20	11	30	41	16	15	17	4	11	200	

Game	25-57	43.9%	4-23	17.4%	14-20	70.0%
2nd Half	13-28	46%	2-11	18%	8-12	67%
1st Half	12-29	41%	2-12	17%	6-8	75%
Shooting By Period Period	FG	FG%	3FG	3FG%	FT	FT%

Last FG: 2nd-00:50 Largest lead: By 13 at Technical Fouls: None.

Game Notes: Officials: Randy McCall, Michael Irving, Michael Greenstein Attendance: 7243

Start Time: 12:00 AM Conference Game;

Score	1st	2nd	TOT
STAN	21	43	64
ASU	32	36	68

STAN led for 1:03. ASU led for 37:46. Game was tied for 0:0. Times tied: 3 Lead Changes: 3

Points	STAN	ASU
In the Paint	28	36
Off Turns	17	17
2nd Chance	9	7
Fast Break	26	13
Bench	22	12
Per Poss	0.889 29/72	0.958 32/71

## Official Box Score Arizona St. vs Colorado Game Totals -- Final Statistics December 01, 2022 at CU Events Center - Boulder



## Arizona St. 60

No.	Player	S	Pts	FG	3FG	FT	OR	DR	TR	PF	Α	TO	Blk	Stl	Min	+/-
00	HORNE, DJ	G	8	4-12	0-5	0-1	0	5	5	4	6	0	0	3	26	13
02	NUNEZ, AUSTIN	G	4	1-7	0-4	2-3	0	0	0	3	0	1	0	3	25	-9
04	CAMBRIDGE JR., DESMOND	G	11	4-12	3-8	0-0	0	3	3	2	5	3	0	4	29	7
22	WASHINGTON, WARREN	F	6	3-6	0-0	0-1	1	5	6	1	4	2	1	1	28	5
35	CAMBRIDGE, DEVAN	G	18	7-12	1-4	3-3	1	3	4	1	0	0	1	0	29	-3
01	MUHAMMAD, LUTHER	G	4	2-5	0-1	0-0	2	1	3	1	0	1	0	2	16	-4
05	NEAL, JAMIYA	F	6	2-3	0-1	2-3	0	3	3	3	1	3	0	0	23	-1
14	BOAKYE, ENOCH	С	0	0-1	0-0	0-0	1	1	2	0	0	0	0	0	3	1
24	BRENNAN, DUKE	F	0	0-0	0-0	0-2	0	1	1	3	0	0	1	0	7	-3
32	GAFFNEY, ALONZO	F	3	1-3	1-3	0-0	0	1	1	2	0	0	0	1	15	-1
	TEAM						3	3	6	0		0				
	TOTALS		60	24-61	5-26	7-13	8	26	34	20	16	10	3	14	200	

Game	24-61	39.3%	5-26	19.2%	7-13	53.8%
2nd Half	15-30	50%	5-13	38%	2-5	40%
1st Half	9-31	29%	0-13	00%	5-8	63%
Shooting By Period Period	FG	FG%	3FG	3FG%	FT	FT%

Deadball Rebounds: 1,0 Last FG: 2nd-00:04 Biggest Run: 13-0 Largest lead: By 3 at 1st-16:50 Technical Fouls: None.

## Colorado 59

	TOTALS		59	20-53	10-26	9-17	13	34	47	15	15	20	6	5	200	
	TEAM						3	4	7	0		2				
14	WRIGHT, ETHAN	G	6	2-7	2-4	0-0	1	3	4	2	0	1	0	1	22	14
13	HADLEY, J'VONNE	G	6	3-4	0-0	0-1	3	4	7	0	2	2	0	1	24	13
11	RUFFIN, JAVON	G	3	1-2	1-2	0-0	0	1	1	0	0	1	0	0	6	1
01	HAMMOND III, JULIAN	G	5	2-5	1-2	0-0	1	2	3	2	3	4	0	1	14	4
00	O'BRIEN, LUKE	G	6	2-2	1-1	1-2	1	3	4	1	0	1	2	0	8	4
34	LOVERING, LAWSON	С	2	0-1	0-0	2-2	1	2	3	2	1	1	0	0	24	-6
32	CLIFFORD, NIQUE	G	2	0-5	0-1	2-4	1	3	4	1	2	0	1	1	22	-12
23	DA SILVA, TRISTAN	F	10	4-9	1-4	1-3	2	6	8	4	3	3	2	1	30	-7
03	GABBIDON, JALEN	G	6	1-2	1-2	3-3	0	0	0	2	2	0	1	0	21	-12
02	SIMPSON, KJ	G	13	5-16	3-10	0-2	0	6	6	1	2	5	0	0	29	-4
No.	Player	S	Pts	FG	3FG	FT	OR	DR	TR	PF	Α	TO	Blk	Stl	Min	+/-

Game	20-53	37.7%	10-26	38 5%	9-17	52.9%
2nd Half	6-21	29%	4-13	31%	5-9	56%
1st Half	14-32	44%	6-13	46%	4-8	50%
Shooting By Per Period	riod FG	FG%	3FG	3FG%	FT	FT%

Deadball Rebounds: 2,0 Last FG: 2nd-06:40 Biggest Run: 8-0 Largest lead: By 15 at 2nd-14:13 Technical Fouls: None.

Game Notes: Officials: Mike Reed, Gerry Pollard, Jim Schipper Attendance: 6917

Start Time: 08:41 PM ET End Time: 10:51 PM ET Game Duration: 2:09 Conference Game;

Score	1st	2nd	TOT
ASU	23	37	60
COL	38	21	59

ASU led for 3:50. COL led for 35:24. Game was tied for 0:47. Times tied: 2 Lead Changes: 6

Politis	ASU	COL
In the Paint	26	20
Off Turns	22	7
2nd Chance	4	10
Fast Break	10	5
Bench	13	26
Per Poss	0.870 28/69	0.868 25/68

## Official Box Score Alcorn vs Arizona St. Game Totals -- Final Statistics November 27, 2022 at Desert Financial Arena



## Alcorn 54

No.	Player	S	Pts	FG	3FG	FT	OR	DR	TR	PF	Α	TO	Blk	Stl	Min	+/-
02	JOSHUA, BYRON	G	6	2-10	0-3	2-5	2	3	5	4	4	1	0	2	36	-18
03	WADE, TREVIN	G	7	3-11	0-3	1-2	3	2	5	2	2	1	0	3	31	-27
10	PAJEAUD, MIKE	G	0	0-1	0-0	0-0	0	1	1	4	1	1	0	0	16	-5
13	KENDALL, JEREMIAH	F	7	1-14	0-1	5-6	6	4	10	4	2	2	1	1	31	-24
22	BUTLER, CAMERON	G	0	0-0	0-0	0-0	0	2	2	0	0	0	0	0	7	-4
05	MONTGOMERY, KEONDRE	С	0	0-0	0-0	0-0	0	0	0	0	0	0	0	0	1	-1
12	THORN, DEKEDRAN	F	19	7-11	5-8	0-0	0	5	5	1	2	1	0	1	29	-1
15	ANDERSON, WILLIE	G	2	1-4	0-2	0-0	0	0	0	3	0	0	0	0	11	-16
20	JORDAN, DARRYL	F	0	0-1	0-1	0-0	0	0	0	0	0	0	0	0	6	-5
23	BREWTON, DOMINIC	G	13	5-17	0-5	3-4	1	4	5	1	2	0	0	0	27	-17
42	WALKER, SHAUN	F	0	0-1	0-0	0-0	2	1	3	5	0	1	0	0	5	8
	TEAM						5	3	8	1		3				
	TOTALS		54	19-70	5-23	11-17	19	25	44	25	13	10	1	7	200	

Game	19-70	27.1%	5-23	21.7%	11-17	64.7%
2nd Half	12-38	32%	3-11	27%	4-8	50%
1st Half	7-32	22%	2-12	17%	7-9	78%
Shooting By Period Period	FG	FG%	3FG	3FG%	FT	FT%

Last FG: 2nd-00:30 Largest lead: By 3 at Technical Fouls: #42 WALKER,S @ 2nd - 11:45; #0 TEAM, @ 2nd - 01:07;

## Arizona St. 76

No.	Player	S	Pts	FG	3FG	FT	OR	DR	TR	PF	Α	TO	Blk	Stl	Min	+/-
00	HORNE, DJ	G	4	1-8	0-6	2-2	0	1	1	1	5	2	0	0	30	10
04	CAMBRIDGE JR., DESMOND	G	9	4-11	1-6	0-1	0	3	3	2	3	3	2	0	25	11
10	COLLINS, FRANKIE	G	11	3-6	1-2	4-5	0	5	5	3	5	1	0	0	31	16
22	WASHINGTON, WARREN	F	14	5-5	0-0	4-6	2	5	7	1	1	0	2	0	21	16
35	CAMBRIDGE, DEVAN	G	14	5-8	2-3	2-2	2	5	7	1	0	2	0	0	22	7
01	MUHAMMAD, LUTHER	G	1	0-3	0-2	1-2	0	0	0	2	1	0	0	0	8	2
02	NUNEZ, AUSTIN	G	3	0-1	0-1	3-4	0	1	1	1	0	2	0	0	10	10
05	NEAL, JAMIYA	F	2	0-2	0-2	2-3	0	3	3	0	4	2	1	1	16	11
14	BOAKYE, ENOCH	С	2	1-1	0-0	0-0	0	1	1	1	0	0	1	0	2	4
15	OLMSTED, JOHN	F	0	0-0	0-0	0-0	0	1	1	0	0	0	0	0	0	2
24	BRENNAN, DUKE	F	6	2-3	0-0	2-2	0	4	4	1	0	0	1	0	13	7
32	GAFFNEY, ALONZO	F	10	3-4	2-3	2-2	1	2	3	1	1	0	2	1	22	14
	TEAM						3	2	5	0		0				
	TOTALS		76	24-52	6-25	22-29	8	33	41	14	20	12	9	2	200	

Game	24-52	46 2%	6-25	24 0%	22-29	75.9%
2nd Half	11-22	50%	5-13	38%	17-20	85%
1st Half	13-30	43%	1-12	08%	5-9	56%
Shooting By Period Period	FG	FG%	3FG	3FG%	FT	FT%

Last FG: 2nd-01:27 Largest lead: By 24 at Technical Fouls: #35 CAMBRIDGE,D @ 1st - 03:51;

<u>Game Notes:</u>
Officials: **Mike Scyphers, Kevin Brill, James Ford**Attendance: **5263** 

Start Time: 10:00 PM

Score	1st	2nd	TOT
ALCORN	23	31	54
ASU	32	44	76

ALCORN led for 6:40. ASU led for 32:22. Game was tied for 0:0. Times tied: 2 Lead Changes: 8

Points	ALCORN	ASU
In the Paint	24	36
Off Turns	12	15
2nd Chance	8	11
Fast Break	16	15
Bench	34	24
Per Poss	0.794 25/68	1.118 35/68

# Official Box Score Grambling vs Arizona St. Game Totals -- Final Statistics November 23, 2022 at Desert Financial Arena



## **Grambling 49**

No.	Player	S	Pts	FG	3FG	FT	OR	DR	TR	PF	Α	TO	Blk	Stl	Min	+/-
00	COTTON, VIRSHON	G	2	0-5	0-1	2-2	0	1	1	2	0	2	1	1	17	
01	CHRISTON, CAMERON	G	9	2-12	0-3	5-6	4	3	7	4	1	2	0	0	23	
10	COWART, SHAWNDARIUS	G	5	2-13	0-2	1-2	2	4	6	1	2	1	1	0	32	
11	SMITH, JOURDAN	F	8	3-8	0-1	2-2	2	1	3	4	1	2	2	1	26	
32	LAMIN, MALIK	F	3	1-1	0-0	1-4	2	2	4	3	1	3	0	0	22	
02	MUNFORD, ZAHAD	G	7	3-9	1-3	0-0	4	3	7	0	1	1	0	1	21	
03	WARREN, JUSTIN	G	0	0-0	0-0	0-0	0	0	0	0	1	0	0	1	1	
05	MOTON, TRA'MICHAEL	G	4	1-6	0-1	2-4	2	1	3	3	0	3	0	1	15	
12	AKU, JONATHAN	F	2	1-3	0-0	0-0	3	4	7	5	0	2	0	0	10	
22	PHILLIPS, JOSHUA	F	0	0-0	0-0	0-0	0	0	0	4	0	2	1	1	10	
23	MURRELL, QUINTIN	G	5	2-5	0-2	1-2	0	0	0	1	0	0	0	0	17	
25	REYNOLDS, WILLIAM	F	4	2-2	0-0	0-0	1	0	1	0	1	0	0	0	6	
	TEAM						3	1	4	0		0				
	TOTALS		49	17-64	1-13	14-22	23	20	43	27	8	18	5	6	200	

Game	17-64	26.6%	1-13	07.7%	14-22	63.6%
2nd Half	10-30	33%	0-5	00%	12-18	67%
1st Half	7-34	21%	1-8	13%	2-4	50%
Shooting By Period Period	FG	FG%	3FG	3FG%	FT	FT%

Last FG: 2nd-00:01 Largest lead: By 0 at Technical Fouls: None.

## Arizona St. 80

No.	Player	S	Pts	FG	3FG	FT	OR	DR	TR	PF	Α	TO	Blk	Stl	Min	+/-
00	HORNE, DJ	G	15	6-11	3-7	0-0	1	3	4	3	3	1	0	0	25	
04	CAMBRIDGE JR., DESMOND	G	3	1-6	1-5	0-0	0	2	2	2	1	0	2	0	26	
10	COLLINS, FRANKIE	G	11	1-4	1-2	8-10	0	6	6	0	7	2	0	0	26	
22	WASHINGTON, WARREN	F	11	4-4	0-0	3-5	2	5	7	3	3	1	2	1	19	
35	CAMBRIDGE, DEVAN	G	16	7-8	0-1	2-4	1	2	3	1	1	1	1	0	26	
01	MUHAMMAD, LUTHER	G	8	1-3	0-1	6-6	0	1	1	0	1	0	0	0	11	
02	NUNEZ, AUSTIN	G	0	0-2	0-2	0-0	0	0	0	1	1	1	0	1	14	
05	NEAL, JAMIYA	F	3	1-3	0-0	1-2	0	2	2	2	3	1	0	1	11	
11	HURLEY, BOBBY	G	3	1-4	1-2	0-0	1	0	1	0	0	1	0	0	4	
12	BURNO, MICAH	G	0	0-0	0-0	0-0	0	0	0	1	0	0	0	0	3	
15	OLMSTED, JOHN	F	0	0-0	0-0	0-0	0	1	1	2	0	0	0	0	2	
20	RONZONE, CADE	G	1	0-0	0-0	1-2	0	0	0	0	0	0	0	0	1	
24	BRENNAN, DUKE	F	2	1-1	0-0	0-0	1	1	2	2	0	0	1	0	10	
25	WILLIAMS, JORDAN	G	0	0-0	0-0	0-0	0	0	0	0	1	0	0	0	3	
32	GAFFNEY, ALONZO	F	7	2-5	1-2	2-2	2	4	6	1	0	2	0	1	18	
43	RONZONE, AUSTIN	G	0	0-0	0-0	0-0	0	0	0	0	0	1	0	0	1	
	TEAM						1	1	2	0		0				
	TOTALS		80	25-51	7-22	23-31	9	28	37	18	21	11	6	4	200	

Game	25-51	49.0%	7-22	31.8%	23-31	74.2%
2nd Half	14-25	56%	4-8	50%	14-18	78%
1st Half	11-26	42%	3-14	21%	9-13	69%
Shooting By Period Period	FG	FG%	3FG	3FG%	FT	FT%

Last FG: 2nd-00:51 Largest lead: By 41 at Technical Fouls: None.

## Official Box Score #20 Michigan vs Arizona St. Game Totals -- Final Statistics

## Game Totals -- Final Statistics November 17, 2022 at Barclays Center - Brooklyn, NY



## #20 Michigan 62

No.	Player	S	Pts	FG	3FG	FT	OR	DR	TR	PF	Α	TO	Blk	Stl	Min	+/-
01	DICKINSON, HUNTER	С	14	6-14	0-2	2-3	3	2	5	2	0	3	0	1	29	-16
02	BUFKIN, KOBE	G	5	1-9	0-3	3-3	2	1	3	0	3	1	0	2	25	-25
03	LLEWELLYN, JAELIN	G	5	2-6	0-3	1-3	1	3	4	1	2	2	0	1	21	-14
05	WILLIAMS II, TERRANCE	F	4	2-5	0-1	0-0	1	3	4	1	0	0	0	0	27	-28
13	HOWARD, JETT	G	12	3-10	2-7	4-4	1	0	1	2	1	0	0	0	29	-21
00	MCDANIEL, DUG	G	7	3-9	1-3	0-0	0	2	2	0	2	2	0	1	19	-11
11	BARNES, ISAIAH	G	0	0-0	0-0	0-0	0	1	1	0	0	0	0	0	6	4
15	BAKER, JOEY	F	2	0-2	0-1	2-3	0	3	3	0	1	0	0	0	14	-16
23	GLENN III, GREGG	F	2	1-2	0-0	0-0	1	1	2	2	1	0	0	1	4	7
24	KHAYAT, YOUSSEF	F	3	1-1	1-1	0-0	0	0	0	0	0	0	0	0	4	7
25	HOWARD, JACE	G	1	0-0	0-0	1-2	1	0	1	2	0	0	0	0	6	-10
32	REED JR., TARRIS	F	5	1-2	0-0	3-6	3	1	4	2	0	0	0	0	11	-9
42	TSCHETTER, WILL	F	2	1-2	0-1	0-0	0	0	0	1	0	0	0	0	4	7
	TEAM						1	0	1	0		0				
	TOTALS		62	21-62	4-22	16-24	14	17	31	13	10	8	0	6	200	

Game	21-62	33.9%	4-22	18.2%	16-24	66.7%
2nd Half	12-32	38%	2-13	15%	8-9	89%
1st Half	9-30	30%	2-9	22%	8-15	53%
Shooting By Period Period	FG	FG%	3FG	3FG%	FT	FT%

Deadball Rebounds: 6,0 Last FG: 2nd-00:06 Biggest Run: 6-0 Largest lead: By 0 at -Technical Fouls: None.

## Arizona St. 87

No.	Player	S	Pts	FG	3FG	FT	OR	DR	TR	PF	Α	TO	Blk	Stl	Min	+/-
00	HORNE, DJ	G	19	8-14	3-5	0-0	0	4	4	0	2	0	0	1	27	18
04	CAMBRIDGE JR., DESMOND	G	20	6-12	4-8	4-4	0	1	1	2	0	2	0	1	27	24
10	COLLINS, FRANKIE	G	4	2-5	0-0	0-0	1	2	3	4	5	4	0	2	18	6
22	WASHINGTON, WARREN	F	4	2-3	0-0	0-0	3	5	8	2	1	0	2	1	22	11
35	CAMBRIDGE, DEVAN	G	7	2-2	1-1	2-2	1	5	6	2	0	3	1	0	26	15
01	MUHAMMAD, LUTHER	G	13	4-5	0-0	5-5	0	2	2	0	0	0	0	0	22	15
02	NUNEZ, AUSTIN	G	15	6-10	3-5	0-0	0	1	1	1	2	0	0	1	22	22
11	HURLEY, BOBBY	G	0	0-0	0-0	0-1	0	0	0	0	0	0	0	0	2	-5
12	BURNO, MICAH	G	1	0-0	0-0	1-2	0	1	1	0	0	2	0	0	2	-5
15	OLMSTED, JOHN	F	0	0-0	0-0	0-0	0	0	0	0	0	0	1	0	3	-6
24	BRENNAN, DUKE	F	4	2-2	0-0	0-0	0	0	0	4	0	1	1	0	16	18
32	GAFFNEY, ALONZO	F	0	0-0	0-0	0-0	0	5	5	4	1	0	1	0	13	12
	TEAM						1	3	4	0		0				
	TOTALS		87	32-53	11-19	12-14	6	29	35	19	11	12	6	6	200	

Game	32-53	60.4%	11-19	57.9%	12-14	85.7%
2nd Half	14-21	67%	3-5	60%	10-12	83%
1st Half	18-32	56%	8-14	57%	2-2	100%
Period Period	FG	FG%	3FG	3FG%	FT	FT%

Deadball Rebounds: 0,0 Last FG: 2nd-01:02 Biggest Run: 11-0 Largest lead: By 32 at 2nd-04:26 Technical Fouls: None.

Game Notes: Officials: Michael Irving, Chris Beaver, Tony Henderson Attendance: 5677

Start Time: 09:40 PM ET End Time: 11:36 PM ET Game Duration: 1:56 Neutral Court;

Score	1st	2nd	TOT
UM	28	34	62
ASU	46	41	87

UM led for 0:00. ASU led for 38:20. Game was tied for 1:40. Times tied: 0 Lead Changes: 0

Points	UM	ASU
In the Paint	32	32
Off Turns	15	7
2nd Chance	16	4
Fast Break	4	5
Bench	22	33
Per Poss	0.954 30/65	1.359 37/64

## Official Box Score VCU vs Arizona St.

## Game Totals -- Final Statistics

## November 16, 2022 at Barclays Center - Brooklyn, NY

VCU :	59
-------	----

No.	Player	S	Pts	FG	3FG	FT	OR	DR	TR	PF	Α	TO	Blk	Stl	Min	+/-
00	WATKINS, JAMIR	F	10	4-8	2-2	0-0	0	4	4	5	1	2	0	1	24	-2
02	JACKSON, ZEB	G	4	1-7	0-4	2-2	0	1	1	4	1	0	0	0	21	-10
04	DELOACH, JALEN	F	9	2-4	0-0	5-6	5	3	8	3	2	5	1	1	24	6
23	NUNN, JAYDEN	G	13	5-10	1-4	2-2	0	4	4	4	5	3	0	2	36	-7
30	JOHNS JR., BRANDON	F	10	2-5	0-2	6-6	1	5	6	3	0	2	1	0	29	-11
05	BILLUPS III, ALPHONZO	G	0	0-1	0-1	0-0	0	0	0	0	0	1	0	0	4	-3
24	KERN, NICK	G	0	0-3	0-0	0-0	0	1	1	2	0	1	0	0	13	0
33	BANKS, JOSH	G	5	1-4	1-3	2-2	1	2	3	1	0	0	0	0	24	10
35	SHRIVER, DAVID	G	8	3-9	2-7	0-0	0	4	4	1	0	1	0	0	25	-3
	TEAM						1	3	4	0		1				
	TOTALS		59	18-51	6-23	17-18	8	27	35	23	9	16	2	4	200	

Game	18-51	35.3%	6-23	26.1%	17-18	94.4%
2nd Half	4-23	17%	1-9	11%	15-16	94%
1st Half	14-28	50%	5-14	36%	2-2	100%
Shooting By Period Period	FG	FG%	3FG	3FG%	FT	FT%

Deadball Rebounds: 0,2 Last FG: 2nd-08:58 Biggest Run: 9-0 Largest lead: By 11 at 2nd-08:58 Technical Fouls: #04 DELOACH,J (Class A) @ 2nd -17:51; #00 WATKINS,J (Class A) @ 2nd - 16:54;

## Arizona St. 63

No.	Player	S	Pts	FG	3FG	FT	OR	DR	TR	PF	Α	TO	Blk	Stl	Min	+/-
00	HORNE, DJ	G	12	3-15	2-9	4-4	1	6	7	3	2	3	0	0	36	10
04	CAMBRIDGE JR., DESMOND	G	10	5-10	0-3	0-1	1	2	3	4	1	0	0	2	19	4
10	COLLINS, FRANKIE	G	15	4-9	0-2	7-10	0	6	6	3	4	3	0	3	32	12
22	WASHINGTON, WARREN	F	6	3-4	0-0	0-0	1	3	4	5	2	1	1	1	22	-1
35	CAMBRIDGE, DEVAN	G	5	1-6	1-3	2-2	4	3	7	2	0	1	0	0	30	-2
01	MUHAMMAD, LUTHER	G	0	0-3	0-1	0-0	0	1	1	1	0	0	0	0	7	-4
02	NUNEZ, AUSTIN	G	10	4-7	2-2	0-0	0	0	0	1	0	2	0	0	24	-4
24	BRENNAN, DUKE	F	5	1-2	0-0	3-4	2	1	3	1	0	2	1	0	10	6
32	GAFFNEY, ALONZO	F	0	0-2	0-1	0-0	1	3	4	0	1	0	0	1	19	-1
	TEAM						1	1	2	0		0				
	TOTALS		63	21-58	5-21	16-21	11	26	37	20	10	12	2	7	200	

Shooting By Period Period	FG	FG%	3FG	3FG%	FT	FT%
1st Half	11-28	39%	3-11	27%	3-5	60%
2nd Half	10-30	33%	2-10	20%	13-16	81%
Game	21-58	36.2%	5-21	23.8%	16-21	76.2%

Deadball Rebounds: 2,0 Last FG: 2nd-01:08 Biggest Run: 8-0 Largest lead: By 4 at 2nd-00:21 Technical Fouls: #00 HORNE,D (Class A) @ 2nd -16:36:

<u>Game Notes:</u>
Officials: Michael Irving, William Covington, Tony Henderson

Start Time: **08:30 PM ET** Neutral Court;

Score	1st	2nd	TOT
VCU	35	24	59
ASU	28	35	63

VCU led for 32:54. ASU led for 3:50. Game was tied for 3:16. Times tied: 5 Lead Changes: 5

Points	vcu	ASU
In the Paint	22	28
Off Turns	14	17
2nd Chance	5	10
Fast Break	7	14
Bench	13	15
Per Poss	0.908 25/65	0.955 29/66



## Official Basketball Box Score – Game Totals – Final Statistics Arizona State vs Texas Southern 11/13/22 2:00 p.m. at Houston, Texas (H&PE Arena)



## Arizona State 66 • 2-1

			Total 3-Ptr Rebounds												
##	Player		FG-FGA	FG-FGA	FT-FTA	Off	Def	Tot	PF	ΤP	Α	TO	Blk	StI	Min
22	Washington, Warren	f	4-10	0-0	2-2	5	9	14	2	10	0	1	4	0	29
32	Gaffney, Alonzo	f	0-2	0-1	0-0	0	2	2	1	0	1	1	2	0	20
04	Cambridge, Desmond	g	1-7	0-4	0-0	1	0	1	0	2	3	0	0	1	23
10	Collins, Frankie	g	7-14	1-3	8-9	1	7	8	0	23	3	5	1	1	36
35	Cambridge, Devan	g	2-7	1-4	0-0	0	1	1	3	5	1	2	1	1	29
00	Horne, DJ		3-12	1-5	2-2	1	6	7	2	9	2	0	0	0	29
01	Muhammad, Luther		3-8	0-2	2-2	0	2	2	0	8	0	1	0	2	20
02	Nunez, Austin		3-6	2-4	0-0	1	3	4	4	8	1	2	0	0	20
14	Boayke, Enoch		0-1	0-0	0-0	0	0	0	3	0	0	1	0	1	7
24	Brennan, Duke		0-0	0-0	1-2	1	1	2	2	1	0	0	0	1	12
	Team					0	0	0							
	Totals		23-67	5-23	15-17	10	31	41	17	66	11	13	8	7	225
	FG %1st Half: 9-27 33.3%	2r	nd half: 11	-33 33.	3% OT:	3-7		42.99	%	Game:	23-6	67	34.3%	6	Deadball
	3FG % 1st Half: 2-10 20.0%			-11 27.		0-2		0.09		Game:	5-2		21.79	•	Rebounds
	FT % 1st Half: 8-8 100.0%	2r	nd half: 4	-6 66.	7% OT:	3-3	1	00.09	%	Game:	15-1	17	88.2%	6	1

## Texas Southern 67 • 1-2

			Total	3-Ptr		Re	boun	ds							
##	Player		FG-FGA	FG-FGA	FT-FTA	Off	Def	Tot	PF	ΤP	Α	TO	Blk	StI	Min
02	Barnes, Davon	f	2-9	0-0	1-2	0	5	5	2	5	1	4	0	1	25
05	Nicholas, Joirdon	f	3-8	0-0	3-7	6	3	9	2	9	0	4	1	0	23
24	Walker III, John	f	7-14	1-3	1-2	2	5	7	0	16	1	2	2	2	43
03	Henry, P.J.	g	8-16	4-7	2-5	0	4	4	4	22	4	2	0	2	31
11	Gilliam, Jordan	g	1-4	1-3	0-2	1	3	4	1	3	3	0	0	0	41
00	Martin, Isaiah		0-0	0-0	0-0	0	2	2	1	0	1	3	0	1	9
12	Mortle, Zytarious		5-9	0-1	0-1	2	4	6	3	10	0	0	0	0	24
14	Granger, Kolby		0-1	0-1	0-0	1	0	1	0	0	0	0	0	0	4
25	Carter, Grayson		1-7	0-2	0-0	3	3	6	3	2	0	2	0	0	25
	Team					1	5	6				1			
	Totals		27-68	6-17	7-19	16	34	50	16	67	10	18	3	6	225
	FG %1st Half: 10-28 35.7% 3FG %1st Half: 1-5 20.0%			2-28 42.		5-1: 0-1	_	41.79		Game: Game:	27-6	-	39.79 35.39	-	Deadball Rebounds
	3FG % 1st Half: 1-5 20.0% 2nd half: 5-11 45.5% OT: 0-1 0.0% Game: 6-17 35.3% Rebounds											1	33.37	0 1	

33.3%

0-0

OT:

0.0%

Officials: Chuck Jones, Keith Kimble, Bharat Ramnanan Technical fouls: Arizona State-None. Texas Southern-None.

42.9%

Attendance: 3184

FT%1st Half: 3-7

Score by periods	1st	2nd	OT	Total
Arizona State	28	29	9	66
Texas Southern	24	33	10	67

2nd half: 4-12

	111	Oil	ZIIU	i asi	
Points	Paint	T/O	Chance	Break	Bench
AZST	32	24	8	10	26
TSU	28	16	15	6	12

Game: 7-19

36.8%

6,1

## **Official Box Score** Northern Ariz. vs Arizona St. **Game Totals -- Final Statistics** November 11, 2022 at Desert Financial Arena



## **Northern Ariz. 68**

	TOTALS		68	24-57	7-28	13-18	6	17	23	25	13	12	2	6	199	
	TEAM						1	3	4	0		0				
24	MCLAUGHLIN, TRENTON	G	0	0-1	0-1	0-0	0	0	0	1	0	0	0	0	5	0
23	RICHARDS, EZEKIEL	С	11	3-3	0-0	5-5	0	2	2	5	0	1	0	1	15	5
13	HAYMON, KEITH	F	7	2-7	1-5	2-2	0	1	1	2	2	0	0	0	13	2
12	CAMPISANO, DIEGO	F	3	1-1	1-1	0-0	0	0	0	1	0	0	0	0	1	-3
10	WISTRCILL, JACK	F	0	0-2	0-1	0-0	0	0	0	0	1	1	1	2	10	-2
04	FORT, OAKLAND	G	2	1-2	0-1	0-0	0	0	0	1	1	2	0	0	9	-1
33	TOWT, CARSON	F	5	2-5	0-0	1-2	1	2	3	4	3	1	1	0	24	-12
21	LLOYD, LIAM	G	11	4-10	2-7	1-3	2	0	2	5	2	2	0	0	38	-13
20	MAINS, NIK	F	6	2-6	0-3	2-2	1	4	5	1	1	2	0	2	29	-20
15	CONE, JALEN	G	17	6-12	3-8	2-4	1	5	6	1	2	1	0	1	37	-13
02	FULLER, XAVIER	G	6	3-8	0-1	0-0	0	0	0	4	1	2	0	0	18	-23
No.	Player	S	Pts	FG	3FG	FT	OR	DR	TR	PF	Α	TO	Blk	Stl	Min	+/-

Shooting By Period

Period	FG	FG%	3FG	3FG%	FT	FT%
1st Half	9-29	31%	1-13	08%	3-7	43%
2nd Half	15-28	54%	6-15	40%	10-11	91%
Game	24-57	42.1%	7-28	25.0%	13-18	72.2%

Last FG: 2nd-00:08 Largest lead: By 0 at

Technical Fouls: #21 LLOYD,L @ 2nd - 11:54;

Arizona St. 84

	TOTALS		84	26-48	9-17	23-35	11	29	40	20	18	16	3	8	199	
	TEAM						3	3	6	0		0				
32	GAFFNEY, ALONZO	F	2	0-1	0-0	2-2	1	3	4	5	1	4	0	2	20	5
24	BRENNAN, DUKE	F	0	0-0	0-0	0-0	0	1	1	0	0	0	1	0	5	4
14	BOAKYE, ENOCH	C	3	1-1	0-0	1-2	0	0	0	3	0	1	0	0	6	-4
02	NUNEZ, AUSTIN	G	5	2-4	1-3	0-0	2	2	4	3	2	1	0	0	14	1
01	MUHAMMAD, LUTHER	G	4	1-2	0-0	2-2	1	1	2	3	1	2	0	1	15	3
35	CAMBRIDGE, DEVAN	G	16	5-8	3-3	3-6	2	4	6	3	2	2	1	1	28	15
23	BAGLEY, MARCUS	F	12	3-11	1-5	5-7	0	4	4	0	1	1	0	0	27	6
22	WASHINGTON, WARREN	F	12	5-6	0-0	2-5	2	2	4	2	0	1	1	0	25	18
10	COLLINS, FRANKIE	G	5	2-4	0-0	1-2	0	3	3	0	8	4	0	2	30	12
00	HORNE, DJ	G	25	7-11	4-6	7-9	0	6	6	1	3	0	0	2	29	20
No.	Player	S	Pts	FG	3FG	FT	OR	DR	TR	PF	Α	TO	Blk	Stl	Min	+/-

Shootina By Period

Game	26-48	54.2%	9-17	52.9%	23-35	65.7%
2nd Half	11-23	48%	4-8	50%	11-20	55%
1st Half	15-25	60%	5-9	56%	12-15	80%
Period	FG	FG%	3FG	3FG%	FT	FT%

Last FG: 2nd-00:44

Largest lead: By 35 at Technical Fouls: #14 BOAKYE,E @ 2nd - 11:54;

<u>Game Notes:</u>
Officials: Michael Irving, Eric Curry, Kelly Pfeifer Attendance: 6925

Start Time: 02:00 AM

Score	1st	2nd	TOT
NAU	22	46	68
ASU	47	37	84

NAU led for 0:00. ASU led for 38:58. Game was tied for 0:0.
Times tied: 1 Lead Lead Changes: 0

Points	NAU	ASU
In the Paint	22	30
Off Turns	19	14
2nd Chance	4	17
Fast Break	8	22
Bench	23	14
Per Poss	0.971 31/70	1.254 38/67

## Official Box Score **Tarleton St. vs Arizona St.**

## **Game Totals -- Final Statistics** November 08, 2022 at Desert Financial Arena



## Tarleton St. 59

No.	Player	S	Pts	FG	3FG	FT	OR	DR	TR	PF	Α	TO	Blk	Stl	Min	+/-
01	MCDAVID, NOAH	G	4	2-5	0-1	0-0	0	1	1	4	2	3	0	4	22	9
03	BOGUES, SHAMIR	G	8	2-6	0-0	4-7	1	6	7	4	2	5	0	2	39	1
04	GATKUOTH, MARENG	G	0	0-3	0-3	0-0	0	1	1	1	0	0	0	0	6	
13	DANIEL, SHAKUR	G	10	3-6	0-1	4-5	0	3	3	2	2	3	1	2	38	-12
23	SMITH, JAKORIE	F	16	4-10	1-3	7-10	2	5	7	4	2	3	1	1	27	-1
00	BROWN, ROD	F	0	0-0	0-0	0-0	0	1	1	1	0	1	0	0	3	-6
05	WILLIAMS, LUE	G	9	3-11	1-4	2-4	1	2	3	5	1	2	0	1	26	
14	HOPKINS, JAVONTAE	G	8	3-9	0-0	2-2	0	4	4	1	0	0	1	1	20	-4
25	RUSHIN, COREYOUN	F	4	2-3	0-0	0-4	1	3	4	1	0	0	1	0	10	4
44	ARCHIBALD , TYDAN	G	0	0-2	0-2	0-0	0	2	2	4	1	0	0	1	9	0
	TEAM						4	2	6	1		0				
	TOTALS		59	19-55	2-14	19-32	9	30	39	28	10	17	4	12	200	

Game	19-55	34.5%	2-14	14.3%	19-32	59.4%
2nd Half	8-26	31%	2-7	29%	12-20	60%
1st Half	11-29	38%	0-7	00%	7-12	58%
Shooting By Period Period	FG	FG%	3FG	3FG%	FT	FT%

Last FG: 2nd-03:17 Largest lead: By 12 at Technical Fouls: #0 TEAM, @ 1st - 04:43; #23 SMITH,J @ 2nd - 10:46; #03 BOGUES,S @ 2nd -03:51;

## Arizona St. 62

No.	Player	S	Pts	FG	3FG	FT	OR	DR	TR	PF	Α	TO	Blk	Stl	Min	+/-
00	HORNE, DJ	G	8	2-7	0-3	4-7	2	6	8	2	3	3	0	1	30	11
10	COLLINS, FRANKIE	G	21	8-24	4-11	1-4	0	3	3	4	4	6	1	3	37	7
22	WASHINGTON, WARREN	F	1	0-0	0-0	1-2	2	1	3	5	0	2	2	0	13	-8
23	BAGLEY, MARCUS	F	13	4-11	2-4	3-6	2	2	4	0	2	4	1	0	30	2
35	CAMBRIDGE, DEVAN	G	3	1-7	0-2	1-3	4	6	10	3	0	3	4	1	24	-7
01	MUHAMMAD, LUTHER	G	0	0-0	0-0	0-0	0	1	1	1	1	0	0	0	6	-1
02	NUNEZ, AUSTIN	G	2	1-1	0-0	0-0	0	0	0	1	0	1	0	0	3	-4
04	CAMBRIDGE JR., DESMOND	G	4	1-5	0-3	2-2	1	4	5	3	0	0	1	2	15	1
14	BOAKYE, ENOCH	С	0	0-0	0-0	0-0	0	2	2	0	0	0	0	0	2	5
15	OLMSTED, JOHN	F	1	0-0	0-0	1-2	0	0	0	0	0	0	0	0	2	-1
24	BRENNAN, DUKE	F	4	2-3	0-0	0-0	3	0	3	4	0	1	0	1	9	-1
32	GAFFNEY, ALONZO	F	5	2-4	0-1	1-3	0	6	6	4	0	1	2	0	29	11
	TEAM						6	3	9	0		0				
	TOTALS		62	21-62	6-24	14-29	20	34	54	27	10	21	11	8	200	

Shooting By Period Period	FG	FG%	3FG	3FG%	FT	FT%
1st Half	9-27	33%	4-12	33%	10-18	56%
2nd Half	12-35	34%	2-12	17%	4-11	36%
Game	21-62	33.9%	6-24	25.0%	14-29	48.3%

Last FG: 2nd-00:07 Largest lead: By 4 at Technical Fouls: #32 GAFFNEY,A @ 2nd - 03:51;

<u>Game Notes:</u>
Officials: **David Hall, Deldre Carr, Chad Shepherd**Attendance: **6304** 

Start Time: 12:00 AM

Score	1st	2nd	TOT
TSU	29	30	59
ASU	32	30	62

TSU led for 28:57. ASU led for 4:11. Game was tied for 0:0.
Times tied: 6 Lead Changes: 7

Points	TSU	ASU
In the Paint	32	28
Off Turns	22	11
2nd Chance	8	12
Fast Break	10	20
Bench	21	16
Per Poss	0.776 29/76	0.827 28/75

## YEAR-BY-YEAR RESULTS

2022-23: 20-9/11-7 2021-22: 14-17/10-10 (8) 2020-21: 11-14/7-10 (9) 2019-20: 20-11/11-7 (T-3)* 2018-19: 23-11/12-6 (2)/NCAA 2017-18: 20-12/8-10 (T-8)/NCAA 2016-17: 15-18/7-11 (8) 2015-16: 15-17/5-13 (11) 2014-15: 18-16/9-9 (T-5)/NIT 2013-14: 21-12/10-8 (T-5)/NCAA 2012-13: 22-13/9-9 (T-6)/NIT 2011-12: 10-21/6-12 (10) 2010-11: 12-19/4-14 (10) 2009-10: 22-11/12-6 (2)/NIT 2008-09: 25-10/11-7 (T-3)/NCAA 2007-08: 21-13/9-9 (T-5)/NIT 2006-07: 8-22/2-16 (10) 2005-06: 11-17/5-13 (T-8) 2004-05: 18-14/7-11 (T-6)/NIT 2003-04: 10-17/4-14 (10) 2002-03: 20-12/11-7 (4)/NCAA 2001-02: 14-15/7-11 (7)/NIT 2000-01: 13-16/5-13 (T-6) 1999-00: 19-13/10-8 (T-4)/NIT 1998-99: 14-16/6-12 (9) 1997-98: 18-14/8-10 (T-5)/NIT 1996-97: 10-20/2-16 (10) 1995-96: 11-16/6-12 (8) 1994-95: 24-9/12-6 (3)/NCAA! 1993-94: 15-13/10-8 (T-4)/NIT 1991-92: 19-14/9-9 (T-5)/NIT 1991-92: 19-14/9-9 (T-5)/NIT 1998-99: 15-16/6-12 (T-7)/NIT 1998-99: 15-16/6-12 (T-7)/NIT 1998-99: 15-16/6-12 (T-7)/NIT 1998-89: 12-16/5-13 (7) 1987-88: 13-16/6-12 (T-7)/NIT 1988-89: 12-16/5-13 (T)	0000 00 00 0 44 7
2020-21: 11-14/7-10 (9) 2019-20: 20-11/11-7 (T-3)* 2018-19: 23-11/12-6 (2)/NCAA 2017-18: 20-12/8-10 (T-8)/NCAA 2016-17: 15-18/7-11 (8) 2015-16: 15-17/5-13 (11) 2014-15: 18-16/9-9 (T-5)/NIT 2013-14: 21-12/10-8 (T-5)/NCAA 2012-13: 22-13/9-9 (T-6)/NIT 2011-12: 10-21/6-12 (10) 2010-11: 12-19/4-14 (10) 2009-10: 22-11/12-6 (2)/NIT 2008-09: 25-10/11-7 (T-3)/NCAA 2007-08: 21-13/9-9 (T-5)/NIT 2006-07: 8-22/2-16 (10) 2005-06: 11-17/5-13 (T-8) 2004-05: 18-14/7-11 (T-6)/NIT 2003-04: 10-17/4-14 (10) 2002-03: 20-12/11-7 (4)/NCAA 2001-02: 14-15/7-11 (7)/NIT 2000-01: 13-16/5-13 (T-6) 1999-00: 19-13/10-8 (T-4)/NIT 1998-99: 14-16/6-12 (9) 1997-98: 18-14/8-10 (T-5)/NIT 1996-97: 10-20/2-16 (10) 1995-96: 11-16/6-12 (8) 1994-95: 24-9/12-6 (3)/NCAA! 1993-94: 15-13/10-8 (T-4)/NIT 1991-92: 19-14/9-9 (T-5)/NIT 1991-92: 19-14/9-9 (T-5)/NIT 1991-92: 19-14/9-9 (T-5)/NIT 1998-89: 12-16/5-13 (7) 1987-88: 13-16/6-12 (T-7)/NIT 1988-89: 12-16/5-13 (T) 1988-89: 12-16/5-13 (T) 1988-89: 12-16/5-10 (T-5) 1984-85: 12-16/7-11 (T) 1983-84: 13-15/8-10 (T-5) 1982-83: 19-14/12-6 (T-3)/NIT 1981-82: 13-14/8-10 (T-5)	
2019-20: 20-11/11-7 (T-3)* 2018-19: 23-11/12-6 (2)/NCAA 2017-18: 20-12/8-10 (T-8)/NCAA 2016-17: 15-18/7-11 (8) 2015-16: 15-17/5-13 (11) 2014-15: 18-16/9-9 (T-5)/NIT 2013-14: 21-12/10-8 (T-5)/NCAA 2012-13: 22-13/9-9 (T-6)/NIT 2011-12: 10-21/6-12 (10) 2010-11: 12-19/4-14 (10) 2009-10: 22-11/12-6 (2)/NIT 2008-09: 25-10/11-7 (T-3)/NCAA 2007-08: 21-13/9-9 (T-5)/NIT 2006-07: 8-22/2-16 (10) 2005-06: 11-17/5-13 (T-8) 2004-05: 18-14/7-11 (T-6)/NIT 2003-04: 10-17/4-14 (10) 2002-03: 20-12/11-7 (4)/NCAA 2001-02: 14-15/7-11 (7)/NIT 2000-01: 13-16/5-13 (T-6) 1999-00: 19-13/10-8 (T-4)/NIT 1998-99: 14-16/6-12 (9) 1997-98: 18-14/8-10 (T-5)/NIT 1996-97: 10-20/2-16 (10) 1995-96: 11-16/6-12 (8) 1994-95: 24-9/12-6 (3)/NCAA! 1993-94: 15-13/10-8 (T-4)/NIT 1991-92: 19-14/9-9 (T-5)/NIT 1991-92: 19-14/9-9 (T-5)/NIT 1991-92: 19-14/9-9 (T-5)/NIT 1988-89: 12-16/5-13 (7) 1987-88: 13-16/6-12 (7) 1987-88: 13-16/6-12 (7) 1988-86: 14-14/8-10 (T-5) 1982-83: 19-14/12-6 (T-3)/NIT 1981-82: 13-14/8-10 (T-5)	
2018-19: 23-11/12-6 (2)/NCAA 2017-18: 20-12/8-10 (T-8)/NCAA 2016-17: 15-18/7-11 (8) 2015-16: 15-17/5-13 (11) 2014-15: 18-16/9-9 (T-5)/NIT 2013-14: 21-12/10-8 (T-5)/NCAA 2012-13: 22-13/9-9 (T-6)/NIT 2011-12: 10-21/6-12 (10) 2010-11: 12-19/4-14 (10) 2009-10: 22-11/12-6 (2)/NIT 2008-09: 25-10/11-7 (T-3)/NCAA 2007-08: 21-13/9-9 (T-5)/NIT 2006-07: 8-22/2-16 (10) 2005-06: 11-17/5-13 (T-8) 2004-05: 18-14/7-11 (T-6)/NIT 2003-04: 10-17/4-14 (10) 2002-03: 20-12/11-7 (4)/NCAA 2001-02: 14-15/7-11 (7)/NIT 2000-01: 13-16/5-13 (T-6) 1999-00: 19-13/10-8 (T-4)/NIT 1998-99: 14-16/6-12 (9) 1997-98: 18-14/8-10 (T-5)/NIT 1996-97: 10-20/2-16 (10) 1995-96: 11-16/6-12 (8) 1994-95: 24-9/12-6 (3)/NCAA! 1993-94: 15-13/10-8 (T-4)/NIT 1991-92: 19-14/9-9 (T-5)/NIT 1990-91: 20-10/10-8 (T-3)/NCAA 1989-90: 15-16/6-12 (7) 1987-88: 13-16/6-12 (7) 1987-88: 13-16/6-12 (7) 1987-88: 13-16/6-12 (T-5) 1982-83: 19-14/12-6 (T-3)/NIT 1981-82: 13-14/8-10 (T-5)	·
2017-18: 20-12/8-10 (T-8)/NCAA 2016-17: 15-18/7-11 (8) 2015-16: 15-17/5-13 (11) 2014-15: 18-16/9-9 (T-5)/NIT 2013-14: 21-12/10-8 (T-5)/NCAA 2012-13: 22-13/9-9 (T-6)/NIT 2011-12: 10-21/6-12 (10) 2010-11: 12-19/4-14 (10) 2009-10: 22-11/12-6 (2)/NIT 2008-09: 25-10/11-7 (T-3)/NCAA 2007-08: 21-13/9-9 (T-5)/NIT 2006-07: 8-22/2-16 (10) 2005-06: 11-17/5-13 (T-8) 2004-05: 18-14/7-11 (T-6)/NIT 2003-04: 10-17/4-14 (10) 2002-03: 20-12/11-7 (4)/NCAA 2001-02: 14-15/7-11 (7)/NIT 2000-01: 13-16/5-13 (T-6) 1999-00: 19-13/10-8 (T-4)/NIT 1998-99: 14-16/6-12 (9) 1997-98: 18-14/8-10 (T-5)/NIT 1996-97: 10-20/2-16 (10) 1995-96: 11-16/6-12 (8) 1994-95: 24-9/12-6 (3)/NCAA! 1993-94: 15-13/10-8 (T-4)/NIT 1992-93: 18-10/11-7 (T-3)/NIT 1991-92: 19-14/9-9 (T-5)/NIT 1990-91: 20-10/10-8 (T-3)/NCAA 1989-90: 15-16/6-12 (T-7)/NIT 1988-89: 12-16/5-13 (7) 1987-88: 13-16/6-12 (T) 1987-88: 13-16/6-12 (T-8) 1985-86: 14-14/8-10 (T-5) 1984-85: 12-16/7-11 (7) 1983-84: 13-15/8-10 (T-5) 1982-83: 19-14/12-6 (T-3)/NIT 1981-82: 13-14/8-10 (T-6)	
2016-17: 15-18/7-11 (8) 2015-16: 15-17/5-13 (11) 2014-15: 18-16/9-9 (T-5)/NIT 2013-14: 21-12/10-8 (T-5)/NCAA 2012-13: 22-13/9-9 (T-6)/NIT 2011-12: 10-21/6-12 (10) 2010-11: 12-19/4-14 (10) 2009-10: 22-11/12-6 (2)/NIT 2008-09: 25-10/11-7 (T-3)/NCAA 2007-08: 21-13/9-9 (T-5)/NIT 2006-07: 8-22/2-16 (10) 2005-06: 11-17/5-13 (T-8) 2004-05: 18-14/7-11 (T-6)/NIT 2003-04: 10-17/4-14 (10) 2002-03: 20-12/11-7 (4)/NCAA 2001-02: 14-15/7-11 (7)/NIT 2000-01: 13-16/5-13 (T-6) 1999-00: 19-13/10-8 (T-4)/NIT 1998-99: 14-16/6-12 (9) 1997-98: 18-14/8-10 (T-5)/NIT 1996-97: 10-20/2-16 (10) 1995-96: 11-16/6-12 (8) 1994-95: 24-9/12-6 (3)/NCAA! 1993-94: 15-13/10-8 (T-4)/NIT 1992-93: 18-10/11-7 (T-3)/NIT 1991-92: 19-14/9-9 (T-5)/NIT 1990-91: 20-10/10-8 (T-3)/NCAA 1989-90: 15-16/6-12 (T-7)/NIT 1988-89: 12-16/5-13 (7) 1987-88: 13-16/6-12 (T-8) 1984-85: 12-16/7-11 (7) 1983-84: 13-15/8-10 (T-5) 1982-83: 19-14/12-6 (T-3)/NIT 1981-82: 13-14/8-10 (T-5)	
2015-16: 15-17/5-13 (11) 2014-15: 18-16/9-9 (T-5)/NIT 2013-14: 21-12/10-8 (T-5)/NCAA 2012-13: 22-13/9-9 (T-6)/NIT 2011-12: 10-21/6-12 (10) 2010-11: 12-19/4-14 (10) 2009-10: 22-11/12-6 (2)/NIT 2008-09: 25-10/11-7 (T-3)/NCAA 2007-08: 21-13/9-9 (T-5)/NIT 2006-07: 8-22/2-16 (10) 2005-06: 11-17/5-13 (T-8) 2004-05: 18-14/7-11 (T-6)/NIT 2003-04: 10-17/4-14 (10) 2002-03: 20-12/11-7 (4)/NCAA 2001-02: 14-15/7-11 (7)/NIT 2000-01: 13-16/5-13 (T-6) 1999-00: 19-13/10-8 (T-4)/NIT 1998-99: 14-16/6-12 (9) 1997-98: 18-14/8-10 (T-5)/NIT 1996-97: 10-20/2-16 (10) 1995-96: 11-16/6-12 (8) 1994-95: 24-9/12-6 (3)/NCAA! 1993-94: 15-13/10-8 (T-4)/NIT 1992-93: 18-10/11-7 (T-3)/NIT 1991-92: 19-14/9-9 (T-5)/NIT 1991-92: 19-14/9-9 (T-5)/NIT 1998-89: 12-16/5-13 (7) 1987-88: 13-16/6-12 (7) 1987-88: 13-16/6-12 (T-7)/NIT 1988-89: 12-16/5-13 (7) 1987-88: 13-16/6-12 (T-5) 1984-85: 12-16/7-11 (7) 1983-84: 13-15/8-10 (T-5) 1982-83: 19-14/12-6 (T-3)/NIT 1981-82: 13-14/8-10 (T-6)	
2014-15: 18-16/9-9 (T-5)/NIT 2013-14: 21-12/10-8 (T-5)/NCAA 2012-13: 22-13/9-9 (T-6)/NIT 2011-12: 10-21/6-12 (10) 2010-11: 12-19/4-14 (10) 2009-10: 22-11/12-6 (2)/NIT 2008-09: 25-10/11-7 (T-3)/NCAA 2007-08: 21-13/9-9 (T-5)/NIT 2006-07: 8-22/2-16 (10) 2005-06: 11-17/5-13 (T-8) 2004-05: 18-14/7-11 (T-6)/NIT 2003-04: 10-17/4-14 (10) 2002-03: 20-12/11-7 (4)/NCAA 2001-02: 14-15/7-11 (7)/NIT 2000-01: 13-16/5-13 (T-6) 1999-00: 19-13/10-8 (T-4)/NIT 1998-99: 14-16/6-12 (9) 1997-98: 18-14/8-10 (T-5)/NIT 1996-97: 10-20/2-16 (10) 1995-96: 11-16/6-12 (8) 1994-95: 24-9/12-6 (3)/NCAA! 1993-94: 15-13/10-8 (T-4)/NIT 1992-93: 18-10/11-7 (T-3)/NIT 1991-92: 19-14/9-9 (T-5)/NIT 1991-92: 19-14/9-9 (T-5)/NIT 1998-89: 12-16/6-12 (7) 1988-89: 12-16/6-12 (7) 1987-88: 13-16/6-12 (T-7) 1988-85: 12-16/7-11 (7) 1983-84: 13-15/8-10 (T-5) 1982-83: 19-14/12-6 (T-3)/NIT 1981-82: 13-14/8-10 (T-6)	
2013-14: 21-12/10-8 (T-5)/NCAA 2012-13: 22-13/9-9 (T-6)/NIT 2011-12: 10-21/6-12 (10) 2010-11: 12-19/4-14 (10) 2009-10: 22-11/12-6 (2)/NIT 2008-09: 25-10/11-7 (T-3)/NCAA 2007-08: 21-13/9-9 (T-5)/NIT 2006-07: 8-22/2-16 (10) 2005-06: 11-17/5-13 (T-8) 2004-05: 18-14/7-11 (T-6)/NIT 2003-04: 10-17/4-14 (10) 2002-03: 20-12/11-7 (4)/NCAA 2001-02: 14-15/7-11 (7)/NIT 2000-01: 13-16/5-13 (T-6) 1999-00: 19-13/10-8 (T-4)/NIT 1998-99: 14-16/6-12 (9) 1997-98: 18-14/8-10 (T-5)/NIT 1996-97: 10-20/2-16 (10) 1995-96: 11-16/6-12 (8) 1994-95: 24-9/12-6 (3)/NCAA! 1993-94: 15-13/10-8 (T-4)/NIT 1992-93: 18-10/11-7 (T-3)/NIT 1991-92: 19-14/9-9 (T-5)/NIT 1990-91: 20-10/10-8 (T-3)/NCAA 1989-90: 15-16/6-12 (T-7)/NIT 1988-89: 12-16/5-13 (T) 1987-88: 13-16/6-12 (T-8) 1985-86: 14-14/8-10 (T-5) 1984-85: 12-16/7-11 (T) 1983-84: 13-15/8-10 (T-5) 1982-83: 19-14/12-6 (T-3)/NIT 1981-82: 13-14/8-10 (T-6)	
2012-13: 22-13/9-9 (T-6)/NIT 2011-12: 10-21/6-12 (10) 2010-11: 12-19/4-14 (10) 2009-10: 22-11/12-6 (2)/NIT 2008-09: 25-10/11-7 (T-3)/NCAA 2007-08: 21-13/9-9 (T-5)/NIT 2006-07: 8-22/2-16 (10) 2005-06: 11-17/5-13 (T-8) 2004-05: 18-14/7-11 (T-6)/NIT 2003-04: 10-17/4-14 (10) 2002-03: 20-12/11-7 (4)/NCAA 2001-02: 14-15/7-11 (7)/NIT 2000-01: 13-16/5-13 (T-6) 1999-00: 19-13/10-8 (T-4)/NIT 1998-99: 14-16/6-12 (9) 1997-98: 18-14/8-10 (T-5)/NIT 1996-97: 10-20/2-16 (10) 1995-96: 11-16/6-12 (8) 1994-95: 24-9/12-6 (3)/NCAA! 1993-94: 15-13/10-8 (T-4)/NIT 1992-93: 18-10/11-7 (T-3)/NIT 1991-92: 19-14/9-9 (T-5)/NIT 1990-91: 20-10/10-8 (T-3)/NCAA 1989-90: 15-16/6-12 (T-7)/NIT 1988-89: 12-16/5-13 (7) 1987-88: 13-16/6-12 (T-8) 1985-86: 14-14/8-10 (T-5) 1984-85: 12-16/7-11 (7) 1983-84: 13-15/8-10 (T-5)	
2011-12: 10-21/6-12 (10) 2010-11: 12-19/4-14 (10) 2009-10: 22-11/12-6 (2)/NIT 2008-09: 25-10/11-7 (T-3)/NCAA 2007-08: 21-13/9-9 (T-5)/NIT 2006-07: 8-22/2-16 (10) 2005-06: 11-17/5-13 (T-8) 2004-05: 18-14/7-11 (T-6)/NIT 2003-04: 10-17/4-14 (10) 2002-03: 20-12/11-7 (4)/NCAA 2001-02: 14-15/7-11 (7)/NIT 2000-01: 13-16/5-13 (T-6) 1999-00: 19-13/10-8 (T-4)/NIT 1998-99: 14-16/6-12 (9) 1997-98: 18-14/8-10 (T-5)/NIT 1996-97: 10-20/2-16 (10) 1995-96: 11-16/6-12 (8) 1994-95: 24-9/12-6 (3)/NCAA! 1993-94: 15-13/10-8 (T-4)/NIT 1992-93: 18-10/11-7 (T-3)/NIT 1991-92: 19-14/9-9 (T-5)/NIT 1990-91: 20-10/10-8 (T-3)/NCAA 1989-90: 15-16/6-12 (T-7)/NIT 1988-89: 12-16/5-13 (7) 1987-88: 13-16/6-12 (T-8) 1985-86: 14-14/8-10 (T-5) 1984-85: 12-16/7-11 (7) 1983-84: 13-15/8-10 (T-5)	
2010-11: 12-19/4-14 (10) 2009-10: 22-11/12-6 (2)/NIT 2008-09: 25-10/11-7 (T-3)/NCAA 2007-08: 21-13/9-9 (T-5)/NIT 2006-07: 8-22/2-16 (10) 2005-06: 11-17/5-13 (T-8) 2004-05: 18-14/7-11 (T-6)/NIT 2003-04: 10-17/4-14 (10) 2002-03: 20-12/11-7 (4)/NCAA 2001-02: 14-15/7-11 (7)/NIT 2000-01: 13-16/5-13 (T-6) 1999-00: 19-13/10-8 (T-4)/NIT 1998-99: 14-16/6-12 (9) 1997-98: 18-14/8-10 (T-5)/NIT 1996-97: 10-20/2-16 (10) 1995-96: 11-16/6-12 (8) 1994-95: 24-9/12-6 (3)/NCAA! 1993-94: 15-13/10-8 (T-4)/NIT 1992-93: 18-10/11-7 (T-3)/NIT 1991-92: 19-14/9-9 (T-5)/NIT 1990-91: 20-10/10-8 (T-3)/NCAA 1989-90: 15-16/6-12 (T-7)/NIT 1988-89: 12-16/5-13 (7) 1987-88: 13-16/6-12 (T-8) 1985-86: 14-14/8-10 (T-5) 1984-85: 12-16/7-11 (7) 1983-84: 13-15/8-10 (T-5) 1982-83: 19-14/12-6 (T-3)/NIT 1981-82: 13-14/8-10 (T-6)	
2009-10: 22-11/12-6 (2)/NIT 2008-09: 25-10/11-7 (T-3)/NCAA 2007-08: 21-13/9-9 (T-5)/NIT 2006-07: 8-22/2-16 (10) 2005-06: 11-17/5-13 (T-8) 2004-05: 18-14/7-11 (T-6)/NIT 2003-04: 10-17/4-14 (10) 2002-03: 20-12/11-7 (4)/NCAA 2001-02: 14-15/7-11 (7)/NIT 2000-01: 13-16/5-13 (T-6) 1999-00: 19-13/10-8 (T-4)/NIT 1998-99: 14-16/6-12 (9) 1997-98: 18-14/8-10 (T-5)/NIT 1996-97: 10-20/2-16 (10) 1995-96: 11-16/6-12 (8) 1994-95: 24-9/12-6 (3)/NCAA! 1993-94: 15-13/10-8 (T-4)/NIT 1992-93: 18-10/11-7 (T-3)/NIT 1991-92: 19-14/9-9 (T-5)/NIT 1990-91: 20-10/10-8 (T-3)/NCAA 1989-90: 15-16/6-12 (T-7)/NIT 1988-89: 12-16/5-13 (7) 1987-88: 13-16/6-12 (T-8) 1985-86: 14-14/8-10 (T-5) 1984-85: 12-16/7-11 (7) 1983-84: 13-15/8-10 (T-5) 1982-83: 19-14/12-6 (T-3)/NIT 1981-82: 13-14/8-10 (T-6)	
2008-09: 25-10/11-7 (T-3)/NCAA 2007-08: 21-13/9-9 (T-5)/NIT 2006-07: 8-22/2-16 (10) 2005-06: 11-17/5-13 (T-8) 2004-05: 18-14/7-11 (T-6)/NIT 2003-04: 10-17/4-14 (10) 2002-03: 20-12/11-7 (4)/NCAA 2001-02: 14-15/7-11 (7)/NIT 2000-01: 13-16/5-13 (T-6) 1999-00: 19-13/10-8 (T-4)/NIT 1998-99: 14-16/6-12 (9) 1997-98: 18-14/8-10 (T-5)/NIT 1996-97: 10-20/2-16 (10) 1995-96: 11-16/6-12 (8) 1994-95: 24-9/12-6 (3)/NCAA! 1993-94: 15-13/10-8 (T-4)/NIT 1991-92: 19-14/9-9 (T-5)/NIT 1990-91: 20-10/10-8 (T-3)/NCAA 1989-90: 15-16/6-12 (T-7)/NIT 1988-89: 12-16/5-13 (7) 1987-88: 13-16/6-12 (T-8) 1985-86: 14-14/8-10 (T-5) 1984-85: 12-16/7-11 (7) 1983-84: 13-15/8-10 (T-5) 1982-83: 19-14/12-6 (T-3)/NIT 1981-82: 13-14/8-10 (T-6)	
2007-08: 21-13/9-9 (T-5)/NIT 2006-07: 8-22/2-16 (10) 2005-06: 11-17/5-13 (T-8) 2004-05: 18-14/7-11 (T-6)/NIT 2003-04: 10-17/4-14 (10) 2002-03: 20-12/11-7 (4)/NCAA 2001-02: 14-15/7-11 (7)/NIT 2000-01: 13-16/5-13 (T-6) 1999-00: 19-13/10-8 (T-4)/NIT 1998-99: 14-16/6-12 (9) 1997-98: 18-14/8-10 (T-5)/NIT 1996-97: 10-20/2-16 (10) 1995-96: 11-16/6-12 (8) 1994-95: 24-9/12-6 (3)/NCAA! 1993-94: 15-13/10-8 (T-4)/NIT 1992-93: 18-10/11-7 (T-3)/NIT 1991-92: 19-14/9-9 (T-5)/NIT 1990-91: 20-10/10-8 (T-3)/NCAA 1989-90: 15-16/6-12 (T-7)/NIT 1988-89: 12-16/5-13 (7) 1987-88: 13-16/6-12 (T-8) 1985-86: 14-14/8-10 (T-5) 1984-85: 12-16/7-11 (7) 1983-84: 13-15/8-10 (T-5) 1982-83: 19-14/12-6 (T-3)/NIT 1981-82: 13-14/8-10 (T-6)	
2006-07: 8-22/2-16 (10) 2005-06: 11-17/5-13 (T-8) 2004-05: 18-14/7-11 (T-6)/NIT 2003-04: 10-17/4-14 (10) 2002-03: 20-12/11-7 (4)/NCAA 2001-02: 14-15/7-11 (7)/NIT 2000-01: 13-16/5-13 (T-6) 1999-00: 19-13/10-8 (T-4)/NIT 1998-99: 14-16/6-12 (9) 1997-98: 18-14/8-10 (T-5)/NIT 1996-97: 10-20/2-16 (10) 1995-96: 11-16/6-12 (8) 1994-95: 24-9/12-6 (3)/NCAA! 1993-94: 15-13/10-8 (T-4)/NIT 1992-93: 18-10/11-7 (T-3)/NIT 1991-92: 19-14/9-9 (T-5)/NIT 1990-91: 20-10/10-8 (T-3)/NCAA 1989-90: 15-16/6-12 (T-7)/NIT 1988-89: 12-16/5-13 (7) 1987-88: 13-16/6-12 (T-8) 1985-86: 14-14/8-10 (T-5) 1984-85: 12-16/7-11 (7) 1983-84: 13-15/8-10 (T-5) 1982-83: 19-14/12-6 (T-3)/NIT 1981-82: 13-14/8-10 (T-6)	2008-09: 25-10/11-7 (T-3)/NCAA
2005-06: 11-17/5-13 (T-8) 2004-05: 18-14/7-11 (T-6)/NIT 2003-04: 10-17/4-14 (10) 2002-03: 20-12/11-7 (4)/NCAA 2001-02: 14-15/7-11 (7)/NIT 2000-01: 13-16/5-13 (T-6) 1999-00: 19-13/10-8 (T-4)/NIT 1998-99: 14-16/6-12 (9) 1997-98: 18-14/8-10 (T-5)/NIT 1996-97: 10-20/2-16 (10) 1995-96: 11-16/6-12 (8) 1994-95: 24-9/12-6 (3)/NCAA! 1993-94: 15-13/10-8 (T-4)/NIT 1992-93: 18-10/11-7 (T-3)/NIT 1991-92: 19-14/9-9 (T-5)/NIT 1990-91: 20-10/10-8 (T-3)/NCAA 1989-90: 15-16/6-12 (T-7)/NIT 1988-89: 12-16/5-13 (7) 1987-88: 13-16/6-12 (T-8) 1985-86: 14-14/8-10 (T-5) 1984-85: 12-16/7-11 (7) 1983-84: 13-15/8-10 (T-5) 1982-83: 19-14/12-6 (T-3)/NIT 1981-82: 13-14/8-10 (T-6)	2007-08: 21-13/9-9 (T-5)/NIT
2004-05: 18-14/7-11 (T-6)/NIT 2003-04: 10-17/4-14 (10) 2002-03: 20-12/11-7 (4)/NCAA 2001-02: 14-15/7-11 (7)/NIT 2000-01: 13-16/5-13 (T-6) 1999-00: 19-13/10-8 (T-4)/NIT 1998-99: 14-16/6-12 (9) 1997-98: 18-14/8-10 (T-5)/NIT 1996-97: 10-20/2-16 (10) 1995-96: 11-16/6-12 (8) 1994-95: 24-9/12-6 (3)/NCAA! 1993-94: 15-13/10-8 (T-4)/NIT 1992-93: 18-10/11-7 (T-3)/NIT 1991-92: 19-14/9-9 (T-5)/NIT 1990-91: 20-10/10-8 (T-3)/NCAA 1989-90: 15-16/6-12 (T-7)/NIT 1988-89: 12-16/5-13 (7) 1987-88: 13-16/6-12 (T-8) 1985-86: 14-14/8-10 (T-5) 1984-85: 12-16/7-11 (7) 1983-84: 13-15/8-10 (T-5) 1982-83: 19-14/12-6 (T-3)/NIT 1981-82: 13-14/8-10 (T-6)	2006-07: 8-22/2-16 (10)
2003-04: 10-17/4-14 (10) 2002-03: 20-12/11-7 (4)/NCAA 2001-02: 14-15/7-11 (7)/NIT 2000-01: 13-16/5-13 (T-6) 1999-00: 19-13/10-8 (T-4)/NIT 1998-99: 14-16/6-12 (9) 1997-98: 18-14/8-10 (T-5)/NIT 1996-97: 10-20/2-16 (10) 1995-96: 11-16/6-12 (8) 1994-95: 24-9/12-6 (3)/NCAA! 1993-94: 15-13/10-8 (T-4)/NIT 1992-93: 18-10/11-7 (T-3)/NIT 1991-92: 19-14/9-9 (T-5)/NIT 1990-91: 20-10/10-8 (T-3)/NCAA 1989-90: 15-16/6-12 (T-7)/NIT 1988-89: 12-16/5-13 (7) 1987-88: 13-16/6-12 (T-8) 1985-86: 14-14/8-10 (T-5) 1984-85: 12-16/7-11 (7) 1983-84: 13-15/8-10 (T-5) 1982-83: 19-14/12-6 (T-3)/NIT 1981-82: 13-14/8-10 (T-6)	
2002-03: 20-12/11-7 (4)/NCAA 2001-02: 14-15/7-11 (7)/NIT 2000-01: 13-16/5-13 (T-6) 1999-00: 19-13/10-8 (T-4)/NIT 1998-99: 14-16/6-12 (9) 1997-98: 18-14/8-10 (T-5)/NIT 1996-97: 10-20/2-16 (10) 1995-96: 11-16/6-12 (8) 1994-95: 24-9/12-6 (3)/NCAA! 1993-94: 15-13/10-8 (T-4)/NIT 1992-93: 18-10/11-7 (T-3)/NIT 1991-92: 19-14/9-9 (T-5)/NIT 1990-91: 20-10/10-8 (T-3)/NCAA 1989-90: 15-16/6-12 (T-7)/NIT 1988-89: 12-16/5-13 (7) 1987-88: 13-16/6-12 (T-8) 1985-86: 14-14/8-10 (T-5) 1983-84: 13-15/8-10 (T-5) 1982-83: 19-14/12-6 (T-3)/NIT 1981-82: 13-14/8-10 (T-6)	2004-05: 18-14/7-11 (T-6)/NIT
2001-02: 14-15/7-11 (7)/NIT 2000-01: 13-16/5-13 (T-6) 1999-00: 19-13/10-8 (T-4)/NIT 1998-99: 14-16/6-12 (9) 1997-98: 18-14/8-10 (T-5)/NIT 1996-97: 10-20/2-16 (10) 1995-96: 11-16/6-12 (8) 1994-95: 24-9/12-6 (3)/NCAA! 1993-94: 15-13/10-8 (T-4)/NIT 1992-93: 18-10/11-7 (T-3)/NIT 1991-92: 19-14/9-9 (T-5)/NIT 1990-91: 20-10/10-8 (T-3)/NCAA 1989-90: 15-16/6-12 (T-7)/NIT 1988-89: 12-16/5-13 (7) 1987-88: 13-16/6-12 (T-8) 1985-86: 14-14/8-10 (T-5) 1983-84: 13-15/8-10 (T-5) 1982-83: 19-14/12-6 (T-3)/NIT 1981-82: 13-14/8-10 (T-6)	2003-04: 10-17/4-14 (10)
2000-01: 13-16/5-13 (T-6) 1999-00: 19-13/10-8 (T-4)/NIT 1998-99: 14-16/6-12 (9) 1997-98: 18-14/8-10 (T-5)/NIT 1996-97: 10-20/2-16 (10) 1995-96: 11-16/6-12 (8) 1994-95: 24-9/12-6 (3)/NCAA! 1993-94: 15-13/10-8 (T-4)/NIT 1992-93: 18-10/11-7 (T-3)/NIT 1991-92: 19-14/9-9 (T-5)/NIT 1990-91: 20-10/10-8 (T-3)/NCAA 1989-90: 15-16/6-12 (T-7)/NIT 1988-89: 12-16/5-13 (7) 1987-88: 13-16/6-12 (T) 1985-86: 14-14/8-10 (T-5) 1984-85: 12-16/7-11 (7) 1983-84: 13-15/8-10 (T-5) 1982-83: 19-14/12-6 (T-3)/NIT 1981-82: 13-14/8-10 (T-6)	
1999-00: 19-13/10-8 (T-4)/NIT 1998-99: 14-16/6-12 (9) 1997-98: 18-14/8-10 (T-5)/NIT 1996-97: 10-20/2-16 (10) 1995-96: 11-16/6-12 (8) 1994-95: 24-9/12-6 (3)/NCAA! 1993-94: 15-13/10-8 (T-4)/NIT 1992-93: 18-10/11-7 (T-3)/NIT 1991-92: 19-14/9-9 (T-5)/NIT 1990-91: 20-10/10-8 (T-3)/NCAA 1989-90: 15-16/6-12 (T-7)/NIT 1988-89: 12-16/5-13 (7) 1987-88: 13-16/6-12 (T-8) 1985-86: 14-14/8-10 (T-5) 1984-85: 12-16/7-11 (7) 1983-84: 13-15/8-10 (T-5) 1982-83: 19-14/12-6 (T-3)/NIT 1981-82: 13-14/8-10 (T-6)	
1998-99: 14-16/6-12 (9) 1997-98: 18-14/8-10 (T-5)/NIT 1996-97: 10-20/2-16 (10) 1995-96: 11-16/6-12 (8) 1994-95: 24-9/12-6 (3)/NCAA! 1993-94: 15-13/10-8 (T-4)/NIT 1992-93: 18-10/11-7 (T-3)/NIT 1991-92: 19-14/9-9 (T-5)/NIT 1990-91: 20-10/10-8 (T-3)/NCAA 1989-90: 15-16/6-12 (T-7)/NIT 1988-89: 12-16/5-13 (7) 1987-88: 13-16/6-12 (T-8) 1985-86: 14-14/8-10 (T-5) 1983-84: 13-15/8-10 (T-5) 1982-83: 19-14/12-6 (T-3)/NIT 1981-82: 13-14/8-10 (T-6)	2000-01: 13-16/5-13 (T-6)
1997-98: 18-14/8-10 (T-5)/NIT 1996-97: 10-20/2-16 (10) 1995-96: 11-16/6-12 (8) 1994-95: 24-9/12-6 (3)/NCAA! 1993-94: 15-13/10-8 (T-4)/NIT 1992-93: 18-10/11-7 (T-3)/NIT 1991-92: 19-14/9-9 (T-5)/NIT 1990-91: 20-10/10-8 (T-3)/NCAA 1989-90: 15-16/6-12 (T-7)/NIT 1988-89: 12-16/5-13 (7) 1987-88: 13-16/6-12 (T-8) 1985-86: 14-14/8-10 (T-5) 1984-85: 12-16/7-11 (7) 1983-84: 13-15/8-10 (T-5) 1982-83: 19-14/12-6 (T-3)/NIT 1981-82: 13-14/8-10 (T-6)	1999-00: 19-13/10-8 (T-4)/NIT
1996-97: 10-20/2-16 (10) 1995-96: 11-16/6-12 (8) 1994-95: 24-9/12-6 (3)/NCAA! 1993-94: 15-13/10-8 (T-4)/NIT 1992-93: 18-10/11-7 (T-3)/NIT 1991-92: 19-14/9-9 (T-5)/NIT 1990-91: 20-10/10-8 (T-3)/NCAA 1989-90: 15-16/6-12 (T-7)/NIT 1988-89: 12-16/5-13 (7) 1987-88: 13-16/6-12 (7) 1986-87: 11-17/6-12 (T-8) 1985-86: 14-14/8-10 (T-5) 1984-85: 12-16/7-11 (7) 1983-84: 13-15/8-10 (T-5) 1982-83: 19-14/12-6 (T-3)/NIT 1981-82: 13-14/8-10 (T-6)	1998-99: 14-16/6-12 (9)
1995-96: 11-16/6-12 (8) 1994-95: 24-9/12-6 (3)/NCAA! 1993-94: 15-13/10-8 (T-4)/NIT 1992-93: 18-10/11-7 (T-3)/NIT 1991-92: 19-14/9-9 (T-5)/NIT 1990-91: 20-10/10-8 (T-3)/NCAA 1989-90: 15-16/6-12 (T-7)/NIT 1988-89: 12-16/5-13 (7) 1987-88: 13-16/6-12 (T-8) 1985-86: 14-14/8-10 (T-5) 1984-85: 12-16/7-11 (7) 1983-84: 13-15/8-10 (T-5) 1982-83: 19-14/12-6 (T-3)/NIT 1981-82: 13-14/8-10 (T-6)	1997-98: 18-14/8-10 (T-5)/NIT
1994-95: 24-9/12-6 (3)/NCAA! 1993-94: 15-13/10-8 (T-4)/NIT 1992-93: 18-10/11-7 (T-3)/NIT 1991-92: 19-14/9-9 (T-5)/NIT 1990-91: 20-10/10-8 (T-3)/NCAA 1989-90: 15-16/6-12 (T-7)/NIT 1988-89: 12-16/5-13 (7) 1987-88: 13-16/6-12 (7) 1986-87: 11-17/6-12 (T-8) 1985-86: 14-14/8-10 (T-5) 1983-84: 13-15/8-10 (T-5) 1982-83: 19-14/12-6 (T-3)/NIT 1981-82: 13-14/8-10 (T-6)	1996-97:10-20/2-16 (10)
1993-94: 15-13/10-8 (T-4)/NIT 1992-93: 18-10/11-7 (T-3)/NIT 1991-92: 19-14/9-9 (T-5)/NIT 1990-91: 20-10/10-8 (T-3)/NCAA 1989-90: 15-16/6-12 (T-7)/NIT 1988-89: 12-16/5-13 (7) 1987-88: 13-16/6-12 (T-8) 1985-86: 14-14/8-10 (T-5) 1984-85: 12-16/7-11 (7) 1983-84: 13-15/8-10 (T-5) 1982-83: 19-14/12-6 (T-3)/NIT 1981-82: 13-14/8-10 (T-6)	1995-96: 11-16/6-12 (8)
1992-93: 18-10/11-7 (T-3)/NIT 1991-92: 19-14/9-9 (T-5)/NIT 1990-91: 20-10/10-8 (T-3)/NCAA 1989-90: 15-16/6-12 (T-7)/NIT 1988-89: 12-16/5-13 (7) 1987-88: 13-16/6-12 (7) 1986-87: 11-17/6-12 (T-8) 1985-86: 14-14/8-10 (T-5) 1984-85: 12-16/7-11 (7) 1983-84: 13-15/8-10 (T-5) 1982-83: 19-14/12-6 (T-3)/NIT 1981-82: 13-14/8-10 (T-6)	1994-95: 24-9/12-6 (3)/NCAA!
1991-92: 19-14/9-9 (T-5)/NIT 1990-91: 20-10/10-8 (T-3)/NCAA 1989-90: 15-16/6-12 (T-7)/NIT 1988-89: 12-16/5-13 (7) 1987-88: 13-16/6-12 (7) 1986-87: 11-17/6-12 (T-8) 1985-86: 14-14/8-10 (T-5) 1984-85: 12-16/7-11 (7) 1983-84: 13-15/8-10 (T-5) 1982-83: 19-14/12-6 (T-3)/NIT 1981-82: 13-14/8-10 (T-6)	1993-94: 15-13/10-8 (T-4)/NIT
1990-91: 20-10/10-8 (T-3)/NCAA 1989-90: 15-16/6-12 (T-7)/NIT 1988-89: 12-16/5-13 (7) 1987-88: 13-16/6-12 (7) 1986-87: 11-17/6-12 (T-8) 1985-86: 14-14/8-10 (T-5) 1984-85: 12-16/7-11 (7) 1983-84: 13-15/8-10 (T-5) 1982-83: 19-14/12-6 (T-3)/NIT 1981-82: 13-14/8-10 (T-6)	
1989-90: 15-16/6-12 (T-7)/NIT 1988-89: 12-16/5-13 (7) 1987-88: 13-16/6-12 (7) 1986-87: 11-17/6-12 (T-8) 1985-86: 14-14/8-10 (T-5) 1984-85: 12-16/7-11 (7) 1983-84: 13-15/8-10 (T-5) 1982-83: 19-14/12-6 (T-3)/NIT 1981-82: 13-14/8-10 (T-6)	
1988-89: 12-16/5-13 (7) 1987-88: 13-16/6-12 (7) 1986-87: 11-17/6-12 (T-8) 1985-86: 14-14/8-10 (T-5) 1984-85: 12-16/7-11 (7) 1983-84: 13-15/8-10 (T-5) 1982-83: 19-14/12-6 (T-3)/NIT 1981-82: 13-14/8-10 (T-6)	1990-91: 20-10/10-8 (T-3)/NCAA
1987-88: 13-16/6-12 (7) 1986-87: 11-17/6-12 (T-8) 1985-86: 14-14/8-10 (T-5) 1984-85: 12-16/7-11 (7) 1983-84: 13-15/8-10 (T-5) 1982-83: 19-14/12-6 (T-3)/NIT 1981-82: 13-14/8-10 (T-6)	1989-90: 15-16/6-12 (T-7)/NIT
1986-87: 11-17/6-12 (T-8) 1985-86: 14-14/8-10 (T-5) 1984-85: 12-16/7-11 (7) 1983-84: 13-15/8-10 (T-5) 1982-83: 19-14/12-6 (T-3)/NIT 1981-82: 13-14/8-10 (T-6)	1988-89: 12-16/5-13 (7)
1985-86: 14-14/8-10 (T-5) 1984-85: 12-16/7-11 (7) 1983-84: 13-15/8-10 (T-5) 1982-83: 19-14/12-6 (T-3)/NIT 1981-82: 13-14/8-10 (T-6)	1987-88: 13-16/6-12 (7)
1984-85: 12-16/7-11 (7) 1983-84: 13-15/8-10 (T-5) 1982-83: 19-14/12-6 (T-3)/NIT 1981-82: 13-14/8-10 (T-6)	1986-87: 11-17/6-12 (T-8)
1983-84: 13-15/8-10 (T-5) 1982-83: 19-14/12-6 (T-3)/NIT 1981-82: 13-14/8-10 (T-6)	1985-86: 14-14/8-10 (T-5)
1982-83: 19-14/12-6 (T-3)/NIT 1981-82: 13-14/8-10 (T-6)	1984-85: 12-16/7-11 (7)
1981-82: 13-14/8-10 (T-6)	1983-84: 13-15/8-10 (T-5)
, ,	1982-83: 19-14/12-6 (T-3)/NIT
1000 01 01 1/10 0/0\ /\	1981-82: 13-14/8-10 (T-6)
1980-81: 24-4/16-2 (2)/NCAA	1980-81: 24-4/16-2 (2)/NCAA

1979-80: 22-7/15-3 (2)/NCAA
1978-79: 16-14/7-11 (T-6)
1977-78: 13-14/6-8 (T-4)
1976-77: 15-13/6-8 (5)
1975-76: 17-10/ 5-9 (T-6)
1974-75: 25-4/12-2 (T-1) NCAA
1973-74: 18-9/9-5 (T-2)
1972-73: 19-9/10-4 (1) NCAA
1971-72: 18-8/9-5 (T-2)
1970-71: 16-10/8-6 (4)
1969-70: 4-22/2-12 (8)
1968-69: 11-15/4-6 (T-5)
1967-68: 11-17/4-6 (T-4)
1966-67: 5-21/1-9 (6)
1965-66: 12-14/3-7 (6)
1964-65: 13-14/4-6 (5)
1963-64: 16-11/7-3 (T-1) NCAA
1962-63: 26-3/9-1 (1) NCAA
1961-62: 23-4/10-0 (1) NCAA
1960-61: 23-6/9-1 (T-1) NCAA
1959-60: 16-7/7-3 (T-2)
1958-59: 17-9/7-3 (T-1)
1957-58:13-13/8-2 (1) NCAA
1956-57: 10-15/4-6 (4)
1955-56: 10-16/5-7 (6)
1954-55: 10-14/8-4 (T-3)
1953-54: 5-18/3-9 (T-6)
1952-53: 13-12/10-4 (T-2)
1951-52: 8-16/6-8 (T-4)
1950-51: 9-16/6-10 (7)
1949-50: 12-14/10-6 (4)
1948-49: 12-17/4-12 (9)
1947-48: 13-11/8-7 (3)
1946-47: 7-13/6-11 (7)
1945-46: 12-16/6-8 (5)
1944-45: 5-9/3-5 (4)
1943-44: 12-2/12-2 (1)
1942-43: 10-9/6-6 (5)
1941-42: 10-10/10-6 (3)
1940-41: 8-11/6-9 (5)
1939-40: 8-13/7-11 (5)
1938-39: 13-13/11-11 (3)
1937-38: 11-12/9-9 (3)
1007 00.11 1270 0 (0)

1936-37: 8-12/7-11 (6) 1935-36: 12-14/11-7 (2) 1934-35: 8-11/3-9 (6) 1933-34: 9-11/8-10 (4) 1932-33: 13-12/7-9 (5) 1931-32:7-12/4-8 (5) 1930-31: 12-6/8-4 (1) 1929-30: 6-11/3-10 (5) 1928-29:5-12 1927-28: 10-5/7-1 (1) 1926-27:4-8 1925-26: 9-3/4-1 (1) 1924-25: 11-6/9-5 (1) 1923-24: 3-9/1-4 (4) 1922-23: 8-4/4-0 (1) 1921-22:10-1/9-1 1920-21:11-3/8-2 1919-20:5-3/4-2 1918-19: 3-4/3-3 1917-18: 14-4/12-4 1916-17: 0-1/0-1 1915-16: (No Team) 1914-15: 2-2/1-1 1913-14: 6-5/5-3 1912-13: 3-3/2-2 1911-12: 8-2/7-1

<sup>\*2019-20</sup> Season shortened due to COVID-19

## 2022-23 SUN DEVIL MEN'S BASKETBALL ROSTER

#	NAME	POS.	HT.	YR.	HOMETOWN/HIGH SCHOOL
0	DJ Horne	G	6-1	Jr.	Raleigh, NC / Cary
1	Luther Muhammad	G	6-3	R-Sr	Newark, NJ / Hudson Catholic
2	Austin Nunez	G	6-2	Fr.	Garden Ridge, TX / Wagner
4	Desmond Cambridge J	r. G	6-4	5th	Nashville, TN / Hun School of Princeton
5	Jamiya Neal	F-G	6-6	So.	Toledo, OH / Hillcrest Prep (PHX)
10	Frankie Collins	G	6-1	So.	Sacramento, CA / Coronado (NV)
11	Bobby Hurley	G	6-0	So.	Scottsdale, AZ / Notre Dame Prep
12	Micah Burno	G	6-0	Sr.	Scottsdale, AZ / Chaparral
14	Enoch Boakye	C	6-10	So.	Brampton, ON (Canada) / George Harris Prep
15	John Olmsted	F	6-10	Sr.	Morenci, AZ / Morenci
20	Cade Ronzone	G	6-2	Jr.	Oakland, CA / Bishop O'Dowd
22	Warren Washington	F	7-0	Sr.	Escondido, CA / Mission Hills (San Marcos, CA)
23	Marcus Bagley	F	6-8	So.	Phoenix, AZ / Sheldon (CA)
24	Duke Brennan	F	6-10	Fr.	Gilbert, AZ / Hillcrest Prep (PHX)
25	Jordan Williams	G	5-10	So.	Los Angeles, CA / Arizona Compass
32	Alonzo Gaffney	F-C	6-9	Sr.	Cleveland, OH / Brewster Academy
33	Malcolm Flaggs	G	6-6	Fr.	Chandler, AZ / Hillcrest Prep (PHX)
35	Devan Cambridge	G	6-6	Sr.	Nashville, TN / Hillcrest Prep
43	Austin Ronzone	G	6-1	Jr.	Oakland, CA / Bishop O'Dowd

## SUN DEVIL MEN'S BASKETBALL COACHING STAFF

Bobby Hurley, Head Coach - 8th Season Jermaine Kimbrough, Associate Head Coach - 2nd Season George Aramide, Assistant Coach - 2nd Season Brandon Rosenthal, Assistant Coach - First Season Nick Irvin, Special Assistant to Head Coach - First Season

**PRONUNCIATIONS** 

DJ Horne - horn Jamiya Neal - Juh-MY-uh Enoch Boakye - EEE-knock Beau-AH-chee Devan Cambridge – Devin Cambridge – CAME-bridge

# #0 HORNE, DJ

				Tota	I	3-Pointe	ers	Free th	irows	ı	Rebo	unds	5							
Opponent	Date	GS	MIN	FG-FGA	PCT	3FG-3FGA	PCT	FT-FTA	PCT	OFF	DEF	тот	AVG	PF	A	то	BLK	STL	PTS	AVG
Tarleton St.	11/07/2022	*	30:31	2-7	.286	0-3	.000	4-7	.571	2	6	8	8.0	2	3	3	0	1	8	8.0
Northern Ariz.	11/10/2022	*	28:49	7-11	.636	4-6	.667	7-9	.778	0	6	6	7.0	1	3	0	0	2	25	16.5
at Texas Southern	11/13/2022		29:00	3-12	.250	1-5	.200	2-2	1.000	1	6	7	7.0	2	2	0	0	0	9	14.0
vs VCU	11/16/2022	*	35:55	3-15	.200	2-9	.222	4-4	1.000	1	6	7	7.0	3	2	3	0	0	12	13.5
vs Michigan	11/17/2022	*	26:31	8-14	.571	3-5	.600	0-0	.000	0	4	4	6.4	0	2	0	0	1	19	14.6
Grambling	11/22/2022	*	25:07	6-11	.545	3-7	.429	0-0	.000	1	3	4	6.0	3	3	1	0	0	15	14.7
Alcorn	11/27/2022	*	30:16	1-8	.125	0-6	.000	2-2	1.000	0	1	1	5.3	1	5	2	0	0	4	13.1
at Colorado	12/01/2022	*	26:03	4-12	.333	0-5	.000	0-1	.000	0	5	5	5.3	4	6	0	0	3	8	12.5
Stanford	12/04/2022	*	27:41	2-8	.250	0-2	.000	3-4	.750	0	2	2	4.9	0	2	2	1	0	7	11.9
at SMU	12/07/2022	*	30:02	6-10	.600	4-6	.667	6-6	1.000	1	6	7	5.1	1	4	2	0	3	22	12.9
vs Creighton	12/12/2022	*	28:38	5-14	.357	1-5	.200	1-2	.500	0	3	3	4.9	3	2	0	0	1	12	12.8
San Diego	12/18/2022	*	24:49	3-11	.273	3-8	.375	1-3	.333	0	3	3	4.8	1	1	1	0	1	10	12.6
at San Francisco	12/21/2022	*	28:48	4-15	.267	2-7	.286	2-2	1.000	0	2	2	4.5	4	1	0	0	3	12	12.5
Arizona	12/31/2022	*	34:38	3-11	.273	1-5	.200	0-0	.000	0	5	5	4.6	0	1	1	1	4	7	12.1
Washington St.	01/05/2023	*	31:03	6-14	.429	0-6	.000	0-0	.000	0	2	2	4.4	2	2	1	0	1	12	12.1
Washington	01/08/2023	*	25:35	4-12	.333	4-9	.444	0-0	.000	0	1	1	4.2	2	1	2	0	0	12	12.1
at Oregon	01/12/2023	*	29:08	5-11	.455	5-9	.556	0-0	.000	0	0	0	3.9	1	1	2	0	1	15	12.3
at Oregon St.	01/14/2023	*	28:35	2-7	.286	1-3	.333	4-4	1.000	1	1	2	3.8	2	4	1	0	1	9	12.1
UCLA	01/19/2023	*	34:06	4-9	.444	2-4	.500	4-4	1.000	1	1	2	3.7	3	3	2	0	2	14	12.2
Southern California	01/21/2023	*	16:42	0-5	.000	0-1	.000	0-0	.000	0	0	0	3.6	2	1	2	0	0	0	11.6
at Washington	01/26/2023	*	15:10	1-7	.143	1-4	.250	0-0	.000	0	0	0	3.4	2	1	4	0	1	3	11.2
Oregon St.	02/02/2023	*	31:15	2-10	.200	1-6	.167	0-0	.000	0	2	2	3.3	1	2	1	0	0	5	10.9
Oregon	02/04/2023	*	36:07	7-17	.412	2-7	.286	2-2	1.000	0	4	4	3.3	2	3	2	0	3	18	11.2
at Stanford	02/09/2023	*	30:14	6-15	.400	4-10	.400	2-2	1.000	2	4	6	3.5	0	0	1	0	2	18	11.5
at California	02/11/2023	*	34:45	5-17	.294	2-6	.333	0-0	.000	2	3	5	3.5	2	0	3	0	0	12	11.5
Colorado	02/16/2023	*	29:24	5-13	.385	5-9	.556	0-0	.000	0	4	4	3.5	2	2	1	0	1	15	11.7
Utah	02/18/2023	*	32:38	3-12	.250	0-4	.000	2-2	1.000	0	2	2	3.5	0	3	0	0	0	8	11.5
at Arizona	02/25/2023	*	35:26	7-14	.500	3-6	.500	1-2	.500	0	3	3	3.5	3	7	3	1	1	18	11.8
Totals		27	816:55	114-322	.354	54-163	.331	47-58	.810	12	85	97	3.5	49	67	40	3	32	329	11.8

Games Played	Minutes/ game	Points/ game	FG Pct	3FG Pct	FT Pct	Rebounds/ game	Assists/ game	Turnovers/ game	Assist/Turnover ratio	Steals/ game	Blocks/ game
28	29.2	11.8	35.4	33.1	81.0	3.5	2.4	1.4	1.7	1.1	0.1

# **#1 MUHAMMAD, Luther**

				Tota	ıl	3-Point	ers	Free th	irows	l	Rebo	unds	5							
Opponent	Date	GS	MIN	FG-FGA	PCT	3FG-3FGA	PCT	FT-FTA	PCT	OFF	DEF	тот	AVG	PF	Α	то	BLK	STL	PTS	AVG
Tarleton St.	11/07/2022		06:04	0-0	.000	0-0	.000	0-0	.000	0	1	1	1.0	1	1	0	0	0	0	0.0
Northern Ariz.	11/10/2022		14:42	1-2	.500	0-0	.000	2-2	1.000	1	1	2	1.5	3	1	2	0	1	4	2.0
at Texas Southern	11/13/2022		20:00	3-8	.375	0-2	.000	2-2	1.000	0	2	2	1.7	0	0	1	0	2	8	4.0
vs VCU	11/16/2022		07:13	0-3	.000	0-1	.000	0-0	.000	0	1	1	1.5	1	0	0	0	0	0	3.0
vs Michigan	11/17/2022		21:49	4-5	.800	0-0	.000	5-5	1.000	0	2	2	1.6	0	0	0	0	0	13	5.0
Grambling	11/22/2022		10:34	1-3	.333	0-1	.000	6-6	1.000	0	1	1	1.5	0	1	0	0	0	8	5.5
Alcorn	11/27/2022		07:54	0-3	.000	0-2	.000	1-2	.500	0	0	0	1.3	2	1	0	0	0	1	4.9
at Colorado	12/01/2022		15:53	2-5	.400	0-1	.000	0-0	.000	2	1	3	1.5	1	0	1	0	2	4	4.8
Stanford	12/04/2022		11:50	1-5	.200	0-2	.000	1-2	.500	0	2	2	1.6	0	0	0	0	0	3	4.6
at SMU	12/07/2022		09:20	0-3	.000	0-2	.000	0-0	.000	1	0	1	1.5	0	2	0	0	0	0	4.1
vs Creighton	12/12/2022		03:51	2-3	.667	0-1	.000	0-0	.000	0	1	1	1.5	1	0	0	0	0	4	4.1
San Diego	12/18/2022		11:26	2-4	.500	1-1	1.000	0-0	.000	0	0	0	1.3	1	1	1	0	0	5	4.2
at San Francisco	12/21/2022		14:53	1-8	.125	0-2	.000	1-2	.500	0	2	2	1.4	0	0	0	0	0	3	4.1
Arizona	12/31/2022		12:19	2-6	.333	0-1	.000	0-0	.000	0	1	1	1.4	1	0	0	0	1	4	4.1
Washington St.	01/05/2023		08:57	3-4	.750	1-1	1.000	2-2	1.000	1	0	1	1.3	0	0	0	0	0	9	4.4
Washington	01/08/2023		14:25	1-5	.200	0-3	.000	0-0	.000	1	1	2	1.4	0	3	0	0	1	2	4.3
at Oregon	01/12/2023		10:52	3-6	.500	2-4	.500	0-0	.000	0	1	1	1.4	0	0	0	0	0	8	4.5
at Oregon St.	01/14/2023		07:28	0-1	.000	0-1	.000	0-0	.000	0	0	0	1.3	1	0	0	0	0	0	4.2
UCLA	01/19/2023		08:10	0-0	.000	0-0	.000	0-0	.000	0	0	0	1.2	0	0	0	0	0	0	4.0
Southern California	01/21/2023		07:01	1-6	.167	0-1	.000	0-0	.000	0	2	2	1.3	0	0	0	0	1	2	3.9
at Washington	01/26/2023		09:18	1-4	.250	0-2	.000	0-0	.000	0	2	2	1.3	2	0	1	0	1	2	3.8
at Washington St.	01/28/2023		05:59	0-1	.000	0-0	.000	0-0	.000	0	1	1	1.3	1	0	1	0	0	0	3.6
Oregon St.	02/02/2023		01:55	0-0	.000	0-0	.000	0-0	.000	0	0	0	1.2	0	0	1	0	0	0	3.5
Oregon	02/04/2023		13:04	4-8	.500	2-4	.500	2-3	.667	0	0	0	1.2	1	1	0	0	0	12	3.8
at Stanford	02/09/2023		01:12	0-1	.000	0-0	.000	0-0	.000	0	0	0	1.1	2	0	1	0	0	0	3.7
at California	02/11/2023		02:58	0-0	.000	0-0	.000	0-0	.000	0	0	0	1.1	0	0	0	0	0	0	3.5
Colorado	02/16/2023		10:42	4-7	.571	0-2	.000	0-0	.000	0	1	1	1.1	0	0	0	0	0	8	3.7
Utah	02/18/2023	*	11:41	2-8	.250	0-1	.000	0-0	.000	0	0	0	1.0	0	1	0	0	0	4	3.7
at Arizona	02/25/2023		03:53	1-3	.333	0-2	.000	0-0	.000	0	0	0	1.0	0	0	1	0	0	2	3.7
Totals		1	285:23	39-112	.348	6-37	.162	22-26	.846	6	23	29	1.0	18	12	10	0	9	106	3.7

	Games	Minutes/	Points/	EG Dot	3FG	FT Pct	Rebounds/	Assists/	Turnovers/	Assist/Turnover	Steals/	Blocks/
	Played	game	game	rd rct	Pct	FIFCE	game	game	game	ratio	game	game
- 1												

# **#2 NUNEZ, Austin**

				Tot	al	3-Point	ers	Free ti	nrows	ı	Rebo	unds	;							
Opponent	Date	GS	MIN	FG-FGA	PCT	3FG-3FGA	PCT	FT-FTA	PCT	OFF	DEF	тот	AVG	PF	Α	то	BLK	STL	PTS	AVG
Tarleton St.	11/07/2022		02:58	1-1	1.000	0-0	.000	0-0	.000	0	0	0	0.0	1	0	1	0	0	2	2.0
Northern Ariz.	11/10/2022		14:12	2-4	.500	1-3	.333	0-0	.000	2	2	4	2.0	3	2	1	0	0	5	3.5
at Texas Southern	11/13/2022		20:00	3-6	.500	2-4	.500	0-0	.000	1	3	4	2.7	4	1	2	0	0	8	5.0
vs VCU	11/16/2022		24:26	4-7	.571	2-2	1.000	0-0	.000	0	0	0	2.0	1	0	2	0	0	10	6.3
vs Michigan	11/17/2022		22:02	6-10	.600	3-5	.600	0-0	.000	0	1	1	1.8	1	2	0	0	1	15	8.0
Grambling	11/22/2022		13:53	0-2	.000	0-2	.000	0-0	.000	0	0	0	1.5	1	1	1	0	1	0	6.7
Alcorn	11/27/2022		09:54	0-1	.000	0-1	.000	3-4	.750	0	1	1	1.4	1	0	2	0	0	3	6.1
at Colorado	12/01/2022	*	24:45	1-7	.143	0-4	.000	2-3	.667	0	0	0	1.3	3	0	1	0	3	4	5.9
Stanford	12/04/2022		11:12	1-4	.250	0-3	.000	0-0	.000	0	0	0	1.1	1	0	1	0	0	2	5.4
at SMU	12/07/2022		07:01	0-1	.000	0-1	.000	0-0	.000	0	1	1	1.1	2	0	2	0	0	0	4.9
vs Creighton	12/12/2022		20:46	4-7	.571	2-2	1.000	0-0	.000	0	1	1	1.1	3	0	0	0	0	10	5.4
San Diego	12/18/2022		17:35	1-4	.250	1-2	.500	0-0	.000	1	3	4	1.3	1	1	4	0	0	3	5.2
at San Francisco	12/21/2022		19:25	1-5	.200	0-3	.000	0-0	.000	1	0	1	1.3	5	2	1	0	1	2	4.9
Arizona	12/31/2022		17:16	1-2	.500	0-0	.000	0-0	.000	0	0	0	1.2	1	1	1	0	0	2	4.7
Washington St.	01/05/2023		12:22	1-1	1.000	0-0	.000	0-0	.000	1	0	1	1.2	2	2	1	0	1	2	4.5
Washington	01/08/2023		10:17	1-4	.250	0-2	.000	0-0	.000	0	0	0	1.1	0	0	1	0	0	2	4.4
at Oregon	01/12/2023		12:39	4-5	.800	1-1	1.000	0-0	.000	0	1	1	1.1	1	0	1	0	1	9	4.6
at Oregon St.	01/14/2023		14:43	1-3	.333	0-1	.000	5-5	1.000	0	0	0	1.1	0	0	1	1	2	7	4.8
UCLA	01/19/2023		13:20	4-6	.667	2-4	.500	0-0	.000	0	0	0	1.0	1	1	2	0	2	10	5.1
Southern California	01/21/2023		22:28	2-4	.500	2-3	.667	2-2	1.000	0	0	0	1.0	2	1	1	0	1	8	5.2
at Washington	01/26/2023		24:06	2-8	.250	1-3	.333	3-3	1.000	0	2	2	1.0	3	2	2	0	2	8	5.3
at Washington St.	01/28/2023		29:53	1-4	.250	1-2	.500	2-2	1.000	0	3	3	1.1	4	1	1	0	1	5	5.3
Oregon St.	02/02/2023		12:18	0-0	.000	0-0	.000	0-1	.000	0	1	1	1.1	2	2	1	0	0	0	5.1
Oregon	02/04/2023		11:06	0-0	.000	0-0	.000	0-0	.000	1	0	1	1.1	1	0	1	0	1	0	4.9
at Stanford	02/09/2023	*	21:40	2-5	.400	2-4	.500	1-2	.500	1	2	3	1.2	1	2	0	0	0	7	5.0
at California	02/11/2023		18:24	1-3	.333	0-0	.000	0-0	.000	0	2	2	1.2	2	0	1	0	1	2	4.8
Colorado	02/16/2023		13:24	0-2	.000	0-1	.000	0-0	.000	0	0	0	1.1	3	0	1	0	1	0	4.7
Utah	02/18/2023		15:10	0-0	.000	0-0	.000	0-0	.000	0	1	1	1.1	1	3	0	0	0	0	4.5
Totals		2	457:16	44-106	.415	20-53	.377	18-22	.818	8	24	32	1.1	51	24	33	1	19	126	4.5

Games Played	Minutes/ game	Points/ game	FG Pct	3FG Pct	FT Pct	Rebounds/ game	Assists/ game	Turnovers/ game	Assist/Turnover ratio	Steals/ game	Blocks/ game
28	16.3	4.5	41.5	37.7	81.8	1.1	0.9	1.2	0.7	0.7	0.0

#### **#4 CAMBRIDGE JR., Desmond**

				Tota	ı	3-Point	ers	Free th	rows		Rebo	unds	5							
Opponent	Date	GS	MIN	FG-FGA	PCT	3FG-3FGA	PCT	FT-FTA	PCT	OFF	DEF	тот	AVG	PF	Α	то	BLK	STL	PTS	AVG
Tarleton St.	11/07/2022		15:09	1-5	.200	0-3	.000	2-2	1.000	1	4	5	5.0	3	0	0	1	2	4	4.0
at Texas Southern	11/13/2022	*	23:00	1-7	.143	0-4	.000	0-0	.000	1	0	1	3.0	0	3	0	0	1	2	3.0
vs VCU	11/16/2022	*	19:23	5-10	.500	0-3	.000	0-1	.000	1	2	3	3.0	4	1	0	0	2	10	5.3
vs Michigan	11/17/2022	*	26:51	6-12	.500	4-8	.500	4-4	1.000	0	1	1	2.5	2	0	2	0	1	20	9.0
Grambling	11/22/2022	*	25:28	1-6	.167	1-5	.200	0-0	.000	0	2	2	2.4	2	1	0	2	0	3	7.8
Alcorn	11/27/2022	*	24:50	4-11	.364	1-6	.167	0-1	.000	0	3	3	2.5	2	3	3	2	0	9	8.0
at Colorado	12/01/2022	*	29:15	4-12	.333	3-8	.375	0-0	.000	0	3	3	2.6	2	5	3	0	4	11	8.4
Stanford	12/04/2022	*	23:21	6-12	.500	2-7	.286	5-6	.833	0	5	5	2.9	4	3	1	0	5	19	9.8
at SMU	12/07/2022	*	26:40	2-11	.182	2-7	.286	0-0	.000	2	2	4	3.0	2	2	0	1	2	6	9.3
vs Creighton	12/12/2022	*	18:00	7-11	.636	5-7	.714	0-0	.000	1	4	5	3.2	4	1	1	0	0	19	10.3
San Diego	12/18/2022	*	28:06	8-14	.571	5-11	.455	2-3	.667	0	5	5	3.4	0	1	0	1	2	23	11.5
Arizona	12/31/2022	*	22:16	3-12	.250	1-7	.143	0-0	.000	1	1	2	3.3	5	0	1	0	0	7	11.1
Washington St.	01/05/2023	*	31:03	4-6	.667	2-4	.500	3-4	.750	0	5	5	3.4	2	3	2	0	1	13	11.2
Washington	01/08/2023	*	25:08	2-9	.222	2-6	.333	0-0	.000	1	2	3	3.4	3	7	0	2	0	6	10.9
at Oregon	01/12/2023	*	27:44	8-16	.500	3-8	.375	2-2	1.000	1	2	3	3.3	2	3	3	1	3	21	11.5
at Oregon St.	01/14/2023	*	31:55	8-14	.571	4-7	.571	1-4	.250	0	1	1	3.2	1	1	2	2	1	21	12.1
UCLA	01/19/2023	*	29:41	6-14	.429	3-7	.429	0-0	.000	0	3	3	3.2	2	1	3	0	1	15	12.3
Southern California	01/21/2023	*	31:31	6-16	.375	3-11	.273	2-2	1.000	3	1	4	3.2	0	3	1	0	4	17	12.6
at Washington	01/26/2023	*	42:27	10-24	.417	4-13	.308	2-2	1.000	1	5	6	3.4	3	3	4	0	2	26	13.3
at Washington St.	01/28/2023	*	31:45	5-12	.417	2-4	.500	3-3	1.000	1	2	3	3.4	1	1	1	0	1	15	13.4
Oregon St.	02/02/2023	*	34:19	4-8	.500	3-5	.600	7-8	.875	2	3	5	3.4	2	4	0	0	2	18	13.6
Oregon	02/04/2023	*	31:13	2-8	.250	2-6	.333	0-0	.000	0	4	4	3.5	1	3	3	0	1	6	13.2
at Stanford	02/09/2023	*	30:09	5-13	.385	3-9	.333	0-0	.000	2	2	4	3.5	0	1	0	1	0	13	13.2
at California	02/11/2023	*	36:38	6-15	.400	4-13	.308	8-8	1.000	3	0	3	3.5	0	3	1	1	2	24	13.7
Colorado	02/16/2023	*	30:08	5-16	.313	2-11	.182	0-0	.000	0	5	5	3.5	2	2	0	1	1	12	13.6
Utah	02/18/2023	*	27:45	7-16	.438	1-8	.125	0-0	.000	0	3	3	3.5	3	4	2	0	4	15	13.7
at Arizona	02/25/2023	*	32:01	8-16	.500	3-8	.375	0-0	.000	1	3	4	3.5	0	4	1	0	1	19	13.9
Totals		26	755:46	134-326	.411	65-196	.332	41-50	.820	22	73	95	3.5	52	63	34	15	43	374	13.9

Games Played	Minutes/ game	Points/ game	FG Pct	3FG Pct	FT Pct	Rebounds/ game	Assists/ game	Turnovers/ game	Assist/Turnover ratio	Steals/ game	Blocks/ game
27	28.0	13.9	41.1	33.2	82.0	3.5	2.3	1.3	1.9	1.6	0.6

# **#5 NEAL, Jamiya**

	-			Tota	al	3-Point	ers	Free th	irows	ı	Rebo	unds	;							
Opponent	Date	GS	MIN	FG-FGA	PCT	3FG-3FGA	PCT	FT-FTA	PCT	OFF	DEF	тот	AVG	PF	Α	то	BLK	STL	PTS	AVG
Grambling	11/22/2022		11:03	1-3	.333	0-0	.000	1-2	.500	0	2	2	2.0	2	3	1	0	1	3	3.0
Alcorn	11/27/2022		16:15	0-2	.000	0-2	.000	2-3	.667	0	3	3	2.5	0	4	2	1	1	2	2.5
at Colorado	12/01/2022		22:32	2-3	.667	0-1	.000	2-3	.667	0	3	3	2.7	3	1	3	0	0	6	3.7
Stanford	12/04/2022		21:56	2-3	.667	1-1	1.000	2-4	.500	0	2	2	2.5	3	1	2	0	1	7	4.5
at SMU	12/07/2022		16:23	1-2	.500	0-1	.000	0-0	.000	0	2	2	2.4	1	3	0	0	0	2	4.0
vs Creighton	12/12/2022		20:30	3-7	.429	0-2	.000	0-0	.000	0	3	3	2.5	1	2	1	0	1	6	4.3
San Diego	12/18/2022		10:29	3-7	.429	1-3	.333	0-0	.000	0	4	4	2.7	1	0	0	0	0	7	4.7
at San Francisco	12/21/2022	*	22:56	4-8	.500	1-3	.333	2-2	1.000	1	4	5	3.0	2	0	1	0	0	11	5.5
Arizona	12/31/2022		11:44	0-2	.000	0-2	.000	0-0	.000	0	0	0	2.7	0	0	0	0	1	0	4.9
Washington St.	01/05/2023		11:16	1-5	.200	1-3	.333	0-0	.000	0	0	0	2.4	1	3	0	0	2	3	4.7
Washington	01/08/2023		24:58	6-8	.750	2-4	.500	0-0	.000	1	11	12	3.3	2	3	3	0	0	14	5.5
at Oregon	01/12/2023		12:16	0-2	.000	0-1	.000	1-2	.500	1	1	2	3.2	0	3	1	0	0	1	5.2
at Oregon St.	01/14/2023		11:55	2-3	.667	2-3	.667	0-0	.000	0	3	3	3.2	2	1	1	0	1	6	5.2
UCLA	01/19/2023		05:05	0-1	.000	0-0	.000	0-0	.000	0	1	1	3.0	2	0	1	0	0	0	4.9
Southern California	01/21/2023		22:35	1-4	.250	0-2	.000	2-2	1.000	0	5	5	3.1	4	3	2	1	0	4	4.8
at Washington	01/26/2023		09:40	0-1	.000	0-1	.000	0-0	.000	0	2	2	3.1	1	1	0	0	0	0	4.5
at Washington St.	01/28/2023		20:10	0-4	.000	0-2	.000	0-0	.000	0	3	3	3.1	0	3	0	0	0	0	4.2
Oregon St.	02/02/2023		10:24	1-4	.250	1-2	.500	0-0	.000	1	4	5	3.2	0	2	1	0	0	3	4.2
Oregon	02/04/2023		02:29	0-0	.000	0-0	.000	0-0	.000	0	0	0	3.0	1	0	2	0	0	0	3.9
at Stanford	02/09/2023		11:40	2-6	.333	0-3	.000	0-0	.000	0	3	3	3.0	0	0	0	0	0	4	4.0
at California	02/11/2023		10:14	0-1	.000	0-1	.000	0-0	.000	1	2	3	3.0	3	0	2	0	0	0	3.8
Colorado	02/16/2023		15:21	2-8	.250	0-4	.000	0-0	.000	1	2	3	3.0	0	0	1	0	3	4	3.8
Utah	02/18/2023		09:37	1-3	.333	0-0	.000	0-0	.000	1	0	1	2.9	1	0	0	0	1	2	3.7
at Arizona	02/25/2023		27:12	5-9	.556	2-5	.400	0-0	.000	0	5	5	3.0	1	3	0	1	3	12	4.0
Totals		1	358:39	37-96	.385	11-46	.239	12-18	.667	7	65	72	3.0	31	36	24	3	15	97	4.0

Games Played	Minutes/ game	Points/ game	FG Pct	3FG Pct	FT Pct	Rebounds/ game	Assists/ game	Turnovers/ game	Assist/Turnover ratio	Steals/ game	Blocks/ game
24	14.9	4.0	38.5	23.9	66.7	3.0	1.5	1.0	1.5	0.6	0.1

# **#10 COLLINS, Frankie**

				Tota	al	3-Point	ers	Free th	rows		Rebo	unds								
Opponent	Date	GS	MIN	FG-FGA	PCT	3FG-3FGA	PCT	FT-FTA	PCT	OFF	DEF	TOT	AVG	PF	Α	то	BLK	STL	PTS	AVG
Tarleton St.	11/07/2022	*	37:02	8-24	.333	4-11	.364	1-4	.250	0	3	3	3.0	4	4	6	1	3	21	21.0
Northern Ariz.	11/10/2022	*	30:34	2-4	.500	0-0	.000	1-2	.500	0	3	3	3.0	0	8	4	0	2	5	13.0
at Texas Southern	11/13/2022	*	36:00	7-14	.500	1-3	.333	8-9	.889	1	7	8	4.7	0	3	5	1	1	23	16.3
vs VCU	11/16/2022	*	31:38	4-9	.444	0-2	.000	7-10	.700	0	6	6	5.0	3	4	3	0	3	15	16.0
vs Michigan	11/17/2022	*	17:55	2-5	.400	0-0	.000	0-0	.000	1	2	3	4.6	4	5	4	0	2	4	13.6
Grambling	11/22/2022	*	25:33	1-4	.250	1-2	.500	8-10	.800	0	6	6	4.8	0	7	2	0	0	11	13.2
Alcorn	11/27/2022	*	30:48	3-6	.500	1-2	.500	4-5	.800	0	5	5	4.9	3	5	1	0	0	11	12.9
Stanford	12/04/2022	*	27:30	5-11	.455	1-4	.250	0-0	.000	0	4	4	4.8	3	5	5	0	2	11	12.6
at SMU	12/07/2022	*	30:34	3-9	.333	0-2	.000	5-6	.833	0	1	1	4.3	2	5	2	1	1	11	12.4
vs Creighton	12/12/2022	*	28:24	1-12	.083	1-3	.333	2-5	.400	2	3	5	4.4	1	6	2	0	1	5	11.7
San Diego	12/18/2022	*	28:57	5-9	.556	2-2	1.000	0-0	.000	2	3	5	4.5	2	11	2	0	4	12	11.7
at San Francisco	12/21/2022	*	31:24	3-16	.188	0-3	.000	2-7	.286	4	2	6	4.6	2	3	2	0	0	8	11.4
Arizona	12/31/2022	*	21:47	6-12	.500	0-3	.000	0-2	.000	0	5	5	4.6	4	6	1	0	1	12	11.5
Washington St.	01/05/2023	*	27:38	2-5	.400	0-0	.000	2-3	.667	0	7	7	4.8	4	2	2	0	0	6	11.1
Washington	01/08/2023	*	19:01	2-6	.333	1-2	.500	5-6	.833	1	0	1	4.5	2	2	1	0	0	10	11.0
at Oregon	01/12/2023	*	27:21	3-8	.375	1-3	.333	2-2	1.000	1	5	6	4.6	1	8	0	0	1	9	10.9
at Oregon St.	01/14/2023	*	25:28	4-7	.571	0-1	.000	4-8	.500	1	3	4	4.6	3	2	0	1	2	12	10.9
UCLA	01/19/2023	*	29:38	2-3	.667	2-2	1.000	0-0	.000	0	3	3	4.5	2	3	4	0	0	6	10.7
Southern California	01/21/2023	*	28:10	3-6	.500	0-2	.000	0-2	.000	0	1	1	4.3	1	3	0	0	1	6	10.4
at Washington	01/26/2023	*	34:30	5-10	.500	3-6	.500	2-2	1.000	2	4	6	4.4	4	6	3	1	4	15	10.7
at Washington St.	01/28/2023	*	31:45	5-13	.385	0-2	.000	6-8	.750	2	4	6	4.5	3	1	1	1	3	16	10.9
Oregon St.	02/02/2023	*	30:25	3-6	.500	2-4	.500	5-8	.625	0	2	2	4.4	2	4	1	0	1	13	11.0
Oregon	02/04/2023	*	30:26	5-7	.714	1-2	.500	2-3	.667	0	6	6	4.4	3	4	2	0	0	13	11.1
at Stanford	02/09/2023	*	28:28	7-13	.538	1-3	.333	0-0	.000	0	3	3	4.4	1	3	3	0	1	15	11.3
at California	02/11/2023	*	34:52	3-10	.300	0-1	.000	4-6	.667	3	7	10	4.6	0	5	1	0	0	10	11.2
Colorado	02/16/2023	*	21:13	2-6	.333	0-0	.000	0-0	.000	0	4	4	4.6	3	2	2	0	2	4	10.9
Utah	02/18/2023		23:23	2-3	.667	0-0	.000	2-2	1.000	1	2	3	4.5	0	5	1	0	2	6	10.7
at Arizona	02/25/2023	*	22:59	0-5	.000	0-0	.000	1-2	.500	0	2	2	4.4	4	5	3	1	1	1	10.4
Totals		27	793:23	98-243	.403	22-65	.338	73-112	.652	21	103	124	4.4	61	127	63	7	38	291	10.4

Games Played	Minutes/ game	Points/ game	FG Pct	3FG Pct	FT Pct	Rebounds/ game	Assists/ game	Turnovers/ game	Assist/Turnover ratio	Steals/ game	Blocks/ game
28	28.3	10.4	40.3	33.8	65.2	4.4	4.5	2.3	2.0	1.4	0.3

# #11 HURLEY, Bobby

				Tota		3-Pointe	-	Free th			bou						
Opponent	Date	GS	MIN	FG-FGA	PCT	3FG-3FGA	PCT	FT-FTA	PCT	OFF D	EF T	OT AVG	PF .	A TO	) BLK	STL P	TS AVG
vs Michigan	11/17/2022		02:26	0-0	.000	0-0	.000	0-1	.000	0	0	0.0	0	0 (	0	0	0.0
Grambling	11/22/2022		03:29	1-4	.250	1-2	.500	0-0	.000	1	0	1 0.5	0	0 1	L 0	0	3 1.5
Washington	01/08/2023		00:27	0-0	.000	0-0	.000	0-0	.000	0	0	0 0.3	0	0 (	0	0	0 1.0
Totals		0	06:22	1-4	.250	1-2	.500	0-1	.000	1	0	1 0.3	0	0 1	L O	0	3 1.0

# **Player Averages**

Games Played	Minutes/ game	Points/ game	FG Pct	3FG Pct	FT Pct	Rebounds/ game	Assists/ game	Turnovers/ game	Assist/Turnover ratio	Steals/ game	Blocks/ game
3	2.1	1.0	25.0	50.0	0.0	0.3	0.0	0.3	0.0	0.0	0.0

# #12 BURNO, Micah

				Tota	al	3-Point	ers	Free th	rows	I	Rebo	unds	5							
Opponent	Date	GS	MIN	FG-FGA	PCT	3FG-3FGA	PCT	FT-FTA	PCT	OFF	DEF	тот	AVG	PF	Α	TO I	BLK	STL	PTS	AVG
vs Michigan	11/17/2022		02:26	0-0	.000	0-0	.000	1-2	.500	0	1	1	1.0	0	0	2	0	0	1	1.0
Grambling	11/22/2022		03:29	0-0	.000	0-0	.000	0-0	.000	0	0	0	0.5	1	0	0	0	0	0	0.5
at San Francisco	12/21/2022		01:34	0-0	.000	0-0	.000	0-0	.000	1	0	1	0.7	0	1	0	0	0	0	0.3
Washington	01/08/2023		00:27	0-0	.000	0-0	.000	0-0	.000	0	0	0	0.5	0	0	1	0	0	0	0.3
Totals		0	07:56	0-0	.000	0-0	.000	1-2	.500	1	1	2	0.5	1	1	3	0	0	1	0.3

Gan Play		Minutes/ game	Points/ game	FG Pct	3FG Pct	FT Pct	Rebounds/ game	Assists/ game	Turnovers/ game	Assist/Turnover ratio	Steals/ game	Blocks/ game
	4	2.0	0.3	0.0	0.0	50.0	0.5	0.3	0.8	0.3	0.0	0.0

# #14 BOAKYE, Enoch

				Tot	al	3-Pointe	ers	Free th	rows	F	Rebo	unds	5							
Opponent	Date	GS	MIN	FG-FGA	PCT	3FG-3FGA	PCT	FT-FTA	PCT	OFF	DEF	тот	AVG	PF	Α	то	BLK	STL	PTS	AVG
Tarleton St.	11/07/2022		01:36	0-0	.000	0-0	.000	0-0	.000	0	2	2	2.0	0	0	0	0	0	0	0.0
Northern Ariz.	11/10/2022		05:34	1-1	1.000	0-0	.000	1-2	.500	0	0	0	1.0	3	0	1	0	0	3	1.5
at Texas Southern	11/13/2022		07:00	0-1	.000	0-0	.000	0-0	.000	0	0	0	0.7	3	0	1	0	1	0	1.0
Alcorn	11/27/2022		01:52	1-1	1.000	0-0	.000	0-0	.000	0	1	1	0.8	1	0	0	1	0	2	1.3
at Colorado	12/01/2022		02:30	0-1	.000	0-0	.000	0-0	.000	1	1	2	1.0	0	0	0	0	0	0	1.0
Stanford	12/04/2022		01:37	0-0	.000	0-0	.000	0-0	.000	0	0	0	0.8	0	0	0	0	0	0	0.8
at SMU	12/07/2022		00:28	0-0	.000	0-0	.000	0-0	.000	0	1	1	0.9	0	0	0	0	0	0	0.7
San Diego	12/18/2022		00:59	0-0	.000	0-0	.000	0-0	.000	0	0	0	0.8	0	0	0	0	0	0	0.6
at San Francisco	12/21/2022		06:43	0-0	.000	0-0	.000	1-2	.500	1	0	1	0.8	0	0	0	0	0	1	0.7
Washington	01/08/2023		00:27	0-1	.000	0-0	.000	0-1	.000	0	1	1	0.8	0	0	0	1	0	0	0.6
at Oregon	01/12/2023		01:00	0-0	.000	0-0	.000	0-0	.000	0	0	0	0.7	0	0	0	0	0	0	0.5
UCLA	01/19/2023		03:39	1-1	1.000	0-0	.000	0-0	.000	0	0	0	0.7	0	1	0	1	0	2	0.7
at Washington	01/26/2023		02:35	0-0	.000	0-0	.000	0-0	.000	2	0	2	0.8	0	0	1	0	0	0	0.6
Oregon	02/04/2023		06:32	0-0	.000	0-0	.000	0-0	.000	1	0	1	0.8	2	1	0	0	0	0	0.6
at Stanford	02/09/2023		10:25	1-1	1.000	0-0	.000	0-0	.000	0	1	1	8.0	2	0	0	1	0	2	0.7
at California	02/11/2023		02:13	1-2	.500	0-0	.000	0-0	.000	0	0	0	8.0	1	0	1	0	0	2	0.8
Totals		0	55:10	5-9	.556	0-0	.000	2-5	.400	5	7	12	0.8	12	2	4	4	1	12	0.8

# **Player Averages**

Games Played	Minutes/ game	Points/ game	FG Pct	3FG Pct	FT Pct	Rebounds/ game	Assists/ game	Turnovers/ game	Assist/Turnover ratio	Steals/ game	Blocks/ game
16	3.4	0.8	55.6	0.0	40.0	8.0	0.1	0.3	0.5	0.1	0.3

#### **#15 OLMSTED, John**

" IS OF 110	, ,																		
				Tota	al	3-Point	ers	Free th	rows		Rebo	unds	5						
Opponent	Date	GS	MIN	FG-FGA	PCT	3FG-3FGA	PCT	FT-FTA	PCT	OFF	DEF	тот	AVG	PF A	то	BLK	STL	PTS	AVC
Tarleton St.	11/07/2022		02:29	0-0	.000	0-0	.000	1-2	.500	0	0	0	0.0	0 0	0	0	0	1	1.0
vs Michigan	11/17/2022		02:53	0-0	.000	0-0	.000	0-0	.000	0	0	0	0.0	0 0	0	1	0	0	0.5
Grambling	11/22/2022		02:05	0-0	.000	0-0	.000	0-0	.000	0	1	1	0.3	2 0	0	0	0	0	0.3
Alcorn	11/27/2022		00:24	0-0	.000	0-0	.000	0-0	.000	0	1	1	0.5	0 0	0	0	0	0	0.3
San Diego	12/18/2022		00:59	0-0	.000	0-0	.000	0-0	.000	0	0	0	0.4	0 0	0	0	0	0	0.2
Washington	01/08/2023		00:27	0-0	.000	0-0	.000	0-0	.000	0	0	0	0.3	0 0	0	0	0	0	0.2
at California	02/11/2023		04:59	0-0	.000	0-0	.000	0-0	.000	0	1	1	0.4	0 0	0	0	0	0	0.1
Totals		0	14:15	0-0	.000	0-0	.000	1-2	.500	0	3	3	0.4	2 0	0	1	0	1	0.1

# Player Averages

Games Played	Minutes/ game	Points/ game	FG Pct	3FG Pct	FT Pct	Rebounds/ game	Assists/ game	Turnovers/ game	Assist/Turnover ratio	Steals/ game	Blocks/ game
7	2.0	0.1	0.0	0.0	50.0	0.4	0.0	0.0	0.0	0.0	0.1

# #20 RONZONE, Cade

				Tota	al	3-Pointe	ers	Free th	rows	R	lebo	unds								
Opponent	Date	GS	MIN	FG-FGA	PCT	3FG-3FGA	PCT	FT-FTA	PCT	OFF I	DEF	TOT	AVG	PF	A٦	TO B	3LK	STLF	PTS AN	/G
Grambling	11/22/2022		01:24	0-0	.000	0-0	.000	1-2	.500	0	0	0	0.0	0	0	0	0	0	1 1	.0
Washington	01/08/2023		00:27	0-0	.000	0-0	.000	0-0	.000	0	0	0	0.0	1	0	0	0	0	0 0	.5
Totals		0	01:51	0-0	.000	0-0	.000	1-2	.500	0	0	0	0.0	1	0	0	0	0	1 0	.5

Games Played	Minutes/ game	Points/ game	FG Pct	3FG Pct	FT Pct	Rebounds/ game	Assists/ game	Turnovers/ game	Assist/Turnover ratio	Steals/ game	Blocks/ game
2	0.9	0.5	0.0	0.0	50.0	0.0	0.0	0.0	0.0	0.0	0.0

# #22 WASHINGTON, Warren

				Tot	al	3-Pointe	ers	Free ti	nrows		Rebo	unds								
Opponent	Date	GS	MIN	FG-FGA	PCT	3FG-3FGA	PCT	FT-FTA	PCT	OFF	DEF	TOT	AVG	PF	Α	то	BLK	STL	PTS	AVG
Tarleton St.	11/07/2022	*	12:30	0-0	.000	0-0	.000	1-2	.500	2	1	3	3.0	5	0	2	2	0	1	1.0
Northern Ariz.	11/10/2022	*	25:32	5-6	.833	0-0	.000	2-5	.400	2	2	4	3.5	2	0	1	1	0	12	6.5
at Texas Southern	11/13/2022	*	29:00	4-10	.400	0-0	.000	2-2	1.000	5	9	14	7.0	2	0	1	4	0	10	7.7
vs VCU	11/16/2022	*	22:27	3-4	.750	0-0	.000	0-0	.000	1	3	4	6.3	5	2	1	1	1	6	7.3
vs Michigan	11/17/2022	*	21:54	2-3	.667	0-0	.000	0-0	.000	3	5	8	6.6	2	1	0	2	1	4	6.6
Grambling	11/22/2022	*	18:56	4-4	1.000	0-0	.000	3-5	.600	2	5	7	6.7	3	3	1	2	1	11	7.3
Alcorn	11/27/2022	*	20:53	5-5	1.000	0-0	.000	4-6	.667	2	5	7	6.7	1	1	0	2	0	14	8.3
at Colorado	12/01/2022	*	28:03	3-6	.500	0-0	.000	0-1	.000	1	5	6	6.6	1	4	2	1	1	6	8.0
Stanford	12/04/2022	*	31:12	3-4	.750	0-0	.000	1-2	.500	3	7	10	7.0	0	3	0	2	1	7	7.9
at SMU	12/07/2022	*	24:58	3-9	.333	0-0	.000	0-2	.000	4	3	7	7.0	3	1	1	1	1	6	7.7
vs Creighton	12/12/2022	*	19:04	2-4	.500	0-0	.000	3-5	.600	4	6	10	7.3	4	0	3	2	0	7	7.6
San Diego	12/18/2022	*	29:31	5-7	.714	0-0	.000	8-8	1.000	2	4	6	7.2	2	2	1	5	1	18	8.5
at San Francisco	12/21/2022	*	19:58	1-2	.500	0-0	.000	0-2	.000	2	4	6	7.1	0	0	2	1	0	2	8.0
Arizona	12/31/2022	*	26:15	3-4	.750	0-0	.000	0-0	.000	1	6	7	7.1	2	4	0	3	0	6	7.9
Washington St.	01/05/2023	*	27:57	9-10	.900	0-0	.000	0-1	.000	0	2	2	6.7	3	4	2	1	1	18	8.5
Washington	01/08/2023	*	31:57	3-6	.500	0-0	.000	1-1	1.000	3	9	12	7.1	3	3	0	3	0	7	8.4
at Oregon	01/12/2023	*	27:19	3-3	1.000	0-0	.000	4-5	.800	2	6	8	7.1	3	2	0	2	0	10	8.5
at Oregon St.	01/14/2023	*	27:00	1-5	.200	0-0	.000	0-0	.000	1	6	7	7.1	5	0	3	1	1	2	8.2
UCLA	01/19/2023	*	32:40	2-4	.500	0-0	.000	5-6	.833	1	6	7	7.1	2	2	1	3	0	9	8.2
Southern California	01/21/2023	*	34:34	7-12	.583	0-0	.000	7-9	.778	5	3	8	7.2	1	2	3	2	2	21	8.9
at Washington	01/26/2023	*	37:43	1-6	.167	0-0	.000	0-2	.000	0	8	8	7.2	2	2	0	2	1	2	8.5
at Washington St.	01/28/2023	*	33:13	4-9	.444	0-0	.000	4-6	.667	1	5	6	7.1	2	1	5	3	0	12	8.7
Oregon St.	02/02/2023	*	27:50	4-8	.500	0-0	.000	0-1	.000	0	4	4	7.0	2	2	2	0	0	8	8.7
Oregon	02/04/2023	*	25:05	4-10	.400	0-0	.000	0-0	.000	3	4	7	7.0	5	1	1	0	1	8	8.6
Colorado	02/16/2023	*	23:39	3-5	.600	0-0	.000	0-0	.000	2	3	5	6.9	1	1	1	0	0	6	8.5
Utah	02/18/2023	*	31:36	7-9	.778	0-0	.000	4-6	.667	1	3	4	6.8	3	0	1	4	0	18	8.9
at Arizona	02/25/2023	*	20:05	7-8	.875	0-0	.000	2-3	.667	0	3	3	6.7	4	0	1	0	0	16	9.1
Totals		27	710:51	98-163	.601	0-0	.000	51-80	.638	53	127	180	6.7	68	41	35	50	13	247	9.1

Games Played	Minutes/ game	Points/ game	FG Pct	3FG Pct	FT Pct	Rebounds/ game	Assists/ game	Turnovers/ game	Assist/Turnover ratio	Steals/ game	Blocks/ game
27	26.3	9.1	60.1	0.0	63.8	6.7	1.5	1.3	1.2	0.5	1.9

# #24 BRENNAN, Duke

				Tot	al	3-Pointe	ers	Free tl	hrows		Rebo	unds	5							
Opponent	Date	GS	MIN	FG-FGA	PCT	3FG-3FGA	PCT	FT-FTA	PCT	OFF	DEF	тот	AVG	PF	Α	то	BLK	STL	PTS	AVG
Tarleton St.	11/07/2022		08:52	2-3	.667	0-0	.000	0-0	.000	3	0	3	3.0	4	0	1	0	1	4	4.0
Northern Ariz.	11/10/2022		05:25	0-0	.000	0-0	.000	0-0	.000	0	1	1	2.0	0	0	0	1	0	0	2.0
at Texas Southern	11/13/2022		12:00	0-0	.000	0-0	.000	1-2	.500	1	1	2	2.0	2	0	0	0	1	1	1.7
vs VCU	11/16/2022		09:54	1-2	.500	0-0	.000	3-4	.750	2	1	3	2.3	1	0	2	1	0	5	2.5
vs Michigan	11/17/2022		15:44	2-2	1.000	0-0	.000	0-0	.000	0	0	0	1.8	4	0	1	1	0	4	2.8
Grambling	11/22/2022		09:51	1-1	1.000	0-0	.000	0-0	.000	1	1	2	1.8	2	0	0	1	0	2	2.7
Alcorn	11/27/2022		13:15	2-3	.667	0-0	.000	2-2	1.000	0	4	4	2.1	1	0	0	1	0	6	3.1
at Colorado	12/01/2022		06:48	0-0	.000	0-0	.000	0-2	.000	0	1	1	2.0	3	0	0	1	0	0	2.8
Stanford	12/04/2022		07:03	0-1	.000	0-0	.000	0-0	.000	2	2	4	2.2	1	0	2	1	1	0	2.4
at SMU	12/07/2022		11:16	3-6	.500	0-0	.000	0-0	.000	3	1	4	2.4	2	0	1	0	0	6	2.8
vs Creighton	12/12/2022		04:39	0-0	.000	0-0	.000	0-0	.000	0	0	0	2.2	0	0	0	0	0	0	2.5
San Diego	12/18/2022		06:36	0-0	.000	0-0	.000	0-2	.000	0	1	1	2.1	3	0	0	0	0	0	2.3
at San Francisco	12/21/2022		18:55	3-3	1.000	0-0	.000	6-8	.750	5	1	6	2.4	1	0	0	0	1	12	3.1
Arizona	12/31/2022		14:45	2-3	.667	0-0	.000	2-2	1.000	4	2	6	2.6	2	0	0	1	0	6	3.3
Washington St.	01/05/2023		10:07	1-2	.500	0-0	.000	1-2	.500	0	1	1	2.5	0	0	0	0	0	3	3.3
Washington	01/08/2023		07:00	1-2	.500	0-0	.000	0-0	.000	3	0	3	2.6	0	0	0	0	0	2	3.2
at Oregon	01/12/2023		10:36	1-2	.500	0-0	.000	1-1	1.000	2	2	4	2.6	4	0	0	1	0	3	3.2
at Oregon St.	01/14/2023		10:09	0-0	.000	0-0	.000	0-0	.000	0	1	1	2.6	1	0	1	3	0	0	3.0
UCLA	01/19/2023		03:30	0-1	.000	0-0	.000	0-0	.000	0	0	0	2.4	2	0	0	0	0	0	2.8
Southern California	01/21/2023		05:26	1-1	1.000	0-0	.000	0-0	.000	1	0	1	2.4	1	0	1	0	0	2	2.8
at Washington	01/26/2023		04:42	0-1	.000	0-0	.000	0-0	.000	1	1	2	2.3	2	0	0	0	0	0	2.7
at Washington St.	01/28/2023		04:16	1-2	.500	0-0	.000	0-0	.000	1	2	3	2.4	2	1	2	1	0	2	2.6
Oregon St.	02/02/2023		05:39	1-2	.500	0-0	.000	1-2	.500	1	1	2	2.3	3	0	0	0	0	3	2.7
Oregon	02/04/2023		02:29	0-0	.000	0-0	.000	0-0	.000	0	1	1	2.3	1	0	0	0	0	0	2.5
at Stanford	02/09/2023		18:08	0-0	.000	0-0	.000	0-0	.000	1	0	1	2.2	4	0	0	2	1	0	2.4
at California	02/11/2023	*	27:24	2-4	.500	0-0	.000	5-5	1.000	3	4	7	2.4	3	1	1	1	1	9	2.7
Colorado	02/16/2023		11:40	0-1	.000	0-0	.000	2-4	.500	3	0	3	2.4	2	1	0	0	0	2	2.7
Utah	02/18/2023		07:31	0-3	.000	0-0	.000	0-0	.000	1	2	3	2.5	3	0	1	0	0	0	2.6
at Arizona	02/25/2023		08:02	1-1	1.000	0-0	.000	0-0	.000	0	2	2	2.4	1		0	0	0	2	2.6
Totals		1	281:43	25-46	.543	0-0	.000	24-36	.667	38	33	71	2.4	55	3	13	16	6	74	2.6

Games Played	Minutes/ game	Points/ game	FG Pct	3FG Pct	FT Pct	Rebounds/ game	Assists/ game	Turnovers/ game	Assist/Turnover ratio	Steals/ game	Blocks/ game
29	9.7	2.6	54.3	0.0	66.7	2.4	0.1	0.4	0.2	0.2	0.6

# #25 WILLIAMS, Jordan

				Tota	al	3-Pointe	ers	Free th	rows	Reb	ound	5					
Opponent	Date	GS	MIN	FG-FGA	PCT	3FG-3FGA	PCT	FT-FTA	PCT	OFF DEF	тот	AVG	PF A	TO	BLK	STL	PTS AVG
Grambling	11/22/2022		03:29	0-0	.000	0-0	.000	0-0	.000	0 0	0	0.0	0 1	0	0	0	0.0
Totals		0	03:29	0-0	.000	0-0	.000	0-0	.000	0 0	0	0.0	0 1	0	0	0	0.0

# **Player Averages**

Games Played	Minutes/ game	Points/ game	FG Pct	3FG Pct	FT Pct	Rebounds/ game	Assists/ game	Turnovers/ game	Assist/Turnover ratio	Steals/ game	Blocks/ game
1	3.5	0.0	0.0	0.0	0.0	0.0	1.0	0.0	1.0	0.0	0.0

# **#32 GAFFNEY, Alonzo**

				Tot	al	3-Point	ers	Free ti	hrows	F	Rebo	unds	5							
Opponent	Date	GS	MIN	FG-FGA	PCT	3FG-3FGA	PCT	FT-FTA	PCT	OFF	DEF	тот	AVG	PF	Α	то	BLK	STL	PTS	AVG
Tarleton St.	11/07/2022		29:25	2-4	.500	0-1	.000	1-3	.333	0	6	6	6.0	4	0	1	2	0	5	5.0
Northern Ariz.	11/10/2022		20:01	0-1	.000	0-0	.000	2-2	1.000	1	3	4	5.0	5	1	4	0	2	2	3.5
at Texas Southern	11/13/2022	*	20:00	0-2	.000	0-1	.000	0-0	.000	0	2	2	4.0	1	1	1	2	0	0	2.3
vs VCU	11/16/2022		18:56	0-2	.000	0-1	.000	0-0	.000	1	3	4	4.0	0	1	0	0	1	0	1.8
vs Michigan	11/17/2022		13:03	0-0	.000	0-0	.000	0-0	.000	0	5	5	4.2	4	1	0	1	0	0	1.4
Grambling	11/22/2022		18:13	2-5	.400	1-2	.500	2-2	1.000	2	4	6	4.5	1	0	2	0	1	7	2.3
Alcorn	11/27/2022		21:39	3-4	.750	2-3	.667	2-2	1.000	1	2	3	4.3	1	1	0	2	1	10	3.4
at Colorado	12/01/2022		15:18	1-3	.333	1-3	.333	0-0	.000	0	1	1	3.9	2	0	0	0	1	3	3.4
Stanford	12/04/2022		06:59	0-2	.000	0-2	.000	0-0	.000	1	0	1	3.6	1	0	0	0	0	0	3.0
at SMU	12/07/2022		20:48	4-5	.800	1-1	1.000	0-0	.000	2	2	4	3.6	4	0	0	1	1	9	3.6
vs Creighton	12/12/2022		24:44	1-2	.500	1-2	.500	0-0	.000	0	4	4	3.6	1	1	1	0	0	3	3.5
San Diego	12/18/2022		10:57	0-2	.000	0-2	.000	0-0	.000	0	0	0	3.3	4	1	0	0	0	0	3.3
at San Francisco	12/21/2022		15:04	1-6	.167	1-5	.200	0-0	.000	0	2	2	3.2	4	0	1	0	0	3	3.2
Arizona	12/31/2022		20:05	3-9	.333	1-5	.200	0-0	.000	1	2	3	3.2	2	1	3	0	0	7	3.5
Washington St.	01/05/2023		10:52	2-4	.500	0-1	.000	0-0	.000	2	0	2	3.1	2	0	0	0	1	4	3.5
Washington	01/08/2023		12:56	0-4	.000	0-0	.000	0-0	.000	1	0	1	3.0	0	1	1	0	1	0	3.3
at Oregon	01/12/2023		14:19	0-1	.000	0-1	.000	0-0	.000	0	3	3	3.0	2	2	1	0	0	0	3.1
at Oregon St.	01/14/2023		13:22	1-1	1.000	0-0	.000	2-2	1.000	0	0	0	2.8	2	0	1	0	0	4	3.2
UCLA	01/19/2023		09:33	0-1	.000	0-1	.000	0-2	.000	0	1	1	2.7	0	0	0	0	0	0	3.0
Southern California	01/21/2023		14:46	1-5	.200	0-2	.000	0-0	.000	0	1	1	2.7	0	0	1	0	0	2	3.0
at Washington	01/26/2023		07:10	1-5	.200	0-1	.000	0-0	.000	0	0	0	2.5	1	1	0	0	0	2	2.9
at Washington St.	01/28/2023	*	14:50	0-2	.000	0-2	.000	0-0	.000	0	1	1	2.5	3	1	0	0	0	0	2.8
Oregon St.	02/02/2023		14:23	2-2	1.000	0-0	.000	0-0	.000	0	3	3	2.5	2	0	1	2	0	4	2.8
Oregon	02/04/2023		18:46	1-4	.250	1-3	.333	2-2	1.000	1	4	5	2.6	2	1	2	3	1	5	2.9
at Stanford	02/09/2023	*	18:15	0-3	.000	0-3	.000	0-2	.000	1	4	5	2.7	2	0	2	0	0	0	2.8
at California	02/11/2023		28:41	2-8	.250	0-2	.000	0-0	.000	3	10	13	3.1	3	0	0	1	1	4	2.8
Colorado	02/16/2023		15:55	0-2	.000	0-0	.000	0-0	.000	1	1	2	3.0	1	0	0	0	0	0	2.7
Utah	02/18/2023		11:41	0-0	.000	0-0	.000	0-0	.000	0	1	1	3.0	2	0	0	2	0	0	2.6
at Arizona	02/25/2023		18:30	4-6	.667	2-4	.500	0-0	.000	2	0	2	2.9	5	2	1	0	2	10	2.9
Totals		3	479:10	31-95	.326	11-48	.229	11-17	.647	20	65	85	2.9	61	16	23	16	13	84	2.9

Games Played	Minutes/ game	Points/ game	FG Pct	3FG Pct	FT Pct	Rebounds/ game	Assists/ game	Turnovers/ game	Assist/Turnover ratio	Steals/ game	Blocks/ game
29	16.5	2.9	32.6	22.9	64.7	2.9	0.6	0.8	0.7	0.4	0.6

# #35 CAMBRIDGE, Devan

				Tota	ıl	3-Point	ers	Free th	nrows		Rebo	unds	;							
Opponent	Date	GS	MIN	FG-FGA	PCT	3FG-3FGA	PCT	FT-FTA	PCT	OFF	DEF	тот	AVG	PF	Α	то	BLK	STL	PTS	<b>AVG</b>
Tarleton St.	11/07/2022	*	23:43	1-7	.143	0-2	.000	1-3	.333	4	6	10	10.0	3	0	3	4	1	3	3.0
Northern Ariz.	11/10/2022	*	28:06	5-8	.625	3-3	1.000	3-6	.500	2	4	6	8.0	3	2	2	1	1	16	9.5
at Texas Southern	11/13/2022	*	29:00	2-7	.286	1-4	.250	0-0	.000	0	1	1	5.7	3	1	2	1	1	5	8.0
vs VCU	11/16/2022	*	30:08	1-6	.167	1-3	.333	2-2	1.000	4	3	7	6.0	2	0	1	0	0	5	7.3
vs Michigan	11/17/2022	*	26:26	2-2	1.000	1-1	1.000	2-2	1.000	1	5	6	6.0	2	0	3	1	0	7	7.2
Grambling	11/22/2022	*	26:02	7-8	.875	0-1	.000	2-4	.500	1	2	3	5.5	1	1	1	1	0	16	8.7
Alcorn	11/27/2022	*	22:01	5-8	.625	2-3	.667	2-2	1.000	2	5	7	5.7	1	0	2	0	0	14	9.4
at Colorado	12/01/2022	*	28:53	7-12	.583	1-4	.250	3-3	1.000	1	3	4	5.5	1	0	0	1	0	18	10.5
Stanford	12/04/2022	*	29:40	5-7	.714	0-2	.000	2-2	1.000	0	3	3	5.2	3	1	3	0	1	12	10.7
at SMU	12/07/2022	*	22:30	5-6	.833	3-4	.750	0-0	.000	0	2	2	4.9	0	1	0	0	0	13	10.9
vs Creighton	12/12/2022	*	31:24	2-4	.500	1-2	.500	2-3	.667	5	5	10	5.4	3	1	1	1	0	7	10.5
San Diego	12/18/2022	*	29:36	4-8	.500	1-1	1.000	4-6	.667	7	4	11	5.8	2	3	1	1	0	13	10.8
at San Francisco	12/21/2022	*	20:20	1-5	.200	1-3	.333	3-5	.600	1	2	3	5.6	3	1	2	0	1	6	10.4
Arizona	12/31/2022	*	18:55	2-8	.250	0-4	.000	5-6	.833	0	2	2	5.4	5	0	2	1	0	9	10.3
Washington St.	01/05/2023	*	28:45	2-5	.400	1-2	.500	2-3	.667	1	5	6	5.4	1	2	1	0	1	7	10.1
Washington	01/08/2023	*	26:28	9-14	.643	0-2	.000	0-2	.000	1	3	4	5.3	2	3	1	2	2	18	10.6
at Oregon	01/12/2023	*	26:46	6-9	.667	1-2	.500	1-2	.500	2	3	5	5.3	2	1	1	0	1	14	10.8
at Oregon St.	01/14/2023	*	29:25	5-8	.625	1-2	.500	2-4	.500	5	3	8	5.4	2	0	3	1	1	13	10.9
UCLA	01/19/2023	*	30:38	3-9	.333	0-4	.000	0-0	.000	3	1	4	5.4	1	1	4	2	0	6	10.6
Southern California	01/21/2023	*	16:47	3-6	.500	0-0	.000	1-2	.500	4	1	5	5.4	5	1	0	1	0	7	10.5
at Washington	01/26/2023	*	37:40	2-9	.222	0-2	.000	4-4	1.000	0	7	7	5.4	4	0	1	1	1	8	10.3
at Washington St.	01/28/2023	*	28:09	3-9	.333	2-3	.667	0-0	.000	0	5	5	5.4	3	0	0	0	1	8	10.2
Oregon St.	02/02/2023	*	31:33	5-7	.714	0-1	.000	4-6	.667	4	2	6	5.4	2	2	4	0	2	14	10.4
Oregon	02/04/2023	*	22:44	4-7	.571	0-2	.000	0-0	.000	0	2	2	5.3	4	0	1	2	0	8	10.3
at Stanford	02/09/2023		29:49	4-8	.500	0-1	.000	2-4	.500	6	4	10	5.5	3	0	2	4	1	10	10.3
at California	02/11/2023	*	23:52	3-9	.333	0-3	.000	1-3	.333	4	2	6	5.5	4	0	1	0	0	7	10.2
Colorado	02/16/2023	*	28:33	3-5	.600	1-2	.500	1-1	1.000	2	3	5	5.5	3	2	2	0	0	8	10.1
Utah	02/18/2023	*	28:58	6-9	.667	2-2	1.000	0-0	.000	2	4	6	5.5	2	0	0	0	1	14	10.2
at Arizona	02/25/2023	*	31:52	3-5	.600	1-3	.333	2-3	.667	2	4	6	5.5	5	2	1	2	1	9	10.2
Totals		28	788:42	110-215	.512	24-68	.353	51-78	.654	64	96	160	5.5	75	25	45	27	17	295	10.2

# **Player Averages**

Games Played	Minutes/ game	Points/ game	FG Pct	3FG Pct	FT Pct	Rebounds/ game	Assists/ game	Turnovers/ game	Assist/Turnover ratio	Steals/ game	Blocks/ game
29	27.2	10.2	51.2	35.3	65.4	5.5	0.9	1.6	0.6	0.6	0.9

# #43 RONZONE, Austin

				То	tal	3-Pointe	ers	Free tl	nrows	Reb	ounds						
Opponent	Date	GS	MIN	FG-FG	A PCT	3FG-3FGA	PCT	FT-FTA	PCT	OFF DE	F TOT AV	GPF	FA	то	BLK S	TL F	TS AVG
Grambling	11/22/2022		01:24	0-0	.000	0-0	.000	0-0	.000	0 (	0 0.	0 0	0	1	0	0	0.0
Totals		0	01:24	0-0	.000	0-0	.000	0-0	.000	0 (	0 0.	0 0	0	1	0	0	0.0

Games	Minutes/	Points/	FG	3FG	FT	Rebounds/	Assists/	Turnovers/	Assist/Turnover ratio	Steals/	Blocks/
Played	game	game	Pct	Pct	Pct	game	game	game		game	game
1	1.4	0.0	0.0	0.0	0.0	0.0	0.0	1.0	0.0	0.0	0.0



Page 1/10 as of Dec 17, 2022

# **BOAKYE**, Enoch

				Field G	ioals	3-Poii	nt	F-Thr	ows		Rebo	unds	;						Sco	ring
<b>SEASON</b>	TEAM	GP-GS	MIN/AVG	FG-FGA	FG%	3FG-3FGA	3FG%	FT-FTA	FT%	OFF	DEF	TOT	AVG	PF-FO	Α	то	BLK	STL	PTS	AVG
2021-22	ASU	31-3	382/12.3	28-53	.528	0-0	.000	7-23	.304	36	72	108	3.5	58-1	7	24	29	1	63	2.0
2022-23	ASU	16-0	55/3.4	5-9	.556	0-0	.000	2-5	.400	5	7	12	0.8	12-0	2	4	4	1	12	0.8
TOT	AL .	47-3	437/9.3	33-62	.532	0-0	.000	9-28	.321	41	79	120	2.6	70-1	9	28	33	2	75	1.6

Jingie Game ii	-9	
Statistic	Value	
Points	9	vs Loyola Chicago 11/26/21, at California 01/02/22
Rebounds	9	at California 01/02/22
Assists	1	9 times
Steals	1	at Creighton 12/14/21, at Texas Southern 11/13/22
Blocks	3	vs Washington St. 12/01/21, vs Southern California 02/03/22, vs Stanford 03/09/22
FG Made	4	at California 01/02/22
FG Attempts	6	at California 01/02/22
FT Made	3	vs Loyola Chicago 11/26/21
FT Attempts	3	vs Utah 01/17/22, vs Loyola Chicago 11/26/21



Page 2/10 as of Feb 28, 2023

#### **BRENNAN, Duke**

				Field G	ioals	3-Poi	nt	F-Thr	ows	ı	Rebo	unds							Sco	ring
SEASON	TEAM	GP-GS	MIN/AVG	FG-FGA	FG%	3FG-3FGA	3FG%	FT-FTA	FT%	OFF	DEF	TOT A	١VG	PF-FO	Α	то	BLK	STL	PTS	AVG
2022-23	ASU	29-1	282/9.7	25-46	.543	0-0	.000	24-36	.667	38	33	71	2.4	55-0	3	13	16	6	74	2.6
TOT	AL	29-1	282/9.7	25-46	.543	0-0	.000	24-36	.667	38	33	71	2.4	55-0	3	13	16	6	74	2.6

**Single Game Highs** 

Single Game ing.		
Statistic	Value	
Points	12	at San Francisco 12/21/22
Rebounds	7	at California 02/11/23
Assists	1	at Washington St. 01/28/23, at California 02/11/23, vs Colorado 02/16/23
Steals	1	6 times
Blocks	3	at Oregon St. 01/14/23
FG Made	3	at SMU 12/07/22, at San Francisco 12/21/22
FG Attempts	6	at SMU 12/07/22
FT Made	6	at San Francisco 12/21/22
FT Attempts	8	at San Francisco 12/21/22

### **BURNO**, Micah

				Field C	Goals	3-Point		F-Throws			Rebo	und	5						Sco	ring
SEASON	TEAM	GP-GS	MIN/AVG	FG-FGA	FG%	3FG-3FGA	3FG%	FT-FTA	FT%	OFF	DEF	тот	AVG	PF-FO	Α	то	BLK	STL	PTS	AVG
2019-20	ASU	5-0	6/1.2	0-0	.000	0-0	.000	0-0	.000	0	0	0	0.0	1-0	0	1	0	1	0	0.0
2020-21	ASU	6-0	12/2.1	0-2	.000	0-0	.000	0-0	.000	0	0	0	0.0	2-0	0	0	0	0	0	0.0
2021-22	ASU	7-0	7/1.0	1-1	1.000	0-0	.000	0-0	.000	0	2	2	0.3	1-0	0	1	0	0	2	0.3
2022-23	ASU	4-0	8/2.0	0-0	.000	0-0	.000	1-2	.500	1	1	2	0.5	1-0	1	3	0	0	1	0.3
тот	ΔL	22-0	33/1.5	1-3	.333	0-0	.000	1-2	.500	1	3	4	0.2	5-0	1	5	0	1	3	0.1

Siligle Gaille Hig	113	
Statistic	Value	
Points	2	vs California 03/03/22
Rebounds	2	vs Oregon St. 02/19/22
Assists	1	at San Francisco 12/21/22
Steals	1	vs Rider 11/17/19
FG Made	1	vs California 03/03/22
FG Attempts	1	at Southern California 02/17/21, vs Oregon 03/11/21, vs California 03/03/22
FT Made	1	vs Michigan 11/17/22
FT Attempts	2	vs Michigan 11/17/22



#### **CAMBRIDGE**, Devan

					oals	3-Poii	nt	F-Thro	ws		Rebo	unds							Sco	ring
SEASON	TEAM	GP-GS	MIN/AVG	FG-FGA	FG%	3FG-3FGA	3FG%	FT-FTA	FT%	OFF	DEF	TOT	AVG	PF-FO	Α	то	BLK	STL	PTS	AVG
2019-20	AUB	31-0	408/13.2	49-115	.426	27-79	.342	5-18	.278	20	51	71	2.3	34-0	4	22	11	12	130	4.2
2020-21	AUB	27-19	683/25.3	86-229	.376	41-143	.287	28-48	.583	28	69	97	3.6	46-0	20	37	15	24	241	8.9
2021-22	AUB	33-14	646/19.6	66-164	.402	19-86	.221	24-36	.667	56	62	118	3.6	55-0	21	23	10	18	175	5.3
2022-23	ASU	29-28	789/27.2	110-215	.512	24-68	.353	51-78	.654	64	96	160	5.5	75-3	25	45	27	17	295	10.2
TOTAL FO	R ASU	29-28	789/27.2	110-215	.512	24-68	.353	51-78	.654	64	96	160	5.5	75-3	25	45	27	17	295	10.2
TOT	<b>AL</b>	120-61	2526/21.0	311-723	.430	111-376	.295	108-180	.600	168	278	446	3.7	210-3	70	127	63	71	841	7.0

**Single Game Highs** 

Single Game righs		
Statistic	Value	
Points	26	vs South Carolina 01/22/20
Rebounds	11	vs San Diego 12/18/22
Assists	3	4 times
Steals	3	vs Gonzaga 11/27/20, at Georgia 01/13/21, vs Georgia 02/02/21
Blocks	5	at Georgia 01/13/21
FG Made	10	vs South Carolina 01/22/20
FG Attempts	17	vs Tennessee 02/27/21
3FG Made	7	vs LSU 02/08/20
3FG Attempts	11	vs South Alabama 12/04/20
FT Made	5	vs Arizona 12/31/22
FT Attempts	8	vs Saint Joseph's 11/26/20

#### **CAMBRIDGE JR., Desmond**

	FACON TEAM CD CC MIN/AV			Field Go	als	3-Poir	nt	F-Thro	ws		Rebo	unds							Sco	ring
SEASON	TEAM	GP-GS	MIN/AVG	FG-FGA	FG%	3FG-3FGA	3FG%	FT-FTA	FT%	OFF	DEF	TOT	AVG	PF-FO	Α	TO	BLK	STL	PTS	AVG
2017-18	BRN	27-27	809/30.0	160-399	.401	68-203	.335	80-104	.769	25	97	122	4.5	77-6	33	39	27	29	468	17.3
2018-19	BRN	30-30	860/28.7	162-436	.372	76-239	.318	71-92	.772	15	100	115	3.8	71-2	28	52	52	30	471	15.7
2020-21	Nevada	26-26	813/31.3	147-359	.409	69-198	.348	62-69	.899	10	106	116	4.5	68-2	63	53	14	26	425	16.3
2021-22	Nevada	30-29	978/32.6	178-409	.435	87-235	.370	42-59	.712	25	129	154	5.1	55-2	55	56	34	51	485	16.2
2022-23	ASU	27-26	756/28.0	134-326	.411	65-196	.332	41-50	.820	22	73	95	3.5	52-1	63	34	15	43	374	13.9
TOTAL F	OR ASU	27-26	756/28.0	134-326	.411	65-196	.332	41-50	.820	22	73	95	3.5	52-1	63	34	15	43	374	13.9
TOT	ΓAL	140-138	4216/30.1	781-1929	.405	365-1071	.341	296-374	.791	97	505	602	4.3	323-13	242	234	142	179	2223	15.9

Single Gaine rights		
Statistic	Value	
Points	36	vs Colorado St. 02/08/22
Rebounds	11	vs Fresno St. 01/17/21
Assists	7	vs Washington 01/08/23
Steals	5	vs Stanford 12/04/22
Blocks	5	vs Stony Brook 12/08/18
FG Made	13	vs Colorado St. 02/08/22
FG Attempts	24	vs Cornell 02/09/18, at Washington 01/26/23
3FG Made	7	6 times
3FG Attempts	13	9 times
FT Made	13	at Columbia 02/23/18
FT Attempts	17	at Columbia 02/23/18



#### **COLLINS, Frankie**

				Field G	oals	3-Poi	nt	F-Thro	ows		Rebo	unds							Sco	ring
SEASON	TEAM	GP-GS	MIN/AVG	FG-FGA	FG%	3FG-3FGA	3FG%	FT-FTA	FT%	OFF	DEF	TOT	AVG	PF-FO	Α	то	BLK	STL	PTS	AVG
2021-22	Mich	31-1	338/10.9	35-82	.427	3-18	.167	15-34	.441	7	46	53	1.7	35-0	43	35	2	12	88	2.8
2022-23	ASU	28-27	793/28.3	98-243	.403	22-65	.338	73-112	.652	21	103	124	4.4	61-0	127	63	7	38	291	10.4
TOTAL FO	R ASU	28-27	793/28.3	98-243	.403	22-65	.338	73-112	.652	21	103	124	4.4	61-0	127	63	7	38	291	10.4
TOTA	<b>AL</b>	59-28	1132/19.2	133-325	.409	25-83	.301	88-146	.603	28	149	177	3.0	96-0	170	98	9	50	379	6.4

**Single Game Highs** 

Single dame mgms		
Statistic	Value	
Points	23	at Texas Southern 11/13/22
Rebounds	10	at California 02/11/23
Assists	11	vs San Diego 12/18/22
Steals	4	vs San Diego 12/18/22, at Washington 01/26/23
Blocks	1	9 times
FG Made	8	vs Tarleton St. 11/07/22
FG Attempts	24	vs Tarleton St. 11/07/22
3FG Made	4	vs Tarleton St. 11/07/22
3FG Attempts	11	vs Tarleton St. 11/07/22
FT Made	8	at Texas Southern 11/13/22, vs Grambling 11/22/22
FT Attempts	10	vs VCU 11/16/22, vs Grambling 11/22/22

#### **GAFFNEY**, Alonzo

<b>-</b> ,	-,																			
				Field G	ioals	3-Poii	nt	F-Thr	ows		Rebo	unds							Sco	ring
SEASON	TEAM	GP-GS	MIN/AVG	FG-FGA	FG%	3FG-3FGA	3FG%	FT-FTA	FT%	OFF	DEF	TOT	AVG	PF-FO	Α	то	BLK	STL	PTS	AVG
2019-20	OSU	17-0	118/6.9	13-23	.565	1-6	.167	3-8	.375	5	19	24	1.4	21-1	2	12	4	1	30	1.8
2021-22	ASU	30-24	647/21.6	53-122	.434	15-49	.306	4-11	.364	37	70	107	3.6	98-5	26	14	38	13	125	4.2
2022-23	ASU	29-3	479/16.5	31-95	.326	11-48	.229	11-17	.647	20	65	85	2.9	61-2	16	23	16	13	84	2.9
TOTAL FO	R ASU	59-27	1126/19.1	84-217	.387	26-97	.268	15-28	.536	57	135	192	3.3	159-7	42	37	54	26	209	3.5
TOTA	AL.	76-27	1244/16.4	97-240	.404	27-103	.262	18-36	.500	62	154	216	2.8	180-8	44	49	58	27	239	3.1

Single dame riigiis		
Statistic	Value	
Points	15	vs Portland 11/09/21
Rebounds	13	at California 02/11/23
Assists	5	vs North Florida 11/15/21
Steals	2	6 times
Blocks	5	at Stanford 01/22/22
FG Made	7	vs Portland 11/09/21
FG Attempts	9	vs Portland 11/09/21, vs Arizona 12/31/22
3FG Made	3	vs Arizona 02/07/22
3FG Attempts	6	vs Arizona 02/07/22
FT Made	2	6 times
FT Attempts	4	vs UMass Lowell 11/10/19



### HORNE, Dj

				Field Go	als	3-Poi	nt	F-Thro	ws		Rebo	unds							Scoring		
SEASON	TEAM	GP-GS	MIN/AVG	FG-FGA	FG%	3FG-3FGA	3FG%	FT-FTA	FT%	OFF	DEF	TOT	AVG	PF-FO	Α	то	BLK	STL	PTS	AVG	
2019-20	ILS	31-24	758/24.4	101-226	.447	47-117	.402	22-29	.759	7	90	97	3.1	43-1	44	47	0	21	271	8.7	
2020-21	ILS	24-21	716/29.8	133-298	.446	61-144	.424	35-41	.854	6	83	89	3.7	56-0	65	56	4	35	362	15.1	
2021-22	ASU	30-28	898/29.9	134-341	.393	73-203	.360	35-39	.897	12	75	87	2.9	74-1	58	47	1	19	376	12.5	
2022-23	ASU	28-27	817/29.2	114-322	.354	54-163	.331	47-58	.810	12	85	97	3.5	49-0	67	40	3	32	329	11.8	
TOTAL FO	R ASU	58-55	1715/29.6	248-663	.374	127-366	.347	82-97	.845	24	160	184	3.2	123-1	125	87	4	51	705	12.2	
TOTA	<b>AL</b>	113-100	3188/28.2	482-1187	.406	235-627	.375	139-167	.832	37	333	370	3.3	222-2	234	190	8	107	1338	11.8	

#### **Single Game Highs**

Single dame mgiis		
Statistic	Value	
Points	34	vs UNI 02/27/21
Rebounds	8	vs UCLA 02/05/22, vs Tarleton St. 11/07/22
Assists	10	vs Greenville 12/02/20
Steals	5	vs UNI 12/31/19, vs UMass Lowell 11/28/20, vs Valparaiso 01/24/21
Blocks	1	8 times
FG Made	13	vs UNI 02/27/21
FG Attempts	23	vs UNI 02/27/21
3FG Made	6	vs Baylor 11/24/21
3FG Attempts	12	at Arizona 01/29/22, vs Stanford 03/09/22
FT Made	8	at Evansville 02/29/20
FT Attempts	9	vs Northern Ariz. 11/10/22

# **HURLEY**, Bobby

				Field G	ioals	3-Poir	nt	F-Thr	ows	I	Rebo	unds	5						Sco	ring
SEASON	TEAM	GP-GS	MIN/AVG	FG-FGA	FG%	3FG-3FGA	3FG%	FT-FTA	FT%	OFF	DEF	тот	AVG	PF-FO	Α	то	BLK	STL	PTS	AVG
2021-22	ASU	6-0	6/1.0	0-0	.000	0-0	.000	0-0	.000	0	0	0	0.0	0-0	0	0	0	0	0	0.0
2022-23	ASU	3-0	6/2.1	1-4	.250	1-2	.500	0-1	.000	1	0	1	0.3	0-0	0	1	0	0	3	1.0
TOTA	AL.	9-0	12/1.4	1-4	.250	1-2	.500	0-1	.000	1	0	1	0.1	0-0	0	1	0	0	3	0.3

Statistic	Value	
Points	3	vs Grambling 11/22/22
Rebounds	1	vs Grambling 11/22/22
FG Made	1	vs Grambling 11/22/22
FG Attempts	4	vs Grambling 11/22/22
3FG Made	1	vs Grambling 11/22/22
3FG Attempts	2	vs Grambling 11/22/22
FT Attempts	1	vs Michigan 11/17/22



#### **MUHAMMAD**, Luther

	: 1			Field G	oals	3-Poi	nt	F-Thro	ws		Rebo	unds							Sco	ring
SEASON	TEAM	GP-GS	MIN/AVG	FG-FGA	FG%	3FG-3FGA	3FG%	FT-FTA	FT%	OFF	DEF	TOT	AVG	PF-FO	Α	то	BLK	STL	PTS	AVG
2018-19	OSU	34-28	904/26.6	83-222	.374	36-96	.375	56-74	.757	16	76	92	2.7	67-0	59	49	2	32	258	7.6
2019-20	OSU	30-28	748/24.9	62-162	.383	34-98	.347	51-60	.850	14	54	68	2.3	54-1	39	32	2	30	209	7.0
2021-22	ASU	30-11	579/19.3	58-186	.312	16-83	.193	24-29	.828	6	62	68	2.3	34-0	34	25	1	26	156	5.2
2022-23	ASU	29-1	285/9.8	39-112	.348	6-37	.162	22-26	.846	6	23	29	1.0	18-0	12	10	0	9	106	3.7
TOTAL FO	R ASU	59-12	865/14.7	97-298	.326	22-120	.183	46-55	.836	12	85	97	1.6	52-0	46	35	1	35	262	4.4
TOTA	۱L	123-68	2517/20.5	242-682	.355	92-314	.293	153-189	.810	42	215	257	2.1	173-1	144	116	5	97	729	5.9

**Single Game Highs** 

Single dame inglis		
Statistic	Value	
Points	24	at Nebraska 01/26/19
Rebounds	8	at Washington St. 02/12/22
Assists	6	vs Syracuse 11/28/18
Steals	4	at Northwestern 01/26/20
Blocks	1	5 times
FG Made	7	at Nebraska 01/26/19
FG Attempts	14	vs Portland 11/09/21
3FG Made	4	4 times
3FG Attempts	13	vs Syracuse 11/25/21
FT Made	8	vs Penn St. 02/07/19, vs Maryland 02/23/20
FT Attempts	8	4 times

**NEAL**, Jamiya

				Field G	oals	3-Poii	nt	F-Thr	ows		Rebo	unds							Sco	ring
<b>SEASO</b>	N TEAM	GP-GS	MIN/AVG	FG-FGA	FG%	3FG-3FGA	3FG%	FT-FTA	FT%	OFF	DEF	TOT	AVG	PF-FO	Α	то	BLK	STL	PTS	AVG
2021-2	2 ASU	30-0	438/14.6	20-84	.238	10-46	.217	11-16	.688	5	50	55	1.8	26-0	17	23	5	25	61	2.0
2022-2	3 ASU	24-1	359/14.9	37-96	.385	11-46	.239	12-18	.667	7	65	72	3.0	31-0	36	24	3	15	97	4.0
ТО	TAL	54-1	797/14.8	57-180	.317	21-92	.228	23-34	.676	12	115	127	2.4	57-0	53	47	8	40	158	2.9

Single Game mgns		
Statistic	Value	
Points	14	vs Washington 01/08/23
Rebounds	12	vs Washington 01/08/23
Assists	4	vs Alcorn 11/27/22
Steals	5	vs Arizona 02/07/22
Blocks	2	vs Southern California 02/03/22
FG Made	6	vs Washington 01/08/23
FG Attempts	9	at Arizona 02/25/23
3FG Made	2	5 times
3FG Attempts	5	vs Oregon St. 02/19/22, at Arizona 02/25/23
FT Made	4	vs Grand Canyon 12/09/21
FT Attempts	4	vs Grand Canyon 12/09/21, at Arizona 01/29/22, vs Stanford 12/04/22





#### **NUNEZ**, Austin

				Field G	oals	3-Poi	nt	F-Thr	ows	Re	bound	s						Sco	ring
SEASON	TEAM	GP-GS	MIN/AVG	FG-FGA	FG%	3FG-3FGA	3FG%	FT-FTA	FT%	OFF DI	F TOT	AVG	PF-FO	Α	то	BLK	STL	PTS	AVG
2022-23	ASU	28-2	457/16.3	44-106	.415	20-53	.377	18-22	.818	8 2	4 32	1.1	51-1	24	33	1	19	126	4.5
TOT	AL	28-2	457/16.3	44-106	.415	20-53	.377	18-22	.818	8 2	4 32	1.1	51-1	24	33	1	19	126	4.5

**Single Game Highs** 

Siligle Gaille Hig	115	
Statistic	Value	
Points	15	vs Michigan 11/17/22
Rebounds	4	vs Northern Ariz. 11/10/22, at Texas Southern 11/13/22, vs San Diego 12/18/22
Assists	3	vs Utah 02/18/23
Steals	3	at Colorado 12/01/22
Blocks	1	at Oregon St. 01/14/23
FG Made	6	vs Michigan 11/17/22
FG Attempts	10	vs Michigan 11/17/22
3FG Made	3	vs Michigan 11/17/22
3FG Attempts	5	vs Michigan 11/17/22
FT Made	5	at Oregon St. 01/14/23
FT Attempts	5	at Oregon St. 01/14/23

#### **OLMSTED**, John

				Field G	ioals	3-Poir	nt	F-Thr	ows		Rebo	unds	5						Sco	ring
SEASON	TEAM	GP-GS	MIN/AVG	FG-FGA	FG%	3FG-3FGA	3FG%	FT-FTA	FT%	OFF	DEF	тот	AVG	PF-FO	Α	то	BLK	STL	PTS	AVG
2019-20	ASU	4-0	5/1.3	0-1	.000	0-0	.000	0-0	.000	1	2	3	0.8	0-0	1	0	0	0	0	0.0
2020-21	ASU	12-0	89/7.4	2-4	.500	0-0	.000	2-4	.500	4	12	16	1.3	13-0	2	1	1	0	6	0.5
2021-22	ASU	13-0	36/2.8	2-7	.286	0-3	.000	0-0	.000	1	7	8	0.6	5-0	2	1	1	0	4	0.3
2022-23	ASU	7-0	14/2.0	0-0	.000	0-0	.000	1-2	.500	0	3	3	0.4	2-0	0	0	1	0	1	0.1
TOTA	<b>AL</b>	36-0	144/4.0	4-12	.333	0-3	.000	3-6	.500	6	24	30	0.8	20-0	5	2	3	0	11	0.3

Single Game mgms		
Statistic	Value	
Points	4	vs Arizona 02/07/22
Rebounds	5	vs Oregon St. 02/14/21
Assists	2	vs Washington 02/23/21
Blocks	1	vs Oregon 02/11/21, vs Oregon St. 02/19/22, vs Michigan 11/17/22
FG Made	2	vs Arizona 02/07/22
FG Attempts	3	at California 01/02/22
3FG Attempts	2	at California 01/02/22
FT Made	2	vs Oregon St. 02/14/21
FT Attempts	4	vs Oregon St. 02/14/21





Page 9/10 **as of Feb 16, 2023** 

# **RONZONE**, Austin

				Field 0	oals	3-Poir	nt	F-Thr	ows	F	Rebo	unds	5						Scoring
SEASO	N TEAM	GP-GS	MIN/AVG	FG-FGA	FG%	3FG-3FGA	3FG%	FT-FTA	FT%	OFF	DEF	TOT	AVG	PF-FO	Α	то	BLK	STL	PTS AVG
2021-2	2 ASU	3-0	3/1.1	0-2	.000	0-1	.000	0-0	.000	0	1	1	0.3	0-0	0	0	0	0	0.0
2022-2	3 ASU	1-0	1/1.4	0-0	.000	0-0	.000	0-0	.000	0	0	0	0.0	0-0	0	1	0	0	0.0
TO	TAL	4-0	5/1.2	0-2	.000	0-1	.000	0-0	.000	0	1	1	0.3	0-0	0	1	0	0	0.0

**Single Game Highs** 

Statistic	Value	
Rebounds	1	vs California 03/03/22
FG Attempts	2	vs Oregon St. 02/19/22
3FG Attempts	1	vs Oregon St. 02/19/22

### **RONZONE, Cade**

				Field (	Goals	3-Poir	nt	F-Thr	ows	l	Rebo	unds	;						Sco	ring
SEASON	TEAM	GP-GS	MIN/AVG	FG-FGA	FG%	3FG-3FGA	3FG%	FT-FTA	FT%	OFF	DEF	TOT	AVG	PF-FO	Α	то	BLK	STL	PTS	AVG
2021-22	ASU	3-0	3/1.1	1-1	1.000	0-0	.000	0-0	.000	0	0	0	0.0	0-0	0	0	0	0	2	0.7
2022-23	ASU	2-0	2/0.9	0-0	.000	0-0	.000	1-2	.500	0	0	0	0.0	1-0	0	0	0	0	1	0.5
TOTA	۱L	5-0	5/1.0	1-1	1.000	0-0	.000	1-2	.500	0	0	0	0.0	1-0	0	0	0	0	3	0.6

Siligic dulic riigiis		
Statistic	Value	
Points	2	vs California 03/03/22
FG Made	1	vs California 03/03/22
FG Attempts	1	vs California 03/03/22
FT Made	1	vs Grambling 11/22/22
FT Attempts	2	vs Grambling 11/22/22



Page 10/10 **as of Feb 28, 2023** 

# **WASHINGTON, Warren**

				Field G	oals	3-Po	int	F-Thro	ws		Rebo	unds							Sco	ring
<b>SEASON</b>	TEAM	GP-GS	MIN/AVG	FG-FGA	FG%	3FG-3FG/	A 3FG%	FT-FTA	FT%	OFF	DEF	TOT	AVG	PF-FO	A	TO	BLK	STL	PTS	AVG
2020-21	Nevada	26-26	566/21.8	91-157	.580	0-1	.000	77-118	.653	45	108	153	5.9	78-5	19	38	17	10	259	10.0
2021-22	Nevada	22-20	525/23.9	90-148	.608	0-0	.000	52-71	.732	51	94	145	6.6	57-1	19	29	27	8	232	10.5
2022-23	ASU	27-27	711/26.3	98-163	.601	0-0	.000	51-80	.638	53	127	180	6.7	68-4	41	35	50	13	247	9.1
TOTAL F	OR ASU	27-27	711/26.3	98-163	.601	0-0	.000	51-80	.638	53	127	180	6.7	68-4	41	35	50	13	247	9.1
ТОТ	ΓAL	75-73	1802/24.0	279-468	.596	0-1	.000	180-269	.669	149	329	478	6.4	203-10	79	102	94	31	738	9.8

#### **Single Game Highs**

Statistic	Value	
Points	21	at Wyoming 01/22/21, vs Southern California 01/21/23
Rebounds	14	at Texas Southern 11/13/22
Assists	4	at Colorado 12/01/22, vs Arizona 12/31/22, vs Washington St. 01/05/23
Steals	3	at Utah St. 02/26/21
Blocks	5	vs San Diego 12/18/22
FG Made	9	vs San Diego 11/12/21, vs Washington St. 01/05/23
FG Attempts	14	vs San Diego 11/12/21
3FG Attempts	1	at Grand Canyon 12/11/20
FT Made	9	vs Washington 11/24/21
FT Attempts	11	vs San Diego St. 03/12/21, vs Washington 11/24/21

### WILLIAMS, Jordan

			Field Goals		3-Point		F-Throws		R						Scoring			
SEASON	TEAM	GP-GS	MIN/AVG	FG-FGA	FG%	3FG-3FGA	3FG%	FT-FTA	FT%	OFF I	DEF	TOT AV	PF-FO	Α	то	BLK	STL	PTS AVG
2022-23	ASU	1-0	3/3.5	0-0	.000	0-0	.000	0-0	.000	0	0	0 0.0	0-0	1	0	0	0	0 0.0
TOTA	٩L	1-0	3/3.5	0-0	.000	0-0	.000	0-0	.000	0	0	0 0.0	0-0	1	0	0	0	0.0

Statistic	Value	
Assists	1	vs Grambling 11/22/22



# HEAD COACH BOBBY HURLEY EIGHTH SEASON | DUKE '93

One of the most recognizable names in college basketball history became the 14th men's head coach of the Sun Devil program, as Vice President of Athletics Ray Anderson named 1992 NCAA Final Four Most Outstanding Player Bobby Hurley as the Sun Devil head coach on April 9, 2015. What has followed is aggressive scheduling, lots of fast-paced hoops, playing hard, several bigtime wins both home and away and back-to-back NCAA Tournaments for Arizona State for the first time since Byron Scott, Fat Lever and Alton Lister were

wearing Sparky on their short shorts (1980-81 to be exact). The 2020 NCAA Tournament was canceled but the Sun Devils were in position to notch their third straight appearance, a first for program in nearly 60 years.

In his seven seasons as head coach, Sun Devil Men's Basketball has matched its highest ranking in school history (third in the Associated Press Poll in December of 2017), notched its best two average attendances in history (10,603 in 2017-18 is the ASU record), reached the NCAA Tournament for just fourth time in 23 seasons in 2018 and then followed it with back-to-back appearances for the first time since 1980-81, notched its best two non-conference wins in school history (vs. No. 1 Kansas on Dec. 22, 2018 and at No. 2 Kansas on Dec. 10, 2017) and defeated two eventual 2018 No. 1 seeds in a span of a few weeks (Kansas and Xavier).

Following a three-year drought without a First or Second Team Pac-12 All-Conference selection, ASU has had at least one in each of the past five seasons under Hurley. Hurley has coached two Pac-12 Sixth Man of the Year winners in addition to the 2019 Pac-12 Freshman of the Year (Lu Dort). A pair of Sun Devils have been selected to the Pac-12 All-Tournament team and one was an All-Defensive Team selection during Hurley's tenure.

Coach Hurley's team continued to improve as the 2021-22 season progressed, as the Sun Devils ended the season winning seven of their final eight regular season games. Arizona State relied on their defense, allowing opponents to shoot only 40% from the field. This was the lowest mark since the 1971-72 season and third-best defensive effort in program history. Hurley added another signature win to his resume when the Sun Devils defeated No. 3 UCLA in triple overtime. It was the third time ASU had defeated a Top-3 team under Hurley. In the non-conference, the Maroon & Gold went on the road and defeated eventual NCAA Tournament participant Creighton. Rare Season sweeps of Oregon and Utah highlighted the Pac-12 Conference schedule.

The 2019-20 season saw ASU (20-11) post its first seven-game Pac-12 win streak since the 1980-81 team won 11 straight. The Sun Devils came back from 22 down (37-15) to beat Arizona, and took down eventual Pac-12 Champion and No. 14 Oregon at Desert Financial Arena in late February. ASU notched its third straight 20-win season for just the third time in program history. Not bad for a team picked to finish sixth in the annual preseason media poll.

Hurley in 2018-19 led ASU to a 23-11 overall mark and 12-6 in the Pac-12, good enough for second in the league for just fourth time in 41 years of Pac-10/12 play after being picked sixth in the preseason media poll. ASU defeated No. 1 Kansas on Dec. 22, the first win over No. 1 at home in program history and just the second all-time. ASU notched its first NCAA Tournament win since 2009 and posted 23 wins for just the eighth time in school history. Prior to its two straight appearances, ASU had made the NCAA Tournament three times in the previous 22 seasons (1996-2017). ASU averaged 80.04 points per game in 2017-18 and 2018-19, tops in the Pac-12. It had not made March Madness in back-to-back years since 1980-81, yet ASU was the only Pac-12 school to make the NCAAs in 2018 and 2019.

ASU had two-game sweeps of Arizona (first since 2008-09), Oregon State (first since 2009-10) and Cal (second straight). ASU beat No. 15 Mississippi State on Nov. 19 and Utah State on Nov. 21 to win the 2018

MGM Resorts Main Event at T-Mobile Arena, its second straight exempt tourney title after not winning one since November of 1994.

In 2017-18 ASU averaged a school-record 10,603 fans, as the 4,103 extra bodies from 2016-17 to 2017-18 was the second-best increase in all of college hoops. In the 2018-19 season 168,602 fans entered Wells Fargo Arena -- an average of 10,538, second-best in school history. ASU raced out to a 12-0 record and was the last undefeated team in the nation, topping eventual No. 1 seeds Xavier and Kansas that had the Sun Devils dribbling out the clock in in double-digit wins that they trailed at the half in both. The Sun Devils led the Pac-12 in scoring, as the senior trio of Tra Holder, Shannon Evans and Kodi Justice made Sun Devil hoops fun and fast.

His first season at ASU saw the Sun Devils notch eight top-100 RPI wins, including wins over SEC co-champion Texas A&M, Ohio Valley top seed Belmont and two Pac-12 NCAA Tournament teams (Oregon State and USC). ASU's strength of schedule was 23rd and its non-conference schedule was 13th. ASU earned comefrom-behind road wins against Creighton (79-77 on Dec. 2) and UNLV (66-56 on Dec. 16).

Hurley, an NCAA champion with Duke in 1991 and 1992, led Buffalo to a school record-matching 23 wins in 2014-15, its first Mid-American Conference title and a trip to the 2015 NCAA Tournament for the first time in school history. The Bulls fell to West Virginia in the second round, snapping an eight-game win streak that was Buffalo's longest in a decade. After going to Division I status in 1991-92, Buffalo averaged 12.9 wins in its 22 seasons prior to Hurley, but was 42-20 in his two years, which included playing 29 games on the road.

He coached the MAC Players of the Year in back-to-back seasons and led Buffalo to its first outright MAC East Division title in 2013-14. Buffalo went 10-7 on the road in 2014-15, including games at Kentucky and Wisconsin when it led at the half in both contests.

In 2013-14 Hurley was named a finalist for the Joe B. Hall Award, which is given to the nation's top first-year head coach. Javon McCrea was named the MAC Player of the Year and became UB's all-time leading scorer during his senior season as the Bulls won 19 games in Hurley's first year at the helm.

Hurley joined UB from the University of Rhode Island where he served as associate head coach under his brother Dan.

A first-team All-American in 1993, he is best remembered for arguably being the best point guard in NCAA history. Hurley led the Blue Devils to three Final Four appearances and consecutive national championships in 1991 and 1992, and set the NCAA record for career assists with 1,076.

He was selected seventh in 1993 by the Sacramento Kings and played five years in the NBA with the Kings and Vancouver Grizzles.

Hurley joined the Philadelphia 76ers as a scout in 2003 before venturing into private business. He was hired as an assistant coach at Wagner College in 2010 and spent two seasons with the Seahawks, playing a critical role in rebuilding the program. He helped lead Wagner to a 25-6 record during the 2011-12 season – its best record in school history – before joining Rhode Island, where he was associate head coach.

His father, Bob, Sr., is a legendary coach in the high school ranks, leading perennial power St. Anthony's to 26 state championships and more than 1,000 wins in 39 years of coaching. He was inducted into the Naismith Memorial Basketball Hall of Fame in 2010. Hurley's brother, Dan, is the head men's basketball coach at UCO-NN, after successful tenures at UCONN and Wagner College and an outstanding prep school coaching career.

Hurley and his wife, Leslie, have two daughters, Cameron and Sydney, and a son, Bobby.



# ASSOCIATE HEAD COACH JERMAINE KIMBROUGH SECOND SEASON

Sun Devil Men's Basketball Assistant Coach Jermaine Kimbrough has been promoted to Associate Head Coach by Bobby Hurley. Kimbrough joined the staff in the Spring of 2021 and hit the ground running, establishing himself as a force on the recruiting trail and an excellent developer of players.

Kimbrough was a main reason for the midseason turnaround during the 2021-22 campaign, as the Sun Devils won seven of their final eight games of the regular season. This included completing a sweep of Oregon and Utah. It was sparked by a huge win over No. 3 UCLA, knocking off the Top-5 Bruins at a packed Desert Financial Arena. Kimbrough helped the team get prepared on the road, with ASU pulling off several impressive wins in tough environments. Arizona State defeated Creighton, Washington State, Colorado, in addition to the Ducks and Utes on the road.

The impact of Kimbrough's defensive mindset was apparent right away, with the Sun Devils holding 18 opponents under 40 percent shooting. ASU finished third in field goal percentage defense (692-of-1736/.399) -- behind only Arizona (.382) and USC (.389) -- and second in three-point defense (222-of-713/.311).

Arizona State finished with ten wins in conference play in Kimbrough's first season in Tempe, only the eight time the program has reached double digit conference wins since the 1994-95 season. The Sun Devils had a Pac-12 All-Conference selection for the fifth consecutive year, with Kimbrough's expertise in player development helping keep the streak alive.

A native of northeast, Ohio, Kimbrough spent the previous two seasons at Loyola-Chicago and the three prior seasons at the University of Wyoming.

Kimbrough played a key role in helping the Ramblers to a 21-win season in 2019-20 and then the success of 2020-21 team that reached the Sweet Sixteen and went 26-5. Over the last four years, Loyola has compiled 99 wins. Center Cameron Krutwig finished second in the voting for Larry Bird trophy as the 2019-20 MVC Player of the Year, earning first team all-league accolades, while freshman guard Marquise Kenney was chosen as the MVC Sixth Man of the Year. Tate Hall was hailed as a Third Team All-MVC pick and Lucas Williamson picked up MVC All-Defensive Team recognition.

During his three-year stint at Wyoming, Kimbrough helped lead the Cowboys to a pair of 20-win seasons, including an appearance in the College Basketball Invitational (CBI) in 2016-17, and developed two All-Mountain West Conference selections, Justin James and Hayden Dalton, who were honored on multiple occasions.

Before heading to Wyoming, Kimbrough, a 2001 graduate of Virginia Tech, spent one season at the University of Nevada, where he helped the Wolf Pack to a 24-win campaign in 2015-16. That season, Nevada captured the CBI title and also delivered four All-Mountain West Conference individual honors.

Kimbrough spent the bulk of his career at Cleveland State University, where he served nine seasons as an assistant coach under Gary Waters. During his tenure with the Vikings, Kimbrough was a key part of four postseason appearances, including a NCAA tournament and three trips to the National Invitation Tournament (NIT), and CSU racked up five 20-win campaigns. He helped recruit an abundance of talent to Cleveland State, including Norris Cole, who was a 2011 NBA Draft pick, as well as NBA players Bryn Forbes, Trey Lewis and Ike Nwamu.

Upon graduation, Kimbrough moved right into the coaching ranks, first serving as an assistant at Howard College from 2001-03 before moving on to Cleveland State as director of operations. After a season at CSU, he spent one year (2004-05) as the director of operations at Massachusetts and then one season at Purdue Fort Wayne (then IPFW) as an assistant coach before returning to Cleveland State.

Kimbrough began his playing career at St. Catherine College before transferring to Virginia Tech, where he played two seasons (1998-2000) before graduating with a degree in psychology. He was a prep standout at Shaker Heights High School in Cleveland, earning all-league honors on four occasions and all-city accolades three times. As a senior, he was a second team all-state designee after pouring in 26 points per game.



# ASSISTANT COACH GEORGE ARAMIDE SECOND SEASON


George Aramide enters his second season as an assistant coach after officially joining the Sun Devil staff back in the fall of 2021.

Aramide worked with the Sun Devil front line, helping develop the big man on the Under his tutelage, major improvement was evident in Enoch Boakye, Alonzo Kimani Lawrence, and John Olmsted. One of the two Pac-12 All-Conference honorees was a big man coached by Aramide. Arizona State finished with 131

blocks, compared to just 97 for their opponent. The presence provided by the front line was a big reason why the Sun Devils held opponents to the lowest shooting percentage since the 1972-73 season.

Originally from London, he played professionally in Spain and attended Thompson Rivers University in Kamloops, Canada. He started the Runndunk Basketball AAU Club in 2011 and helped more than 60 players find full scholarships in his first seven years as the squad won the Canadian National Invitational Tournament in 2018 and was crowned the Best AAU team in the country.

He coached current college players Enoch Boakye and DePaul's Nick Ongenda as he helped open George Harris Preparatory High School in 2017, which has placed more than 30 players on full scholarships to universities in Canada and the United States. In 2020, George Harris Prep ranked among the top teams in Canada.



and professional level.

# ASSISTANT COACH BRANDON ROSENTHAL FIRST SEASON

Rising coaching star Brandon Rosenthal was been promoted to Assistant Coach by Bobby Hurley, filling out the final spot on the Sun Devil Men's Bas ketball coaching staff for the 2022-23 season. Rosenthal has served as the Di rector of Scouting and Player Development for the past three seasons. He has over a decade of experience thriving in a variety of roles at both the collegiate

"This is a natural progression for a guy who has NBA experience as a coach," Hurley mentioned. "He's worked here with me for several years and I really trust his knowledge of the game. He adds a lot of value in practice helping us be prepared on Gameday."

As the Director of Scouting and Player Development, Rosenthal was essential to the success of the program, providing support in a variety of areas. In his scouting role, Rosenthal was in charge of breaking down opposing personnel and assisting with creating gameplans. On the player development side, Rosenthal worked closely with several players who have made a considerable jump since arriving in Tempe.

A signature of Head Coach Bobby Hurley's teams has been their performances in close games. This hasn't changed since Rosenthal joined the staff in 2019, with Arizona State consistently proving to be one of the most prepared teams in late-game situations. In Rosenthal's three seasons, ASU is an incredible 24-13 in games decided by two possessions or less (six points).

The impact of Rosenthal and the coaching staff was no more apparent than at the end of last season, when the Sun Devils won seven of their last eight games in the regular season. Rosenthal also had a big hand in preparing Arizona State for their matchup with No. 3 UCLA at Desert Financial Arena, a game the Sun Devils won 87-84 in triple overtime.

The 2020-21 season was heavily affected by COVID-19, but this did not stop Sun Devil Men's Basketball from accomplishing some impressive feats. Rosenthal's second season in Tempe saw ASU win a Pac-12 Tournament game for only the sixth time in program history and the first instance in which they did it in back-to-back tournaments.

In his first season with Sun Devil Men's Basketball, Rosenthal contributed to an impressive regular season effort. Arizona State went 20-11, including an 11-7 conference record, clinching the No. 3 seed in the Pac-12 Tournament. Sparked by a midseason seven-game winning streak, the 2019-20 team was a lock for a NCAA Tournament bid before it was canceled due to COVID-19.

A Sun Devil has been named to one of the Pac-12 All-Conference Teams (two First Team) in each of the past three seasons, a testament to Rosenthal's work with player development. In 2021, guard Josh Christopher became the first Sun Devil to be selected in the NBA Draft since 2013. Christopher had a standout freshman season with Rosenthal's help, leading to him being taken by the Houston Rockets with the 24th overall pick in the 2021 NBA Draft. He was the Sun Devil taken in the first round since James Harden in 2009. Christopher came out of Arizona State ready for the next level, immediately making an impact in Houston as a Rookie.

Prior to his time with Arizona State, Rosenthal spent three seasons with the Phoenix Suns organization where he served in various roles including video scouting and player development. He spent his first season in the organization as an assistant coach with the Phoenix Suns' G-League affiliate the Northern Arizona Suns.

During the 2018-2019 season, he was responsible for opponent scouting, helping organize and initiating the scouting process and creating self-scouts to evaluate the team's schemes and player development.

At the start of the 2017-2018 season Rosenthal was promoted to the Suns' staff, where he worked closely with other members of the staff on the programming, design, and implementations of the Suns' player development program. He also was responsible for scouting all 29 of the Suns' opponents' personnel and assisting with game planning. He created a defensive accountability system designed to help assist with improving the team's defensive system and evaluation of their individual and team performance.

During the 2016-2017 season, Rosenthal coached with Ty Ellis and the Northern Arizona Suns during their inaugural season. The team was highly regarded as one of the best defensive teams in the G-League and recognized for their development of several NBA's players.

Known for his attention to detail and tireless work ethic, Rosenthal earned a strong reputation for helping develop players. He oversaw the development of the team's young trio of point guards, Askia Booker, Josh Gray, and Shaq Harrison. All three players were invited to participate in the 2017 NBA Summer League, with Gray and Harrison earning their first NBA call ups the following season.

Before joining the Phoenix Suns organization, Rosenthal spent the 2015-16 season with the Houston Rockets as a basketball operations video assistant under Head Coach Kevin McHale and Interim Head Coach JB Bickerstaff. While with the Rockets and Sun Devil alum James Harden, the Rockets advanced to the 2016 NBA playoffs. Rosenthal helped initiate the first shooting analytics database in the NBA. The data collected

helped assist the staff and players with developing specific shooting routines for each player. He also worked closely with the staff on opponent scouts and skill development.

Before joining the Rockets, Rosenthal spent three years at Santa Clara University with Head Coach Kerry Keating. He began as the team's video-coordinator, transitioning into Director of Basketball Operations and serving as the team's interim assistant coach.

Santa Clara would go onto win the College Basketball Invitational in 2013. During that span Rosenthal worked with Kevin Foster and Jared Brownridge, two of the West Coast Conference's all-time great scorers and currently first and second respectively in three pointers made in conference history.

Rosenthal has also served as a graduate assistant with Andre Cook at St. Edwards University (2010-12), and assisted with Rod Baker and the Rochester RazorSharks of the Premier Basketball League. In his lone season with the team, the RazorSharks would advance to the league finals.

Rosenthal played and served as an undergraduate assistant at St. John Fisher College for one of the all-time winningest Division III coaches Rob Kornaker. The team compiled an 82-34 record (2006-10), winning multiple Empire 8 league titles and earning four postseason trips, including two appearances in the NCAA Division III tournament.

Rosenthal earned his Bachelor's Degree in Sport Management from St. John Fisher College in 2010 and a Masters of Arts in Teaching Degree from St. Edwards University in 2012.

The Tucson, Ariz. native and Catalina Foothills graduate is also the co-owner of Rising Coaches, an organization created for coaches by coaches which offers collaborative assistance, networking and avenues for career growth. The organization's online platform, conferences and clinics are attended by thousands of coaches each year.

#### **CAREER RECORDS**

#### **POINTS**

1. 2,044 - Eddie House, '96-2000

2. 1,984 - Jeremy Veal, '94-98

3. 1,946 – Ike Diogu, '02-05

4. 1,834 - Ron Riley, '92-96

5. 1,797 – Tra Holder, '14-18

6. 1,754- Remy Martin, '17-21

7. 1,673 - Stevin Smith, '90-94

8. 1,588 - Jeff Pendergraph, '05-09

9. 1,572 – Byron Scott, '79-83

10. 1,549 - Steve Beck, '83-87

#### SCORING AVERAGE (COMPLETED CAREERS)

21.4 - Ike Diogu, '02-05

19.2 - Seabern Hill, '67-70

19.0 - James Harden, '07-09

18.6 – Jahii Carson, '12-14

18.2 - Joe Caldwell, '61-64

17.5 - Byron Scott, '79-83

17.4 - Al Nealey, '57-60

#### **FIELD GOALS**

763 – Eddie House, '96-2000

711 - Jeremy Veal, '94-98

651 - Ron Riley, '92-96

646 - Byron Scott, '79-83

637 - Seabern Hill, '67-70

617 – Ike Diogu, '02-05

611 - Jeff Pendergraph, '05-09

611 - Joe Caldwell, '61-64

603 – Steve Beck, '84-87

#### FIELD GOAL PERCENTAGE (COMPLETED CAREER)

.720, De'Quon Lake (150-205), '17-19

.644, Eric Boateng (197-306), '07-10

.605, Romello White (345-570, '17-20

.587, Mario Bennett (540-920), '91-95

.580, Jeff Pendergraph (611-1054), '05-09

.586, Kurt Nimphius (398-640), '76-80

.576, Eric Jacobsen (239-415), '12-16

.571, Ike Diogu (617-1080), '02-05

#### **FREE THROWS MADE**

1. 671 – Ike Diogu, '02-05

2. 533 – Tra Holder, '14-18

3. 396 - Remy Martin, '17-20

3. 373 - James Harden, '07-09

4. 366 – Jeff Pendergraph, '05-09

6. 362 - Royce Youree, '55-58

7. 341 – Tom Futch, '53-56

8. 338 - Jeremy Veal, '94-98

9. 327 - Arthur Thomas, '85-88

10. 316 - Stevin Smith, '90-94

#### FREE THROW PERCENTAGE (COMPLETED CAREER)

1. 84.4 – Shannon Evans II, '16-18

2. 83.8 - Derek Glasser, '06-10

3. 81.5 - Alex Austin, '86-90

4. 81.4 - Rick Taylor, '74-78

5. 81.3 - Dennis Hamilton, '63-66

6.81.2 - Kevin Kruger, '03-06

7. 81.0 - Steve Beck, '84-87

8. 80.9 - Isaac Burton, '93-95

9. 79.9 - Rob Edwards '18-20

10. 79.8 - Eddie House, '96-2000

#### **THREE-POINT FIELD GOALS**

323 - Stevin Smith, '90-94

280 - Rihards Kuksiks, '07-11

273 - Ty Abbott, '07-11

263 - Ron Riley, '92-96

258 - Jon Gilling, '11-15

250 - Eddie House, '96-2000

224 - Jeremy Veal, '94-98

217 - Kodi Justice, '14-18

# THREE-POINT PERCENTAGE (COMPLETED

1. .435 - Matt Anderson, '88-91

2. .413 - Tarence Wheeler, '87-91

3. .409 - Steve Beck, '84-87

4. .404 – Jon Gilling, '11-15

5. .402 - Kodi Justice, '14-18

5. .402 - Rihards Kuksiks, '07-11

7. .397 – Jeremy Veal, '94-98

8. .385 - Jamal Hill, '02-04

9. .384 - Alex Austin, '86-90

10. .376 - James Harden, '07-09

10. .376 – Kevin Kruger, '03-06

#### **REBOUNDS**

1. 1,022 - Tony Cerkvenik, '60-63

2. 942 - Jeff Pendergraph, '05-09

3. 929 - Joe Caldwell, '61-64

4. 836 - Tony Zeno, '76-79

5. 802 – Ike Diogu, '02-05

6. 780 - Al Nealey, '57-60

7. 776 - Alton Lister, '78-81

8. 724 - Art Becker, '61-64

9. 700 - Gerhard Schreur, '67-70

10. 675 - Mario Bennett, '91-95

#### **REBOUND AVERAGE**

1. 12.3 – Tony Cerkvenik, '60-63

2. 10.3 - Al Nealey, '57-60

3. 10.2 - Joe Caldwell, '61-64

4. 9.1 - Gerhard Schreur, '67-70

5. 9.0 - Art Becker, '61-64

6. 8.8 – Ike Diogu, '02-05

7. 8.3 - Bobby Lazor, '97-99

8. 8.2 - Alton Lister, '78-81

9. 8.2 - Lester Neal, '91-93

10. 7.9 - Bob Edwards, '66-69

#### **ASSISTS**

551 – Derek Glasser, '06-10 (4.2 avg/131 games)

466 - Remy Martin, '17-20 (3.9 avg/118 games)

454 – Bobby Thompson, '83-87 (4.1 avg/112 games)

448 - Tra Holder, 14-18 (3.5 avg/129 games)

444 - Lafayette Lever, '78-82 (3.9 avg/113 games)

437 - Marcell Capers, '92-95 (7.0 avg/62 games)

416 - Stevin Smith, '90-94 (3.6 avg/115 games)

413 – Jeremy Veal, '94-98 (4.6 avg/122 games)

405 - Eddie House, '96-2000 (3.3 avg/124 games)

#### **STEALS**

258 - Eddie House, '96-2000

246 - Stevin Smith, '90-94

236 - Lafayette Lever, '79-82

202 - Ron Riley, '92-96

166 - Jason Braxton, '01-05

158 – Jeremy Veal, '94-98

152 - Alton Mason, '98-2001

151 - Remy Martin, '17-20

150 - Byron Scott, '79-83

#### **BLOCKED SHOTS**

1. 314 – Jordan Bachynski, '10-14

2. 191 - Mario Bennett, '91-95

3. 167 - Tommy Smith, '99-2003

4. 160 - Rodger Farrington, '95-97

5. 153 - Ike Diogu, '02-05

6. 148 - Alton Lister, '78-82

7. 131 - Jeff Pendergraph, '05-09

8. 93 - Kurt Nimphius, '76-80

9. 88 - Eric Jacobsen, '12-16

10. 83 - Sam Williams, '78-81 10.83 - Mike Batiste, '96-99

#### **STARTS**

1. 120 - Tra Holder, '14-18

1. 120 - Jeff Pendergraph, '05-09 3. 119 - Ty Abbott, '07-11

4. 114 – Eddie House, '96-2000

5. 109 - Ron Riley, '92-96

6. 104 - Derek Glasser, '06-10

7. 102 - Jason Braxton, '01-05

8. 100 - Alex Austin, '86-90

9. 98 - Rihards Kuksiks, '07-11 10. 96 - Steve Beck, '83-87

# **GAMES**

1. 136 - Kimani Lawrence, '17-22

2. 132 - Jon Gilling, '11-15

3. 131 - Derek Glasser, '06-10 4. 130 - Eric Jacobsen, '12-16

4. 130 - Ty Abbott, '07-11

6. 129 - Tra Holder, '14-18

6. 129 - Jerren Shipp, '06-10

8. 126 – Jeff Pendergraph, '05-09 9. 124 - Eddie House, '96-2000

# **MINUTES**

1. 4,180 - Tra Holder, '14-18

2. 4,164 - Eddie House, '96-00

3. 4,019 - Ty Abbott, '07-11

4. 3,980 - Jeremy Veal, '07-11

5. 3,955 - Derek Glasser, '06-10

# **TEAM SEASON RECORDS**

MOST WINS	49.4 – 1973	1,555 – 1950
26 – 1963	48.8 – 1975	1,704 – 1951
25 – 2009	48.7 – 1974	1,733 – 1982
25 – 1975	48.2 – 2003	1,745 – 1960
24 – 1995	48.2 – 1988	1,825 – 1954
24 – 1981	48.2 – 1979	1,826 – 1984
23 – 2019		1,826 – 1958
23 – 1962	FREE THROWS MADE	1,853 – 2007
23 – 1961	642 – 1956	
22 – 2013	627 – 1955	LOWEST DEFENSIVE POINT AVERAGE
22 – 2010	602 – 1961	46.5 – 1948
22 – 1980	600 – 2019	47.6 – 1949
21 – 2008	587 – 1957	58.7 – 2010
	581 – 2018	59.8 – 1950
LONGEST WINNING STREAKS	561 – 2003	60.5 – 2009
18 – 1962	551 – 2005	61.8 – 2007
12 – 2018	547 – 2004	61.9 – 2008
11 – 1981	546 – 2014	64.2 – 1982
11 – 1963		65.2 – 1984
10 – 2008	FREE THROW ATTEMPTS	66.3 – 2012
10 – 1963	908 – 1956	
10 – 1961	882 – 2019	MOST REBOUNDS
10 150.	875 – 1961	1,653 – 1961
MOST SUN DEVIL POINTS	832 – 2003	1,615 – 1962
2,703 – 1998	793 – 2018	1,477 – 1971
2,645 – 2018	787 – 2014	1,476 – 1963
2,638 – 2019	770 – 2005	1,451 – 1968
2,593 – 2017	768 – 1968	1,347 – 2019
2,585 – 1995	751 – 1969	1,290 – 1979
2,539 – 2000	750 – 1995	1,264 – 1975
·	750 - 1995	
2,519 – 1975	FREE THROW PERCENTAGE	1,261 – 2013
2,512 – 2013		1,248 – 1983
2,486 – 2014	75.6 – 1978	DEBOUND AVERAGE
2,464 – 2003	75.4 – 1955	REBOUND AVERAGE
2,434 – 1962	74.9 – 2017	59.8 – 1962
	74.6 – 1998	56.9 – 1961
HIGHEST SUN DEVIL POINT AVERAGE	74.6 – 1987	56.8 – 1971
90.2 – 1971	73.9 – 2008	54.7 – 1972
90.1 – 1962	73.7 – 2009	51.8 – 1968
86.9 – 1975	73.5 – 2004	50.9 – 1963
85.2 – 1965	73.3 – 2018	50.4 – 1964
84.6 – 1972	73.0 – 1957	49.9 – 1970
84.5 – 1998		49.3 – 1965
84.5 – 1993	THREE-POINT FIELD GOALS	48.4 – 1966
83.9 – 1960	328 – 2017	48.4 – 1963
83.1 – 1961	288 – 2018	
83.1 – 1969	288 – 2009	BLOCKED SHOTS
	271 – 2010	211 – 2013
MOST FIELD GOALS	268 – 2014	182 – 2014
1,026 – 1975	263 – 1993	172 – 1997
1,019 – 1998	254 – 2016	165 – 1995
979 – 1962	250 – 2013	165 – 1979
954 – 1995	244 – 2008	157 – 1980
950 – 1973	240 – 2008	144 – 1981
948 – 1979	240 – 2011	139 – 2003
932 – 1971		131 – 2022
926 – 1977	THREE-POINT FIELD GOAL PERCENTAGE	123 – 2012
924 – 2000	43.0 – 1989	
919 – 1963	41.8 – 1987	STEALS
	38.1 – 1988	345 – 1995 249 – 2020
HIGHEST FIELD GOAL PERCENTAGE	37.8 – 2006	337 – 1993 249 – 1999
51.7 – 1980		299 – 1997 245 – 1991
50.9 – 1989	FEWEST POINTS ALLOWED	2.0 .,,,
49.9 – 1981	1,177 – 1948	
49.4 – 1976	1,284 – 1949	274 – 2000 240 – 1983
ı		

#### **TEAM GAME RECORDS**

### MOST SUN DEVIL POINTS

130 vs. Pasadena, Feb. 17, 1962

127 vs. Citadel, Nov. 23, 2016

127 vs. Oklahoma, Dec. 20, 1963

124 vs. DePauw, Jan. 2, 1971

123 vs. Delaware State, Dec. 1, 1997

122 vs. Houston Baptist, Dec. 10, 1996

121 vs. Washington, Dec. 22, 1988 (most in Pac-12 game)

121 vs. Western New Mexico, Dec. 3, 1963

#### MOST SUN DEVIL FIELD GOALS

57 vs. Pasadena, Feb. 17, 1962

56 vs. Western New Mexico, Dec. 3, 1963

53 vs. DePauw, Jan. 2, 1971

50 vs. Tulane. Dec. 22. 1973

48 vs. Portland St., Jan. 4, 1977

48 vs. San Diego St., Dec. 3, 1970

48 vs. New Mexico Highlands, Jan. 4, 1958

#### **MOST ASSISTS (SINCE 1996-97)**

39 vs. Delaware State (Dec. 1, 1997)

34 vs. Jacksonville (Nov. 22, 1996)

34 vs. Houston Baptist (Dec. 10, 1996)

29 vs. San Francisco (Nov. 20, 2009)

29 vs. Long Island (Dec. 28, 2004)

29 vs. UCLA (Feb. 17, 2000)

29 vs. LaSalle (Dec. 27, 1997)

29 vs. Wagner (Nov. 19, 1997)

28 vs. Alaska-Anchorage (Dec. 29, 1998)

#### MOST SUN DEVIL FIELD GOAL ATTEMPTS

118 vs. Western New Mexico, Dec. 3, 1963

100 vs. Pasadena, Feb. 17, 1962

100 vs. Northern Arizona, Feb. 27, 1961

99 vs. Northern Arizona, Jan. 23, 1971

99 vs. DePauw, Jan. 2, 1971

#### MOST SUN DEVIL THREE-POINTERS MADE

18 vs. Central Arkansas, Dec. 22, 2016

18 vs. UNLV. Dec. 3, 2016

18 vs. San Francisco, Nov. 20, 2009

17 vs. Oregon State, Mar. 5, 2011

17 vs. Idaho State, Dec. 23, 2008

16 vs. Miami (Ohio). Nov. 12, 2013

16 vs. Oregon, Mar. 3, 2011

16 vs. California, Feb. 16, 2008

16 at Brigham Young, Dec. 1, 1992

#### MOST SUN DEVIL THREE-POINT ATTEMPTS

51 at Brigham Young, Dec. 1, 1992

45 vs. Central Arkansas, Dec. 22, 2016

40 vs. Oregon State, Mar. 5, 2011

40 vs. California, Feb. 16, 2008

40 vs. San Diego St., Dec. 8, 1992

39 vs. Syracuse, Nov. 25, 2021

#### MOST SUN DEVIL FREE THROWS MADE

46 vs. Arizona, Jan. 29, 1955

39 vs. Boston College, Dec. 29, 1977

38 vs. BYU, Nov. 27, 1993

37 vs. Prairie View A&M, Dec. 11, 2019

35 vs. Arkansas-Little Rock, Nov. 22, 2003

35 vs. San Diego St., Dec. 4, 1987

35 vs. Oklahoma, Dec. 20, 1963

34 vs. Pepperdine, Dec. 13, 2014

34 vs. USC, Mar. 1, 2008

### MOST SUN DEVIL FREE THROW ATTEMPTS

57 vs. Utah, Nov. 27, 2002

56 vs. Arizona, Jan. 29, 1955

51 vs. Prairie View A&M, Dec. 11, 2019

51 vs. New Mexico St., Jan. 16, 1953

50 vs. Arizona, Jan. 31, 1953

49 vs. BYU, Nov. 27, 1993

48 vs. Pepperdine, Dec. 13, 2014

48 vs. San Diego St., Dec. 4, 1987

48 vs. Oklahoma, Dec. 20, 1963

#### MOST SUN DEVIL REBOUNDS

70 vs. Cal. St. (L.A.), Jan. 29, 1962

69 vs. Northern Arizona, Jan. 23, 1971

69 vs. DePauw, Jan. 2, 1971

68 vs. California, Mar. 3, 1979

68 vs. Oklahoma, Dec. 20, 1963

#### SUN DEVIL BEST FIELD GOAL PERCENTAGE

.756 (34-of-45) vs. Oregon St., Feb. 10, 1979

.721 (31-of-43) vs. Saint Francis (Pa.), Dec. 29, 2007

.714 (40-of-56) vs. Santa Clara at Knoxville, Dec. 14, 1979

.679 (36-of-55) vs. Stanford, Feb. 9, 1985

.673 (35-of-52) at California, Feb. 3, 1979

.667 (30-of-45) vs. Oregon St., Mar. 9, 1990

.654 (34-of-52) at Washington St., Feb. 6, 2003

.653 (32-of-49) vs. Central Connecticut State, Dec. 28, 2008

.652 (30-of-46) vs. Delaware St., Dec. 5, 2007

#### **TEAM GAME RECORDS**

# SUN DEVIL BEST THREE-POINT PERCENTAGE (MIN. 10 ATTEMPTS)

.733 (11-of-15) vs. Saint Francis (Pa.), Dec. 29, 2007

.727 (8-of-11) vs. North Texas, Nov. 30, 2005

.727 (8-of-11) at Washington State, Feb. 6, 2003

.727 (8-of-11) vs. UCLA, Feb. 17, 2000

.727 (8-of-11) vs. Washington, Feb. 7, 1998

.714 (10-of-14) at USC, Jan. 17, 2004

.667 (8-of-12) vs. Vanderbilt. Nov. 27, 2004

.667 (8-of-12) vs. Baylor, Nov. 26, 1988

# SUN DEVIL BEST FREE THROW PERCENTAGE (MIN. 15 ATTEMPTS)

1.000 (19-of-19) vs. Arizona, Feb. 4, 1978

.950 (19-of-20) vs. UCLA, Feb. 12, 2004

.941 (16-of-17) at Oregon, Feb. 5, 2009

.938 (15-of-16) vs. Southern Illinois, Mar. 20, 2008

.938 (15-of-16) at Oregon, Jan. 24, 1998

.938 (15-of-16) vs. New Mexico, Jan. 5, 1973

.933 (14-of-15) at California, Jan. 6, 1996

.929 (26-of-28) vs. Grand Canyon, Dec. 9, 2021

.923 (24-of-26) vs. CS-L.A., Dec 19, 1981

.917 (22-of-24) vs. Arizona, Mar. 4, 2012

.916 (17-of-18) vs. Illinois, Dec. 14, 1974

#### MOST FIRST HALF POINTS SINCE 1996-97

65 vs. Houston Baptist (Nov. 29, 2020)

61 vs. La Salle (Dec. 27, 1997)

58 vs. San Francisco (Nov. 20, 2009)

58 vs. USC (Feb. 13, 2003)

58 vs. Prairie View A&M (Dec. 1, 2001)

57 vs. Houston Baptist (Dec. 10, 1996)

#### **MOST POINTS IN ANY HALF SINCE 1996-97**

72 (second) vs. Citadel (Nov. 23, 2016)

67 (second) vs. Delaware State (Dec. 1, 1997)

65 (first) vs. Houston Baptist (Nov. 29, 2020)

65 (second) vs. Houston Baptist (Dec. 10, 1996)

63 (second) vs. Wagner (Nov. 19, 1997)

63 (second) vs. Jacksonville (Nov. 22, 1996)

#### **MOST OPPONENT FOULS**

37 by Utah, Nov. 27, 2002

36 by Cal State Fullerton, Nov. 24, 2003

36 by Washington St., Feb. 27, 1986

36 by New Mexico St., Jan. 16, 1953

36 by Nebraska Wesleyan, Jan. 11, 1953

35 by BYU, Nov. 27, 1993

35 by Wichita St., Jan. 11, 1967

#### FRESHMAN RECORDS

#### **POINTS PER GAME**

19.0, Ike Diogu, 2002-03

18.5, Jahii Carson, 2012-13

17.8, James Harden, 2007-08

16.1, Luguentz Dort, 2018-19

15.4, Jamal Faulkner, 1990-91

14.3, Josh Christopher, 2020-21

#### **REBOUNDS PER GAME**

7.8, lke Diogu, 2002-03

7.1, Romello White, 2017-18

6.8. Mario Bennett, 1991-92

6.2, Marcus Bagley, 2020-21

6.2, Jamal Faulkner, 1990-91

#### **BLOCKS (1978-79 TO PRESENT)**

55, Mario Bennett, 1991-92

33. Jamal Faulkner, 1990-91

31, lke Diogu, 2002-03

29, Jalen Graham, 2019-20

24, Shawn Redhage, 1999-2000

#### SUN DEVIL FRESHMAN GAMES STARTED

35, Jahii Carson, 2012-13

34, Ty Abbott, 2007-08

33, Luquentz Dort, 2018-19

33, James Harden, 2007-08

32, lke Diogu, 2002-03

#### SUN DEVIL FRESHMAN MINUTES PER GAME

37.2. Jahii Carson, 2012-13

34.1, James Harden, 2007-08

32.7, Ty Abbott, 2007-08

32.3, Byron Scott, 1979-80

32.2, lke Diogu, 2002-03

#### **FREE THROWS MADE**

180, Ike Diogu, 2003

#### **ASSISTS**

177, Jahii Carson, 2013

115, Tra Holder, 2015

114, Bobby Thompson, 1984

110. James Harden, 2008

108, Eddie House, 1997

#### **STEALS**

73, James Harden, 2008

59. Eddie House, 1997