



# THE CITADEL FOOTBALL

SOCON CHAMPIONS - 2016, 2015, 1992, 1961 • FCS PLAYOFFS - 2016, 2015, 1992, 1990, 1988

Football Contact: Jay Sullivan • O: 843-953-6795 • C: 210-683-7717 • Email: james.sullivan@citadel.edu

The Citadel Athletic Communications, McAlister Field House, 171 Moultrie Street, Charleston, S.C. 29409

## THE CITADEL (0-5, 0-2)

Sept. 1	at Georgia Southern	ESPN+	L, 0-34
Sept. 9	Campbell	ESPN+	L, 7-56
Sept. 16	at Chattanooga		L, 3-48
Sept. 23	at South Carolina St.	ESPN+	L, 10-31
Sept. 30	Western Carolina*	ESPN+	L, 49-14
Oct. 7	at Furman*	ESPN+	2 p.m.
Oct. 14	VMI*	ESPN+	1 p.m.
Oct. 28	at Samford*	ESPN+	3 p.m.
Nov. 4	Mercer*	ESPN+	2 p.m.
Nov. 11	Wofford*	ESPN+	2 p.m.
Nov. 18	at ETSU*	ESPN+	1 p.m.

Home games in **BOLD**

## FURMAN (3-1, 1-0)

Aug. 31	Tennessee Tech	W, 45-10
Sept. 9	at South Carolina	L, 21-47
Sept. 16	at Kennesaw State	W, 31-28
Sept. 23	Mercer*	W, 38-14
Oct. 7	The Citadel*	2 p.m.
Oct. 14	at Samford*	1 p.m.
Oct. 21	Western Carolina	2:30 p.m.
Oct. 28	ETSU*	2 p.m.
Nov. 4	at Chattanooga*	1:30 p.m.
Nov. 11	VMI*	1 p.m.
Nov. 18	at Wofford*	Noon

### ON THE AIR

#### TV / STREAM

Brock Bowling (PxP)  
Cole Neely (analyst)  
Anna Witte (sideline)



#### RADIO

Brian Giffin (PxP)  
Lee Glaze (analyst)



#### GAMEDAY AFFILIATES

##### Charleston

WQNT (102.1-FM/1450-AM)

##### Columbia

WQXL (100.7-FM/1470-AM)

##### Sumter

WDXY (105.9-FM/1240-AM)

## GAME 6 OCTOBER 7 - 2:00 P.M. GREENVILLE, SC - PALADIN STADIUM



### NR THE CITADEL BULLDOGS (0-5, 0-2)

Head Coach: Maurice Drayton, 1st Season (The Citadel, 1998)

Record at The Citadel: 0-5 (.000) Career Record: Same

Record against Furman : 0-0



### 4/5 FURMAN PALADINS (3-1, 1-0)

Head Coach: Clay Hendrix, 7th Season (Furman, 1986)

Record at Furman: 44-27 (.620) Career Record: Same

Record against The Citadel: 4-2

## MATCHUP AT A GLANCE

The Citadel	vs.	Furman University
Charleston, South Carolina	Location	Greenville, South Carolina
1842	Founded	1826
3,767	Enrollment	2,700
Southern	Conference	Southern
Johnson Hagood	Stadium	Paladin Stadium
Mike Capaccio	Athletics Director	Jason Donnelly
1905	First Year of Football	1889
523-593-32	All-Time Record	638-497-38
Maurice Drayton	Head Coach	Clay Hendrix
0-5	Record at School	44-27
0-5	Career Record	44-27
4-7	2022 Record	10-3

## INSIDE THE NUMBERS

**0.60** - The Bulldogs have given up a total three sacks on the year for a 0.6 average, good for fourth-best nationally and first in the SoCon

**4.20** - The Citadel has surrendered a total 21 tackles for loss this season, good for a 4.20 per game average for 22nd in Division I and third within the SoCon

**5.8** - Carson Walter has surged defensively, notching 5.8 solo tackles per game thus far, good for 16th nationally and third within the SoCon

**49** - the distance of Colby Kintner's lone field goal this year, his first attempt

## IN MEMORIAM -- STANLEY MYERS

# 16

In honor of the recent passing of Stanley Myers, Class of 1998 and former Bulldogs quarterback from 1995-98, The Citadel Football has placed #16 markers – Myers' number – on each 16-yard line at Johnson Hagood Stadium. Notably, Myers started 42-of-43 games while a Bulldog and remains the only career 3,000-plus passer, 2,000-plus rusher in The Citadel history.

# MEDIA INFORMATION

Sunday	Monday	Tuesday	Wednesday	Thursday	Friday	Saturday
	Maurice Drayton Press Conference 12:30 p.m.	Practice	Practice	Practice	Practice	Furman 2 p.m.

## Football Information

Offensive Formation \_\_\_\_\_ Option  
 Defensive Formation \_\_\_\_\_ Multiple  
 2022 Overall Record \_\_\_\_\_ 4-7  
 2022 Conference Record \_\_\_\_\_ 3-5  
 2022 Conference Finish \_\_\_\_\_ T-6th  
 Offensive Starters Returning/Lost \_\_\_\_\_ 7/6  
 Defensive Starters Returning/Lost \_\_\_\_\_ 8/4  
 First Varsity Season \_\_\_\_\_ 1905  
 Overall Record \_\_\_\_\_ 523-593-32 (.470)  
 All-Time Playoff Record \_\_\_\_\_ 2-5  
 SoCon Titles \_\_\_\_\_ 4  
 \_\_\_\_\_ 1961, 1992, 2015, 2016  
 NCAA Playoff Appearances \_\_\_\_\_ 5  
 \_\_\_\_\_ 1988, 1990, 1992, 2015, 2016

## Stadium Information

Stadium Name \_\_\_\_\_ Johnson Hagood Stadium  
 Field \_\_\_\_\_ Artificial turf  
 Capacity \_\_\_\_\_ 11,427  
 First Year \_\_\_\_\_ 1948  
 First Game \_\_\_\_\_ Oct. 16, 1948 (Davidson 14, The Citadel 6)  
 Largest Crowd \_\_\_\_\_ 23,025 Oct. 17, 1992 (Marshall 34, The Citadel 13)  
 Record at Stadium \_\_\_\_\_ 239-163-3 (.594)

## The Citadel Coaches and Staff

Head Coach \_\_\_\_\_ Maurice Drayton (The Citadel, 1998)  
 Record at The Citadel \_\_\_\_\_ First Season  
 Overall Record \_\_\_\_\_ First Season  
 Chief of Staff \_\_\_\_\_ Keith Jones (The Citadel, 1975)  
 Assistant Head Coach / TE \_\_\_\_\_ Danny Lewis (South Carolina, 1995)  
 Offensive Coordinator / OL \_\_\_\_\_ Patrick Covington (Furman, 2006)  
 Defensive Coordinator / LB \_\_\_\_\_ Raleigh Jackson (The Citadel, 2007)  
 Special Teams Coordinator / RB \_\_\_\_\_ Kade Rannings (Oregon State, 2005)  
 Offensive Skill / Recruiting \_\_\_\_\_ Everette Sands (The Citadel, 1993)  
 Quarterbacks \_\_\_\_\_ Jackson Eskierka (San Diego State, 2016)  
 Defensive Backs \_\_\_\_\_ Josh Jones (Arkansas Tech, 2013)  
 Cornerbacks \_\_\_\_\_ Lamar Owens (Maryland, 2008)  
 Defensive Line \_\_\_\_\_ Roberto Pinilla (West Georgia, 1997)  
 Offensive Quality Control \_\_\_\_\_ Dominique Allen (The Citadel, 2017)  
 Defensive Quality Control \_\_\_\_\_ Blaze Barista (Dubuque, 2019)  
 Assistant to the Head Coach \_\_\_\_\_ Joe Call (The Citadel, 2002)  
 Video Coordinator \_\_\_\_\_ Dennis Carlson  
 Director of Strength & Conditioning \_\_\_\_\_ Joe Varga (Central Connecticut State, 2006)  
 Asst AD/Sports Medicine \_\_\_\_\_ Andy Clawson (Henderson State, 1969)  
 Director of Football Equipment \_\_\_\_\_ Mike Marangelli (Charleston Southern, 2018)

## DAILY MEDIA AVAILABILITY

### Monday Press Conference

Head coach Maurice Drayton is available to the media on Monday's at 12:30 p.m. on the fifth floor of Johnson Hagood Stadium.

### The Citadel Cadet-Athlete Media Opportunities

All requests for cadet-athlete interviews must be submitted via email to Assistant Athletic Director for Communications & Creative Services Jay Sullivan (james.sullivan@citadel.edu) at least 24 hours in advance of the requested interview. The best time for interviews is before practice Tuesdays or Wednesdays, but other times can be arranged.

Note: Player or coach interviews must not conflict with classes, meetings, training room treatments or other team obligations.

## ATHLETIC COMMUNICATIONS

McAlister Fieldhouse  
 171 Moultrie Street  
 Charleston, S.C., 29409




**Collin Smith**  
Assistant Director



**Ryan Ilardi**  
Assistant Director



**Hannah Vernon**  
Graphic Designer



**Jackson Kaplan**  
Creative Content



**Mikayla Mosteller**  
Video Production

# GENERAL NOTES

## RECORDING THE CITADEL IN 2023

### The Citadel's Record in...

August	0-0
September	0-5
October	0-0
November	0-0

### The Citadel's Conference Record...

At home	0-1
On the road	0-1

### The Citadel's Non-Conference Record

At home	0-1
On the road	0-2

### The Citadel vs. Ranked Opponents...

At home	0-1
On the road	0-0

### The Citadel's Record in Games...

Decided by 1-3 points	0-0
4-7 points	0-0
8-10 points	0-0
11-19 points	0-0
20-29 points	0-1
30+ points	0-4

### The Citadel's Record When Scoring...

10 or fewer points	0-4
11-19 points	0-1
20-29 points	0-0
30+ points	0-0

### The Citadel's Record When Allowing...

10 or fewer points	0-0
11-19 points	0-0
20-29 points	0-0
30+ points	0-5

### The Citadel's Record in Games...

During the day	0-2
At night	0-3
Scoring first	0-0
Opponent scores first	0-5
Leading after 1st quarter	0-0
Trailing after 1st quarter	0-5
Tied after 1st quarter	0-0
Leading at halftime	0-0
Trailing at halftime	0-5
Tied at Half	0-0
Leading after 3rd quarter	0-0
Trailing after 3rd quarter	0-5
Tied after 3rd quarter	0-0
In overtime	0-0

### The Citadel's record with...

100-yard rusher	0-1
100-yard receiver	0-0
Less than 300-yards total offense	0-5
300-399 yards total offense	0-0
400-499 yards total offense	0-0
500+ yards total offense	0-0
Committing fewer turnovers	0-3
Committing more turnovers	0-0
Turnovers are equal	0-2

### The Citadel's Rushing Totals...

Under 200 yards rushing	0-5
200-299 yards rushing	0-0
300-399 yards rushing	0-0
Rushing for over 400 yards	0-0

## TALE OF THE TAPE



The Citadel		Furman
6.80	Points	33.75
226.0	Total Offense	372.5
122.6	Rushing Yards	163.8
32.8	Rushing Attempts/Game	38.3
3.7	Yards Per Carry	4.3
103.4	Passing Yardage	208.8
17.6	Passing Attempts/Game	30.5
5.9	Yards Per Pass Completion	6.8
43.6	Points Allowed	24.75
530.2	Total Defense	404.8
228.6	Rushing Yards Allowed	128.3
5.8	Yards Per Carry Allowed	3.7
301.6	Passing Yards Allowed	276.5
9.73	Yards Per Completion Allowed	8.6
-1	Turnover Margin	0



## HEAD COACH



# MAURICE DRAYTON

Head Coach • 1st Season  
The Citadel, '98

Former Bulldog player and defensive coordinator Maurice Drayton has been named the next head football coach at The Citadel. The announcement was made by Director of Athletics Mike Capaccio on Tuesday.

"We are very excited to have Maurice back at The Citadel," said Capaccio. "We conducted a very thorough search and it was clear that Maurice was the best person for this position. He understands what it takes to be a cadet-athlete at The Citadel, and also understands what it takes to be successful on the field."

A former standout player and defensive coordinator, Drayton returns to The Citadel after spending the previous seven seasons working in the NFL. He most recently served as the assistant special teams coordinator for the Las Vegas Raiders. Drayton also served as the special teams coordinator in Green Bay in 2021, assistant special teams coordinator for the Packers from 2018-20, and assisted with special teams for the Indianapolis Colts in 2016-17.

In his final season in Green Bay, Drayton worked with newcomer P Corey Bojorquez, who finished with the highest gross punting average (46.5 avg.) in a season (min. 35 punts) in franchise history. He also saw K Mason Crosby set a new franchise record with a streak of 24 consecutive field goals made from 2019-2021.

Drayton's first season with the Colts saw him guide Pat McAfee to his second Pro Bowl after leading the league with a 49.3 yard average. Additionally, he helped Adam Vinatieri register his 19th and 20th 100-point seasons, extending his NFL record.

"I want to thank Gen. Walters, Mike Capaccio and the entire committee for giving me this opportunity. I made the decision several years ago to take the road less traveled, and it allowed me to meet people that have remained loyal.

"I believe in the divine power of God and that has moved in the minds of those who extended the invitation to return home. For me and my family, Moncks Corner, Charleston and The Citadel will always be home. I am prepared to assist in taking our school to the next level."

Drayton served as The Citadel's defensive coordinator from 2014-15, helping the Bulldogs to the 2015 Southern Conference Championship. The 2015 defense led the conference with 31 takeaways, 11 fumble recoveries, 10 passing TDs allowed and a 36.5 opponent third-down conversion percentage. The defense also ranked third in the FCS with 20 interceptions, including five returned for touchdowns.

### The Maurice Drayton File

<b>2023</b>	<b>The Citadel</b> Head Coach
<b>2022</b>	<b>Las Vegas Raiders</b> Assistant Special Teams
<b>2021</b>	<b>Green Bay Packers</b> Special Teams Coordinator
<b>2018-20</b>	<b>Green Bay Packers</b> Assistant Special Teams
<b>2016-17</b>	<b>Indianapolis Colts</b> Special Teams Assistant
<b>2014-15</b>	<b>The Citadel</b> Assistant Head Coach/Defensive Coordinator/Cornerbacks
<b>2013</b>	<b>Montreal Alouettes</b> Guest Coach
<b>2012</b>	<b>Southern Mississippi</b> Secondary
<b>2010-11</b>	<b>Coastal Carolina</b> Assistant Head Coach/Special Teams/Wide Receivers
<b>2008-09</b>	<b>South Carolina State</b> Special Teams/Defensive Backs
<b>2007</b>	<b>Goose Creek High School</b> Assistant Coach
<b>2006</b>	<b>Seinajoki Crocodiles</b> Defensive Coordinator
<b>2003-05</b>	<b>The Citadel</b> Special Teams/Secondary/Recruiting Coordinator
<b>2002</b>	<b>The Citadel</b> Outside Linebackers
<b>2001</b>	<b>The Citadel</b> Wide Receivers
<b>2000</b>	<b>The Citadel</b> Tight Ends/Tackles
<b>1999</b>	<b>The Citadel</b> Graduate Assistant/Secondary

## HEAD COACH



All-in-all, Drayton has spent 14 seasons at The Citadel as a player or coach. He earned his bachelor's degree in physical education in 1998 and his master's in education in 2007.

As a player, Drayton was a two-year starter at cornerback and finished his career with 145 tackles, 17 pass break-ups and three interceptions.

After completing his eligibility in 1998, Drayton spent the next seven seasons as a member of the Bulldog coaching staff. He began as a graduate assistant/secondary coach, before spending the 2000 season coaching the tackles/tight ends. He also worked with the wide receivers (2001) and outside linebackers (2002), before spending the 2003-05 seasons coaching the secondary, special teams and serving as the recruiting coordinator.

Drayton spent the 2006 season as the defensive coordinator for the Seinajoki (Finland) Crocodiles of the European Football League. He spent 2007 as an assistant principal and assistant coach at Goose Creek High School.

Drayton joined the staff at South Carolina State in 2008, coaching the defensive backs and special teams. In his two seasons in Orangeburg, Drayton helped SCSU capture a pair of Mid-Eastern Athletic Conference (MEAC) titles.

Drayton spent the 2010-11 seasons as the assistant head coach, special teams coordinator and wide receivers coach at Coastal Carolina.

He would serve as the secondary coach for former Bulldog head coach Ellis Johnson at Southern Miss in 2012 before working with the defense and special teams with the Montreal Alouettes of the Canadian Football League in 2013.

A native of Moncks Corner, South Carolina, Drayton and his wife are the proud parents of two children.

# HEAD COACH MAURICE DRAYTON

## THE CITADEL UNDER MAURICE DRAYTON

In August	0-0	When allowing 30+ points	0-5	When out-gaining opponents	0-0
In September	0-5	When scoring first	0-0	When allowing less than 300 yards	0-2
In October	0-0	When leading after 1st quarter	0-0	When allowing 300-399 yards	0-0
In November	0-0	When tied after 1st quarter	0-0	When allowing 400-499 yards	0-2
In December	0-0	When trailing after 1st quarter	0-5	When allowing 500+ yards	0-3
In SoCon home games	0-1	When leading at halftime	0-0	When allowing less than 100 rush yards	0-0
In SoCon road games	0-1	When tied at halftime	0-0	When allowing 100-199 rush yards	0-1
In non-conference home games	0-1	When trailing at halftime	0-5	When allowing 200-299 rush yards	0-4
In non-conference road games	0-2	When leading after 3rd quarter	0-0	When allowing 300+ rush yards	0-0
vs. ranked FCS opponents at home	0-1	When tied after 3rd quarter	0-0	When allowing less than 100 pass yards	0-0
vs. ranked FCS opponents on road	0-0	When trailing after 3rd quarter	0-5	When allowing 100-199 pass yards	0-0
vs. FBS opponents	0-1	In overtime	0-0	When allowing 200-299 pass yards	0-2
In home day games	0-2	When gaining less than 300 yards	0-4	When allowing 300+ pass yards	0-3
In home night games	0-0	When gaining 300-399 yards	0-1	When scoring non-offense TD	0-0
In road day games	0-0	When gaining 400-499 yards	0-0	When allowing non-offense TD	0-0
In road night games	0-3	When gaining 500+ yards	0-0	When committing 3+ turnovers	0-0
In games decided by 10 points or less	0-0	When gaining less than 100 rush yards	0-2	When forcing 3+ turnovers	0-0
In games decided by 3 points or less	0-0	When gaining 100-199 rush yards	0-3	When leading time of possession	0-1
When scoring 0-13 points	0-4	When gaining 200-299 rush yards	0-0		
When scoring 14-20 points	0-1	When gaining 300-399 rush yards	0-0		
When scoring 21-29 points	0-0	When gaining 400-499 rush yards	0-0		
When scoring 30+ points	0-0	When gaining 500+ rush yards	0-0		
When allowing 0-13 points	0-0	When gaining 500+ rush yards	0-0		
When allowing 14-20 points	0-0	With less than 100 passing yards	0-2		
When allowing 21-29 points	0-0	With 100-199 passing yards	0-3		
		With 200-299 passing yards	0-0		

## THE CITADEL GAME HIGHS UNDER DRAYTON

### MOST POINTS SCORED

Team	Pts	Year
Western Carolina	14	2023

### FEWEST POINTS ALLOWED

SCSU	31	2023
------	----	------

### MOST RUSHING YARDS

Team	Yds	Season
Georgia Southern	198	2023

### MOST PASSING YARDS

Campbell	184	2023
----------	-----	------

### MOST TOTAL YARDS

Opponent	Yds	Season
Campbell	332	2023

### FEWEST TOTAL YARDS ALLOWED

UTC	440	2023
-----	-----	------

### MOST FIRST DOWNS

Opponent	Season
Western Carolina	17 2023

### TIME OF POSSESSION

Opponent	Time	Season
UTC	31:18	2023

## GAME DAY COACHES LOCATIONS

### ON THE FIELD:

Maurice Drayton \_\_\_\_\_ Head Coach  
 Patrick Covington \_\_\_\_\_ Offensive Coordinator/Offensive Line  
 Kade Rannings \_\_\_\_\_ Running Backs/Special Teams  
 Everette Sands \_\_\_\_\_ Offensive Specialist  
 Josh Jones \_\_\_\_\_ Defensive Backs  
 Roberto Pinilla \_\_\_\_\_ Defensive Line  
 Dominique Allen \_\_\_\_\_ Off. Quality Control  
 Blaze Barista \_\_\_\_\_ Def. Quality Control

### PRESSBOX:

Danny Lewis \_\_\_\_\_ Assistant Head Coach/TE  
 Raleigh Jackson \_\_\_\_\_ Defensive Coordinator/LB  
 Jackson Eskierka \_\_\_\_\_ Quarterbacks  
 Lamar Owens \_\_\_\_\_ Cornerbacks  
 Joe Call \_\_\_\_\_ Cornerbacks

## THE LAST TIME...

**PASSING****30 Pass Attempts**

CIT: 34 by Brandon Rainey vs. VMI (2019)

Opp.: 36 by Davis, Brin at GS (2023)

**40 Pass Attempts**

CIT: 48 by Bart Blanchard vs. Georgia Southern (2008)

Opp.: 40 by Carlos Davis, Western Carolina (2021)

**20 Completions**

CIT: 23 by Tommy Edwards at Georgia Southern (2009)

Opp.: 36 by Davis, Brin at GS (2023)

**200 Passing Yards**

CIT: 233 by Brandon Rainey against VMI (2019)

Opp.: 36 by Davis, Brin at GS (2023)

**300 Passing Yards**

CIT: 358 by Bart Blanchard vs. Georgia Southern (2008)

Opp.: 306, Liam Welch, Samford (2021)

**400 Passing Yards**

CIT: 428 by Kip Allen vs. Wofford (1985)

Opp.: 401 by Carlos Davis, Western Carolina (2021)

**Three Touchdown Passes**

CIT: 3 by Brandon Rainey vs. Western Carolina (2019)

Opp.: 3 by Michael Hiers, Samford (2022)

**Four Touchdown Passes**

CIT: 6 by Bart Blanchard vs. Presbyterian (2009)

Opp.: 4 by Chase Brice, App State (2022)

**RUSHING****25 Rushing Attempts**

CIT: 28 by Jaylan Adams at Chattanooga (2021)

Opp.: 29 by Ailym Ford, Chattanooga (2022)

**35 Rushing Attempts**

CIT: 36 by Graeson Underwood at Western Carolina (2022)

Opp.: 35 by Jerick McKinnon, Georgia Southern (2010)

**100 Rushing Yards**

CIT: 113 by Cooper Wallace at Georgia Southern (2023)

Opp.: 130 by Ailym Ford, Chattanooga (2022)

**200 Rushing Yards**

CIT: 217 by Brandon Rainey vs. Samford (2018)

Opp.: 220, Donnavan Spencer, Western Carolina (2021)

**Three Rushing Touchdowns**

CIT: 3 by Brandon Rainey vs. Samford (2019)

Opp.: 3 by JeMar Lincoln, Furman (2018)

FCS Opp.: 3 by Mike Holloway, Charleston Southern (2015)

**Four Rushing Touchdowns**

CIT: 4 by Lorenzo Ward vs. Samford (2018)

Opp.: 4 by PJ Hill, Wisconsin (2007)

FCS Opp.: 4 by Chaz Williams, Georgia Southern (2004)

**Two 100-Yard Rushers in Same Game**

CIT: Jaylan Adams (188) and Logan Billings (112) vs. VMI (2021)

Opp.: Mike Holloway (172) and Darius Hammond (129), Charleston Southern (2015)

**Three 100-Yard Rushers in Same Game**

CIT: Dominique Allen (174), Tyler Renew (129), Cam Jackson (113) and Vinny Miller (100) at Coastal Carolina, 2015

Opp.: Brothel Cole (137), Steve Bishop (101), Mike Glenn (100), Furman (1980)

**Four 100-Yard Rushers in Same Game**

CIT: Dominique Allen (174), Tyler Renew (129), Cam Jackson (113) and Vinny Miller (100) at Coastal Carolina, 2015

**Two Players with Three Rushing Touchdowns in Same Game**

CIT: Erick Little (3) and Everette Sands (3) vs. Lees-McRae (1993)

**RECEIVING****10 Receptions**

CIT: 10 by Raleigh Webb vs. VMI (2019)

Opp.: 10 by Kendall Watson, Samford (2022)

**100 Receiving Yards**

CIT: 107 by Raleigh Webb vs. ETSU (2019)

Opp.: 114 by Chance Knox, VMI (2022)

**Three Touchdown Receptions**

CIT: 4 by Andre Roberts vs. Presbyterian (2009)

Opp.: 4 by Garris Schwarting, Charleston Southern (2021)

**SPECIAL TEAMS****Three Field Goals Made**

CIT: 3 by Cody Clark vs. Samford (2016)

Opp.: 3 by Caleb Dowden, Campbell (2022)

**Four Field Goals Made**

CIT: 5 by Eric Goins vs. VMI (2015)

Opp.: by JJ Jerman, ETSU (2018)

**DEFENSE****20 Tackles**

CIT: 23 by Rod Harland vs. Wofford (2011)

Opp.: 23 by Chandler Martin, ETSU (2022)

**Three Sacks**

CIT: 3.0 by Mitchell Jeter at Samford (2015)

Opp.: 3.0 by Patrick Hatcher, Samford (2008)

**Two Interceptions**

CIT: 2 by Dominick Poole at Western Carolina (2022)

Opp.: 2 by Tyree Robinson, ETSU (2018)

**Interception Returned for Touchdown**

CIT: Chris Beverly (48 yards) vs. Va.-Lynchburg (2022)

Opp.: Lance Wise (34 yards), Mercer (2021)

**Two Interceptions Returned for Touchdowns in Same Game**

CIT: Cortez Allen (7 yards) and Demetrius Jackson (52 yards) vs. Chowan (2010)

**Four Interceptions**

CIT: vs. VMI - Q. Washington (2), Malik Diggs, Tevin Floyd (2015)

**Fumble Returned for Touchdown**

CIT: Jonathan King (54 yards) at VMI (2016)

Opp.: Trey Elston (53 yards), Samford (2022)

**Safety Scored**

CIT: TEAM vs. Chattanooga (2019)

Opp.: Wofford tackled Ben Dupree in end zone (2011)

**Blocked Punt**

CIT: Kyler Estes vs. Furman (2021)

Opp.: Eric Rankin, VMI (2022)

**Blocked Punt Returned for Touchdown**

CIT: Hayden Johnson (0 yards) vs. Furman (2021)

Opp.: Elijah Quamily (20 yards), VMI (2022)

**Punt Returned for Touchdown**

CIT: DeAndre Schoultz (81 yards) at Gardner-Webb (2016)

Opp.: Montrell Washington (68 yards), Samford (2021)

Two Punt Returns for Touchdowns in Same Game

CIT: Carlos Frank (53 and 80 yards) vs. Newberry (1997)

**Kickoff Returned for Touchdown**

CIT: Raleigh Webb (77 yards) vs. Charleston Southern (2018)

Opp.: Joshua Edwards (100 yards), North Greenville (2021)

**Blocked Field Goal**

CIT: Destin Mack vs. Mercer (2021)

Opp.: By VMI (2022)

Blocked Field Goal Returned for Touchdown

CIT: Demetrius Jackson (74 yards) vs. Chowan (2010)

Opp.: J.D. Dothard (64 yards), Chattanooga (2008)

**Blocked PAT**

CIT: Ken Allen at Alabama (2018)

Opp.: Timothy Jamison, Western Carolina (2021)

**Defensive Extra Point Scored**

CIT: Never

Opponent: Robert Mason, VMI (2003)

**MISC**

Earned Shutout

The Citadel: vs. Davidson, 69-0

Opponent: at Georgia Southern (2023), 0-34

Beat FBS Team

The Citadel: at Georgia Tech, 2019

# NUMERICAL ROSTER

ALPHABETICAL			No.	Player	Pos.	Ht.	Wt.	Cl.	Hometown / Previous School
			0	Brian Horn	LB	6-1	195	Gr.	Columbia, S.C. / Westwood
79	Carson Arnold	DL	1	Dustin Fletcher	QB	6-3	219	So.	Flint, Mich. / Northern Illinois
87	Ben Barnes	K	2	Thomas Wyatt	LB	6-3	220	RSo.	McKeesport, Pa. / McKeesport
57	Mike Bartilucci	OL	3	Melvin Ravenel	DB	6-3	175	RSo.	Goose Creek, S.C. / Goose Creek
29	Elijah Bass	TE	4	Dominick Poole	DB	6-0	175	Jr.	Randleman, N.C. / Randleman
94	Jerome Bass	DL	5	Malachi Taylor	WR	6-3	200	RSo.	Goose Creek, S.C. / Coastal Carolina
	Drew Beard	DB	6	Hasan Black	LB	6-2	225	Gr.	Wyoming, Ohio / Wyoming
91	Chris Benton	DL	7	Dervon Pesnell	WR	6-4	205	Gr.	Moncks Corner, S.C. / Campbell
6	Hasan Black	LB	8	Justin Preaster	DB	6-3	200	Fr.	Orlando, Fla. / Central Florida Christian Academy
70	Zach Blanchard	OL	9	Alex Lewis	RB	5-11	190	Jr.	West Columbia, S.C. / Heathwood Hall
58	Maurice Bonneau Jr.	LB	10	Travon Wallace	DB	6-0	190	Gr.	Jacksonville, Fla. North Carolina Central
73	Ben Brockington	OL	11	Ahmad Green	WR	5-10	175	RSo.	Baltimore, Md. / May River
51	Waverly Brooks	DL	12	Ricky Conway	WR	5-10	180	Gr.	Lindenhurst, N.Y. / Long Island
	Kaleb Brown	WR	13	Jamond DuBose	DB	5-9	175	Gr.	Raleigh, N.C. / Maine
	Chase Burton	WR	16	Varney Layman	QB	6-1	192	RSo.	Concord, N.C. / Cox Mill
88	Tyler Cherry	WR	17	Carson Walter	DB	6-0	204	Gr.	Fayetteville, Ga. / Birmingham Southern
56	Josh Cole	LB	18	Graeson Underwood	QB	6-0	225	RJr.	Irmo, S.C. / Dutch Fork
96	Phillip Collins	DL	19	Jay Graves-Billips	WR	5-11	185	RSo.	Mobile, Ala. / St. Paul's Episcopal
12	Ricky Conway	WR	20	Michael McDowell	DL	6-1	215	Gr.	Boiling Springs, S.C. / Boiling Springs
40	Johnny Crawford III	RB	21	Romello Jones	WR	5-11	178	Fr.	Plant City, Fla. / Navy Prep
48	Saul Diaz	LB	22	JJ Hudson	22	5-11	185	RFr.	Anderson, S.C. / Navy Prep
50	Jackson Dorris	LB	23	Cooper Johns	RB	5-10	190	Fr.	Lexington, S.C. / River Bluff
13	Jamond DuBose	DB	23	Jabraivon Woodard	DB	6-0	170	Fr.	Conway, S.C. / Conway
59	Alex Dure	OL	24	Wilson Hendricks III	DB	6-1	200	RJr.	Travelers Rest, S.C. / Travelers Rest
61	Zach Earle	LS	25	Amond Myers	DB	6-0	175	Fr.	Greeleyville, S.C. / Kingstree
32	Temarcus Elam	DB	26	Rett Russell	DB	6-3	205	Gr.	Acworth, Ga. / Wofford
47	Hi'keem Elmore	TE	27	Cooper Wallace	RB	5-10	195	Sr.	Florence, S.C. / West Florence
49	Cole England	TE	28	Nick McGill	DB	6-0	170	Fr.	North Charleston, S.C. / Fort Dorchester
1	Dustin Fletcher	QB	29	Elijah Bass	TE	6-0	220	RSo.	Stafford, Va. / Colonial Forge
39	Justice Gilliard	DB	30	Joseph Poole	WR	6-2	175	Jr.	Easley, S.C. / St. Joseph's Catholic
74	Ethan Goyette	OL	31	Cale Williams	DB	6-0	195	So.	Canton, Ga. / Creekview
19	Jay Graves-Billips	WR	32	Temarcus Elam	DB	5-11	195	Fr.	Evans, Ga. / Lakeside
52	Camden Gray	LB	33	Jeremiah Holmes	DL	6-3	220	Fr.	Durham, N.C. / Hillside
11	Ahmad Green	WR	34	Bradlee Jones	DB	6-0	170	Fr.	Greenwood, S.C. / Emerald
54	Quentin Green	OL	36	Will Ramey	WR	6-1	175	RSo.	Charleston, S.C. / Philip Simmons
	Jack Grider	RB	37	DaVonyae Pettis	DL	6-1	218	Fr.	Shelby, N.C. / Crest
44	Carson Hatchett	DL	38	Hayden Johnson	DB	5-11	185	Jr.	York, S.C. / Clover
77	Tyler Heggins-Hill	OL	39	Justice Gilliard	DB	6-1	170	RFr.	Yorktown, Va. / Grafton
24	Wilson Hendricks III	DB	40	Johnny Crawford III	RB	5-8	180	So.	Moore Haven, Fla. / Clewiston
97	John Hewlett	DL	41	Steele Judy	LS	5-9	215	Gr.	Moncks Corner, S.C. / Berkeley
68	Witt Hobgood	DL	42	Corey Ibrahim	RB	5-10	196	RFr.	Raleigh, N.C. / Myrtle Beach Collegiate
33	Jeremiah Holmes	DL	43	Je'Mazin Roberts	LB	6-2	240	RSo.	Milledgeville, Ga. / John Milledge Academy
0	Brian Horn	LB	44	Carson Hatchett	DL	6-3	260	Sr.	Blountstown, Fla. / Blountstown
22	JJ Hudson	WR	45	Mikey Rosa	LB	6-3	220	Fr.	Mount Pleasant, S.C. / Wando
	Brock Hundley	OL	46	Jack Weil	K/P	6-0	180	Fr.	Mount Pleasant, S.C. / Lucy Beckham
42	Corey Ibrahim	RB	47	Hi'keem Elmore	TE	5-10	265	Sr.	Orangeburg, S.C. / Edisto
	Trevor Ingram	OL	48	Saul Diaz	LB	6-3	230	Jr.	Blythewood, S.C. / Hammond
93	Chris Iverson	DL	49	Cole England	TE	6-4	245	RSo.	Laurens, S.C. / Laurens
23	Cooper Johns	RB	50	Jackson Dorris	LB	6-1	200	Jr.	Simpsonville, S.C. / Southside Christian
38	Hayden Johnson	DB	52	Camden Gray	LB	6-3	240	So.	Inman, S.C. / Wofford
	Nick Johnson	DL	53	Miles Robinson	OL	6-5	285	Fr.	Tyrone, Ga. / Sandy Creek
	Tanner Johnson	LB	54	Quentin Green	OL	6-2	240	Fr.	Greeleyville, S.C. / C.E. Murray
34	Bradlee Jones	DB	55	Bryson Jones	OL	6-1	265	Jr.	Greenwood, S.C. / Emerald
55	Bryson Jones	OL	56	Josh Cole	LB	6-3	215	RFr.	Roswell, Ga. / Fellowship Christian School
21	Romello Jones	WR	57	Mike Bartilucci	OL	6-1	280	RSo.	Jacksonville, Fla. / Fletcher
41	Steele Judy	LS	58	Maurice Bonneau Jr.	LB	6-1	225	RFr.	Rock Hill, S.C. / Rock Hill
99	Colby Kintner	K	59	Alex Dure	OL	6-2	295	RFr.	Lake Butler, Fla. / Union County
	Jace Kraftchick	WR	60	Walker Merritt	OL	6-2	270	Jr.	Powdersville, S.C. / Powdersville
	AJ Kut	WR	62	Mike Lengi	OL	6-1	285	Fr.	Rabun Gap, Ga. / Rabun Gap
16	Varney Layman	QB	63	Nikko Rodriguez-Pena	OL	6-1	285	Fr.	Bradenton, Fla. / Manatee
62	Mike Lengi	OL	64	Garrett Bonneville	OL	6-3	260	RSo.	Bluffton, S.C. / May River
9	Alex Lewis	RB	65	Sawyer Whitman	OL	6-1	285	So.	Gaffney, S.C. / Gaffney
95	Andrew Lewis	LB	67	Conner Nickles	OL	5-11	255	Jr.	Abbeville, S.C. / Abbeville
72	Logan Locklear	OL	68	Witt Hobgood	DL	6-3	230	Fr.	Mount Pleasant, S.C. / St. Francis deSales
85	Wilson Long	TE	70	Zach Blanchard	OL	6-2	285	Jr.	Clover, S.C. / Clover
	Skylar Mack	LB	71	Cameron Moewe	OL	6-4	250	Jr.	Jacksonville, Fla. / Bishop Kenny
76	Jordan Marks	DL	73	Ben Brockington	OL	6-1	278	Gr.	Orangeburg, S.C. / Orangeburg-Wilkinson
86	Jack McCall	LS	74	Ethan Goyette	OL	6-3	235	RSo.	Stafford, Va. / Mountain View
			75	Darwin Murrillo	OL	6-4	280	Fr.	Garland, Texas / South Garland
			76	Jordan Marks	DL	5-10	280	RSo.	Alpharetta, Ga. / Centennial
			77	Tyler Heggins-Hill	OL	6-3	255	Fr.	Raleigh, N.C. / Millbrook
			78	Nick Johnson	DL	6-3	200	Fr.	Houston, Texas / Mayde Creek
			79	Carson Arnold	DL	6-3	230	RFr.	Charleston, S.C. / Oceanside Collegiate
			80	Landon Owens	WR	6-2	195	RSo.	Monroe, Ga. / Prince Avenue Christian
			81	Kaiden Swartzel	TE	6-3	225	Fr.	Floyd, Va. / Floyd County

# NUMERICAL ROSTER

82	Ha'Keem Monroe	WR	6-3	185	RFr.	Tampa, Fla. / Lennard
83	Tyson Trottier	TE	6-3	195	RSo.	Lexington, S.C. / River Bluff
84	Pat McSweeney	TE	6-4	240	Gr.	Staten Island, N.Y. / Coastal Carolina
85	Wilson Long	TE	6-3	190	So.	Roswell, Ga. / Fellowship Christian
86	Jack McCall	LS	5-8	165	So.	Columbia, S.C. / Hammond
87	Ben Barnes	K	5-10	185	RFr.	Medina, Ohio / Buckeye
88	Tyler Cherry	WR	6-1	195	RSo.	Piedmont, S.C. / Wren
89	Ben Steele	P	5-8	155	Jr.	Wake Forest, N.C. / Carolina-Heritage
90	James Platte	P	5-11	170	Jr.	Aiken, S.C. / South Aiken
91	Chris Benton	DL	6-0	240	Fr.	Haines City, Fla. / Haines City
92	KJ Pierce	DL	6-1	310	Jr.	Concord, N.C. / Northwest Cabarrus
93	Chris Iverson	DL	6-0	285	RSo.	Richmond, Va. / Life Christian Academy
94	Jerome Bass	DL	6-1	250	GR.	Red Springs, N.C. / Brevard College
95	Andrew Lewis	LB	6-5	195	RJr.	Ponte Vedra Beach, Fla. / Ponte Vedra
96	Phillip Collins	DL	5-11	265	RSo.	Aiken, S.C. / Aiken
97	John Hewlett	DL	6-0	260	RSo.	Beaufort, S.C. / Thomas Heyward Academy
98	Jay Smith	DL	6-1	270	Gr.	Charleston, S.C. / West Ashley
99	Colby Kintner	K	6-2	210	Sr.	Windermere, Fla. / Olympia
	Drew Beard	DB	5-9	160	Jr.	Lexington, S.C. / River Bluff
	Kaleb Brown	DB	6-0	180	Fr.	Hollywood, S.C. / Baptist Hill
	Chase Burton	WR	6-2	190	RFr.	Anderson, S.C. / T.L. Hanna
	Zach Earle	LB	6-0	210	Fr.	Camden, S.C. / Camden
	Jack Grider	RB	6-0	186	So.	Dillon, S.C. / Dillon
	Brock Hundley	OL	6-5	250	Fr.	Kingstree, S.C. / Williamsburg Academy
	Tanner Johnson	LB	6-0	200	RFr.	Lexington, S.C. / Lexington
	Jace Kraftchick	WR	6-3	210	Fr.	Mount Pleasant, S.C. / Oceanside Collegiate
	AJ Kut	WR	6-0	165	Fr.	Charleston, S.C. / Lucy Beckham
	Trevor Ingram	OL	6-7	240	Fr.	Sumter, S.C. / Sumter
	Skylar Mack	LB	6-1	210	RJr.	Orangeburg, S.C. / Spring Valley
	CJ Meetze	DB	5-9	160	RFr.	Gilbert, S.C. / Gilbert
	Haydan Pinckney	LB	6-0	225	RFr.	Wilmington, N.C. / IMG Academy
	Rhyder Poppell	RB	5-10	200	Fr.	Tallahassee, Fla. / Florid State University School
	Miles Scott	LB	6-1	205	RSo.	Greenville, S.C. / Eastside
	Ryan Skinner	QB	6-1	200	Fr.	Cullman, Ala. / Cullman
	Cooper Tankersley	QB	6-2	170	Fr.	Greenville, S.C. / Wade Hampton
	Hayden Vasquez	QB	6-1	207	RFr.	West Columbia, S.C. / Palmetto Prep Academy

20	Michael McDowell	DL
28	Nick McGill	DB
84	Pat McSweeney	TE
	CJ Meetze	DB
60	Walker Merritt	OL
71	Cameron Moewe	OL
82	Ha'Keem Monroe	WR
75	Darwin Murillo	OL
25	Amond Myers	DB
67	Connor Nickles	OL
80	Landon Owens	WR
7	Dervon Pesnell	WR
37	DaVonyae Pettis	DL
92	KJ Pierce	DL
	Haydan Pinckney	LB
90	James Platte	P
4	Dominick Poole	DB
30	Joseph Poole	WR
	Rhyder Poppell	RB
8	Justin Preaster	DB
36	Will Ramey	WR
3	Melvin Ravenel	DB
43	Je'Mazin Roberts	LB
53	Miles Robinson	OL
63	Nikko Rodriguez-Pena	OL
45	Mikey Rosa	LB
26	Rettt Russell	DB
	Miles Scott	LB
	Ryan Skinner	QB
98	Jay Smith	DL
89	Ben Steele	P
81	Kaiden Swortzel	TE
	Cooper Tankersley	QB
5	Malachi Taylor	WR
83	Tyson Trottier	TE
18	Graeson Underwood	QB
	Hayden Vasquez	QB
27	Cooper Wallace	RB
10	Travon Wallace	DB
17	Carson Walter	DB
46	Jack Weil	K/P
65	Sawyer Whitman	OL
31	Cale Williams	DB
23	Jabravion Woodard	DB
2	Thomas Wyatt	LB

**Head Coach:**

**Assistant Coaches:**

Maurice Drayton (The Citadel, 1998), 1st season  
 Keith Jones (Chief of Staff)  
 Danny Lewis (Assistant Head Coach / Tight Ends)  
 Patrick Covington (Offensive Coordinator / Offensive Line)  
 Raleigh Jackson (Defensive Coordinator / Linebackers)  
 Everette Sands (Offensive Skill Specialist)  
 Jackson Eskierka (Quarterbacks)  
 Josh Jones (Defensive Backs)  
 Lamar Owens (Cornerbacks)  
 Kade Rannings (Running Backs / Special Teams Coordinator)  
 Roberto Pinilla (Defensive Line)  
 Dominique Allen (Offensive Quality Control)  
 Blaze Barista (Defensive Quality Control)  
 Joe Call (Assistant to the Head Coach / Game Day Management)  
 Dennis Carlson (Video Coordinator)  
 Joe Varga (Director of Strength and Conditioning)  
 Andy Clawson (Assistant AD / Sports Medicine)  
 Mike Marangelli (Director of Football Equipment)  
 Caleb Spencer (Resident Athletic Trainer)  
 Logan Hatley (Resident Athletic Trainer)

## DEPTH CHART

## OFFENSE

<b>LT</b>	<b>75</b>	<b>Darwin Murillo</b>	<b>6-4</b>	<b>280</b>	<b>Fr.</b>
	71	Cameron Moewe	6-4	250	Jr.
<b>LG</b>	<b>65</b>	<b>Sawyer Whitman</b>	<b>6-1</b>	<b>285</b>	<b>So.</b>
	59	Alex Dure	6-2	295	So.
<b>C</b>	<b>57</b>	<b>Mike Bartilucci</b>	<b>6-1</b>	<b>280</b>	<b>r-Fr.</b>
	63	Nikko Rodriguez-Pena	6-1	285	Fr.
<b>RG</b>	<b>70</b>	<b>Zach Blanchard</b>	<b>6-2</b>	<b>285</b>	<b>Jr.</b>
	60	Walker Merritt	6-2	270	Jr.
<b>RT</b>	<b>73</b>	<b>Ben Brockington</b>	<b>6-1</b>	<b>278</b>	<b>Sr.</b>
	74	Ethan Goyette	6-3	245	So.
<b>QB</b>	<b>18</b>	<b>Graeson Underwood</b>	<b>6-0</b>	<b>225</b>	<b>Jr.</b>
<b>or</b>	<b>1</b>	<b>Dustin Fletcher</b>	<b>6-3</b>	<b>220</b>	<b>So.</b>
<b>RB</b>	<b>27</b>	<b>Cooper Wallace</b>	<b>5-10</b>	<b>195</b>	<b>Jr.</b>
	40	Johnny Crawford III	5-8	180	So.
<b>TE</b>	<b>84</b>	<b>Patrick McSweeney</b>	<b>6-4</b>	<b>240</b>	<b>Gr.</b>
	47	Hi'keem Elmore	5-10	265	Sr.
<b>WR</b>	<b>12</b>	<b>Ricky Conway</b>	<b>5-10</b>	<b>180</b>	<b>Gr.</b>
<b>or</b>	<b>19</b>	<b>Javonte Graves-Billips</b>	<b>5-11</b>	<b>185</b>	<b>r-So.</b>
<b>WR</b>	<b>7</b>	<b>Dervon Pesnell</b>	<b>6-4</b>	<b>205</b>	<b>Gr.</b>
<b>or</b>	<b>5</b>	<b>Malachi Taylor</b>	<b>6-3</b>	<b>200</b>	<b>So.</b>
<b>WR</b>	<b>88</b>	<b>Tyler Cherry</b>	<b>6-1</b>	<b>195</b>	<b>Jr.</b>
	82	Ha'Keem Monroe	6-3	185	r-Fr.

## DEFENSE

<b>DE</b>	<b>20</b>	<b>Michael McDowell</b>	<b>6-1</b>	<b>215</b>	<b>Gr.</b>
	56	Josh Cole	6-3	215	r-Fr.
<b>DT</b>	<b>92</b>	<b>KJ Pierce</b>	<b>6-1</b>	<b>310</b>	<b>Jr.</b>
	96	Phillip Collins	5-11	265	r-So.
<b>DT</b>	<b>79</b>	<b>Carson Arnold</b>	<b>6-3</b>	<b>230</b>	<b>r-Fr.</b>
	93	Chris Iverson	6-0	285	r-So.
<b>DE</b>	<b>94</b>	<b>Jerome Bass</b>	<b>6-1</b>	<b>250</b>	<b>Sr.</b>
	37	DaVonyae Pettis	6-1	220	Fr.
<b>LB</b>	<b>43</b>	<b>Je'Mazin Roberts</b>	<b>6-2</b>	<b>240</b>	<b>r-Fr.</b>
	6	Hasan Black	6-2	225	Gr.
<b>LB</b>	<b>2</b>	<b>Thomas Wyatt</b>	<b>6-3</b>	<b>220</b>	<b>r-So.</b>
	0	Brian Horn	6-1	195	Gr.
<b>CB</b>	<b>26</b>	<b>Rett Russell</b>	<b>6-3</b>	<b>205</b>	<b>Gr.</b>
<b>or</b>	<b>13</b>	<b>Jamond DuBose</b>	<b>5-9</b>	<b>185</b>	<b>Gr.</b>
<b>CB</b>	<b>34</b>	<b>Bradlee Jones</b>	<b>6-0</b>	<b>170</b>	<b>Fr.</b>
	22	JJ Hudson	5-11	185	Fr.
<b>CB</b>	<b>4</b>	<b>Dominick Poole</b>	<b>6-0</b>	<b>175</b>	<b>Jr.</b>
	3	Melvin Ravenel	6-3	175	R-So.
<b>S</b>	<b>31</b>	<b>Cale Williams</b>	<b>6-0</b>	<b>195</b>	<b>SO.</b>
	8	Justin Preaster	6-3	200	Fr.
<b>S</b>	<b>17</b>	<b>Carson Walter</b>	<b>6-0</b>	<b>205</b>	<b>Gr.</b>
	23	Jabravion Woodard	6-0	170	Fr.

## SPECIALISTS

<b>PK</b>	<b>99</b>	<b>Colby Kintner</b>	<b>6-2</b>	<b>210</b>	<b>Jr.</b>
	87	Ben Barnes	5-10	185	RFr.
<b>KO</b>	<b>99</b>	<b>Colby Kintner</b>	<b>6-2</b>	<b>210</b>	<b>Jr.</b>
	87	Ben Barnes	5-10	185	RFr.
<b>P</b>	<b>90</b>	<b>James Platte</b>	<b>5-11</b>	<b>170</b>	<b>Jr.</b>
	46	Jack Weil	6-0	180	Fr.
<b>LS</b>	<b>85</b>	<b>Steele Judy</b>	<b>5-9</b>	<b>215</b>	<b>Sr.</b>
	61	Zack Earle	6-0	210	Fr.
<b>PR</b>	<b>88</b>	<b>Tyler Cherry</b>	<b>6-1</b>	<b>195</b>	<b>Jr.</b>
	4	Dominick Poole	6-0	175	Jr.
<b>KR</b>	<b>21</b>	<b>Romello Jones</b>	<b>5-11</b>	<b>178</b>	<b>Fr.</b>
	5	Malachi Taylor	6-3	200	So.
<b>H</b>	<b>86</b>	<b>Jack McCall</b>	<b>5-8</b>	<b>165</b>	<b>So.</b>
	90	James Platte	5-11	170	Jr.

# SOCON STANDINGS - RESULTS

## 2023 SOUTHERN CONFERENCE STANDINGS

Team	CONF.	CPct.	OVR	PCT.	Streak
Chattanooga	3-0	1.000	4-1	.800	W4
Western Carolina	2-0	1.000	4-1	.800	W4
Furman	1-0	1.000	3-1	.750	W2
Mercer	1-1	.500	3-2	.600	W1
VMI	1-1	.500	2-3	.400	L1
Samford	1-2	.333	2-3	.400	W1
ETSU	0-1	.000	1-3	.250	L2
Wofford	0-2	.000	0-5	.000	L5
<b>The Citadel</b>	<b>0-2</b>	<b>.000</b>	<b>0-5</b>	<b>.000</b>	<b>L5</b>



### LAST WEEK'S RESULTS

Samford def. ETSU, 42-28  
 Western Carolina def. The Citadel, 49-14  
 Mercer def. VMI, 38-3  
 Chattanooga def. Wofford, 23-13

### THIS WEEK'S SCHEDULE

Samford at Wofford, 1:30 pm  
 The Citadel at Furman, 2 pm  
 Mercer at ETSU, 3:30 pm  
 Western Carolina at Chattanooga, 4 pm

### SOCON PLAYERS OF THE WEEK

**Sept. 5**  
 Offense - Michael Hiers, QB, SAM  
 Defense - Alex Oliver, DB, VMI  
 Specialist - Atkins Roberts, P, Wofford

**Sept. 12**  
 Offense - Desmond Reid, RB, SAM  
 Defense - Jordan Walker, DB, Chatt  
 Specialist - Devron Harper, WR, MER

**Sept. 19**  
 Offense - Tyler Huff, QB, Furman  
 Defense - Kourtlan Marsh, Jr. - SAM  
 Specialist - Jude Kelley, K, Chatt

**Sept. 26**  
 Offense - Cole Gonzales, WCU  
 Defense - Alex Mitchell, UTC  
 Specialist - Jack Culbreath, VMI

**Oct. 3**  
 Offense - Desmond Reid, WCU  
 Defense - Sheldon Arnold II, ETSU  
 Specialist - Devron Harper, Mercer

**Oct. 10**  
 Offense  
 Defense  
 Specialist

**Oct. 17**  
 Offense  
 Defense  
 Specialist

**Oct. 24**  
 Offense  
 Defense  
 Specialist

**Oct. 31**  
 Offense  
 Defense  
 Specialist



**Nov. 7**  
 Offense  
 Defense  
 Specialist

**Nov. 14**  
 Offense  
 Defense  
 Specialist

**Nov. 21**  
 Offense  
 Defense  
 Specialist

# 2023 GAME RECAPS

Sept. 2 • Allen E. Paulson Stadium • Statesboro, Ga.

	THE CITADEL	0
	GEORGIA SOUTHERN	34

STATESBORO, GA. – The Citadel football team went on the road for the season’s first game and fell 34-0 to Georgia Southern on Saturday afternoon.

Game Information

Score: Georgia Southern 34, The Citadel 0  
 Records: The Citadel (0-1), Georgia Southern (1-0)  
 Location: Paulson Stadium (Statesboro, Georgia)  
 Series: Georgia Southern Leads 20-5


How it Happened

- Georgia Southern got on the board first with a 1-yard rushing touchdown from OJ Arnold.
- An unnecessary roughness penalty on The Citadel allowed Georgia Southern to be half the distance from the goal, and Jalen White ran in to make it 14-0.
- Georgia Southern’s lead grew to 21-0 after Davis Brin threw a 13-yard touchdown to Derwin Burges
- Georgia Southern expanded their lead with a 22-yard field goal from Michael Lantz.
- Brin for the Eagles threw his second touchdown to Anthony Queenly for 16 yards.
- Lantz kicked his second field goal for 48 yards, 34-0 to make it 34-0 Georgia Southern.

Inside the Box Score

- The Bulldogs ran for 198 yards on 43 attempts.
- Cooper Wallace led the way with 113 yards on 16 attempts.
- Hasan Black led the Bulldogs defense with nine total tackles.
- Dominick Poole had the first interception of

Sept. 9 • Johnson Hagood Stadium • Charleston, S.C.

	CAMPBELL	56
	THE CITADEL	7

CHARLESTON, S.C. – Dustin Fletcher threw his first career touchdown as a Bulldog in a 56-7 loss against Campbell on Saturday afternoon.

Game Information

Score: Campbell 56, The Citadel 7  
 Records: The Citadel (0-2, 0-0), Campbell (1-1, 0-0)  
 Location: Johnson Hagood Stadium (Charleston, South Carolina)  
 Series: Campbell leads 2-0


How it Happened

- Hajj-Malik Williams connected with VJ Wilkins for a 14-yard passing touchdown to get the Camels on the board.
- Campbell found the endzone in the first quarter to make it 14-0 with a Williams quarterback keeper.
- Lamagea McDowell gave the Camels the 21-0 lead with an 8-yard rushing touchdown.
- The Bulldogs scored their first touchdown when Quarterback Dustin Fletcher connected with Tight end Tyson Trottier on a 75-yard pass.
- The lead grew in the second quarter with a 3-yard rushing touchdown and a 12-yard passing touchdown to Ezeriah Anderson.
- Campbell scored on three more drives in the second half to make it 56-7.
- Inside the Box Score
- Dustin Fletcher threw his first pass and touchdown for the Bulldogs, completing 15 attempts for 134 yards.
- Tyson Trottier had his first career catch and a touchdown for 75 yards.
- Hayden Johnson led the Bulldogs in rushing with 44 yards on seven attempts.
- Defensively, Carson Walter led the Bulldogs with eight total tackles.

Inside the Box Score

- Dustin Fletcher threw his first pass and touchdown for the Bulldogs, completing 15 attempts for 134 yards.
- Tyson Trottier had his first career catch and a touchdown for 75 yards.
- Hayden Johnson led the Bulldogs in rushing with 44 yards on seven attempts.
- Defensively, Carson Walter led the Bulldogs with eight total tackles.

Sept. 16 • Finley Stadium • Chattanooga, Tenn.

	THE CITADEL	3
	CHATTANOOGA	48

CHATTANOOGA, TENN. – The Citadel Football team dropped their Southern Conference opener on the road against the Chattanooga Mocs, 48-3, on Saturday night.

Game Information

Score: Chattanooga 48, The Citadel 3  
 Records: The Citadel (0-2, 0-1), Chattanooga (2-1, 1-0)  
 Location: Finley Stadium (Chattanooga, Tennessee)  
 Series: Chattanooga leads 34-19-2

How it Happened


- Chattanooga got on the board first with a passing touchdown from Chase Artopoulos to Jamoi Mayes for 25 yards.
- Artopoulos found Camden Overton for Chattanooga’s second passing touchdown of the first quarter.
- Colby Kintner got the Bulldogs on the board with a 49-yard field goal at 11:21 in the second quarter to make it 14-3.
- Chattanooga would score three more times in the first half to make it 31-3.
- Jude Kelley hit back-to-back field goals to start the second half for the Mocs.
- Chattanooga scored twice in the second half on a passing touchdown from Luke Schomburg and Artopoulos to make it 48-3.

Inside the Box Score

- Johnny Crawford III lead the Bulldogs rushing attack with 37 yards on seven attempts.
- Dustin Fletcher completed nine passes for 67 yards.
- Colby Kintner kicked a 49-yard field goal for his first field goal of the season.
- Carson Walter led the Bulldogs in total tackles with ten for the second game in a row.

## 2023 GAME RECAPS

Sept. 23 • Oliver C. Dawson Stadium • Orangeburg, S.C


	THE CITADEL	10
	SC STATE	31

**ORANGEBURG, S.C.** – The Citadel football team trailed 14-3 to the South Carolina State University Bulldogs at halftime before SCSU pulled away in the second half, as The Citadel fell 31-10 on Saturday evening.

**How it Happened:**

- SCSU got on the board first on their second possession of the game with a 34-yard TD pass.
- SCSU was ready to take an early 14-0 lead but The Citadel defense came up with a pair of one yard to goal stops to force a turnover on downs.
- SCSU looked poised to add to that lead early in the second quarter, but Melvin Ravenel came up with a timely interception on a deep out to the right pile before returning it 65 yards to the SCSU 34-yard line.
- The Citadel offense took advantage of that field position, moving the ball to the 11-yard line before having to settle for a Colby Kintner 25-yard field goal.
- SCSU responded on the next drive, orchestrating a 13-play, 81-yard drive, culminating in a 21-yard TD pass to push the advantage to 14-3.
- After The Citadel threw an interception with 31 seconds remaining in the half, SCSU hit a 58-yard-deep ball to give them 1st and Goal from the CIT 5.
- SCSU left points on the table heading into halftime however as the pass off a reverse play was short-armed, forcing the SCSU receiver to make a sliding catch at the CIT 2, with no timeouts left, ending the half 14-3 SCSU.
- SCSU got the ball first in the second half and drove the ball down the field before connecting on a 35-yard TD, with the receiver getting one foot down just inside the left pile on, SCSU 21-3 with 9:48 left in the third.
- On the ensuing possession, The Citadel was faced with a 4th & 1 and attempted a fake punt that was stopped by the SCSU defense on the CIT 32, leading to a Bulldogs chip shot 22-yard field goal, SCSU 24-3 with 4:35 remaining in the quarter.
- In the fourth, a long gain off a screen pass set SCSU up for a one-yard TD plunge to grow the margin to 28 at 31-3 with 11:11 to go in the game.
- The Citadel added a touchdown late as Cooper Wallace took a short out pass to the house for a 39-yard score with 2:16 remaining.

Sept. 30 • Johnson Hagood Stadium • Charleston, S.C.


	WESTERN CAROLINA	49
	THE CITADEL	14

**CHARLESTON, S.C.** – Despite compiling a season-high 14 points off a strong offensive effort, The Citadel (0-5, 0-2 SoCon) failed to keep up with the balanced attack of Western Carolina (4-1, 2-0 SoCon), falling to the Catamounts by a final 49-14 mark Saturday afternoon at Sansom Field at Johnson Hagood Stadium.

**KEY PLAYS & STATS**

- Western Carolina got on the board early and often, scoring on each of their first five possessions for the game.
- The Bulldogs fought back during the early-going, knocking in a touchdown on their opening drive -- a 3:30, 75-yard affair -- and nearly scoring again on their second kickoff return opportunity (called back due to a blindside block).
- The Citadel balanced its run attack between seven different rushers, all-in-all led by QB Graeson Underwood with 28 yards total on the ground followed by three others -- Cooper Wallace, Romello Jones and Varney Layman -- above the 20-yard mark.
- Underwood also composed a solid air attack, generating 91 yards of offense off 11-of-16 passing for one touchdown, a 10-yard strike to Wallace late in the third quarter.
- The Catamounts put together a high-octane balanced offense throughout the contest, finishing with 308 passing yards and 237 rushing. QB Cole Gonzales led the former on 22-of-28 for 237 yards with one touchdown while Desmond Reid commanded the latter on 167 rushing yards on 18 carries for five scores.
- The Bulldogs kept the turnover margin even with one surrendered fumble along with one grabbed interception, a pick at the goal line by Dominick Poole.
- Notably, The Citadel opened its first offensive series by running two consecutive wishbone option plays in honor of the recently passed Stanley Myers, Class of 1998 and former standout quarterback for the Bulldogs. Additionally, Varney Layman started under center donning No. 16, Myers' jersey, picking up eight yards and 14 yards on the back-to-back QB keepers.

Oct. 7 • Paladin Stadium • Greenville, S.C.

	THE CITADEL	0
	FURMAN	0

## 2023 GAME RECAPS

Oct. 14 • Johnson Hagood Stadium • Charleston, S.C.

	VMI	0
	THE CITADEL	0

Oct. 28 • Seibert Stadium • Birmingham, Ala.


	THE CITADEL	0
	SAMFORD	0

Nov. 4 • Johnson Hagood Stadium • Charleston, S.C.

	MERCER	0
	THE CITADEL	0

## 2023 GAME RECAPS

Nov. 11 • Johnson Hagood Stadium • Charleston, S.C.

	WOFFORD	0
	THE CITADEL	0

Nov. 18 • Greene Stadium • Johnson City, Tenn.

	ETSU	0
	THE CITADEL	0



## 2023-24 The Citadel Football Combined Team Statistics All games

Page 1/3  
as of Oct 05, 2023

### Team Results

Date	Opponent	Score	Att.
09/02/2023	at Ga. Southern	L 0-34	17803
09/09/2023	Campbell	L 7-56	9327
* 09/16/2023	at Chattanooga	L 3-48	6440
09/23/2023	at South Carolina St.	L 10-31	9012
* 09/30/2023	Western Caro.	L 14-49	12317

### Game Records

Record	Overall	Home	Away	Neutral
ALL GAMES	0-5	0-2	0-3	0-0
CONFERENCE	0-2	0-1	0-1	0-0
NON-CONFERENCE	0-3	0-1	0-2	0-0

### Rushing

Player	gp	att	gain	loss	net	avg	td	lg	avg/g
Cooper Wallace	5	48	215	13	202	4.2	0	35	40.4
Johnny Crawford III	5	34	115	11	104	3.1	1	13	20.8
Hayden Johnson	5	20	83	5	78	3.9	0	13	15.6
Graeson Underwood	5	23	99	27	72	3.1	0	27	14.4
Varney Layman	5	6	55	0	55	9.2	0	14	11.0
Dustin Fletcher	3	12	48	11	37	3.1	0	11	12.3
Jay Graves-Billips	5	6	28	1	27	4.5	0	11	5.4
Romello Jones	5	4	28	3	25	6.3	0	20	5.0
Hi'Keem Elmore	4	3	11	0	11	3.7	0	6	2.8
Ahmad Green	5	1	1	0	1	1.0	0	1	0.2
Hasan Black	4	1	0	2	-2	-2.0	0	0	-0.5
Team	5	3	11	8	3	1.0	0	0	0.6
<b>Total</b>	<b>5</b>	<b>164</b>	<b>699</b>	<b>86</b>	<b>613</b>	<b>3.7</b>	<b>1</b>	<b>35</b>	<b>122.6</b>
<b>Opponents</b>	<b>5</b>	<b>197</b>	<b>1199</b>	<b>53</b>	<b>1146</b>	<b>5.8</b>	<b>15</b>	<b>37</b>	<b>229.2</b>

### Passing

Player	gp	effc	comp-att-int	pct	yds	td	lg	avg/g
Graeson Underwood	5	112.6	27-50-1	54.0	294	2	40	58.8
Dustin Fletcher	3	114.0	22-36-1	61.1	211	1	75	70.3
Cooper Wallace	5	200.8	1-1-0	100.0	12	0	12	2.4
Varney Layman	5	0.0	0-1-0	0.0	0	0	0	0.0
<b>Total</b>	<b>5</b>	<b>112.9</b>	<b>50-88-2</b>	<b>56.8</b>	<b>517</b>	<b>3</b>	<b>75</b>	<b>103.4</b>
<b>Opponents</b>	<b>5</b>	<b>181.8</b>	<b>119-156-4</b>	<b>76.3</b>	<b>1505</b>	<b>14</b>	<b>58</b>	<b>301.0</b>

### Receiving

Player	gp	no.	yds	avg	td	lg	avg/g
Cooper Wallace	5	9	110	12.2	2	39	22.0
Tyler Cherry	5	7	56	8.0	0	15	11.2
Jay Graves-Billips	5	6	75	12.5	0	40	15.0
Hayden Johnson	5	4	39	9.8	0	20	7.8
Malachi Taylor	5	4	25	6.3	0	12	5.0
Johnny Crawford III	5	4	22	5.5	0	14	4.4
Landon Owens	4	3	38	12.7	0	20	9.5
Ricky Conway	5	3	20	6.7	0	9	4.0
Ha'Keem Monroe	4	3	21	7.0	0	11	5.3
Tyson Trottier	4	2	94	47.0	1	75	23.5
Dervon Pesnell	3	1	5	5.0	0	5	1.7
Hasan Black	4	1	6	6.0	0	6	1.5
Patrick McSweeney	2	1	8	8.0	0	8	4.0
Romello Jones	5	1	1	1.0	0	1	0.2
Jeremiah Holmes	1	1	-3	-3.0	0	0	-3.0
<b>Total</b>	<b>5</b>	<b>50</b>	<b>517</b>	<b>10.3</b>	<b>3</b>	<b>75</b>	<b>103.4</b>
<b>Opponents</b>	<b>5</b>	<b>119</b>	<b>1505</b>	<b>12.6</b>	<b>14</b>	<b>58</b>	<b>301.0</b>

### Team Statistics

	CIT	OPP
<b>First Downs</b>	<b>62</b>	<b>145</b>
Rushing	34	62
Passing	20	74
Penalty	8	9
<b>Rushing Yardage</b>	<b>613</b>	<b>1146</b>
Rushing attempts	164	197
Average per rush	3.7	5.8
Average per game	122.6	229.2
TDs Rushing	1	15
<b>Passing Yardage</b>	<b>517</b>	<b>1505</b>
Comp-Att-Int	50-88-2	119-156-4
Average per pass	5.9	9.6
Average per catch	10.3	12.6
Average per game	103.4	301.0
TDs Passing	3	14
<b>Total offense</b>	<b>1130</b>	<b>2651</b>
Average per play	4.5	7.5
Average per game	226.0	530.2
<b>Kick returns: #-Yards</b>	<b>13-228</b>	<b>7-84</b>
<b>Punt returns: #-Yards</b>	<b>1-0</b>	<b>13-165</b>
<b>Int returns: #-Yards</b>	<b>4-83</b>	<b>2-0</b>
<b>Fumbles-Lost</b>	<b>8-4</b>	<b>4-1</b>
<b>Penalties-Yards</b>	<b>32-273</b>	<b>31-296</b>
<b>Punts-Avg</b>	<b>26-39.1</b>	<b>5-37.0</b>
<b>Time of possession / game</b>	<b>26:56</b>	<b>31:51</b>
<b>3rd-down conversion</b>	<b>17/57</b>	<b>20/44</b>
<b>4rd-down conversion</b>	<b>2/9</b>	<b>9/12</b>
<b>PAT-attempts</b>	<b>(4-4) 100%</b>	<b>(29-29) 100%</b>
<b>2-point conversion-attempts</b>	<b>(0-0) 0%</b>	<b>(0-0) 0%</b>

### Interceptions

Player	no.	yds	avg	td	lg
Dominick Poole	2	3	1.5	0	3
Melvin Ravenel	1	65	65.0	0	65
Cooper Johns	1	15	15.0	0	15
<b>Total</b>	<b>4</b>	<b>83</b>	<b>20.8</b>	<b>0</b>	<b>65</b>
<b>Opponents</b>	<b>2</b>	<b>0</b>	<b>0.0</b>	<b>0</b>	<b>0</b>



## 2023-24 The Citadel Football Combined Team Statistics All games

Page 2/3  
as of Oct 05, 2023

### Field Goals

Player	fg	pct.	01-19	20-29	30-39	40-49	50-99	lg	blk
Colby Kintner	2-2	100.0	0-0	1-1	0-0	1-1	0-0	49	0
<b>Opponents</b>	<b>5-5</b>	<b>100.0</b>	<b>0-0</b>	<b>3-3</b>	<b>1-1</b>	<b>1-1</b>	<b>0-0</b>	<b>48</b>	<b>0</b>

### Scoring

Player	td	fg	PAT					dxp	saf	pts
			kick	rush	rcv	pass				
Cooper Wallace	2	-	-	-	-	-	-	-	-	12
Colby Kintner	-	2-2	3-3	-	-	-	-	-	-	9
Tyson Trotter	1	-	-	-	-	-	-	-	-	6
Johnny Crawford III	1	-	-	-	-	-	-	-	-	6
<b>Total</b>	<b>4</b>	<b>2-2</b>	<b>4-4</b>	<b>0</b>	<b>0</b>	<b>0</b>	<b>0</b>	<b>0</b>	<b>0</b>	<b>34</b>
<b>Opponents</b>	<b>29</b>	<b>5-5</b>	<b>29-29</b>	<b>0</b>	<b>0</b>	<b>0</b>	<b>0</b>	<b>0</b>	<b>0</b>	<b>218</b>

### Score by Periods

Team	1st	2nd	3rd	4th	OT	TOT
The Citadel	14	6	7	7	0	34
Opponents	70	69	48	31	0	218

### Punting

Player	no.	yds	avg	lg	tb	fc	i20	50+	blk
James Platte	24	949	39.5	60	0	4	5	7	0
Colby Kintner	1	16	16.0	16	0	0	0	0	0
Jack Weil	1	51	51.0	51	0	0	0	1	0
<b>Total</b>	<b>26</b>	<b>1016</b>	<b>39.1</b>	<b>60</b>	<b>0</b>	<b>4</b>	<b>5</b>	<b>8</b>	<b>0</b>
<b>Opponents</b>	<b>5</b>	<b>185</b>	<b>37.0</b>	<b>57</b>	<b>0</b>	<b>3</b>	<b>2</b>	<b>1</b>	<b>0</b>

### Punt Returns

Player	no.	yds	avg	td	lg
Dominick Poole	1	0	0.0	0	0
<b>Total</b>	<b>1</b>	<b>0</b>	<b>0.0</b>	<b>0</b>	<b>0</b>
<b>Opponents</b>	<b>13</b>	<b>165</b>	<b>12.7</b>	<b>0</b>	<b>30</b>

### Kick Returns

Player	no.	yds	avg	td	lg
Romello Jones	8	169	21.1	0	39
Malachi Taylor	2	38	19.0	0	22
Johnny Crawford III	2	3	1.5	0	13
Cooper Wallace	1	18	18.0	0	18
<b>Total</b>	<b>13</b>	<b>228</b>	<b>17.5</b>	<b>0</b>	<b>39</b>
<b>Opponents</b>	<b>7</b>	<b>84</b>	<b>12.0</b>	<b>0</b>	<b>19</b>

### All Purpose

Player	g	rush	rcv	pr	kr	ir	total	avg/g
Cooper Wallace	5	202	110	0	18	0	330	66.0
Romello Jones	5	25	1	0	169	0	195	39.0
Johnny Crawford III	5	104	22	0	3	0	129	25.8
Hayden Johnson	5	78	39	0	0	0	117	23.4
Jay Graves-Billips	5	27	75	0	0	0	102	20.4
Tyson Trotter	4	0	94	0	0	0	94	23.5
Graeson Underwood	5	72	0	0	0	0	72	14.4
Melvin Ravenel	4	0	0	0	0	65	65	16.3
Malachi Taylor	5	0	25	0	38	0	63	12.6
Tyler Cherry	5	0	56	0	0	0	56	11.2
Varney Layman	5	55	0	0	0	0	55	11.0
Landon Owens	4	0	38	0	0	0	38	9.5
Dustin Fletcher	3	37	0	0	0	0	37	12.3
Ha'Keem Monroe	4	0	21	0	0	0	21	5.3
Ricky Conway	5	0	20	0	0	0	20	4.0
Cooper Johns	3	0	0	0	0	15	15	5.0
Hi'Keem Elmore	4	11	0	0	0	0	11	2.8
Patrick McSweeney	2	0	8	0	0	0	8	4.0
Dervon Pesnell	3	0	5	0	0	0	5	1.7
Hasan Black	4	-2	6	0	0	0	4	1.0
Dominick Poole	5	0	0	0	0	3	3	0.6
Ahmad Green	5	1	0	0	0	0	1	0.2
Jeremiah Holmes	1	0	-3	0	0	0	-3	-3.0
<b>Total</b>	<b>5</b>	<b>613</b>	<b>517</b>	<b>0</b>	<b>228</b>	<b>83</b>	<b>1441</b>	<b>288.2</b>
<b>Opponents</b>	<b>5</b>	<b>1146</b>	<b>1505</b>	<b>165</b>	<b>84</b>	<b>0</b>	<b>2900</b>	<b>580.0</b>

### Total Offense

Player	g	plays	rush	pass	total	avg/g
Graeson Underwood	5	73	72	294	366	73.2
Dustin Fletcher	3	48	37	211	248	82.7
Cooper Wallace	5	49	202	12	214	42.8
Johnny Crawford III	5	34	104	0	104	20.8
Hayden Johnson	5	20	78	0	78	15.6
Varney Layman	5	7	55	0	55	11.0
Jay Graves-Billips	5	6	27	0	27	5.4
Romello Jones	5	4	25	0	25	5.0
Hi'Keem Elmore	4	3	11	0	11	2.8
Ahmad Green	5	1	1	0	1	0.2
Hasan Black	4	1	-2	0	-2	-0.5
<b>Total</b>	<b>5</b>	<b>252</b>	<b>613</b>	<b>517</b>	<b>1130</b>	<b>226.0</b>
<b>Opponents</b>	<b>5</b>	<b>353</b>	<b>1146</b>	<b>1505</b>	<b>2651</b>	<b>530.2</b>



2023-24 The Citadel Football  
Overall Defense Statistics  
All games

Page 1/1  
as of Oct 05, 2023

Team Defense

##	Player	gp	Tackles				Sacks	Pass defense		Fumbles		blkd		
			ua	a	tot	tfl/yds		no-yds	int-yds	brup	qbh	fr-yds	ff	kick
2	Thomas Wyatt	5	22	17	39	3-2	.	.	.	2	.	.	.	
17	Carson Walter	5	29	7	36	.	.	.	.	.	.	.		
31	Cale Williams	5	19	10	29	.	.	.	.	.	.	.		
43	Je'Mazin Roberts	5	15	8	23	0.5-1	.	.	.	.	.	.		
6	Hasan Black	4	11	12	23	2-4	.	.	.	.	.	.		
4	Dominick Poole	5	14	8	22	.	.	2-3	1	.	.	.		
3	Melvin Ravenel	4	17	3	20	1-1	.	1-65	.	.	.	.		
26	Rett Russell	5	10	3	13	.	.	.	2	.	.	.		
0	Brian Horn	4	7	6	13	.	.	.	.	.	.	.		
34	Bradlee Jones	5	9	3	12	.	.	.	1	.	.	.		
13	Jamond Dubose	5	7	4	11	1-2	.	.	.	1	.	.		
8	Justin Preaster	4	6	5	11	.	.	.	1	.	.	.		
28	Nick McGill	5	4	5	9	.	.	.	.	.	.	.		
92	KJ Pierce	5	4	4	8	.	.	.	.	.	.	.		
56	Josh Cole	5	7	1	8	2-18	1-15	.	.	2	.	.		
94	Jerome Bass	5	6	1	7	.	.	.	.	1	.	.		
20	Michael McDowell	4	3	3	6	.	.	.	.	.	.	.		
58	Maurice Bonneau Jr.	4	3	3	6	2.5-13	0.5-0	.	.	.	1-0	1		
50	Jackson Dorris	5	3	3	6	.	.	.	.	.	.	.		
93	Chris Iverson	4	1	4	5	0.5-1	0.5-1	.	1	.	.	.		
79	Carson Arnold	5	3	2	5	.	.	.	.	.	.	.		
44	Carson Hatchett	4	4	.	4	1-8	1-8	.	.	.	.	1		
48	Saul Diaz	5	3	1	4	.	.	.	.	.	.	.		
37	DaVonyae Pettis	3	1	2	3	.	.	.	.	.	.	.		
96	Phillip Collins	4	3	.	3	.	.	.	.	.	.	.		
23	Cooper Johns	3	2	.	2	.	.	1-15	.	.	.	.		
41	Steele Judy	5	2	.	2	.	.	.	.	.	.	.		
5	Malachi Taylor	5	2	.	2	.	.	.	.	.	.	.		
33	Jeremiah Holmes	1	1	.	1	.	.	.	.	.	.	.		
98	Jay Smith	4	.	1	1	.	.	.	.	.	.	.		
38	Hayden Johnson	5	.	1	1	.	.	.	.	.	.	.		
10	Travon Wallace	2	1	.	1	.	.	.	.	.	.	.		
91	Chris Benton	4	.	1	1	0.5-1	.	.	.	.	.	.		
<b>Totals</b>		<b>5</b>	<b>220</b>	<b>118</b>	<b>338</b>	<b>14-51</b>	<b>3-24</b>	<b>4-83</b>	<b>6</b>	<b>6</b>	<b>1-0</b>	<b>2</b>	<b>0</b>	<b>0</b>
Opponents		5	177	69	246	21-69	3-20	2-0	13	5	4-0	3	0	0



**2023-24 The Citadel Football  
Overall Team Statistics  
All games**

Page 1/2  
as of Oct 05, 2023

**Team Statistics**

	<b>CIT</b>	<b>OPP</b>
<b>Scoring</b>	<b>34</b>	<b>218</b>
Points per game	6.8	43.6
Points Off Turnovers	10	27
<b>First Downs</b>	<b>62</b>	<b>145</b>
Rushing	34	62
Passing	20	74
Penalty	8	9
<b>Rushing Yardage</b>	<b>613</b>	<b>1146</b>
Yards gained rushing	699	1199
Yards lost rushing	86	53
Rushing attempts	164	197
Average per rush	3.7	5.8
Average per game	122.6	229.2
TDs Rushing	1	15
<b>Passing Yardage</b>	<b>517</b>	<b>1505</b>
Comp-Att-Int	50-88-2	119-156-4
Average per pass	5.9	9.6
Average per catch	10.3	12.6
Average per game	103.4	301.0
TDs Passing	3	14
<b>Total offense</b>	<b>1130</b>	<b>2651</b>
Total plays	252	353
Average per play	4.5	7.5
Average per game	226.0	530.2
<b>Kick returns: #-Yards</b>	<b>13-228</b>	<b>7-84</b>
<b>Punt returns: #-Yards</b>	<b>1-0</b>	<b>13-165</b>
<b>Int returns: #-Yards</b>	<b>4-83</b>	<b>2-0</b>
<b>Kick return average</b>	<b>17.5</b>	<b>12.0</b>
<b>Punt return average</b>	<b>0.0</b>	<b>12.7</b>
<b>Int return average</b>	<b>20.8</b>	<b>0.0</b>
<b>Fumbles-Lost</b>	<b>8-4</b>	<b>4-1</b>
<b>Penalties-Yards</b>	<b>32-273</b>	<b>31-296</b>
Average per game	54.6	59.2
<b>Punts-Yards</b>	<b>26-1016</b>	<b>5-185</b>
Average per punt	39.1	37.0
Net punt average	34.0	37.0
<b>Kickoffs-Yards</b>	<b>10-523</b>	<b>39-2216</b>
Average per kick	52.3	56.8
Net kick average	36.8	38.2
<b>Time of possession / game</b>	<b>26:56</b>	<b>31:51</b>
<b>3rd-down conversion</b>	<b>17/57</b>	<b>20/44</b>
3rd-down pct	30%	45%
<b>4rd-down conversion</b>	<b>2/9</b>	<b>9/12</b>



2023-24 The Citadel Football  
Overall Team Statistics  
All games

Page 2/2  
as of Oct 05, 2023

	CIT	OPP
4rd-down pct	22%	75%
<b>Sacks by-Yards</b>	<b>3-24</b>	<b>3-20</b>
<b>Misc Yards</b>	<b>0</b>	<b>0</b>
<b>Touchdowns scored</b>	<b>4</b>	<b>29</b>
<b>Field goals - attempts</b>	<b>2-2</b>	<b>5-5</b>
<b>On-Side kicks</b>	<b>0-1</b>	<b>0-0</b>
<b>Red-zone scores</b>	<b>(3-8) 38%</b>	<b>(28-33) 85%</b>
<b>Red-zone touchdowns</b>	<b>(2-8) 25%</b>	<b>(24-33) 73%</b>
<b>PAT-attempts</b>	<b>(4-4) 100%</b>	<b>(29-29) 100%</b>
<b>2-point conversion-attempts</b>	<b>(0-0) 0%</b>	<b>(0-0) 0%</b>
<b>Attendance</b>	<b>21644</b>	<b>33255</b>
Games / Avg per game	2/10822	3/11085
Neutral site games	-	0/0

#### Score by Periods

Team	1st	2nd	3rd	4th	OT	TOT
The Citadel	14	6	7	7	0	34
Opponents	70	69	48	31	0	218



2023-24 The Citadel Football  
Team Game-by-Game  
All games

Date	Opponent	Rushing				Receiving				Passing				Kick Returns				Punt Returns				tot off		
		no.	yds	td	lg	no.	yds	td	lg	cmp	att	int	yds	td	lg	no.	yds	td	lg	no.	yds		td	lg
09/02/2023	at Ga. Southern	43	198	0	35	2	14	0	9	2	8	0	14	0	9	0	0	0	0	0	0	0	0	212
09/09/2023	Campbell	37	148	0	13	14	184	1	75	14	21	0	184	1	75	3	63	0	25	0	0	0	0	332
09/16/2023	at Chattanooga	30	90	0	13	10	68	0	14	10	15	1	68	0	14	4	68	0	21	1	0	0	0	158
09/23/2023	at South Carolina St.	24	54	0	11	12	148	1	39	12	26	1	148	1	39	4	57	0	39	0	0	0	0	202
09/30/2023	Western Caro.	30	123	1	20	12	103	1	31	12	18	0	103	1	31	2	40	0	22	0	0	0	0	226
<b>The Citadel</b>		<b>164</b>	<b>613</b>	<b>1</b>	<b>35</b>	<b>50</b>	<b>517</b>	<b>3</b>	<b>75</b>	<b>50</b>	<b>88</b>	<b>2</b>	<b>517</b>	<b>3</b>	<b>75</b>	<b>13</b>	<b>228</b>	<b>0</b>	<b>39</b>	<b>1</b>	<b>0</b>	<b>0</b>	<b>0</b>	<b>1130</b>
<b>Opponents</b>		<b>197</b>	<b>1146</b>	<b>15</b>	<b>37</b>	<b>119</b>	<b>1505</b>	<b>14</b>	<b>58</b>	<b>119</b>	<b>156</b>	<b>4</b>	<b>1505</b>	<b>14</b>	<b>58</b>	<b>7</b>	<b>84</b>	<b>0</b>	<b>19</b>	<b>13</b>	<b>165</b>	<b>0</b>	<b>30</b>	<b>2651</b>

The Citadel Averages

Games	Avg/ rush	Avg/ catch	Pass effc	KR avg	PR avg	All purpose avg/game	Total offense avg/game
5	3.7	10.3	112.9	17.5	0.0	288.2	226.0

Date	Opponent	Tackles			Sacks	Fumble	Pass Defense			blkd	PAT attempts			off					
		ua	a	total	tfl-yds	no-yds	ff	fr-yds	int-yds	qbh	brup	kick	kick	rush	rcv	saf	t/o	pts	
09/02/2023	at Ga. Southern	41	40	81	5.0-19	2-9	2	1-0	1-0	3	1	0	0-0	0	0	0	0	0	0
09/09/2023	Campbell	45	14	59	1.0-1	0-0	0	0-0	0-0	0	1	0	1-1	0	0	0	0	0	7
09/16/2023	at Chattanooga	36	16	52	4.0-19	1-15	0	0-0	0-0	2	1	0	0-0	0	0	0	0	0	3
09/23/2023	at South Carolina St.	48	26	74	3.0-10	0-0	0	0-0	2-80	1	1	0	1-1	0	0	0	10	10	
09/30/2023	Western Caro.	50	22	72	1.0-2	0-0	0	0-0	1-3	0	2	0	2-2	0	0	0	0	14	
<b>The Citadel</b>		<b>220</b>	<b>118</b>	<b>338</b>	<b>14.0-51</b>	<b>3-24</b>	<b>2</b>	<b>1-0</b>	<b>4-83</b>	<b>6</b>	<b>6</b>	<b>0</b>	<b>4-4</b>	<b>0</b>	<b>0</b>	<b>0</b>	<b>10</b>	<b>34</b>	
<b>Opponents</b>		<b>177</b>	<b>69</b>	<b>246</b>	<b>21.0-69</b>	<b>3-20</b>	<b>3</b>	<b>4-0</b>	<b>2-0</b>	<b>5</b>	<b>13</b>	<b>0</b>	<b>29-29</b>	<b>0</b>	<b>0</b>	<b>0</b>	<b>27</b>	<b>218</b>	

Date	Opponent	Punting								Field Goals			Kickoffs					
		no.	yds	avg	long	blkd	tb	fc	50+	i20	md-att	long	blkd	no.	yds	avg	tb	ob
09/02/2023	at Ga. Southern	8	267	33.4	51	0	0	0	1	0	0-0	0	0	1	50	50.0	0	0
09/09/2023	Campbell	4	174	43.5	51	0	0	2	2	2	0-0	0	0	1	65	65.0	1	0
09/16/2023	at Chattanooga	5	193	38.6	51	0	0	1	1	1	1-1	49	0	2	110	55.0	0	0
09/23/2023	at South Carolina St.	5	225	45.0	60	0	0	1	2	2	1-1	25	0	3	129	43.0	0	0
09/30/2023	Western Caro.	4	157	39.3	53	0	0	0	2	0	0-0	0	0	3	169	56.3	1	0
<b>The Citadel</b>		<b>26</b>	<b>1016</b>	<b>39.1</b>	<b>60</b>	<b>0</b>	<b>0</b>	<b>4</b>	<b>8</b>	<b>5</b>	<b>2-2</b>	<b>49</b>	<b>0</b>	<b>10</b>	<b>523</b>	<b>52.3</b>	<b>2</b>	<b>0</b>
<b>Opponents</b>		<b>5</b>	<b>185</b>	<b>37.0</b>	<b>57</b>	<b>0</b>	<b>0</b>	<b>3</b>	<b>1</b>	<b>2</b>	<b>5-5</b>	<b>48</b>	<b>0</b>	<b>39</b>	<b>2216</b>	<b>56.8</b>	<b>19</b>	<b>1</b>