

MOUNT ST. MARY'S MOUNTAINEERS

2022-23 Men's Basketball Game Notes - Game #19



MOUNT ST. MARY'S			SIENA		
Overall	MAAC	Record	Overall	MAAC	
6-12	2-5	Record	12-6	6-1	
2-5	0-3	Home	5-1	3-0	
4-7	2-2	Away	5-4	3-1	
0-0	0-0	Neutral	2-1	0-0	
269	-	KenPom	161		

2020-21 Schedule/Results

Day	Date	Opponent (TV)	Time/Result
Mon.	Nov. 7	at West Virginia (ESPN+)	L, 58-76
Fri.	Nov. 11	at Coppin State	L, 78-83
Tue.	Nov. 15	McDANIEL	W, 60-38
Fri.	Nov. 18	at USC (Pac 12 Networks)	L, 74-83
Sun.	Nov. 20	at Cal Poly%	W, 73-68
Tue.	Nov. 22	at Pacific%	W, 69-65
Sat.	Nov. 26	at Navy	L, 59-75
Thu.	Dec. 1	at Saint Peter's*	W, 73-58
Sat.	Dec. 3	RIDER*	L, 65-68
Tue.	Dec. 6	AMERICAN	L, 61-69
Sat.	Dec. 10	LOYOLA	W, 51-34
Sun.	Dec. 18	ROBERT MORRIS	L, 59-68
Wed.	Dec. 21	at Howard	L, 62-63
Sat.	Dec. 31	at Niagara*	L, 55-67
Mon.	Jan. 2	at Canisius* (at Niagara Univ.)	W, 64-60
Sun.	Jan. 8	at Marist*	L, 56-63
Fri.	Jan. 13	MANHATTAN*	L, 57-62
Sun.	Jan. 15	QUINNIPIAC*	L, 51-58
Fri.	Jan. 20	at Siena*	7:00 p.m.
Sun.	Jan. 22	MARIST*	2:00 p.m.
Thu.	Jan. 26	FAIRFIELD*	7:00 p.m.
Sat.	Jan. 28	SAINT PETER'S*	5:00 p.m.
Fri.	Feb. 3	at Iona*	7:00 p.m.
Sun.	Feb. 5	at Quinnipiac*	2:00 p.m.
Fri.	Feb. 10	SIENA*	7:00 p.m.
Sun.	Feb. 12	at Fairfield*	2:00 p.m.
Fri.	Feb. 17	NIAGARA*	7:00 p.m.
Sun.	Feb. 19	CANISIUS*	2:00 p.m.
Fri.	Feb. 24	IONA*	7:00 p.m.
Sun.	Feb. 26	at Rider*	2:00 p.m.
Sat.	Mar. 4	at Manhattan*	2:00 p.m.

Mar. 7-11 MAAC Tournament (Atlantic City, N.J.)

HOME GAMES IN BOLD CAPS | All Times Eastern unless noted

* - Metro Atlantic Athletic Conference Game

! - Metro Atlantic Athletic Conference Tournament

% - California Thanksgiving Jam

@MountHoops

MOUNT STORYLINES

► Mount St. Mary's fell to Quinnipiac, 58-51, at home on Sunday afternoon. The Mountaineers held a 43-40 advantage with just under eight minutes remaining, but the Bobcats were able to make the plays down the stretch to secure the win. Dakota Leffew paced the Mount with a game-high 18 points while Jedy Cordilia recorded his first career double-double with 11 points and 11 rebounds in his first start of the season. The Mount held Quinnipiac to 31.7 percent shooting in the game.

► This will be the fifth all-time meeting between the Mount and Siena and the first since Nov. 19, 2011. The Saints have won each of the first four meetings in the series that began on Dec. 14, 1940. Siena downed the Mount, 65-53, in Emmitsburg in the last meeting in the second half of a home-and-home series. The Mount saw the Saints rally for a 79-76 overtime win on Jan. 2, 2010, at MVP Arena the previous season.






► The second half has been challenging for the Mountaineers of late, letting second-half leads slip away in each of the past three games (Marist, Manhattan and Quinnipiac). Overall, the Mountaineers have held a second-half lead in seven of the team's 12 losses. In MAAC play, the Mount has led in the second half in four of the team's five losses.

INSIDE THE NUMBERS

► Mount St. Mary's has had at least one starter out due to injury in nine of the past 10 games, which has led to five different starting lineups over the past five contests. The list of starters who have missed games over the past 10 contests includes Deandre Thomas (4 games), Malik Jefferson (3 games), Jalen Benjamin (2 games) and Dakota Leffew (2 games). Overall, head coach Dan Engelstad has used eight different starting lineup combinations this year.

► Mount St. Mary's has held the opponent under 70 points in each of the past 11 games. Over that span, the Mount is allowing 60.9 points per game while holding the opposition to 40.4 percent shooting. The Mount has limited the opponent to 63 or less points seven times during the stretch.

MOUNT ST. MARY'S PROJECTED GAME STARTERS

	1 DAKOTA LEFFEW Guard Jr. 6-5 185 Hampton, Ga. Jonesboro	Points 13.5	Rebounds 2.8	Assists 2.2	Minutes 33.5
Last Game: Scored game-high 18 points in the Mount's 58-51 loss to Quinnipiac		Note: Has scored in double figures past seven games, averaging 16.0 points over that span.			
	2 DEANDRE THOMAS Guard Gr. 6-5 205 Inglewood, Calif. Millwood School	Points 7.5	Rebounds 2.0	Assists 2.9	Minutes 30.4
Last Game: Had 11 points, four rebounds and four assists in the Mount's loss to Quinnipiac		Note: Has scored in double figures in five of 12 games played this year.			
	11 GEORGE TINSLEY Forward Sr. 6-6 210 Clarks Summit, Pa. Abington Heights	Points 7.1	Rebounds 6.2	Assists 1.4	Minutes 33.2
Last Game: Grabbed 10 rebounds in the Mount's loss to Quinnipiac		Note: Averaging 10.3 points and 6.8 rebounds over the past four games.			
	12 JEDY CORDILIA Forward So. 6-9 210 Tilburg, Netherlands West Nottingham Academy (Md.)	Points 4.2	Rebounds 2.9	Assists 0.3	Minutes 11.1
Last Game: Recorded first career double-double with 11 points and 11 rebounds in loss to Quinnipiac		Note: Has made 17 of 18 (.944) at the foul line this season.			
	24 FRANTIŠEK BARTON Forward Jr. 6-7 210 Brno, Czech Republic Get Better Academy (Prague)	Points 3.3	Rebounds 3.6	Blocks 0.5	Minutes 18.5
Last Game: Had two points and three rebounds against Quinnipiac		Note: Has made eight starts at forward this season for the Mountaineers.			

GAMEDAY INFO

Game No.	19
Date	Friday, January 20, 2023
Tip Time	7:00 p.m.
Location	Albany, N.Y.
Arena	MVP Arena
Capacity	14,743
Watch	ESPN+

SERIES INFO

Series	Siena leads, 4-0
Last Mount Win	---
Last Siena Win	Siena 65, Mount 53 (11/19/2011)
at Mount	0-2
at Siena	0-2
at Neutral Site	0-0

BY THE NUMBERS

Category	Mount	Siena
Record	6-12	12-6
Streak	1-3	1-1
Scoring Offense	62.5	70.8
Scoring Defense	64.3	68.2
Scoring Margin	-1.8	+2.6
Field Goal Pct.	.411	.456
Field Goal Pct. Defense	.419	.461
3-Point Pct.	.341	.362
3-Point Pct. Defense	.327	.323
Free Throw Pct.	.731	.757
Rebound Margin	-0.8	+3.1
Assists per Game	13.4	12.4
Turnovers per Game	14.2	14.0
Turnover Margin	-0.6	-1.2
Steals per Game	6.3	5.7
Blocks per Game	2.7	4.6

NCAA TOURNAMENT 1995, 1999, 2008, 2014, 2017, 2021

2022-23 MOUNT BASKETBALL ROSTER

No.	Name	Pos.	Ht./Wt.	Cl.	Hometown/High School (Previous School)
1	Dakota Leffew	G	6-5/185	Jr.	Hampton, Ga./Jonesboro
2	Deandre Thomas	G	6-5/195	Gr.	Inglewood, Calif./Millwood School
3	Jaylin Gibson	G	6-3/190	So.	Evanston, Ill./Legacy of Sports Sciences (Texas)
4	Dola Adebayo	F	6-8/190	Fr.-R	Ocala, Fla./Canterbury School
5	Jalen Benjamin	G	5-10/160	Sr.	Raleigh, N.C./Meadowcreek (Ga.)
10	Cam Crockett	F	6-6/175	Fr.	Houston, Texas/William B. Travis
11	George Tinsley	F	6-6/210	Sr.	Clarks Summit, Pa./Abington Heights
12	Jedy Cordilia	F	6-9/210	So.	Tilburg, Netherlands/West Nottingham Acad. (Md.)
13	Justin Gielen	G	6-0/188	Gr.	Edgewater, Md./DeMatha
15	Amir Dade	G	6-1/175	Fr.	Waldorf, Md./St. Charles
23	Josh Reaves	G	6-4/205	Jr.	Hamden, Conn./South Kent School
24	František Bartoň	F	6-7/210	Jr.	Brno, Czech Republic/Get Better Academy (Prague)
25	Antonio Foxwell	G	6-5/210	Fr.	Sykesville, Md./Calvert Hall
35	Winston Moore	G	6-5/210	Jr.	Frederick, Md./St. John's Prep
42	Malik Jefferson	F	6-9/230	Gr.	Hopewell, Va./Hopewell
45	Xavier Lipscomb	G	6-2/195	Jr.	Washington, D.C./St. Stephen's & St. Agnes School

COACHING STAFF

Head Coach: Dan Engelstad (St. Mary's '07, 5th Season)

Associate Head Coach: Will Holland (Mount St. Mary's '10, 7th Season)

Assistant Coach: Matt Miller (St. Mary's '05, 5th Season)

Assistant Coach: Justin Burrell (Holy Cross '15, 2nd Season)

Dir. of Basketball Ops: Jeremy Freeman (Cornell '15, 2nd Season)

Graduate Assistant: Jack Lonergan (Mount St. Mary's '21, 1st Season)

Strength & Conditioning Coach: Travis Scott (1st Season)

Athletic Trainer: Mark Myers (7th Season)

PRONUNCIATION GUIDE

Dola Adebayo	Dole-ah Add-ah-bye-oh
František Bartoň	Fran-ta-sheck Bar-tone
Jedy Cordilia	JD Cor-deal-ee-a
Amir Dade	A-meer
Dan Engelstad	Eng-guhl-stadd
Dakota Leffew	Leff-few

2022-23 RADIO/TV CHART



1 DAKOTA LEFFEW
G, 6-5, 185, Junior
Hampton, Ga.



2 DEANDRE THOMAS
G, 6-5, 195, Grad.
Inglewood, Calif.



3 JAYLIN GIBSON
G, 6-3, 190, Sophomore
Evanston, Ill.



4 DOLA ADEBAYO
F, 6-8, 190, Freshman-R
Ocala, Fla.



5 JALEN BENJAMIN
G, 5-10, 160, Senior
Raleigh, N.C.



10 CAM CROCKETT
F, 6-6, 175, Freshman
Houston, Texas



11 GEORGE TINSLEY
F, 6-6, 210, Senior
Clarks Summit, Pa.



12 JEDY CORDILIA
F, 6-9, 210, Sophomore
Tilburg, Netherlands



13 JUSTIN GIELEN
G, 6-0, 188, Grad.
Edgewater, Md.



15 AMIR DADE
G, 6-1, 175, Freshman
Waldorf, Md.



23 JOSH REAVES
G, 6-4, 205, Junior
Hamden, Conn.



24 FRANTIŠEK BARTOŇ
F, 6-7, 210, Junior
Brno, Czech Republic



25 ANTONIO FOXWELL
G, 6-5, 210, Freshman
Sykesville, Md.




35 WINSTON MOORE
G, 6-5, 210, Junior
Frederick, Md.



42 MALIK JEFFERSON
F, 6-9, 230, Grad.
Hopewell, Va.



45 XAVIER LIPSCOMB
G, 6-2, 195, Junior
Washington, D.C.



HC DAN ENGELSTAD
5th Season
St. Mary's (Md.) '07

NCAA TOURNAMENT 1995, 1999, 2008, 2014, 2017, 2021



MOUNT ST. MARY'S ATHLETIC COMMUNICATIONS

Mark Vandergrift, Assistant AD for Communications/Men's Basketball Contact
Email: vandergrift@msmary.edu O: 301.447.5384 C: 717.357.3326

16300 Old Emmitsburg Rd.
Emmitsburg, MD 21727

UNIVERSITY INFORMATION

Mount St. Mary's University
Emmitsburg, Md.

Founded 1808
Enrollment 2,166
Nickname Mountaineers, The Mount
School Colors Blue and White
Affiliation NCAA Division I
Conference Northeast
President Dr. Timothy Trainor
Director of Athletics Lynne Robinson
Athletic Dept. Phone 301-447-5296
Ticket Office Phone 301-447-5700
Website www.mountathletics.com

HEAD COACH - DAN ENGELSTAD

Seasons 10th Season Overall/5th Season at MSM
Overall Record 156-116
Record at MSM 52-82
Conference Regular Season Record 33-41
MAAC Regular Season Record 2-5
Conference Tournament Record 3-2

KNOTT ARENA

Opened Nov. 28, 1987
Season 32nd
Capacity 3,121
Record at Knott Arena 269-177 (.603)
Engelstad's Record at Knott Arena 28-28 (.500)

ALL-TIME RECORD

- ▶ 112th season of basketball
- ▶ Years: 1908 to present
- ▶ Overall Record: 1568-1181 (.570)
- ▶ MAAC Regular Season Record: 2-5 (.286)
- ▶ NCAA Division I Tournament Record: 2-6
- ▶ Conference Tournament Record: 30-19

CONFERENCE REGULAR SEASON TITLES

NEC: 1996, 2017

CONFERENCE TOURNAMENT TITLES

NEC: 1995, 1999, 2008, 2014, 2017, 2021

NCAA TOURNAMENT HISTORY

Division I

Appearances (6): 1995, 1999, 2008, 2014, 2017, 2021

Division II

Appearances (14): 1957, 1961, 1962, 1963, 1967, 1969, 1970,

1979, 1980, 1981, 1982, 1985, 1986, 1987

Final Four (5): 1957, 1961, 1962, 1981, 1985

National Championship (1): 1962

NIT TOURNAMENT HISTORY

Appearances (1): 1996

▶ MOUNT ST. MARY'S UPDATE

◆ Mount St. Mary's lost its third game in a row, a 58-51 setback to Quinnipiac at Knott Arena on Sunday afternoon. Dakota Leffew had a game-high 18 points to lead the Mount while Jedy Cordilia added his first career double-double with 11 points and 11 rebounds in his first start of the year. Deandre Thomas added 11 points, four rebounds and four assists.

◆ The Mount held a 24-23 lead at the half, and stretched the advantage to 37-31 early in the second half. The Mount held a 43-40 advantage with 7:41 remaining before the Bobcats went on a 10-0 run to take the lead. The Mount was able to pull within two points in the final minutes, but could not complete the comeback. The Mount held Quinnipiac to 31.7 percent shooting in the game.

◆ Jalen Benjamin leads the Mount in scoring (14.3) and assists (3.9) while Dakota Leffew is averaging 13.5 points per game. Malik Jefferson tops the team with 6.9 rebounds per game.

◆ The Mountaineers are averaging 62.5 points per game this year while allowing 64.3. The Mount is shooting 41.1 percent from the field and 34.1 percent from three-point range.

▶ ABOUT SIENA

◆ Siena saw its seven-game win streak snapped at Canisius, 66-62, on Sunday afternoon. The Saints are now 12-6 overall and lead the Metro Atlantic Athletic Conference with a 6-1 league record.

◆ Michael Baer posted career-highs of 15 points and three blocks while adding eight rebounds for the Saints in the loss to Canisius. Baer shot 6-8 from the field. The Saints, outside of Baer, shot just a collective 18-58 (31%) from the field including only 5-19 (26%) from three.

◆ Javian McCollum leads Siena in scoring at 16.5 points per game while dishing out a team-high 66 assists. Jackson Stormo is averaging 14.5 points and 5.3 rebounds per game with a team-high 27 blocks while Andrew Platek chips in 10.2 points per contest.

◆ Siena is averaging 70.8 points on the year while shooting 45.6 percent from the field and 36.2 percent from beyond the three-point arc. Siena is holding the opponents to 68.2 points per game.

▶ INJURY BUG and STARTING LINEUPS.

◆ Mount St. Mary's has had at least one starter out due to injury in nine of the past 10 games, which has led to five different starting lineups over the past five contests. Overall, head coach Dan Engelstad has used eight different starting lineup combinations this year.

◆ The list of starters who have missed games over the past 10 contests includes Deandre Thomas (4 games), Malik Jefferson

(3 games), Jalen Benjamin (2 games) and Dakota Leffew (2 games).

◆ The Mount's main starting lineup of Jalen Benjamin, Dakota Leffew, Deandre Thomas, George Tinsley and Malik Jefferson has been together for eight games, but not since a 69-61 loss to American on December 6. That quintet is 4-4 on the year as a starting lineup.

◆ George Tinsley is the only Mount player to start all 18 games this season. He joins Xavier Lipscomb, Jaylin Gibson and Frantisek Barton as the only four players to appear in all 18 games.

▶ LATE LEADS

◆ The second half has been challenging for the Mountaineers of late, letting second-half leads slip away in each of the past three games (Marist, Manhattan and Quinnipiac).

◆ Overall, the Mountaineers have held a second-half lead in seven of the team's 12 losses. In MAAC play, the Mount has led in the second half in four of the team's five losses.

◆ Mount St. Mary's has been ahead at the half in each of the past three games only to see the opponent rally for the win. The Mount is 5-4 this year when leading at the break, and 1-8 when tied or trailing.

▶ LEFFEW ENJOYING BREAKOUT

◆ Junior guard Dakota Leffew is having a breakout season for the Mount, averaging 13.5 points per game. Leffew scored a career-high 23 points while adding six rebounds, five assists and four steals at Howard. He has scored in double figures in each of the past seven games, averaging 16.0 points over that span.

◆ The 6-5 junior guard has reached double figures in scoring in 14 of 16 games played this season. He had nine career double-figure scoring games entering this season. Leffew has topped 15 or more points even times, and reached the 20-point plateau on a pair of occasions.

◆ Leffew has raised his scoring average by over seven points a game over last season. Leffew averaged 5.7 points per game for the Mount last year.

▶ MAAC NUMBERS

◆ Mount St. Mary's has opened its first season in the MAAC with a 2-5 record after seven games.

◆ The Mount is averaging 60.1 points in MAAC play, shooting 41.1 percent from the field and 37.3 percent from three-point range. The Mount defense is allowing 62.3 points per game, 40.7 percent shooting overall and 32.5 percent from three.

◆ The Mountaineers have two players averaging double figures in league play, Jalen Benjamin at 15.7 points per game and Dakota Leffew at 13.08 ppg. Benjamin is shooting 51.9 percent (14-of-27) from three-point range in MAAC games.

◆ The Mount is shooting 80.2 percent at the foul line against

THE ALL-TIME SERIES vs. SIENA

► Siena has won all four meetings in the all-time series between the two schools that began in 1940. This will be the first matchup between the two teams since Siena's 65-53 win at the Mount on November 19, 2011.

► Siena downed the Mount, 65-53, at Knott Arena in the last meeting between the two teams on Nov. 19, 2011. The Saints used a 25-10-3 first-half run to take control of the game after the Mount scored the first six points of the contest. Julian Norfleet led the Mount with 16 points and a career high seven rebounds while Josh Castellanos chipped in 15 points, three assists and two steals. Raven Barber added 10 points while Danny Thompson had six points, 11 rebounds and a career-high six blocks in the loss. Siena freshman Evan Hymes poured in 30 points in the victory with Brandon Walters adding 11 points and 12 rebounds. Od Anosike pulled down a game-high 14 rebounds for the Saints.

► Siena rallied for a 79-76 overtime win over the Mount on January 2, 2010, the last time the two teams played at MVP Arena. Trailing by seven with 1:11 remaining, the Saints were able to tie the score and force overtime. Down three in overtime, the Mount had a pair of three-point attempts in the final eight seconds, but could not come up with the tying basket. Kelly Beidler led the Mount with 19 points and seven rebounds while current Mount Associate Head Coach Will Holland had 18. Ryan Rossiter scored a game-high 29 points while grabbing 13 rebounds for Siena. Alex Franklin added 17 points and 16 boards while Edwin Ubiles chipped in 15 points in the game. The win stretched Siena's homecourt win streak to 28 games.

SERIES QUICK FACTS

Overall	Siena leads, 4-0
at Siena	0-2
at Mount.....	0-2
at Neutral Site.....	0-0
First Meeting.....	Mount 92, Siena 78 (1/12/1985)
Engelstad vs. Siena.....	0-0
Most Mount Points.....	76 (1/2/2010)
Most Siena Points	79 (1/2/2010)
Fewest Mount Points.....	39 (12/14/1940)
Fewest Siena Points.....	42 (12/14/1940)
Current Streak	L4
Longest Mount Streak	
Longest Siena Streak.....	W4
In Overtime.....	0-1

GAME BY GAME

DATE	SITE	W/L	SCORE
12-14-1940	H	L	39-42
1-4-1949	A	L	42-47
1-2-2010	A	L of	76-79
11-19-11	H	L	53-65

Siena leads, 4-0

Home: 0-2 * Away: 0-2

MAAC opponents, but is averaging just 11.6 free throw attempts per contest in league games. The Mount's opponents are averaging 13.9 free throw attempts in league play.

► JALEN BENJAMIN

◆ Senior guard Jalen Benjamin leads the Mount in scoring (14.3) and assists (3.9) this season. Benjamin opened the season by scoring double figures in each of the first nine games, scoring 17 or more eight times in that stretch. Benjamin played just eight minutes against Manhattan on Friday night before leaving the game with an injury. He did not play in the Mount's loss to Quinnipiac.

◆ Benjamin is averaging 15.7 points in MAAC play, scoring a season-high 28 points against Saint Peter's to open MAAC play.

◆ A 5-10 senior guard, Benjamin is shooting 40.8 percent (29-of-71) from three-point range on the year. He has reached double figures in scoring in 12 of 16 games played, and he has score 15 or more on 10 occasions this year.

◆ Benjamin is the Mount's top returnee, averaging team-highs of 13.3 points and 4.0 assists per game last season. A Second Team All-Northeast Conference selection last season, Benjamin scored in double figures 20 times last season, including four games with 20 or more points.

◆ The UAB transfer scored 16 points in the Mount's NEC Quarterfinal win over St. Francis Brooklyn, notching his 1,000th career point on a three-pointer with 7:09 remaining. He now has 1,250 career points in 105 games played during his collegiate career.

► THE MOUNT vs. THE MAAC

◆ Mount St. Mary's was announced as the MAAC's 11th member on May 2 after a 33-year stint in the Northeast Conference. Mount St. Mary's recorded a win in its first-ever Metro Atlantic Athletic Conference regular season game at Saint Peter's on December 1.

◆ The Mount's game at Saint Peter's was the first against a MAAC opponent since 2012. The Mount had not played a MAAC opponent since a 79-57 loss to Loyola on Dec. 15, 2012.

◆ Mount St. Mary's is 15-24 all-time against Metro Atlantic Athletic Conference foes, including 2-5 this year. The Mount's most common MAAC opponent is longtime rival Loyola, with 24 games played against the former MAAC school.

◆ Mount St. Mary's is 12-12 against Loyola, 1-2 vs. Manhattan, 1-0 vs. Saint Peter's, 1-0 vs. Canisius, 0-1 vs. Rider, 0-1 vs. Niagara, 0-1 vs. Marist, 0-1 vs. Quinnipiac, 0-2 vs. Holy Cross, 0-2 vs. Niagara and 0-2 vs. Siena.

◆ The Mount has played all 10 current MAAC programs, but most of those games came when those teams were not in the MAAC.

The Mount vs. the Metro Atlantic Athletic Conference

Date	Opponent	Result
------	----------	--------

Jan. 15, 2023	Quinnipiac	L, 51-58
Jan. 13, 2023	Manhattan	L, 57-62
Jan. 8, 2023	at Marist	L, 56-63
Jan. 2, 2023	at Canisius	W, 64-60
Dec. 31, 2022	at Niagara	L, 55-67
Dec. 3, 2022	Rider	L, 65-68
Dec. 1, 2022	at Saint Peter's	W, 73-58
Dec. 15, 2012	at Loyola	L, 57-79
Dec. 10, 2011	Loyola	L, 54-65
Nov. 19, 2011	Siena	L, 53-65
Dec. 11, 2010	at Loyola	L, 42-65
Nov. 22, 2010	at Niagara	L, 53-65
Jan. 2, 2010	at Siena	L, 76-79 ot
Nov. 29, 2009	Niagara	L, 64-74
Nov. 21, 2009	Loyola	W, 63-44
Nov. 14, 2008	at Loyola	W, 84-76
Dec. 1, 2007	Loyola	W, 70-59
Dec. 2, 2006	at Loyola	L, 66-83
Dec. 3, 2005	Loyola	L, 71-76
Dec. 11, 2004	at Loyola	W, 69-55
Dec. 13, 2003	Loyola	W, 75-71
Dec. 15, 2002	at Loyola	W, 58-55
Dec. 15, 2001	Loyola	W, 55-46
Dec. 16, 2000	at Loyola	L, 42-59
Nov. 21, 2000	at Manhattan	L, 57-71
Dec. 18, 1999	Loyola	W, 77-60
Dec. 19, 1998	at Loyola	L, 60-72
Dec. 27, 1997	Manhattan	W, 73-46
Dec. 20, 1997	Loyola	L, 73-75 ot
Dec. 7, 1996	at Loyola	W, 74-60
Dec. 16, 1995	Loyola	W, 83-73
Dec. 17, 1994	at Loyola	W, 78-65
Dec. 11, 1993	Loyola	L, 79-85
Dec. 12, 1992	at Loyola	L, 52-56
Dec. 6, 1991	vs. Loyola	L, 94-98 ot
Nov. 30, 1990	vs. Loyola	L, 60-72
Dec. 8, 1989	Loyola	W, 63-53
Nov. 29, 1989	at Holy Cross	L, 84-91
Nov. 39, 1998	Holy Cross	L, 82-90

► JEFFERSON REACHES 1,000-POINT PLATEAU

◆ Forward Malik Jefferson became the 49th player in school history to reach 1,000 career points with his basket with 6:15 left in the first half of the Mount's win at Saint Peter's. Jefferson now has 1,074 points and 857 rebounds in 125 career games for the Mountaineers. He has missed each of the past three games due to an injury.

◆ Jefferson's 125 career games played are the eighth most in program history. The school record is 131 set by Junior Robinson from 2014-18. Shawn Atupem (2007-11) and Julian Norfleet (2010-14) are tied for sixth on the list with 126 games played at the Mount.

♦ Jefferson has scored in double figures seven times this season. He recorded a double-double effort with 16 points and 11 rebounds at Southern California, and he matched the 16 points in the Mount's loss to American. Jefferson pulled down a season-high 12 rebounds against Loyola.

♦ Jefferson's 1,074 career points are 36th on the Mount's all-time scoring list while he is 10th all-time at the Mount in career rebounds.

♦ Jefferson became the Mount's Division I leader in career rebounds in the team's win over St. Francis Brooklyn in the Northeast Conference quarterfinals last year. His rebound with 4:19 left in first half gave him 747 career boards, making him the Mount's all-time rebound leader in the school's NCAA Division I era (since 1988-89).

Mount Top 15 Career Rebounders

Rank	Rebs.	Name	Years
1.	1,368	Bob Sutor	1965-70
2.	1,334	Sal Angelo	1952-55
3.	1,216	Jack Sullivan	1953-57
4.	1,154	Bill Williams	1954-58
5.	1,113	John O'Reilly	1960-63
6.	934	Bob Riley	1966-70
7.	912	Steve Rossignoli	1977-81
8.	910	Fred Carter	1965-69
9.	893	Jerry Bohlinger	1955-59
10.	857	Malik Jefferson	2018-pres.

Mount Career Scoring List

Rank	Points	Name	Years
30.	1,159	Jerry Savage	1957-61
31.	1,142	John Novey	1966-71
32.	1,121	Shawn Atupem	2007-11
33.	1,115	Bill Williams	1954-58
34.	1,092	Dave Maloney	1960-63
35.	1,076	Bob Sutor	1965-70
36.	1,074	Malik Jefferson	2018-pres.

DOUBLE-DOUBLE MARK

♦ Malik Jefferson recorded his second double-double of the season at the 16th of his career with 12 points and 10 rebounds in the win at Pacific. That double-double broke the Mount's record for the most career double-doubles at the Mount since the school moved to NCAA Division I in 1988-89.

Most Career Double-Doubles at the Mount (Division I Era)

Name	Double-Doubles
Malik Jefferson	16
Michael Watson	15
Mychal Kearsse	13
Pat Atangana	13

2022-23 Metro Atlantic Athletic Conference Standings

Team	MAAC	Pct.	Overall	Pct.	Home	Away	Neutral	Streak
Siena	6-1	.857	12-6	.667	5-1	5-4	2-1	L1
Iona	5-2	.714	12-6	.667	6-1	1-3	5-2	L1
Quinnipiac	5-3	.625	14-5	.737	5-2	7-2	2-1	W5
Rider	4-3	.571	7-9	.438	3-2	4-5	0-2	W1
Manhattan	4-3	.571	6-10	.375	3-5	2-4	1-1	W2
Niagara	4-4	.500	9-8	.529	5-2	2-6	2-0	L3
Marist	3-4	.429	7-9	.438	3-5	3-4	1-0	W3
Fairfield	3-4	.429	7-10	.412	4-3	1-6	2-1	W1
Canisius	3-5	.375	5-12	.294	2-5	4-7	0-0	L3
Mount St. Mary's	2-5	.286	6-12	.333	2-5	4-7	0-0	L3
Saint Peter's	2-7	.222	7-11	.389	6-3	1-8	0-0	L5

THIS WEEK'S SCHEDULE

Friday, January 20

Mount St. Mary's at Siena, 7 pm
Iona at Manhattan, 7 pm
Saint Peter's at Marist, 7 pm
Niagara at Rider, 7 pm
Canisius at Fairfield, 7 pm

Sunday, January 22

Marist at Mount St. Mary's, 2 pm
Niagara at Saint Peter's, 2 pm
Fairfield at Siena, 2 pm
Canisius at Quinnipiac, 2 pm
Manhattan at Rider, 2 pm

Thursday, January 26

Fairfield at Mount St. Mary's, 7 pm

Friday, January 27

Iona at Siena, 7 pm
Rider at Marist, 7 pm
Manhattan at Niagara, 7 pm

Saturday, January 28

Saint Peter's at Mount St. Mary's, 5 pm

Sunday, January 29

Quinnipiac at Iona, 1 pm
Manhattan at Canisius, 1 pm
Siena at Marist, 2 pm
Rider at Fairfield, 2 pm

Tuesday, January 31

Marist at Quinnipiac, 7 pm

Head to Head in 2022-23 Regular Season

HOME	Result	+/-
Canisius		
Fairfield		
Iona		
Manhattan	L, 57-62	-5
Marist		
Niagara		
Quinnipiac	L, 51-58	-7
Rider	L, 65-68	-3
Saint Peter's		
Siena		
ROAD	Result	+/-
Canisius	W, 64-60	+4
Fairfield		
Iona		
Manhattan		
Marist	L, 56-63	-7
Niagara	L, 55-67	-12
Quinnipiac		
Rider		
Saint Peter's	W, 73-58	+15
Siena		

ALL-TIME TEAM-BY-TEAM vs. the MAAC

Opponent	All-Time	Streak	Home	Road	Neutral	Last Meeting
Canisius	2-0	W2	1-0	1-0	0-0	Jan. 2, 2023 (MSM 64, CAN 60)
Fairfield	1-0	W1	0-0	0-0	1-0	Jan. 3, 1948 (MSM 80, FFD 68)
Iona	1-2	L2	0-0	1-2	0-0	Dec. 17, 1949 (Iona 59, MSM 43)
Manhattan	6-11	L2	3-2	2-8	1-1	Jan. 13, 2023 (MAN 62, MSM 57)
Marist	12-7	L1	8-2	4-5	0-0	Jan. 8, 2023 (MAR 63, MSM 56)
Niagara	0-3	L3	0-1	0-2	0-0	Dec. 31, 2022 (NIA 67, MSM 55)
Quinnipiac	14-14	L1	9-4	4-10	1-0	Jan. 15, 2023 (QU 58, MSM 51)
Rider	12-14	L2	5-6	6-8	1-0	Dec. 3, 2022 (RID 68, MSM 65)
Saint Peter's	3-2	W2	1-0	2-2	0-0	Dec. 1, 2022 (MSM 73, SPU 58)
Siena	0-4	L4	0-2	0-2	0-0	Nov. 19, 2011 (SIE 65, MSM 53)

THE MOUNT'S RECORD WHEN

At home	2-5
On the road	4-7
Neutral Site	0-0
Overtime	0-0
Day Games	1-7
Night Games	5-5
Home MAAC Regular Season	0-3
Away MAAC Regular Season	2-2
Games decided by 1 point	0-1
Games decided by 2-5 points	3-3
Games decided by 6-9 points	0-5
Games decided by 10 points or more	3-3
When outrebounding opponent	4-3
When outrebounded by opponent	1-8
When rebounds equal	1-1
When leading at the half	5-4
When trailing at the half	1-7
When tied at the half	0-1
When playing teams w/ winning record	2-5
When playing teams w/ losing record	3-6
When playing teams w/ .500 record	1-1
When outshooting opponent	6-3
When outshot by opponent	0-9
When tied in shooting w/ opponent	0-0
When team has 30-39 rebounds	2-6
When team has 40-49 rebounds	3-2
When team has 50+ rebounds	0-0
When team shoots below 40%	1-4
When team shoots 40-49.9%	5-7
When team shoots 50% or above	0-0
When Mount makes 5-9 3-pointers	4-5
When Mount makes 10+ 3-pointers	1-1
When a Mount player scores 20+	1-3
When a Mount player scores 30+	0-0
When a Mount player scores 40+	0-0
When a Mount player has 10+ rebounds	2-3
When a Mount player has 10+ assists	0-0
When a Mount player at 5+ steals	0-2
SCORING	
When scoring 80+ points	0-0
When scoring 70-79 points	2-2
When scoring 60-69 points	3-3
When scoring below 60 points	1-7
When opponents score under 60 points	3-1
When opponents score 60-69 points	3-7
When opponents score 70-79 points	0-2
When opponents score 80+ points	0-2
STREAKS	
Coming off a win	1-5
Coming off a loss	5-5
Longest winning streak	W2
Longest losing streak	L3
Current Streak	L3
DAYS OF THE WEEK	
Monday	1-1
Tuesday	2-1
Wednesday	0-1
Thursday	1-0
Friday	0-3
Saturday	1-3
Sunday	1-3

GETTING DEFENSIVE

- ◆ The Mountaineers defense was out in full force in the 51-34 victory over Loyola on December 10. The 34 points allowed are the second-fewest allowed in a game by the Mount since moving to NCAA Division I in 1988-89. In addition, the Mount held a 24-10 lead at the half in the win with the 10 first-half points allowed matching the fewest allowed in a half by a Mount team in the D1 era.
- ◆ The Loyola defensive performance comes after the Mount held McDaniel to 38 points, including 13 in the second half, in a 60-38 win in the home opener on November 15.

Fewest Points Allowed in a Game (since 1988-89)

Date	Pts. Allowed	Opponent	Final Score
1/21/88	33	Widener	80-33, MSM
12/10/22	34	Loyola	51-34, MSM
2/28/04	38	Wagner	57-38, MSM
11/15/22	38	McDaniel	60-38, MSM

Fewest Points Allowed in a Half (since 1988-89)

Date	Pts. Allowed	Opponent (Half)	Final Score
12/9/97	10	Columbia (1st)	MSM, 69-42
12/10/22	10	Loyola (1st)	MSM, 60-38
1/14/16	13	Robert Morris (1st)	MSM, 76-52
11/15/22	13	McDaniel (2nd)	MSM, 60-38

FIELD GOALS AND REBOUNDS

- ◆ Some key factors for success for the Mountaineers during head coach Dan Engelstad's tenure have been rebounding and field goal percentage.
- ◆ For rebounding, the Mountaineers are 4-3 this season and 43-21 when holding the rebound edge during Engelstad's tenure. The Mountaineers are 1-8 this year and 7-57 under Engelstad when outrebounded by the opponent.
- ◆ In field goal percentage, when the Mount has a higher field goal percentage in the game, the Mount is 6-3 this season and 47-14 under Dan Engelstad. When the opponent has the higher field goal percentage, the Mount is 0-9 this year and 5-68 under Engelstad.

NON-CONFERENCE SCHEDULE

- ◆ The Mountaineers wrapped up the non-conference schedule with a 4-7 mark this year. The wins included home wins over McDaniel and Loyola and back-to-back road wins over Cal Poly and Pacific.
- ◆ Non-conference play has been tough for the Mount since the move to NCAA Division I, due in a large part to the tough non-conference schedules the Mountaineers have faced. Mount St. Mary's holds a non-conference record of 104-250 (.294) in the Division I era. On the road in non-conference action, the Mountaineers are 35-186 (.158) on the road in

Mount St. Mary's Career Leaders

POINTS	Points
1. Jack Sullivan (1953-57)	2,672
2. Chris McGuthrie (1992-96)	2,297
3. Junior Robinson (2014-18)	1,872
4. Fred Carter (1966-69)	1,840
5. Mike Cataline (1972-76)	1,838
REBOUNDS	Rebounds
1. Bob Sutor (1965-70)	1,368
2. Sal Angelo (1952-55)	1,334
3. Jack Sullivan (1953-57)	1,216
4. Bill Williams (1954-58)	1,154
5. John O'Reilly (1960-63)	1,113
ASSISTS	Assists
1. Jeremy Goode (2006-10)	603
2. Gregory Harris (1996-00)	529
3. John Moore (1984-88)	471
4. Riley Inge (1993-96)	466
5. Marlon Cook (1981-85)	463
STEALS	Steals
1. Paul Edwards (1982-87)	316
2. Jeremy Goode (2006-10)	260
3. Darryle Edwards (1981-85)	226
4. Gregory Harris (1996-00)	205
5. Riley Inge (1993-96)	204
BLOCKS	Blocks
1. Mike Grimes (1984-88)	231
2. Gerben Van Dorpe (1994-98)	195
3. Nana Opoku (2018-22)	194
4. Chris Wray (2014-18)	141
5. Michael Watson (1991-95)	140

non-conference games since 1988. Mount St. Mary's is 61-49 (.555) at home and 8-15 (.348) on a neutral court over that time.

- ◆ The Mount has had just one winning season in non-conference play at the Division I level. The 2002-03 team went 5-4 in non-conference action before finishing the year with an 11-16 record. The most non-conference wins in a season for the Mount is six, which has been done twice. The 1989-90 team went 6-6 in non-conference action while the 2017-18 squad posted a 6-7 mark. Last year, the Mount went 4-8 (.333) in non-conference play.

THE LAST TIME IT HAPPENED...

SCORING

A Player Scored 40 Points: Sam Prescott (44) vs. Bryant (2/14/13)

A Player Scored 35 Points: Junior Robinson (39) vs. Loyola (12/2/17)

A Player Scored 30 Points: Damian Chong Qui (30) at CCSU (1/22/21)

A Player Scored 25 Points: Jalen Benjamin (28) at Saint Peter's (12/1/22)

A Player Scored 20 Points: Dakota Leffew (23) at Howard (12/21/22)

Two players with 20+ points same game: Damian Chong Qui (22) and Josh Reaves (22) vs. Sacred Heart (1/31/21)

A Player Scored at Least 30 Points in Back-to-Back Games:

Chris McGuthrie, 32 at Loyola (12/16/95) and 37 at Georgia Tech (12/18/95)

Five Players Scored in Double Figures in a Game: Mezie Offurum (22), Josh Reaves (15), Nana Opoku (13), Malik Jefferson (13), Jalen Benjamin (13)

Five Players Scored in Double Figures in Back-to-Back Games:

vs. Fairleigh Dickinson (1/12/17) and Saint Francis U (1/14/17)

Six Players Scored in Double Figures in a Game: Junior Robinson (25), Jonah Antonio (18), Greg

Alexander (15), Chris Wray (12), Donald Carey (11) and Bobby Planutis (10), vs. Bryant (1/14/18)

Leading Scorer off the Bench: Dakota Leffew (15), vs. Merrimack (2/3/22)

REBOUNDING

A Player Had 10+ Rebounds: Jedy Cordilla (11) and George Tinsley (10) vs. Quinnipiac (1/15/23)

A Player Had 15+ Rebounds: Mezie Offurum (16) vs. Texas Southern (3/18/21)

A Player Had 16+ Rebounds: Mezie Offurum (16) vs. Texas Southern (3/18/21)

A Player Had 17+ Rebounds: Omar Habue (17) vs. Bryant (1/10/19)

A Player Had 18+ Rebounds: Malik Jefferson (20) at American (12/18/18)

A Player Had 20+ Rebounds: Malik Jefferson (20) at American (12/18/18)

A Player Had 25+ Rebounds: Bob Sutor (29) vs. Towson (12/15/69)

Two Players Had Double-Figure Rebounds in the Same Game: Jedy Cordilla (11) and George Tinsley (10) vs. Quinnipiac (1/15/23)

ASSISTS

A Player Had 10+ Assists in a Game: Damian Chong Qui (10) vs. Merrimack (1/15/21)

A Player Had 11+ Assists in a Game: Elijah Long (12) vs. Fairleigh Dickinson (1/12/17)

A Player Had 12+ Assists in a Game: Elijah Long (12) vs. Fairleigh Dickinson (1/12/17)

A Player Had 13+ Assists in a Game: Riley Inge (13) vs. Long Island (1/15/94)

A Player Had 14+ Assists in a Game: Riley Inge (15) vs. Robert Morris (1/8/94)

A Player Had 15+ Assists in a Game: Riley Inge (15) vs. Robert Morris (1/8/94)

Two Players with Double-Figure Assists in the Same Game:

Riley Inge (11) and Chris McGuthrie (10) at St. Francis (N.Y.) (2/11/95)

BLOCKS

A Player Had 5+ Blocks in a Game: Nana Opoku (5) vs. Morgan State (12/18/21)

A Player Had 6+ Blocks in a Game: Nana Opoku (6) vs. Sacred Heart (1/30/21)

A Player Had 7+ Blocks in a Game: Nana Opoku (9) vs. Saint Francis U (2/2/19)

A Player Had 8+ Blocks in a Game: Nana Opoku (9) vs. Saint Francis U (2/2/19)

A Player Had 9+ Blocks in a Game: Nana Opoku (9) vs. Saint Francis U (2/2/19)

A Player Had 10+ Blocks in a Game: Gerben Van Dorpe vs. Rider (1/11/96)

STEALS

A Player Had 5+ Steals in a Game: Xavier Lipscomb (5) at Howard (12/21/22)

A Player Had 6+ Steals in a Game: Mezie Offurum (6) at CCSU (1/21/21)

A Player Had 7+ Steals in a Game: Jeremy Goode (7), vs. Loyola (12/1/07)

A Player Had 8+ Steals in a Game: Riley Inge (9) at St. Francis (N.Y.) (1/13/96)

A Player Had 9+ Steals in a Game: Riley Inge (9) at St. Francis (N.Y.) (1/13/96)

A Player Had 10+ Steals in a Game: Durelle Lewis (10) vs. Glassboro State (12/28/79)

DOUBLE-DOUBLES

A Player Had a Double-Double in Points and Rebounds: Jedy Cordilla (11 points, 10 rebounds) vs. Quinnipiac (1/15/23)

A Player Had a Double-Double in Points and Assists: Damian Chong Qui (10 points, 10 assists) vs. Merrimack (1/15/21)

Two Players Had Double-Doubles in the Same Game: Mezie Offurum (22 points and 13 rebounds) and Damian Chong Qui (14 points, 11 rebounds) at Fairleigh Dickinson (2/21/21)

A Player Had Back-to-Back Double-Doubles: Malik Jefferson vs. Saint Francis U (10 points, 12 rebounds on 2/25/21), Wagner (10 points, 10 rebounds on 3/6/21) and at Bryant (10 points, 15 rebounds on 3/9/21)

MINUTES PLAYED

Played all 40 mins. (reg.): Dakota Leffew (40) at Howard (12/21/22)

Played 50+ mins.: Chris Vann (53) and Jeremy Goode (50), at Long Island (1/14/07)

Played 55+ mins.: Landy Thompson (55) at Central Connecticut (2/2/04)

Played 60+ mins.: Dave Samuels (60), Dick Talley (60), Ed Pfeiffer (60), Dave Maloney (60) vs. Albright (3/9/1962)

TEAM STATISTICS

Scored 100+ points

at Home: Mount 117, Washington (Md.) 62 (1/11/21)

on Road: Mount 103, Norfolk State 84 (1/3/14)

at Neutral Site: Mount 110, East Stroudsburg 90 (1/24/86)

Scored 90+ points: Mount 98, Sacred Heart 59 (1/21/22)

Allowed 100+ points

at Home: Wagner 109, Mount 99 (1/22/00)

on Road: NC State 105, Mount 55 (1/6/18)

at Neutral Site: North Carolina 113, Mount 74 (3/21/08)

Allowed 90+ points: Villanova 91, Mount 51 (11/9/21)

Allowed less than 50 points: Mount 51, Loyola 34 (12/10/22)

Allowed less than 40 points: Mount 51, Loyola 34 (12/10/22)

Most Points Scored in a Half (Division I Era):

1st Half: 61, vs. Washington (Md.) (1/11/21), 1st Half: Final: MSM 117, WC 62

2nd Half: 63, vs. Marist (2/24/94), 2nd half: Final: MSM 113, Marist 91

Fewest Points Scored in a Half (Division I Era):

1st Half: 11, at Virginia Tech (1/2/11); Final: Virginia Tech 99, Mount 34

1st Half: 11, vs. Maryland Eastern Shore (11/19/14); Final: MDES 53, Mount 41

2nd Half: 15, at Savannah State (12/22/11); Final: Savannah State 45, Mount 41

2nd Half: 15, Wagner (2/16/21); Final: Wagner 61, Mount 39

Fewest Points Allowed in a Half (Division I Era)

1st Half: 10, Columbia (12/9/1997); Mount 69, Columbia 42 (Halftime Score: 31-10)

1st Half: 10, Loyola (12/10/22); Mount 51, Loyola 34 (Halftime Score: 24-10)

1st Half: 13, at Robert Morris (1/14/2016); Mount 76, Robert Morris 52

2nd Half: 13, McDaniel (11/15/22); Mount 60, McDaniel 38

Shot 60 percent or better: 63.0 (46-of-73) vs. Washington (Md.) (11/11/21)

Shot 50 percent or better: 55.4 (31-of-56) vs. St. Francis Brooklyn (3/2/22)

Blocked 10 shots: 10 at Bryant (3/9/21)

Had 5 or fewer turnovers: 3 at Santa Clara (12/7/21)

Forced 20 turnovers: 20 vs. American (12/6/22)

Won by 30+ points: Mount 98, Sacred Heart 59 (1/21/22)

Won by 40+ points: Mount 80, Widener 33 (1/21/88)

Won by 50+ points: Mount 117, Washington (Md.) 62 (11/11/21)

Won 5 in a row: Jan. 17, 2022 thru Feb. 3, 2022 (6 games)

Won 10 in a row: Jan. 28, 2010 thru Mar. 7, 2010 (11 Games)

Won 15 in a row: Jan. 20, 1996 thru Mar. 1, 1996 (15 Games)

Won 20 in a row: Feb. 12, 1957 thru Mar. 13, 1957 (21 games)

TOP COMEBACKS IN A WIN UNDER DAN ENGELSTAD

Deficit	Score	Time	Half	Final Score	Margin	Opponent	Date
18	36-18	1:31	1st	73-71	+2	at St. Francis Brooklyn	3-2-19
17	39-22	18:22	2nd	74-70ot	+4	at Robert Morris	11-19-21
13	22-9	9:10	1st	67-65	+2	at Bryant	1-11-20
13	30-17	3:44	1st	69-61	+8	at St. Francis Brooklyn	1-8-22
12	21-9	13:37	1st	67-63	+4	at Long Island	2-6-20
11	38-27	1:37	1st	76-62	+14	Robert Morris	2-14-19

TOP DEFICITS OVERCOME UNDER DAN ENGELSTAD

Deficit	Score	Time	Half	Final Score	Margin	Opponent	Date
18	36-18	1:31	1st	73-71	+2	at St. Francis Brooklyn	3-2-19
17	39-22	18:22	2nd	74-70ot	+4	at Robert Morris	11-19-21
15	30-15	6:44	1st	69-80	-11	at Saint Francis U	1-3-19
14	30-16	1:50	1st	59-62	-3	at Robert Morris	1-5-19
13	22-9	9:10	1st	67-65	+2	at Bryant	1-11-20
13	30-17	3:44	1st	69-61	+8	at St. Francis Brooklyn	1-8-22

TOP COMEBACKS IN A WIN (NCAA DIVISION I ERA)

Deficit	Score	Time	Half	Final Score	Margin	Opponent	Date
21	25-4	6:13	1st	61-54	+7	at Long Island	1-17-15
19	56-37	9:15	2nd	72-71	+1	St. Francis Brooklyn	3-5-14
18	36-18	1:31	1st	73-71	+2	at St. Francis Brooklyn	3-2-19
18	32-14	1:00	1st	61-59	+2	Monmouth	1-15-97
17	39-22	18:22	2nd	74-70ot	+4	at Robert Morris	11-19-21
17	44-27	2:24	1st	81-73	+8	Bucknell	12-8-15

TOP DEFICITS OVERCOME (NCAA DIVISION I ERA)

Deficit	Score	Time	Half	Final Score	Margin	Opponent	Date
21	25-4	6:13	1st	61-54	+7	at Long Island	1-17-15
19	21-2	11:32	1st	71-64	-7	vs. Albany	3-18-14
19	56-37	9:15	2nd	72-71	+1	St. Francis Brooklyn	3-5-14
18	36-18	1:31	1st	73-71	+2	at St. Francis Brooklyn	3-2-19
18	32-14	1:00	1st	61-59	+2	Monmouth	1-15-9
17	39-22	18:22	2nd	74-70ot	+4	at Robert Morris	11-19-21
17	44-27	2:24	1st	81-73	+8	Bucknell	12-8-15
17	44-27	18:55	2nd	60-69	-9	vs. Furman	11-27-15
17	36-19	1:04	1st	60-63	-3	St. Francis Brooklyn	2-17-11

NOTES: The Mountaineers have rallied from a double-digit deficit to take the lead 17 times under head coach Dan Engelstad...The Mount has a 8-9 record in those contests...Since moving to NCAA Division I, the Mount has rallied from a double-digit deficit to take the lead 93 times...The Mountaineers own a 49-44 record in those games.

THE MOUNT BY POSSESSION

GAME	Offense PPP	Defense PPP
at West Virginia	0.84	1.10
at Coppin State	1.00	1.06
McDANIEL	0.95	0.60
at USC	0.99	1.11
at Cal Poly	1.06	0.99
at Pacific	1.01	0.96
at Navy	0.92	1.17
at Saint Peter's	1.18	0.94
RIDER	1.03	1.08
AMERICAN	0.90	1.01
LOYOLA	0.89	0.60
ROBERT MORRIS	0.91	1.05
at Howard	0.89	0.90
at Niagara	0.93	1.14
at Canisius	0.93	0.87
at Marist	0.90	1.02
MANHATTAN	0.90	0.98
QUINNIPIAC	0.75	0.85
at Siena		
MARIST		
FAIRFIELD		
SAINT PETER'S		
at Iona		
at Quinnipiac		
SIENA		
at Fairfield		
NIAGARA		
CANISIUS		
IONA		
at Rider		
at Manhattan		

OVERALL

Mount offensive high - 1.18 (at Saint Peter's)

Mount offensive low - 0.75 (Quinnipiac)

Mount defensive high - 1.17 (at Navy)

Mount defensive low - 0.60 (McDaniel and Loyola)

MAAC PLAY

Mount offensive high - 1.18 (at Saint Peter's)

Mount offensive low - 0.75 (Quinnipiac)

Mount defensive high - 1.14 (at Niagara)

Mount defensive low - 0.85 (Quinnipiac)

All-Time 20-Point Games

(Since Joining NCAA Division I)

Name	20-Point Games
Chris McGuthrie	50
Junior Robinson	34
Kevin Booth	33
Gregory Harris	28
Landy Thompson	28
Jeremy Goode	21
Rashad Whack	19
Julian Norfleet	19
Riley Inge	18
John Miller	16
Chris Vann	15
Jalen Gibbs	11
Vado Morse	10
Elijah Long	10
BK Ashe	10
Michael Watson	10
Scott Murphy	8
Mike Tate	8
Gerben Van Dorpe	8
Damian Chong Qui	7
Charles Cook	7
Jalen Benjamin	6
Jean Coutu	6
Silas Cheung	6
Jamion Christian	6
Robert Balgac	6
Phil Galvin	6
Jeff Hall	5
Malik Jefferson	4
Sam Prescott	4
Shivauchn Wiggins	4
Pat Atangana	4
Jerry Lloyd	4
Melvin Whitaker	4
Shawn Atupem	4
Miles Wilson	4
Chris Wray	3
Gregory Graves	3
Lamar Trice	3
Eric Bethel	3
Kiel Butler	3
Chris Cavanaugh	3
Tony Hayden	3
Aaron Herbert	3
Keith Price	3
Alex Watson	3
Terrence Wilson	3
Dakota Leffew	3
Mezie Offurum	3
Nana Opoku	3
Omar Habwe	3
Jonah Antonio	3
Kelvin Parker	3
Denny Thompson	3
Kelly Beidler	3
Will Holland	3
Mychal Kears	3
Irv Conwell	2
Josh Heaves	1
Des Barnes	1
Charles Glover	1
Will Miller	1
Chris Martin	1
Andrew Smeathers	1
Raven Barber	1
Roki Adesi	1
Mike Brown	1
Anthony Carr	1
Nick Dodson	1
Newton Gayle	1
Doug John	1
Antonio Johnson	1
Deve Kapaona	1
Angel Rivera	1
Angel Robinson	1
Konata Springer	1
Chad Stull	1
Larry Townes	1
Cliff Warren	1

All-Time 30-Point Games

(Since Joining NCAA Division I)

Name	30-Point Games
Chris McGuthrie	13
Kevin Booth	7
Landy Thompson	6
Junior Robinson	5
Scott Murphy	2
Damian Chong Qui	1
Jalen Gibbs	1
Julian Norfleet	1
Rashad Whack	1
Charles Cook	1
Gregory Harris	1
Riley Inge	1

All-Time 40-Point Games

(Since Joining NCAA Division I)

Name	40-Point Games
Chris McGuthrie	1
Sam Prescott	1

All-Time Double-Doubles

(Since Joining NCAA Division I)

Name	Double-Doubles
Malik Jefferson	16
Michael Watson	15
Mychal Kears	13
Pat Atangana	13
Nana Opoku	11
Riley Inge	11
Alex Watson	11
Gregory Harris	9
Gregory Graves	8
Kelly Beidler	8
Gerben Van Dorpe	7
Randy Edney	6
Anthony Carr	6
Chris Cavanagh	6
Chris Wray	5
Melvin Whitaker	5
Tony Hayden	5
Robert Balgac	4
Newton Gayle	4
Chad Stull	4
Mezie Offurum	3
Danny Thompson	3
Jeremy Goode	3
Damian Chong Qui	2
Junior Robinson	2
Miles Wilson	2
Elijah Long	2
Julian Norfleet	2
Rashad Whack	2
Markus Mitchell	2
Nick Dodson	2
Chris McGuthrie	2
Mike Tate	2
Jeff Hall	2
George Tinsley	1
Omar Habwe	1
Jonah Antonio	1
Donald Carey	1
Mawdo Sallah	1
Taylor Danaher	1
BK Ashe	1
Raven Barber	1
Kelvin Parker	1
Will Holland	1
Sam Atupem	1
Kiel Butler	1
Landy Thompson	1
Jerry Lloyd	1
Angel Rivera	1
Jamion Christian	1
Aaron Herbert	1
Keith Price	1
Terrence Wilson	1
Michael Cook	1
Konata Springer	1
Mike Brown	1
Kevin Booth	1

Starter/Bench Scoring

Game	Total	Starters	Bench
at West Virginia	58	48	10
at Coppin State	76	68	10
McDANIEL	60	48	12
at USC	74	59	15
at Cal Poly	73	63	10
at Pacific	69	54	15
at Navy	59	33	26
at Saint Peter's	73	59	14
RIDER	65	51	14
AMERICAN	61	38	23
LOYOLA	51	30	21
ROBERT MORRIS	59	45	14
at Howard	62	50	12
at Niagara	57	51	6
at Canisius	64	55	9
at Marist	56	47	9
MANHATTAN	57	37	20
QUINNIPIAC	51	42	9
at Siena			
MARIST			
FAIRFIELD			
SAINT PETER'S			
at Iona			
at Quinnipiac			
SIENA			
at Fairfield			
NIAGARA			
CANISIUS			
IDNA			
at Rider			
at Manhattan			

DUNK SCOREBOARD

Dunks	2022-23	Career
Malik Jefferson	5	56
Dakota Leffew	4	5
Frantisek Barton	2	8
Jaylin Gibson	2	6
Dola Adebayo	1	1
Deandre Thomas	0	3
Jedy Cordilia	0	1



HEAD COACH DAN ENGELSTAD

5th Season at Mount St. Mary's; 10th Season Overall ♦ Career Record: 156-116 ♦ St. Mary's (Md.) (2007)

Dan Engelstad led the Mount back to the NCAA Tournament in his third season at the helm of the program in 2021-22. Named the 22nd head coach in Mount St. Mary's men's basketball program history on May 9, 2018, Engelstad led the Mount to road wins at Wagner and Bryant to secure the Mount's sixth NEC title in 2021. Last year, Engelstad guided the Mountaineers to an NEC semifinal berth and a 14-16 overall record.

Engelstad, a former assistant coach at the Mount under Milan Brown, spent five seasons at the helm of Southern Vermont College (SVC) in Bennington, Vermont, where he led a remarkable turnaround and helped carry the program to new heights. The Bethesda, Maryland native posted a 104-34 (.754) career record at SVC, was named the New England Collegiate Conference (NECC) Coach of the Year three times, and helped guide the program to a pair of NECC Championships, including the school's first-ever title in 2016.

Engelstad took over at Southern Vermont following a 1-24 season, and guided SVC to one of the top turnarounds in the country in 2013-14. The Mountaineers, who finished the campaign at 16-10 overall, opened the season with a victory over nationally-ranked Williams College, and went on to win the Tri-State Tournament and finish fourth in the NECC, as they earned their first playoff berth since 2011.

The following year, Engelstad led the Mountaineers to a historic season as they finished with the best record in program history at 25-4 overall, and went a perfect 16-0 in NECC play. Engelstad earned his first of three NECC Coach of the Year Awards that season after guiding Southern Vermont to a regular season title and an appearance in the conference championship game. Although the Mountaineers lost in the NECC Championship game, they were invited to the Eastern College Athletic Conference (ECAC) Division III New England Tournament as the No. 1 seed, where they defeated Anna Maria and Fitchburg State to capture the school's first-ever ECAC Championship in any sport. In addition to Engelstad earning coach of the year honors, he also saw his players collect the NECC Player of the Year (DeShawn Hamlet) and Rookie of the Year (Daemond Carter) Awards.

In 2015-16, Engelstad's Mountaineers went 24-4 on the year and recorded their second straight undefeated record in conference play at 16-0, earning Engelstad Coach of the Year honors once again. Entering the conference tournament as the top-seed, SVC rolled past Regis College and Becker College to earn its first-ever NECC Championship and second berth to the Division III NCAA Tournament, where the Mountaineers were eventually edged by Tufts. Engelstad became the program's all-time winningest coach during the season with a victory over Elms College on February 18.

During the 2016-17 campaign, SVC received weekly recognition in the NCAA Division III Northeast regional rankings and received votes for the national top-25 poll. Engelstad led the Mountaineers to their third consecutive Tri-State Shootout Tournament Championship during the regular season, and helped SVC reach the NECC Title game for the third straight season as well.

Engelstad guided the Mountaineers to another 20-plus win season in 2017-18 as they earned the No. 1 seed in the NECC Tournament for the fourth consecutive year. In the conference tournament, they topped Lesley College and Becker to capture the second NECC Title in program history, and Engelstad earned Coach of the Year honors for his third time in five seasons. In addition to his own personal honors, his players won two major

Year-by-Year Coaching Record

School	Year	Record	Conf. Record	Conference Finish	Postseason
Southern Vermont	2013-14	16-10 (.615)	10-6 (.625)	T3rd	
Southern Vermont	2014-15	25-4 (.862)	16-0 (1.000)	1st	ECAC Tournament
Southern Vermont	2015-16	24-4 (.857)	16-0 (1.000)	1st	NCAA Tournament (1st Round)
Southern Vermont	2016-17	17-10 (.630)	14-2 (.875)	1st	
Southern Vermont	2017-18	22-6 (.786)	12-2 (.857)	1st	NCAA Tournament (1st Round)
Mount St. Mary's	2018-19	9-22 (.290)	6-12 (.333)	9th	
Mount St. Mary's	2019-20	11-21 (.344)	7-11 (.389)	T7th	
Mount St. Mary's	2020-21	12-11 (.522)	9-7 (.563)	T3rd	NCAA Tournament
Mount St. Mary's	2021-22	14-16 (.467)	9-7 (.563)	5th	
Mount St. Mary's	2022-23	6-11 (.353)	2-4 (.333)		
TOTAL		156-116 (.574)	100-52 (.658)		

Career Highlights: Three-time NECC Coach of the Year (2014-15, 2015-16 and 2017-18). An assistant coach on the Mount's 2008 Northeast Conference Championship team that advanced to the NCAA Tournament...Led Southern Vermont to four consecutive NECC regular season titles...Led Mount to Northeast Conference title and NCAA Tournament bid in 2020-21.

The Engelstad File

Birthdate: October 11, 1984

Hometown: Bethesda, Md.

Age: 38

Alma Mater / Year: St. Mary's (Md.) / 2007

Degree: Bachelor of Arts (Political Science)

High School: Walt Whitman

COLLEGIATE COACHING EXPERIENCE

Mount St. Mary's University, Emmitsburg, Md.

-Head Coach (2018-)

Southern Vermont College, Bennington, Vt.

-Head Coach (2013-18)

Holy Cross University, Worcester, Mass.

-Assistant Coach (2010-13)

Mount St. Mary's University

-Assistant Coach (2007-10)

PLAYING EXPERIENCE

St. Mary's College, St. Mary's City, Md.

-Guard (2003-07)

Walt Whitman High School, Bethesda, Md.

-Guard (1998-2002)



NCAA TOURNAMENT 1995, 1999, 2008, 2014, 2017, 2021

STATISTICAL TRENDS UNDER ENGELSTAD

MOUNT ST. MARY'S IS...

At home	28-28
On the road	24-52
Neutral Site	0-2
Overtime	3-3
Day Games	23-39
Night Games	29-43
Home MAAC	0-3
Away MAAC	2-2
Games decided by 1 point	1-4
Games decided by 2-5 points	14-13
Games decided by 6-9 points	8-24
Games decided by 10 points or more	29-41
When outrebounding opponent	43-21
When outrebounded by opponent	7-57
When rebounds equal	2-4
When leading at the half	36-20
When trailing at the half	15-55
When tied at the half	1-7
When playing teams w/ winning record	15-35
When playing teams w/ losing record	29-31
When playing teams w/ .500 record	6-16
When outshooting opponent	47-14
When outshot by opponent	5-68
When tied in shooting w/ opponent	0-0
When team has 30-39 rebounds	26-48
When team has 40-49 rebounds	22-9
When team has 50+ rebounds	2-1
When team shoots below 40%	8-40
When team shoots 40-49%	35-39
When team shoots 50% or above	9-2
When Mount makes 5-9 3-pointers	32-52
When Mount makes 10+ 3-pointers	9-9
When a Mount player scores 20+	21-21
When a Mount player scores 30+	1-1
When a Mount player scores 40+	0-0
When a Mount player has 10+ rebounds	26-21
When a Mount player has 10+ assists	1-0
When a Mount player at 5+ steals	1-2
SCORING	
When scoring 80+ points	4-0
When scoring 70-79 points	25-12
When scoring 60-69 points	18-33
When scoring below 60 points	5-37
When opponents score under 60 points	27-7
When opponents score 60-69 points	18-28
When opponents score 70-79 points	7-27
When opponents score 80+ points	0-20
STREAKS	
Coming off a win	20-30
Coming off a loss	31-48
Longest winning streak	W6
Longest losing streak	L9
Current Streak	L3
DAYS OF THE WEEK	
Monday	3-3
Tuesday	7-10
Wednesday	2-8
Thursday	12-16
Friday	5-10
Saturday	18-28
Sunday	5-7

awards as Mike Pierre was tabbed the NECC Player of the Year and Daemond Carter earned NECC Defensive Player of the Year honors.

Prior to his time at Southern Vermont, Engelstad served as an assistant coach for three years (2010-13) at Holy Cross, where he was the defensive coordinator and played a vital role in recruiting and scouting. While at Holy Cross, he recruited and assisted in the development of current Toronto Raptor Malcolm Miller.

Engelstad started his career as an assistant coach at Mount St. Mary's from 2007-10 under Brown. He helped guide the Mount to a 2008 Northeast Conference Championship, which was the third title in program history. The Mountaineers went on to record their first-ever NCAA Division I Tournament win with a victory over Coppin State in the opening round.

Outside of the collegiate realm, Engelstad was a head coach in The Basketball Tournament, commonly known as TBT, which is a 5-on-5, winner take all tournament composed of professional players, some of whom have previously played in the NBA, at major Division I colleges, and on professional international teams.

Engelstad was also the director and founder of the Fast Break Basketball Camp in Bethesda, Maryland, and coached the Walt Whitman Varsity Summer League team in 2005 and 2006. In the summer of 2006, Engelstad served as an intern in the Washington Wizards front office, where he worked for President of Basketball Operations, Ernie Grunfeld.

Engelstad is a 2007 graduate of St. Mary's College (Maryland) with a bachelor's degree in political science. He served as a team captain (2004-07) for the Seahawks and graduated as the school's all-time leader with 419 career assists.

Engelstad is married to the former Camille Trainor, and the two have three daughters Laney, Elise and Keira.

ENGELSTAD'S RECORD BY OPPONENT

American	1-3
Bryant	3-5
Cal Poly	1-0
Canisius	1-0
Central Connecticut	5-2
Coppin State	1-1
Fairfield	0-0
Fairleigh Dickinson	2-5
Georgetown	0-1
Gettysburg	1-0
Grand Canyon	0-1
Hofstra	0-1
Howard	2-1
Iona	0-0
Kentucky	0-2
Lamar	0-1
Lehigh	0-1
LIU	5-3
Loyola (Md.)	1-3
Manhattan	0-1
Marist	0-1
Marshall	0-1
Maryland	0-2
McDaniel	1-0
Merrimack	5-1
Minnesota	0-1
Morgan State	2-1
Navy	0-4
NC State	0-1
Niagara	0-1
North Carolina A&T	0-1
Ohio	0-1
Pacific	1-0
Quinnipiac	0-1
Rider	0-1
Robert Morris	2-4
Sacred Heart	3-5
Saint Francis U	4-4
Saint Joseph's	0-1
Saint Peter's	1-0

Siena	0-0
St. Francis Brooklyn	4-5
St. John's	0-1
St. Mary's (Md.)	1-0
Santa Clara	0-1
Texas Southern	0-1
UAB	0-1
Utah Valley	1-0
USC	0-1
Villanova	0-1
VCU	0-1
Wagner	2-6
Washington	0-1
Washington (Md.)	1-0
West Virginia	0-1
Wilson	1-0

ENGELSTAD'S RECORD BY CONFERENCE

Atlantic Coast	0-1
Atlantic 10	0-2
Big 10	0-3
Big 12	0-1
Big East	0-3
Big West	1-0
Colonial	0-1
Conference USA	0-2
Horizon League	1-1
MAC	0-1
MAAC	2-5
MEAC	5-4
Non-Division I	5-0
Northeast	34-39
PAC 12	0-2
Patriot League	2-11
SEC	0-2
Southland	0-1
SWAC	0-1
WAC	1-1
West Coast	1-1

DAKOTA LEFFEW

1

Guard | Jr. | 6-5 | 185
Hampton, Ga.
Jonesboro



2022-23 SEASON HIGHS

Category	Opponent	Date
Pts.....23	at Howard	12-21-22
Reb.....7	at Marist	1-8-23
FG.....8	vs. two opponents	
FGA.....18	at Coppin State	11-11-22
3FG.....4	vs. three opponents	
3FGA.....11	at Coppin State	11-11-22
FT.....3	vs. four opponents	
FTA.....4	at USC	11-18-22
Ast.....5	at Howard	12-21-22
Stl.....4	vs. two opponents	
Blk.....1	vs. four opponents	
Min.....40	at Howard	12-21-22

CAREER HIGHS

Category	Opponent	Date
Pts.....23	at Howard	12-21-22
Reb.....10	St. Francis BK	2-17-22
FG.....8	vs. two opponents	
FGA.....18	at Coppin State	11-11-22
3FG.....4	vs. three opponents	
3FGA.....11	at Coppin State	11-11-22
FT.....7	at Saint Joseph's	11-13-21
FTA.....9	at Saint Joseph's	11-13-21
Ast.....6	vs. two opponents	
Stl.....4	vs. two opponents	
Blk.....2	vs. four opponents	
Min.....40	at Howard	12-21-22

MISCELLANEOUS

Category	2022-23	Career
10+ points.....	14	23
20+ points.....	2	2
5+ rebounds.....	2	11
10+ rebounds.....	0	1
2+ three-pointers.....	13	21
5+ assists.....	1	5
2+ steals.....	4	6
2+ blocks.....	0	4
Double-Doubles.....	0	0
Leading Scorer.....	5	8
Leading Rebounder.....	1	4
Assists Leader.....	3	5

2022-23 SEASON

◆ Scored 12 points in season opener at West Virginia...Tallied career high 17 points at Coppin State...Had 21 points while adding four steals at USC...Hit 4-of-5 from three-point range in that game...Had 16 points, four rebounds and four assists in win at Cal Poly...Recorded career-best 23 points while adding six rebounds, five assists and four steals in 63-62 loss at Howard...Had 19 points, four rebounds and three assists at Niagara...Had 17 points and seven rebounds at Marist...Had 10 points and three assists in loss to Manhattan...Scored game-high 18 points against Quinnipiac.

CAREER NOTES

◆ Averaged 5.7 points, 3.3 rebounds and 1.9 assists in 27 games played last season...Scored career high 15 points in Mount's loss at Saint Joseph's...Had 15 points and six rebounds in win over Merrimack to match his career high in scoring...Had five points and career-high 10 rebounds in first collegiate start against St. Francis Brooklyn.

2022-23 Game-by-Game Statistics

Opponent	Date	MIN	FG-A	3FG-A	FT-A	O-R-D	PF	AST	TO	BLK	STL	PTS
at West Virginia	11-7	34	5-12	2-4	0-0	0-0-0	1	2	3	0	1	12
at Coppin State	11-11	38	5-18	4-11	3-3	0-3-3	2	2	2	1	1	17
McDaniel	11-15	28	4-15	2-10	0-0	0-3-3	1	1	0	1	1	10
at USC	11-18	32	7-13	4-5	3-4	0-2-2	4	3	3	0	4	21
at Cal Poly	11-20	36	5-9	3-7	3-3	0-4-4	2	4	5	0	1	16
at Pacific	11-22	34	5-10	2-6	0-0	0-1-1	2	3	3	1	2	12
at Navy	11-26	28	4-9	1-4	1-2	0-3-3	1	0	4	0	0	10
at Saint Peter's	12-1	23	2-8	2-5	0-0	0-3-3	0	0	0	0	0	6
RIDER	12-3	DNP	Did Not Dress									
AMERICAN	12-6	24	0-3	0-2	0-2	0-1-1	2	1	1	0	1	0
LOYOLA	12-10	DNP	Did Not Dress									
ROBERT MORRIS	12-18	32	5-14	2-6	0-0	0-0-0	3	3	3	0	0	12
at Howard	12-21	40	8-13	4-8	3-3	0-6-6	1	5	2	1	4	23
at Niagara	12-31	35	7-14	3-6	2-2	0-4-4	2	3	3	0	1	19
at Canisius	1-2	38	5-1	3-8	0-0	0-2-2	1	1	1	0	0	13
at Marist	1-8	39	8-17	1-6	0-0	0-7-7	0	3	3	0	1	17
MANHATTAN	1-13	37	3-12	2-7	2-2	0-2-2	4	3	3	1	2	10
QUINNIPIAC	1-15	38	7-14	2-4	2-3	0-3-3	2	1	5	0	1	18
at Siena	1-20											
MARIST	1-22											
FAIRFIELD	1-26											
SAINT PETER'S	1-28											
at Iona	2-3											
at Quinnipiac	2-5											
SIENA	2-10											
at Fairfield	2-12											
NIAGARA	2-17											
CANISIUS	2-19											
IONA	2-24											
at Rider	2-26											
at Manhattan	3-4											

CAREER STATISTICS

LEFFEW, Dakota

				Field Goals		3-Point		F-Throws		Rebounds									Scoring	
SEASON	TEAM	GP-GS	MIN/AVG	FG-FGA	FG%	3FG-3FGA	3FG%	FT-FTA	FT%	OFF	DEF	TOT	AVG	PF-FO	A	TO	BLK	STL	PTS	AVG
2020-21	MSM	11-0	205/18.6	17-38	.447	10-27	.370	5-8	.625	3	18	21	1.9	20-1	9	22	7	3	49	4.5
2021-22	MSM	27-2	612/22.7	58-159	.365	19-69	.275	18-25	.720	11	79	90	3.3	42-2	52	35	10	11	153	5.7
2022-23	MSM	16-16	535/33.5	80-193	.415	37-98	.378	19-24	.792	0	44	44	2.8	28-0	35	41	5	20	216	13.5
TOTAL		54-18	1353/25.0	155-390	.397	66-194	.340	42-57	.737	14	141	155	2.9	90-3	96	98	22	34	418	7.7

DEANDRE THOMAS

2

Guard | Gr. | 6-5 | 195
Inglewood, Calif.
Millwood School



2022-23 SEASON

◆ Finished with six points in season opener at West Virginia...Scored 10 points in the Mount's win at Pacific...Scored all 11 of his points in the second half of the Mount's 73-58 win at Saint Peter's...Had 14 points and seven assists in loss to Rider...Hit 4-of-8 from three-point range in that game...Scored season-high 18 points against American...Had 11 points, four rebounds and four assists vs. Quinnipiac at home.

CAREER NOTES

◆ Appeared in 28 games with 20 starts for the Mountaineers last season...Averaged 6.9 points, 2.4 rebounds and 2.5 assists per game...Shot 40.9 percent (36-of-88) from three-point range...Hit game-tying three-pointer with 1.3 seconds left in 74-70 overtime win at Robert Morris...Also hit the game-clinching free throw with 3.5 seconds left in overtime...Made first start of season against Howard...Hit the game-winning three-pointer at the buzzer to lift the Mount to the 72-70 win against the Bison...Scored 15 points in the victory...Transferred to the Mount from Samford prior to his junior season...

2022-23 HIGHS

Category	Opponent	Date
Pts.....18	American	12-6-22
Reb.....4	at Cal Poly	11-20-22
FG.....7	American	12-6-22
FGA.....14	American	12-6-22
3FG.....4	Rider	12-3-22
3FGA.....8	Rider	12-3-22
FT.....4	at Cal Poly	11-20-22
FTA.....4	vs. three opponents	
Ast.....7	Rider	12-3-22
Stl.....3	American	12-6-22
Blk.....1	American	12-6-22
Min.....38	vs. three opponents	

CAREER HIGHS

Category	Opponent	Date
Pts.....21	Troy	11-23-19
Reb.....7	vs. two opponents	
FG.....7	Troy	11-23-19
FGA.....13	at FDU	2-20-21
3FG.....7	Troy	11-23-19
3FGA.....11	Troy	11-23-19
FT.....7	at Wagner	3-6-21
FTA.....9	at Wagner	3-6-21
Ast.....7	vs. two opponents	
Stl.....4	ETSU	2-22-20
Blk.....1	vs. seven opponents	
Min.....45	at Morehead St.	11-5-19

MISCELLANEOUS

Category	2022-23	Career
10+ points.....	5	22
20+ points.....	0	1
5+ rebounds.....	0	14
10+ rebounds.....	0	0
2+ three-pointers.....	6	30
5+ assists.....	2	5
2+ steals.....	3	12
2+ blocks.....	0	0
Double-Doubles.....	0	0
Leading Scorer.....	1	5
Leading Rebounder.....	0	1
Assists Leader.....	7	17

2022-23 Game-by-Game Statistics

Opponent	Date	MIN	FG-A	3FG-A	FT-A	O-R-D	PF	AST	TO	BLK	STL	PTS
at West Virginia	11-7	26	2-8	2-5	0-0	0-2-2	0	1	3	0	0	6
at Coppin State	11-11	DNP--Did Not Dress										
McDaniel	11-15	20	1-4	1-2	0-0	0-1-1	3	3	0	0	1	3
at USC	11-18	16	2-5	1-3	0-0	0-0-0	5	0	1	0	0	5
at Cal Poly	11-20	25	0-7	0-6	4-4	2-2-4	4	1	1	0	0	4
at Pacific	11-22	32	3-9	2-6	2-2	1-1-2	1	1	1	0	0	10
at Navy	11-26	31	0-5	0-1	0-0	1-1-2	0	4	3	0	2	0
at Saint Peter's	12-1	38	3-8	2-4	3-4	0-1-1	3	5	1	0	0	11
RIDER	12-3	38	5-12	4-8	0-0	1-2-3	3	7	5	0	0	14
AMERICAN	12-6	36	7-14	3-4	1-2	0-1-1	2	3	3	1	3	18
LOYOLA	12-10	31	1-6	1-4	1-2	0-3-3	1	3	4	0	2	4
ROBERT MORRIS	12-18	DNP--Did Not Dress										
at Howard	12-21	DNP--Did Not Dress										
at Niagara	12-31	DNP--Did Not Dress										
at Canisius	1-2	DNP--Did Not Dress										
at Marist	1-8	33	1-7	0-4	3-4	0-0-0	0	2	2	0	0	5
MANHATTAN	1-13	38	2-8	2-5	0-0	0-3-3	2	4	5	0	0	6
QUINNIPIAC	1-15	31	5-12	1-2	0-0	0-4-4	4	4	3	0	0	11
at Siena	1-20											
MARIST	1-22											
FAIRFIELD	1-26											
SAINT PETER'S	1-28											
at Iona	2-3											
at Quinnipiac	2-5											
SIENA	2-10											
at Fairfield	2-12											
NIAGARA	2-17											
CANISIUS	2-19											
IONA	2-24											
at Rider	2-26											
at Manhattan	3-4											

CAREER STATISTICS

THOMAS, Deandre

				Field Goals		3-Point		F-Throws		Rebounds									Scoring	
SEASON	TEAM	GP-GS	MIN/AVG	FG-FGA	FG%	3FG-3FGA	3FG%	FT-FTA	FT%	OFF	DEF	TOT	AVG	PF-FO	A	TO	BLK	STL	PTS	AVG
2018-19	SU	32-1	402/12.6	38-82	.463	23-49	.469	6-8	.750	18	32	50	1.6	43-0	16	13	0	9	105	3.3
2019-20	SU	26-24	742/28.5	59-169	.349	25-90	.278	33-50	.660	19	57	76	2.9	43-0	36	33	2	22	176	6.8
2020-21	MSM	15-0	400/26.7	37-97	.381	27-66	.409	23-32	.719	7	36	43	2.9	22-0	17	16	1	6	124	8.3
2021-22	MSM	28-20	709/25.3	65-171	.380	36-88	.409	26-36	.722	12	54	66	2.4	61-2	69	51	3	13	192	6.9
2022-23	MSM	13-12	395/30.4	32-105	.305	19-54	.352	14-18	.778	5	21	26	2.0	28-1	38	32	1	8	97	7.5
TOTAL FOR MSM		56-32	1504/26.9	134-373	.359	82-208	.394	63-86	.733	24	111	135	2.4	111-3	124	99	5	27	413	7.4
TOTAL		114-57	2648/23.2	231-624	.370	130-347	.375	102-144	.708	61	200	261	2.3	197-3	176	145	7	58	694	6.1

NCAA TOURNAMENT 1995, 1999, 2008, 2014, 2017, 2021

JAYLIN GIBSON

3

Guard | So. | 6-3 | 190
Evanston, Ill.
Legacy of Sports Sciences (Texas)



2022-23 SEASON HIGHS

Category	Opponent	Date
Pts.....9	Loyola	12-10-22
Reb.....5	Loyola	12-10-22
FG.....3	vs. two opponents	
FGA.....7	at USC	11-18-22
3FG.....2	Manhattan	1-13-23
3FGA.....4	Rider	12-3-22
FT.....4	Rider	12-3-22
FTA.....4	Rider	12-3-22
Ast.....3	vs. two opponents	
Stl.....5	Robert Morris	12-18-22
Blk.....1	Manhattan	1-13-23
Min.....24	Loyola	12-10-22

CAREER HIGHS

Category	Opponent	Date
Pts.....14	Washington (Md.)	11-11-21
Reb.....7	Sacred Heart	1-21-22
FG.....5	at Saint Francis U	2-12-22
FGA.....9	at Saint Francis U	2-12-22
3FG.....3	vs. two opponents	
3FGA.....5	vs. two opponents	
FT.....4	vs. two opponents	
FTA.....5	at Saint Francis U	2-12-22
Ast.....3	vs. two opponents	
Stl.....5	Robert Morris	12-18-22
Blk.....1	vs. five opponents	
Min.....24	Loyola	12-10-22

MISCELLANEOUS

Category	2022-23	Career
10+ points.....	0	3
20+ points.....	0	0
5+ rebounds.....	1	7
10+ rebounds.....	0	0
2+ three-pointers.....	1	4
5+ assists.....	0	0
2+ steals.....	5	9
2+ blocks.....	0	0
Double-Doubles.....	0	0
Leading Scorer.....	0	0
Leading Rebounder.....	0	1
Assists Leader.....	0	1

2022-23 SEASON

♦ Had four points in 13 minutes in season opener at West Virginia... Had back-to-back games with six points against USC and Cal Poly... Scored seven points, hitting 4-of-4 FT's, in home loss to Rider... Tallied nine points and five boards in win over Loyola... Collected career-high five steals against Robert Morris... Scored eight points in loss to Manhattan.

CAREER NOTES

♦ Averaged 3.6 points and 2.2 rebounds in 29 games played his freshman campaign... Hit double figures for first time in career with 14 points while adding six rebounds in win over Washington (Md.)... Scored 13 points in 15 minutes of action in win over Morgan State... That performance earned him Northeast Conference Rookie of the Week honors... His first half dunk against St. Francis Brooklyn was the top play on ESPN SportsCenter that night.

2022-23 Game-by-Game Statistics

Opponent	Date	MIN	FG-A	3FG-A	FT-A	O-R-D	PF	AST	TO	BLK	STL	PTS
at West Virginia	11-7	13	1-4	1-2	1-2	1-0-1	3	1	2	0	0	4
at Coppin State	11-11	6	0-1	0-1	0-0	0-1-1	1	1	0	0	0	0
McDaniel	11-15	6	0-1	0-1	0-0	0-0-0	2	1	1	0	0	0
at USC	11-18	14	2-7	1-5	1-1	0-1-1	4	0	1	0	1	6
at Cal Poly	11-20	16	2-2	1-1	1-2	0-2-2	2	2	0	0	0	6
at Pacific	11-22	19	1-4	0-2	0-0	0-2-2	3	1	1	0	0	2
at Navy	11-26	11	1-2	0-0	1-2	0-0-0	2	0	0	0	0	3
at Saint Peter's	12-1	15	1-4	1-2	1-2	0-2-2	4	0	1	0	2	4
RIDER	12-3	21	1-4	1-4	4-4	0-2-2	2	0	2	0	1	7
AMERICAN	12-6	16	0-3	0-3	2-2	0-3-3	2	1	3	0	0	2
LOYOLA	12-10	24	3-5	1-2	2-2	1-4-5	0	2	3	0	2	9
ROBERT MORRIS	12-18	20	1-5	0-2	0-0	1-2-3	3	3	1	0	5	2
at Howard	12-21	8	0-3	0-1	0-0	1-2-3	1	0	4	0	0	0
at Niagara	12-31	11	0-1	0-1	1-2	0-1-1	2	1	0	0	0	1
at Canisius	1-2	19	1-6	1-3	2-2	0-3-3	4	2	1	0	3	5
at Marist	1-8	8	0-0	0-0	0-0	0-0-0	1	0	1	0	0	0
MANHATTAN	1-13	15	3-5	2-3	0-0	0-3-3	1	1	1	1	2	8
QUINNIPIAC	1-15	12	1-5	0-2	0-0	0-1-1	2	3	2	0	0	2
at Siena	1-20											
MARIST	1-22											
FAIRFIELD	1-26											
SAINT PETER'S	1-28											
at Iona	2-3											
at Quinnipiac	2-5											
SIENA	2-10											
at Fairfield	2-12											
NIAGARA	2-17											
CANISIUS	2-19											
IONA	2-24											
at Rider	2-26											
at Manhattan	3-4											

CAREER STATISTICS

GIBSON, Jaylin

				Field Goals		3-Point		F-Throws		Rebounds									Scoring	
SEASON	TEAM	GP-GS	MIN/AVG	FG-FGA	FG%	3FG-3FGA	3FG%	FT-FTA	FT%	OFF	DEF	TOT	AVG	PF-FO	A	TO	BLK	STL	PTS	AVG
2021-22	MSM	29-0	344/11.9	36-82	.439	16-46	.348	15-24	.625	10	53	63	2.2	41-1	15	20	4	19	103	3.6
2022-23	MSM	18-0	252/14.0	18-62	.290	9-35	.257	16-21	.762	4	29	33	1.8	39-0	19	24	1	16	61	3.4
TOTAL		47-0	597/12.7	54-144	.375	25-81	.309	31-45	.689	14	82	96	2.0	80-1	34	44	5	35	164	3.5



Forward | Fr.-R | 6-8 | 190
Ocala, Fla.
Canterbury School



2022-23 SEASON HIGHS		
Category	Opponent	Date
Pts.....7	at Navy	11-26-22
Reb.....3	McDaniel	11-15-22
FG.....4	Quinnipiac	1-15-23
FGA.....4	Quinnipiac	1-15-23
3FG.....1	vs. two opponents	
3FGA.....1	vs. two opponents	
FT.....5	at Navy	11-26-22
FTA.....6	at Navy	11-26-22
Ast.....		
Stl.....		
Blk.....2	Quinnipiac	1-15-23
Min.....13	McDaniel	11-15-22

CAREER HIGHS		
Category	Opponent	Date
Pts.....7	at Navy	11-26-22
Reb.....3	McDaniel	11-15-22
FG.....4	Quinnipiac	1-15-23
FGA.....4	Quinnipiac	1-15-23
3FG.....1	vs. two opponents	
3FGA.....1	vs. two opponents	
FT.....5	at Navy	11-26-22
FTA.....6	at Navy	11-26-22
Ast.....		
Stl.....		
Blk.....2	Quinnipiac	1-15-23
Min.....13	McDaniel	11-15-22

MISCELLANEOUS		
Category	2022-23	Career
10+ points.....	0	0
20+ points.....	0	0
5+ rebounds.....	0	0
10+ rebounds.....	0	0
2+ three-pointers.....	0	0
5+ assists.....	0	0
2+ steals.....	0	0
2+ blocks.....	1	1
Double-Doubles.....	0	0
Leading Scorer.....	0	0
Leading Rebounder.....	0	0
Assists Leader.....	0	0

2022-23 SEASON

◆Made collegiate debut at West Virginia, going 0-for-1 from the field in one minute of action...Scored career-high seven points at Navy... Hit 5-of-6 at the foul line in that game.

CAREER NOTES

◆Sat out the 2021-22 season as a redshirt... Adebayo averaged 14.1 points, 9.6 rebounds and 3.1 blocks while shooting 55 percent from the field and 40 percent from three-point range as a senior at the Canterbury School.

2022-23 Game-by-Game Statistics

Opponent	Date	MIN	FG-A	3FG-A	FT-A	O-R-D	PF	AST	TO	BLK	STL	PTS
at West Virginia	11-7	1	0-1	0-0	0-0	0-0-0	0	0	0	0	0	0
at Coppin State	11-11	DNP--Did Not Dress										
McDaniel	11-15	13	0-1	0-0	1-2	1-2-3	1	0	3	1	0	1
at USC	11-18	DNP--Coaches Decision										
at Cal Poly	11-20	2	0-0	0-0	0-0	0-1-1	0	0	0	0	0	0
at Pacific	11-22	2	0-1	0-1	0-0	0-1-1	0	0	0	0	0	0
at Navy	11-26	12	1-2	0-0	5-6	2-0-2	1	0	0	0	0	7
at Saint Peter's	12-1	DNP--Coaches Decision										
RIDER	12-3	DNP--Coaches Decision										
AMERICAN	12-6	1	0-0	0-0	0-0	0-0-0	0	0	0	0	0	0
LOYOLA	12-10	2	0-0	0-0	0-0	0-0-0	0	0	1	0	0	0
ROBERT MORRIS	12-18	DNP--Coaches Decision										
at Howard	12-21	2	0-0	0-0	0-0	0-1-1	0	0	0	0	0	0
at Niagara	12-31	1	0-0	0-0	0-0	0-0-0	0	0	0	0	0	0
at Canisius	1-2	DNP--Coaches Decision										
at Marist	1-8	5	1-1	0-0	0-0	0-0-0	1	0	1	1	0	2
MANHATTAN	1-13	1	0-0	0-0	0-2	0-0-0	0	0	0	0	0	0
QUINNIPAC	1-15	9	1-4	0-1	0-0	1-3-4	3	0	0	2	0	2
at Siena	1-20											
MARIST	1-22											
FAIRFIELD	1-26											
SAINT PETER'S	1-28											
at Iona	2-3											
at Quinnipiac	2-5											
SIENA	2-10											
at Fairfield	2-12											
NIAGARA	2-17											
CANISIUS	2-19											
IONA	2-24											
at Rider	2-26											
at Manhattan	3-4											

CAREER STATISTICS

ADEBAYO, Dola

				Field Goals		3-Point		F-Throws		Rebounds									Scoring	
SEASON	TEAM	GP-GS	MIN/AVG	FG-FGA	FG%	3FG-3FGA	3FG%	FT-FTA	FT%	OFF	DEF	TOT	AVG	PF-FO	A	TO	BLK	STL	PTS	AVG
2022-23	MSM	12-0	52/4.4	3-10	.300	0-2	.000	6-10	.600	4	8	12	1.0	6-0	0	5	4	0	12	1.0
TOTAL		12-0	52/4.4	3-10	.300	0-2	.000	6-10	.600	4	8	12	1.0	6-0	0	5	4	0	12	1.0

JALEN BENJAMIN 5

Guard | Sr. | 5-10 | 160
Raleigh, N.C.
Meadowcreek (Ga.)



2022-23 SEASON HIGHS

Category	Opponent	Date
Pts.....28	at Saint Peter's	12-1-22
Reb.....7	McDaniel	11-15-22
FG.....10	at Saint Peter's	12-1-22
FGA.....21	vs. two opponents	
3FG.....5	at Saint Peter's	12-1-22
3FGA.....8	at Coppin State	11-11-22
FT.....9	at USC	11-18-22
FTA.....10	vs. two opponents	
Ast.....8	McDaniel	11-15-22
Stl.....3	McDaniel	11-15-22
Blk.....		
Min.....39	Rider	12-3-22

CAREER HIGHS

Category	Opponent	Date
Pts.....29	Southern Miss.	1-23-20
Reb.....7	Alabama A&M	11-11-19
FG.....10	at Saint Peter's	12-1-22
FGA.....21	at Coppin State	11-11-22
3FG.....6	vs. three opponents	
3FGA.....13	Southern Miss.	1-8-21
FT.....10	vs. Duquesne	12-22-19
FTA.....11	vs. Duquesne	12-22-19
Ast.....8	vs. four opponents	
Stl.....3	vs. two opponents	
Blk.....1	vs. five opponents	
Min.....39	Rider	12-3-22

MISCELLANEOUS

Category	2022-23	Career
10+ points.....	11	63
20+ points.....	2	11
5+ rebounds.....	4	9
10+ rebounds.....	0	0
2+ three-pointers.....	8	58
5+ assists.....	6	18
2+ steals.....	2	18
2+ blocks.....	0	0
Double-Doubles.....	0	0
Leading Scorer.....	9	23
Leading Rebounder.....	1	1
Assists Leader.....	9	27

2022-23 SEASON

◆ Scored 15 of his game-high 18 points in the second half in the season opener at West Virginia...Tallied team-high 23 points while adding six assists at Coppin State...Finished with 18 points, eight assists and seven rebounds in win over McDaniel...Had 17 points and seven assists at USC...Led the Mount with 18 points and six assists in win at Cal Poly...Had 19 points and six assists in victory at Pacific...Poured in 28 points in the Mount's win at Saint Peter's...Hit 5-of-6 from three-point range in the win...Had 18 points against Rider...Recorded 19 points, six assists and five rebounds in road win at Canisius.

CAREER NOTES

◆ Named Second Team All-Northeast Conference last season after averaging team-high 13.3 points and 4.0 assists...Shot 37.7 percent (52-for-138) from three-point range...Scored in double figures 20 times during the season and tallied 20 or more points four times...Notched 20 points and seven assists while hitting 6-of-9 from three-point range in 117-62 win over Washington (Md.)...Scored season-high 23 points on 9-of-10 shooting at Ohio...Was 5-for-6 from three-point range in that game...Scored team-high 21 points while adding five assists and four rebounds in win over Howard...Had 16 points in NEC Quarterfinal win over St. Francis Brooklyn...Scored 1,000th career point on three-pointer with 7:09 remaining in the win over the Terriers...Transferred to the Mount from UAB...Averaged 10.6 points in 60 career games at UAB with 29 starts...Scored career-high 29 points against Southern Miss on Jan. 23, 2020.

2022-23 Game-by-Game Statistics

Opponent	Date	MIN	FG-A	3FG-A	FT-A	O-R-D	PF	AST	TO	BLK	STL	PTS
at West Virginia	11-7	33	4-13	3-6	7-10	1-1-2	4	3	1	0	2	18
at Coppin State	11-11	37	8-21	2-8	5-7	0-2-2	2	6	5	0	1	23
McDaniel	11-15	27	8-14	2-6	0-1	0-7-7	2	8	2	0	3	18
at USC	11-18	31	3-20	2-7	9-10	1-2-3	3	7	2	0	0	17
at Cal Poly	11-20	34	4-7	3-4	7-8	1-3-4	3	6	7	0	0	18
at Pacific	11-22	32	8-21	2-5	1-2	1-3-4	1	6	1	0	0	19
at Navy	11-26	30	6-13	0-3	0-0	1-3-4	2	3	4	0	0	12
at Saint Peter's	12-1	32	10-17	5-6	3-3	2-3-5	3	3	0	0	0	28
RIDER	12-3	39	7-14	3-5	1-1	0-5-5	2	0	4	0	1	18
AMERICAN	12-6	9	0-1	0-0	0-0	0-0-0	1	2	0	0	1	0
LOYOLA	12-10	DNP--Did Not Dress										
ROBERT MORRIS	12-18	26	2-12	0-3	2-2	0-3-3	3	4	3	0	0	6
at Howard	12-21	25	1-10	1-2	0-0	1-0-1	1	4	2	0	1	3
at Niagara	12-31	33	4-9	0-3	3-3	1-2-3	2	3	3	0	0	11
at Canisius	1-2	35	6-12	2-5	5-6	2-3-5	1	6	5	0	0	19
at Marist	1-8	22	5-10	3-6	2-2	0-3-3	4	1	4	1	2	15
MANHATTAN	1-13	8	1-2	1-2	0-0	-0-0	0	0	0	0	1	3
QUINNIPIAC	1-15	DNP--Did Not Dress										
at Siena	1-20											
MARIST	1-22											
FAIRFIELD	1-26											
SAINT PETER'S	1-28											
at Iona	2-3											
at Quinnipiac	2-5											
SIENA	2-10											
at Fairfield	2-12											
NIAGARA	2-17											
CANISIUS	2-19											
IONA	2-24											
at Rider	2-26											
at Manhattan	3-4											

CAREER STATISTICS

BENJAMIN, Jalen

SEASON	TEAM	GP-GS	MIN/AVG	Field Goals		3-Point		F-Throws		Rebounds				Scoring			
				FG-FGA	FG%	3FG-3FGA	3FG%	FT-FTA	FT%	OFF	DEF	TOT	AVG	PF-FO	A	TO	BLK STL
2019-20	UAB	31-26	860/27.8	113-289	.391	53-165	.321	90-109	.826	14	72	86	2.8	48-0	48	89	4 22
2020-21	UAB	29-3	607/20.9	87-246	.354	54-164	.329	40-51	.784	5	31	36	1.2	33-0	45	35	0 22
2021-22	MSM	29-28	885/30.5	127-322	.394	52-138	.377	79-95	.832	8	65	73	2.5	41-0	117	71	3 23
2022-23	MSM	16-16	454/28.4	77-196	.393	29-71	.408	45-55	.818	11	40	51	3.2	34-0	62	44	1 12
TOTAL FOR MSM		45-44	1339/29.8	204-518	.394	81-209	.388	124-150	.827	19	105	124	2.8	75-0	179	115	4 35
TOTAL		105-73	2807/26.7	404-1053	.384	188-538	.349	254-310	.819	38	208	246	2.3	156-0	272	239	8 79

CAM CROCKETT 10

Forward | Fr. | 6-6 | 175
Houston, Texas
William B. Travis



2022-23 SEASON HIGHS		
Category	Opponent	Date
Pts.....		
Reb.....		
FG.....		
FGA.....		
3FG.....		
3FGA.....		
FT.....		
FTA.....		
Ast.....		
Stl.....		
Blk.....		
Min.....		

CAREER HIGHS		
Category	Opponent	Date
Pts.....		
Reb.....		
FG.....		
FGA.....		
3FG.....		
3FGA.....		
FT.....		
FTA.....		
Ast.....		
Stl.....		
Blk.....		
Min.....		

MISCELLANEOUS		
Category	2022-23	Career
10+ points.....	0	0
20+ points.....	0	0
5+ rebounds.....	0	0
10+ rebounds.....	0	0
2+ three-pointers.....	0	0
5+ assists.....	0	0
2+ steals.....	0	0
2+ blocks.....	0	0
Double-Doubles.....	0	0
Leading Scorer.....	0	0
Leading Rebounder.....	0	0
Assists Leader.....	0	0

2022-23 SEASON

♦Tdfafdsfda

CAREER NOTES

♦ Averaged 4.5 points and 1.9 rebounds in 11 games played last season...Suffered season-ending injury at Central Connecticut on January 22...Scored career-high 14 points at VCU...Had three double-figure scoring games as a freshman.

2022-23 Game-by-Game Statistics

Opponent	Date	MIN	FG-A	3FG-A	FT-A	O-R-D	PF	AST	TO	BLK	STL	PTS
at West Virginia	11-7	DNP	Coaches Decision									
at Coppin State	11-11	DNP	Did Not Dress									
McDaniel	11-15	DNP	Did Not Dress									
at USC	11-18	DNP	Coaches Decision									
at Cal Poly	11-20	DNP	Coaches Decision									
at Pacific	11-22	DNP	Coaches Decision									
at Navy	11-26	DNP	Coaches Decision									
at Saint Peter's	12-1	DNP	Coaches Decision									
RIDER	12-3	DNP	Coaches Decision									
AMERICAN	12-6	DNP	Did Not Dress									
LOYOLA	12-10	DNP	Coaches Decision									
ROBERT MORRIS	12-18	DNP	Coaches Decision									
at Howard	12-21	DNP	Coaches Decision									
at Niagara	12-31	DNP	Coaches Decision									
at Canisius	1-2	DNP	Coaches Decision									
at Marist	1-8	DNP	Coaches Decision									
MANHATTAN	1-13	DNP	Coaches Decision									
QUINNIPIAC	1-15	DNP	Coaches Decision									
at Siena	1-20											
MARIST	1-22											
FAIRFIELD	1-26											
SAINT PETER'S	1-28											
at Iona	2-3											
at Quinnipiac	2-5											
SIENA	2-10											
at Fairfield	2-12											
NIAGARA	2-17											
CANISIUS	2-19											
IONA	2-24											
at Rider	2-26											
at Manhattan	3-4											

CAREER STATISTICS

Year	GP-GS	Min/Avg	Total		3-Point		Rebounds		PF-FO	Ast	TO	Blk	Stl	Pts/Avg
			FG-FGA	Pct	FG-FGA	Pct	FT-FTA	Pct						
2022-23														
TOTAL														



Forward | Sr. | 6-6 | 210
Clarks Summit, Pa.
Abington Heights



2022-23 SEASON HIGHS		
Category	Opponent	Date
Pts.....18	Manhattan	1-13-23
Reb.....11	at Coppin State	11-11-22
FG.....8	Manhattan	1-13-23
FGA.....16	Manhattan	1-13-23
3FG.....2	vs. two opponents	
3FGA.....4	vs. three opponents	
FT.....4	vs. two opponents	
FTA.....5	at Cal Poly	11-20-22
Ast.....3	vs. three opponents	
Stl.....3	vs. three opponents	
Blk.....3	at Coppin State	11-11-22
Min.....38	vs. two opponents	

CAREER HIGHS		
Category	Opponent	Date
Pts.....25	at Hartford	1-19-20
Reb.....13	UMBC	1-8-20
FG.....9	at Loyola (Md.)	12-1-19
FGA.....19	at Loyola (Md.)	12-1-19
3FG.....6	vs. two opponents	
3FGA.....12	at Loyola (Md.)	12-1-19
FT.....5	at UMBC	2-26-20
FTA.....6	vs. three opponents	
Ast.....8	at Marist	12-6-20
Stl.....5	UMass Lowell	2-20-22
Blk.....4	vs. two opponents	
Min.....45	Boston Univ.	12-7-19

MISCELLANEOUS		
Category	2022-23	Career
10+ points.....	4	33
20+ points.....	0	3
5+ rebounds.....	14	63
10+ rebounds.....	2	12
2+ three-pointers.....	2	22
5+ assists.....	0	6
2+ steals.....	6	20
2+ blocks.....	3	12
Double-Doubles.....	1	6
Leading Scorer.....	1	1
Leading Rebounder.....	7	7
Assists Leader.....	1	1

2022-23 SEASON

◆ Scored four points with three rebounds and three steals in 28 minutes in Mount debut at West Virginia...Recorded double-double at Coppin State with 13 points and 11 rebounds while adding three steals and three blocks...Scored 11 points in win at Cal Poly...Scored 16 points while adding five rebounds, three assists and three steals in win at Canisius...Scored season high 18 points while adding six rebounds and three assists in loss to Manhattan...Grabbed 10 rebounds at home against Quinnipiac.

CAREER NOTES

◆ Transferred to the Mount this season from Binghamton...Last year, averaged 4.5 points and 3.6 rebounds with 10 starts in 28 games played for the Bearcats...Scored season-high 17 points (6-for-7 FG) in home win over Maine on Feb. 5...Pulled down season-high 11 rebounds in comeback win over Hartford on Jan. 24...Named America East Rookie of the Year after outstanding season, averaging 11.6 points and 7.4 rebounds per game.

2022-23 Game-by-Game Statistics

Opponent	Date	MIN	FG-A	3FG-A	FT-A	O-R-D	PF	AST	TO	BLK	STL	PTS
at West Virginia	11-7	28	1-2	1-2	1-2	1-2-3	1	2	1	1	3	4
at Coppin State	11-11	37	6-12	0-4	1-1	4-7-11	2	1	1	3	3	13
McDaniel	11-15	27	2-5	0-1	0-0	5-3-8	2	1	2	2	2	4
at USC	11-18	35	0-5	0-2	0-0	2-6-8	3	2	2	0	1	0
at Cal Poly	11-20	33	3-7	1-3	4-5	0-4-4	3	1	0	1	0	11
at Pacific	11-22	23	2-4	0-1	0-0	2-1-3	4	0	2	1	0	4
at Navy	11-26	27	4-6	1-2	0-0	2-4-6	1	1	1	2	1	9
at Saint Peter's	12-1	37	1-7	0-3	4-6	2-5-7	2	0	2	0	0	6
RIDER	12-3	34	1-1	0-0	0-0	2-5-7	0	2	2	0	0	2
AMERICAN	12-6	31	1-6	0-4	2-2	1-1-2	1	3	1	0	0	4
LOYOLA	12-10	32	3-9	0-1	0-0	6-2-8	2	2	0	0	1	6
ROBERT MORRIS	12-18	35	4-6	0-2	0-0	1-5-6	2	2	0	0	1	8
at Howard	12-21	34	4-8	0-3	0-0	3-3-6	2	1	1	0	1	8
at Niagara	12-31	38	3-7	0-2	2-2	1-4-5	2	1	3	0	0	8
at Canisius	1-2	36	7-13	2-4	0-0	3-2-5	0	3	2	0	3	16
at Marist	1-8	34	3-8	1-4	0-0	3-3-6	4	0	3	0	2	7
MANHATTAN	1-13	38	8-16	2-4	0-0	4-2-6	3	3	1	0	1	18
QUINNIPIAC	1-15	37	0-8	0-3	0-0	4-6-10	2	0	0	0	2	0
at Siena	1-20											
MARIST	1-22											
FAIRFIELD	1-26											
SAINT PETER'S	1-28											
at Iona	2-3											
at Quinnipiac	2-5											
SIENA	2-10											
at Fairfield	2-12											
NIAGARA	2-17											
CANISIUS	2-19											
IONA	2-24											
at Rider	2-26											
at Manhattan	3-4											

CAREER STATISTICS

TINSLEY, George

				Field Goals		3-Point		F-Throws		Rebounds				Scoring						
SEASON	TEAM	GP-GS	MIN/AVG	FG-FGA	FG%	3FG-3FGA	3FG%	FT-FTA	FT%	OFF	DEF	TOT	AVG	PF-FO	A	TO	BLK	STL	PTS	AVG
2019-20	Bingha	28-28	1075/38.4	116-285	.407	54-166	.325	40-56	.714	66	141	207	7.4	65-1	50	48	31	30	326	11.6
2020-21	Bingha	18-18	589/32.7	61-150	.407	15-57	.263	16-29	.552	39	79	118	6.6	40-2	41	28	7	13	153	8.5
2021-22	Bingha	28-10	488/17.4	49-105	.467	13-43	.302	16-24	.667	39	61	100	3.6	13-0	26	19	4	13	127	4.5
2022-23	MSM	18-18	597/33.2	53-130	.408	8-45	.178	14-18	.778	46	65	111	6.2	36-0	25	24	10	21	128	7.1
TOTAL FOR MSM		18-18	597/33.2	53-130	.408	8-45	.178	14-18	.778	46	65	111	6.2	36-0	25	24	10	21	128	7.1
TOTAL		92-74	2749/29.9	279-670	.416	90-311	.289	86-127	.677	190	346	536	5.8	154-3	142	119	52	77	734	8.0

NCAA TOURNAMENT 1995, 1999, 2008, 2014, 2017, 2021

JEDY CORDILIA 12

Forward | So. | 6-9 | 210
Tilburg, Netherlands
West Nottingham Academy (Md.)



2022-23 SEASON HIGHS

Category	Opponent	Date
Pts.....12	Loyola	12-10-22
Reb.....11	Quinnipiac	1-15-23
FG.....4	vs. two opponents	
FGA.....7	Loyola	12-10-22
3FG.....1	Rider	12-3-22
3FGA.....1	vs. two opponents	
FT.....4	Loyola	12-10-22
FTA.....4	vs. two opponents	
Ast.....2	at Pacific	11-22-22
Stl.....1	American	12-6-22
Blk.....1	vs. four opponents	
Min.....23	Quinnipiac	1-15-23

CAREER HIGHS

Category	Opponent	Date
Pts.....12	Loyola	12-10-22
Reb.....11	Quinnipiac	1-15-23
FG.....4	vs. two opponents	
FGA.....7	Loyola	12-10-22
3FG.....1	Rider	12-3-22
3FGA.....1	vs. two opponents	
FT.....4	Loyola	12-10-22
FTA.....4	vs. two opponents	
Ast.....2	at Pacific	11-22-22
Stl.....1	vs. three opponents	
Blk.....1	vs. five opponents	
Min.....23	Quinnipiac	1-15-23

MISCELLANEOUS

Category	2022-23	Career
10+ points.....	2	2
20+ points.....	0	0
5+ rebounds.....	4	6
10+ rebounds.....	1	1
2+ three-pointers.....	0	0
5+ assists.....	0	0
2+ steals.....	0	0
2+ blocks.....	0	0
Double-Doubles.....	1	1
Leading Scorer.....	1	1
Leading Rebounder.....	3	4
Assists Leader.....	0	0

2022-23 SEASON

♦ Had two points in eight minutes in season opener at West Virginia...Scored four points at USC...Had four points and three boards in 11 minutes in victory at Cal Poly...Had six points on 3-of-3 shooting at Navy...Scored seven points at home vs. Rider...Recorded eight points on 3-of-6 shooting against American...Hit 4-of-7 from the field to finish with career-best 12 points and six rebounds in win over Loyola...Grabbed career high seven rebounds at Marist...Had six points and six boards vs. Manhattan...Recorded first career double-double with 11 points and 11 rebounds in first start of the season at home against Quinnipiac.

CAREER NOTES

♦ Appeared in 24 games for the Mount as a freshman...Shot 14-of-23 (.609) from the field for the season...Scored season-high six points against LIU...Made first collegiate start at CCSU...Had two rebounds in nine minutes of action in that game.

2022-23 Game-by-Game Statistics

Opponent	Date	MIN	FG-A	3FG-A	FT-A	O-R-D	PF	AST	TO	BLK	STL	PTS
at West Virginia	11-7	8	1-2	0-0	0-0	0-1-1	4	0	0	0	0	2
at Coppin State	11-11	5	0-0	0-0	0-0	0-0-0	0	0	0	0	0	0
McDaniel	11-15	DNP—Did Not Dress										
at USC	11-18	5	1-1	0-0	2-2	0-0-0	1	0	0	0	0	4
at Cal Poly	11-20	11	2-5	0-0	0-0	2-1-3	2	0	0	0	0	4
at Pacific	11-22	5	0-0	0-0	2-2	1-1-2	1	2	2	0	0	2
at Navy	11-26	15	3-3	0-0	0-0	0-2-2	0	0	0	0	0	6
at Saint Peter's	12-1	4	0-0	0-0	0-0	0-0-0	0	0	0	0	0	0
RIDER	12-3	13	2-2	1-1	2-2	1-2-3	1	0	0	0	0	7
AMERICAN	12-6	15	3-6	0-0	2-2	1-2-3	1	0	0	1	1	8
LOYOLA	12-10	21	4-7	0-0	4-4	1-5-6	2	0	1	1	0	12
ROBERT MORRIS	12-18	8	0-2	0-0	0-0	1-0-1	0	0	0	0	0	0
at Howard	12-21	13	3-3	0-0	0-0	1-2-3	3	1	2	0	0	6
at Niagara	12-31	7	1-2	0-0	0-0	0-2-2	1	0	0	1	0	2
at Canisius	1-2	2	0-0	0-0	0-0	0-0-0	1	0	0	0	0	0
at Marist	1-8	20	1-2	0-0	0-0	2-5-7	2	1	1	0	0	2
MANHATTAN	1-13	14	2-4	0-0	2-2	4-2-6	1	0	2	0	0	6
QUINNIPIAC	1-15	23	4-6	0-1	3-4	5-6-11	5	1	5	1	0	11
at Siena	1-20											
MARIST	1-22											
FAIRFIELD	1-26											
SAINT PETER'S	1-28											
at Iona	2-3											
at Quinnipiac	2-5											
SIENA	2-10											
at Fairfield	2-12											
NIAGARA	2-17											
CANISIUS	2-19											
IONA	2-24											
at Rider	2-26											
at Manhattan	3-4											

CAREER STATISTICS

CORDILIA, Jedy

				Field Goals		3-Point		F-Throws		Rebounds										Scoring	
SEASON	TEAM	GP-GS	MIN/AVG	FG-FGA	FG%	3FG-3FGA	3FG%	FT-FTA	FT%	OFF	DEF	TOT	AVG	PF-FO	A	TO	BLK	STL	PTS	AVG	
2021-22	MSM	24-1	107/4.5	14-23	.609	0-0	.000	5-9	.556	14	21	35	1.5	15-0	3	11	1	2	33	1.4	
2022-23	MSM	17-1	188/11.1	27-45	.600	1-2	.500	17-18	.944	19	31	50	2.9	25-1	5	13	4	1	72	4.2	
TOTAL		41-2	295/7.2	41-68	.603	1-2	.500	22-27	.815	33	52	85	2.1	40-1	8	24	5	3	105	2.6	

JUSTIN GIELEN 13

Guard | Gr. | 6-0 | 188
Edgewater, Md.
DeMatha



2022-23 SEASON HIGHS

Category	Opponent	Date
Pts.....6	at Howard	12-21-22
Reb.....3	at Navy	11-26-22
FG.....2	at Howard	12-21-22
FGA.....4	at Howard	12-21-22
3FG.....2	at Howard	12-21-22
3FGA.....3	at Howard	12-21-22
FT.....		
FTA.....		
Ast.....1	vs. two opponents	
Stl.....1	vs. two opponents	
Blk.....		
Min.....16	at Howard	12-21-22

CAREER HIGHS

Category	Opponent	Date
Pts.....6	at Howard	12-21-22
Reb.....3	at Navy	11-26-22
FG.....2	at Howard	12-21-22
FGA.....4	at Howard	12-21-22
3FG.....2	at Howard	12-21-22
3FGA.....3	at Howard	12-21-22
FT.....		
FTA.....		
Ast.....1	vs. two opponents	
Stl.....1	vs. two opponents	
Blk.....		
Min.....16	at Howard	12-21-22

MISCELLANEOUS

Category	2022-23	Career
10+ points.....	0	0
20+ points.....	0	0
5+ rebounds.....	0	0
10+ rebounds.....	0	0
2+ three-pointers.....	1	1
5+ assists.....	0	0
2+ steals.....	0	0
2+ blocks.....	0	0
Double-Doubles.....	0	0
Leading Scorer.....	0	0
Leading Rebounder.....	0	0
Assists Leader.....	0	0

2022-23 SEASON

♦ Made Mount debut against McDaniel, scoring two points in two minutes of action...Had three rebounds in 12 minutes of action at Navy....Had six points and two rebounds in 16 minutes at Howard.

CAREER NOTES

♦ Gielen comes to the Mount after a four-year soccer career at the University of Maryland...Started 27 of 66 career games at Maryland in men's soccer, tallying nine goals, five assists and 23 points...He scored the winning goal in Maryland's NCAA First Round win over Iona in 2019...Played in 18 games with two starts in Maryland's NCAA Championship season in 2018...Was a two-sport standout at DeMatha, excelling in soccer and basketball..Was included in Sports Illustrated's Faces in the Crowd in November of 2014.

2022-23 Game-by-Game Statistics

Opponent	Date	MIN	FG-A	3FG-A	FT-A	O-R-D	PF	AST	TO	BLK	STL	PTS
at West Virginia	11-7	DNP—Coaches Decision										
at Coppin State	11-11	DNP—Coaches Decision										
McDaniel	11-15	2	1-1	0-0	0-0	0-0-0	0	0	0	0	1	2
at USC	11-18	DNP—Coaches Decision										
at Cal Poly	11-20	DNP—Coaches Decision										
at Pacific	11-22	DNP—Coaches Decision										
at Navy	11-26	12	0-0	0-0	0-0	0-3-3	1	1	0	0	0	0
at Saint Peter's	12-1	DNP—Coaches Decision										
RIDER	12-3	DNP—Coaches Decision										
AMERICAN	12-6	1	0-1	0-1	0-0	0-0-0	1	0	0	0	0	0
LOYOLA	12-10	13	0-3	0-2	0-0	0-0-0	2	0	0	0	1	0
ROBERT MORRIS	12-18	2	0-0	0-0	0-0	0-0-0	0	0	0	0	0	0
at Howard	12-21	16	2-4	2-3	0-0	0-2-2	2	0	0	0	0	6
at Niagara	12-31	9	0-0	0-0	0-0	0-0-0	1	0	0	0	0	0
at Canisius	1-2	DNP—Coaches Decision										
at Marist	1-8	1	0-0	0-0	0-0	0-0-0	1	0	0	0	0	0
MANHATTAN	1-13	DNP—Coaches Decision										
QUINNIPIAC	1-15	5	1-2	0-0	0-0	0-1-1	0	1	0	0	0	2
at Siena	1-20											
MARIST	1-22											
FAIRFIELD	1-26											
SAINT PETER'S	1-28											
at Iona	2-3											
at Quinnipiac	2-5											
SIENA	2-10											
at Fairfield	2-12											
NIAGARA	2-17											
CANISIUS	2-19											
IONA	2-24											
at Rider	2-26											
at Manhattan	3-4											

CAREER STATISTICS

GIELEN, Justin

				Field Goals		3-Point		F-Throws		Rebounds									Scoring	
SEASON	TEAM	GP-GS	MIN/AVG	FG-FGA	FG%	3FG-3FGA	3FG%	FT-FTA	FT%	OFF	DEF	TOT	AVG	PF-FO	A	TO	BLK	STL	PTS	AVG
2022-23	MSM	9-0	60/6.7	4-11	.364	2-6	.333	0-0	.000	0	6	6	0.7	8-0	2	0	0	2	10	1.1
TOTAL		9-0	60/6.7	4-11	.364	2-6	.333	0-0	.000	0	6	6	0.7	8-0	2	0	0	2	10	1.1

AMIR DADE 15

Guard | Fr. | 6-1 | 175
Waldorf, Md.
St. Charles



2022-23 SEASON HIGHS		
Category	Opponent	Date
Pts.....		
Reb.....2	McDaniel	11-15-22
FG.....		
FGA.....2	McDaniel	11-15-22
3FG.....		
3FGA.....		
FT.....		
FTA.....		
Ast.....		
Stl.....		
Blk.....		
Min.....1	McDaniel	11-15-22

CAREER HIGHS		
Category	Opponent	Date
Pts.....		
Reb.....2	McDaniel	11-15-22
FG.....		
FGA.....2	McDaniel	11-15-22
3FG.....		
3FGA.....		
FT.....		
FTA.....		
Ast.....		
Stl.....		
Blk.....		
Min.....1	McDaniel	11-15-22

MISCELLANEOUS		
Category	2022-23	Career
10+ points.....	0	0
20+ points.....	0	0
5+ rebounds.....	0	0
10+ rebounds.....	0	0
2+ three-pointers.....	0	0
5+ assists.....	0	0
2+ steals.....	0	0
2+ blocks.....	0	0
Double-Doubles.....	0	0
Leading Scorer.....	0	0
Leading Rebounder.....	0	0
Assists Leader.....	0	0

2022-23 SEASON

- ◆ Made collegiate debut against McDaniel.

CAREER NOTES

- ◆ First year walk-on for the Mountaineers.

2022-23 Game-by-Game Statistics

Opponent	Date	MIN	FG-A	3FG-A	FT-A	O-R-D	PF	AST	TO	BLK	STL	PTS
at West Virginia	11-7	DNP—Coaches Decision										
at Coppin State	11-11	DNP—Coaches Decision										
McDaniel	11-15	1	0-2	0-0	0-0	1-1-2	1	0	0	0	0	0
at USC	11-18	DNP—Coaches Decision										
at Cal Poly	11-20	DNP—Coaches Decision										
at Pacific	11-22	DNP—Coaches Decision										
at Navy	11-26	DNP—Did Not Dress										
at Saint Peter's	12-1	DNP—Coaches Decision										
RIDER	12-3	DNP—Coaches Decision										
AMERICAN	12-6	DNP—Coaches Decision										
LOYOLA	12-10	DNP—Coaches Decision										
ROBERT MORRIS	12-18	DNP—Coaches Decision										
at Howard	12-21	DNP—Coaches Decision										
at Niagara	12-31	DNP—Coaches Decision										
at Canisius	1-2	DNP—Coaches Decision										
at Marist	1-8	DNP—Coaches Decision										
MANHATTAN	1-13	DNP—Coaches Decision										
QUINNIPIAC	1-15	DNP—Coaches Decision										
at Siena	1-20											
MARIST	1-22											
FAIRFIELD	1-26											
SAINT PETER'S	1-28											
at Iona	2-3											
at Quinnipiac	2-5											
SIENA	2-10											
at Fairfield	2-12											
NIAGARA	2-17											
CANISIUS	2-19											
IONA	2-24											
at Rider	2-26											
at Manhattan	3-4											

CAREER STATISTICS

DADE, Amir

				Field Goals		3-Point		F-Throws		Rebounds									Scoring	
SEASON	TEAM	GP-GS	MIN/AVG	FG-FGA	FG%	3FG-3FGA	3FG%	FT-FTA	FT%	OFF	DEF	TOT	AVG	PF-FO	A	TO	BLK	STL	PTS	AVG
2022-23	MSM	1-0	1/1.4	0-2	.000	0-0	.000	0-0	.000	1	1	2	2.0	1-0	0	0	0	0	0	0.0
TOTAL		1-0	1/1.4	0-2	.000	0-0	.000	0-0	.000	1	1	2	2.0	1-0	0	0	0	0	0	0.0

JOSH REAVES 23

Guard | Jr. | 6-4 | 205
Hamden, Conn.
South Kent School



2022-23 SEASON HIGHS		
Category	Opponent	Date
Pts.....8	at Coppin State	11-11-22
Reb.....2	at USC	11-18-22
FG.....3	at Coppin State	11-11-22
FGA.....8	McDaniel	11-15-22
3FG.....2	at Coppin State	11-11-22
3FGA.....4	at Coppin State	11-11-22
FT.....		
FTA.....3	at Coppin State	11-11-22
Ast.....2	McDaniel	11-15-22
Stl.....		
Blk.....		
Min.....18	vs. two opponents	

CAREER HIGHS		
Category	Opponent	Date
Pts.....22	Sacred Heart	1-31-21
Reb.....8	Long Island	2-12-21
FG.....8	Sacred Heart	1-31-21
FGA.....13	at FDU	2-20-21
3FG.....5	Sacred Heart	1-31-21
3FGA.....9	at FDU	2-20-21
FT.....3	at Bryant	1-15-22
FTA.....3	vs. two opponents	
Ast.....4	at Santa Clara	12-7-21
Stl.....4	Sacred Heart	1-31-21
Blk.....		
Min.....40	at Saint Francis U	2-25-21

MISCELLANEOUS		
Category	2022-23	Career
10+ points.....	0	14
20+ points.....	0	1
5+ rebounds.....	0	7
10+ rebounds.....	0	0
2+ three-pointers.....	1	29
5+ assists.....	0	0
2+ steals.....	0	7
2+ blocks.....	0	0
Double-Doubles.....	0	0
Leading Scorer.....	0	12
Leading Rebounder.....	0	1
Assists Leader.....	0	1

2022-23 SEASON

◆ Made season debut at Coppin State, tallying eight points in 18 minutes of action.

CAREER NOTES

◆ Averaged 6.6 points in 29 games played as a sophomore...Started 14 times...Shot 40-of-115 (.348) from three-point range...Scored in double figures eight times.

2022-23 Game-by-Game Statistics

Opponent	Date	MIN	FG-A	3FG-A	FT-A	O-R-D	PF	AST	TO	BLK	STL	PTS
at West Virginia	11-7	DNP--Did Not Dress										
at Coppin State	11-11	18	3-6	2-4	0-3	1-0-1	2	1	3	0	0	8
McDaniel	11-15	18	2-8	1-5	0-0	0-1-1	0	2	0	0	0	5
at USC	11-18	12	1-2	1-2	0-0	1-1-2	0	0	0	0	0	3
at Cal Poly	11-20	DNP--Did Not Dress										
at Pacific	11-22	DNP--Did Not Dress										
at Navy	11-26	DNP--Did Not Dress										
at Saint Peter's	12-1	DNP--Did Not Dress										
RIDER	12-3	DNP--Did Not Dress										
AMERICAN	12-6	DNP--Did Not Dress										
LOYOLA	12-10	DNP--Did Not Dress										
ROBERT MORRIS	12-18	DNP--Did Not Dress										
at Howard	12-21	DNP--Did Not Dress										
at Niagara	12-31	DNP--Did Not Dress										
at Canisius	1-2	DNP--Did Not Dress										
at Marist	1-8	DNP--Did Not Dress										
MANHATTAN	1-13	DNP--Did Not Dress										
QUINNIPIAC	1-15	DNP--Did Not Dress										
at Siena	1-20											
MARIST	1-22											
FAIRFIELD	1-26											
SAINT PETER'S	1-28											
at Iona	2-3											
at Quinnipiac	2-5											
SIENA	2-10											
at Fairfield	2-12											
NIAGARA	2-17											
CANISIUS	2-19											
IONA	2-24											
at Rider	2-26											
at Manhattan	3-4											

CAREER STATISTICS

REAVES, Josh

				Field Goals		3-Point		F-Throws		Rebounds								Scoring		
SEASON	TEAM	GP-GS	MIN/AVG	FG-FGA	FG%	3FG-3FGA	3FG%	FT-FTA	FT%	OFF	DEF	TOT	AVG	PF-FO	A	TO	BLK	STL	PTS	AVG
2020-21	MSM	23-19	624/27.1	58-156	.372	40-106	.377	5-7	.714	6	51	57	2.5	37-0	20	38	0	13	161	7.0
2021-22	MSM	29-14	611/21.1	68-175	.389	40-115	.348	14-15	.933	7	54	61	2.1	36-0	26	28	0	17	190	6.6
2022-23	MSM	3-0	48/16.0	6-16	.375	4-11	.364	0-3	.000	2	2	4	1.3	2-0	3	3	0	0	16	5.3
TOTAL		55-33	1283/23.3	132-347	.380	84-232	.362	19-25	.760	15	107	122	2.2	75-0	49	69	0	30	367	6.7

FRANTIŠEK BARTOŇ 24

Forward | Jr. | 6-7 | 210
Brno, Czech Republic
Get Better Academy (Prague)



2022-23 SEASON HIGHS

Category	Opponent	Date
Pts.....9	at Coppin State	11-11-22
Reb.....6	vs. two opponents	
FG.....4	at Coppin State	11-11-22
FGA.....6	at Coppin State	11-11-22
3FG.....1	at West Virginia	11-7-22
3FGA.....1	at Saint Peter's	12-1-22
FT.....4	vs. two opponents	
FTA.....6	vs. three opponents	
Ast.....2	at Pacific	11-22-22
Stl.....2	vs. three opponents	
Blk.....2	at Coppin State	11-11-22
Min.....28		

CAREER HIGHS

Category	Opponent	Date
Pts.....9	at Coppin State	11-11-22
Reb.....10	at FDU	2-20-21
FG.....4	vs. three opponents	
FGA.....6	vs. three opponents	
3FG.....1	vs. three opponents	
3FGA.....1	vs. nine opponents	
FT.....4	at Saint Peter's	12-1-22
FTA.....6	vs. two opponents	
Ast.....2	vs. three opponents	
Stl.....2	at Pacific	11-22-22
Blk.....2	vs. seven opponents	
Min.....28	at Coppin State	11-11-22

MISCELLANEOUS

Category	2022-23	Career
10+ points.....	0	0
20+ points.....	0	0
5+ rebounds.....	7	12
10+ rebounds.....	0	1
2+ three-pointers.....	0	0
5+ assists.....	0	0
2+ steals.....	1	1
2+ blocks.....	3	7
Double-Doubles.....	0	0
Leading Scorer.....	0	0
Leading Rebounder.....	1	2
Assists Leader.....	0	0

2022-23 SEASON

♦ Had one points and four rebounds in 24 minutes in season-opener at West Virginia...Made first start of season at Coppin State...Tallied career high nine points with six rebounds...Had eight points at Navy... Had eight points and six rebounds at Saint Peter's...Had six points and five boards at Niagara.

CAREER NOTES

♦ Appeared in all 30 games as a sophomore, averaging 2.2 points and 1.6 rebounds per game...Shot 48.4 percent from the field on the year...Made first collegiate against LIU, finishing with four points and four boards.

2022-23 Game-by-Game Statistics

Opponent	Date	MIN	FG-A	3FG-A	FT-A	O-R-D	PF	AST	TO	BLK	STL	PTS
at West Virginia	11-7	24	0-4	0-1	1-6	3-1-4	2	0	0	1	0	1
at Coppin State	11-11	8	4-6	0-0	1-2	3-3-6	3	2	2	0	0	9
McDaniel	11-15	16	0-0	0-0	2-2	2-3-5	0	1	0	0	0	2
at USC	11-18	14	1-4	0-0	0-2	2-3-5	2	1	1	0	0	2
at Cal Poly	11-20	11	0-2	0-0	0-0	0-2-2	4	0	1	0	0	0
at Pacific	11-22	22	1-3	0-0	0-2	1-4-5	3	2	2	2	2	2
at Navy	11-26	13	3-4	0-0	2-2	0-3-3	2	1	1	0	0	8
at Saint Peter's	12-1	20	2-4	0-0	4-6	2-4-6	0	0	1	2	0	8
RIDER	12-3	20	2-2	0-0	0-0	2-1-3	4	1	3	1	0	4
AMERICAN	12-6	15	2-3	0-0	1-1	0-2-2	0	1	0	0	0	5
LOYOLA	12-10	16	0-5	0-0	0-0	0-0-0	0	0	1	0	0	0
ROBERT MORRIS	12-18	23	2-3	0-0	0-0	0-5-5	1	0	1	0	1	4
at Howard	12-21	2	0-0	0-0	0-0	0-0-0	0	0	0	0	0	0
at Niagara	12-31	18	2-5	0-0	2-2	1-4-5	1	0	0	1	0	6
at Canisius	1-2	26	2-4	0-0	0-0	0-2-2	2	0	0	0	0	4
at Marist	1-8	18	1-2	0-0	0-0	1-2-3	4	0	0	0	0	2
MANHATTAN	1-13	26	0-4	0-0	0-0	3-2-5	1	2	1	2	1	0
QUINNIPIAC	1-15	22	1-3	0-1	0-0	0-3-3	1	1	1	0	0	2
at Siena	1-20											
MARIST	1-22											
FAIRFIELD	1-26											
SAINT PETER'S	1-28											
at Iona	2-3											
at Quinnipiac	2-5											
SIENA	2-10											
at Fairfield	2-12											
NIAGARA	2-17											
CANISIUS	2-19											
IONA	2-24											
at Rider	2-26											
at Manhattan	3-4											

CAREER STATISTICS

BARTON, Frantisek

				Field Goals		3-Point		F-Throws		Rebounds				Scoring						
SEASON	TEAM	GP-GS	MIN/AVG	FG-FGA	FG%	3FG-3FGA	3FG%	FT-FTA	FT%	OFF	DEF	TOT	AVG	PF-FO	A	TO	BLK	STL	PTS	AVG
2020-21	MSM	21-0	202/9.6	21-37	.568	3-6	.500	7-9	.778	18	20	38	1.8	21-0	3	13	7	4	52	2.5
2021-22	MSM	30-1	293/9.8	30-62	.484	0-2	.000	6-20	.300	19	30	49	1.6	26-0	10	14	9	4	66	2.2
2022-23	MSM	18-8	334/18.5	23-58	.397	0-2	.000	13-25	.520	20	44	64	3.6	30-0	12	15	9	4	59	3.3
TOTAL		69-9	829/12.0	74-157	.471	3-10	.300	26-54	.481	57	94	151	2.2	77-0	25	42	25	12	177	2.6

ANTONIO FOXWELL 25

Guard | Fr. | 6-5 | 210
Sykesville, Md.
Calvert Hall



2022-23 SEASON HIGHS		
Category	Opponent	Date
Pts.....		
Reb.....1	McDaniel	11-15-22
FG.....		
FGA.....		
3FG.....		
3FGA.....		
FT.....		
FTA.....		
Ast.....		
Stl.....		
Blk.....		
Min.....1	McDaniel	11-15-22

CAREER HIGHS		
Category	Opponent	Date
Pts.....		
Reb.....1	McDaniel	11-15-22
FG.....		
FGA.....		
3FG.....		
3FGA.....		
FT.....		
FTA.....		
Ast.....		
Stl.....		
Blk.....		
Min.....1	McDaniel	11-15-22

MISCELLANEOUS		
Category	2022-23	Career
10+ points.....	0	0
20+ points.....	0	0
5+ rebounds.....	0	0
10+ rebounds.....	0	0
2+ three-pointers.....	0	0
5+ assists.....	0	0
2+ steals.....	0	0
2+ blocks.....	0	0
Double-Doubles.....	0	0
Leading Scorer.....	0	0
Leading Rebounder.....	0	0
Assists Leader.....	0	0

2022-23 SEASON

- ◆ Made collegiate debut versus McDaniel.

CAREER NOTES

- ◆ First-year walk-on with the Mountaineers.

2022-23 Game-by-Game Statistics

Opponent	Date	MIN	FG-A	3FG-A	FT-A	O-R-D	PF	AST	TO	BLK	STL	PTS
at West Virginia	11-7	DNP--Coaches Decision										
at Coppin State	11-11	DNP--Did Not Dress										
McDaniel	11-15	1	0-0	0-0	0-0	0-1-1	0	0	0	0	0	0
at USC	11-18	DNP--Coaches Decision										
at Cal Poly	11-20	DNP--Coaches Decision										
at Pacific	11-22	DNP--Coaches Decision										
at Navy	11-26	DNP--Coaches Decision										
at Saint Peter's	12-1	DNP--Coaches Decision										
RIDER	12-3	DNP--Coaches Decision										
AMERICAN	12-6	DNP--Coaches Decision										
LOYOLA	12-10	DNP--Coaches Decision										
ROBERT MORRIS	12-18	DNP--Coaches Decision										
at Howard	12-21	DNP--Coaches Decision										
at Niagara	12-31	DNP--Did Not Dress										
at Canisius	1-2	DNP--Did Not Dress										
at Marist	1-8	DNP--Did Not Dress										
MANHATTAN	1-13	DNP--Did Not Dress										
QUINNIPIAC	1-15	DNP--Did Not Dress										
at Siena	1-20											
MARIST	1-22											
FAIRFIELD	1-26											
SAINT PETER'S	1-28											
at Iona	2-3											
at Quinnipiac	2-5											
SIENA	2-10											
at Fairfield	2-12											
NIAGARA	2-17											
CANISIUS	2-19											
IONA	2-24											
at Rider	2-26											
at Manhattan	3-4											

CAREER STATISTICS

FOXWELL, Antonio

				Field Goals		3-Point		F-Throws		Rebounds										Scoring	
SEASON	TEAM	GP-GS	MIN/AVG	FG-FGA	FG%	3FG-3FGA	3FG%	FT-FTA	FT%	OFF	DEF	TOT	AVG	PF-FO	A	TO	BLK	STL	PTS	AVG	
2022-23	MSM	1-0	1/1.4	0-0	.000	0-0	.000	0-0	.000	0	1	1	1.0	0-0	0	0	0	0	0	0.0	
TOTAL		1-0	1/1.4	0-0	.000	0-0	.000	0-0	.000	0	1	1	1.0	0-0	0	0	0	0	0	0.0	

WINSTON MOORE 35

Guard | Jr. | 6-5 | 210
Frederick, Md.
St. John's Prep



2022-23 SEASON HIGHS		
Category	Opponent	Date
Pts.....		
Reb.....		
FG.....		
FGA.....1	McDaniel	11-15-22
3FG.....		
3FGA.....1	McDaniel	11-15-22
FT.....		
FTA.....		
Ast.....		
Stl.....		
Blk.....		
Min.....1	McDaniel	11-15-22

CAREER HIGHS		
Category	Opponent	Date
Pts.....		
Reb.....1	vs. two opponents	
FG.....		
FGA.....2	Washington (Md.)	11-11-21
3FG.....		
3FGA.....2	Washington (Md.)	11-11-21
FT.....		
FTA.....		
Ast.....		
Stl.....		
Blk.....		
Min.....5	Washington (Md.)	11-11-21

MISCELLANEOUS		
Category	2022-23	Career
10+ points.....	0	0
20+ points.....	0	0
5+ rebounds.....	0	0
10+ rebounds.....	0	0
2+ three-pointers.....	0	0
5+ assists.....	0	0
2+ steals.....	0	0
2+ blocks.....	0	0
Double-Doubles.....	0	0
Leading Scorer.....	0	0
Leading Rebounder.....	0	0
Assists Leader.....	0	0

2022-23 SEASON

- ◆ Made season debut against McDaniel.

CAREER NOTES

- ◆ Played in four games for the Mountaineers in 2021-22.

2022-23 Game-by-Game Statistics

Opponent	Date	MIN	FG-A	3FG-A	FT-A	O-R-D	PF	AST	TO	BLK	STL	PTS
at West Virginia	11-7	DNP—Coaches Decision										
at Coppin State	11-11	DNP—Coaches Decision										
McDaniel	11-15	1	0-1	0-1	0-0	0-0-0	1	0	0	0	0	0
at USC	11-18	DNP—Coaches Decision										
at Cal Poly	11-20	DNP—Coaches Decision										
at Pacific	11-22	DNP—Coaches Decision										
at Navy	11-26	DNP—Coaches Decision										
at Saint Peter's	12-1	DNP—Coaches Decision										
RIDER	12-3	DNP—Did Not Dress										
AMERICAN	12-6	DNP—Coaches Decision										
LOYOLA	12-10	DNP—Coaches Decision										
ROBERT MORRIS	12-18	DNP—Coaches Decision										
at Howard	12-21	DNP—Coaches Decision										
at Niagara	12-31	DNP—Coaches Decision										
at Canisius	1-2	DNP—Coaches Decision										
at Marist	1-8	DNP—Coaches Decision										
MANHATTAN	1-13	DNP—Coaches Decision										
QUINNIPIAC	1-15	DNP—Coaches Decision										
at Siena	1-20											
MARIST	1-22											
FAIRFIELD	1-26											
SAINT PETER'S	1-28											
at Iona	2-3											
at Quinnipiac	2-5											
SIENA	2-10											
at Fairfield	2-12											
NIAGARA	2-17											
CANISIUS	2-19											
IONA	2-24											
at Rider	2-26											
at Manhattan	3-4											

CAREER STATISTICS

MOORE, Winston

				Field Goals		3-Point		F-Throws		Rebounds								Scoring		
SEASON	TEAM	GP-GS	MIN/AVG	FG-FGA	FG%	3FG-3FGA	3FG%	FT-FTA	FT%	OFF	DEF	TOT	AVG	PF-FO	A	TO	BLK	STL	PTS	AVG
2020-21	MSM	5-0	3/0.6	0-1	.000	0-1	.000	0-0	.000	0	0	0	0.0	0-0	0	0	0	0	0	0.0
2021-22	MSM	4-0	8/2.1	0-3	.000	0-2	.000	0-0	.000	2	0	2	0.5	0-0	0	1	0	0	0	0.0
2022-23	MSM	1-0	1/1.4	0-1	.000	0-1	.000	0-0	.000	0	0	0	0.0	1-0	0	0	0	0	0	0.0
TOTAL		10-0	13/1.3	0-5	.000	0-4	.000	0-0	.000	2	0	2	0.2	1-0	0	1	0	0	0	0.0

MALIK JEFFERSON 42

Forward | Gr. | 6-9 | 230
Hopewell, Va.
Hopewell



2021-22 HIGHS		
Category	Opponent	Date
Pts.....16	vs. two opponents	
Reb.....12	Loyola	12-10-22
FG.....8	at USC	11-18-22
FGA.....13	Rider	12-3-22
3FG.....		
3FGA.....		
FT.....3	vs. two opponents	
FTA.....5	Rider	12-3-22
Ast.....4	at Pacific	11-22-22
Stl.....4	at USC	11-18-22
Blk.....3	vs. two opponents	
Min.....31	Rider	12-3-22

CAREER HIGHS		
Category	Opponent	Date
Pts.....23	Long Island	1-4-20
Reb.....20	at American	12-18-18
FG.....10	at Loyola	12-1-18
FGA.....16	at Merrimack	1-9-20
3FG.....		
3FGA.....1	at St. Francis BK	2-8-20
FT.....7	Long Island	1-4-20
FTA.....11	Long Island	1-4-20
Ast.....4	vs. two opponents	
Stl.....4	at USC	11-18-22
Blk.....3	vs. four opponents	
Min.....41	Long Island	1-4-20

MISCELLANEOUS		
Category	2022-23	Career
10+ points.....	7	49
20+ points.....	0	4
5+ rebounds.....	11	74
10+ rebounds.....	4	30
2+ three-pointers.....	0	0
5+ assists.....	0	0
2+ steals.....	1	7
2+ blocks.....	2	19
Double-Doubles.....	2	16
Leading Scorer.....	1	12
Leading Rebounder.....	10	62
Assists Leader.....	0	2

2022-23 SEASON

◆ Posted eight points and team-high seven rebounds in season opener at West Virginia...Had six points and 11 rebounds at Coppin State...Had 13 points (6-6 FG's) and eight rebounds in home opening win over McDaniel...Recorded 15th career double-double with 16 points and 11 rebounds at USC...Also added career high four steals in the game...Had 14 points and eight rebounds in win over Cal Poly...Recorded second double-double of season with 12 points and 10 rebounds at Pacific...Scored 1,000th career points at the Mount with a basket with 6:15 left in the first half of the Mount's win at Saint Peter's...Had 13 points and eight boards vs. Rider at home...had 16 points and seven boards vs. American...Had eight points and 12 rebounds in home win over Loyola...Had 15 points and seven boards against Robert Morris.

CAREER NOTES

◆ Averaged 7.1 points, 6.6 rebounds and 1.1 blocks in 24 games for the Mount last season, shooting 50.3 percent from the field...Has led the Mount in rebounding average in each of his four seasons...rabbed 10 rebounds in 62-61 loss to Bryant...Had 12 points and nine boards in NEC Quarterfinal win over St. Francis Brooklyn...His rebound with 4:19 left in first half gave him 747 career boards, making him the Mount's all-time rebound leader in the school's NCAA Division I era (since 1988-89).

2022-23 Game-by-Game Statistics

Opponent	Date	MIN	FG-A	3FG-A	FT-A	O-R-D	PF	AST	TO	BLK	STL	PTS
at West Virginia	11-7	23	3-8	0-0	2-2	4-3-7	5	1	3	0	0	8
at Coppin State	11-11	19	3-7	0-0	0-0	6-5-11	4	2	3	1	0	6
McDaniel	11-15	23	6-6	0-0	1-3	2-6-8	0	0	0	2	0	13
at USC	11-18	30	8-9	0-0	0-2	5-6-11	2	1	1	3	4	16
at Cal Poly	11-20	27	7-9	0-0	0-0	1-7-8	2	1	0	1	1	14
at Pacific	11-22	23	5-7	0-0	2-5	3-7-10	4	4	1	0	0	12
at Navy	11-26	11	1-5	0-0	0-0	0-0-0	3	0	1	0	0	2
at Saint Peter's	12-1	19	3-6	0-0	2-2	2-3-5	2	1	0	1	1	8
RIDER	12-3	31	5-13	0-0	3-5	4-4-8	3	3	1	0	0	13
AMERICAN	12-6	25	7-11	0-0	2-2	3-4-7	2	2	4	1	1	16
LOYOLA	12-10	26	3-7	0-0	2-4	4-8-12	2	1	3	1	1	8
ROBERT MORRIS	12-18	29	6-11	0-0	3-4	3-4-7	2	0	1	0	1	15
at Howard	12-21	29	4-9	0-0	0-2	2-2-4	1	1	1	3	1	8
at Niagara	12-31	18	2-6	0-0	1-2	1-1-2	2	0	0	0	0	5
at Canisius	1-2	17	1-3	0-0	0-0	0-4-4	0	1	4	0	1	2
at Marist	1-8	DNP	Did Not Dress									
MANHATTAN	1-13	DNP	Did Not Dress									
QUINNIPIAC	1-15	DNP	Did Not Dress									
at Siena	1-20											
MARIST	1-22											
FAIRFIELD	1-26											
SAINT PETER'S	1-28											
at Iona	2-3											
at Quinnipiac	2-5											
SIENA	2-10											
at Fairfield	2-12											
NIAGARA	2-17											
CANISIUS	2-19											
IONA	2-24											
at Rider	2-26											
at Manhattan	3-4											

CAREER STATISTICS

JEFFERSON, Malik

				Field Goals		3-Point		F-Throws		Rebounds									Scoring	
SEASON	TEAM	GP-GS	MIN/AVG	FG-FGA	FG%	3FG-3FGA	3FG%	FT-FTA	FT%	OFF	DEF	TOT	AVG	PF-FO	A	TO	BLK	STL	PTS	AVG
2018-19	MSM	31-30	646/20.8	116-196	.592	0-0	.000	33-67	.493	81	108	189	6.1	100-2	11	37	22	9	265	8.5
2019-20	MSM	32-32	892/27.9	141-261	.540	0-1	.000	27-67	.403	82	144	226	7.1	82-1	24	44	17	17	309	9.7
2020-21	MSM	23-23	580/25.2	77-135	.570	0-0	.000	30-62	.484	74	105	179	7.8	63-2	8	40	18	2	184	8.0
2021-22	MSM	24-24	571/23.8	73-145	.503	0-0	.000	24-36	.667	61	98	159	6.6	48-0	22	36	26	17	170	7.1
2022-23	MSM	15-15	348/23.2	64-117	.547	0-0	.000	18-33	.545	40	64	104	6.9	34-1	18	23	13	11	146	9.7
TOTAL		125-124	3037/24.3	471-854	.552	0-1	.000	132-265	.498	338	519	857	6.9	327-6	83	180	96	56	1074	8.6

NCAA TOURNAMENT 1995, 1999, 2008, 2014, 2017, 2021

XAVIER LIPSCOMB 45

Guard | Jr. | 6-2 | 195
Washington, D.C.
St. Stephen's & St. Agnes School



2022-23 SEASON

♦ Had three points in 11 minutes in Mount debut at West Virginia...Hit pair of three-pointers for six points at Pacific...Had eight points and three assists against American...Had 12 points, five rebounds, two assists and two steals in first start of the season in win over Loyola... Scored 12 points against Robert Morris...Tallied eight points, seven rebounds, five assists and five steals in 63-62 loss at Howard.

CAREER NOTES

♦ Transferred to the Mount this season from Radford...Appeared in 20 games for the Highlanders with eight starts last year...Averaged 2.3 points and 1.5 rebounds per game... Started 17 of 27 games played as a freshman.

2022-23 SEASON HIGHS

Category	Opponent	Date
Pts.....12	vs. two opponents	
Reb.....7	at Howard	12-21-22
FG.....4	vs. three opponents	
FGA.....8	vs. two opponents	
3FG.....2	vs. three opponents	
3FGA.....5	Robert Morris	12-18-22
FT.....4	Manhattan	1-13-23
FTA.....4	vs. two opponents	
Ast.....5	at Howard	12-21-22
Stl.....5	at Howard	12-21-22
Blk.....1	at USC	11-18-22
Min.....34	Loyola	12-10-22

CAREER HIGHS

Category	Opponent	Date
Pts.....14	vs. two opponents	
Reb.....9	at UNC Asheville	1-24-21
FG.....4	vs. four opponents	
FGA.....8	vs. four opponents	
3FG.....3	Hampton	1-5-21
3FGA.....5	vs. two opponents	
FT.....7	at UNC Asheville	1-25-21
FTA.....9	at UNC Asheville	1-24-21
Ast.....7	at James Madison	12-11-21
Stl.....5	at Howard	12-21-22
Blk.....1	vs. four opponents	
Min.....37	at UNC Asheville	1-24-21

MISCELLANEOUS

Category	2022-23	Career
10+ points.....	2	9
20+ points.....	0	0
5+ rebounds.....	4	10
10+ rebounds.....	0	0
2+ three-pointers.....	3	6
5+ assists.....	1	2
2+ steals.....	5	9
2+ blocks.....	0	0
Double-Doubles.....	0	0
Leading Scorer.....	1	1
Leading Rebounder.....	1	1
Assists Leader.....	2	2

2022-23 Game-by-Game Statistics

Opponent	Date	MIN	FG-A	3FG-A	FT-A	O-R-D	PF	AST	TO	BLK	STL	PTS
at West Virginia	11-7	11	1-1	1-1	0-0	0-1-1	2	1	3	0	0	3
at Coppin State	11-11	12	0-1	0-0	2-3	0-1-1	1	1	1	0	0	2
McDaniel	11-15	17	1-4	0-1	0-0	0-5-5	1	0	1	0	0	2
at USC	11-18	10	0-2	0-1	0-0	0-0-0	2	1	0	1	0	0
at Cal Poly	11-20	5	0-1	0-1	0-0	0-0-0	1	0	0	0	0	0
at Pacific	11-22	7	2-2	2-2	0-0	0-2-2	0	1	0	0	1	6
at Navy	11-26	11	1-1	0-0	0-0	0-0-0	0	0	0	0	0	2
at Saint Peter's	12-1	11	1-3	0-0	0-0	0-2-2	2	0	1	0	1	2
RIDER	12-3	4	0-3	0-0	0-0	0-0-0	0	0	0	0	0	0
AMERICAN	12-6	27	2-2	1-1	3-4	0-3-3	1	3	2	0	3	8
LOYOLA	12-10	34	4-6	2-2	2-2	0-5-5	2	2	2	0	2	12
ROBERT MORRIS	12-18	27	4-8	2-5	2-2	0-2-2	1	2	0	0	1	12
at Howard	12-21	31	4-8	0-1	0-0	0-7-7	3	5	4	0	5	8
at Niagara	12-31	29	1-1	1-1	0-0	0-4-4	3	1	4	0	0	3
at Canisius	1-2	27	2-4	1-2	0-0	0-5-5	1	1	2	0	2	5
at Marist	1-8	21	2-4	0-2	2-2	0-2-2	1	2	1	0	1	6
MANHATTAN	1-13	22	1-4	0-1	4-4	0-1-1	2	2	3	0	1	6
QUINNIPIAC	1-15	21	1-5	1-3	0-0	0-1-1	1	0	0	0	2	3
at Siena	1-20											
MARIST	1-22											
FAIRFIELD	1-26											
SAINT PETER'S	1-28											
at Iona	2-3											
at Quinnipiac	2-5											
SIENA	2-10											
at Fairfield	2-12											
NIAGARA	2-17											
CANISIUS	2-19											
IONA	2-24											
at Rider	2-26											
at Manhattan	3-4											

CAREER STATISTICS

LIPSCOMB, Xavier

				Field Goals		3-Point		F-Throws		Rebounds									Scoring	
SEASON	TEAM	GP-GS	MIN/AVG	FG-FGA	FG%	3FG-3FGA	3FG%	FT-FTA	FT%	OFF	DEF	TOT	AVG	PF-FO	A	TO	BLK	STL	PTS	AVG
2020-21	Rad	27-17	665/24.6	50-120	.417	19-48	.396	60-74	.811	4	79	83	3.1	49-0	44	60	2	12	179	6.6
2021-22	Rad	20-8	271/13.5	17-54	.315	6-21	.286	6-10	.600	4	25	29	1.5	17-0	34	26	1	9	46	2.3
2022-23	MSM	18-4	330/18.3	27-61	.443	11-25	.440	15-17	.882	0	41	41	2.3	24-0	22	25	1	19	80	4.4
TOTAL FOR MSM		18-4	330/18.3	27-61	.443	11-25	.440	15-17	.882	0	41	41	2.3	24-0	22	25	1	19	80	4.4
TOTAL		65-29	1267/19.5	94-235	.400	36-94	.383	81-101	.802	8	145	153	2.4	90-0	100	111	4	40	305	4.7

2022-23 OVERALL STATISTICS



2022-23 Mount St. Mary's Men's Basketball Combined Team Statistics All games

Page 1/1
as of Jan 15, 2023

Game Records

Record	Overall	Home	Away	Neutral
ALL GAMES	6-12	2-5	4-7	0-0
CONFERENCE	2-5	0-3	2-2	0-0
NON-CONFERENCE	4-7	2-2	2-5	0-0

Score by Periods

Team	1st	2nd	OT	TOT
Mount St. Mary's	522	603	0	1125
Opponents	521	637	0	1158

Team Box Score

No. Player					Total		3-Point		F-Throw		Rebounds																
		GP-GS	MIN	AVG	FG-FGA	FG%	3FG-3FGA	3FG%	FT-FTA	FT%	OFF	DEF	TOT	AVG	PF	DQ	A	TO	BLK	STL	PTS	AVG					
5	BENJAMIN, Jalen	16-16	454:24	28.4	77-196	.393	29-71	.408	45-55	.818	11	40	51	3.2	34	0	62	44	1	12	228	14.3					
1	LEFFEY, Dakota	16-16	535:17	33.5	80-193	.415	37-98	.378	19-24	.792	0	44	44	2.8	28	0	35	41	5	20	216	13.5					
42	JEFFERSON, Malik	15-15	348:19	23.2	64-117	.547	0-0	.000	18-33	.545	40	64	104	6.9	34	1	18	23	13	11	146	9.7					
2	THOMAS, Deandre	13-12	395:03	30.4	32-105	.305	19-54	.352	14-18	.778	5	21	26	2.0	28	1	38	32	1	8	97	7.5					
11	TINSLEY, George	18-18	597:16	33.2	53-130	.408	8-45	.178	14-18	.778	46	65	111	6.2	36	0	25	24	10	21	128	7.1					
23	REAVES, Josh	3-0	48:09	16.0	6-16	.375	4-11	.364	0-3	.000	2	2	4	1.3	2	0	3	3	0	0	16	5.3					
45	LIPSCOMB, Xavier	18-4	330:15	18.3	27-61	.443	11-25	.440	15-17	.882	0	41	41	2.3	24	0	22	25	1	19	80	4.4					
12	CORDILIA, Jedy	17-1	188:24	11.1	27-45	.600	1-2	.500	17-18	.944	19	31	50	2.9	25	1	5	13	4	1	72	4.2					
3	GIBSON, Jaylin	18-0	252:28	14.0	18-62	.290	9-35	.257	16-21	.762	4	29	33	1.8	39	0	19	24	1	16	61	3.4					
24	BARTON, Frantisek	18-8	333:31	18.5	23-58	.397	0-2	.000	13-25	.520	20	44	64	3.6	30	0	12	15	9	4	59	3.3					
13	GIELEN, Justin	9-0	60:22	6.7	4-11	.364	2-6	.333	0-0	.000	0	6	6	0.7	8	0	2	0	0	2	10	1.1					
4	ADEBAYO, Dola	12-0	52:19	4.4	3-10	.300	0-2	.000	6-10	.600	4	8	12	1.0	6	0	0	5	4	0	12	1.0					
25	FOXWELL, Antonio	1-0	01:24	1.4	0-0	.000	0-0	.000	0-0	.000	0	1	1	1.0	0	0	0	0	0	0	0	0.0					
35	MOORE, Winston	1-0	01:24	1.4	0-1	.000	0-1	.000	0-0	.000	0	0	0	0.0	1	0	0	0	0	0	0	0.0					
15	DADE, Amir	1-0	01:24	1.4	0-2	.000	0-0	.000	0-0	.000	1	1	2	2.0	1	0	0	0	0	0	0	0.0					
Team											36	37	73				7										
Total		18	3600		414-1007	.411	120-352	.341	177-242	.731	188	434	622	34.6	296	3	241	256	49	114	1125	62.5					
Opponents		18	3600		423-1009	.419	122-373	.327	190-289	.657	199	437	636	35.3	274	0	208	245	63	148	1158	64.3					

Team Statistics

	MSM	OPP
Scoring	1125	1158
Points per game	62.5	64.3
Scoring margin	-1.8	-
Field goals-att	414-1007	423-1009
Field goal pct	.411	.419
3 point fg-att	120-352	122-373
3-point FG pct	.341	.327
3-pt FG made per game	6.7	6.8
Free throws-att	177-242	190-289
Free throw pct	.731	.657
F-Throws made per game	9.8	10.6
Rebounds	622	636
Rebounds per game	34.6	35.3
Rebounding margin	-0.8	-
Assists	241	208
Assists per game	13.4	11.6
Turnovers	256	245
Turnovers per game	14.2	13.6
Turnover margin	-0.6	-
Assist/turnover ratio	0.9	0.8
Steals	114	148
Steals per game	6.3	8.2
Blocks	49	63
Blocks per game	2.7	3.5
Winning streak	0	-
Home win streak	0	-
Attendance	11737	18879
Home games-Avg/Game	7-1677	11-1716
Neutral site-Avg/Game	-	0-0

Team Results

Date	Opponent		Score	Att.
11/07/2022	at West Virginia	L	58-76	9960
11/11/2022	at Coppin St.	L	78-83	612
11/15/2022	McDaniel	W	60-38	1990
11/18/2022	at Southern California	L	74-83	1590
11/20/2022	at Cal Poly	W	73-68	1057
11/22/2022	at Pacific	W	69-65	944
11/26/2022	at Navy	L	59-75	793
12/01/2022	at Saint Peter's	W	73-58	899
12/03/2022	Rider	L	65-68	1863
12/06/2022	American	L	61-69	1577
12/10/2022	Loyola Maryland	W	51-34	2002
12/18/2022	Robert Morris	L	59-68	1562
12/21/2022	at Howard	L	62-63	489
12/31/2022	at Niagara	L	55-67	981
01/02/2023	at Canisius	W	64-60	945
01/08/2023	at Marist	L	56-63	609
01/13/2023	Manhattan	L	57-62	1251
01/15/2023	Quinnipiac	L	51-58	1492



2022-23 MAAC STATISTICS



2022-23 Mount St. Mary's Men's Basketball Combined Team Statistics In Conference games

Page 1/1
as of Jan 15, 2023

Game Records

Record	Overall	Home	Away	Neutral
ALL GAMES	2-5	0-3	2-2	0-0
CONFERENCE	2-5	0-3	2-2	0-0
NON-CONFERENCE	0-0	0-0	0-0	0-0

Score by Periods

Team	1st	2nd	OT	TOT
Mount St. Mary's	213	208	0	421
Opponents	199	237	0	436

Team Box Score

No. Player					Total		3-Point		F-Throw		Rebounds														
		GP-GS	MIN	AVG	FG-FGA	FG%	3FG-3FGA	3FG%	FT-FTA	FT%	OFF	DEF	TOT	AVG	PF	DQ	A	TO	BLK	STL	PTS	AVG			
5	BENJAMIN, Jalen	6-6	169:37	28.3	33-64	.516	14-27	.519	14-15	.933	5	16	21	3.5	12	0	13	16	1	4	94	15.7			
1	LEFFEW, Dakota	6-6	210:11	35.0	32-77	.416	13-35	.371	6-7	.857	0	21	21	3.5	9	0	11	15	1	5	83	13.8			
2	THOMAS, Deandre	5-4	177:33	35.5	16-47	.340	9-23	.391	6-8	.750	1	10	11	2.2	12	0	22	16	0	0	47	9.4			
11	TINSLEY, George	7-7	255:26	36.5	23-60	.383	5-20	.250	6-8	.750	19	27	46	6.6	13	0	9	13	0	8	57	8.1			
42	JEFFERSON, Malik	4-4	84:37	21.2	11-28	.393	0-0	.000	6-9	.667	7	12	19	4.8	7	0	5	5	1	2	28	7.0			
12	CORDILIA, Jedy	7-1	82:33	11.8	10-16	.625	1-2	.500	7-8	.875	12	17	29	4.1	11	1	2	8	2	0	28	4.0			
3	GIBSON, Jaylin	7-0	101:06	14.4	7-25	.280	5-15	.333	8-10	.800	0	12	12	1.7	16	0	7	8	1	8	27	3.9			
24	BARTON, Frantisek	7-5	151:12	21.6	10-24	.417	0-1	.000	6-8	.750	9	18	27	3.9	13	0	4	6	6	1	26	3.7			
45	LIPSCOMB, Xavier	7-2	136:07	19.4	8-24	.333	3-10	.300	6-6	1.000	0	15	15	2.1	11	0	6	11	0	7	25	3.6			
4	ADEBAYO, Dola	4-0	16:53	4.2	2-5	.400	0-1	.000	0-2	.000	1	3	4	1.0	4	0	0	1	3	0	4	1.0			
13	GIELEN, Justin	3-0	14:45	4.9	1-2	.500	0-0	.000	0-0	.000	0	1	1	0.3	2	0	1	0	0	0	2	0.7			
Team											10	16	26					3							
Total		7	1400		153-372	.411	50-134	.373	65-81	.802	64	168	232	33.1	110	1	80	102	15	35	421	60.1			
Opponents		7	1400		161-396	.407	49-151	.325	65-97	.670	82	161	243	34.7	105	0	77	84	25	54	436	62.3			

Team Statistics

	MSM	OPP
Scoring	421	436
Points per game	60.1	62.3
Scoring margin	-2.1	-
Field goals-att	153-372	161-396
Field goal pct	.411	.407
3 point fg-att	50-134	49-151
3-point FG pct	.373	.325
3-pt FG made per game	7.1	7.0
Free throws-att	65-81	65-97
Free throw pct	.802	.670
F-Throws made per game	9.3	9.3
Rebounds	232	243
Rebounds per game	33.1	34.7
Rebounding margin	-1.6	-
Assists	80	77
Assists per game	11.4	11.0
Turnovers	102	84
Turnovers per game	14.6	12.0
Turnover margin	-2.6	-
Assist/turnover ratio	0.8	0.9
Steals	35	54
Steals per game	5.0	7.7
Blocks	15	25
Blocks per game	2.1	3.6
Winning streak	0	-
Home win streak	0	-
Attendance	4606	3434
Home games-Avg/Game	3-1535	4-859
Neutral site-Avg/Game	-	0-0

Team Results

Date	Opponent		Score	Att.
12/01/2022	at Saint Peter's	W	73-58	899
12/03/2022	Rider	L	65-68	1863
12/31/2022	at Niagara	L	55-67	981
01/02/2023	at Canisius	W	64-60	945
01/08/2023	at Marist	L	56-63	609
01/13/2023	Manhattan	L	57-62	1251
01/15/2023	Quinnipiac	L	51-58	1492

2022-23 BOX SCORES



Official Basketball Box Score - Final
Mount St. Mary's at West Virginia
11/07/22 WVU Coliseum, Morgantown, W.Va.
2022-23 Men's Basketball

Game Time: 7:00 PM
Game Duration: 2:18
Attendance: 9,960

Officials: Gary Maxwell, Tyler Kumpf, Steve Dine

Mount St. Mary's - 58

Record: 0-1

NO. Name	Min	FG	3P	FT	Rebounds		Fouls	TP	AS	TO	ST	Blocks	BA	+/-	
		M/A	M/A	M/A	OR	DR	TOT	PF							
11 George Tinsley	F 27:59	1-2	1-2	1-2	1	2	3	1	4	2	1	3	1	0	-9
42 Malik Jefferson	F 22:11	3-8	0-0	2-2	4	3	7	5	2	8	1	3	0	0	-18
1 Dakota Leffew	G 33:30	5-12	2-4	0-0	0	0	0	1	0	12	2	3	1	0	-14
2 Deandre Thomas	G 25:23	2-8	2-5	0-0	0	2	2	0	1	6	1	3	0	0	-16
5 Jalen Benjamin	G 32:50	4-13	3-6	7-10	1	1	2	4	9	18	3	1	2	0	-13
24 Frantisek Barton	23:41	0-4	0-1	1-6	3	1	4	2	5	1	0	0	0	1	-5
45 Xavier Lipscomb	11:07	1-1	1-1	0-0	0	1	1	2	3	1	3	0	0	0	-6
3 Jaylin Gibson	12:55	1-4	1-2	1-2	0	1	1	3	2	4	1	2	0	0	-4
12 Jedy Cordila	07:40	1-2	0-0	0-0	0	1	1	4	0	2	0	0	0	0	-3
4 Dola Adebayo	00:44	0-1	0-0	0-0	0	0	0	0	0	0	0	0	0	1	-2
Team					3	4	7	0	0	0	1				
Totals		18-55	10-21	12-22	13	15	28	21	58	11	17	6	2	4	-18

Shooting By Period		
1st FG%	6-28	21.4%
2nd FG%	4-12	33.3%
3rd FG%	10-27	44.4%
4th FG%	6-10	60.0%
FT%	10-16	62.5%
GM FG%	18-55	32.7%
3PT%	10-21	47.6%
FT%	12-22	54.5%
Dear Dad Bledsoe		

Technical Fouls: Benjamin 2nd 10:39 Coach 2nd 10:39

West Virginia - 76

Record: 1-0

													Shooting By Period		
NO. Name	Min	FG	3P	FT	Rebounds	Fouls	TP	AS	TO	ST	Blocks	+/-	1st	2nd	3rd
		M/A	M/A	M/A	OR DR TOT	PF					BS BA		FG%	3P%	FT%
1 Emmitt Matthews Jr.	F 31:29	6-10	1-3	2-2	1 6 7	0 3	15	5	2	2	0 0	15	3PT%	21%	15.4%
15 Jimmy Bell Jr.	F 12:07	0-0	0-0	0-0	2 5 7	3 1	0	1	4	1	0	11	FG%	0%	66.7%
0 Kedrian Johnson	G 19:24	2-7	1-3	2-2	0 0 0	4 2	7	3	1	2	0 0	15	3PT%	15.2%	57.1%
8 Kobe Johnson	G 14:50	2-2	0-0	0-0	0 0 0	0 0	4	0	2	0	0 0	-1	3PT%	4%	57.1%
10 Erik Stevenson	G 18:16	4-6	1-3	1-2	0 3 3	4 1	10	2	2	2	0 0	-1	3PT%	12.1%	75.1%
11 Mohamed Waigue	19:32	4-5	0-0	1-3	6 3 9	4 2	9	1	4	2	2	1	GM FG%	28.57	49.1%
5 Joe Toussaint	17:07	2-7	0-1	4-4	0 3 3	4 3	8	1	0	1	0	7	3PT%	30%	30.0%
14 Seth Wilson	22:38	3-7	1-4	0-0	1 0 1	0 1	7	2	0	1	0	13	FT%	14.9%	73.1%
22 Josiah Harris	15:02	0-5	0-3	1-2	2 3 5	0 2	1	0	0	0	0	-8	Dead Ball Rebounds: 3		
3 Tre Mitchell	14:10	4-7	2-3	3-4	1 2 3	3 3	12	2	2	0	0	9			
32 James Okonkwo	15:25	1-1	0-0	0-0	2 3 5	0 4	2	0	0	0	2	0			
Team		0	2	2	0	0	0	0	0	0	0	0			
Totals		28-57	6-20	14-19	15	30	45	22	76	17	18	11	4	2	18

Technical Fouls: Stevenson 2nd 10:39

	MSM	WVU
Biggest lead	2 (1 st 14:11) 19 (2 nd 0:48)	
Best Scoring Run	6 (1 st 14:11) 15 (1 st 1:53)	
Lead Changes	2	
Times Tied	2	
Time with Lead	00:27 35:35	
Points from Turnovers	9 19	
Paint	10 32	
Second Chance	9 17	
Fast Breaks	3 15	
Bench	10 40	
MSM	18	40
WVU	30	46
TOT		58



Official Basketball Box Score - Final
McDaniel at Mount St. Mary's
11/15/22 Knott Arena, Emmitsburg
2022-23 Men's Basketball

Game Time: 7:00 PM
Game Duration: 1:45
Attendance: 1,990

Officials: Mike McCloskey, Steven Perry, Jr., Vasil Mallos

McDaniel - 38

Record: 2-0

NO. Name		Min	FG	3P	FT	Rebounds			Fouls	TP	AS	TO	ST	Blocks		+/-	Shooting By Period		
						MA	OR	DR						TOT	BS		BA	1st FG	9-30
21 David Smoot	F	24:31	0-2	0-1	0-0	0	1	1	3	0	0	0	0	3	0	-21	3PT%	38 37.5	
42 Jonas Sujeta	F	24:38	2-8	1-3	0-0	1	5	6	2	0	5	3	0	0	0	-24	3PT%	44 46.6	
1 Charles Carter	G	24:58	1-10	1-5	2-2	2	5	7	0	5	1	1	1	0	0	-25	2nd FG%	5:29 21.7	
11 Carter Truby	G	20:46	1-5	0-2	0-0	0	3	3	0	2	2	1	2	0	0	-21	3PT%	1:11 9.1	
14 Jeong Hwang	G	20:39	3-8	1-4	2-5	0	2	2	1	2	9	0	1	2	0	-19	3PT%	2:28 2.5	
0 Lorin Hall		19:59	0-4	0-1	0-0	0	3	3	1	1	0	2	2	0	0	-2	GM FG%	14:53 26.4	
20 Joey Reeling		10:22	0-2	0-1	0-0	0	1	1	0	0	0	0	0	0	0	-5	3PT%	4:19 21.1	
5 Russell Dandridge		10:26	0-2	0-1	1-2	0	1	1	0	1	0	0	0	0	0	1	0	FG	6:14 42.9
22 Jahdel Darego		12:44	2-3	0-0	0-0	1	1	2	0	4	0	0	0	0	0	1			
4 Christian Taylor		18:35	4-7	0-0	1-2	0	1	1	1	9	0	3	2	2	0	2			
12 Justin Wunder		02:38	0-0	0-0	0-0	0	0	0	0	0	0	0	0	0	0	1			
1 Drew Colman		02:16	1-2	1-1	0-0	0	0	0	0	3	0	0	0	0	0	1			
25 David Kearney		01:47	0-0	0-0	0-0	0	0	0	0	0	0	0	0	0	0	1			
3 Kevin Connelly		02:09	0-0	0-0	0-0	0	0	0	0	0	0	0	0	0	0	1			
3 Kevin Saly		01:50	0-0	0-0	0-2	0	0	0	1	0	0	0	0	0	0	1			
15 Tyler Bramblett		00:50	0-0	0-0	0-0	0	0	0	0	0	0	0	0	0	0	0			
23 Matt Kearney		00:51	0-0	0-0	0-0	0	0	0	0	0	0	0	0	0	0	0			
Team																			
Totals			14-53	4-19	6-14	9	29	38	11	14	38	4	12	5	3	6	-22		

Technical Fouls: NONE

Mount St. Mary's - 60

Record: 1-2

													Shooting By Period					
NO. Name	Min	FG	3P	FT	Rebounds	Fouls	TP	AS	TO	ST	Blocks	+/-	1st	FG	3P	FT		
		M/A	M/A	M/A	OR DR TOT	PF					BS BA							
11 George Tinsley	F 27:28	2-5	0-1	0-0	5 3 8	2	1	4	1	2	2	2	19	3PT%	5-14	37.5%		
42 Malik Jefferson	F 22:41	6-6	0-0	1-3	2 6 8	0	3	13	0	0	0	2	23	1st	24	50		
1 Dakota Leffew	G 28:16	4-15	2-10	0-0	0 3 3	1	0	10	1	1	1	0	15	2nd FG	13-30	43.3%		
2 Deandre Thomas	G 19:39	1-4	1-2	0-0	0 1 1	3	0	3	3	0	0	0	29	3rd FG	1-13	7.7%		
5 Jalen Benjamin	G 27:13	8-14	2-6	0-1	0 7 7	2	4	19	8	2	3	0	27	4th FG	2-4	50%		
23 Josh Reaves	17:32	2-8	1-5	0-0	0 1 1	0	0	5	2	0	0	0	-11	GM FG%	25-63	40.0%		
24 Frantisek Barton	15:55	0-0	0-0	2-2	2 3 5	0	1	2	1	0	0	0	-3	3rd FG	6-27	22.2%		
4 Dola Adebayo	12:32	0-1	0-0	1-2	1 2 3	1	2	1	0	3	0	1	0	FT	4-8	50.0%		
45 Xavier Lipscomb	16:59	1-4	0-1	0-0	0 5 5	1	0	2	0	1	0	0	1	Free Ball Rebounds:				
3 Jaylin Gibson	05:43	0-1	0-1	0-0	0 0 0	2	0	0	1	1	0	0	-4					
13 Justin Gielen	01:50	1-1	0-0	0-0	0 0 0	0	0	2	0	1	0	0	-1					
15 Amir Dade	01:24	0-2	0-0	0-0	1 1 2	1	0	0	0	0	0	0	2					
25 Antonio Foxwell	01:24	0-0	0-0	0-0	0 1 1	0	0	0	0	0	0	0	2					
5 Winston Moore	01:24	0-1	0-1	0-0	0 0 0	1	0	0	0	0	0	0	2					
Team																		
Totals		25-62	6-27	4-8	11 33 44	14	11	60	17	9	8	6	3	22				

Technical Fouls: NONE

	McD	Mount
Biggest lead	0 (1 st 20:00) 23 (2 nd 6:00)	
Best Scoring Run	7 (1 st 13:25) 13 (1 st 16:50)	
Lead Changes	0	
Times Tied	0	
Time with Lead	00:00 39:49	
Points from Turnovers	5 12	
Paint	20 30	
Second Chance	11 5	
Fast Breaks	4 7	
Bench	17 12	
McD	25	13
Mount	31	29
TOT		60



Official Basketball Box Score - Final
Mount St. Mary's at Coppin St.
11/11/22 Physical Education Complex, Baltimore
2022-23 Men's Basketball

Game Time: 7:00 PM
Game Duration: 2:18
Attendance: 612

Officials: Jose Carron, Howard Davis, Larry Johnson

Mount St. Mary's - 78

Record: 0-2

Shooting By Period													
NO. Name	Min	FG	3P	FT	Rebounds	Fouls	TP	AS	TO	ST	Blocks	+/-	
		M/A	M/A	M/A	OR DR TOT	PF					BS BA		
11 George Tinsley	F 37:23	6-12	0-4	1-1	4 7 11	2 2	13	1	1	3	3	1	-6
24 Frantisek Barton	F 27:54	4-6	0-0	1-2	3 3 6	3 2	9	2	2	0	0	0	4
42 Malik Jefferson	F 18:49	3-7	0-0	0-0	6 5 11	4 0	6	2	3	0	1	1	-5
1 Dakota Leffew	G 37:38	5-18	4-11	3-3	0 3 3	2 1	17	2	5	1	0	-3	
5 Jalen Benjamin	G 36:38	9-21	2-8	5-7	0 2 2	2 9	23	6	5	1	0	3	-4
45 Xavier Lipscomb	12:29	0-1	0-0	2-3	0 1 1	1 1	1	2	1	0	0	0	-1
3 Jaylin Gibson	05:37	0-1	0-1	0-0	0 1 1	1 1	1	0	1	0	0	0	-6
23 Josh Reaves	18:11	3-6	2-4	0-3	1 0 1	2 1	8	1	3	0	0	0	-3
12 Jedy Cordila	05:20	0-0	0-0	0-0	0 0 0	0 0	0	0	0	0	0	0	-1
Team		7	2	9	4	0	0	0	1	0	0	0	0
Totals		29-72	8-28	12-19	21 24 45	17 17	78	18	18	5	5	5	-5

Deed Ball Rebounds: 2, 1

Technical Fouls: Reaves 2nd 14:41 Leffew 2nd 10:11

Coppin St. - 83

Record: 1-8

No. Name	Min	FG		3P		FT		Rebounds		Fouls		TP	AS	TO	ST	Blocks		+/-	Shooting By Period			
		M	A	M	A	M	A	OR	DR	TOT	PF					FO	BS		BA	1st	FG%	1st
24 Daniel Titus	F 12:01	0-0	0-0	0-0	0-0	0-0	0-0	1	1	0	1	0	1	1	0	0	0	6	3PT%	5.0	50.0	0%
35 Justin Winston	F 25:27	6-9	1-2	0-0	1	7	8	0	0	13	2	1	0	1	0	1	0	9	3PT%	1.2	50%	0%
3 Sam Sessions	G 37:55	9-22	3-6	7-9	2	5	28	5	4	2	0	5	8	2	0	1	1	9	2nd	FG%	17.31	56.8%
4 Nersiah Tark	G 37:43	5-12	1-4	4-8	0	4	4	2	5	15	3	5	3	3	0	3	11	3rd	FG%	28	37.5%	
10 Kam Ron Blue	G 25:03	4-6	2-4	0-0	0	1	1	2	0	10	0	2	2	0	0	9	9	3PT%	12.19	63.2%	0%	
1 Justin Steers	20:20	6-7	0-0	2-4	3	7	10	2	4	14	3	2	1	1	0	1	-1	GM FG%	31.61	50.8%	0%	
25 Isaiiah Gross	11:40	0-0	0-0	0-0	1	0	1	3	1	0	0	0	0	1	0	8	8	3PT%	8.18	44.4%	4.4%	
2 Mike Hood	10:43	0-4	0-1	0-0	0	1	1	0	1	0	0	0	0	0	0	-9	-9	3PT%	13.21	61.9%	0%	
13 Alex Rojas	14:43	1-1	1-1	0-0	1	1	2	2	0	3	0	0	0	0	0	0	0	Dead Ball Rebounds:	3.0		0%	
33 Luka Tekavic	04:25	0-0	0-0	0-0	0	0	0	4	0	0	0	0	1	1	0	0	-6					
Team					3	1	4	0	0	0	0	0	0	0	0	0	0					
Totals		31-61	8-18	13-21	10	27	37	18	83	14	16	10	5	5	5	-5	-5					

Technical Fouls: Tekavcic 2nd 10:11

	MSM	CSU	Period by Period Scoring		
Biggest lead	4 (1 st 17:04)	7 (2 nd 11:54)	Turnovers	12	18
Best Scoring Run	8 (2 nd 7:51)	8 (2 nd 12:33)	Paint	26	40
Lead Changes	15	12	Second Chance	16	17
Times Tied	10	10	Fast Breaks	1	17
Time with Lead	09:14	24:05	Bench	10	17

2022-23 BOX SCORES



Official Basketball Box Score - Final
Mount St. Mary's at Cal Poly
11/20/22 Mt. Airies Center, San Luis Obispo
2022-23 Men's Basketball

Game Time: 7:00 PM
Game Duration: 2:12
Attendance: 1,057

Officials: Juan Corral, Tim Martin, Levon Zakarian

Mount St. Mary's - 73

Record: 2-3

NO. Name	Min	FG	3P	FT	Rebounds	Fouls	TP	AS	TO	ST	Blocks	BS	BA	++
11 George Tinsley	F 32:33	3-7	1-3	4-5	0 4 4	3 4	11	1	0	0	1	0	3	
42 Malik Jefferson	F 27:06	7-9	0-0	0-0	1 7 8	2 0	14	1	0	1	1	0	7	
1 Dakota Leffew	G 36:07	5-9	3-7	3-3	0 4 4	2 1	16	4	5	1	0	0	0	
2 Deandre Thomas	G 24:32	0-7	0-6	4-4	2 2 4	4 2	4	1	1	0	0	0	0	
5 Jalen Benjamin	G 34:24	4-7	3-4	7-8	1 3 4	3 7	18	6	7	0	0	1	12	
24 Frankie Barton	11:46	0-2	0-0	0-0	0 2 2	4 0	0	0	1	0	0	1	-1	
12 Jedy Cordilla	10:45	2-5	0-0	0-0	2 1 3	2 2	4	0	0	0	0	0	8	
45 Xavier Lipscomb	05:26	0-2	0-1	0-0	0 0 0	0 1	0	0	1	0	0	0	-2	
3 Jaylin Gibson	15:06	2-2	1-1	1-2	0 2 2	2 3	6	2	0	0	0	0	4	
4 Dola Adebayo	02:15	0-0	0-0	0-0	0 1 1	0 0	0	0	0	0	0	0	-3	
Team					2 4 6	0	0	0	0	0	0	0	0	
Totals		23-50	8-22	19-22	8 30 38	22	73	15	15	2	2	2	5	

Technical Fouls: Benjamin 1st 9:16

Shooting By Period
1 st FG% 12-26 42.9%
3PT% 5-15 33.3%
FT% 1-1 100%
2 nd FG% 11-22 50.0%
3PT% 3-7 42.9%
FT% 19-21 85.7%
GM FG% 23-50 46.0%
3PT% 8-22 36.4%
FT% 19-22 86.4%
Dead Ball Rebounds: 0

Cal Poly - 68

Record: 1-3

NO. Name	Min	FG	3P	FT	Rebounds	Fouls	TP	AS	TO	ST	Blocks	BS	BA	++
15 Almayra Koroma	F 30:38	3-7	0-2	4-7	1 4 5	4 7	10	0	5	0	1	0	7	
2 Trevon Taylor	G 38:19	5-12	1-4	6-6	0 10 10	2 7	17	0	1	1	0	2	-6	
3 Kobe Sanders	G 32:18	3-7	2-5	1-2	0 1 1	3 2	9	1	1	2	0	0	4	
11 Aidan Priddy	G 14:28	0-1	0-0	0-0	0 1 1	0 0	1	1	0	0	0	0	-6	
12 Nick Fleming	G 13:18	1-3	0-1	0-0	1 1 1	2 0	2	1	3	2	0	0	-18	
1 Camren Pierce	25:13	4-6	1-2	0-1	0 1 2	4 1	9	5	1	1	0	0	11	
31 Chance Hunter	30:50	5-12	4-8	4-7	1 3 4	2 4	18	0	1	2	0	0	-3	
4 Brantly Stevenson	10:29	1-2	0-1	1-1	1 1 2	3 1	3	0	0	0	1	0	-5	
23 Bryan Penn-Johnson	02:02	0-1	0-0	0-0	0 0 0	0 0	0	0	0	0	0	0	-7	
5 Julien Franklin	02:25	0-0	0-0	0-0	0 0 0	0 0	0	0	0	0	0	0	-7	
Team					1 0 1	0	0	0	0	0	0	0	0	
Totals		22-51	8-23	16-24	5 22 27	20	22	58	8	13	8	2	2	-5

Technical Fouls: Koroma 1st 9:59

Biggest lead	MSM	CP
15 (2 nd 9:59)	3 (1 st 18:33)	
Best Scoring Run	9 (2 nd 9:59)	11 (2 nd 5:50)
Lead Changes	7	
Times Tied	3	
Time with Lead	32:15	05:19
Points from Turnovers	MSM 15	CP 9
Paint	MSM 24	CP 26
Second Chance	MSM 14	CP 7
Fast Breaks	MSM 8	CP 11
Bench	MSM 10	CP 30
Period by Period Scoring		
1st	2nd	TOT
MSM 30	43	73
CP 26	42	68



Official Basketball Box Score - Final
Mount St. Mary's at Pacific
11/20/22 Ave. of Sports Center, Stockton
2022-23 Men's Basketball

Game Time: 7:00 PM
Game Duration: 1:55
Attendance: 944

Officials: Casey McClellan, Ron Brokenbrough, Michael Mojica

Mount St. Mary's - 69

Record: 3-3

NO. Name	Min	FG	3P	FT	Rebounds	Fouls	TP	AS	TO	ST	Blocks	BS	BA	++
11 George Tinsley	F 22:44	2-4	0-1	0-0	2 1 3	4 1	4	0	2	0	1	1	5	
42 Malik Jefferson	F 23:06	5-7	0-0	2-5	3 7 10	4 5	12	4	1	0	0	1	-5	
1 Dakota Leffew	G 34:12	5-10	2-6	0-0	0 1 1	2 12	12	3	3	2	1	0	3	
2 Deandre Thomas	G 32:02	3-9	2-6	2-2	1 1 2	1 1	10	1	1	0	0	1	-1	
5 Jalen Benjamin	G 32:14	8-21	2-5	1-2	1 3 4	1 3	19	6	1	0	0	1	3	
24 Frankie Barton	22:05	1-3	0-0	0-2	1 4 5	3 1	2	2	2	2	2	1	4	
45 Xavier Lipscomb	07:10	2-2	2-2	0-0	0 2 2	0 0	6	1	0	1	0	0	3	
12 Jedy Cordilla	05:11	0-0	0-0	2-2	1 1 2	1 1	2	2	2	0	0	0	5	
4 Dola Adebayo	02:21	0-1	0-1	0-0	0 1 1	0 0	0	0	0	0	0	0	1	
3 Jaylin Gibson	18:55	1-4	0-2	0-0	0 2 2	3 2	2	1	1	0	0	0	2	
Team					4 3 7	0	0	0	0	0	0	0	0	
Totals		27-61	8-23	7-13	13 26 39	19	16	69	20	13	5	4	5	4

Technical Fouls: Benjamin 1st 10:49

Shooting By Period
1 st FG% 14-29 48.3%
3PT% 6-14 42.9%
FT% 3-4 75%
2 nd FG% 13-32 40.6%
3PT% 2-9 22.2%
FT% 4-9 44.4%
GM FG% 27-61 44.3%
3PT% 8-23 34.8%
FT% 7-13 53.8%
Dead Ball Rebounds: 2

Pacific - 65

Record: 2-3

NO. Name	Min	FG	3P	FT	Rebounds	Fouls	TP	AS	TO	ST	Blocks	BS	BA	++
15 Sam Freeman	C 17:16	2-3	0-0	0-0	3 4 7	0 1	4	0	0	0	0	0	3	
1 Donovan Williams	G 31:04	2-7	0-0	8-11	4 6 10	4 9	12	0	1	2	0	0	3	
3 Tyler Beard	G 31:43	8-11	0-2	0-0	2 3 5	1 0	16	2	2	0	1	1	-4	
12 Jordan Ivy-Curry	G 22:40	6-15	0-3	3-3	0 0 0	3 2	15	1	1	0	0	2	6	
21 Luke Avaldcovic	G 29:21	2-7	2-6	0-0	0 3 3	0 0	6	1	2	0	0	0	1	
0 Greg Outlaw	09:32	0-1	0-0	0-0	1 1 2	0 0	0	2	0	1	0	0	-7	
13 Cam Denson	23:07	1-7	0-2	0-0	2 5 7	1 4	1	2	0	1	2	1	-6	
25 Nick Blake	13:03	4-7	1-3	0-3	0 1 1	0 4	9	0	0	0	2	0	-10	
3 Judson Martindale	10:57	0-2	0-2	1-1	0 0 0	2 2	1	1	2	2	0	0	-5	
4 Mos Odum	08:17	0-2	0-1	0-0	1 2 3	0 0	0	0	1	0	0	0	0	
Team					2 0 2	0	0	0	0	0	0	0	0	
Totals		25-62	3-19	12-18	14 25 39	16	19	65	5	12	7	5	4	-4

Technical Fouls: NONE

Shooting By Period
1 st FG% 14-34 41.2%
3PT% 3-13 23.1%
FT% 2-6 33.3%
2 nd FG% 11-28 39.3%
3PT% 0-6 0.0%
FT% 10-12 83.3%
GM FG% 25-62 40.3%
3PT% 3-19 15.8%
FT% 12-18 66.7%
Dead Ball Rebounds: 2

Biggest lead	MSM	PAC
11 (2 nd 11:31)	4 (1 st 18:09)	
Best Scoring Run	7 (1 st 1:47)	8 (2 nd 0:39)
Lead Changes	7	
Times Tied	4	
Time with Lead	32:56	03:50
Points from Turnovers	MSM 32	PAC 14
Paint	MSM 32	PAC 40
Second Chance	MSM 12	PAC 9
Fast Breaks	MSM 4	PAC 7
Bench	MSM 12	PAC 33
Period by Period Scoring		
1st	2nd	TOT
MSM 37	32	69
PAC 33	32	65



Official Basketball Box Score - Final
Mount St. Mary's at Navy
11/26/22 Alumni Hall, Annapolis, Md.
2022-23 Men's Basketball

Game Time: 11:02 AM
Game Duration: 1:41
Attendance: 793

Officials: King Whelstone, Andrew Mairs, Jermaine Rogers

Mount St. Mary's - 59

Record: 3-4

NO. Name	Min	FG	3P	FT	Rebounds	Fouls	TP	AS	TO	ST	Blocks	BS	BA	++
11 George Tinsley	F 26:49	4-6	1-2	0-0	2 4 6	1 3	9	1	1	1	2	0	-18	
42 Malik Jefferson	F 10:55	1-5	0-0	0-0	0 0 0	3 0	2	1	1	0	0	0	-13	
1 Dakota Leffew	G 27:53	4-9	1-4	1-2	0 3 3	1 0	10	0	4	0	0	0	-18	
2 Deandre Thomas	G 31:15	0-5	0-0	1-1	1 2 0	1 0	4	3	2	0	0	0	-8	
5 Jalen Benjamin	G 30:15	6-13	0-3	0-0	1 3 4	2 7	12	3	4	0	0	0	-19	
24 Frankie Barton	12:34	3-4	0-0	2-2	0 3 3	2 1	8	1	1	0	0	0	1	
45 Xavier Lipscomb	10:57	1-1	0-0	0-0	0 0 0	0 0	2	0	0	0	0	0	-3	
3 Jaylin Gibson	10:46	1-2	0-0	1-2	0 0 0	0 2	1	3	0	0	0	0	-9	
12 Jedy Cordilla	14:30	3-3	0-0	0-0	0 2 2	0 0	6	0	0	0	0	0	1	
4 Dola Adebayo	12:22	1-0	0-0	5-6	2 0 2	1 3	7	0	0	0	0	0	1	
13 Justin Gielen	11:44	0-0	0-0	0-0	0 3 3	1 0	1	0	0	0	0	0	5	
Team					0 3 3	0	0	0	0	0	0	0	0	
Totals		24-50	2-10	9-12	6 22 28	13	16	59	10	14	3	2	0	-16

Technical Fouls: NONE

Navy - 75

Record: 5-1

NO. Name	Min	FG	3P	FT	Rebounds	Fouls	TP	AS	TO	ST	Blocks	BS	BA	++
5 Tyler Nelson	F 21:24	7-8	4-4	0-0	1 3 4	4 0	18	2	1	1	0	0	13	
31 Daniel Deaver	F 31:24	7-11	0-1	0-0	2 4 6	1 3	14	6	2	3	0	0	17	
0 Austin Inge	G 19:12	4-6	0-1	0-1	0 0 0	3 2	8	2	1	0	0	0	9	
3 Sean Yoder	G 16:34	0-8	0-4	0-0	1 3 4	0 0	0	1	1	1	0	1	10	
14 Kam Summers	G 28:47	6-8	2-4	0-0	3 2 5	2 0	14	0	1	1	0	0	15	
1 Austin Benigni	20:48	2-4	0-0	0-0	0 0 0	1 3	4	5	0	0	0	1	7	
10 Christian Jones	14:40	1-4	0-2	1-3	0 4 4	1 3	3	0	0	1	0	0	9	
21 Patrick Dorsey	21:23	3-6	0-3	2-4	3 3 5	1 2	8	0	0	1	0	0	3	
35 Nate Allison	06:52	0-2	0-0	0-0	0 0 0	0 0	1	0	0	0	0	0	0	
22 Mac MacDonald	15:28	2-4	2-4	0-0	0 2 2	0 0	6	0	1	0	0	0	-1	
30 Mike Woods	01:44	0-1	0-1	0-0	0 0 0	0 0	0	0	0	0	0	0	-1	
34 Mitch Fischer	01:44	0-0	0-0	0-0	0 0 0	1 0	0	0	0	0	0	0	-1	
Team					1 0 1	0	0	0	0	0	0	0	0	
Totals		32-62	8-24	3-8	10 21 31	17	13	75	16	8	8	0	2	16

Technical Fouls: Nelson 2nd 9:25

2022-23 BOX SCORES



Official Basketball Box Score - Final
Rider at Mount St. Mary's
12/02/22 Knott Arena, Emmitsburg
2022-23 Men's Basketball

Game Time: 4:00 PM
Game Duration: 2:03
Attendance: 1,363

Officials: Carl Luciano, Matt Lavigne, Jason Bradwell

Rider - 68

Record: 3-4 (1-0)

NO. Name	Min	FG	3P	FT	Rebounds	Fouls	TP	AS	TO	ST	Blocks	+/-
		M-A	M-A	M-A	OR DR TOT	PF FO					BS BA	
5 Mervin James	F 34:19	4-13	0-1	6-6	4 3 7	4 3 14	1	2	1	1	0 1	1
13 Ajiri Ogemuno-Johnson	F 22:51	2-3	0-0	2-3	2 1 3	2 2 5	0	1	4	0	0 0	-9
2 Allen Powell	G 35:33	4-13	3-6	2-2	1 2 3	4 3 13	1	2	1	0	0 0	-3
15 Allen Bertrand	G 22:00	2-5	0-0	2-3	0 1 1	3 3 6	0	1	0	0	0 0	-11
55 Dwight Murray, Jr.	G 36:50	6-15	2-6	5-7	1 7 8	1 3 19	3	3	2	0	1 1	1
11 Tyrel Bladen	08:53	2-3	0-0	0-0	2 0 2	1 0 4	1	1	0	0	0 0	9
12 Zahron Blue	10:51	0-2	0-1	0-0	1 0 1	0 0 0	0	0	0	0	0 0	11
3 Corey McKelthan	16:31	2-3	1-1	1-2	0 0 0	1 1 6	1	0	0	0	0 0	5
33 Tariq Ingraham	07:50	0-0	0-0	0-0	0 0 0	0 0 0	0	0	0	0	0 0	1
35 Nehemiah Benson	03:22	0-1	0-0	0-0	0 2 2	1 0 0	0	1	1	0	0 0	0
Team					5 2 7	0	0	0	0	0	0 0	
Totals		22-58	6-15	18-23	16 18 34	15 15 68	7	10	8	1	1 3	

Technical Fouls: NONE

Mount St. Mary's - 65

Record: 4-5 (1-1)

NO. Name	Min	FG	3P	FT	Rebounds	Fouls	TP	AS	TO	ST	Blocks	+/-
		M-A	M-A	M-A	OR DR TOT	PF FO					BS BA	
11 George Tinsley	F 33:31	1-1	0-0	0-0	2 5 7	0 1 1	2	2	2	0	0 0	5
24 Frankie Barton	F 20:10	2-2	0-0	0-0	2 1 3	4 1 4	1	3	0	1	0 0	4
42 Malik Jefferson	F 30:53	5-13	0-0	3-5	4 4 8	3 3 13	3	1	0	0	0 0	-13
2 Deandre Thomas	G 37:33	5-12	4-8	0-0	1 2 3	3 2 14	7	5	0	0	0 0	-1
5 Jalen Benjamin	G 39:09	7-14	3-5	1-1	0 5 5	2 7 18	0	4	1	0	0 0	-1
12 Jedy Cordila	13:21	3-2	1-1	2-2	1 2 3	1 1 7	0	0	0	0	0 0	-9
45 Xavier Lipscomb	04:24	0-3	0-0	0-0	0 0 0	0 0 0	0	0	0	0	0 0	-1
3 Jaylin Gibson	20:59	1-4	1-4	4-4	0 2 2	2 3 7	0	2	1	0	0 0	0
Team					2 2 4	0	0	1	0	0	0 0	
Totals		23-51	9-18	10-12	12 23 35	15 18 65	13	18	2	1	1 3	

Technical Fouls: Benjamin 2nd 17:07

	RIDER	MOUNT
Biggest lead	7 (2 nd 6:42)	7 (1 st 3:31)
Best Scoring Run	9 (2 nd 6:42)	8 (1 st 14:54)
Lead Changes	12	
Times Tied	8	
Time with Lead	09:21	22:03

Points from Turnovers	RIDER	MOUNT
	24	11
Paint	20	26
Second Chance	19	11
Fast Breaks	20	0
Bench	10	14

Period by Period Scoring		1st	2nd	TOT
RIDER	37	31	68	4
MOUNT	39	28	65	17

Shooting By Period	1 st	2 nd	3 rd	4 th	OT
FG%	15-26	57.7%			
3PT%	7-6	87.5%			
FT%	2-2	100%			
GM FG%	8-25	32.0%			
3PT%	2-10	20.0%			
FT%	8-10	80%			
GM FG%	23-51	45.1%			
3PT%	9-18	50.0%			
FT%	10-12	83.3%			

Dead Ball Rebounds: 0



Official Basketball Box Score - Final
American at Mount St. Mary's
12/02/22 Knott Arena, Emmitsburg
2022-23 Men's Basketball

Game Time: 7:00 PM
Game Duration: 1:57
Attendance: 1,577

Officials: Evan Burroughs, Adam Vanderburgh, Tony Grop

American - 69

Record: 6-2

NO. Name	Min	FG	3P	FT	Rebounds	Fouls	TP	AS	TO	ST	Blocks	+/-
		M-A	M-A	M-A	OR DR TOT	PF FO					BS BA	
15 Matt Rogers	F 27:56	7-9	2-2	0-0	2 4 6	4 1 16	2	3	1	0	0 1	1
2 Jaxon Knotek	G 24:43	4-9	0-3	0-0	1 3 4	1 0 8	1	2	0	0	1 4	1
1 Dakota Leflew	G 25:23	2-4	1-2	0-2	0 4 4	2 2 5	2	2	1	0	0 2	2
12 Geoff Sprouse	G 34:37	4-10	2-6	1-2	0 0 0	1 1 11	3	0	1	0	0 8	8
23 Elijah Stephens	G 34:38	0-3	0-1	4-5	0 2 2	3 4 4	4	4	6	4	0 1	1
14 Johnny O'Neill	23:38	5-6	4-4	4-6	2 6 8	4 5 18	1	4	1	0	0 13	13
20 Lorenzo Donado	17:01	1-2	1-2	0-0	0 2 2	0 0 3	3	3	2	2	0 0	8
44 Jermaine Ballisager Webb	12:04	2-4	0-0	0-0	1 0 1	0 0 4	2	1	0	0	1 7	7
Team					0 3 3	0	0	0	0	0	0 0	
Totals		25-47	10-20	9-15	6 24 30	15 13 69	18	20	11	1	3 8	

Technical Fouls: NONE

Mount St. Mary's - 61

Record: 4-6

NO. Name	Min	FG	3P	FT	Rebounds	Fouls	TP	AS	TO	ST	Blocks	+/-
		M-A	M-A	M-A	OR DR TOT	PF FO					BS BA	
11 George Tinsley	F 30:40	1-6	0-4	2-2	1 1 2	1 1 4	3	1	0	0	0 0	-7
42 Malik Jefferson	F 24:58	7-11	0-0	2-2	3 4 7	2 1 16	2	4	1	1	0 0	-9
1 Dakota Leflew	G 23:43	0-3	0-2	0-2	0 1 1	2 1 0	1	1	1	0	0 0	-7
2 Deandre Thomas	G 35:57	7-14	3-4	1-2	0 1 1	2 2 18	3	3	3	1	0 0	-6
5 Jalen Benjamin	G 09:23	0-1	0-0	0-0	0 0 0	0 0 1	1	0	2	0	0 0	-15
24 Frankie Barton	14:42	2-3	0-0	1-1	0 2 2	0 2 5	1	1	0	0	0 0	-5
45 Xavier Lipscomb	27:22	2-2	1-1	3-4	0 3 3	1 2 8	3	2	3	0	0 4	4
4 Dola Adebayo	00:34	0-0	0-0	0-0	0 0 0	0 0 0	0	0	0	0	0 0	-3
3 Jaylin Gibson	18:28	0-3	0-3	2-2	0 3 3	2 1 2	1	3	0	0	0 0	3
12 Jedy Cordila	15:01	3-6	0-0	2-2	1 2 3	1 4 8	0	0	1	1	1 4	1
13 Justin Glien	01:12	0-1	0-1	0-0	0 0 0	1 0 0	0	0	0	0	0 1	1
Team					0 1 1	0	0	0	0	0	0 0	
Totals		22-50	4-15	13-17	5 18 23	15 15 61	16	14	10	3	1 8	

Technical Fouls: NONE

	AMER	MOUNT
Biggest lead	15 (1 st 10:38)	0 (1 st 20:00)
Best Scoring Run	11 (1 st 10:38)	7 (1 st 8:48)
Lead Changes	0	
Times Tied	2	
Time with Lead	38:54	00:00

Points from Turnovers	AMER	MOUNT
	18	22
Paint	26	26
Second Chance	9	6
Fast Breaks	4	8
Bench	25	23

Period by Period Scoring		1st	2nd	TOT
AMER	34	35	69	
MOUNT	24	37	61	



Official Basketball Box Score - Final
Loyola Maryland at Mount St. Mary's
12/10/22 Knott Arena, Emmitsburg
2022-23 Men's Basketball

Game Time: 7:00 PM
Game Duration: 1:56
Attendance: 2,002

Officials: Mike McCloskey, Steve Perry, Jossan Vega

Loyola Maryland - 34

Record: 4-7

NO. Name	Min	FG	3P	FT	Rebounds	Fouls	TP	AS	TO	ST	Blocks	+/-
		M-A	M-A	M-A	OR DR TOT	PF FO					BS BA	
10 Golden Dike	F 24:52	0-3	0-0	0-3	2 7 9	1 4 0	0	2	1	2	1 1	-1
13 Markese Redding	F 17:04	1-4	0-1	2-2	0 3 3	2 1 4	4	0	1	1	1 0	0
2 Jaylin Andrews	G 23:25	1-7	0-4	0-0	1 0 1	3 0 2	0	0	0	0	0 0	-19
12 Deon Perry	G 19:39	3-5	1-2	2-2	0 0 0	0 1 9	1	0	1	0	0 0	-7
25 Kenneth Jones	G 23:20	0-6	0-4	0-0	0 6 6	1 1 0	1	4	3	0	0 0	-21
14 Garrett Brennan	16:51	1-6	0-2	0-0	2 0 2	3 2 2	0	1	2	0	1 0	-5
4 Alonso Faure	15:08	2-4	0-0	0-0	1 0 1	2 0 4	0	1	1	0	0 0	-16
20 Chris Kuzemka	25:33	2-6	1-4	4-5	1 1 2	1 2 9	0	1	1	1	0 0	-9
5 Isaiah Alexander	06:34	0-0	0-0	0-0	0 0 0	0 0 0	0	1	0	0	0 0	-1
15 Tyson Commander	19:45	1-4	0-2	0-0	0 0 0	1 0 2	1	2	0	0	0 0	-4
22 Samuel Gibbs	07:48	1-1	0-0	0-0	0 1 1	0 0 2	0	0	1	0	0 0	-2
55 Alex Jackson	00:01	0-0	0-0	0-0	0 0 0	0 0 0	0	0	0	0	0 0	0
Team					1 1 2	0	0	2	0	0	0 0	
Totals		12-46	2-19	8-12	8 19 27	14 11 34	4	14	11	3	2 17	

Technical Fouls: NONE

Mount St. Mary's - 51

Record: 5-6

NO. Name	Min	FG	3P	FT	Rebounds	Fouls	TP	AS	TO	ST	Blocks	+/-
		M-A	M-A	M-A	OR DR TOT	PF FO					BS BA	
11 George Tinsley	F 31:31	3-9	0-1	0-0	6 2 8	2 3 6	2	0	1	0	0 0	16
24 Frankie Barton	F 16:15	0-5	0-0	0-0	0 0 0	0 1 0	0	1	0	0	0 1	-7
42 Malik Jefferson	F 26:01	3-7	0-0	2-4	4 8 12	2 8 1	3	1	1	1	0 1	19
2 Deandre Thomas	G 31:20	1-6	1-4	1-2	0 3 3	1 1 4	3	4	2	0	0 0	18
45 Xavier Lipscomb	G 34:11	4-6	2-2	2-2	0 5 5	2 3 12	2	2	2	0	0 1	19
12 Jedy Cordila	21:15	4-7	0-0	4-4	1 5 6	2 1 12	0	1	0	1	0 8	8
13 Justin Glien	13:28	0-3	0-2	0-0	0 0 0	2 2 0	0	0	1	0	0 4	4
3 Jaylin Gibson	23:36	3-5	1-2	2-2	1 4 5	0 1 9	2	3	2	0	0 0	-17
4 Dola Adebayo	02:23	0-0	0-0	0-0	0 0 0	0 0 0	0	0	1	0	0 0	-9
Team					2 2 4	0	0	1	0	0	0 0	
Totals		18-48	4-11	11-14	14 29 43	11 14 51	10	16	9	2	3 17	

Technical Fouls: NONE

	LOYOLA	MOUNT
Biggest lead	2 (1 st 19:30)	26 (2 nd 2:24)
Best Scoring Run	7 (2 nd 1:25)	11 (1 st 0:53)
Lead Changes	3	
Times Tied	2	
Time with Lead	04:11	34:51

Points from Turnovers	LOYOLA	MOUNT
	11	10
Paint	16	26
Second Chance	2	22
Fast Breaks	5	2
Bench	19	21

Period by Period Scoring		1st	2nd	TOT
LOYOLA	10	24	34	
MOUNT	24	27	51	

Shooting By Period	1 st	2 nd	3 rd	4 th	OT
FG%	9-29	31.0%			
3PT%	1-5	20.0%			
FT%	5-8	62.5%			
GM FG%	9-19	47.4%			
3PT%	3-6	50.0%			
FT%	6-6	100%			
GM FG%	18-48	37.5%			
3PT%	4-11	36.4%			
FT%	11-14	78.6%			

2022-23 BOX SCORES



Official Basketball Box Score - Final
Mount St. Mary's at Howard
12/22/22 Bar Gymnasium, Washington
Howard vs. Mount St. Mary's

Game Time: 11:00 AM
Game Duration: 1:35
Attendance: 480

Officials: Quetz Crawford, Leon Sanford, Haywood Bostic

Mount St. Mary's - 62

Record: 5-8

NO.	Name	Min	FG	3P	FT	Rebounds	Fouls	TP	AS	TO	ST	Blocks	BS	BA	+	-
11	George Tinsley	F 34:05	4-8	0-3	0-0	3 3 6	2 1 8	1 1	1	1	0	0	0	0	-9	
42	Malik Jefferson	F 28:31	4-9	0-0	0-2	2 2 4	1 2 8	1 1	1	1	1	3	0	1		
1	Dakota Leflew	G 40:00	8-13	4-8	3-3	0 6 6	1 2 23	5 2	4	1	0	0	0	-1		
5	Jalen Benjamin	G 25:28	1-10	1-2	0-0	1 0 1	1 2 3	4 3	1	1	0	0	0	-10		
45	Xavier Lipscomb	G 30:48	4-8	0-1	0-0	0 7 7	3 2 8	5 4	5	0	0	0	0	3		
3	Jaylin Gibson	G 07:55	0-3	0-1	0-0	1 2 3	1 1 0	0 0	4	0	0	0	0	-1		
24	Frantisek Barton	01:53	0-0	0-0	0-0	0 0 0	0 0 0	0 0	0	0	0	0	0	-6		
12	Jedy Cordilla	13:15	3-3	0-0	0-0	1 2 3	3 0 6	1 1	2	0	0	0	0	7		
13	Justin Gielen	15:51	2-4	2-3	0-0	0 2 2	2 0 6	0 0	0	0	0	0	0	12		
4	Dola Adebayo	02:15	0-0	0-0	0-0	0 1 1	2 0 0	0 0	0	0	0	0	0	5		
Team						1 0 1	0 0	0	0	0	0	0	0			
Totals		28:58	7:18	3:5	9 25	34	14	10	62	17	17	12	4	1	-1	

Technical Fouls: NONE

Shooting By Period	1st	2nd	3rd	4th	OT
1st FG%	13-34	38.2%			
3PT%	3-8	37.5%			
FT%	0-2	0%			
2nd FG%	13-24	54.2%			
3PT%	4-10	40.0%			
FT%	3-3	100%			
GM FG%	26-58	44.9%			
3PT%	7-18	38.9%			
FT%	3-5	60.0%			
Dead Ball Rebounds:	1 0				

Howard - 63

Record: 7-8

NO.	Name	Min	FG	3P	FT	Rebounds	Fouls	TP	AS	TO	ST	Blocks	BS	BA	+	-
2	Steve Settle	F 31:14	1-7	0-2	0-0	0 5 5	0 1 2	0 2	2	0	0	0	0	-4		
22	Shy Odom	F 30:21	6-9	1-1	1-1	3 3 6	2 1 14	2 1	1	1	0	0	0	-9		
24	Jordan Wood	F 26:09	3-11	2-7	1-2	2 5 7	0 2 9	0 3	0	1	0	0	0	-10		
3	Elijah Hawkins	G 31:00	4-16	2-5	3-5	2 1 3	1 3 13	6 4	3	0	0	0	0	-10		
5	Jehali Williams	G 18:34	0-3	0-0	0-0	1 3 4	2 0 0	0 2	0	0	0	0	0	-18		
1	Khalil Robinson	19:06	1-3	1-1	0-0	0 1 1	2 0 3	2 0	1	1	0	0	0	3		
0	Marcus Dockery	13:11	4-7	2-4	0-0	0 2 2	1 0 10	0 2	1	0	0	0	0	8		
12	Kobe Dickson	03:46	0-1	0-0	1-2	1 1 2	0 0 1	1 0	0	0	0	1	1	-1		
34	Bryce Harris	12:13	2-3	0-1	2-2	3 0 3	3 6 2	1 3	0	0	0	0	0	7		
11	Olise Okojie	02:23	0-0	0-0	0-0	0 0 0	0 0 0	0 0	2	0	0	0	0	1		
4	Moses Stewart	05:53	2-2	0-0	1-1	0 1 1	0 1 5	1 0	0	0	0	0	0	9		
55	Freedom Rhames	06:10	0-0	0-0	0-0	0 0 0	2 2 0	0 1	1	0	0	0	0	9		
Team						3 2 5	0 0	0	0	0	0	0	0			
Totals		23:62	8:21	9:13	15 24	39	10	14	63	14	18	11	4	1	-1	

Technical Fouls: NONE

MSM	HOW	Points from Turnovers	MSM/HOW	Period by Period Scoring
Biggest lead	2 (2nd 5:34)	12 (2nd 13:24)	Paint	34 28
Best Scoring Run	8 (1st 7:33)	10 (2nd 13:24)	Second Chance	4 17
Lead Changes	4		Fast Breaks	9 11
Times Tied	4		Bench	12 25
Time with Lead	02:45	33:01		



Official Basketball Box Score - Final
Mount St. Mary's at Niagara
12/31/22 Gallagher Center, Niagara University
2022-23 Men's Basketball

Game Time: 12:00 PM
Game Duration: 1:54
Attendance: 981

Officials: Andy O'Brien, Carl Luciano, Devon Mao

Mount St. Mary's - 55

Record: 5-9 (1-2)

NO.	Name	Min	FG	3P	FT	Rebounds	Fouls	TP	AS	TO	ST	Blocks	BS	BA	+	-
11	George Tinsley	F 38:27	3-7	0-2	2-2	1 4 5	2 3 8	1 3	0	0	0	0	0	-11		
24	Frantisek Barton	F 18:24	2-5	0-0	2-2	1 4 5	1 2 6	0 0	0	1	0	0	0	-8		
42	Malik Jefferson	F 18:18	2-6	0-0	1-2	1 1 2	2 1 5	0 0	0	0	0	0	0	-1		
1	Dakota Leflew	G 34:36	7-14	3-5	2-2	0 4 4	2 3 19	3 3	1	0	1	0	0	-12		
5	Jalen Benjamin	G 32:47	4-9	0-3	3-3	1 2 3	2 4 11	3 3	0	0	0	0	0	-15		
45	Xavier Lipscomb	28:19	1-1	1-1	0-0	0 4 4	3 1 3	1 4	0	0	0	0	0	3		
21	Jaylin Gibson	10:53	0-1	0-1	1-2	0 1 1	2 1 1	1 1	0	0	0	0	0	-2		
12	Jedy Cordilla	07:26	1-2	0-0	0-0	2 2 1	0 0 2	0 0	0	0	0	0	0	-1		
13	Justin Gielen	08:37	0-0	0-0	0-0	0 0 0	0 0 1	0 0	0	0	0	0	0	-8		
4	Dola Adebayo	01:14	0-0	0-0	0-0	0 0 0	0 0 0	0 0	0	0	0	0	0	-1		
Team						0 2 2	0 0	0	0	0	0	0	0			
Totals		20:45	4:12	11:13	4 24	28	16	15	55	9	13	1	2	2	-12	

Technical Fouls: NONE

Shooting By Period	1st	2nd	3rd	4th	OT
1st FG%	9-22	40.9%			
3PT%	0-4	0.0%			
FT%	9-10	90%			
2nd FG%	11-23	47.8%			
3PT%	4-8	50.0%			
FT%	2-3	66.7%			
GM FG%	20-45	44.4%			
3PT%	4-12	33.3%			
FT%	11-13	84.6%			
Dead Ball Rebounds:	2 0				

Niagara - 67

Record: 7-5 (2-1)

NO.	Name	Min	FG	3P	FT	Rebounds	Fouls	TP	AS	TO	ST	Blocks	BS	BA	+	-
22	Sam Iorio	F 28:45	4-8	2-3	2-3	1 4 5	0 3 12	2 0	3	1	1	0	0	1		
2	Lance Erving	G 19:35	1-2	1-1	0-0	0 0 0	1 1 3	2 1	1	0	0	0	0	4		
11	Aaron Gray	G 33:51	5-11	2-6	0-0	0 5 5	1 1 12	1 0	2	0	0	0	0	12		
14	David Mitchell	G 19:12	2-4	0-1	1-1	0 2 2	4 1 1	5 2	1	0	0	0	0	3		
21	Noah Thomasson	G 35:07	8-14	4-7	2-4	0 3 3	3 5 22	2 3	0	0	0	0	0	6		
1	Bryce Moore	31:46	4-8	3-4	0-0	2 0 2	3 3 12	11 0	2	1	0	0	0	7		
4	Braxton Bayless	11:51	1-2	0-0	0-0	0 3 3	1 2 2	1 0	1	0	0	0	0	1		
13	Touba Traore	07:21	0-0	0-0	0-0	0 1 1	1 0 0	0 0	0	0	0	0	0	8		
25	Joe Kasprzyk	12:32	0-2	0-1	0-0	1 0 1	1 1 1	0 1	0	0	0	0	0	8		
Team						1 3 4	0 0	0	0	0	0	0	0			
Totals		25:51	12:23	5:8	5 21	26	15	16	67	12	9	8	2	2	-12	

Technical Fouls: NONE

MSM	NIA	Points from Turnovers	MSM/NIA	Period by Period Scoring
Biggest lead	2 (1st 19:41)	15 (2nd 16:12)	Paint	22 24
Best Scoring Run	6 (2nd 14:34)	6 (1st 16:25)	Second Chance	9 6
Lead Changes	1		Fast Breaks	0 3
Times Tied	1		Bench	6 13
Time with Lead	00:20	39:05		



Official Basketball Box Score - Final
Mount St. Mary's at Canisius
01/02/23 Gallagher Center, Niagara University
2022-23 Men's Basketball

Game Time: 3:00 PM
Game Duration: 1:49
Attendance: 945

Officials: Tony Chiarza, Greg Evans, John Cahil

Mount St. Mary's - 64

Record: 6-9 (2-2)

NO.	Name	Min	FG	3P	FT	Rebounds	Fouls	TP	AS	TO	ST	Blocks	BS	BA	+	-
11	George Tinsley	F 36:23	7-13	2-4	0-0	3 2 5	0 2 16	3 2	3	0	1	0	0	14		
42	Malik Jefferson	F 16:40	1-3	0-0	0-0	0 4 4	0 1 2	1 4	1	0	0	0	0	4		
1	Dakota Leflew	G 39:27	5-12	3-8	0-0	2 2 1	0 13	1 1	0	0	0	0	0	4		
5	Jalen Benjamin	G 34:39	6-12	2-5	5-6	2 3 5	1 5 19	6 5	0	0	0	0	0	7		
45	Xavier Lipscomb	G 26:55	2-4	1-2	0-0	0 5 5	2 0 5	1 2	2	0	0	0	0	-6		
24	Frantisek Barton	25:55	2-4	0-0	0-0	2 2 2	1 4 0	0 2	0	0	0	0	0	-1		
3	Jaylin Gibson	19:03	1-6	1-3	2-2	0 3 3	4 2 5	2 1	3	0	0	0	0	-5		
12	Jedy Cordilla	01:58	0-0	0-0	0-0	0 0 0	0 0 1	0 0	0	0	0	0	0	-5		
Team						0 1 1	0 0	0	0	0	0	0	0			
Totals		24:54	9:22	7:8	5 22	27	11	11	64	14	15	9	0	4	-4	

Technical Fouls: NONE

Shooting By Period	1st	2nd	3rd	4th	OT
1st FG%	15-33	45.5%			
3PT%	4-11	36.4%			
FT%	2-2	100%			
2nd FG%	9-21	42.9%			
3PT%	5-11	45.5%			
FT%	5-6	83.3%			
GM FG%	24-54	44.4%			
3PT%	9-22	40.9%			
FT%	7-8	87.5%			
Dead Ball Rebounds:	2 3				

Canisius - 60

Record: 2-11 (0-4)

NO.	Name		Min	FG	3P	FT	Rebounds	Fouls	TP	AS	TO	ST	Blocks	BS	BA	+	-	
							OR	DR	PF	FF								
12	Bryce Okpoh	F	09:07	0-0	0-0	0-0	0	2	2	0	0	0	0	0	0	1	0	
2	Jamir Moultrie	G	25:17	5-10	1-3	0-0	1	1	1	2	11	2	1	0	0	0	-8	
3	Jordan Henderson	G	32:04	3-12	1-4	2-3	2	1	3	3	2	9	2	2	3	0	-3	
25	Xzavier Long	G	20:43	2-4	1-1	2-2	0	5	5	0	1	7	3	6	1	1	0	
44	Tahj Staveskie	G	17:17	2-7	1-3	0-0	1	2	3	0	1	5	1	1	1	0	-23	
0	Jacoco Fritz		30:50	4-9	1-3	0-0	2	1	3	2	2	9	2	0	3	0	0	
22	George Maslennikov		19:11	2-6	0-2	2-2	5	3	8	2	1	9	2	0	1	0	4	
0	Ter Drinkins		13:54	2-5	0-2	0-0	3	1	0	1	4	0	2	0	0	0	2	
21	TJ Danks		23:38	4-9	1-5	0-0	3	7	10	2	2	9	2	0	1	1	19	
5	Siem Uijtdaald		07:56	0-1	0-1	0-0	0	0	0	1	1	0	0	3	1	0	-1	
11	Michael DiGiulio		00:03	0-0	0-0	0-0	0	0	0	0	0	0	0	0	0	0	0	
Team							0	0	0	0	0	0	0	0	0			
Totals				24-63	6-24	6-7	13	23	36	11	11	60	13	16	10	4	0	-4

2022-23 BOX SCORES



Official Basketball Box Score - Final
Manhattan at Mount St. Mary's
01/15/23 Knott Arena, Emmitsburg
2022-23 Men's Basketball

Game Time: 7:00 PM
Game Duration: 1:53
Attendance: 1,251

Officials: Tony Chiazza, Mike Palus, Matt Lavigne

Manhattan - 62

Record: 6-10 (4-3)

NO.	Name	Min	FG M/A	3P M/A	FT M/A	Rebounds OR DR TOT	Fouls PF	TP	AS	TO	ST	Blocks BS BA	+/-					
23	Josh Roberts	F 38:12	6-9	0-0	2-2	6	7	13	2	3	14	0	1	2	2	0	9	
34	Logan Padgett	F 29:57	6-9	2-4	0-0	1	5	6	1	1	14	1	2	0	0	0	3	
3	Ant Nelson	G 36:56	7-17	2-5	4-5	1	6	7	4	7	20	6	6	3	0	1	9	
24	Marques Watson	G 26:38	1-7	0-3	2-4	0	3	3	1	2	4	3	4	1	1	2	1	
55	Nick Brennan	G 36:23	3-5	2-4	0-0	1	1	2	0	0	8	2	2	2	0	0	8	
1	Matthew Glassman	01:10	0-0	0-0	0-0	0	0	0	0	0	0	0	0	0	0	0	-5	
0	James Jewell	09:17	1-3	0-0	0-0	2	0	2	2	0	2	0	1	0	1	1	5	
14	Raziel Hayun	20:18	0-2	0-2	0-0	0	0	0	2	1	0	0	0	1	1	0	-3	
21	Adam Walden	01:09	0-0	0-0	0-0	0	0	0	0	0	0	0	0	0	0	0	-2	
Team						1	2	3				0				1		
Totals			24-52	6-18	8-11	12	24	36	12	14	62	12	17	9	5	4	5	

Technical Fouls: NONE

Mount St. Mary's - 57

Record: 6-11 (2-6)

NO.	Name	Min	FG M-A	3P M-A	FT M-A	Rebounds OR DR TOT	Fouls PF	TP	AS	TO	ST	Blocks BS BA	+/-					
11	George Tinsley	F 38:09	8-16	2-4	0-0	4	2	6	3	1	18	3	1	1	0	1	-5	
24	Frantisek Barton	F 26:32	0-4	0-0	0-0	3	2	5	1	0	0	2	1	1	2	1	1	
1	Dakota Leflew	G 37:02	3-12	2-7	2-2	0	2	2	4	3	10	3	3	2	1	0	-6	
2	Deandre Thomas	G 38:14	2-8	2-5	0-0	0	3	3	2	0	6	4	5	0	0	1	-5	
5	Jalen Benjamin	G 08:22	1-2	1-2	0-0	0	0	0	0	2	3	0	0	1	0	1	0	
12	Jedy Cordlia	13:38	2-4	0-0	2-2	4	2	6	1	2	6	0	2	0	0	0	-7	
45	Xavier Lipscomb	22:15	1-4	0-1	4-4	0	1	1	2	2	6	2	3	1	0	1	-7	
3	Jaylin Gibson	14:34	3-5	2-3	0-0	0	3	3	1	1	8	1	1	2	1	0	2	
4	Dola Adebayo	01:14	0-0	0-0	0-2	0	0	0	0	1	0	0	0	0	0	0	2	
Team						1	3	4				0				0		
Totals			20-55	9-22	8-10	12	18	30	14	12	57	15	16	8	4	5	-5	

Technical Fouls: NONE

	MC	MOUNT
Biggest lead	8 (2 nd 0:08)	8 (2 nd 10:57)
Best Scoring Run	10 (2 nd 0:08)	7 (1 st 7:11)
Lead Changes	5	
Times Tied		
Time with Lead	06:25	26:37

Points from	MC	MOUNT
Turnovers	21	17
Paint	30	14
Second Chance	12	13
Fast Breaks	6	11
Bench	2	20

Period by Period Scoring	TOT
1st	25
2nd	37
TOT	62
MC	25
MOUNT	37
TOT	62



Official Basketball Box Score - Final
Quinnipiac at Mount St. Mary's
01/15/23 Knott Arena, Emmitsburg
2022-23 Men's Basketball

Game Time: 2:00 PM
Game Duration: 1:52
Attendance: 1,482

Officials: Waly Rutocki, Nathan Hall, Jerry Heater

Quinnipiac - 58

Record: 14-5 (5-3)

NO.	Name	Min	FG M-A	3P M-A	FT M-A	Rebounds OR DR TOT	Fouls PF	TP	AS	TO	ST	Blocks BS BA	+/-				
11	Tymu Chenery	F 25:12	2-6	2-5	0-0	2	3	5	4	6	1	2	0	1	0	2	
24	Ke Niewski	F 25:07	3-8	1-4	0-2	1	5	6	1	3	7	0	1	1	1	0	-6
33	Paul Oleno	F 24:08	5-8	0-0	0-1	2	4	6	1	1	10	0	1	0	2	2	2
2	Matt Balanc	G 23:47	3-11	2-5	3-4	2	3	5	1	2	11	1	0	2	0	1	7
11	Dezi Jones	G 30:12	4-12	2-5	2-2	0	1	1	1	1	12	5	3	0	0	0	-6
5	Tyrese Williams	18:54	1-8	1-7	0-1	0	6	6	2	2	3	2	1	1	0	0	11
15	Luis Konright	28:09	1-5	0-1	2-6	0	1	1	2	3	4	4	1	2	0	0	9
23	Jamil Riggins	10:29	0-1	0-0	2-4	3	1	4	3	5	2	0	2	0	0	0	8
0	Alexis Reyes	16:02	0-1	0-1	3-4	1	2	3	0	3	3	1	0	0	0	0	8
Team						3	2	5				0				0	
Totals			19-60	8-28	12-24	14	28	42	15	20	58	14	11	6	4	3	7

Technical Fouls: NONE

Mount St. Mary's - 51

Record: 6-12 (2-5)

NO.	George	Min	FG	3P	FT	Rebounds	Fouls	TP	AS	TO	ST	Blocks	BA	+			
11	George Tinsley	F 37:27	0-8	0-3	0-0	4	6	10	2	1	0	0	0	2	0	0	-4
12	Jedy Cordlia	F 23:02	4-6	0-1	3-4	5	6	11	5	3	11	1	5	0	1	0	8
24	Frantisek Barton	F 22:15	1-3	0-1	0-0	0	3	3	1	0	2	1	1	0	0	1	-8
1	Dakota Leflew	G 38:06	7-14	2-4	2-3	0	3	3	2	5	18	1	5	1	0	2	-10
2	Deandre Thomas	G 31:02	5-12	1-2	0-0	0	4	4	4	3	11	4	3	0	0	0	-10
4	Dola Adebayo	09:06	1-4	0-1	0-0	1	3	4	3	0	2	0	0	0	2	1	-4
45	Xavier Lipscomb	21:09	1-5	1-3	0-0	0	1	1	1	0	3	0	0	2	0	0	-4
13	Justin Gielen	05:25	1-2	0-0	0-0	0	1	1	0	0	2	1	0	0	0	0	-4
3	Jaylin Gibson	12:28	1-5	0-2	0-0	0	1	1	2	0	2	3	2	0	0	0	1
Team						1	3	4				0				1	
Totals			21-59	4-17	5-7	11	31	42	20	15	51	11	17	5	3	4	-7

Technical Fouls: NONE

	QU	MOUNT
Biggest lead	7 (2 nd 5:26)	5 (2 nd 17:26)
Best Scoring Run	10 (2 nd 5:26)	8 (2 nd 17:26)
Lead Changes	17	
Times Tied	8	
Time with Lead	17:22	14:14

Points from	QU	MOUNT
Turnovers	11	13
Paint	20	20
Second Chance	12	4
Fast Breaks	15	0
Bench	12	9

Period by Period Scoring	TOT
1st	23
2nd	35
TOT	58
QU	23
MOUNT	35
TOT	58

