

MISSOURI STATE FOOTBALL

2022 MEDIA GUIDE





2022 BEARS FOOTBALL QUICK FACTS

UNIVERSITY INFORMATION
Year Founded
University Website
INTERCOLLEGIATE ATHLETICS Athletics SiteMissouriStateBears.com Director of AthleticsKyle Moats Phone(417) 836-5244 Faculty Athletics RepDr. James Hutter Ticket Office(417) 836-7678(888) 476-7849
MissouriStateBears.com/Tickets
ATHLETICS COMMUNICATIONS Main Office Phone
ROBERT W. PLASTER STADIUM Facility
TEAM INFORMATION & HISTORY 2021 MSU Season Record

Starters Returning/Lost*1//8
Offense 7 Defense 7 Specialists 3
Returning Offensive Starters7
Landon Bebee (OL), lan Fitzgerald (OL),
Sean Fitzgerald (OL), Ryan Suliafu (OL),
Jason Shelley (QB), Tyrone Scott (WR),
Kevon Latulas (RB)
Returning Defensive Starters7
Kevin Ellis (DL), Ikenna Ahumibe (DL),
Anthony Payne (DL), Ferrin Manulèleua (LB),
Montrae Braswell (CB), Kyriq McDonald (S),
Lemondre Joe (CB)
Returning Special Teams Starters3
Caden Bolz (LS), Grant Burkett (P),
Jose Pizano (K)
* Based on regular 2022 starters; Returning all-conference
players in bold
• •
Letterwinners Returning/Lost40/26
Offense 15/14 Defense 22/12
Special Teams 3/0
Additional Squad Members Returning14
First Year of Football1909
All-Time Record483-519-39, 110 yrs.
All-Time Playoff Record 1-4 (4 yrs.)
NCAA Playoffs 1989, 1990, 2020-21, 2021
140/1411 layono 1000, 1000, 2020 21, 2021
COACHING STAFF
Head CoachBobby Petrino
Alma MaterCarroll College, 1983
Record at MSU13-9 (.591), 3rd yr.
Career Record 132-65 (.670), 17th yr.
Football Office Phone(417) 836-5343
Defensive CoordinatorRyan Beard
Alma MaterWestern Kentucky, 2012
Safeties, 3rd season
Offensive CoordinatorNick Petrino
Alma MaterWestern Kentucky, 2014
Quarterbacks, 3rd season
Assistant CoachAustin Appleby
Alma MaterPurdue, 2015
Wide Receivers, 3rd season
Assistant CoachNelson Fishback
ASSISTANT COACH
Δ1 M-4
Alma MaterWestern Kentucky, 2015
Alma MaterWestern Kentucky, 2015 TEs / Co-Special Teams Coord., 3rd yr.
Alma MaterWestern Kentucky, 2015 TEs / Co-Special Teams Coord., 3rd yr.
Alma MaterWestern Kentucky, 2015 TEs / Co-Special Teams Coord., 3rd yr. Assistant CoachRonnie Fouch
Alma Mater Western Kentucky, 2015 TEs / Co-Special Teams Coord., 3rd yr. Assistant Coach
Alma MaterWestern Kentucky, 2015 TEs / Co-Special Teams Coord., 3rd yr. Assistant CoachRonnie Fouch Alma MaterIndiana State, 2012RBs / Co-Special Teams Coord., 3rd yr.
Alma MaterWestern Kentucky, 2015 TEs / Co-Special Teams Coord., 3rd yr. Assistant CoachRonnie Fouch Alma MaterIndiana State, 2012RBs / Co-Special Teams Coord., 3rd yr. Assistant CoachMax Halpin
Alma MaterWestern Kentucky, 2015 TEs / Co-Special Teams Coord., 3rd yr. Assistant Coach
Alma MaterWestern Kentucky, 2015 TEs / Co-Special Teams Coord., 3rd yr. Assistant Coach
Alma MaterWestern Kentucky, 2015 TEs / Co-Special Teams Coord., 3rd yr. Assistant Coach
Alma MaterWestern Kentucky, 2015 TEs / Co-Special Teams Coord., 3rd yr. Assistant Coach
Alma MaterWestern Kentucky, 2015 TEs / Co-Special Teams Coord., 3rd yr. Assistant Coach
Alma MaterWestern Kentucky, 2015TEs / Co-Special Teams Coord., 3rd yr. Assistant Coach
Alma MaterWestern Kentucky, 2015TEs / Co-Special Teams Coord., 3rd yr. Assistant Coach
Alma MaterWestern Kentucky, 2015TEs / Co-Special Teams Coord., 3rd yr. Assistant Coach
Alma MaterWestern Kentucky, 2015TEs / Co-Special Teams Coord., 3rd yr. Assistant Coach
Alma MaterWestern Kentucky, 2015TEs / Co-Special Teams Coord., 3rd yr. Assistant CoachIndiana State, 2012RBs / Co-Special Teams Coord., 3rd yr. Assistant CoachMax Halpin Alma MaterWestern Kentucky, 2016Off. Line / Run-Game Coord., 3rd yr. Assistant CoachReggie Johnson Alma MaterLouisville, 1996Inside Linebackers, 3rd season Assistant CoachLouisville, 2009D. Scott Alma MaterLouisville, 2009Defensive Line, 3rd season
Alma MaterWestern Kentucky, 2015TEs / Co-Special Teams Coord., 3rd yr. Assistant Coach
Alma MaterWestern Kentucky, 2015TEs / Co-Special Teams Coord., 3rd yr. Assistant CoachIndiana State, 2012RBs / Co-Special Teams Coord., 3rd yr. Assistant CoachMax Halpin Alma MaterWestern Kentucky, 2016Off. Line / Run-Game Coord., 3rd yr. Assistant CoachReggie Johnson Alma MaterLouisville, 1996Inside Linebackers, 3rd season Assistant CoachLouisville, 2009D. Scott Alma MaterLouisville, 2009Defensive Line, 3rd season

2022 Quick Facts......1 Schedule.....2 Players Player Capsules (alphabetical)......4-27 2022 Roster......28 Coaches Head Coach Bobby Petrino......30-32 Coordinators33 Assistant Coaches & Staff......34-36 2021 Season Review Season in Review......38 Senior Summaries39-40 Starters by Game40 Final Stats......41-42 Superlatives......43 Individual Game-by-Game......44 Game-by-Game Recaps.....45-48 MVFC Final Team & Individual Stats49-50 MVFC Award Recipients.....51 Conference NCAA Playoff History52 Records & History Game-by-Game Results.....54-58 All-Time Series Records......59 MSU Coaching Records59, 65 Series Scores vs. 2022 Foes......60 Bears Ranked and vs. Ranked Teams 61 Year-by-Year Captains......62 Year-by-Year W-L Summary62-63 Year-by-Year Team Statistics......64-65 MSU Postseason History......66-67 Year-by-Year Individual Leaders...........68-69 100-Yard Rushers & Receivers70-71 200-Yard Passers71 Helmet History71 All-Time Lettermen & Coaches.....72-77 All-Time Individual Awards78-82 Individual Records83-88 Team & Opponent Records89-90 Retired Jerseys......91 Plaster Stadium Records......92-93 Professional Signees......94-95 Recent Homecoming History.....96



	2022 SCHEDI	-1	
Date	Opponent	Site	Time
Thu., Sept. 1	University of Central Arkansas	Conway, Ark.	7:00 p.m.
Thu., Sept. 8	University of Tennessee at Martin	Springfield	7:00 p.m.
Sat., Sept. 17	University of Arkansas	Fayetteville, Ark.	6:00 p.m.
Sat., Sept. 24	South Dakota State University* (Family Weekend)	Springfield	2:00 p.m.
Sat., Oct. 1	University of North Dakota*	Grand Forks, N.D.	12:00 p.m.
Sat., Oct. 8	Southern Illinois University*	Springfield	2:00 p.m.
Sat., Oct. 22	University of Northern Iowa*	Cedar Falls, Iowa	4:00 p.m.
Sat., Oct. 29	Western Illinois University* (Homecoming)	Springfield	2:00 p.m.
Sat., Nov. 5	University of South Dakota*	Vermillion, S.D.	1:00 p.m.
Sat., Nov. 12	Youngstown State University* (Senior Day)	Springfield	2:00 p.m.
Sat., Nov. 19	Indiana State University*	Terre Haute, Ind.	12:00 p.m.

PRESEASON ALL-MVFC TEAM

FIRST TEAM OFFENS	FIRST	TEAM	OFFENSE
-------------------	-------	-------------	----------------

QB Jason Shelley, Missouri State

RB Isaiah Davis, South Dakota State RB Jaleel McLaughlin, Youngstown State RB/AP Javon Williams. Southern Illinois FB Hunter Luepke. North Dakota State WR Avante Cox. Southern Illinois WR Jaxon Janke, South Dakota State WR Tyrone Scott, Missouri State

TE Tucker Kraft. South Dakota State OL Landon Bebee, Missouri State

OL Garret Greenfield, South Dakota State

OL Cody Mauch, North Dakota State OL Mason McCormick. South Dakota State

OL Alex Jensen, South Dakota

FIRST TEAM DEFENSE

DL Kevin Ellis. Missouri State

DL Eli Mostaert, North Dakota State

DL Caleb Sanders, South Dakota State

DL Reece Winkelman, South Dakota State

LB Adam Bock, South Dakota State

LB Spencer Cuvelier, UNI

LB Brock Mogensen, South Dakota

LB Zeke Vandenburgh, Illinois State

DB Montrae Braswell, Missouri State

DB PJ Jules, Southern Illinois

DB Kyrig McDonald, Missouri State

DB Benny Saap III, UNI

DB Michael Tutsie. North Dakota State

FIRST TEAM SPECIAL TEAMS

LS Dalton Godfrey, South Dakota PK Matthew Cook, UNI

P Grant Burkett, Missouri State RS Montrae Braswell, Missouri State

AP Carter Bell, South Dakota

SECOND TEAM OFFENSE

QB Mark Gronowski, South Dakota State

RB Kobe Johnson. North Dakota State

RB Cole Mueller. Illinois State

FB Jacob Garrett. Southern Illinois

WR Carter Bell. South Dakota

WR Bo Belguist, North Dakota

WR Dante Hendrix. Indiana State

TE Noah Gindorff, North Dakota State

OL Drew Bones. Illinois State

OL Nash Jensen, North Dakota State

OL Erik Sorensen, UNI

OL Donny Ventrelli, North Dakota

OL Jaison Williams, Youngstown State

SECOND TEAM DEFENSE

DL Braydon Deming, Illinois State

DL Nick Gaes, South Dakota

DL Caden Houghtelling, UNI

DL Devin Rice, UNI

DL Spencer Waege, North Dakota State

LB Greg Benton Jr., Youngstown State

LB Bryce Flater, UNI

LB James Kaczor, North Dakota State

LB Devon Krzanowski, North Dakota

DB Clayton Bush, Southern Illinois

DB Korby Sander, UNI

DB C.J. Siegel, North Dakota

DB Destin Talbert, North Dakota State

DB Dawson Weber, North Dakota State

SECOND TEAM SPECIAL TEAMS

LS Joey Malinowski, Illinois State

PK Jose Pizano, Missouri State

P Cade Peterson, North Dakota RS Jayden Price, North Dakota State

AP/WR Quan Hampton, UNI

MVFC PRESEASON POLL

1. North Dakota State (39)	446
2. South Dakota State (2)	407
3. Missouri State	355
4. Southern Illinois	306
5. Northern Iowa	304
6. South Dakota	235
7. North Dakota	190
8. Illinois State	178
9. Youngstown State	132
10. Indiana State	109
11. Western Illinois	44

STATS PRESEASON POLL

1. North Dakota State (52).	14-1	1,348
2. South Dakota State (2)	11-4	1,285
3. Montana		
4. Montana State	12-3	1,203
5. Missouri State	8-4	1,066
6. Villanova	10-3	997
7. Sacramento State	9-3	991
8. Kennesaw State	11-2	959
9. Southern Illinois	8-5	915
10. Stephen F. Austin	8-4	813
11. ETSU		
12. Chattanooga	6-5	562
13. Eastern Washington	10-3	538
14. UIW		
15. Jackson State	11-2	515
16. Holy Cross	10-3	503
17. Southeastern Louisiana	9-4	440
18. UT Martin	10-3	404
19. Delaware	5-6	401
20. Weber State	6-5	391
21. Northern Iowa	6-6	289
22. Rhode Island	7-4	242
23. Mercer	7-3	215
24. Richmond		
25. UC Davis	8-4	153
25. UC Davis Others: South Dakota 151, Eastern Kern 78, William & Mary 66, Dartmouth 59, M	tucky 129, Flori Ionmouth 23. H	da A&M arvard 19.
Princeton 18, Central Arkansas 14, Furr	nan 14, South C	Carolina

State 13, Sacred Heart 12, Elon 8, North Carolina A&T 4





94 | Ikenna "I.K." Ahumibe

Defensive Tackle | 6-0 | 292 | Senior Cerritos, Calif. | Gahr High | Cerritos College

2021

Played in 8 games with 7 straight starts to begin his second season at Missouri State ... Finished the year with 23 total tackles, 1.5 for loss and a half sack ... Brought down a season-high 5 ball carriers and a blocked kick in win over South Dakota (9/25/21) with 4 assisted stops ... Also racked up 4 tackles at North Dakota State (10/23/21) with a half sack ... Credited with a QB hurry in win at Illinois State (10/2/21) ... Had multiple tackles in all 8 appearances.

2020-21

Started all 10 games at defensive tackle in his first season with Bears ... Brought down a season-high 4 ball carriers in win over No. 10 Southern Illinois (3/27/21) with a pair of solo stops and a sack ... Also had 4 total tackles and a pair of solos in win at Western Illinois (2/27/21) ... Credited with a pair of solos and 3 total tackles vs. North Dakota State (3/6/21) ... Posted a half sack and 2 assisted tackles in his debut at Oklahoma (9/12/20).

Cerritos (Calif.) College

Was starting defensive tackle for a 7-4 team at Cerritos (Calif.) College in 2019 ... Recorded 50 total tackles for coach Dean Grosfeld's Falcons his sophomore season, including 13 solo stops, 7.5 tackles for loss and 2.5 sacks in 11 appearances ... Brought down 10 ball carriers at Long Beach (10/5/19) and posted 4 solo stops and 9 total tackles in road win at El Camino (11/16/19) ... Also earned honorable mention all-conference distinction in 2019 ... As a freshman, he appeared in all 11 games and finished with 19 tackles and 1.5 quarterback sacks ... Recorded a season-high 10 stops against El Camino (11/10/18), along with a sack, while he had 3 total tackles and a sack against Canyons (9/22/18).

High School

Named first team All-CIF as a senior defensive tackle at Richard Gahr High in Cerritos, Calif. ... Also earned all-city and first-team All-San Gabriel Valley League in 2017 ... Posted 58 tackles, 10.5 sacks and 7 forced fumbles for an 8-3 team under coach Greg Marshall as a senior ... Accounted for 16 tackles and 3.5 sacks his junior season ... Also spent two seasons on the Gladiators track and field team at Gahr.

Personal

Ikenna Kelechi Ahumibe was born 8/8/00 in Los Alamitos, Calif. ... Son of the late Benson Ahumibe and Grace Ahumibe of Cerritos, Calif. ... Has a sister, Ogechi, and two brothers, Ugochukwu and Obialo ... Majoring in General

37 | Khaled Alasad

Kicker | 5-8 | 170 | Redshirt Sophomore LaGrange, Ky. | Oldham County High | Louisville

Louisville

Attended University of Louisville in 2020-21 and 2021-22.

High School

Earned first-team all-district honors as a senior place kicker at Oldham County (Ky.) High in 2019 ... Was part of a Colonels squad that captured a 6A district championship his senior campaign ... Made 38-of-43 extra-point attempts and pushed through a game-winning 33-yard field goal in his only prep season ... Grew up playing soccer in his home nation of Jordan before moving to the U.S. for his final year of high school.

Personal

Khaled Alasad was born 12/25/02 in Amman, Mordan ... Son of Wail Alasad and Rana Alwazani of LaGrange, Ky. ... Has a brother, Laith, and a sister, Rana ... Plans to major in Exercise and Movement Science.

83 | Michael Alphin

Wide Receiver | 5-10 | 165 | Redshirt Freshman Royse City, Texas | Royse City High

2021

Redshirted in 2021 and did not participate in any games as a true freshman.

High School

Was a four-year starter for coach David Petroff at Royse City (Texas) High ... Helped Bulldogs to a 5-4 record as a senior in 2020 after racking up 23 receptions for 326 yards and a pair of touchdowns in 8 games ... Earned second-team all-district honors as a junior and senior ... Caught 50 passes for 566 yards and 3 TDs as a junior, in addition to time as a kickoff returner ... Was also a standout basketball and track athlete at Royse City.

Personal

Michael Brendan Alphin was born 10/8/02 in Royse City, Texas ... Son of Charles Martin and Megan Alphin of Royse City ... Undecided on academic major.

7 | Chukwuma "Wes" Anusiem

Cornerback | 6-0 | 185 | Junior Simi Valley, Calif. | Royal High | UCA

UCA

Played the 2020 and 2021 seasons at Central Arkansas where he was a standout defensive back for the Bears in Conway ... Brought down 25 ball carriers in 9 appearances in 2021 and ranked second on the team with 5 pass break-ups for a 5-6 Bears squad ... Played in 7 games with one start in fall of 2020 and tallied 12 tackles and 4 solo stops ... Recorded a season-high 7 stops at Missouri State (10/17/20).

Venture College / Riverside City College

Led all California juco players with 15 pass break-ups during the 2019 season for Ventura (Calif.) College with 4 interceptions and 49 tackles ... Ventura captured 2018 Southern California title and conference title ... Earned first-team all-state and all-conference laurels at Ventura in addition to earning team defensive player of the year ... Played the 2017 campaign at Riverside (Calif.) City College for coach Tom Craft ... Was a three-star juco recruit.

High School

Prepped for coach Wiley Allred at Royal High School in Simi Valley, Calif., as a standout cornerback and wide receiver for the Highlanders.

Personal

Chukwuma "Wesley" Anusiem was born 3/24/99 in Los Angeles ... Son of Emeka and Nkeiruka Anusiem of Simi Valley, Calif. ... Has a brother, Nnamdi, and two sisters, Adanna and Melody ... Majoring in General Studies.

0 | Kaunor Ashley

Cornerback | 5-10 | 193 | Sophomore Muskogee, Okla. | Muskogee High

202

Saw action in 9 games in 2021 in his second season at Missouri State ... Finished campaign with 2 solo tackles, including a solo stop in home win over Indiana State (10/16/21) ... Also recorded a solo tackle and pass break-up in road win at Dixie State (11/20/21).

2020-21

Saw action in 8 games as a true freshman with a pair of starts ... Posted a season-high 4 tackles in season opener at Oklahoma (9/12/20) with a pair of solo stops ... Earned first career start in game at UCA (9/26/20) with 2 solos, a tackle for loss and a pass break-up ... Also started in return game vs. No. 11 UCA (10/17/20) at home with 3 stops, 2 solo tackles and a PBU.



High School

Was a two-time all-district defensive back at Muskogee (Okla.) High under coach Rafe Watkins ... Helped lead the Roughers to an 8-3 campaign and district runner-up finish his senior season (2019) ... Was Muskogee's top receiver his junior season with 16 receptions for 188 yards and 6 touchdowns, and was the team's top tackler his sophomore year with 78 total stops ... Was a three-time Frontier Valley Academic All-Conference honoree ... Also played high school basketball and baseball.

Personal

Kaunor Bryndon Ashley was born 10/17/01 in Muskogee, Okla. ... Son of Victor and Hope Ashley of Muskogee ... Has a brother, Karrington, and a sister, Khi ... Majoring in General Business.

92 | Wesley Bazzle

Defensive Tackle | 6-0 | 283 | Sophomore Kansas City, Mo. | Lee's Summit W. High | Iowa Cent.

Iowa Central

Played two seasons at lowa Central College in Pella, lowa where he earned all-conference laurels in 2020 ... Led coach Jeff McMartin's squad to back-to-back Graphic Edge Bowl appearances and a 12-1 ledger in 2021.

High School

Was a two-year starter for coach Vincent Careswell at Lee's Summit West High in suburban Kansas City ... Was a two-time all-conference standout for the Titans and winner of the Royce Boehm Award ... Was part of a 9-2 campaign as a junior in 2018.

Personal

Wesley Alexander Bazzle was born 1/8/02 in Columbia, Mo. ... Son of William Bazzle and Markita Phillips of Kansas City ... Has a brother, William IV ... Majoring in Communication Studies.

73 | Landon Bebee

Offensive Lineman | 6-3 | 298 | Junior Webb City, Mo. | Webb City High

2021

Named to All-Missouri Valley Football Conference second team in 2021 ... Team co-captain was also a Preseason All-MVFC second team selection started all 12 games at left tackle ... Earned MVFC Offensive Lineman of the Week after win at Illinois State (10/2/21) after he recorded a 98-percent assignment grade, a 94-percent effort grade, and a 90-percent technique grade while not allowing any pressures or sacks ... Made a seamless transition to left tackle two weeks before the 2021 season opener at Oklahoma State (9/4/21) ... For the season, Bebee earned a 95% assignment grade, 88% effort grade and an 83% technique grade from the coaching staff ... Anchored a Bears offensive line that averaged 435.9 yards per game, which ranked 16th nationally and 2nd in The Valley ... The Bears also racked up 34.2 points per game, which ranked 12th in the FCS ranks.

2020-21

Named to All-MVFC second team as a sophomore ... Started the last 8 games of the season, including 7 at guard ... Earned a 96 percent assignment grade in six spring games along with an 89 percent effort grade from the coaching staff ... Played 401 total snaps against Valley opponents and allowed just one sack and 6 pressures in league games ... Helped offense average 310.0 yards per game in league play and allow just 3.0 sacks per game ... Part of Bears first NCAA FCS Playoff squad and MVFC co-championship team in 30 years.

2019

Saw action in 10 games with 4 starts as a redshirt freshman in 2019 to letter ... Was the Bears' starting right guard in 4 games, including the season opener at Northern Arizona (8/29/19) and also in the last 3 games of the year in November ... Assisted on a tackle at Tulane (9/14/19) ... Named to MSU Athletic Director's

Honor Roll for spring 2020 semester.

2018

Redshirted as a true freshman after seeing action in just 2 games ... Played in Southern Illinois game (10/27/18) in his debut at home before an appearance at South Dakota State (11/3/18).

High School

A three-year letterman as an offensive lineman for perennial powerhouse Webb City (Mo.) High ... Earned Missouri Class 4 all-state and all-regional honors for coach John Roderique in 2016 and 2017, helping the Cardinals to their 14th state title and 15-0 ledger as a senior ... Was also All-Central Ozarks Conference and all-district in senior season for conference championship club ... Valuable part of Webb City's state runner-up squad in 2015, as the Cardinals amassed a 53-5 overall record during his four-year prep career.

Personal

Landon Gene Bebee was born 1/1/00 in Webb City, Mo. ... Son of Gene and Melody Bebee of Webb City, Mo. ... Has two brothers, Preston and Hayden, and a sister, Melody ... Majoring in Sport and Park Administration.

25 | Caleb Blake

Cornerback | 6-0 | 187 | Sophomore Winter Haven, Fla. | Bishop Moore High | Fla. St.

Florida State

Appeared in 9 games at Florida State in 2021 in his only season in Tallahassee ... Recorded 2 tackles and a pass breakup ... Posted a solo tackle and PBU vs. UMass (10/23/21) ... Logged solo tackle vs. Syracuse (10/2/21) ... Earned Seminole Scholar laurels.

Colorado State

Played two seasons at Colorado State in 2019 and 2020 ... Appeared in 4 games as a true freshman in 2019 to preserve his redshirt status ... Sat out 2020 campaign.

High School

Helped lead Bishop Moore High (Orlando, Fla.) to a 5A state playoff berth during his senior season (2018) ... As a senior, he posted 96 tackles, including 8.0 for loss, with 3 interceptions, 2 forced fumbles and 2 fumble recoveries ... Returned two interceptions for touchdowns (68 and 57 yards) in 2018 ... As a junior, he recorded 70 tackles, including 4.0 for loss, with a pair of interceptions and a fumble recovery ... Also blocked a pair of punts in junior season and averaged 24.9 yards per kickoff return with a touchdown ... Was a three-star recruit out of high school and was the 195th-ranked corner in the 2019 class.

Personal

Caleb Blake was born 8/3/00 in Tallahassee, Fla. ... Son of Cleon Blake and Jessie Blake of Loganville, Ga. ... Has three brothers, Michael, Rayshun and Mario ... Majoring in General Studies.

28 | Jahiel Blue-Smith

Cornerback | 5-9 | 179 | Redshirt Junior Oceanside, Calif. | Chaparral High | Mt. San Jac.

Mt. San Jacinto College

Brought down 22 ball carriers in 2021 at Mt. San Jacinto College in California to go with 5 pass break-ups and a pair of interceptions ... Team was 9-2 in his second season while earning conference and divisional titles ... Earned associate's degree in Social Behavioral Sciences.

High School

Was a two-year starter at Chaparral High in Temecula, Calif., where he was an All-Southwestern League defensive back in 2019 as a senior while helping the Pumas to a 7-4 ledger ... Had 36 tackles, 10 break-ups and a pair of interceptions as senior captain for coach Brent Barnes ... Also named skills player of the year in 2019 ... Was a first-team all-conference pick as a junior with 25 total

tackles, 14 PBUs, 2 interceptions and a pick-six.

Persona

Jahiel Blue-Smith was born 9/26/02 in Oceanside, Calif. ... Son of Bobby and Laurel Smith of Oceanside ... Has four brothers, Demetrius, Xavier, Emanuel and Isaac ... Majoring in Exercise and Movement Science.

45 | Caden Bolz

Long Snapper | 6-0 | 219 | Sophomore Overland Park, Kan. | Blue Valley West High

2021

Was the team's primary long snapper for all 12 games ... Named to Phil Steele Freshman All-America team in 2021 ... Was instrumental in Bears special teams success as key supporting personnel for All-American punter and holder Grant Burkett and All-American kicker Jose Pizano ... Perfect on all 111 special teams snaps – 45 punts, 43 PAT's and 23 field goals ... Earned spot on MVFC Honor Roll ... Also named to MSU Athletic Director's Honor Roll for Fall 2021 and Spring 2022 semesters.

2020-21

Squad's long-snapper for the entire 2020-21 season ... Redshirt freshman season was highlighted by a pair of special teams tackles at No. 11 Central Arkansas (9/26/20) ... Helped Bears produce one of the best net punting squads (35.83) in the league with a perfect PAT conversion rate (19-for-19) and 12-of-14 field goals.

2019

Earned MSU Athletic Director's Honor Roll distinction for the Spring 2020 semester.

High School

A dynamic long snapper and offensive lineman, Bolz was a four-year starter at Blue Valley West High in Overland Park, Kan. ... Was team captain for coach Josh Koerkenmeyer's Jaguars as a senior in 2018 ... Earned honorable mention All-EKL honors as a senior while also earning Special Teams Player of the Year ... Set school squat record at 555 pounds ... Also wrestled and threw discus and shot put at Blue Valley West.

Personal

Caden Gale Bolz was born 6/28/01 in Lawrence, Kan. ... Son of Dan and Paula Bolz of Overland Park, Kan. ... Majoring in Physical Education.

15 ∥ Jahod Booker

Wide Receiver | 5-11 | 190 | Redshirt Senior Montgomery, Ala. | Park Crossing High | Alabama St.

2021

Earned medical redshirt after preseason injury precluded him from playing in any games ... Named to MVFC Honor Roll ... Earned spot on MSU Athletic Director's Honor Roll for Fall 2021 and Spring 2022 semesters.

Alabama State

Played two seasons for coach Donald Hill-Eley at Alabama State ... 2020-21: Participated in 5 spring games, finishing 2nd on the team in receptions (18) and 1st in receiving yards (252) with a pair of touchdowns ... Averaged 14.0 yards per catch and 50.4 yards per game ... Logged 5 receptions for 58 yards -- both season highs -- vs. Alabama A&M (4/17/21) ... Also had 5 catches vs. Southern (2/26/21) ... 2019: he saw action in 9 games with 8 starts at wide receiver ... Finished 2nd on the team in receptions (29) to go with 373 yards and 4 touchdowns ... Averaged 12.86 yards per reception and 41.44 yards per game ... Recorded a season-long reception of 52 yards vs. Miss. Valley (11/2/19) ... Posted season-high 7 receptions for 106 yards against Jackson State (3/20/21) with a touchdown ... Recorded 6 receptions for 84 yards and a touchdown against Florida State (11/16/19), and 5 receptions for 91 yards against Mississippi Valley State (11/2/19).

Memphis

2017: Member of Memphis squad that went 10-3, won The American West Division title (7-1 league record) and played in The American Championship Game ... Helped earn the program's first Liberty Bowl bid and played in the hometown's postseason classic ... **2016:** Squad member for team that went 8-5 and played in the Boca Raton Bowl.

High School

Helped Park Crossing High in Montgomery, Ala. to an 8-3 record in 2015 as a senior ... In two seasons with the Thunderbirds, he grabbed 55 catches for 1,230 yards and 16 TD for head coach Smitty Grider ... A 2015 Montgomery Advertiser All-Metro pick, he helped lead the Thunderbirds to an Alabama 6A playoffs appearance his senior season, falling in the first round ... Part of 2015 Thunderbirds squad that finished 8-3 record won a regional title in Class 6A ... As a junior (2014), he caught 21 passes for a team-high 572 yards and a team-leading 9 TD ... Earned all-metro honors for a 7-3 team in 2014 ... Was also a sprinter on the track and field team and finished 11th at the Alabama 6A state meet.

Personal

Jahod Naeem Booker was born 3/19/98 in Evergreen, Ala. ... Son of LaRhonda Booker of Montgomery, Ala. ... Has a brother, JaFabian ... Majoring in graduate studies (MPS).

35 | Caleb Bouldin

Linebacker | 5-11 | 200 | Freshman Bennett, Colo. | Legend High

High School

Racked up 85 tackles, 15 tackles for loss and 7 sacks as a senior at Legend High School in Colorado ... Also forced 4 fumbles his senior season ... Helped lead coach Monte Thelen's Titans to an 11-2 campaign in 2021 ... Was a three-time CHSAA all-conference pick and three-time academic all-state selection ... Recorded 52 tackles, 6 tackles for loss and 3 sacks as a junior for a 7-1 squad.

Persona

Caleb Bouldin was born 4/19/04 in Denver, Colo. ... Son of Bryan Bouldin of Bennett, Colo. ... Stepmother is Stephanie Bouldin ... Has a twin brother, Ethan, and a stepbrother, Charlie, as a well as a stepsister, Katie ... His aunt, Susan Bouldin Kreklow, played volleyball at Missouri State and was a long-time volleyball coach at Missouri, while his cousin Ryan Kreklow was a four-year standout for Missouri State's men's basketball program (2015-19) ... Majoring in General Business.

4 | Montrae Braswell

Cornerback | 6-0 | 190 | Junior Avon Park, Fla. | Avon Park High | Central Mich.

2021

Was a consensus All-America selection in 2021 while earning All-Missouri Valley Football Conference first-team honors at two positions, defensive back and return specialist ... Named to All-America squads by AP (2nd team), STATS (2nd team), Phil Steele (3rd team) ... Also named to Hero Sports Sophomore All-America Team ... Finished season with 44 tackles, 33 solos, 2.5 sacks, 4 interceptions, 13 pass break-ups and a 29.45 kickoff return average ... Led the MVFC and was 7th nationally in passes defended per game (1.42) and his 4 interceptions in 12 games (0.33) ranked 3rd in the league and 28th nationally ... Averaged 29.4 yards per kickoff return, which was 5th in the FCS ranks and tops in the MVFC ... Named MVFC Special Teams Player of the Week after win over Central Arkansas (9/11/21) with a 96-yard kickoff return for a go-ahead touchdown in fourth quarter, which also earned him accolades from College Sports Madness ... Racked up season-high 7 tackles and 5 solos in win at Southern Illinois (11/6/21) with 4 pass break-ups ... Brought down 6 ball carriers in home win over UNI (11/13/21) with an interception and tackle for loss ... Also had 6 tackles in season opener at Oklahoma State (9/4/21) with an interception ... Had



a pick-six and 5 solo stops in home win over North Dakota (10/30/21) with a TFL ... Had a sack, 4 tackles and a 46-yard interception return for a touchdown in win at Illinois State (10/2/21) ... Also had 5 stops in NCAA Playoff game vs. UT Martin (11/27/21) with a a pair of PBUs.

2020-21

All-MVFC first-team defensive back in his first season at MSU ... Only MVFC defensive player to earn a spot on the Hero Sports FCS Sophomore All-American Team ... Also named to MVFC All-Newcomer Team ... Played in all 7 spring games and made an immediate impact on the Bears secondary ... Brought down 32 ball carriers in MVFC games which ranked 22nd, while his 3 interceptions were tied for league's best total ... Brought down 41 ball carriers with 35 solo stops, both 4th on the team ... Was second on the team in solo tackles (32) in conference games ... Led all Valley players in kickoff return average (31.0) in league games ... Had 100-yard kickoff return for a touchdown in win at No. 21 South Dakota (3/13/21) in addition to a 36-yard "pick six" and 6 solo tackles to earn MVFC Defensive Player of the Week honors ... Also had interception in win at UNI (3/20/21) to go with 4 tackles and a pair of pass defenses ... Racked up season-high 8 total stops in win over No. 10 Southern Illinois (3/27/21), all solo stops ... Brought down 6 ball carriers and posted his first interception in debut at Western Illinois (2/27/21) ... Had 5 stops vs. Youngstown State (4/10/21) with a pair of PBUs ... Forced a fumble and recorded 5 total tackles in NCAA FCS Playoff game at No. 7 North Dakota (4/24/21) ... Finished with 294 all-purpose yards, which ranked 6th on the team.

Central Michigan

Played in all 14 games with 6 starts at cornerback in 2019 for coach Jim McElwain at Central Michigan ... Recorded 34 tackles, including 24 solo stops and 10 pass break-ups as a redshirt freshman ... Ranked fourth in the MAC in passes defended (11) ... Returned 13 kickoffs for a total of 289 yards, a 22.2-yard average ... Returned a pair of kicks for 70 yards, including a 45-yarder at Miami (Fla.) (9/21/19) ... Returned 3 kicks for a season-high 73 yards vs. New Mexico State (10/12/19) ... Posted a season-high 5 tackles at Ball State (11/16/19) ... Logged a pair of tackles, an interception, and 2 PBU's against Northern Illinois (11/2/19) ... Redshirted as a true freshman in 2018.

High School

Earned second-team all-state honors as a senior in 2017 at Avon Park (Fla.) High ... Earned Avon Park Offensive Player of the Year Award after leading team to a 10-2 finish as a senior ... Led coach Wade Jackson's squad to three consecutive district championships from 2015-17 ... Also lettered in track and field and was team MVP as a senior.

Personal

Montrae Braswell was born 12/6/98 in Avon Park, Fla. ... Son of Lucy Tenor of Avon Park ... Has three brothers, Dah'Quan, Ayden and Marion, and three sisters, Jada, Chanell, and Natialyae ... Majoring in General Studies.

10 | Tyrin Brooks

Linebacker | 6-1 | 220 | Redshirt Junior Suitland, Md. | Wise High | Mt. San Antonio Coll.

Mt. San Antonio College

Spent three seasons at Mt. San Antonio College in Walnut, Calif., earning all-conference honors twice ... Played 9 games in 2021 with 46 total stops, 2.5 sacks and an interception ... Team did not play any games in COVID season of 2020 ... In 2019, he led the team with 56 total tackles, 11.0 tackles for loss, 3 sacks, a forced fumble for coach Bob Jastrab's Mounties.

High School

Was a three-time state champion at Wise High School in Upper Marlboro, Md., helping the Pumas to a combined 42-0 record in his three varsity seasons ... Racked up 104 total tackles his senior season (2017) with 64 solo stops and 8.0 sacks for coach DaLawn Parrish.

Personal

Tyrin Brooks was born 4/20/00 in Washington, D.C. ... Son of Ramone and

Taniqueka Brooks of Maryland ... Has two brothers, Ramone and Brian, and two sisters, Ryann and Tanesha ... Majoring in Sports Medicine.

2 | Tico Brown

Defensive Tackle | 6-2 | 295 | Junior Kokomo, Ind. | Homestead High | Central Mich.

Central Michigan

2021: Played 8 games for Central Michigan in 2021 with 7 starts ... Recorded 18 total tackles and a pair of sacks ... **2020:** Started all 6 games and made 14 tackles ... Named third-team all-MAC by Pro Football Focus ... **2019:** As a redshirt freshman, he played in all 14 games and notched 13 tackles ... **2018:** Redshirted as a true freshman in 2018.

High School

Racked up 224 career tackles, a school-record 21.5 sacks, 39.0 tackles for loss, 3 forced fumbles, and 5 pass breakups for coach Chad Zolman at Homestead High in Fort Wayne, Ind. ... Was named as the team's outstanding defensive MVP his last three seasons ... Was a two-time all-state selection at defensive tackle (2016 and 2017) ... Also earned All-Summit Athletic Conference first-team honors as a junior and senior ... Named to *Fort Wayne Journal Gazette* All-Northeast Indiana Team as a junior and senior ... Led Homestead to an 8-2 record in 2017 and back-to-back sectional titles in his last two seasons with the Spartans.

Personal

Quatico Lavell Brown II was born 9/22/99 in Kokomo, Ind. .. Son of Tico and Earlisha Brown of Roanoke, Ind. ... Has a sister, Makencee ... Majoring in General Studies.

49 | Carson Buddemeyer

Tight End | 6-2 | 241 | Sophomore St. Louis, Mo. | CBC High

2021

Played in all 12 games in his third season at Missouri State, primarily on special teams ... Caught only pass of the season in home win over South Dakota (9/25/21) with a 4-yard reception ... Named to MVFC Honor Roll ... Earned spot on MSU Athletic Director's Honor Roll for Fall 2021 and Spring 2022 semesters.

2020-21

Played in 9 games as a redshirt freshman with a pair of starts at fullback ... First career pass reception and only catch of the season went for the game's only touchdown in win at No. 10 Northern Iowa (3/20/21), a 3-yard pass from Jaden Johnson ... Posted a special teams tackle in win at South Dakota (3/13/21).

2019

Awarded a redshirt as a true freshman tight end in 2019 ... Saw action in a pair of games, making his debut at No. 7 Illinois State (11/16/19) ... Returned a kickoff 15 yards against Indiana State (11/23/19) in his first home appearance ... Earned MSU Athletic Director's Honor Roll distinction for the Spring 2020 semester.

High School

Standout athlete from St. Louis CBC High ... Started the last two seasons for coach Scott Pingel, helping the Cadets to back-to-back Missouri Class 6 titles ... CBC was 37-4 in his three varsity seasons with three trips to the state semifinals and two appearances in the state title game ... Had 29 catches for 400 yards and 4 touchdowns in 2018 while earning all-district and second-team all-conference honors ... Logged 24 receptions for 242 yards and four TD's as a junior with all-district and All-MCC first-team laurels to his credit.

Personal

Carson Reid Buddemeyer was born 1/22/01 ... Son of Darren and Sandy Buddemeyer of St. Louis ... Has two brothers, Clayton and Connor ... Majoring in General Business.



31 | Grant Burkett

Punter | 6-1 | 184 | Sophomore Joplin, Mo. | Webb City High

2021

A consensus All-American punter in 2021, Burkett earned national recognition from AFCA (2nd team), STATS (3rd team), AP (3rd team), Phil Steele (3rd team) and Hero Sports (3rd team) All-America teams ... Also qualified as a Freshman All-American from Hero Sports ... Was the All-MVFC first-team punter after boasting a league-best and school record 46.2 yards per punt with 16 of his 51 kicks going for 50 yards or more and 15 downed inside the 20 ... Finished second nationally in punting average (46.2), just behind UC Davis' Daniel Whelan (46.3), while helping the Bears rank 2nd nationally as a team in net punting (42.81) ... Also served as team's holder on PAT/FG ... Had season-high 6 punts three times, including games at Oklahoma (9/4/21), South Dakota (9/25/21) and in the NCAA Playoffs vs. UT Martin (11/27/21) ... Averaged 53.5 yards on 4 punts in win over UCA (9/11/21) with 3 punts over 50 yards, including a season-long 62-yarder ... Also had three 50-yard punts at Oklahoma State with 3 downed inside the 20 ... Boasted a 49.2 average on 4 punts at North Dakota State (10/23/21) ... Had at least a 48-yard punt in all 12 games with at least one 50-yarder in 9 games ... Named to MVFC Honor Roll ... Earned spot on MSU Athletic Director's Honor Roll for Fall 2021 semester.

2020-21

All-MVFC honorable mention selection in his first season as the Bears starting punter ... Ranked 3rd in MVFC and 13th nationally in punting average (43.0), the second-highest season average in MSU history ... Also posted fifth-highest single-season punting yardage total (2,798) in school history ... Averaged 43.3 yards per punt in MVFC games, which was 4th in the league ... Averaged 49.6 yards on 7 attempts in NCAA Playoff game at No. 7 North Dakota (4/24/21) -- the third-highest single-game punting average in school history ... Also averaged 48.6 yards on 8 punts vs. North Dakota State (3/6/21) at home, including 4 attempts of 50+ yards ... Landed 3 punts inside the 20 in win at Western Illinois (2/27/21) ... Season-long 75-yarder -- tied for second-longest in school history -- in homecoming game vs. UCA (10/17/20) ... Logged season-high 9 punts in opener at Oklahoma (9/12/20) while recording his first career tackle ... Named to MVFC Honor Roll ... Also made MSU Athletic Director's Honor Roll for spring 2021 semester.

2019

Redshirted as a true freshman in 2019.

High School

A three-year starting punter for coach John Roderique at Webb City (Mo.) High ... Was part of the 2017 Class 4 state championship run and three district championship teams ... Averaged 40.9 yards per punt as a senior in 2018 to help him earn second-team all-state honors ... Averaged 38.9 yards per punt as a junior ... Was 7-of-8 on extra points his last two seasons ... Earned all-district, all-conference and all-region honors in 2017 and 2018, while earning all-region honorable mention as a sophomore ... Cardinals were 51-6 during his high school career, including a 28-1 run his last two campaigns.

Personal

Grant Evan Burkett was born 2/5/01 in Joplin, Mo. ... Son of Anita Bowers and Jeff Burkett ... Has a brother, Ethan ... Majoring in General Business.

98 | Jayson Caldwell

Defensive End | 6-6 | 235 | Freshman Dickinson, Texas | Dickinson High

High School

Caldwell was part of a 10-3 team as a senior for Dickinson (Texas) High in 2021 ... Coach John Snelson's Gators had an impressive eight-game win streak during the 2021 season in which it allowed just 17.5 points per game ... Earned 6A all-District 24 first-team honors as a senior and second-team honors as a

junior ... Earned team's most valuable defensive lineman award.

Persona

Jayson Christopher McGaskey-Caldwell was born 3/25/04 in Texas ... Son of Chris Caldwell and Tara Taylor of Dickson, Texas ... Has four brothers, Jerome, Jojo, Jerrod and Troy, and a sister, Tiara ... Undecided on academic major.

53 | Jeremiah Carter

Offensive Lineman | 6-6 | 301 | Junior Penns Grove, N.J. | Glasgow High | Lackawanna

202

Played in one game in his first season at Missouri State ... Saw action in season opener at No. 22 Oklahoma State (9/4/21) ... Was also on dress list for all 5 regular-season home games.

Lackawanna College

Played two seasons at Lackawanna College in Scranton, Pa. for coach Mark Duda. Was part of a 10-1 campaign for the Falcons in 2019 that culminated in NJCAA national runner-up finish.

High School

Attended Glasgow High in Newark, Del., for coach Shannon Riley's Dragons ... Team was 11-1 his senior year.

Persona

Jeremiah Edward Carter was born 8/9/99 in New Jersey ... Son of Dimitrius Carter of Penns Grove, N.J. ... Has three brothers, Demetre, Jermaine and Juane, and a step-sister, Starr ... Majoring in Psychology.

26 | Tahj Chambers

Linebacker | 6-2 | 218 | Sophomore Arlington, Texas | Grace Prep Academy

2021

Redshirted during the 2021 season in his second year with the Bears and did not play in any games.

2020-21

Appeared in all 10 games as a true freshman with one start ... Brought down 19 total ball carriers ... Had 4 total tackles in wins vs. South Dakota (3/13/21), Northern Iowa (3/20/21) and Youngstown State (4/10/21), with 3 solo stops in each game and a start vs. YSU ... Recorded his first career sack in win at No. 21 South Dakota ... Stopped 3 ball carriers with 2 solo tackles in debut game at Oklahoma (9/12/20).

High School

Was a four-year starter at Grace Prep Academy in Arlington, Texas ... Brought down 65 ball carriers in 2019, including 43 solo stops, while scoring 11 touchdowns as a receiver ... Coach David Reese's Lions were 5-6 his senior year while he earned team MVP honors ... Earned first-team all-district honors at safety in 2018 and 2019 while earning all-district distinction at wide receiver three years and quarterback one year.

Persona

Tahj Chambers was born 4/9/00 in New Orleans, La. ... Son of Troy and Jill Chambers of Arlington, Texas ... Has three brothers, Troy Jr., Tyron and Trenton ... Majoring in Communication Studies.



20 | Donovan Clark

Cornerback | 6-2 | 194 | Sophomore Sumner, Wash. | Lincoln High | Boise State

2021

Played in 5 games in his first season at Missouri State ... Logged his only 2 official tackles of the season in win at Illinois State (10/2/21) with a solo stop.

Boise State

Redshirted during the 2020 season in his only campaign at Boise State for coach Andy Avalos.

High School

A consensus three-star recruit according to ESPN, 247Sports and Rivals during his senior season at Lincoln High in Tacoma, Wash ... Was rated the No. 14 prospect in the state of Washington according to ESPN, and No. 15 according to 247Sports ... Also rated No. 84 at his position nationally according to ESPN, and No. 94 according to 247Sports ... Named to the All-Pierce County League first team as a senior defensive back in 2019 ... Helped lead Lincoln to the 3A state semifinals and an 11-3 record his senior year ... Played his junior season at Sumner High where he intercepted 6 passes as a junior (2018) and was named to the 4A all-state team and to the All-Puget Sound League first team.

Personal

Donovan Thomas Clark was born 1/29/02 in Tacoma, Wash. ... Son of Daryl and Mcalea Clark of Sumner, Wash. ... Has a brother, Aaron, and a sister, Maya ... Majoring in General Business.

12 | Jacob Clark

Quarterback | 6-5 | 217 | Sophomore Rockwall, Texas | Rockwall High | Minnesota

Spring 2022

Arrived in Springfield for spring camp in 2022 ... Named to MSU Athletic Director's Honor Roll for Spring 2022 semester.

Minnesota

Spent three seasons at the University of Minnesota where he was an Academic All-Big 10 selection in 2020 ... Played in one game (vs. Maryland) in 2019, completing a 39-yard pass, but did not see any game action in 2020 or 2021 ... Was part of Minnesota team in 2019 that finished 11-2 and was 10th in the CFP rankings.

High School

Prepped at Rockwall (Texas) High where he threw for 6,232 yards and 60 touchdowns in 23 varsity games ... Was a four-star recruit and the No. 13 prostyle quarterback out of high school, according to Rivals.com ... Led Rockwall to an 8-3 record and completed 192-of-296 passes (64.9%) for 3,295 yards and 31 touchdowns as a senior, averaging 299.5 yards per game and accounting for 10 rushing touchdowns ... In his final high school game, he passed 428 yards ... Was named District 11 Offensive Player of the Year in 2018 ... As a junior in 2017, Clark completed 185-of-295 passes for 2,937 yards and 29 touchdowns, averaging 244.8 yards per game with 7 rushing TDs for coach Rodney Webb ... Had offers from California, lowa, Purdue, Syracuse, TCU, Vanderbilt and Washington State out of high school.

Personal

Jacob Clark was born 11/2/00 in Kansas City, Mo ... Son of Jason Clark and Andrea Hoeft of Rockwall, Texas ... Stepmother is Jessica Clark ... Stepfather is Aaron Hoeft ... Has a brother, Jackson, and a stepbrother, Hayden, as well as a sister, Ashley, and two stepsisters, Daley and Harley ... Majoring in Marketing and Management.

87 | Gary Clinton

Tight End | 6-4 | 244 | Sophomore Webb City, Mo. | Webb City High

2021

Played in all 12 games as a true freshman in 2021 ... Logged the first pass reception of his career in season opener at Oklahoma State (9/4/21), for a 10-yard completion ... Also snagged a 21-yard pass reception in home win over Indiana State (10/16/21) ... Named to MVFC Honor Roll ... Earned spot on MSU Athletic Director's Honor Roll for Fall 2021 and Spring 2022 semesters.

High School

Averaged 18.7 yards per reception as a senior at Webb City (Mo.) High for a 12-2 team under coach John Roderique in 2020 ... Was named a first-team all-state player by the Missouri Football Coaches Association and was listed as a three-star prospect by ESPN and rated as a two-star standout by 247sports.com and Rivals ... Was a three-year starter for the Cardinals and tallied 25 receptions for 448 yards and 3 touchdowns in his career ... Also earned academic all-state laurels three times, in addition to all-conference three years and all-district twice, while playing for two state championship teams ... Held offers from Arkansas State, Army, Illinois State, Northern Iowa, Southern Illinois, Western Illinois, SEMO and Eastern Illinois.

Personal

Gary Buell Clinton III was born 2/4/03 in Joplin, Mo. ... Son of Gary Clinton II and Kimberly Clinton of Webb City ... Majoring in Exercise & Movement Science.

19 || C.J. Crump

Cornerback | 6-0 | 184 | Redshirt Sophomore Greensboro, N.C. | Page High | East Carolina

East Carolina

Was on coach Mike Houston's East Carolina squad in 2020 and 2021 but did not see any game action in either season ... Redshirted as a true freshman in 2020 but was lauded by coaching staff for efforts on scout team.

High School

A two-year letterman for coach Jared Rolfes at Page High School in Greensboro, N.C. ... Returned from a midseason injury to help PHS to a playoff appearance as a senior in 2019 ... Recorded 16 receptions for 457 yards and 3 touchdowns in 7 contests while posting 16 tackles and 3 interceptions on defense with a pair of pass break-ups ... Had a 176-yard receiving game on 5 catches in season opener vs. Davie County ... Team was 6-6 but won a conference title and advanced to the second round of the 4A playoffs ... Played in 10 of 12 contests in 2018, booking 24 tackles (11 solo) with 2 interceptions, 7 pass breakups and one forced fumble ... A three-star prospect per 247Sports.com and ESPN.com ... Also stood among North Carolina's Top 50 recruits according to ESPN.com ... Deemed a two-star selection by Rivals.com ... Reportedly turned in a 40 time of 4.3.

Personal

Jason Bernard Crump was born 10/3/01 in Greensboro, N.C. ... Son of Jason (Sr.) and Avery Crump of Greensboro ... Has a brother, Xavier ... Father played football at Hampton (1990-93) ... Both parents are attorneys ... Mother is recognized as the first female and African-American district attorney in Guilford County ... Majoring in Communication Studies.



4 | Andrew Cunningham

Running Back | 6-1 | 225 | Junior Tampa, Fla. | Cambridge Christian | Iowa Central

202

Suffered an injury in preseason camp that kept him out of action for the entire 2021 season in his debut campaign with the Bears.

Iowa Central

Played the 2019 season at Iowa Central Community College in Fort Dodge, Iowa for coach Jesse Montalto.

Georgia Southern

Redshirted his first college season at Georgia Southern for 2018 season.

High School

Was a standout for coach Bob Dare at Cambridge Christian High in Tampa where he tallied more than 4,400 career rushing yards and 70 touchdowns in his prep career, averaging 9.0 yards per carry ... Senior season was cut short due to an injury after he accumulated 632 rushing yards and 10 touchdowns for the 9-3 Lancers ... Racked up 1,500 all-purpose yards and 20 touchdowns during his junior campaign, earning second-team all-state honors from FloridaHSFootball. com at the 2A level ... Was a two-time Offensive MVP at Cambridge Christian and also earned all-state honors as a freshman and sophomore ... Part of a 13-1 state runner-up squad his sophomore year.

Personal

Andrew Anthony Cunningham was born 11/14/98 in New Jersey ... Son of Michelle Murphy of Tampa, Fla. ... Has a brother, James, and a sister, Roseanne ... Plans to major in General Business.

43 | Caleb Dietlin

Defensive End | 6-3 | 249 | Redshirt Freshman Aurora, III. | West Aurora High

2021

Saw action in one game as a true freshman, resulting in a redshirt year ... Recorded a solo tackle in road win at Dixie State (11/20/21) in his only appearance of 2021 ... Dressed out for all 6 home games, including NCAA FCS Playoff game vs. UT Martin (11/27/21) ... Named to MSU Athletic Director's Honor Roll for Spring 2022 semester.

High School

Was a two-year letterman for coach Nate Elmer at West Aurora (III.) High ... Was starting defensive end and tight end as a senior in 2020 ... Earned All-Southwest Prairie Conference first-team honors and all-area second-team distinction as a senior.

Personal

Caleb Ryan Dietlin was born 1/26/03 in Naperville, Ill. ... Son of Ryan and Nancy Dietlin ... Has a sister, Abigail ... Plans to major in Sports Medicine.

23 | Lucas Eatman

Linebacker | 6-3 | 230 | Sophomore San Antonio, Texas | Reagan High

2021

Played in 6 games in 2021, his third season with the Bears ... Recorded 2 tackles on the season, both solo stops ... Brought down a ball carrier in win at Illinois State (10/2/21) and also posted a solo tackle at No. 3 North Dakota State (10/23/21).

2020-21

Played in all 10 games his redshirt freshman campaign, including 4 starts at line-backer ... Brought down a season-high 4 ball carriers in Valley home opener vs. North Dakota State (3/6/21) with 3 solos ... Posted his first career interception,

recovered a fumble and had a QB hurry in win over No. 10-ranked Southern Illinois (3/27/21) with 2 solo tackles ... Logged season-best 3 total tackles in win at Western Illinois with a pair of solo stops ... Also registered 3 assisted tackles at No. 11 UCA (9/26/20) and had 2 solos in win over Youngstown State (4/10/21).

2019

Redshirted as a true freshman linebacker in 2019 ... Played in 4 contests, making his debut in win at Western Illinois (10/5/19) ... Recorded first tackle at No. 7 Illinois State (11/16/19) ... Brought down 3 ball carriers in season finale vs. Indiana State (11/23/19) ... Earned MSU Athletic Director's Honor Roll distinction for the spring 2020 semester.

High School

An all-conference selection as a senior at Reagan High in San Antonio, Texas for coach Lyndon Hamilton ... Ranked as No. 13 prospect in San Antonio after posting 55 tackles and a sack as a senior ... His Rattler teams at Reagan High were 27-7 in his three varsity seasons ... Earned 6A all-district honors three years and was part of three playoff squads and one district championship (2016).

Personal

Lucas Thomas Eatman was born 3/15/01 in White Plains, N.Y. ... Son of Irvin and Maureen Eatman of San Antonio ... Has a brother, Joshua, and a sister, Emma ... Father Irv Eatman was a 13-year veteran of the NFL after a college career at UCLA ... Majoring in Exercise & Movement Science.

15 | Kevin Ellis

Defensive End | 6-4 | 241 | Senior Fort Worth, Texas | North Crowley High

2021

Named to All-Missouri Valley Football Conference first team as one of the league's top defensive lineman ... Ranked 3rd in the MVFC in sacks per game (0.67), 4th in fumble recoveries (3), 5th in tackles for loss (1.08) and 39th in total tackles (4.9) ... Was 41st nationally in sacks and 57th in tackles for loss ... Started all 12 games at defensive end ... Finished season with 59 total tackles, including 22 solos, 13.0 tackles for loss (57 yards), 6.0 sacks (44 yards) 7 QB hurries and 3 forced fumbles ... Posted season-high 10 tackles in win over South Dakota (9/25/21) with 4 solo stops, 3.0 sacks, a forced fumble and 2 QB hurries ... Produced 7 stops at Youngstown State (10/9/21) and vs. UNI (11/13/21) with 6 solo stops in win at Dixie State (11/20/21) that included 2 forced fumbles, 3 TFLs and 2.0 sacks in road win ... Credited with a QB hurry in 4 of the last 5 games ... His 5.5 tackles per game in league play ranked 32nd among Valley defenders.

2020-2

Bears co-captain earned All-MVFC second-team honors after posting a teambest 8.0 tackles for loss and 6.0 sacks during his junior season ... Recorded 0.9 sacks per game and 1.20 tackles for loss per game in Valley games ... His 0.67 sacks per game overall ranked 3rd in the MVFC and 38th nationally ... Bears co-captain earned MVFC Defensive Player of the Week after win over Western Illinois (2/27/21) after he recorded a 30-yard interception return, forced a fumble, notched a pair of sacks and turned in 6 total tackles with season-high 5 solos ... Played in 9 games -- all starts -- at defensive end ... Recorded 6 tackles in season opener at No. 5 (FBS) Oklahoma (9/12/21) ... Recorded 2.5 sacks in win at No. 21 South Dakota (3/13/21) ... Posted 5 total tackles, 3 solos, a sack and a QB hurry in win over No. 10 ranked Southern Illinois (3/27/21) ... Led team with 3 credited hurries on the season.

2019

Played in all 11 games his sophomore season ... Started last 7 games of the campaign at left defensive end ... Led team in sacks (4.0) and sack yardage (44), was 4th in tackles for loss (6.5), and finished 9th on the squad in total tackles (38) and solo stops (17) ... Had season-high 7 tackles vs. South Dakota (10/12/19) at home with 2.5 tackles for loss, a sack, a hurry, and a forced fumble ... Was in on 5 solo stops in win at Western Illinois (10/5/19), including a key sack in triple-overtime victory ... Brought down 4 ball carriers with a pair of solo stops vs. No. 1 North Dakota State (10/19/19) ... Recorded 4 tackles in each



of the last 3 games of the season, including game at Southern Illinois (11/9/19) with a pair of solo tackles; at No. 7 Illinois State (11/16/19) with a sack; and vs. Indiana State (11/23/19) with 1.5 tackles for loss and a sack ... Brought down 8 ball carriers with 3 solo stops in Maroon & White Spring Game (4/18/19).

2018

Played in 10 games as a redshirt freshman to earn his first letter ... Finished with 38 total tackles for the season with 21 solos ... Logged season-high 9 stops in home opener against Lincoln (9/6/18) with 6 solos and a tackle for loss ... Was in on 7 stops in season opener at Oklahoma State (8/30/18) with 6 solos ... Brought down 6 ball carriers vs. top-ranked North Dakota State at home (11/10/18) with 4 solo tackles ... Shared team-best distinction with 8 total tackles in Maroon and White Spring Game (4/19/18) with a pair of solo tackles and a fumble recovery.

2017

Redshirted his first season at Missouri State ... Earned MVFC Honor Roll laurels ... Named to MSU Athletic Director's Honor Roll for Fall 2017 semester.

High School

Was a three-year letterman as a linebacker, tight end and quarterback for coach Eugene Rogers at North Crowley High School in Fort Worth, Texas ... He logged 79 total tackles as a senior for the Panthers, picking up honorable mention all-state recognition and a third-team nod for the Fort Worth Star-Telegram's 2016 All-Area Super Team ... Also tallied 5 receptions for 205 yards from his tight end position in 2016.

Personal

Kevin Demetrius Ellis was born 11/9/98 in Meridian, Miss. ... Son of Kevin Sr. and Lakashia Ellis of Fort Worth, Texas ... Has a brother, Tyrek and two sisters, Kyra and Latonya ... Majoring in Graduate Studies (Graduate Certificate).

27 | Udoka Ezeani

Linebacker | 6-2 | 212 | Redshirt Freshman Richmond, Texas | Foster High

202

Redshirted as a true freshman in 2021 and did not see action in any games.

High School

A highly-touted prep standout, Ezeani led coach Shaun McDowell's Falcons at Foster High in Richmond, Texas to an 8-2 season in 2020 ... Led team in tackles and sacks as a senior in addition to earning first-team all-district laurels ... Was also a second-team all-district honoree his junior year ... Was part of a district championship run his freshman season ... Attended the Rivals Elite Camp in Houston in February 2020.

Personal

Udoka Chigozie Ezeani was born 5/12/03 in Queens, N.Y. ... Has three brothers ... Undecided on academic major.

65 ∥ Ian Fitzgerald

Offensive Lineman | 6-5 | 299 | Junior Hawthorn Woods, III. | Lake Zurich High

2021

Started all 12 games at right tackle in his fourth season with the Bears ... Allowed just one sack in pass protection all season ... Averaged 95% assignment grade from coaching staff, including 87% effort grade ... Key part of a Bears offensive line that averaged 435.9 yards per game, which ranked 16th nationally and 2nd in The Valley ... The Bears also racked up 34.2 points per game, which ranked 12th in the FCS ranks ... Named to MSU Athletic Director's Honor Roll for Spring 2022 semester.

2020-21

Started all 6 games in the spring semester at tackle ... Earned a 97% assignment grade and 92% effort grade for the conference season from the coaching staff ... Allowed just 3 sacks and 6 pressures in 401 total plays ... Helped offense

average 310.0 yards per game in league play and allow just 3.0 sacks per game ... Part of Bears first NCAA FCS Playoff squad and MVFC co-championship team in 30 years.

2019

Played in 4 games as a redshirt freshman offensive lineman ... Started first 4 contests of the season at left tackle ... Made debut in season opener at Northern Arizona (8/29/19) ... Final appearance of the year came in win at Western Illinois (10/5/19).

2018

Saw action in one game as a true freshman before redshirting ... Played in home opener against Lincoln (9/6/18) ... Recognized on MVFC Honor Roll ... Named to MSU Athletic Director's Honor Roll for fall semester.

High School

Started all 14 games for a 13-1 Lake Zurich (III.) High team that won the North Suburban Conference title and advanced to the Class 7A state championship game in 2017 ... Earned all-area and all-conference distinction for coach Luke Mertens his senior season ... Was also starting tackle for the Bears in 2016 while earning all-conference and honorable mention all-area honors.

Persona

lan Patrick Fitzgerald was born 4/17/00 in Barrington, Ill. ... Son of Dennis and Carolyn Fitzgerald of Hawthorn Woods, Ill. ... Has three brothers, Doug, Greg and Connor, and three sisters, Kimberly, Erica and Ivy ... Brother played college soccer at Carthage College, and father played football at US Merchant Marine Academy ... Majoring in Advertising & Promotion.

60 | Sean Fitzgerald

Offensive Lineman | 6-2 | 307 | Redshirt Senior Mt. Pleasant, Mich. | Mt. Pleasant High | Coastal Caro.

2021

Started all 12 games at right guard in his first season of action at MSU ... Part of a Bears offensive line that averaged 435.9 yards per game, which ranked 16th nationally and 2nd in The Valley ... The Bears also racked up 34.2 points per game, which ranked 12th in the FCS ranks ... Named to MSU Athletic Director's Honor Roll for Spring 2022 semester.

2020-2

Sat out season to satisfy NCAA transfer rules ... MVFC Honor Roll selection ... Earned spot on MSU Athletic Director's Honor Roll for Spring 2021.

Coastal Carolina

Began the 2020 season No. 2 on Coastal Carolina depth chart at right guard and played in 7 games for the Chanticleers ... He played in 24 total games during the 2018 and 2019 seasons, earning 7 starts as a redshirt freshman in 2018 ... Was recognized on the Dean's List, President's List and Sun Belt Commissioner's List for academic excellence during his career at Coastal.

Michigar

Redshirted his freshman season (2017) at Michigan ... Named Scout Team Player of the Week once.

High School

Was a four-year starter, three-time All-Saginaw Valley Conference pick and two-time all-state selection for coach Jason McIntyre at Mt. Pleasant (Mich.) Senior High ... Was selected to play in the Blue-Gray All-American Bowl in Jacksonville, Fla., and Michigan East-West All-Star Game ... Named Morning Sun/MIPrepzone.com Player of the Year as a senior team captain ... Was part of a 9-3 district championship team his junior year ... Credited with 394 career pancake blocks and did not allow a sack in his career ... Was also a four-year honor roll member and a four-time Academic All-Saginaw Valley Team selection.

Persona

Sean Gustav Fitzgerald was born 5/21/99 ... Son of Tim and Kristine Fitzgerald of Mt. Pleasant, Mich. .. Has a sister, Shannon ... Pursuing his Master's in Business Administration (MBA).



54 | Tevita Fuimaono

Offensive Lineman | 6-2 | 300 | Junior Pomona, Calif. | Norco High | Riverside City Coll.

Riverside City College

Played 2021 season at Riverside (Calif) City College for coach Tom Craft ... Played all 13 games for 10-3 Tigers squad ... Made RCC Dean's List.

Mt. San Antonio College

Spent 2018-20 at Mt. San Antonio College for coach Bob Jastrab ... Was an all-conference defensive lineman at MtSAC in 2019 ... Program did not have any athletic events in 2020-21 ... Earned recognition on Dean's List at MtSAC.

High School

Named Division 2 all-league OL as a senior at Norco High ... Was named team's defensive MVP his sophomore and junior seasons for coach Chuck Chastain.

Personal

Tevita MoalaFineanganofo Fuimaono was born 8/1/00 in Long Beach, Calif. ... Son of Lopeti and Christine Fuimaono of Corona, Calif. ... Has a brother, Nolan ... Majoring in Sociology.

66 | Grant Goodson

Offensive Lineman | 6-6 | 296 | Redshirt Freshman Norman, Okla. | Norman High

2021

Saw action in 3 games in his second year with the Bears, including road wins at Illinois State (10/2/21) and Dixie State (11/20/21) ... Also earned time in the home win over Indiana State (10/16/21) ... Was also on travel squad for 5 of 6 road contests ... Earned MVFC Commissioner's Academic Excellence Award and MVFC Honor Roll status ... Earned spot on MSU Athletic Director's Honor Roll for Fall 2021 and Spring 2022 semesters.

2020-21

Started first game of his collegiate career in his hometown of Norman, Okla., with the game at No. 6 Oklahoma (9/12/20) ... Also started at UCA (9/26/20) at right tackle ... Earned spot on MVFC Honor Roll ... Named to MSU Athletic Director's Honor Roll for Fall 2020 and Spring 2021 semesters.

High School

Anchored a Norman (Okla.) High offensive line that was responsible for the Tigers racking up 41.6 points and 545 yards per game his senior season (2019) ... Racked up 56 pancake blocks and earned all-state honorable mention honors as part of a 7-4 run by coach Rocky Martin's squad his senior season ... Earned all-district distinction three years and all-conference laurels twice ... Tigers were 6-5 his junior year after he tallied 43 pancake blocks ... Accounted for 21 knockdown blocks as a sophomore.

Personal

Grant Michael Goodson was born 3/12/02 in Shelby, N.C. ... Son of Michael and Leslie Goodson of Norman, Okla. ... Has a brother, Connor ... Majoring in Construction Management.

14 | Devin Goree

Defensive End | 6-3 | 250 | Sophomore Denton, Texas | Guyer High

2021

Played in all 12 games in 2021 ... Tallied 17 total tackles, including 9 solo stops with 4.0 sacks, 5.5 tackles for loss and 4 QB hurries ... Ranked 17th in the MVFC in sacks per game (0.38) with 4.5 total QB tackles on the season ... Had multiple tackles in 7 contests ... Had 2 solo tackles in home wins over UCA (9/11/21), South Dakota (9/25/21) and Indiana State (10/16/21) ... Also had a sack and forced fumble in UCA game and a sack in the Indiana State game

... Credited for 1.5 sacks in road win over No. 7 Southern Illinois (11/6/21) ... Notched a pair of QB hurries at No. 3 North Dakota State (10/23/21).

2020-21

Played in all 10 games as a true freshman ... Posted season-best 3 assisted tackles in win at No. 10-ranked Northern Iowa (3/20/21) with a half sack ... Brought down a pair of ball carriers, both solo stops, including a sack in win at No. 21 South Dakota (3/13/21) ... Also contributed a pair of tackles in season opener at No. 6 Oklahoma (9/12/20) ... Recorded a solo tackle in NCAA FCS Playoff game at North Dakota (4/24/21).

High School

Was part of a remarkable 14-2 senior campaign at Guyer High in Denton, Texas for coach John Walsh ... Goree brought down 70 ball carriers as a senior (2019) with 23 tackles for loss and 15 sacks ... Was starting defensive end for another 6A playoff team his junior year with 48 tackles, 7 tackles for loss and 5 sacks.

Personal

Devin Goree was born 2/2/02 in Denton, Texas ... Son of Cory and Krystal Goree of Denton ... Has a sister, Destiny ... Majoring in Communication Studies.

12 ∥ P.J. Hall

Safety | 6-3 | 200 | Sophomore Little Rock, Ark. | Robinson High

2021

Played in 10 games in 2021, registering 8 total tackles, 3 solo tackles, and an interception ... Had a 25-yard interception return in home win over Indiana State (10/16/21) ... Had season-high 2 stops, including a solo, in road win at No. 7 Southern Illinois (11/6/21) ... Also had solo tackles in home wins over Central Arkansas (9/11/21) and North Dakota (10/30/21).

2020-21

Played in season opener at No. 6 Oklahoma as a true freshman ... Also dressed for both UCA games in fall ... Named to MSU Athletic Director's Honor Roll for Fall 2020 and Spring 2021 semesters.

High School

Standout receiver and defensive back at Little Rock (Ark.) Robinson High ... Earned Arkansas 4A Defensive Player of the Year honors in 2019 for a 14-1 state championship team under coach Todd Eskola ... Team captain all-state selection was also MVP of the state championship game with 8 catches for 85 yards and 3 TDs against Shiloh Christian ... Set team single-season records for receptions (59), receiving yards (1168) and touchdowns (20) in 2019 ... Finished career with 74 tackles and 3 interceptions to go with 71 pass receptions for 1389 yards and 21 touchdowns ... Was a Boys State delegate and National Honor Society inductee ... Played high school baseball and basketball.

Persona

Prentice Nigel Hall was born 9/5/02 in Little Rock, Ark. ... Son of Rhonda Taylor-Hall and Prentice Hall of Little Rock ... Has three brothers, Taylor, Trenton and Even ... Majoring in Marketing Management.

80 | Carter Harrell

Wide Receiver | 6-4 | 217 | Freshman Springfield, Mo. | Glendale High

High School

Was a two-time all-district standout for coach Mike Mauk at Glendale High School in Springfield ... Racked up 813 receiving yards and 9 touchdowns during the 2021 season for an 8-3 Falcons squad ... Posted 527 yards and 6 touchdowns for a 7-6 playoff squad his junior season.

Personal

Carter Dunn Harrell was born 8/29/03 in Springfield, Mo. ... Son of Steven and Loni Harrell of Springfield ... Has a brother, Tyler, and three sisters, Samantha, Ryan and Emerson ... Majoring in Professional Sales.



1 | Aaron Harris

Safety | 6-0 | 193 | Senior Aurora, Colo. | Grandview High | Northern Colo.

Northern Colorado

Played four seasons at Northern Colorado in Greeley ... **2021:** Was 9th on the team in total tackles with 33, including 21 solos ... Also racked up 2.0 tackles for loss, 2 interceptions and 4 PBU's ... Both interceptions came in win over Houston Baptist (9/11/21), including a pick-six ... Had 7 tackles in win over Northern Arizona (9/25/21) with a tackle for loss ... **2020:** UNC did not play any games during 2020-21 COVID year ... **2019:** Played in all 12 games with 11 starts in the secondary ... Had the fourth-most tackles on the squad with 54, including 35 solo stops, 2 fumble recoveries and 2 PBUs with 1.5 tackles for loss and a sack ... Had 10 total tackles with 6 solos vs. Eastern Washington (10/12/19) ... Brought down 7 ball carriers with 5 solos vs. Sacramento State (9/14/19) ... Earned Academic All-Big Sky honors for second time ... **2018:** As a freshman, he played in 8 games at nickle and cornerback, bringing down 12 ball carriers on the season, all solo stops with 1 PBU ... Tallied 7 tackles vs. UC Davis (10/6/18) ... Recovered a blocked punt for a touchdown against Northern Arizona (10/20/18) ... Earned Academic All-Big Sky honors.

High School

Was a standout for coach John Schultz at Grandview High in Aurora, Colo., where he lettered three seasons for the Wolves ... Earned 5A all-state honors as a senior ... Also lettered in basketball and track in high school.

Personal

Aaron Michael Harris was born 3/25/00 in Atlanta, Ga. ... Son of Michael and Denise Harris of Aurora, Colo. ... Has a brother, Isaac ... Pursuing Master's in Business Administration (MBA) at Missouri State.

79 | Brett Harris

Offensive Lineman | 6-6 | 293 | Redshirt Freshman Kansas City, Mo. | Rockhurst High

2021

Played in 4 games as a true freshman offensive lineman to earn redshirt ... Made his debut at Illinois State (10/2/21) ... Played in home wins over Indiana State (10/16/21) and North Dakota (10/30/21) and road win at Dixie State (11/20/21) ... Was on travel squad for all 6 road games ... Named to MVFC Honor Roll ... Earned spot on MSU Athletic Director's Honor Roll for Fall 2021 and Spring 2022 semesters.

High School

Was a Missouri Class 6 all-state second teamer in 2020 and a first-team all-district tackle for coach Tony Severino at Kansas City Rockhurst High ... Hawklets team captain was rated as a three-star recruit by 247Sports.com which also tabbed him the No. 29 player in Missouri ... Had offers from North Dakota State, Ball State, Indiana State, Western Kentucky, Miami (Ohio) ... Was part of a 12-3 state runner-up team at Rockhurst his sophomore year.

Personal

Brett Joseph Harris was born 9/30/02 ... Son of Bart and Jennifer Harris of Kansas City, Mo. ... Has a brother, Bart ... Father played football and ran track at Missouri ... Brother played QB at Tennessee ... Majoring in General Business.

41 | Ahmias Hart

Running Back | 6-2 | 207 | Freshman Springfield, Mo. | Glendale High

High School

Played at Springfield's Central High School where he led the Bulldogs to a 4-6 ledger his senior season and threw for 1,450 yards and 23 touchdowns ... Was a finalist for the local *News-Leader* Dominant Dozen Team and was on the Missou-

ri Independent first team ... Also threw for over 1,000 yards and 15 touchdowns his junior season.

Personal

Ahmias Hart was born 9/5/04 in Seattle, Wash. ... Son of Algerian and Michelle Hart of Springfield, Mo. ... Has two brothers, Rowen and Devan ... Father ran track at Long Beach State and coached track at Seattle Pacific ... Plans to major in Kinesiology.

11 | Hess Horne

Quarterback | 6-2 | 185 | Redshirt Freshman Clayton, Ala. | Eufaula High

2021

Redshirted as a true freshman in 2021 and did not play in any games ... Was on travel squad for games at Oklahoma State (9/4/21), Southern Illinois (11/6/21) and Dixie State (11/20/21) ... Named to MSU Athletic Director's Honor Roll for Spring 2022 semester.

High School

A consensus three-star quarterback who led all 6A players with 3,040 yards as a senior at Eufaula High in Alabama with a school-record 35 touchdown passes, a .629 completion percentage and just 6 interceptions ... Helped coach Ed Rigby's Tigers to a 9-3 season in 2020 and earned 6A all-state second team distinction ... As a junior, he was honorable mention all-state and was honored on the Dothan Eagle Super 12 list ... Passed for 2,763 yards and 32 TDs as a junior ... Threw for 1,522 yards and 12 scores as a sophomore while rushing for 6 TDs ... For his career, he racked up 7,325 passing yards (215.4 per game) with 79 touchdowns over 34 games, both among the top 20 performances in Florida prep history ... Had offer from South Alabama with interest from Auburn, Florida Atlantic and Mississippi State ... Also played shortstop and pitcher for the Eufaula baseball team.

Personal

Matthew Hess Horne was born 9/24/02 in Dothan, Ala. ... Son of Matt and Tessa Horne of Clayton, Ala. ... Has a brother, Hayes, and two sisters, Harper and Hadley ... Majoring in Communication Studies.

36 | Jordan Hoskins

Linebacker | 6-0 | 212 | Redshirt Freshman Detroit, Mich. | West Bloomfield High

2021

Redshirted as a true freshman with one game appearance ... Saw action in road win at Dixie State (11/20/21) in regular-season finale ... Was also on travel squad for games at Oklahoma State (9/4/21) and North Dakota State (10/23/21).

High School

Earned all-state and OAA all-league accolades as a senior at West Bloomfield High in Detroit in 2020 ... Helped lead coach Ronald Bellamy's Lakers to an 11-1 record and state championship his senior season while leading the team in tackles and earning all-city and all-region laurels ... Was also an all-region and all-conference selection as a junior ... Played his freshman season at Detroit Jesuit ... Also was a sprinter on the track team at West Bloomfield.

Personal

Jordan Anthony Hoskins was born 2/19/03 in Detroit, Mich. ... Son of Dorrian McGhee of Detroit and Anthony Hoskins ... Has two brothers, Anthony and Liam, and two sisters, Lexi and Madison ... His father played football at Iowa State ... Uncle Derrick Hoskins played football at Purdue ... Jordan is also a former national chess champion ... Majoring in Administrative Management.



71 | Cash Hudson

Offensive Lineman | 6-3 | 272 | Freshman Tulsa, Okla. | Bishop Kelley High

High School

Hudson was a three-year starter at center for coach J.J. Tappana at Bishop Kelley High in Tulsa ... Earned Oklahoma Preps Top 50 rating and was named to the 6-Star Football Class of 2022 ... Also named to 5A All-Vype Team and Bishop Kelley MVP for senior season ... Also threw discus in high school, finishing 3rd at the 5A state meet his senior season.

Personal

Cash Randal Hudson was born 4/14/04 in Tulsa ... Son of Kent and Julie Hudson of Tulsa ... Has a sister, Zoe ... Undecided on academic major.

72 | Mark Hutchinson

Offensive Lineman | 6-2 | 290 | Redshirt Freshman Hayward, Calif. | Pittsburg High

2021

Played in 3 games as a second-year offensive lineman ... Made his debut at Youngstown State (11/9/21) and saw action in his first home game the following week vs. Indiana State (10/16/21) on homecoming ... Also played in regular-season finale at Dixie State (11/20/21) ... Was on the travel squad for 5 of 6 road contests.

2020-21

Joined Bears for spring semester, but did not participate in any games as a true freshman ... Spent the fall semester of 2020 at City College of San Francisco, but did not play.

High School

Was a first-team All-Bay Valley Athletic League and all-state honorable mention selection in 2019 at Pittsburg (Calif.) High for coach Victor Galli's Pirates ... Helped lead the Pirates to a conference title his senior season and was voted team's most dedicated ... Also earned a spot on the 2018 U.S. Under-16 National Team ... Spent first two high school seasons at DeAnza High where he started at offensive tackle and earned all-conference honors as a sophomore.

Personal

Mark Julius Hutchinson was born 3/20/02 in Fremont, Calif. ... Son of Mack Hutchinson and LaTasha Pettis of Hayward, Calif. ... Has a sister, Markia ... Majoring in Communication Studies.

17 | Isaiah Isaac

Wide Receiver | 5-10 | 185 | Junior Buford, Ga. | Buford High | Ventura College

Ventura College

Played the 2021 season at Ventura (Calif.) College, one of the top juco programs in the country, where he caught 18 passes for 193 yards and a touchdown for a 10-1 Pirates team.

Wake Forest

2020: Appeared in one game at defensive back after converting from wide receiver ... Registered first career pass breakup against Campbell (10/2/20) ... 2019: Played in 2 games in 2019 before suffering a season-ending injury ... Appeared at wide receiver against Rice (9/6/19) in 9 plays and a season-high 17 plays vs. Elon (9/21/19) with a one-yard pass reception ... 2018: Redshirted as a true freshman.

High School

Played his senior year at Buford (Ga.) High for Coach John Ford where he had 32 receptions for 418 yards and 4 touchdowns in 2017 ... Helped lead the Wolves to an 11-2 record and the state semifinals for the top-ranked team

in Region 8 ... Caught 6 passes for 100 yards and a TD in the state playoff opening win over Paulding County ... Scored on a 59-yard reverse in a win over Gainesville-Johnson ... Scored 35 career touchdowns in 33 high school games ... Career totals of 2,200 receiving yards and 600 rushing yards ... As a sophomore, he played at Citrus Valley in Redlands, Calif. where he was second team all-region in 2015 ... 247Sports ranked him as a three-star prospect for the class of 2017.

Personal

Isaiah Isaac was born 9/10/99 ... Son of Ingrid and Walter Isaac of Buford, Ga. ... Mother is a high school track coach ... Has three brothers, Jamarius, Jamelle and Roney, and a sister, Hannah ... Cousin of David Jones who was an All-American at Richmond and played with the New England Patriots ... Majoring in Project Management.

22 | Lemondre Joe

Cornerback | 6-0 | 174 | Sophomore Deltona, Fla. | Mainland High

202

Played in 11-of-12 games in 2021 with 9 starts at cornerback as a true freshman ... Racked up 33 total stops, including 30 solos ... Recorded 3 interceptions, which tied for 8th-best in the MVFC (0.27), while his 8 passes defended ranked 12th ... Recorded 5 tackles in each of the team's last three games to end the season, including 5 solo stops and a 38-yard pick six at Dixie State (11/20/21) while racking up 5 solos vs. UT Martin (11/27/21) in NCAA FCS Playoffs with a tackle for loss ... Also notched 5 solo tackles in season opener at Oklahoma State (9/4/21) ... Posted additional interceptions in home win over UCA (9/11/21) and at Illinois State (10/2/21).

High School

Earned all-area laurels as a senior for coach Brooke Wilson at Mainland High in Florida ... Helped the Buccaneers to an 8-2 ledger in 2020 after breaking up 10 passes and snagging 4 interceptions ... Had a 70-yard pick-six in the Bucs season opener to lead his team to victory ... Also participated in the 100-meter dash, 200-meter dash, 4x100-meter relay, 4x200-meter relay, and 4x400-meter relay in 2020 on the high school track circuit ... Held a scholarship offer from UT Martin.

Persona

Lemondre Alexander Joe was born 1/9/03 in Altamonte Springs, Fla. ... Son of Leonard and Shawntara Joe of Deltona, Fla. ... Has a brother, Amorie, and two sisters, Asia and Shania ... Brother plays basketball at Louisiana Tech, and sister Asia ran track at Bethune-Cookman ... Undecided on academic major.

22 | Jeremiah Johnson

Running Back | 6-1 | 213 | Sophomore Sacramento, Calif. | Pleasant Grove High | ARC

2021

Saw action in 9 games in 2021 in his first season at MoState with minimal time in the offensive backfield ... Made his Bears debut at Youngstown State (10/9/21) ... Registered his only solo tackle of the year in win over Indiana State (10/16/21) ... Also posted an assisted tackle in home victory over No. 20 Northern lowa (11/13/21).

American River College

Named to All-California juco first team after 2019 freshman season for coach Jon Osterhout at American River College in Sacramento, Calif ... Averaged 7.5 yards per carry in fall of 2019 ... Finished season with 527 yards on 70 carries with 7 touchdowns ... Had season-high 154 yards on 10 carries with two scores vs. Sierra (10/26/19) and ended season with 115 yards on 15 attempts at Modesto (11/23/19) ... Beavers team was ranked No. 6 in state final poll ... 2020-21 season was canceled due to pandemic.



High School

Prepped at Pleasant Grove High School in Elk Grove, Calif. ... Played for coach Matthew Costa his senior season (2018) where he rushed for 148.4 yards per game as a senior with 4 touchdowns ... Racked up 7.1 yards per carry on 147 attempts and 1,039 total yards, including 5 100-yard efforts ... Played 8 games as a junior with 4.4 cards per carry on 10 attempts.

Personal

Jeremiah Johnson was born 7/9/2001 ... Majoring in Psychology.

1 | Jordan Jones

Wide Receiver | 6-2 | 196 | Senior Smackover, Ark. | Smackover High | Cincinnati

Cincinnati

2021: Played 5 games for a 13-1 Bearcats team that advanced to the FBS National semifinals ... Caught 5 passes for 31 yards and a touchdown for the season ... Had 2 receptions for 13 yards in season debut vs. Miami (Ohio) (9/4/21) ... Caught an 11-yard TD pass vs. SMU (11/20/21) ... 2020: Played in 10 games during his first year at UC, making his first start against East Carolina (11/13/20) ... Snagged 13 catches for 157 yards, averaging 12.1 yards per reception ... Had at least one catch in the final 9 games of the season ... Had a season-best 4 catches for a season-high 56 yards against ECU, including a season-long 36-yard reception ... Had another multiple-reception game with two catches against Houston (11/7/20) ... Also had a 34-yard catch in road win at UCF (11/21/20).

Arkansas

Played in 22 games in three seasons with the Razorbacks, collecting 38 receptions for 592 yards and 4 TDs ... Earned a bachelor's degree in Communication from Arkansas in May 2020 ... 2019: Did not play during the 2019 season ... 2018: Played in 10 games and caught 17 passes for 191 yards and a touchdown, averaging 11.2 yards per reception ... Hauled in 5 catches for 132 yards and a 57-yard TD pass from Ty Storey in opener vs. Eastern Illinois (9/1/18) ... Also had a 46-yard reception vs. EIU and posted team's only 100-yard receiving game of the season ... Also 2 receptions in games against Auburn (9/22/18), Texas A&M (9/29/18) and Tulsa (10/20/18) ... **2017:** Started 6 of 12 games played ... Finished 4th on the squad in receptions (21) and 3rd in receiving yards (401) with 3 touchdowns, while leading the squad in yards per reception (19.1) ... Also finished 3rd on the team in first-down catches (14) and 2nd in 15+ yard catches (13) ... Caught 4 passes for 84 yards vs. New Mexico St. (9/30/17) ... Matched season-high with 4 catches vs. No. 1 Alabama (10/14/17), including a 46-yard touchdown from Cole Kelley ... Had first career 100-yard game in win over Missouri (11/24/17) with 2 catches for 122 yards, including a 57-yard touchdown in the first quarter in addition to a team season-long 65-yard gain ... 2016: Redshirted as a true freshman and did not play in any games.

High School

Named as an Arkansas Preps first-team all-state wide receiver as a senior for coach Brian Strickland at Smackover (Ark.) High School in 2015 ... Had 36 receptions for 721 yards and 11 touchdowns in his final prep season while seeing time at QB, while rushing 21 times for 150 yards and a touchdown for the Buckaroos ... Also had 19 tackles and 4 interceptions as a defensive back in 2015 ... As a junior, he had 31 receptions for 779 yards and 9 touchdowns, while snagging 4 passes for 137 yards and a TD in the Arkansas 3A state championship game ... As a sophomore, he snagged 25 receptions for 687 yards and 10 touchdowns ... Consensus national top 100 wide receiver ranking by ESPN, Rivals, Scout and 247Sports, with a best of No. 63 by ESPN ... Ranked No. 4 overall in the state of Arkansas by 247 Sports and No. 5 by ESPN and Rivals

Personal

Jordan Jones was born 1/20/98 in El Dorado, Ark. ... Son of Adrian Jones and Cashonna Moore ... Has a brother, Tre, and two sisters, Kinleigh and Kyrstin ... Majoring in Professional Studies (Graduate Certificate).

84 | D'Vontae Key

Wide Receiver | 5-10 | 187 | Sophomore Raytown, Mo. | Raytown High

2021

Played in 9 games in his second season in Springfield while racking up 4 receptions for 48 yards ... Had his first catch of the season in home win over South Dakota (9/25/21) with a 14-yard reception ... Posted a season-long 17-yard reception two weeks later at Youngstown State (10/9/21) ... Also had a 10-yard catch and a 17-yard run from scrimmage in win at Dixie State (11/20/21) in addition to a 15-yard kickoff return ... Logged 23 all-purpose yards vs. Indiana State (10/16/21) with a 16-yard run and a 7-yard pass reception in homecoming victory.

2020-21

Played in 7 games as a true freshman ... Pulled in first career pass reception vs. North Dakota State (3/6/21) with a 3-yard catch in league home opener.

High School

First-team all-state wide receiver at Raytown (Mo.) High as a senior (2019) for coach Logan Minnick ... Also earned all-district and all-conference first-team honors in 2019 after helping the Blue Jays to a 9-3 season ... Raytown was 8-2 his junior season while he earned all-state laurels as a wide receiver and kick returner, in addition to all-district and all-conference distinction ... Earned all-state honors in track his sophomore year as part of a state championship 4x100 relay team.

Personal

D'Vontae Xavier Key was born 4/29/02 in Kansas City, Mo. ... Has a brother, Da'Veone ... Majoring in Public Relations.

40 | Connor Lair

Linebacker | 6-1 | 220 | Freshman West Plains, Mo. | West Plains High

High School

One of the top prep prospects in Missouri as a senior, Lair racked up 720 yards on 87 carries (8.3 ypc) at West Plains (Mo.) High with 20 ground touchdowns for coach Matt Perkins in 2021 ... Defensively, he totaled 90 tackles with 21.5 tackles for loss and 10.5 sacks for the Zizzers as part of a 10-2 team that won back-to-back conference and district titles ... Also caught 22 passes for 539 yards, while earning a spot on the News-Leader Dominant Dozen ... Earned all-state, all-region, all-conference and all-district honors for second straight year ... As a junior in 2020, he posted 105 tackles, 9.0 tackles for loss and three sacks in just 6 games and finished his prep career with 257 tackles and 43 touchdowns ... Team made state quarterfinal playoff runs in three of his four seasons.

Personal

Connor Lair was born 10/6/03 in West Plains, Mo. ... Son of Heath and Erin Lair of West Plains ... Has three brothers, Brett, Jax and Mason ... Undecided on academic major.

5 | Kevon Latulas

Wide Receiver | 6-0 | 200 | Senior Port Arthur, Texas | Nederland High | Kilgore Coll.

2021

Played in 11 games in 2021 with 7 starts ... Carried 90 times for team-high 625 yards and 3 touchdowns to go with 13 pass receptions for 174 yards and 3 scores ... Ranked 10th in the MVFC in rushing yards per game (56.8) ... Named MVFC Newcomer of the Week after win at Dixie State (11/20/21) after he racked up 162 yards on 8 carries with a pair of scores, including a 68-yarder ... Had a season-long 87-yard TD run in road win over Southern Illinois (11/6/21) to cap



a 104-yard rushing day on just 7 carries ... Logged season-high 15 carries at Illinois State (10/2/21) in addition to 2 receptions for 72 yards and a 69-yard TD reception ... Also notched 98 yards on 10 carries in thrilling home win over UCA (9/11/21) ... Finished second on the team in all-purpose yards (799).

2020-21

Was one of team's top performers in fall portion of schedule, earning MVFC Performer of the Week for game at No. 11 Central Arkansas (9/26/20) after he racked up 187 all-purpose yards, blocked a punt and returned it 41 yards for a touchdown ... Caught 6 passes for 83 yards and rushed 12 times for 63 yards in road UCA game ... Had a 63-yard carry in homecoming game against UCA (10/17/20), compiling 77 yards on just 4 carries for the game ... Also had a 19-yard kickoff return in second UCA contest.

Kilgore College

Helped coach Willie Gooden's Kilgore (Texas) College Rangers to an 8-2 season in 2019 ... Earned honorable mention all-conference honors as a sophomore at Kilgore after recording 23 receptions for 320 yards and a pair of touchdowns.

High School

Hauled in 44 pass receptions for 886 yards and 14 touchdowns as a senior (2017) at Nederland High in Port Arthur, Texas ... Helped coach Larry Neumann's Bulldogs to a 9-3 ledger and 5A playoff run his senior season.

Personal

Kevon Latulas was born 3/15/00 in Port Arthur, Texas ... Son of Rhonda Jacobs of Port Arthur ... Majoring in Sociology.

32 | Kilifi Leaaetoa

Linebacker | 6-1 | 228 | Junior E. Menlo Park, Calif. | Atherton High | Foothill Coll.

Foothill College

Spent the 2021 campaign at Foothill College in Los Altos Hills, Calif. ... Brought down 60 ball carriers for the Owls ... Also accounted for a sack and an interception ... Was in on 14 tackles, including 7 solos, in season finale at Contra Costa (12/4/21) ... Had a fumble recovery, interception and 7 stops at Merced (10/9/21) ... Coach Matt Raivio's team was 7-3 in 2021.

Fresno State

Redshirted as a true freshman for the 2018 season and did not participate in any games.

High School

Was a four-year starter at Menlo (Calif.) Atherton High ... Was a three-year starter for coach Adhir Ravipati's Bears ... Played 31 varsity games, averaging 8.0 tackles per game with 247 total tackles, 150 solo ... Saw a career-best 22.0 TFL in his senior season in 2017 ... Had 3 interceptions and 4 forced fumbles in his career ... Had offer from Nevada out of high school ... Spent his first two years at The King's Academy in Sunnyvale.

Personal

Kilifi Leaaetoa was born 4/15/00 in Palo Alto, Calif. ... Son of Paul and Monika Leaaetoa of East Menlo Park, Calif. ... Has three sisters, Lute, Uta and Mele ... Plans to major in Business.

23 | Tywuan Lee

Running Back | 6-2 | 201 | Redshirt Freshman Hilliard, Fla. | Hilliard High

2021

Played in 4 games as a true freshman in 2021 to earn a redshirt ... Carried 11 times for 51 yards with 1 pass reception ... Made his debut at Oklahoma State (9/4/21) in season opener ... Carried 6 times for 21 yards and a long of 12 in homecoming win over Indiana State (10/16/21) ... Caught first career pass in home win over North Dakota (10/30/21) ... Carried 5 times for 30 yards in win at Dixie State (11/20/21) in regular-season finale.

High School

Racked up 105.6 rushing yards per game as a senior for coach John Pate at Hilliard (Fla.) High in 2020 ... Helped the Red Flashes to an 8-1 season his senior year, carrying 94 times for 845 yards and 11 touchdowns with five games over 100 yards ... Rushed for 842 yards on 132 carries with 9 TD's as a junior and compiled 308 yards on 49 carries his sophomore season with 3 touchdowns and a pair of 100-yard games.

Persona

Tywuan Lavon Lee was born 1/25/03 in Jacksonville, Fla. ... Son of Tyrone Lee and Mandisha Williams of Hilliard, Fla. ... Has a brother, Lavone, and two sisters, Tyra and Angel ... Undecided on academic major.

17 | Jared Lloyd

Linebacker | 6-3 | 225 | Freshman Daytona Beach, Fla. | Mainland High

High School

Lloyd racked up 90 total tackles, a conference-best 44 tackles for loss, and 10.0 sacks as a senior at Mainland High School in Daytona Beach, Fla. in 2021 ... Earned all-area distinction and was named team's defensive MVP ... Helped coach Travis Roland's team to a 5-6 record in the coach's first season with the Buccaneers ... Brought down 60 ball carriers his junior season with 20.0 tackles for loss and was named team's most-improved player on a playoff squad ... Also played basketball in high school.

Personal

Jared Alexander Lloyd was born 6/28/04 in Willimantic, Conn. ... Son of Maurice and Kaysie Campbell Lloyd of Daytona Beach, Fla. ... Has a brother, Jasper, and a sister, Jayde ... Father played football at UConn ... Majoring in General Business.

76 | Cristian Loaiza

Offensive Lineman | 6-5 | 325 | Freshman Wesley Chapel, Fla. | Wiregrass Ranch High

High School

Helped anchor a rugged, veteran offensive line at Wiregrass Ranch High School in Wesley Chapel, Fla. ... Was credited with 13 pancake blocks in a 3-game span his senior season (second only to teammate Logan Ridolph) ... Finished with 42 pancakes as a senior and 24 as a junior ... Helped the offensive unit average 313.2 yards per game in 2021, while leading coach Mark Kantor's Bulls to a 5-5 overall record in competitive 7A campaign ... Was part of back-to-back undefeated JV efforts his freshman and sophomore years.

Personal

Cristian Loaiza was born 12/11/03 in Bethesda, Md. ... Son of Fernando Loaiza and Jenifer Kanyok of Wesley Chapel, Fla. ... Has a sister, Bella ... Majoring in General Business.

99 | Allen Love

Defensive Tackle | 6-2 | 296 | Junior Birmingham, Ala. | Huffman High | Miss. State

2021

Named to MVFC All-Newcomer Team in 2021 ... Played in all 12 games in his first season in Springfield while collecting starts at DE in each of the team's final 5 games ... Finished season with 13 total tackles, including 4 solo stops ... Broke up a pass in his MSU debut at Oklahoma State (9/4/21) ... Brought down 2 ball carriers in home win over South Dakota (9/25/21) with a QB hurry .. Posted season-high 3 total stops at Youngstown State (10/9/21) with a solo ... Posted at least one tackle in 10 straight games to end the year.



Mississippi State

Appeared in one game in 2020 as a redshirt sophomore ... Made his SEC debut in game vs. Missouri (12/19/20) ... Redshirted his initial year with the Bulldogs program in 2019.

Louisville

Appeared in 4 contests as a true freshman at Louisville in 2018 ... Debut appearance came at Boston College (10/13/18) ... Posted 4 tackles at Syracuse (11/9/18) ... Also saw action in games vs. Wake Forest (10/27/18) and North Carolina State (11/17/18).

High School

Prepped at Huffman High in Birmingham under head coach Jose Hanvey ... Was a three-star prospect per ESPN, Rivals and 247Sports ... Ranked as a top-25 overall recruit in Alabama per Rivals (No. 18) and 247Sports (No. 21) ... Earned Alabama all-state laurels as a senior after turning in 60 tackles and 10.0 tackles for loss ... Selected to participate in the Alabama-Mississippi All-Star game after his senior season.

Personal

Allen Franklin Love was born 6/22/00 in Birmingham, Ala. ... Son of Allen and Manessa Love of Birmingham ... Hidden talent as a drummer ... Majoring in General Studies.

31 | Celdon Manning

Running Back | 5-10 | 187 | Sophomore Allen, Texas | Allen High

2021

His second season at Missouri State was cut short due to an injury ... Appeared in just one game with playing time in the NCAA Playoffs vs. UT Martin (11/27/21) at home ... Carried 4 times for 7 yards in FCS playoff game, while recording one pass reception for 5 yards ... Named to MSU Athletic Director's Honor Roll for Spring 2022 semester.

2020-21

Earned All-MVFC honorable mention honors as a true freshman while landing a spot on the Valley's All-Newcomer Team ... Averaged 3.8 yards per carry in 7 appearances and was 2nd on squad in both carries (70) and yards (269) ... His 4 rushing touchdowns ranked 8th in the MVFC and 42nd nationally, while his 5.0 points per game in Valley games ranked 9th in the MVFC ... Earned Valley Offensive Player of the Week honors after the win over No. 10 Southern Illinois in which he scored 4 touchdowns and racked up 182 all-purpose yards (65 rushing, 117 receiving), including a 75-yard TD reception on the opening play of the game ... Also earned STATS National Freshman of the Week honors after the SIU win ... Posted season-high 99 rushing yards on 22 carries in win over Youngstown State (4/10/21) ... Made his debut with 69 yards on 16 carries and a TD in win at Western Illinois (2/27/21) ... Earned spot on MVFC Honor Roll ... Named to MSU Athletic Director's Honor Roll for fall 2020 and spring 2021 semesters.

High Schoo

Was starting quarterback for a 12-1 6A playoff squad at Allen (Texas) High team his senior season for coach Terry Gambill ... Eagles were 50-3 during his four seasons as a starting running back and QB at Allen ... Earned second-team all-district honors in 2019 as team captain ... Also named to 6A Academic All-State second team as a senior ... Was an all-district selection as a junior.

Personal

Celdon De'rel Manning was born 10/16/01 in Dallas, Texas ... Son of Tracy Wallace of Allen, Texas ... Has three brothers, Colton, Camrin and Chase, and two sisters, Mercedez and Marquita ... Older brother, Colton, plays football at Houston Baptist ... Majoring in Administrative Management.

5 | Ferrin Manuleleua

Linebacker | 6-1 | 219 | Senior Manteca, Calif. | Manteca High | Modesto JC

2021

Started 11 of 12 games at linebacker in his second season with the Bears ... Finished with 70 total tackles -- third on the team -- with 33 solos, 4.5 for loss and 2.0 sacks with an interception ... Averaged 7.5 tackles per game in conference play, which ranked 9th among all MVFC players ... Finished 27th overall in tackles per game (5.8) among all Valley defenders ... Earned MVFC Defensive Player of the Week after home win over North Dakota (10/30/21) after he recorded 10 tackles and a QB hurry in home victory ... Had season-high 11 stops in win at Illinois State (10/2/21) with 6 solos, also a season high Was in on 9 stops in home win over UNI (11/13/21) with a hurry ... Had a fumble recovery and his only interception of the year in win over South Dakota (9/25/21) ... Recorded 7 tackles, including 2.0 sacks in road win over No. 7 Southern Illinois (11/6/21) ... Named by Phil Steele as a fourth-team all-conference selection at linebacker ... Named to MSU Athletic Director's Honor Roll for Spring 2022 semester.

2020-2

Played in 7 games in his first season at Missouri State, earning 4 starts ... Brought down 33 total ball carriers ... Racked up season-high 12 tackles in homecoming game vs. Central Arkansas (10/17/20) with 3 solos, 2.0 sacks and a pass break-up ... Accounted for 9 total stops with season-high 5 solos in game at UCA (9/26/20) with a sack ... Stopped 7 ball carriers in season opener at No. 6 Oklahoma (9/12/20) ... Forced a fumble, had a sack and brought down 4 ball carriers in MVFC opener at Western Illinois (2/27/21) ... Had a tackle in NCAA FCS Playoff game at North Dakota (4/24/21).

Modesto JC

A two-time defensive MVP for coach Rusty Stivers at Modesto (Calif.) Junior College ... Earned All-CCCAA linebacker honors in 2018 and 2019 at Modesto, earning all-state honors in 2019 for a 9-3 Pirates team that advanced to the Northern California finals ... Part of a Pirates sophomore class that won 17 games in two seasons ... Led all Modesto defenders with 162 career tackles and 30 tackles for loss with 9 sacks, 7 forced fumbles and a pair of interceptions.

High School

Was a three-year letterman at linebacker and fullback at Manteca (Calif.) High ... Helped lead Buffaloes to back-to-back sectional titles in 2016 and 2017 with a 12-3 record his senior year ... Was a three-time All-Valley Oak League performer ... Recorded 90 total tackles his senior season and 116 his junior year ... Earned all-state distinction his senior season for coach Eric Reis as well as league defensive MVP honors ... Contributed 98 total stops as a sophomore ... Also played baseball at Manteca.

Personal

Ferrin G. Manuleleua was born 8/10/00 in Sacramento, Calif. ... Son of Ferrin and Delilah Manuleleua of Manteca, Calif. ... Has a brother, Felegi, and two sisters, Sialei and Leah ... Majoring in General Studies.

75 | Ben Martinez

Offensive Lineman | 6-3 | 303 | Junior S. Pasadena, Calif. | S. Pasadena High | Mt. San Antonio

Mt. San Antonio (Calif.) College

Earned first-team all-conference honors in 2021 for the Mounties of Mt. San Antonio College in Walnut, Calif. ... Was part of an 8-3 team in 2021 that averaged 202.7 yards per game on the ground and passed for 253.0 yards per game ... Named team's offensive lineman of the year.

Colorado

Originally signed with Colorado out of high school where he redshirted in 2018 ... Spent 2019-20 academic year at Glendale (Calif.) Community College where he was a four-time offensive player of the week and named the team's offensive



MVP for the season ... Spent the spring of 2021 at Iowa Western Community College.

High School

Was a standout two-way lineman at South Pasadena (Calif.) High where he was part of a 6-5 season as a senior in 2017 for the Tigers ... Earned All-Rio Hondo League honors on the offensive line as a senior ... His teams were 26-15 in his four years of high school, including 8-3 as a sophomore and 7-3 as a junior under coach C.B. Richards ... Also participated in track (shot put) at South Pasadena where he won the conference shot title as a junior and was a two-time runner-up ... Team won four straight conference track titles during his tenure.

Personal

Benjamin Charles Martinez was born 3/4/00 in Los Angeles ... Son of George and Jean Burke Martinez of South Pasadena, Calif. ... Has two brothers, George and Eddie, and a sister, Katy ... Majoring in General Studies.

85 | Lance Mason

Tight End | 6-3 | 240 | Freshman Rockwall, Texas | Rockwall High

High School

Was a three-year starter for coach Mike Spradlin at Rockwall (Texas) Heath High School where he hauled in 39 receptions for 603 yards and 7 touchdowns as a senior in 2021 ... As Hawks' senior co-captain, he earned first-team all-district honors at tight end for an 11-2 team and was an academic all-state selection ... Hawks were 6A district champs (6-0) and regional semifinalist in 2021 ... As a junior, he caught 27 passes for 450 yards and 3 touchdowns, while earning all-district honors for a 9-4 squad ... Played inside linebacker as a sophomore.

Personal

Lance P. Mason was born 9/19/03 in Garland, Texas ... Son of Derek and Kara Mason of Rockwall, Texas ... Has two brothers, Kaston and Evan ... Brother Kaston plays college baseball at Texas-Tyler ... Majoring in General Business.

6 | Kyriq McDonald

Safety | 6-0 | 214 | Senior Madison, Ala. | Clemens High | Cincinnati

202

Earned All-Missouri Valley Football Conference honorable mention laurels in 2021 ... Finished the season 4th on the team with 64 total stops to go with 45 solos, 9.5 tackles for loss and 10 passes defended ... Started all 12 games at safety ... Ranked 8th in The Valley in passes defended (0.83) with 8 PBUs and 2 interceptions, while finishing 14th in the conference in tackles for loss (0.79) and 33rd in tackles per game (5.3) ... Posted season-high 10 stops in season opener at Oklahoma State (9/4/21) with 6 solos, a forced fumble and a PBU ... Broke up 2 passes and had a pair of tackles for loss to go with 5 solo stops in homecoming win over Indiana State (10/16/21) ... Had interceptions in back-to-back weeks with picks at No. 3 North Dakota State (10/23/21) and vs. North Dakota (10/30/21) ... Brought down 9 ball carriers in NCAA FCS Playoff game vs. UT Martin (11/27/21) with 8 solos and 3.5 tackles for loss ... Phil Steele named McDonald to its MVFC second team.

2020-21

Earned All-MVFC second-team honors in his first season with the Bears ... After becoming eligible for league opener at Western Illinois with 6 tackles and a sack, he had a team-high 35 solo tackles in conference play ... His 6.8 stops per game against Valley opponents ranked 15th among all league defenders ... Ranked 2nd in league in punt return average (7.2) against league foes ... Brought down 11 ball carriers with 8 solos in win at No. 21 South Dakota (3/13/21) ... Notched a season-high 9 solo stops vs. No. 6 North Dakota State (3/6/21) with a sack ... Had 10 total tackles with 8 solos and a sack in win over No. 10 Southern Illinois (3/27/21) ... Averaged 7.2 yards per punt return, which ranked 2nd in the league,

including a long 17-yarder in win over Youngstown State (4/10/21) ... Returned 3 kickoffs for 50 yards vs. North Dakota State (3/6/21) ... Named to MVFC Honor Roll ... Earned spot on MSU Athletic Director's Honor Roll for spring 2021.

Cincinnati

Played in games against UCLA (10/29/19) and Ohio State (9/7/19) as a redshirt sophomore in 2019.

Alabama

Played two seasons at Alabama for coach Nick Saban, redshirting his freshman year (2017) and seeing playing time in 11 games in 2018 ... Had 7 tackles and a QB hurry in 2018 for the Crimson Tide ... Earned the coaching staff's Special Teams Player of the Week twice in games against Mississippi State (11/10/18) and Auburn (11/24/18) ... Had a pair of tackles in career debut against Arkansas State (9/8/18) and played in the SEC title game vs. Georgia (12/1/18).

High School

He was a four-star recruit by Rivals and three-star prospect by Scout, ESPN and 247sports his senior year at James Clemens High School in Huntsville, Ala. ... Brought down 66 ball carriers as a senior (2016) for coach Wade Waldrop with 3 interceptions, 12 tackles for loss and 11 pass break-ups as the No. 24 ranked CB nationally ... Finished with 70 tackles, 8 interceptions, 5 blocked punts and 5 PBU's as a junior ... Recorded 10 non-offensive touchdowns his junior year with 4 interception returns, 4 punt returns and 2 kickoff returns for scores ... Had offers from Mississippi State, Louisville, Florida State and others before signing with Alabama ... Was on the 2015 Alabama Sportswriters Super 12 and the 2016 USA Today Alabama first team.

Persona

Kyriq Fernandez McDonald was born 4/10/99 in Huntsville, Ala. ... Son of Stephanie McDonald of Madison, Ala. ... Has a brother, Khalil ... Majoring in Professional Studies (Graduate Certificate).

13 | Todric McGee

Safety | 6-1 | 202 | Redshirt Freshman Wichita, Kan. | Wichita Northwest High

202

Redshirted as a true freshman in 2021 ... Played in just one game with an appearance in win at Dixie State (11/20/21) in regular-season finale ... Made travel squad for season opener at Oklahoma State (9/4/21).

High School

Earned Kansas 5A first-team all-state honors at defensive back in 2020, helping coach Steve Martin's Grizzlies to a 10-1 season and state runner-up showing in 2020 ... Team captain was also named to all-metro, all-city, all-conference and all-district teams with 64 tackles, 3 interceptions and 8 tackles for loss as a senior ... As a junior, he brought down 88 ball carriers with 54 solos, 5.5 tackles for loss, 4 picks and 9 passes defended ... Earned second-team all-state in 2019 in addition to first-team all-metro, all-city and all-district ... Was key part of 5A state runner-up squads in 2018, 2019 and 2020 and four GWAL Conference championship seasons ... Finished his prep career with 8 interceptions in 32 varsity games with 116 tackles, 13.5 for loss and 16 passes defended ... Had offers from Army, Air Force and SEMO ... Also played basketball and track in high school.

Personal

Todric Amiel McGee was born 8/13/03 in Wichita, Kan. ... Son of Stephanie Pope of Wichita and Amiel McGee ... Has a brother, Chanquil and a sister, Tabitha ... Majoring in Exercise & Movement Science.



10 | Kaden McMullen

Quarterback | 6-4 | 210 | Redshirt Freshman O'Fallon, Mo. I Living Word Christian | Alabama A&M

Alabama A&M

Spent the spring 2021 and fall 2021 seasons at Alabama A&M University ... Was part of SWAC spring championship squad in 2021 ... Did not play in any games in fall of 2021 at AAMU.

High School

Was a consensus 3-star recruit and the No. 34 ranked pro-style quarterback by 247Sports Composite rankings as well as the top-rated QB in Missouri ... Passed for 6,898 yards and 73 touchdowns while completing 62 percent of his passes in three years as a varsity player at Living Word Christian High School in suburban St. Louis ... Also ran for over 1,000 yards and 12 touchdowns in his career for coach Dakota Conway's Eagles ... Named to all-district and all-conference squads as as a senior in 2020 after passing for 2,420 yards and 31 touchdowns for a 5-5 squad his in 2020 ... Passed for 2,578 yards as a junior with 20 touchdowns on a 7-5 playoff team ... Tossed 23 touchdowns and threw for 2,206 yards during his sophomore campaign ... Had offers from Boise State, Fresno State, Missouri, Idaho, and Northern Illinois among others.

Personal

His father Mike McMullen pitched for San Francisco Giants ... Uncle Dan McMullen was an Arena League QB (Columbus Destroyers).

11 | Jamal McMurrin

Cornerback | 5-11 | 185 | Redshirt Junior West Salem, Ore., W. Salem High, Butte College

Butte College

Played 2021 season at Butte College in Oroville, Calif. for coach Rob Snelling ... Saw action in all 11 games for a 7-4 squad with 24 total tackles and a pair of interceptions to go with 10 passes defended ... Also averaged 20.8 yards per kickoff return on 5 attempts.

Washington State

Played two seasons at Washington State University ... 2020: Appeared in all 4 games of COVID-shortened season as a redshirt freshman ... Recorded one tackle ... Made collegiate debut on special teams at Oregon State (11/7/20) ... Appeared on special teams against No. 11-ranked Oregon (11/14/20) ... Recorded first career tackle and appeared on defense at No. 10 USC (12/6/20) ... 2019: Redshirted as a true freshman preferred walk-on and did not appear in any games.

High School

Was a standout two-sport athlete at West Salem (Ore.) High School ... Named to All-Greater Valley Conference second team as a senior (2018) after catching 27 passes for 343 yards and 6 touchdowns for coach James Rolen ... Also participated in track in high school, running a 10.63 100-meter dash and helping 4x100 relay team to second-place finish -- and overall team title -- at state 6A meet.

Personal

Jamal S. McMurrin was born 11/27/00 in Tallahassee, Fla. ... Son of Ken and Lorene McMurrin of West Salem, Ore. ... Has a brother, Keonte ... Majoring in Sociology.

7 | Naveon Mitchell

Wide Receiver | 5-10 | 183 | Junior Richmond, Texas | Travis High | New Mexico St.

2021

Played in all 11 games with 3 starts in his first season with the Bears ... Ranked 4th on the squad in receptions (15) and receiving yards (208) ... Scored

game-winning, 55-yard touchdown reception in win over Northern Iowa with 58 seconds remaining (11/13/21) on a day where he had a season-high 3 receptions for 74 yards ... Snagged a 6-yard TD pass reception in road win at Dixie State (11/20/21) in regular-season finale ... Caught 2 passes for 52 yards, including a 39-yarder, in home win over North Dakota (10/30/21) ... Also carried 5 times for 30 yards on the season, including a 21-yard rush from scrimmage vs. Indiana State (10/16/21).

New Mexico State

Sat out the 2020 season before entering the transfer portal ... During his redshirt freshman season (2019), he played in 8 games with 3 starts at New Mexico State ... Caught 18 passes for 274 yards (15.2 avg.) and a touchdown ... Registered 4 receptions for a career-high 105 yards at New Mexico (9/21/19), including a career-long 53-yard catch ... Had at least one reception in every game he played in ... Carried the ball 7 times for 29 yards ... Made one catch for 22 yards in the season opener at No. 23 Washington State (8/31/19) ... Also had 6 carries for 22 yards on the road against Washington State, accumulating 44 total yards of offense ... Had a 13-yard reception at No. 2 Alabama (9/7/19) ... Had a 34-yard reception vs. San Diego State (9/14/19) ... Earned his first collegiate start against Fresno State (9/28/19) and caught 2 passes for 18 yards ... Made a career-high 5 catches for 52 yards, including a 4-yard touchdown reception, at Central Michigan (10/12/19) ... Redshirted during the 2018 season and played in 3 contests ... Totaled 3 catches for 31 yards on the campaign with a pair of punt returns for 8 yards ... Finished the season strong with 2 catches for 24 yards and a touchdown at Liberty (11/24/18).

High School

Three-year letterman at Travis High in Richmond, Texas where he was named to the 2017 Texas AP Class 6A All-State second team offense ... Had 101 receptions for 1,296 yards and 12 touchdowns through 10 games as a senior ... Added 240 rushing yards with 7 touchdowns in 2017 ... Scored 7 touchdowns in a 58-28 win over Austin during his senior campaign ... Ran for 1,086 yards with 8 rushing scores in 9 games as a junior (2016)... Hauled in 32 receptions for 312 yards and 2 touchdowns in 2016 ... Played 7 games as a sophomore with 112 carries for 694 yards and 10 touchdowns ... Named to the Class 6A All-District 23 second team in 2015.

Personal

Naveon Naquez Mitchell was born 11/10/99 ... Son of Nate and Talesha Mitchell of Richmond, Texas ... Has two younger brothers and a younger sister ... Majoring in Communication Studies.

14 | Stetson Moore

Tight End | 6-4 | 250 | Redshirt Junior Philadelphia, Miss. | Philadelphia High | Liberty

Liberty

Transferred to Liberty for spring 2021 workouts ... Played in 6 games for the Flames in the 2021 season, recording one pass reception for 28 yards vs. Campbell (9/4/21) at home ... Liberty finished 2021 season with an 8-5 record and appearance in the LendingTree Bowl in Mobile, Ala.

Pearl River CC

Played 2019 and 2020 seasons at Pearl River Community College in Poplarville, Miss. ... Snagged 9 passes for 130 yards in 2019 in 7 games ... Saw playing time in 13 career games at Pearl River ... Finished career with 23 receptions for 370 yards and 3 touchdowns.

MVSU

Spent freshman season (2018) at Mississippi Valley State where he played in a pair of games and caught 4 passes for 32 yards and 2 touchdowns.

High School

A product of of Philadelphia (Miss.) High School, Moore started playing football during his junior year ... Finished his high school career in 2017 with 812 receiving yards and 8 touchdowns ... Also played basketball in high school ... Received an offer from UAB.



Personal

Stetson Moore was born 12/9/99 in Mississippi ... Son of Lizzie Moore of Philadelphia, Miss. ... Has a brother, Treston and a sister, Grace ... Majoring in Individualized Studies (Graduate Certificate).

29 | J.J. O'Neal

Safety | 6-2 | 189 | Freshman Rogersville, Mo. | Logan-Rogersville High

High School

Was a highly-touted multi-position standout at Logan-Rogersville High for coach Mike Eddy ... Racked up 2,722 rushing yards over three seasons with two 1,000-yard campaigns ... Capped impressive 2021 campaign with 1,025 ground yards, 1,001 passing yards and 327 receiving yards while handling the punting duties and returning kickoffs and punts for the Wildcats ... Earned Big 8 East Conference Offensive Player of the Year in 2021 with all-conference, all-district, all-region and all-state laurels at multiple positions ... Helped L-R to 7-4 season and state playoff run his senior year, highlighted by 1,144 rushing yards and 11 touchdowns, while passing for 1,358 yards and 11 TD's ... Wildcats were 8-3 in 2020 ... As a sophomore, he rushed for 553 yards, passed for 602 yards and snagged 438 receiving yards while earning all-conference honors as an all-purpose player.

Persona

Jemarius Jackson O'Neal was born in Fort Worth, Texas ... Son of Jason and Mikelle O'Neal of Rogersville ... Has a brother, Ethan, and three sisters, Jesse, Allie and Leiah ... Majoring in Sports Medicine.

13 | Liam O'Reilly

Wide Receiver | 6-2 | 187 | Freshman Springfield, Mo. | Springfield Catholic High

High School

A local product from Springfield Catholic High School, O'Reilly caught 35 passes for 588 yards and 4 touchdowns as a senior in 2021 for coach Richard Rehagen ... The all-state honoree also brought down 49 ball carriers on the defensive side of the ball with 3 interceptions and was named to the News-Leader's Preseason Dominant Dozen ... As a junior in 2020, he caught 38 passes for 544 yards and 8 touchdowns in a COVID-shortened, seven-game campaign ... Also started as a sophomore for the Fightin' Irish.

Personal

Liam Bigler O'Reilly was born 7/21/03 in Springfield, Mo. ... Son of Tim and Brooke O'Reilly of Springfield ... Has two brothers, Alec and Charlie, and a sister, Grace ... Father played college basketball at Westminster ... Majoring in Exercise and Movement Science.

18 | Terique Owens

Wide Receiver | 6-3 | 193 | Junior Pleasanton, Calif. | Bishop O'Dowd High | FAU

202

Played in 7 games in his first season at MoState with 5 catches for 66 yards ... First career receptions came in homecoming win over Indiana State (10/16/21) with 2 catches for 27 yards, including a 15-yarder ... Caught 3 passes for 30 yards in home win over UNI (11/13/21) with a season-long 25-yard reception ... Named to MSU Athletic Director's Honor Roll for Spring 2022 semester.

Florida Atlantic

Played in 4 games as a redshirt sophomore in 2020 at Florida Atlantic University in Boca Raton for coach Willie Taggart ... Did not register any receptions ... Saw action at No. 22/25 Marshall (10/24/20) in addition to the Owls' thrilling 38-19 win over FIU in Shula Bowl XIX (11/13/20) ... Joined the team in June of 2019 and

redshirted during the 2019 season.

Contra Costa College

Played in 7 games as a true freshman in 2018 at Contra Costa College in San Pablo, Calif. ... Accumulated 15 receptions for 306 yards in his only season with coach Otis Yelverton's Comets ... In his debut vs. Reedley (9/15/18), he tallied 90 receiving yards on 3 catches ... Scored a touchdown in each of his last two contests, including games at Los Medanos (10/20/18) and at Yuba (11/3/18) ... Matched his season-high with 90 yards receiving in his final game at Yuba, including a 60-yard reception.

High School

A two-sport athlete at Bishop O'Dowd High in Oakland, Owens converted from basketball to football his junior and senior seasons ... Played in the CIF Football Championship Bowl game (Division 5-AA) as a senior.

Personal

Terique Owens was born 9/25/99 in Fremont, Calif ... Son of NFL Hall of Fame wide receiver Terrell Owens, who played in the NFL for 16 seasons, was a six-time Pro Bowl selection and a five-time first team All-Pro ... Majoring in Administrative Management.

2 | Jordan Pachot

Quarterback | 6-2 | 195 | Redshirt Junior Highland, Calif. | San Gorgonio High | Ventura Coll.

Ventura College

Threw for 2,217 yards and 18 touchdowns in 10 games in 2021 at Ventura (Calif.) College for coach Steve Mooshagian ... Completed 67.9 percent of his passes and averaged 8.1 yards per attempt ... Named the NCSC Offensive Player of the Year and earned first-team all-state distinction ... Passed for season-high 321 yards on 32-of-41 attempts in win over Chaffey (9/25/21) ... Threw for 4 touchdowns twice, including a 256-yard effort vs. San Diego Mesa (9/11/21) and the next week at El Camino (9/18/21) ... Pirates finished season 10-1, but Pachot was 10-0 as starter, missing the team's playoff game due to an injury.

High School

As a senior at San Gorgonio High in San Bernadino, Calif, he was the nation's 12th-leading passer, throwing for 4,424 yards and 41 touchdowns on 286-of-431 attempts over 16 games for coach Rich McClure ... Earned San Andreas Conference player of the year honors and earned all-league honors his last two seasons ... Played first three seasons at Citrus Valley High ... In 36 career games, he passed for 9,502 yards and 87 touchdowns on 597-of-964 passes.

Persona

Jordan Emil Pachot was born 11/18/00 in Fontana, Calif. ... Son of Gavin and Tabatha Pachot of Highland, Calif. ... Has a brother, Kellen ... Undecided on academic major.

89 | Cameron Paul

Tight End | 6-5 | 243 | Freshman Kirkwood, Mo. | Kirkwood

High School

Was a two-time Class 6 all-district, all-conference and Post-Dispatch All-Metro honoree at Kirkwood (Mo.) High for coach Jeremy Maclin ... Caught 40 passes on 42 targets his senior season (2021) for an 8-3 Pioneers team, while averaging 10.1 yards per reception ... Also racked up 33 tackles on the defensive side of the ball with 4 sacks ... Garnered VTO All-America honors at tight end and being selected to the Blue/Gray All-American Game ... Helped Kirkwood to a 9-2 ledger his junior season.

Personal

Cameron Paul was born 4/22/04 in St. Louis ... Son of Christopher and Christine Paul of Kirkwood, Mo. ... Has two brothers, Collin and Kyle ... Majoring in Construction Management.



33 | Anthony Payne

Defensive Tackle | 6-2 | 295 | Senior Kansas City, Mo. | Ray-Pec High | Kansas St.

2021

Played in 10 games in 2021 in his third season with the Bears ... Brought down 19 ball carriers with 4 solo stops and 2.0 tackles for loss ... Posted season-high 5 stops with 1.5 tackles for loss and a QB hurry at Youngstown State (10/9/21) ... Logged a half-sack in win at Illinois State (10/2/22) with a pair of tackles ... Registered season-best 3 solo tackles in win at Dixie State (11/20/21).

2020-21

Played in all 10 games his junior season and finished with 18 total stops ... Had season-best 4 tackles at No. 11-ranked Central Arkansas (9/26/20) ... Logged 3 stops, including 0.5 sacks and 1.5 tackles for loss in homecoming rematch vs. UCA (10/17/20) ... Also had multiple tackles, including tackles for loss, vs. North Dakota State (3/6/21) and at UNI (3/20/21) ... Had a solo tackle in 9-of-10 appearances on the season ... Named to MSU Athletic Director's Honor Roll for Fall 2020 semester.

2019

Played in all 11 games in his first season with the Bears, earning 3 starts at left defensive end in the first 3 games ... Had 2 tackles with a stop for loss in MSU debut at Northern Arizona (8/29/19) ... Posted 3 tackles the following game at Tulane (9/14/19) with a solo stop ... Recorded a tackle for loss vs. South Dakota (10/12/19) ... Credited with a solo stop and QB hurry at Southern Illinois (11/9/19) ... Brought down season-high 4 ball carriers at No. 7 Illinois State (11/16/19) with a solo tackle ... Capped sophomore campaign with 3 assisted tackles in finale vs. Indiana State (11/23/19) at home ... Earned MSU Athletic Director's Honor Roll distinction for the spring 2020 semester.

Kansas State

Played the 2017 and 2018 seasons for coach Bill Snyder at Big XII Kansas State University in Manhattan, Kan. ... Played vs. UTSA (9/15/18) in his only appearance in 2018 ... Redshirted in 2017.

High School

Standout for Raymore-Peculiar (Mo.) High under head coach Tom Kruse ... Recorded 80 tackles, 13.0 tackles for loss, 8 sacks and forced 3 fumbles as a senior in 2016 ... Was the top high school recruit out of Missouri and nation's 13th-best strong-side DE in 2017 by 247Sports ... Also rated the 53rd-best overall defensive end by ESPN... A two-time first team all-state and all-district performer, he was also named to the USA TODAY Sports/American Family Insurance All-USA Missouri team ... Selected to play in the Blue-Gray All-American Bowl ... Earned all-metro honors from the Kansas City Star as a senior ... A member of the 2016 All-Simone Team and Buck Buchanan Memorial Award finalist as one of the top players in the Kansas City metro area ... Posted 61 tackles, 12.0 TFLs and 4.0 sacks as a junior at Ray-Pec.

Personal

Nicholas Anthony Payne Jr. was born 11/12/98 in Kansas City, Mo. ... Son of Nick and Jennifer Payne of Kansas City ... Has a sister, Olivia ... Majoring in Psychology.

34 | Kaleb Peleki

Defensive End | 6-3 | 269 | Freshman Fairfield, Calif. | Bethel High

High School

Prepped at Bethel High School in Vallejo, Calif., where he earned All-Tri County Athletic League Stone Division first-team honors as a senior in 2021 ... Was a multiple-position standout for the 7-3 Jaguars of coach Dan Martinez his senior year ... Helped Bethel win the Vallejo Mayor's Cup three times in four seasons, including twice under coach Jeff Turner his freshman and sophomore seasons.

Personal

Kaleb Tufoua Peleki-Elisaia was born 1/24/04 in Vallejo, Calif. ... Son of Janelle Peleki and the late Tufoua Peleki of Fairfield, Calif. ... Has a sister, Khloe ... Undecided on academic major.

38 | Jose Pizano

Kicker | 5-7 | 215 | Junior Lehi, Utah | Lehi High | Snow College

2021

Earned All-America honors in 2021 from Associated Press (2nd team) and Phil Steele (3rd team) after converting 21-of-24 (.875) field goals and 46-of-47 (.979) extra points on the season ... Earned All-MVFC second-team laurels ... Made 14 consecutive field goal attempts to end the season ... Ranked 3rd in the nation in field goals per game (1.75), 7th in scoring (9.1), and 9th nationally in field goal percentage, all of which led The Valley ... His 109 points were most-ever by a Missouri State place kicker in a season and ranked No. 3 all-time in school history ... Earned MVFC Special Teams Player of the Week (11/20/21) for 13-point output in win at Dixie State that included 7 extra points and a pair of field goals ... Was 3-for-3 on field goals in home win over UCA (9/11/21) with a long of 39 ... Hit 48-yarder and 3-for-4 field goals in season opener at Oklahoma State (9/4/21) ... Booted season-long 51-yarder in road win over No. 7 Southern Illinois (11/6/21) ... Converted 47-yard FG in NCAA FCS Playoff game vs. UT Martin (11/27/21) ... Also averaged 58.4 yards on 77 kickoffs with 35 touchbacks, including season-best 64.0 average at Dixie State (11/20/21) with 5 touchbacks on 7 attempts ... Matched season-high with 13 points in wins over UCA, Indiana State and Dixie State ... Earned MVFC Commissioner's Academic Excellence Award and MVFC Honor Roll status ... Earned spot on MSU Athletic Director's Honor Roll for Fall 2021 and Spring 2022 semesters.

2020-21

All-MVFC second-team kicker in his first season at Missouri State ... Ranked 2nd in MVFC and 12th nationally in field goal percentage (.857) on 12-of-14 attempts ... Booted 0.86 field goals per game, which ranked 5th in the MVFC and 23rd nationally ... His 12 FG matched 6th best season total in MSU history ... Led team in scoring (55) with a perfect campaign on extra points (19/19) and a dozen field goals ... His 5.5 points per game finished 8th in the league in scoring average ... In league games, he led all Valley players in PAT percentage (13/13), was 2nd in FG percentage (8/9), 3rd in FG per game (1.33), 4th in scoring (62) and 3rd in kicker scoring ... Connected on season-long 47-yard FG in game at Central Arkansas (9/26/20) ... Scored 12 points and went 3-for-3 on field goal tries in MVFC opener at Western Illinois (2/27/21), including go-ahead FG in 4th quarter ... Also tallied season-high 7 kickoffs at WIU ... In league games, he was 8-for-9 on field goals with the second-most field goals of any MVFC player ... Earned Valley Special Teams Player of the Week distinction after the win over Southern Illinois (3/27/21) in which he booted through the game-winning field goal as time expired ... Scored MSU's first points in NCAA FCS Playoff game at No. 7 North Dakota (4/24/21) with a 28-yard FG ... Also averaged 64.0 yards on 3 kickoffs in NCAA game ... Earned spot on MVFC Honor Roll ... Named to MSU Athletic Director's Honor Roll for fall 2020 and spring 2021 semesters.

Snow College

Led Snow College (Ephraim, Utah) in scoring as a redshirt freshman in 2019, converting 28-of-28 extra points for the Badgers and accounting for 9-of-12 field goals ... Had a season-long 45-yarder vs. Lackawanna (9/14/19) and booted game-winning field goal in road win over Garden City (8/24/19) ... Scored teamhigh 55 points in 2019 ... Also averaged 60.3 yards on kickoffs for coach Andrew Mitchell ... Began his college career as a soccer player, lettering as a midfielder for a 16-3 squad in 2018.

High School

Was a two-sport standout at Lehi (Utah) High where he played football for the first time as a senior for coach Ed Larsen in 2017 ... Started as place kicker and punter ... Was part of a 12-2 Pioneers squad that won a state championship and 5A conference title ... Also played four seasons of soccer, starting three years as

a midfielder.

Personal

Jose Pizano was born 8/24/00 in Orem, Utah ... Son of Rodolfo and Veronica Pizano of Lehi, Utah ... Has a sister, Sandra ... Majoring in Economics.

16 | Reid Potts

Quarterback | 6-3 | 175 | Redshirt Freshman Nixa, Mo. | Nixa High | SEMO

SEMO

Spent 2021 season at Southeast Missouri State where he redshirted and did not see action in any games for the Redhawks.

High School

Was an All-Central Ozarks Conference standout for coach John Perry at Nixa (Mo.) High ... Led Eagles to a 10-3 playoff run and best finish in six seasons his senior year (2020).

Personal

Reid Potts was born 10/26/02 in Springfield, Mo. ... Son of Chance and Sherry Potts of Nixa, Mo. ... Has two brothers, Cross and Tanner ... Undecided on academic major.

0 | Jmariyae Robinson

Wide Receiver | 6-1 | 170 | Freshman Cocoa, Fla. | Cocoa High

High School

Averaged 101.8 receiving yards per game as a senior at Cocoa (Fla.) High where he posted 72 receptions for 1,323 yards and 7 touchdowns in 2021 ... Helped lead coach Ryan Schneider's Tigers to an 11-2 overall record and No. 2 ranking in 4A ... As a junior, he played in 9 games with 37 catches for 528 yards and 4 TDs ... Over his last three seasons, he finished with 141 receptions for 2,337 yards and 14 touchdowns in 34 games ... Rivals and 247Sports both rated him as a three-star recruit ... Had scholarship offers from Cincinnati, Washington State, Utah State, UCF and others.

Personal

Jmariyae Tremaine Rowley-Robinson was born 12/23/03 in Merritt Island, Fla. ... Son of Johntae Robinson and Maliaka Rowley of Cocoa, Fla. ... Has a brother, Loren, and two sisters, Felicity and Givionne ... Undecided on academic major.

52 | Thomas Schulte

Offensive Lineman | 6-1 | 288 | Freshman Nixa, Mo. | Nixa High

High School

Was a second-team all-state offensive lineman for coach John Perry at Nixa (Mo.) High where he helped lead the Eagles to a 9-3 campaign in 2020 ... Also earned All-Central Ozarks Conference and all-district laurels while being named as the Nixa offensive lineman of the year ... Eagles were 10-3 and made a playoff run his junior season ... Was a three-time letterman.

Personal

Thomas Schulte was born 6/11/04 in Nixa, Mo. ... Son of Jason and Elizabeth Schulte of Nixa ... Has two brothers, TJ and Marshall, and a sister, Laura ... Majoring in Mathematics Education.

19 | Ty Scott

Wide Receiver | 6-3 | 202 | Junior Estill, S.C. | Jenkins High | Central Michigan

2021

Earned All-Missouri Valley Football Conference first-team honors and MVFC All-Newcomer Team distinction in his first year at Missouri State after collecting school-records for receptions (66), receiving yards (1,110) and receiving touchdowns (8) ... Earned a spot on the Hero Sports Sophomore All-America Team ... Led all Valley players in receiving yards per game (92.5) and finished 3rd in receptions per game (5.5) ... Also ranked 8th in the MVFC in all-purpose yards (92.9) ... Ranked 11th nationally in receiving yards, 12th in receiving yards per game. 34th in receptions per game. 41st in receiving touchdowns, 45th in yards per reception (16.8) and 77th in all-purpose yards (92.25) ... Had 6 games with 100 or more receiving yards, including four straight from 10/9/21 to 10/30/21 ... Tallied season-high 174 receiving yards (on 8 receptions) in road win at Dixie State (11/20/21) with a season-long 60-yard reception ... Had season-high 10 receptions for 147 yards and a TD in home win over North Dakota (10/30/21) ... Caught 8 passes for 121 yards and a pair of scores at Youngstown State (10/9/21) and followed that with two more receiving TDs the following week vs. Indiana State (10/16/21) with 3 catches for 106 yards ... Posted 104 yards on 6 catches at No. 3 North Dakota State (10/23/21) ... Also racked up 111 yards on 7 catches in home win over South Dakota (9/25/21) with a touchdown.

Central Michigan

Appeared in a pair of games at Central Michigan and finished the season with 4 receptions for 33 yards in 2020 ... In 2019, Scott appeared in all 14 games, starting 10 ... He caught 37 passes for 650 yards and 5 touchdowns as a redshirt freshman and led team with 17.6 yards-per-catch average, which was 4th-best mark in the MAC ... Ranked 2nd on the team in TD catches and 3rd in both receptions and receiving yardage ... Had 5 catches for 93 yards and two TDs vs. Albany (8/29/19) ... Snagged season-high 6 catches for 81 yards at Western Michigan (9/28/19) ... Had 2 catches for 53 yards and a TD vs. Northern Illinois (11/2/19) ... Caught 4 passes for a season-high 95 yards at Ball State (11/16/19) ... Had a 48-yard TD reception vs. Toledo (11/29/19) ... Hauled in 4 passes for 48 yards and a TD in MAC Championship Game vs. Miami (Ohio) (12/7/19) ... Had 3 catches for 41 yards against San Diego State in the New Mexico Bowl (12/21/19) ... During his redshirt season (2018), he played in just one game as a true freshman and caught a pass for 5 yards vs. Toledo (11/23/17).

High School

Opened senior season (2017) at Jenkins High in Savannah, Ga., with 5 receptions for 171 yards and 3 touchdowns ... Caught a 45-yard TD pass with no time on the clock in a one-point victory in November ... Attracted recruiting interest from 11 schools, including Western Kentucky, Tulane, Mercer, Coastal Carolina, Appalachian State, Boston College ... As a prep junior, he registered 30 catches for 821 yards and 6 touchdowns for the Warriors.

Personal

Tyrone Javar Scott was born 3/27/1999 ... Majoring in General Studies.

6 | Raylen Sharpe

Wide Receiver | 5-9 | 172 | Sophomore Allen, Texas | Allen High | Houston

Houstor

Played the 2021 season at the University of Houston ... Appeared in one contest against Grambling State (9/18/21) ... Also participated in track and field at Houston, compiling three top-10 finishes as a freshman, including a first-place finish in the 4x400 relay at the H-Town SpeedCity Series ... Top time in 400 hurdles was 55.20 (5/1/21).

High School

Led coach Terry Gambill's Allen (Texas) High School Eagles to an 11-1 record his senior year (2019) ... Accounted for 3,500 all-purpose yards and 36 touch-



downs as a first-team all-conference quarterback and district MVP as a senior ... Racked up 650 all-purpose yards as a backup QB his junior year while accounting for 16 touchdowns ... Was part of a Texas 6A state championship team his sophomore year ... Was also an all-district pick as a freshman ... 247Sports named Sharpe as a three-star prospect in the class of 2020 ... Had offers from SMU, Air Force, Arizona and Army coming out of high school.

Personal

Raylen Sharpe was born 3/27/02 in Killeen, Texas ... Son of Ray Sharpe of Allen, Texas ... Has a brother, Jaylen, and a sister, Kaelyn ... Majoring in Communication Studies ... Was a seven-time USA Track and Field All-American.

3 | Jason Shelley

Quarterback | 5-11 | 200 | Senior Frisco, Texas | Lone Star High | Utah State

2021

Named as the Missouri Valley Football Conference Offensive Player of the Year and Newcomer of the Year in 2021 after throwing for a school-record 3,347 yards and racking up another program record 3,789 yards of total offense, both of which led the conference ... Shelley was also a finalist for the Walter Payton Award and the CFPA Player of the Year in addition to earning All-MVFC firstteam selection at QB ... Ranked 11th nationally in points responsible for (194), while ranking 7th among all FCS passers in yards per completion (14.24), 9th in passing yards (3,347), 14th in passing yards per game (278.9), 18th in passing TDs (22), and 22nd in passing efficiency (142.69) ... Also ranked 2nd in the MVFC in passing yards per game (1st in league games - 293.9), 5th in passing efficiency and 7th in scoring touchdowns (60), while passing for 200 yards or more in all 12 games ... Earned MVFC Offensive Player of the Week twice after wins over North Dakota (10/30/21) and Northern Iowa (11/13/21) and MVFC Newcomer of the Week three times after games vs. Oklahoma State (9/4/21), South Dakota (9/25/21) and North Dakota (10/30/21) ... College Sports Madness recognized Shelley as the league offensive player of the week in wins over Illinois State (10/2/21) and North Dakota ... Became first MSU quarterback to throw for 200 yards or more in every game (12) for the season ... Set Bears season records for plays (555), total offense (3,789), passing attempts (400), completions (235) and passing yards (3,347) ... Engineered four game-winning drives in the fourth quarter ... Logged season-high 372 passing yards and 443 yards of total offense on 27-of-48 passes with 4 touchdowns at Youngstown State (10/9/21) ... Threw for 320 yards in home win over No. 20 UNI (11/13/21) on 22-of-33 with a TD; threw for 349 vs. North Dakota (10/30/21) on 29-of-42 with 3 touchdowns; and 319 yards in win at Illinois State (10/2/21) on 19-of-27 passes with a pair of TD passes ... 29 completions vs. North Dakota was also school record ... Racked up season-high 93 rushing yards on 13 carries in NCAA Playoff game vs. UT Martin (11/27/21), while throwing for 279 yards and 3 touchdowns.

Utah State

Started all 4 games he played in as a junior at Utah State in 2020 ... Finished the season 51-of-99 (.515) passing for 420 yards with 2 touchdowns and 2 interceptions, while adding 68 rushing yards on 33 carries (2.1 ypc)... Threw for a season-high 144 yards against Fresno State (11/14/20) on 9-of-24 passing... Also carried the ball a season-high 12 times for 8 yards against the Bulldogs... Was 15-of-27 passing for 96 yards, including a 4-yard touchdown toss, against Nevada (11/5/20)... Also rushed for 46 yards on 7 carries against the Wolf Pack... Was 13-of-21 passing for 88 yards, including a season-long 37-yard completion for a touchdown, against San Diego State (10/31/20)... Rushed for 22 yards on 5 carries against SDSU, as well... Completed 14-of-27 passes for 92 yards against Boise State (10/24/20) in the season opener.

Utah

Spent three seasons (2017-19) at Utah, where he redshirted in 2017 and played in 19 games during the 2018 and 2019 seasons with 5 starts... Overall, he produced 1,428 yards of total offense with 1,205 passing yards and 223 rushing yards in his career ... In 2019, he played in 11 games, including one on defense vs. Texas in Alamo Bowl (12/31/19) with one tackle as a safety ... In 2018, he

was 3-2 as a starter, completing 98-of-168 (.583) passing for 1,162 yards with 5 touchdowns and 6 interceptions... Also carried the ball 63 times for 192 yards (3.0 ypc) with 3 touchdowns ... Passed for a career-high 302 yards (27-of-45) and 2 touchdowns against Northwestern in the Holiday Bowl (12/31/18) ... Was 18-of-31 passing for 262 yards and 22 yards rushing with 2 touchdowns in first career start against Oregon (11/10/18)... Passed for 221 yards and two touchdowns at Colorado (11/17/18)... Rushed for a season-high 61 rushing yards and a 33-yard touchdown run vs. BYU (11/24/18) ... Earned honorable mention Pac-12 All-Academic Team honors as a redshirt freshman (2018) ... Redshirted in 2017.

High School

Was a two-time honorable mention all-state selection and two-time All-District MVP for coach Jeff Rayburn at Lone Star High in Frisco, Texas ... Ranked 12th nationally among dual-threat quarterbacks by 247Sports and 27th by ESPN Was a unanimous Class 5A all-district pick in 2015 and the District 13 MVP in 2016 ... Was also a two-time district offensive newcomer of the year ... Earned first-team all-area in 2015 ... As a senior (2016), he passed for 2,975 yards (195of-306) and 24 touchdowns with just 4 interceptions while rushing 180 times for 629 yards and 20 touchdowns ... As a junior (2015), he earned second-team allstate laurels and threw for 3,716 yards (233-of-371) and 39 touchdowns, while rushing for 1,661 yards (295 attempts) and 21 touchdowns as part of a state runner-up run by Lone Star ... Named Dallas Morning News Offensive Player of the Week after scoring 7 touchdowns (two passing, five rushing) and accumulating more than 500 yards (316 passing, 204 rushing) in a triple-overtime state semifinal win over Lake Dallas ... As a sophomore, he passed for 2,081 yards and 21 TDs and 873 yards rushing with 13 touchdowns in 2014 ... Finished career with the 13th-best passing yard total in Texas history ... Also played baseball and basketball ... Was a two-time all-district outfielder and was the 2013 district newcomer of the year.

Personal

Jason Paul Shelley II was born 11/1/98 in Columbus, Ohio ... Son of Jason and Janine Shelley of Littleton, Texas ... Father played wide receiver for NFL Europe, the XFL and the AFL ... Has one brother, Jalen, and one sister, Calesha ... Majoring in Professional Studies / Sports Management (graduate certificate).

90 | Sterling Smithson

Defensive Tackle | 6-3 | 315 | Redshirt Freshman Overland Park, Kan. | Blue Valley High

2021

Played in just one game as a true freshman to retain his redshirt ... Saw action in road win at Dixie State (11/20/21) ... Dressed out for 5 of 6 home games in addition to travel squad experience for game at Oklahoma State (9/4/21) in season opener.

High School

Widely regarded as one of the top defensive linemen in the Kansas City metro area, he helped Blue Valley (Kan.) and coach Allen Terrell's Tigers to a regional championship run his senior season (2020) ... Registered 45 total tackles in a shortened senior campaign with 37 solo stops and 4 sacks while earning first-team all-state and All-EKL laurels ... As a junior, he tallied 70 total stops with 45 solos for a sectional championship squad ... Also earned all-conference honors as a sophomore and junior ... Listed as a two-star recruit from 247sports.com and four-star (out of six) by Six-Star Football ... He held offers from Illinois State and Akron ... Also competed in track (discus) and wrestling in high school.

Personal

Sterling Kane Smithson was born 4/24/02 in Wichita, Kan. ... Son of Chris and Ashley Matthews of Overland Park, Kan. ... Has two brothers, Titan and Bishop, and two sisters, Isabellas and Reagan ... Grandfather, Larry Cantrell, played college football at Kansas State ... Undecided on college major.



8 | Jaylen Stewart

Safety | 6-3 | 197 | Junior Texarkana, Texas | Texas High | El Camino Coll.

2021

In his first season at Missouri State, Stewart played in 8 games and recorded 9 total tackles and 8 solo stops at safety ... Logged 4 solo tackles, including a tackle for loss and a forced fumble in home win over North Dakota (10/30/21) ... Broke up a pass, had a QB hurry and logged a solo tackle at No. 3 North Dakota State (10/23/21) ... Also broke up a pass and posted an assist vs. UT Martin (11/27/21) in NCAA FCS Playoffs.

El Camino College

Played two seasons at El Camino (Calif.) College in Los Angeles for coach Gifford Lindheim's Warriors ... Played 11 games in 2019 with 25 total stops, including 22 solo tackles and earned all-conference first-team honors ... Also posted 5.5 tackles for loss, 2 interceptions (one for touchdown) and 3 pass breakups for a 7-4 squad that played in the Patriotic Bowl ... Appeared in all 11 games as a true freshman in 2018 ... Registered 17 total tackles, including 10 solo stops with a pair of tackles for loss and 2 pass breakups ... Team was 8-3 his freshman year and advanced to the CCCAA Regional playoffs.

High School

Prepped at Texas High in Texarkana, Texas ... Tigers were coached by Gerry Stanford who led THS to a 7-4 season in Stewart's senior year (2017).

Personal

Jaylen Stewart was born 9/14/2000 in Los Angeles ... Son of Jamil Stewart and Cheron Fort of Los Angeles ... Majoring in General Studies.

56 ∥ Ryan Suliafu

Offensive Lineman | 6-2 | 330 | Junior Ontario, Calif. | J'Serra Catholic | Riverside CC

2021

Started all 12 games at center during his second season with the Bears ... Named as an all-conference third-team offensive lineman by Phil Steele ... Earned a 95% assignment grade from coaching staff, in addition to 85% effort grade and 84% technique grade ... Helped anchor the middle of a Bears offensive attack that averaged 435.9 yards per game, which ranked 16th nationally and 2nd in The Valley ... The Bears also racked up 34.2 points per game, which ranked 12th in the FCS ranks.

2020-21

After joining the team in January, he played in 6 games in his first season with 5 starts at center ... Helped anchor an offense that averaged 310.0 yards per game in league play and allowed just 3.0 sacks per game ... Key part of Bears first NCAA FCS Playoff squad and MVFC co-championship team in 30 years, including start in NCAA Playoff game at North Dakota (4/24/21) ... Named to MVFC Honor Roll ... Earned spot on MSU Athletic Director's Honor Roll for spring 2021.

Riverside CC

Burst onto the California juco scene in 2019, earning All-SCFA Southern first-team all-conference honors at center for coach Tom Craft at Riverside (Calif) City College ... Team was 13-0 in 2019 ... Riverside did not play any games in the fall of 2020.

High School

Helped lead coach Pat Harlow's Lions at Junipero Serra Catholic High to a 9-3 record and CIF Division I playoff run his senior season in 2018 ... Played his sophomore and junior seasons at Corona Centennial High for coach Matt Logan where his teams went 24-4 over two years ... Was a varsity starter at Chaffey High for coach Chris Brown his freshman year as part of a 10-2 squad.

Personal

Ryan Umufuke Paul Suliafu was born 5/15/01 in Ontario, Calif. ... Son of Tevita and Ilinanoa Suliafu of Riverside, Calif. ... Has four brothers, Silvenusi, Siale, Haumono, and Tevita Jr., and two sisters, Salote and Elisabeth ... Majoring in General Studies.

44 | Siale Suliafu

Defensive Tackle | 6-0 | 298 | Sophomore Ontario, Calif. | St. Bernard High

2021

Named to MVFC All-Newcomer Team in 2021 ... Excelled on special teams, returned kickoffs and played fullback position with action in all 12 games ... Recorded 8 total tackles on the season, including 2 key tackles at No. 7 Southern Illinois (11/6/21) and also had a pair of stops, including 2 tackles for loss and a sack at Dixie State (11/20/21) ... Had a 10-yard kickoff return in homecoming win over Indiana State (10/16/21).

High School

A California prep standout, Suliafu spent his senior season playing for coach Manny Douglas' Vikings at St. Bernard High in Playa del Rey, Calif. ... Earned CIF Division I All-State and All-Trinity League honors his junior year at Junipero Serra Catholic High for coach Pat Harlow ... Played his freshman year at Corona Centennial High for coach Matt Logan.

Personal

Siale Suliafu was born 6/22/02 in Pomona, Calif. ... Son of Tevita and Ilinanoa Suliafu of Riverside, Calif. ... Has four brothers, Silvenusi, Ryan, Haumono, and Tevita Jr., and two sisters, Salote and Elisabeth ... Older brother, Ryan, came to Missouri State for the 2020-21 season where he was a part of the Bears NCAA FCS Playoff run ... Undecided on major.

57 | Gilles Tchio

Offensive Lineman | 6-3 | 301 | Freshman Milton, Ga. | Milton High

High School

Recorded 57 tackles, 5 sacks and an interception as a senior at Milton (Ga.) High School ... Was a two-time all-region and all-state standout for coach Adam Clack's Eagles.

Personal

Gilles Cabrel Tchio Fopa was born 2/6/04 in Cameroon ... Son of Samuel Tchio and Honrine Dega Twiga ... Has a brother, Valdez, and a sister, Cynthia ... Undecided on academic major.

9 | Dillon Thomas

Safety | 6-2 | 189 | Senior Kansas City, Mo. | Park Hill South High | N. Illinois

Northern Illinois

Grad transfer who spent five years with the Huskies (2017-21) of Northern Illinois, playing 45 games as a standout defensive back ... 2021: Brought down 62 ball carriers in 2021 with 35 solo tackles, an interception and 3 pass break-ups for a 9-5 team that won the MAC Championship ... Earned MAC West Defensive Player of the Week honors (10/4/21) after Eastern Michigan win in which he tallied 2 sacks ... 2020: One of seven Huskies to start all 6 games on defense ... Racked up 19 total tackles, 13 solo stops with multiple tackles in 5 different contests ... Logged first career interception at Ball State (11/18/20) as part of a 5-tackle effort ... Posted season-high 7 tackles and a PBU vs. Eastern Michigan (12/12/20) ... 2019: Played in all 12 games and posted 38 tackles with 3 starts at CB ... Notched a season-high 12 tackles and a pair of PBU's vs. Toledo



(11/13/19) ... Posted 10 tackles against Eastern Michigan (11/19/19) ... Forced a fumble and had 3 stops against Western Michigan (11/26/19) ... 2018: Played in all 14 games as a redshirt freshman, including the MAC Championship game ... Recorded 3 total tackles for season ... Posted first career tackle with solo stop vs. BYU (10/27/18) ... Was a regular on special teams ... 2017: Redshirted in his first season at NIU.

High School

Racked up 108 total tackles, 72 solos, 8 interceptions, 29 passes defended, 4 fumble recoveries and 6 blocked field goals during his prep career at Kansas City's Park Hill South High ... Caught 10 touchdown passes as a wide receiver with a 99-yard touchdown catch that ranks as the longest in school history ... Earned Kansas City Star Suburban Red Conference first-team honors at safety and honorable mention recognition at wide receiver in 2016 as a senior ... Earned all-area and all-conference honors three seasons ... Named team captain during his senior year and team MVP award as a junior and senior.

Personal

Dillon D. Thomas was born 6/15/99 in Kansas City, Mo. ... Son of Stacey Thomas and Denise Newson of Kansas City ... Stepfather is Ronald Stevenson ... Majoring in Professional Studies (graduate certificate).

24 | Trae Thompson

Linebacker | 6-1 | 245 | Junior Tulsa, Okla. | Union High | NE Okla. A&M

2021

Played in 11 games in his first season with the Bears ... Carried 3 times for 10 yards in homecoming win over Indiana State (10/16/21) with a long of 7 yards and also recovered a fumble in the 37-7 win ... Had special teams tackles in back-to-back games vs. UNI (11/13/21) and at Dixie State (11/20/21), including a solo stop at Dixie ... Had a 13-yard kickoff return at North Dakota State (10/23/21) ... Named to MSU Athletic Director's Honor Roll for Spring 2022 semester

Northeastern Okla. A&M

Brought down 31 ball carriers during the 2020-21 campaign at Northeastern Oklahoma A&M University in Miami ... Posted 20 solo tackles with 5.0 tackles for loss and a pass break-up on the abbreviated season ... Was 6th on the team in total stops his sophomore season ... Played in 8 games as a freshman in 2019 with 11 total tackles, 7 solo stops, a tackle for loss and a blocked kick for coach Zach Allen.

High School

Prepped at Tulsa (Okla.) Union High School for coach Kirk Fridrich ... Racked up 70 tackles, 10 tackles for loss, 2.0 sacks and a pair of interceptions as a senior in 2018 ... Brought down 60 ball carriers with 6.0 tackles for loss and a pair of sacks his junior year ... Saw varsity time as a sophomore with 35 tackles, including 2.0 for loss ... Finished career with 167 total stops from his linebacker position.

Personal

Emery DeShan Thompson Jr. was born 3/30/2001 in Tulsa, Okla. ... Son of Myesha Carey-Jones of Tulsa ... Majoring in Communication Studies.

91 | Ja'Veo Toliver

Defensive End | 6-5 | 284 | Sophomore Springfield, Mo. | Parkview High

2021

Second-year defensive end played in 12 games in 2021 and racked up 6 total tackles ... Accounted for 3 stops, including a sack, 3 solos and a QB hurry, in win at Dixie State (11/20/21) ... Also recorded 2 tackles in win at No. 7 Southern Illinois (11/6/21) ... Brought down a ball carrier in win at Illinois State (10/2/21).

2020-2

Played in one game as a true freshman defensive end ... Brought down a ball carrier in season opener at No. 6 Oklahoma (9/12/20) with an assisted tackle in Norman ... Also on travel squad for fall game at UCA (9/26/20).

High School

Local product who was a standout defensive lineman at Parkview High in Springfield for coach Ben Dougherty ... Recorded 93 tackles as a senior in 2019 with 16 tackles for loss, 9 sacks and 5 blocked field goals ... Was named 2019 Lineman of the Year by the Springfield Quarterback Club ... Posted 75 tackles his junior season with 8 tackles for loss and 5 sacks ... Also played basketball at Parkview and lettered in track.

Persona

Ja'Veo Isaiah Toliver was born 1/7/02 in Springfield, Mo. ... Son of Jason Toliver of Springfield and late Elizabeth Toliver ... Has three brothers, Tyreese, James and Ju'Linus, and a sister, Elay'jiah ... Grandfather, Paul Toliver, played basketball at Missouri State from 1971-74 ... Majoring in Communication Studies.

96 | Armon Wallace

Defensive Tackle | 6-0 | 292 | Sophomore St. Charles, Mo. | DeSmet High

202

Played in 10 games in his second season at Missouri State ... Recorded 6 total tackles, including 2 solo stops, and 1.5 tackles for loss ... Recorded a solo tackle for a two-yard loss in NCAA FCS Playoff game vs. UT Martin (11/27/21) ... Also had a half sack and QB hurry in win at Southern Illinois (11/6/21) ... Other solo tackle came at No. 3 North Dakota State (10/23/21).

2020-2

Played in 8 games as a true freshman defensive lineman ... Logged 3 total tackles in debut vs. Central Arkansas (10/17/20), all assists ... Brought down a pair of ball carriers in NCAA FCS Playoff game at North Dakota (4/24/21) in season finale with a half sack ... Credited with a QB hurry in win at No. 10 Northern Iowa (3/20/21) ... Posted solo tackles in home Valley opener vs. North Dakota State (3/6/21) and at South Dakota (3/13/21).

High School

Earned Missouri Class 6 all-state second team honors and ranked No. 24 in the St. Louis Post-Dispatch Super 30 in class of 2019 ... Led coach Robert Steeples' DeSmet Jesuit High team to a 14-0 Missouri state title his senior season after recording 43 tackles, 18 tackles for loss and 6 sacks as an all-district and All-MCC first-team honoree ... Led Spartans to a 9-3 record his junior season with 32 total tackles, 6 tackles for loss and a pair of sacks as an All-MCC first-team selection ... Earned all-conference honors on both sides of the ball as a sophomore lineman, recording 29 tackles, 4 tackles for loss and 6 sacks ... Also earned MCC Scholar-Athlete honors his final two seasons.

Personal

Armon Markell Wallace was born 10/31/01 in Belleville, III. ... Son of Leah Woods of St. Charles, Mo. ... Grandfather, LeRoy Isbell wrestled at Eastern Illinois ... Majoring in Sport and Park Administration.

21 | Steven Ward

Linebacker | 6-0 | 217 | Sophomore Nixa, Mo. | Nixa High

2021

Played in 10 games as a true freshman in 2021 ... Earned MVFC Special Teams Player of the Week honors after win over Indiana State (10/16/21) after forcing a pair of special teams fumbles and logging 2 solo tackles in home victory ... His 2 forced fumbles ranked 4th among all MVFC players in conference games at 0.25 per game ... Recorded solo tackle in NCAA FCS Playoff game vs. UT Martin (11/27/21) ... Named to MVFC Honor Roll ... Earned spot on MSU Athletic



Director's Honor Roll for Fall 2021 and Spring 2022 semesters.

High School

Named high school player of the year by the *Springfield News-Leader*, Ward helped lead Nixa High School's defense to an 8-3 season and district title in 2020 ... Coach John Perry's Eagles allowed just 15.4 points per game ... Brought down 143 ball carriers with 102 solo stops, 11 tackles for loss, 11 QB hurries and a pair of interceptions as a senior ... Was a first-team all-state selection along with first-team all-district, all-conference and all-region ... Blocked 8 kicks in his career -- 4 as a senior and 4 as a junior.

Personal

Steven Anthony Ward II was born 7/2/03 in Joplin, Mo. ... Son of Steve and Brenda Ward of Nixa, Mo. ... Has a brother, Spencer, and a sister, Bayleigh ... Father played football for the Bears from 1993-95 ... Majoring in Cell and Molecular Biology.

3 || DeAndre Washington

Cornerback | 6-2 | 188 | Sophomore Wellington, Kan. | Wellington High | Hutchinson CC

Hutchinson CC

Recorded 13 total tackles and 11 solo stops in 10 games in 2021 at Hutchinson (Kan.) Community College ... Logged a season-high 4 tackles at Dodge City (10/23/21) and was credited with two passes defended during the 2021 season ... Was part of a 9-2 national championship campaign for coach Drew Dallas.

High School

Was a standout at Wellington (Kan.) High School where he holds the school's career reception record with 95 (2016-18) while reeling in 50 catches for 833 yards his senior year in 2018 ... On the defensive side, he racked up 4 interceptions and 23 tackles as a senior while earning Class 4A all-state first-team honors on both sides of the ball (WR and DB) by the Topeka Capital-Journal ... Was selected to the 2019 Kansas Shrine Bowl ... Also earned all-state WR laurels as a junior.

Personal

DeAndre Washington was born 11/12/00 in Wichita, Kan. ... Son of Booker and Cheryl Washington ... Has two brothers, Dayvon and Tayshaun ... Majoring in General Business.

39 ∥ Sage White

Running Back | 5-8 | 174 | Freshman Hardin, III. | Calhoun/Brussels High

High School

Was a multi-position standout for coach Aaron Elmore at Calhoun/Brussels High School in Hardin, Ill. ... Earned All-WIVC honors at multiple positions each of his four varsity seasons for the Warriors ... Was all-conference at running back, defensive back, kicker and punter in 2020 and 2021 ... As a junior, he averaged 103.5 yards per game and 5.6 yards per carry on the ground with 7 touchdowns and 54 total tackles on the defensive side ... He racked up 895 yards on 166 carries (5.4 ypc) as a sophomore with 12 touchdowns and 111.9 yards per game and 55 total tackles ... Posted 6.4 yards per carry his freshman season on 40 attempts with a pair of touchdowns.

Personal

Sage White was born 8/11/03 in Alton, III. ... Son of Jonah and Renee White of Alton ... Father Jonah was a standout player for the Bears under coach Jesse Branch (1989-92) ... Has a brother, Scout, and two sisters, Sydney and Summer ... Undecided on academic major.

77 | Andrew Wiens

Offensive Lineman | 6-3 | 289 | Junior Fresno, Calif. | Clovis North High | Fresno City Coll.

Fresno City College

Was ranked as the No. 9 center in junior college ranks by JCGridiron.com in 2021 for coach Tony Caviglia at Fresno City (Calif.) College ... Earned All-Valley Conference honors both seasons as part of back-to-back conference champion-ship squads ... 2021 squad finished 7th in the California state rankings.

High School

Was a two-time All-Tri-River Athletic Conference center at Clovis North High for coach Mike Jacot ... Senior season was cut short due to COVID scheduling dynamic ... Helped lead Broncos to 6-4 campaign in 2019 as a junior.

Personal

Andrew Wiens was born 2/28/03 in Fresno, Calif. ... Son of Kevin and Shelley Wiens of Fresno ... Has a brother, Eriki, and two sisters, Bethanie and Brooke ... Majoring in Criminology and Criminal Justice.

95 | Jalen Williams

Defensive End | 6-4 | 250 | Sophomore Overland Park, Kan. | Bishop Miege High

2021

Saw action in 11 games in his first year in Springfield, bringing down 24 ball carriers with 9 solos, 3 sacks and 3 QB hurries ... Ranked 10th on the team in total tackles ... Best game came in season opener at Oklahoma State (9/4/21) with 4 assisted tackles vs. Cowboys ... Racked up 4 stops in win over North Dakota (10/30/21) ... Recorded sacks in back-to-back appearances vs. UCA (9/11/21) and South Dakota (9/25/21) with 2 solo tackles in each contest ... Also logged a sack in home win over No. 20 Northern lowa (11/13/21) with 2 solo tackles ... Wrapped season with 2 solo tackles and QB hurry in win at Dixie State (11/13/20).

2020-21

Saw action in 7 games as a redshirt freshman ... Credited with 6 total tackles in spring season, including 3 solo stops in win over Youngstown State (4/10/21) with a fumble recovery ... Brought down a pair of ball carriers and posted a half sack and a QB hurry in win at UNI (3/20/21) ... Also posted a solo tackle in win at No. 21 South Dakota (3/13/21), which was a tackle for loss.

2019

Redshirted as a true freshman defensive end ... Played in just one contest, earning time vs. No. 4 South Dakota State (11/2/19) at Plaster Stadium.

High School

Four-year starter for coach Jon Holmes at Bishop Miege High in suburban Kansas City, Kan. ... Stags were 49-3 in his four seasons with four state championships ... Racked up 13.0 sacks as a senior, which ranked fourth in the state in 2018 ... Was a first-team all-state and first-team Eastern Kansas League standout in 2017 and 2018 ... Named Kansas small-class Defensive Player of the Year as a senior by 810 Varsity and was a 4A Defensive Player of the Year finalist by Sports in Kansas ... Earned honorable mention all-state and all-conference honors as a sophomore.

Persona

Jalen Isaiah Williams was born 12/31/00 in Merriam, Kan. ... Son of Anjannette Patterson of Overland Park, Kan. ... Majoring in Psychology.



88 | Hunter Wood

Wide Receiver | 6-1 | 204 | Sophomore Springdale, Ark. | Har-Ber High

2021

Played in all 12 games in his second season at MoState ... Only pass reception of season came in win at Illinois State (10/2/21) with 7-yard catch ... Posted a solo tackle in win at Dixie State (11/20/21) ... Returned 10 punts for 29 yards, including a long of 6 (twice) ... In conference games, Wood ranked 5th in the league in punt return average (2.9) on 10 attempts ... Earned spot on MSU Athletic Director's Honor Roll for Spring 2022 semester.

2020-21

Played in 8 games as a true freshman, primarily on special teams ... Caught his first career pass in win at Western Illinois (2/27/21) with a 6-yard reception in Valley opener in Macomb ... Saw action in NCAA FCS Playoff game at North Dakota (4/24/21) ... Was named to MVFC Honor Roll ... Earned spot on MSU Athletic Director's Honor Roll for spring 2021.

High School

Three-year starter at wide receiver for his father and coach Chris Wood at Har-Ber High in Springdale, Ark. ... Led Wildcats to an 8-4 ledger his senior season (2019) with 68 receptions for 1,103 yards and 15 touchdowns ... Was also an Arkansas consensus 7A all-state performer in 2019 and finalist for the Farm Bureau 6A/7A Offensive Player of the Year ... His junior year, he was also a 7A all-state selection as well as Northwest Arkansas all-area performer after snagging 29 receptions for 568 yards and 7 scores ... Named Har-Ber offensive newcomer of the year his sophomore year after 36 receptions for 509 yards and 5 touchdowns ... Tallied 133 catches for 2,180 yards and 27 touchdowns over his last three seasons ... Was also a standout shortstop at Har-Ber.

Personal

Hunter Douglas Wood was born 10/5/01 in Springdale, Ark. ... Son of Chris and April Wood ... Has a brother, Hayden ... Parents both played college sports (football and volleyball) at Arkansas Tech ... Majoring in History Education.

9 | Jacardia Wright

Running Back | 6-0 | 220 | Sophomore Decatur, III. | St. Teresa High | Kansas State

Kansas State

Wright spent three seasons at Kansas State (2019-21) ... Saw action in five games in 2021, carrying 13 times for 56 yards (4.3 ypc) ... Logged season-high 24 yards on 3 carries in win over Southern Illinois (9/11/21) ... He played in three games at K-State in 2020, racking up 17 yards on 6 carries (2.8 ypc) for the season, including 12 yards (4.0 ypc) on 3 attempts vs. Texas Tech (10/3/20) ... Saw action in three games for the Wildcats in 2019 with 122 yards on 22 carries (5.5 ypc) with a touchdown ... Had a 60-yard outing on 6 carries with a touchdown in a win over lowa State (11/30/19) ... Also racked up 14 carries for 59 yards vs. Bowling Green (9/7/19) before an injury setback.

High School

Prepped at St. Teresa High in Decatur, Ill., for coach Mark Ramsey's Bulldogs ... Was rated the 119th-best athlete in the Class of 2019 by 247Sports, while ESPN viewed him as the 107th-best safety and 35th-best player in the state of Illinois ... Rushed for 8,821 yards and 133 touchdowns during his high school career, both ranking as the second-best mark in Illinois high school history ... Was a three-time Macon County Football Player of the Year and was an all-state first-team selection at defensive back in 2018, and second-team honoree as a running back in 2017.

Personal

Jacardia Wright was born 9/26/00 in Decatur, Ill. ... Son of Lamont Wright and Shataea Irons of Decatur ... Stepfather is Steven Irons ... Stepmother is Rebecca Wright ... Has three brothers, Shaquavius, Jacquez and Trevonte, and three sisters, Joselynn, Arionna and Journey ... Majoring in Sociology.

8 | Larry Wright III

Wide Receiver | 6-4 | 212 | Redshirt Junior Apple Valley, Minn. | Eastview High | Minnesota

Minnesota

Spent 2019-21 seasons at Minnesota with current Bears QB Jacob Clark ... Caught 3 passes for 55 yards in Minnesota's 2022 spring game ... Did not play in any regular-season games during his tenure with the Golden Gophers ... Was a three-time Academic All-Big 10 selection ... Was part of an 11-2 Minnesota team in 2019 that won the Outback Bowl, and a 9-4 squad that won the Guaranteed Rate Bowl in 2021.

High School

Was a two-time all-conference and all-district receiver at Eastview High in Apple Valley, Minn. ... Led coach Kelly Sherwin's Lightning to a 6-5 ledger his senior season (2018) with 38 catches for 626 yards and 5 touchdowns ... Eastview's all-time leader in pass receptions and receiving yards ... Had offers from North Dakota State and South Dakota out of high school.

Personal

Larry Wright III was born 4/21/01 in Burnsville, Minn. ... Son of Larry Wright Jr. and Jametta Raspberry ... Stepmother is Mona Wright ... Has two brothers, Isaiah and Isaac, and two sisters, Jazzlyn and Nyla ... Majoring in Criminology and Criminal Justice.

30 | Von Young

Linebacker | 6-0 | 219 | Sophomore Buckner, Mo. | Fort Osage High

2021

Saw action in all 12 games as a third-year squad member ... Brought down 14 ball carriers with 5 solos ... Logged 3 tackles in win over South Dakota (9/25/21) with a solo stop ... Repeated that feat at home vs. North Dakota with 3 stops, a tackle for loss and a forced fumble ... Produced season-high 2 solo tackles in win over UCA (9/11/21) ... Had a pair of assisted stops in win over UNI (11/13/21).

2020-21

Saw action in all 10 games as a redshirt freshman with tackles in 8 contests ... One of his season highlights was a 23-yard kickoff return to set the Bears in good field position in home win over Youngstown State (4/10/21), a game in which he logged 2 solo tackles ... Recorded season-high 3 solo stops vs. North Dakota St. (3/6/21) ... Had a pair of solo tackles in win at South Dakota (3/13/21) ... Posted 2 assisted tackles in NCAA Playoff game at North Dakota (4/24/21).

2019

Redshirted as a true freshman linebacker in 2019 ... Played in 4 home games, including his debut vs. South Dakota (10/12/19) ... Credited with a solo tackle vs. No. 4 South Dakota State (11/2/19) ... Also saw action in games vs. UNI (10/26/19) and finale vs. Indiana State (11/23/19) ... Earned MSU Athletic Director's Honor Roll distinction for the Spring 2020 semester.

High School

Three-year starter for coach Brock Bolt at Fort Osage High in Independence, Mo. ... Earned all-state, All-Simone and Independence Examiner Defensive Player of the Year laurels in 2018 ... Brought down 108 ball carriers with 12 tackles for loss and 4 interceptions his senior year ... Part of 9-5 run and state runner-up finish by Indians in 2018 ... Earned all-district, all-conference and all-area honors three years ... Had 106 tackles as a junior with 13 tackles for loss and a pair of interceptions ... Was in on 107 stops and 14 tackles for loss his sophomore year ... Indians won Class 5 state title his freshman year in 2015 with a 13-1 run ... Also played baseball at Fort Osage.

Persona

Von Duane Young IV was born 7/25/00 in Blue Springs, Mo. ... Son of Von Young III and Cammie Young of Buckner, Mo. ... Has a sister, Aly ... Majoring in Sports Medicine.



2022 Missouri State Football Roster

					ZU		1220ari 219	te football Koster			
	Name	Pos.		Wt.	Yr.	Exp.	Hometown	High School / Previous College		nerical Roster	
94 37	Ikenna Ahumibe** Khaled Alasad	DL K_	6-0 5-8	292 170	Sr. RSo. RFr.	2L TR	Cerritos, Calif. LaGrange, Ky. Royse City, Texas Simi Valley, Calif. Muskogee, Okla. Kansas City, Mo. Webb City, Mo. Winter Haven, Fla. Oceanside, Calif. Overland Park, Kan. Montgomery, Ala.	Gahr High / Cerritos (Calif.) College Oldham County High / Louisville Royse City High Royal High / Central Arkansas	No.	Name	Pos.
83 7	Michael Alphin^ Chukwuma Anusiem	WR CB CB	5-10 6-0	165 185	RFr. Jr.	1SQ TR	Royse City, Texas Simi Valley, Calif	Royse City High Royal High / Central Arkansas	Ŏ	Kaunor Ashley** Jmariyae Robinson	WR
Ó	Kaunor Ashley**	ČB	6-0 5-10	193	Jr. So. So.	ŽĽ TR	Muskogee, Okla.	Muskogee High	1	Aaron Harris Jordan Jones	
7 <u>3</u>	Wesley Bazzle Landon Bebee***	ŎĹ	6-3	165 185 193 283 298 187 179	.lr	31 /4SO	Webb City, Mo	Webb City High	2 2	Tico Brown	DL
25 28	Caleb Blake Jahiel Blue-Smith	CB	6-0 5-9	187 179	ŘŠo. So.	ŤŘ TR	Winter Haven, Fla. Oceanside, Calif.	Chaparral High / Mt. San Jacinto College	3	Jason Shelley *	QB
45	Caden Bolz** Jahod Booker ^	LS	6-0 5-11	219	So. RSr.	2L/3SQ	Overland Park, Kan.	Blue Valley West High	3 4	Montrae Braswell**	
92 73 25 28 45 15 35 4	Caleb Bouldin Montrae Braswell**	DL CB CB LWR LB CB LB	6-3 6-0 6-0 6-0 5-11 5-0	2190 1900 21900 22941 1845 2301 12184 2430 2412 2430 2412 2430 2412 2430 2412 2430 2412 2430 2412 2430 2430 2430 2430 2430 2430 2430 243	Fr.	2L/3SQ 1SQ HS 2L TR	Montgomery, Ala. Bennett, Colo. Avon Park, Fla.	Legend High	4 5	Jordan Pachot Jason Shelley * DeAndre Washington Montrae Braswell** Andrew Cunningham^. Kevon Latulas* Ferrin Manuleleua**	RB WR
	Tyrin Brooks	LB	6-1	220	Jr. RJr.	ŹĽ TR	Suitland, Md.	Wise High / Mt. San Antonio College	5	Ferrin Manuleleua**	LB
2 49	Tico Brown Carson Buddemeyer**	DL TE	6-2 6-2 6-1	295 241	Jr. So. So.	II	Kokomo, Ind. St. Louis, Mo. Joplin, Mo.	Homestěad High / Central Michigan Christian Brothers High	6	Kyriq McDonald** Raylen Sharpe Chukwuma "Wes" Anus	WR
10 49 31 953 26 20 12 87 19	Carson Buddemeyer** Grant Burkett**	Р	6-1	184	So.	2Ĺ/3SQ 2L/3SQ	Joplin, Mo.	Webb City High	7	Chukwuma "Wes" Anus Naveon Mitchell*	iemCB WR
53	Jayson Caldwell <u>J</u> eremiah Carter ^	DL LB CBB TE CBB LB L	6-6	301	Fr. Jr. RSo.	HS 1SQ 1L/2SQ	Dickinson, Texas Penns Grove, N.J. Arlington, Texas Sumner, Wash. Rockwall, Texas Webb City, Mo. Greensboro, N.C.	Glasgow High / Lackawanna College	8 8	Naveon Mitchell* Jaylen Stewart* Larry Wright III Dillon Thomas	CB WR
26 20	Tahj Chambers* Donovan Clark*	LB CB	6-2 6-2	218 194	RSo. So.	1L/2SQ 1L	Arlington, Texas Sumner, Wash	Grace Prep Academy Lincoln High / Boise State	9	Dillon Thomas	S
<u>12</u>	Jacob Clark	QΒ	6-5	217	So	TR	Rockwall, Texas	Rockwall High / Minnesota	9 10	Jacardia Wright Tyrin Brooks	LB
19	Jacob Clark Gary Clinton* C.J. Crump	ĊB	6-0	184	So. RSo.	1L TR	Greensboro, N.C.	Page High / East Carolina	10 11	Kaden McMullen Hess Horne^	QB
4 43	Andrew Cunningham [^] Caleb Dietlin [^]	DL	6-1 6-3	225	So. RFr.	SQ 1SQ	Tampa, Fla. Aurora. III.	West Aurora High	11 12	Jamal McMurrin Jacob Clark	CB
43 15 27 65 60 54 61 12	Lucas Eatman** Kevin Ellis****	ĹB	6-3 6-4	230	So. RFr. So. Sr.	SQ 1SQ 2L/3SQ 4L/5SQ	lampa, Fla. Aurora, III. San Antonio, Texas Fort Worth, Texas Richmond, Texas Hawthorn Woods, III. Mt. Pleasant, Mich. Pomona, Calif. Norman, Okla. Denton, Texas Little Rock, Ark. Springfield, Mo	Reagan High	12	P.J. Hall, Jr.* Todric McGee ^	S
27	Hdoka Ezeani^	ĹŖ	6-2	212	R⊦r.	1SQ	Richmond, Texas	Foster High	13 13	Todric McGee ^ Liam O'Reilly	S WR
65 60	lan Fitzgerald** Sean Fitzgerald*	OL OL	6-5 6-2	307	Jr. RSr.	1SQ 2L/4SQ 1L/2SQ	Hawthorn Woods, III. Mt. Pleasant. Mich.	Lake Zurich High Mt. Pleasant High / Coastal Carolina	14 14	Liam O'Reilly	DL
54	levita Fulmaono	OL OL	6-2	300	Jr. RFr.	IR	Pomona, Calif.	Norco High / Riverside (Calif.) City College	15	Jahod Booker ^	WR
14	Grant Goodson [^] Devin Goree** P.J. Hall, Jr.*	DL S	6-3	250	So. So.	2SQ 2L 1L/2SQ	Denton, Texas	Guyer High	15 16	Reid Potts	DL QB
80	Carter Harrell	S WR	6-4	200 217	Fr.	HS	Springfield, Mo.	Glendale High	17 17	Isaiah Isaac	WR
1	Aaron Harris Brett Harris*	S	6-0 6-6	193	Sr. RFr.	TR 1SO	Auroră, Colo. Kansas City Mo	Grandview High / Northern Colorado	18	Terique Owens*	WR
79 41 11	Ahmias Hart	ŘB	6-2	207	Fr.	TR 1SQ HS 1SQ 1SQ HSC	Springfield, Mo. Aurora, Colo. Kansas City, Mo. Springfield, Mo.	Central High	19 19	Ty Scott*	
11 36	Hess Horne^ Jordan Hoskins^	LB GB	6-2 6-0	185 212	Fr. RFr. RFr.	15Q 1SQ	Clayton, Ala. Detroit, Mich. Tulsa, Okla.	Euraula High West Bloomfield High	20 21	Donovan Clark* Steven Ward*	CB
36 71 72 17	Cash Hudson Mark Hutchinson^	WR SOLB QB LB OOLR CB WR	ĠĠĊŖĠĠĠĠĠĠĠĠĠĠĠĠĠĠĠĠĠĠĠĠĠĠĠĠĠĠĠĠĠĠĠĠĠĠ	272 290	Fr. RFr.	HS 2SQ	Tulsa, Ökla. Hayward, Calif.	Oldnam County High / Louisville Royse City High Royal High / Central Arkansas Muskogee High Lee's Summit West High / Iowa Central Webb City High Bishop Moore High / Florida State Chaparral High / Mt. San Jacinto College Blue Valley West High Park Crossing High / Alabama State Legend High Avon Park High / Central Michigan Wise High / Mt. San Antonio College Homestead High / Central Michigan Christian Brothers High Webb City High Dickinson High Glasgow High / Lackawanna College Grace Prep Academy Lincoln High / Boise State Rockwall High / Minnesota Webb City High Page High / East Carolina Cambridge Christian High / Iowa Central West Aurora High Reagan High North Crowley High Foster High Mt. Pleasant High / Coastal Carolina Norco High / Riverside (Calif.) City College Norman High Guyer High Robinson High Glendale High Grandview High / Northern Colorado Rockhurst High Central High Eufaula High West Bloomfield High Bishop Kelley High Pittsburg High Pleasant Gröve High / American River Coll. Smackover High / Cincinnati Raytown High West Plains High	22 22	Jared Lloyd Terique Owens* C.J. Crump Ty Scott* Donovan Clark* Steven Ward* Lemondre Joe* Jeremiah Johnson*	CB
17	Isaiah Isaac	Μ̈́R	5-10	185	Jr. So. So. Sr.	2SQ TR	Buford, Ga. Deltona, Fla.	Bullord High / Ventura (Calif.) College	23		
22 22 1	Lemondre Joe* Jeremiah Johnson*	ŔB	6-1	213	S0. S0.	1L 1L TR	Elk Grove, Calif.	Pleasant Grove High / American River Coll.	23 24	Tywuan Lee^ Trae Thompson* Caleb Blake	RB LB
	Jordan Jones D'Vontae Key**	WR WR	6-2 5-10	196 187	Sr. So.	IR 2l	Smackover, Ark. Raytown, Mo	Smackover High / Cincinnati Raytown High	25 26	Caleb Blake	CB
40	Connor Lair Kevon Latulas*	WR LB WR	6-1 6-0	220	Fr. Sr.	2L HS 1L/2SQ	West Plains, Mo.	Raytown High West Plains High West Plains High Nederland High / Kilgore (Texas) College Menlo Atherton High / Foothill (Calif.) Coll. Hilliard High	27 28	Tahj Chambers* Udoka Ezeani^ Jahiel Blue-Smith	LB
32	Kilifi Leaaetoa	ĽB.	6-1	228	Jr <u>.</u>	TR	East Menlo Park, Calif.	Menlo Atherton High / Foothill (Calif.) Coll.	29	J.J. O'Neal	S
17	Tywuan Lee^ Jared Lloyd	LB RB LB OL	6-2 6-3	201	ŘFr. Fr.	TR 1SQ HS HS	Hilliard, Fla. Daytona Beach, Fla.	Mainland High	30 31	Von Young**Grant Burkett**	LB P
76 99	Cristian Loaiza Allen Love*	OL DI	6-5 6-2	325 296	Fr. Ir	HS 11	Daytona Beach, Fla. Wesley Chapel, Fla. Birmingham, Ala. Allen, Texas	Mainland High Wiregrass Ranch High Huffman High / Mississippi State Allen High	31 32	Celdon Manning**	RB
31	Celdon Manning** Ferrin Manuleleua**	DL RB LB OL	5-10	187	Jr. So.	1L 2L 2L TR	Allen, Texas	Allen High	33	J.J. O'Neal	DL
84 40 323 176 93 55 130	Ben Martinez	ÖL	6-1 6-6-3-5-2-0 6-5-1-1 6-3-0 6-3-0	193 2937 1852 1854 12190 1854 12196	Sr. Jr.	fk	Mantéca, Calif. So. Pasadena, Calif.	Alleri Filgin Manteca High / Modesto (Calif.) JC South Pasadena High / Mt. San Antonio Rockwall High James Clemens High / Cincinnati Wichita Northwest High Living Word Christian High / Alabama A&M Wood Salba High / Butto (Calif.) College	34 35	Caleb Douldin	LD
85 6	Lance Mason Kyriq McDonald** Todric McGee ^	IE S	6-3 6-0	240 214	Fr. Sr.	HS 2L	Rockwall, Texas Madison, Ala.	Rockwall High James Clemens High / Cincinnati	36 37	Jordan Hoskins [^] Khaled Alasad	LB
13 10	Todric McGee ^ Kaden McMullen	Š	6-1 6-4	203	Sr. RFr. RFr.	2L 1SQ TR	Wichita, Kan. O'Fallon, Mo.	Wichita Northwest High	38	Jose Pizano** Sage White	K
1 <u>1</u>	Jamal McMurrin	ČB	5-11	185	ŖJr.	TR	West Salem, Ore. Richmond, Texas	West Salem High / Butte (Calif.) College	39 40	Connor Lair	LB
14	Naveon Mitchell* Stetson Moore	TS S Q C W TS W R Q T D D L	5-110 5-10-4 6-22325237 6-6-6-6-6-5-7	183 250 189 187 195 195 243 269 215	Jr. RJr. Er.	1L TR HS HS	Richmond, Iexas Philadelphia, Miss. Rogersville, Mo. Springfield, Mo. Pleasanton, Calif. Highland, Calif. Kirkwood, Mo. Kansas City, Mo. Fairfield, Calif. Lehi, Utah	Living Word Christian High / Alabama A&M West Salem High / Butte (Calif.) College Travis High / New Mexico St. Philadelphia High / Liberty Logan-Rogersville High Springfield Catholic High Bishop O'Dowd High / Fla. Atlantic San Gorgonio High / Ventura (Calif.) Coll. Kirkwood High	41 43	Ahmias Hart Caleb Dietlin^	RB DL
29 13	Stetson Moore J.J. O'Neal Liam O'Reilly Terique Owens* Jordan Pachot	S WR	6-2 6-2	189 187	Fr. Fr.	HS HS	Rogersville, Mo.	Logan-Rogersville High	44 45	Siale Suliafu*	DL
18	Terique Owens*	WR	6-3	193	Jr. RSo.	1L TR HS	Pleasanton, Calif.	Bishop O'Dowd High / Fla. Atlantic	49 52	Carson Buddemeyer**.	TE
2938299348602963086447 51963086447	Cameron Paul	ĬĖ	6-5	243	Fr.	HS	Kirkwood, Mo.	Kirkwood High	53	Siale Suliafu*. Caden Bolz**. Carson Buddemeyer**. Thomas Schulte Jeremiah Carter ^. Tevita Fuimaono. Ryan Suliafu**. Gilles Tchio Sean Fitzgerald* Ian Fitzgerald**. Grant Goodson^. Cash Hudson Mark Hudson Mark Hutchinson^.	OL
33	Cameron Paul Anthony Payne*** Kaleb Peleki	DL	6-2 6-3	296 269	Fr. Sr. Fr.	3L HS 2L TR HS HS 1L TR	Kansas City, Mo. Fairfield, Calif.	Raymore-Peculiar High / Kansas State Bethel High Lehi High / Snow College (Utah) Nixa High / SEMO Cocoa High Nixa High / Dentral Michigan Allen High / Houston Lone Star High / Utah State Blue Valley High Texas High / El Camino College J'Serra Catholic High / Riverside City Coll. St. Bernard High Milton High Milton High Park Hill South High / Northern Illinois	54 56	Tevita Fuimaono Ryan Suliafu**	OL OL
38 16	Jose Pizano** Reid Potts	K	5-7 6-3	215 175	Jr. RFr. <u>F</u> r.	2L TR	Lehi, Utáh Nixa, Mo.	Lehi High / Snow College (Utah)	57 60	Gilles Tchio	OL
.0	Jmariyae Robinson	QВ WR	6-1	170	Fr.	Η̈́S	Cocoa, Fla.	Cocoa High	65	lan Fitzgerald**	OL
19	Jmariyae Robinson Thomas Schulte Ty Scott*	ÖL WR	6-3	202	Fr. Jr.	по 1 <u>L</u>	Cocoa, Fla. Nixa, Mo. Estill, S.C.	Jenkins High / Central Michigan	66 71	Cash Hudson	OL
6 3		WR OB	5-9 5-11	175 170 288 202 172 200 315	Šo. Sr. RFr.	TR 1I	Allen, Texas Frisco, Texas	Allen High / Houston Lone Star High / Utah State	72 73	Mark Hutchinson [^] Landon Bebee*** Ben Martinez	OL OL
90	Sterling Smithson [^]	ĎĹ	6-3	315	ŘFr. Sr.	1L 1SQ 1L	Overland Park, Kan.	Blue Valley High	75 76	Ben Martinez	ÖL
56	Adjert Staffe Jason Shelley * Sterling Smithson^ Jaylen Stewart* Ryan Suliafu** Siale Suliafu* Gilles Tchio	ğĽ	6-2	330	Jr.	źĽ	Texarkana, Texas Ontario, Calif. Ontario, Calif. Milton, Ga.	J'Serra Catholic High / Riverside City Coll.	77	Andrew Wiens	OL
44 57	Siale Suliatu* Gilles Tchio	OL	6-0 6-3	298 301	Jr. So. Fr.	ŻĹ 1L HS	Ontario, Calif. Milton, Ga.	St. Bernard High Milton High	79 80	Brett Harris* Carter Harrell	OL WR
9		WR QB DCB DL SB DL DL	6-3 6-1 6-3 5-11 6-3 6-3 6-3 6-3 6-3 6-3 6-3 6-3 6-3 6-3	189	Sr.	TR 11	Kansas City, Mo. Tulsa, Okla. Springfield, Mo. St. Charles, Mo.	Park Hill South High / Northern Illinois Tulsa Union High / Northeastern Okla A&M	83 84	Ben Martinez. Cristian Loaiza Andrew Wiens. Brett Harris* Carter Harrell Michael Alphin^ D'Vontae Key** Lance Mason Gary Clinton* Hunter Wood** Cameron Paul	WR WR
9 24 996 21 39 77 988 9	Trae Thompson* Ja'Veo Toliver* Armon Wallace** Steven Ward*	ĔĽ	6-5 6-0	284	Jr. So. So.	1L/2SQ 2L	Springfield, Mo.	Parkview High	85	Lance Mason	
96 21	Affilon vvallace** Steven Ward*	ĻΒ	6-0	292 217	So.	<u>1</u> L	St. Charles, Mo. Nixa, Mo.	Nixa High	87 88	Hunter Wood**	I E WR
39	DeAndre Washington Sage White	LB CB RB OL DL	6-0 6-2 5-8 6-3	188 174	Jr. Fr	TR HS TR	Nixa, Mo. Wellington, Kan. Hardin, III.	Wellington High / Hutchinson (Kan.) CC Calhoun/Brussels High	89 90	Cameron Paul Sterling Smithson^	TE
77 77	Andrew Wiens	ÖĽ	ĕ-3	289	Jr.	TŘ	Fresno, Calif.	Clovis North High / Fresno City College	91 92	Ja'Veo Toliver*	DL
88 88	Jalen Williams** Hunter Wood**	WR RB	6-4 6-1 6-0	204 204	Jr. So. So. So.	2L/3SQ 2L TR	Overland Park, Kan. Springdale, Ark. Decatur, III.	Har-Ber High	94	Ikenna Ahumibe**	Dr
9 8	Jacardia Wright Larry Wright III	RB WR	6-0 6-4	197 330 298 301 189 245 292 217 188 174 289 250 204 212 219	So. RSo.	TR TR	Decatur, III. Apple Valley, Minn.	St. Ieresa High / Kansas State Eastview High / Minnesota	95 96	Cameron Paul	DL DL
30	Von Young**	LB	6-0		So.	2L/3SQ	Buckner, Mo.	Milton High Park Hill South High / Northern Illinois Tulsa Union High / Northeastern Okla. A&M Parkview High DeSmet High Nixa High Wellington High / Hutchinson (Kan.) CC Calhoun/Brussels High Clovis North High / Fresno City College Bishop Miege High Har-Ber High St. Teresa High / Kansas State Eastview High / Minnesota Fort Osage High	98 99	Jayson Caldwell Allen Love*	DL
* ind	icates number of varsity letters	at MSU;	^ indica	ues retur	nıng squa	a member			1		







Missouri State University officially introduced Bobby Petrino as its new head football coach in a news conference at JQH Arena on January 16, 2020.

During his first season as head coach of Missouri State in 2020-21, coach Petrino guided the Bears to a 5-1 ledger in the Missouri Valley Football Conference and a share of the MVFC title. It marked the program's first conference championship since 1990 and ultimately earned MSU an at-large bid into the NCAA FCS playoffs, also the team's first in 30 years. The Bears finished with a final national ranking of 13 in both the STATS and AFCA national polls and earned 10 All-MVFC selections, including first-teamer and FCS Sophomore All-American DB Montrae Braswell.

For transforming the MoState program overnight into league contenders, Petrino was named MVFC Coach of the Year and finished ninth in the FCS National Coach of the Year voting, garnering two first-place votes in a stacked field of national coaching leaders.

Petrino's second season in Springfield was even more impressive than his debut. The Bears finished 14th in both the AFCA and Stats Perform final polls, while rolling to a 6-2 league record and runner-up finish in the MVFC. In addition, the Bears made a second straight appearance in the NCAA FCS Playoffs, while Petrino tied for 11th in the final voting for the Eddie Robinson Award for FCS National Coach of the Year.

The Bears boasted a dozen all-conference players in 2021 with QB Jason Shelley earning MVFC Offensive Play-

er of the Year and MVFC Newcomer of the Year laurels. Five other MoState players earned All-America distinction in 2021.

In August of 2021, ESPN named Petrino as one of the top 100 college football coaches of the last 50 years (#77).

Prior to coming to Springfield, Petrino previously served as head coach in two stints at Louisville as well as Arkansas and Western Kentucky. He compiled a 119-56 record in 14 seasons at the NCAA Division I FBS level and led those programs to 11 bowl appearances with seven teams ranked in the top 25 at season's end.

The Helena, Mont., native will begin his 34th year of collegiate coaching in the fall of 2022. He has guided his programs to top-six final rankings in the Associated Press poll three times (2004, 2006, 2011), directing some of the nation's top offensive programs along the way.

His clubs have finished in the top five nationally in scoring offense three times, while his 2004 club at Louisville led the country in scoring at 49.8 points per game. He has developed 35 NFL Draft selections during his illustrious career, including four in the first round, and Heisman Trophy winner Lamar Jackson.

His first stint at Louisville (2003-06) boasted 41 wins over a four-year span in the first head coaching assignment of his career with four bowl appearances in four seasons. Petrino directed the Cardinals to their first BIG EAST title in 2006, Louisville's second year in the league.

Petrino's 2004 campaign was one of the best in school



history, leading the Cardinals to an 11-1 record that culminated in a Conference USA title and a 44-40 Liberty Bowl win over 10th-ranked Boise State. The Cardinals led the nation in total offense (539.0) and scoring offense (49.8), scored 50 or more points seven times and set an NCAA record by scoring 55 or more points in five straight games.

He stepped away from college football in 2007 to coach the NFL's Atlanta Falcons for a season, then returned to guide the Arkansas Razorbacks for four years, from 2008-11. In Fayetteville, Petrino's squads were 34-17 in his time there -- including a 29-10 ledger over his last three campaigns -- with three bowl appearances and an impressive 11-2 record and No. 5 final ranking in 2011.

Petrino spent the 2013 season as head coach at Western Kentucky, where he helped WKU finish 8-4 while closing the season with a four-game winning streak. The Hilltoppers also set a new school record for total offense (5,502 yards) and passing first downs (141) in a season.

His return to Louisville in 2014 was immediately successful, guiding the Cardinals to a 9-4 year out of the gates before reeling off four consecutive bowl appearances and another 9-4 campaign in 2016. In his nine total seasons in Louisville, Petrino's Cardinals were 77-35 overall and 45-24 in conference games (CUSA, Big East and ACC).

Petrino literally grew up in the

ACTIVE FCS COACHES BY WINS*

Name, School	Record	Pct.
Al Bagnoli, Columbia	268-125	.682
K.C. Keeler, Sam Houston	254-96-1	.725
Tim Murphy, Harvard	218-128-1	.630
Bob Nielson, South Dakota		.653
John Stiegelmeier, South Dakota St	185-111	.625
Kevin Callahan, Monmouth		.573
Mark Farley, UNI	168-93	.644
Chris Hatcher, Samford		.634
Buddy Teevens, Dartmouth	148-171-2	.464
Jim Parady, Marist	147-157-1	.484
Buddy Pough, South Carolina St	143-79	.644
Dan Hawkins, UC Davis	142-84-1	.628
Glenn Caruso, St. Thomas (Minn.)	139-36	.794
Jerry Schmitt, Duquesne	137-92	.598
Chuck Priore, Stony Brook	134-91	.596
Greg Gattuso, Albany	133-81	.621
Bobby Petrino, Missouri State		.663
Bobby Hauck, Montana	123-78	.612
Danny Rocco, Delaware	121-65	.651
Todd Whitten, Tarleton State	115-73	.612
Jason Simpson, UT Martin	100-80	.556
Prior to 2022 season		

coaching profession. His father, Bob Petrino, Sr., coached at Carroll College in Helena, Mont., for 26 seasons, earning 163 victories and 15 conference titles. Petrino officially started his coaching career as a graduate assistant for his father at Carroll College in

After a graduate assistant stint as quarterbacks coach at Weber State in 1984, Petrino returned to be the offensive coordinator for his father in 1985-86 at Carroll. They had the top-ranked offense in the NAIA ranks in both of his seasons, thanks in large part to the play of Bobby Petrino's younger brother, Paul, who was a four-year starter at quarterback.

He returned to Weber State as the wide receivers and tight ends coach (1987-88), then served three seasons at Idaho (1989-91), including two years at offensive coordinator. The 1990 Idaho squad defeated MSU, 41-35, in the first round of the NCAA FCS playoffs in Springfield.

From there, he took assignments at Arizona State (1992-93), Nevada (1994) and Utah State (1995-97), before drawing the offensive coordinator position at Louisville in 1998. He guided future NFL star Jake Plummer at Arizona State and engineered the nation's No. 2 passing offense (330) and total offense (500.1) at Nevada for a 9-2 squad that won a share of the Big West title. Petrino also helped Utah State set school records in total offense (468.5) and passing yards (317.5) during the 1996 season. Likewise, the 1998 Louisville team was the top-ranked NCAA FBS squad in scoring and total offense.

Petrino stepped away from the college game from 1999-2001 for three seasons with the Jacksonville Jaguars, including the offensive coordinator role in 2001.

He played college football for his father at Carroll College, twice earning NAIA All-America honors and leading the Fighting Saints to three straight Frontier Conference championships. He was named the league MVP in 1981 and 1982. He also played four years of basketball at Carroll while earning a bachelor's degree in physical education with a minor in mathematics in 1983.

Petrino and his wife Becky have four children: Kelsey, Nick, Bobby and Katie — and eight grandchildren.

PETRINO COACHING RESUME

2020-present - Missouri State

Head Coach

2014-18 - Louisville

Head Coach

2013 - Western Kentucky

Head Coach

2008-11 - Arkansas

Head Coach

2007 - Atlanta (NFL)

Head Coach

2003-06 - Louisville

Head Coach

2002 - Auburn

Offensive Coordinator

2001-02 - Jacksonville (NFL)

Offensive Coordinator

1999-2000 - Jacksonville (NFL)

Quarterbacks Coach

1998 - Louisville

Offensive Coordinator

1995-97 - Utah State

Offensive Coordinator

1994 - Nevada

Offensive Coordinator / Quarterbacks Coach

1992-93 - Arizona State

Quarterbacks Coach

1990-91 - Idaho

Offensive Coordinator

1989 - Idaho

Quarterbacks Coach

1987-88 - Weber State

Wide Receivers / Tight Ends Coach

1985-86 - Carroll College

Offensive Coordinator

1984 - Weber State

Graduate Assistant

1983- Carroll College

Graduate Assistant

POSTSEASON APPEARANCES

As Head Coach

2021 - NCAA DI FCS Playoffs (MSU) L

2020-21 - NCAA DI FCS Playoffs (MSU) L

2016 - Citrus Bowl (Louisville) L

2015 - Music City Bowl (Louisville) W

2014 - Belk Bowl (Louisville) L

2011 - Cotton Bowl (Arkansas) W

2010 - Sugar Bowl (Arkansas) L

2009 - Liberty Bowl (Arkansas) W 2006 - Orange Bowl (Louisville) W

2005 - Gator Bowl (Louisville) L

2004 - Liberty Bowl (Louisville) W

2003 - GMAC Bowl (Louisville) L

As Assistant Coach

2002 - Capital One Bowl (Auburn) L

1998 - Motor City Bowl (Louisville) L

1997 - Humanitarian Bowl (Utah State)L

1990 - NCAA DI FCS Playoffs (Idaho) W, L

1989 - NCAA DI FCS Playoffs (Idaho) L



PETRINO HEAD COACHING LEDGER

2003 I Aug. 31 Sept. 13 Sept. 20 Sept. 27 Oct. 4 Oct. 11 Oct. 17 Oct. 25 Nov. 5 Nov. 15 Nov. 22	at Kentucky at Syracuse UTEP Temple at USF* (2ot)	
Nov. 22 Nov. 28	Houston*at Cincinnati*	W 66-45 W 43-40
Dec. 18	vs. Miami (Ohio) • • • • • • • • • • • • • • • •	

2004 I	LOUISVILLE (11-	1 8-0 CUSA)
Sept. 4	Kentucky	
Sept. 10	at Army*	W 52-21
Sept. 24	at North Carolina	W 34-0
Oct. 2	East Carolina*	W 59-7
Oct. 14	at Miami	
Oct. 22	USF*	
Nov. 4	at Memphis*	
Nov. 10	TCU*	
Nov. 20	at Houston*	
Nov. 27	Cincinnati*	
Dec. 4	at Tulane*	
Dec. 31	vs. Boise State	W 44-40

2005 I	LOUISVILLE (9-3	5-2 Big East)
Sept. 4 Sept. 17 Sept. 24 Oct. 1	at Kentucky Oregon Stateat USF* Florida Atlantic	W 63-27 L 14-45
Oct. 8 Oct. 15 Oct. 22 Nov. 3 Nov. 11 Nov. 26 Dec. 3 Jan. 2	North Carolina	W 69-14 L 44-46 W 46-22 W 41-22 W 56-5 W 41-17 W 30-20

2006	LOUISVILLE (12-1	6-1 Big East
Sept. 3	Kentucky	W 59-28
Sept. 9	at Temple	W 62-0
Sept. 16	Miami	
Sept. 23	at Kansas State	W 24-6
Oct. 6	Middle Tenn	W 44-17
Oct. 14	Cincinnati*	W 23-17
Oct. 21	at Syracuse*	W 28-13
Nov. 2	West Virginia*	
Nov. 9	at Rutgers*	L 25-28
Nov. 18	USF*	W 31-8
Nov. 25	at Pittsburgh*	W 48-24
Dec. 2	Connecticut*	
Jan. 2	vs. Wake Forest	W 24-13

Jan. Z	vs. wake i diestvv	24-13
2008 Aug. 30 Sept. 6 Sept. 20 Sept. 27 Oct. 4 Oct. 11 Oct. 18	ARKANSAS (5-7 2-6 SEC Western Illinois W La-Monroe W Alabama* L at Texas L Florida* L at Auburn* W at Kentucky* L	28-24 28-27 14-49 10-52 7-38 25-22

Oct. 25	Ole Miss*	L 21-23
Nov. 1	Tulsa	W 30-23
Nov. 8	at South Carolina*	L 21-34
Nov. 22	at Mississippi State*	L 28-31
Nov. 28	LSU*	W 31-0

2009	ARKANSAS (8-5 3	-5 SEC West)
Sept. 5 Sept. 19 Sept. 26 Oct. 3 Oct. 10 Oct. 17 Oct. 24 Oct. 31	Annahaha (8-5 3 Missouri State Georgia*	W 48-10 L 41-52 L 7-35 W 47-19 W 44-23 L 20-23 L 17-30
Nov. 7 Nov. 14 Nov. 21 Nov. 28 Jan. 2	South Carolina* Troy Mississippi State* at LSU* (ot) vs. East Carolina (ot).	W 56-20 W 42-21 L 30-33

2010 A	IRKANSAS (10-3	6-2 SEC West)
Sept. 4 Sept. 11 Sept. 18 Sept. 25 Oct. 9 Oct. 16 Oct. 23 Oct. 30 Nov. 6 Nov. 13 Nov. 20 Nov. 27 Jan. 4	Tennessee Tech LaMonroe at Georgia* Alabama* Texas A&M at Auburn* Ole Miss* Vanderbilt* at South Carolina* UTEP at Miss. State* (20t) LSU* vs. Ohio State	W 44-3 W 31-7 W 31-24 L 20-24 W 24-17 L 43-65 W 38-24 W 49-14 W 41-20 W 58-21 W 38-31 W 31-23

2011 A	RKANSAS (11-2 6-2	SEC West)
Sept. 3	Missouri State	
Sept. 10	New Mexico	W 52-3
Sept. 17	Troy	W 38-28
Sept. 24	at Álabama*	L 14-38
Oct. 1	Texas A&M	
Oct. 8	Auburn*	W 38-14
Oct. 22	at Ole Miss*	W 29-24
Oct. 29	at Vanderbilt*	W 31-28
Nov. 5	South Carolina*	W 44-28
Nov. 12	Tennessee*	W 49-7
Nov. 19	Mississippi State*	
Nov. 25	at LSU*	
Jan. 7	vs. Kansas State	W 29-16

2013 V	VESTERN KY. (8-4	4-3 CUSA)
Aug. 31	Kentucky	W 35-26
Sept. 7	at Tennessee	L 20-52
Sept. 14	at South Alabama*	L 24-31
Sept. 21	Morgan State	W 58-17
Sept. 28	Navy	
Oct. 3	at LáMonroe*	W 31-10
Oct. 15	Louisiana-Lafayette*	L 20-37
Oct. 26	Troy*	
Nov. 2	at Georgia State*	W 44-28
Nov. 9	at Army	W 21-17
Nov. 23	at Texas State*	W 38-7
Nov. 30	Arkansas State*	W 34-31

2014 L	OUISVILLE (9-4-5	5-3 ACC)
Sept. 1 Sept. 6 Sept. 13 Sept. 20 Sept. 27 Oct. 3 Oct. 11 Oct. 18 Oct. 30	Miami* Murray State at Virginia* at FIU Wake Forest* at Syracuse* at Clemson* NC State* Florida State*	W 31-13 W 66-21 L 21-23 W 20-10 W 28-6 L 17-23 W 30-18
Nov. 8 Nov. 22 Nov. 29 Dec. 30	at Boston College* at Notre Dame Kentucky vs. Georgia	W 31-28 W 44-40 L 14-37

ZU10 LUUISVILLE (8-5 5-3 ACC)			
Sept. 5	vs. Auburn	L 24-31	
Sept. 12	Houston	L 31-34	
Sept. 17	Clemson*	L 17-20	
Sept. 26	Samford		
Oct. 3	at NC State*		
Oct. 17	at Florida State*	L 21-41	
Oct. 24	Boston College*	W 17-14	
Oct. 30	at Wake Forest*		
Nov. 7	Syracuse*	W 41-17	
Nov. 14	Virginia*	W 38-31	
Nov. 21	at Pittsburgh*	L 34-45	
Nov. 28	at Kentucky		
Dec. 30	vs. Texas A&M	W 27-21	
2016 I	OUISVILLE (0.4)	7 1 ((C))	

ZUIUL	.UUI3VILLE (9-4 <i>1</i>	(-1 ACC)
Sept. 1	Charlotte	
Sept. 9	at Syracuse*	W 62-28
Sept. 17	Florida State*	
Sept. 24	at Marshall	W 59-28
Oct. 17	at Clemson*	L 36-42
Oct. 14	Duke*	W 24-14
Oct. 22	NC State*	
Oct. 29	at Virginia*	W 32-25
Nov. 5	at Boston College*	W 52-7
Nov. 12	Wake Forest*	
Nov. 17	at Houston	
Nov. 26	Kentucky	L 38-41
Dec. 31	vs. LSU	L 9-29

2017 LOUISVILLE (8-5 | 4-4 ACC) ZUT LUUISVILLE (8-5 | 4-4 AC Sept. 2 Sept. 9 at North Carolina* Sept. 30 Sept. 30 Sept. 30 Ct. 5 Oct. 14 Sept. 21 Boston College* Oct. 21 At Wake Forest* Nov. 11 Nov. 18 Syracuse* Nov. 25 Sept. 30 Virginia* Nov. 25 Syracuse* Nov. 25 Sept. 30 SeptÝ 35-28 ... W 47-35 ... L 21-47 ... W 42-3 ... W 55-10 .L 25-39 .L 42-45 W 31-28 ... W 31-26 ... L 32-42 ... W 38-21 ... W 56-10 ... W 44-17 ... L 27-31

2018 L	OUISVILLE (2-8	0-7 ACC)
Sept. 1	vs. Alabama	L 14-51
Sept. 8 Sept. 15	Indiana State Western Kentucky	
Sept. 22	at Virginia*	L 3-27
Sept. 29 Oct. 5	Florida State*	
Oct. 13	at Boston College*	L 20-38
Oct. 27 Nov. 3	Wake Forest*at Clemson*	
Nov. 9	at Syracuse*	

2020-21 MU. STALE (5-5 5-1 MVFC)				
Sept. 12	at Oklahoma			
Sept. 26	at Central Arkansas			
Oct. 17	Central Arkansas	L 24-33		
Feb. 27	at Western Illinois*	W 30-24		
March 6	North Dakota State*	L 0-25		
March 13	at South Dakota*	W 27-24		
March 20	at Northern Iowa*	W 13-6		
March 27	Southern Illinois*	W 30-27		
April 10	Youngstown State*	W 21-10		
April 24	at North Dakota (NCAA	i)L 10-44		

2021 MO. STATE (8-4 6-2 MVFC)					
Sept. 4 Sept. 11	at Oklahoma State Central Arkansas	L 16-23			
Sept. 25	South Dakota*	W 31-23			
Oct. 2 Oct. 9	at Illinois State* at Youngstown State*				
Oct. 9	Indiana State*				
Oct. 23	at North Dakota State*.				
Oct. 30 Nov. 6	North Dakota* at Southern Illinois*				
Nov. 13	Northern Iowa*	W 34-27			
Nov. 20 Nov. 27	at Dixie State UT Martin (NCAA)				

PETRINO VS. ALL FOES
Alabama0-5
Auburn
Arkansas State1-0
Army3-0
Boise State1-0
Boston College
Charlotte 1-0
Charlotte
Clemson0-5
Connecticut2-0
Dixie State1-0
Duke1-0
East Carolina
Eastern Michigan1-0
FIUI-U
Florida0-2 Florida Atlantic1-0
Florida State2-3
Georgia1-2
Georgia State1-0
Georgia Tech0-1
Houston2-2
Illinois State1-0
Indiana State 2-0
Kansas State2-0
Kent State1-0
Kentucky8-2
LSU2-3
Louisiana-Latayette0-1
Louisiana-Lafayette 0-1 Louisiana-Monroe 3-0 Marshall 1-0
Memphis1-1
Miami (Fla.)2-1
Miami (Ohio)0-1
Middle lennessee 1-()
Mississippi2-2
Mississippi State3-2
Missouri State2-0
Mississippi 2-2 Mississippi State 3-2 Missouri State 2-0 Morgan State 1-0 Morgan State 1-0
Murray State2-0
NC State3-1
Navy1-0
New Mexico1-0
North Carolina3-0 North Dakota1-1
North Dakota State0-2
Northern Iowa2-0
Notre Dame1-0
Oklahoma0-1
Ohio State0-1
Oklahoma State0-1
Oregon State1-0
Pittsburgh2-1
Purdue1-0
Rutgers 1-1 Samford 1-0
South Alabama0-1
South Carolina 3-1
South Carolina3-1 South Dakota2-0
South Florida2-2
Southern Illinois2-0
Syracuse
Tennessee1-0
Tennessee Martin0-1
Tennessee Tech 1-1
Texas
Texas State1-0
Texas A&M4-0
TCU1-1
Temple 2-0 Texas-El Paso 2-0
Troy2-1
Tulane2-0
Tulsa1-0
Vanderbilt2-0
Virginia
Virginia3-2 Virginia Tech0-1
Wake Forest4-2
West Virginia1-1
Western Illinois2-0
Western Kentucky1-0
Youngstown State1-1
Overall 132-65



Ryan Beard

Defensive Coordinator 3rd Season



Ryan Beard joined the Missouri State staff in 2020 as the Bears defensive coordinator.

He made an immediate impact on the program, helping orchestrate an MSU defensive unit that racked up a school-record 27 sacks and force 15 turnovers in an abbreviated 2020-21 campaign. Likewise, the Bears held every Missouri Valley opponent under 30 points for the first time since 1989 and claimed a share of the MVFC title for the first time since 1990.

Beard's defense boasted five all-conference players in 2020-21 and helped the Bears earn a bid to the NCAA FCS playoffs for the first time in 30 seasons.

That momentum carried forward in 2021 as Missouri State finished as runners-up in the MVFC and made another NCAA FCS Playoff appearance. Beard's defense eclipsed the club single-season sack record again (30.0) while accounting for 25 takeaways and 15 interceptions. MoState ranked ninth nationally in turnovers gained and 14th in picks.

The 2021 Bears boasted five all-conference players on the defensive side of the ball, including safeties Kyriq McDonald and Titus Wall. Wall went on to immediate success with the Calgary Stampeders of the Canadian Football League, while Bears' defensive lineman Eric Johnson was drafted by the Indianapolis Colts in the fifth round of the 2022 Draft.

He spent the 2019 season at Central Michigan as the special teams and safeties coach for head coach Jim McElwain. He joined the Central Michigan staff in February of 2019 and helped lead the Chippewas to an 8-6 campaign on a defensive secondary that created 13 interceptions.

Beard served as an assistant during the 2017-18 seasons at Louisville, starting as the defensive backs coach and in quality control before moving on to become the Cardinals' linebackers coach and their co-special teams coordinator. Among those who Beard coached at Louisville are Jaire Alexander, who was selected by the Green Bay Packers in the first round of the NFL draft; 2014 Jim Thorpe Award winner Gerod Holliman; and James Sample, a member of the Jacksonville Jaguars.

As the defensive backs coach at Western Kentucky in 2016, Beard helped lead the Hilltoppers to the Conference USA championship and a win in the Boca Raton Bowl.

As a defensive back at Western Kentucky from 2007-11, Beard was a two-time All-Sun Belt Conference selection and was named to the league's All-Freshman squad and its All-Academic team. In 2011, he earned the Western Kentucky Iron Man Award.

Beard holds two degrees from Western Kentucky: a bachelor of science in Business Management, and a master of science in Recreation and Sport Administration.

Beard is married to the former Katie Petrino. The couple have four children with son Beau and daughter Lainey, in addition to twins Jacob and Kailey born in the spring of 2022.

Nick Petrino



Offensive Coordinator 3rd Season

Nick Petrino joined the Bears coaching staff in 2020 as the team's offensive coordinator under his father and head coach, Bobby Petrino.

In his first season at MSU, Petrino's offense yielded three All-Missouri Valley Football Conference selections and one MVFC All-Newcomer Team pick. His offense averaged 310 yards per game in MVFC games in 2020-21 and helped the Bears finish 5-1 in conference play to earn a share of the Missouri Valley title with an NCAA Playoff appearance.

The Bears returned to the FCS Playoffs in 2021, racking up 436.5 yards per game (16th) and 34.2 points per game (12th), both of which ranked in the top 20 among all FCS programs. He also boasted the MVFC Offensive Player of the Year and MVFC Newcomer of the Year in QB Jason Shelley who passed for a school-record 3,347 yards and finished 10th in the Walter Payton Award voting.

Petrino spent the 2019 season as co-offensive coordinator and quarterbacks coach at UT Martin where he mentored the Skyhawks' second OVC Freshman of the Year in quarterback John Bachus III. A finalist for the Jerry Rice Award, given to the nation's top freshman, Bachus ranked nationally in passing yards (2,549), passing yards per completion (13.56), passing touchdowns (18) and total offense (218.1 ypg). He also was tabbed to the OVC All-Newcomer squad while notching four OVC Newcomer of the Week and a pair of OVC Player of the Week honors. The Skyhawks ranked second in the OVC in pass efficiency (144.7).

Before his tenure at UT Martin, Petrino served on the coaching staff at the University of Louisville under his father, Bobby Petrino. During his tenure at Louisville from 2015-18, the Cardinals offense exploded to set several program records behind the dynamic play of Heisman Trophy winner Lamar Jackson. Jackson totaled a school-record eight 100-yard rushing games, while setting a school record with 1,571 yards on the ground and 21 touchdowns. He nearly duplicated his award-winning performance in 2017 by totaling 45 touchdowns and accounting for 5,261 yards of total offense. The third-year coach saw Jackson improve as a passer — completing a career-high 59.1 percent of his passes and throwing for 3,660 yards and 27 scores. Jackson was later drafted 32nd overall in the 2018 NFL Draft by the Baltimore Ravens.

He spent the 2014-15 seasons as a grad assistant at Louisville, where he aided in the development of quarterbacks and wide receivers. He was also a student assistant at Western Kentucky for the 2013 season, where he assisted the quarterbacks coach and the offensive staff.

Petrino began his collegiate coaching career as a student coach at Arkansas in 2010-11, assisting with the development of the QBs as the Razorbacks finished 11-2, including a win in the 2011 Cotton Bowl.

A high school star, Petrino played quarterback at Trinity High School in St. Matthews, Ky. and helped the Shamrocks win back-to-back state titles in 2005 and 2006. He spent a semester at Georgetown (Ky.) College and eventually joined his father at Arkansas as a walk-on.

He graduated from Western Kentucky University in 2014.



AustinAppleby



Asst. Coach, Wide Receivers 3rd Season

Austin Appleby joined the Missouri State football staff in March of 2020 as the team's wide receivers coach.

Appleby's receivers were the class of the Missouri Valley Football Conerence in 2021. Newcomer Ty Scott smashed club records for receptions (66), yards (1,110) and touchdowns (8) to earn first-team all-league honors and Sophomore All-American honors. Fellow MVFC All-Newcomer Team selection Xavier Lane also stood out, racking up 56 receptions for 784 yards while claiming All-MVFC honorable mention distinction. At 14.14 yards per reception, MSU's receivers ranked eighth nationally.

In his first season in Springfield (2020-21), All-MVFC receiver Damoriea Vick, hauled in 45 passes for 596 yards. Bears' receivers also helped convert 38 percent of their third down opportunities and post 184.0 yards per game through the air against conference foes.

Appleby spent the 2019 season as an offensive analyst and quality control coach for coach Jim McElwain at Central Michigan. Prior to his stop in Mount Pleasant, Appleby spent the 2018 campaign as the quarterbacks coach and pass game coordinator at Mount Union (Ohio).

The native of North Canton, Ohio finished his college career at Florida where he became the first graduate transfer in program history to start at quarterback for the Gators. He helped lead coach McElwain's Gators to an SEC Eastern Division title his senior year and went on to earn MVP honors in the 2017 Outback Bowl victory over lowa.

He passed for 1,447 yards and 10 touchdowns in his lone season at Florida and was named to the SEC Academic Honor Roll.

Prior to coming to Gainesville, Appleby played three seasons at Purdue where he played in 16 games from 2013-15, accumulating 19 touchdown passes and 2,777 passing yards for the Boilermakers. He earned his undergraduate degree from Purdue in 2015 with a B.S. in Selling and Sales Management.

Appleby signed a professional contract with the Dallas Cowboys after his time at Florida and also spent time with the Orlando Apollos of the AAFL in 2019. He also spent part of the 2017 season as a volunteer quarterbacks coach at his alma mater.

During his high school career at North Canton Hoover, he was a finalist for the Elite 11 Quarterback Award and passed for more than 2,800 yards and 15 touchdowns in his last two prep seasons.

Kevin Elliott



Asst. Coach, Outside LBs 1st Season

Kevin Elliott joined the Missouri State football staff in 2022 after serving the previous two years at Greensboro (N.C.) College as the defensive coordinator and secondary coach.

Prior to his stint in Greensboro, Elliott enjoyed a two-year stint at Concord University where he served as the assistant head coach and defensive coordinator. During that time, Elliott's defense ranked fifth in the NCAA Division II fumble recovery rankings, while leading the Mountain East Conference. In addition, Elliott coached five All-MEC selections, including an Academic All-American.

Elliott previously served as a defensive graduate assistant at the University of Louisville under current Bears head coach Bobby Petrino. While with the Cardinals, Elliott helped bring an ACC Atlantic Division Championship to Louisville in 2016. In addition, the Cardinals also made appearances in the Citrus Bowl and the TaxSlayer Bowl. He was also on the staff that produced Heisman Trophy Winner Lamar Jackson, while also having three players named All-ACC, two NFL draft picks, and one freshman All-American. During this time, the Cardinals ranked 14th in the nation in total defense, 12th in rushing defense, 10th in third-down defense, 22nd in interceptions, and 24th in takeaways.

Before joining the Cardinals staff, Elliott spent three more seasons at Concord where he coached the secondary for three seasons and adding the title of special teams coordinator in 2015. During that time, Elliott had eight All-Conference selections, five All-Region players, and three All-Americans, while also leading the team to the NCAA Division II National Semi-Finals in 2014 and going 13-1. During that season, the Mountain Lions also won the Mountain East Conference title and the Regional Championship.

As a player at Concord, Elliott was a four-year letter winner and was named to the All-Conference team in 2012, while also serving as a team captain. That season, Elliott also finished second in the West Virginia Intercollegiate Athletic Conference with four interceptions. The year prior, Elliott and the Mountain Lions won the WVIAC title for the first time in 21 seasons, qualifying for the NCAA Division II playoffs for the first time in program history.

Elliott holds a B.S. in Physical Education and Health Pre K-Adult (2013) and a M.A. in Health Promotion (2015), both from Concord University. Elliott and his wife, Nikki, reside in Springfield.

Nelson Fishback



Asst. Coach, Tight Ends 3rd Season

Nelson Fishback joined the Missouri State staff in 2020 and serves as the Bears tight end coach.

During his first season in Springfield in 2020-21, he orchestrated a position group led by veteran Isaac Smith and transfer Ron Tiavaasue who combined for 18 pass receptions on the season, including Smith's game-winning score against Western Illinois in the MVFC opener.

In 2021, Tiavaasue led MSU's tight ends with 14 catches and a pair of TDs, while Smith capped his career with a 12-reception effort, including a clutch performance in the FCS playoffs vs. UT Martin.

Fishback served the 2019 season as wide receivers coach and special teams coordinator at Snow College in Ephraim, Utah. During his time at Snow, he was in charge of all six special team units and was pivotal in game planning, strategy and opponent scouting.

Prior to his season at Snow College, Fishback was the interim quarterbacks coach as well as an offensive and special teams graduate assistant at Louisville for the 2018 season.

Fishback previously served as an interim offensive assistant coach and worked with wide receivers coach at his alma mater Western Kentucky University from 2016-17. He was also a student assistant for the Hilltoppers for the 2016 and 2017 seasons, helping WKU to a CUSA title in 2016 and victories in the Boca Raton Bowl and Cure Bowl. The 2016 Hilltoppers were the nation's top-scoring offense at 45.5 points per game.

As a quarterback at Western Kentucky from 2013-16, Fishback was a member of one of the top-scoring offenses in the country. During the 2015 season, WKU ranked in the top 5 in the Nation in offense. Western Kentucky finished the 2015 season ranked 24th in The AP Top 25, and finished 12-2 with a win in the Miami Beach Bowl over South Florida.

Fishback holds two degrees from Western Kentucky: a B.S. in Sports Management and a Master of Science in Recreation and Sport Administration.



Ronnie Fouch



Asst. Coach, Running Backs 3rd Season

Ronnie Fouch joined the Missouri State staff in 2020 and helped engineer the resurgence of the Bears running game in his inaugural season in Springfield.

Led by MVFC All-Newcomer Team and All-MVFC honorable mention selection Celdon Manning, the Bears running game was vastly improved under Fouch in 2020-21. The unit averaged 111.6 yards per game overall (126.0 yards in league games) and accounted for 12 ground touchdowns. Jeremiah Wilson averaged 4.9 yards per carry to lead the unit, while Manning compiled 269 total yards and 4 TDs as a true freshman.

In 2021, the Bears racked up 153.7 yards per game on the ground with 23 rushing touchdowns. Kevon Latulas (625 yards) and Tobias Little (599) shouldered the load to the tune of 5.4 yards per carry.

Fouch spent the 2019 season as tight ends coach at Florida Tech University in Melbourne, Fla. He was part of a Panther offensive mastery that engineered just under 400 yards per game of total offense.

Fouch served as the quarterbacks coach for the Salt Lake Stallions from 2018-19, mentoring Josh Woodrum to a league-best 65-percent completion percentage in the Alliance of American Football.

From 2015-18, he served as the offensive quality control coach at Louisville, assisting with the special teams and quarterbacks personnel for the Cardinals. He recruited 10 states and helped mentor a number of standout players, including first-round NFL Draft pick Lamar Jackson.

Before joining the Cardinals' staff, Fouch worked as a football recruiting specialist at Georgia State University from 2013-15. He handled recruiting and player personnel after serving as the graduate assistant for the Panthers and his former coach Trent Miles. He coached two NFL wide receivers at GSU and was also instrumental in the club's national recruiting strategy.

Fouch played college football at Washington and then transferred to Indiana State where he was one of the Valley's top quarterbacks during his tenure. He started 22 games in Terre Haute, completing 322-of-544 passes for 4,316 yards and 38 touchdowns. The Sycamores were 6-5 in both of his seasons as the starter, including engineering an overtime victory against MoState in 2010. In 2011, ISU was ranked in the FCS Top 25 most of the year.

He earned an invitation to the Chicago Bear's mini-camp after earning his degree in Criminology from Indiana State in 2012.

Max Halpin



Asst. Coach, Offensive Line 3rd Season

Max Halpin joined the Missouri State football staff in February of 2021 as the squad's offensive line coach.

He made an immediate impact on the Bears front five, helping the offense rack up 310 yards per game in league play and earn a share of the Missouri Valley Football Conference title for the first time in 30 years.

In 2020-21, Halpin boasted All-MVFC second teamer Landon Bebee who excelled as one of the top guards in the league and turned in a 96 percent assignment grade as a sophomore.

In the fall of 2021, Bebee made a return appearance on the All-MVFC list, while the Bears averaged 436.5 yards and 34.2 points per game, both of which ranked in the top 16 among all FCS programs.

Halpin came to Springfield after spending the last three years at Purdue University where he assisted offensive line coach Dale Williams in all aspects of the Boilermakers offensive front.

He played for Bobby Petrino as a freshman at Western Kentucky and also played for Williams and current Purdue head coach Jeff Brohm at WKU where he was a first-team all-conference center for the Hilltoppers in 2016. The 2016 WKU front five were ranked as the No. 4 offensive line in the country, according to Pro Football Focus, and led an offense that ranked No. 1 in points per game (45.5) and No. 5 in yards per game (523.1) among all NCAA FBS schools.

Halpin spent 2012-16 at WKU and advanced from a walk-on to one of the program's most prolific players while helping the Hilltoppers win back-to-back Conference USA championships during his tenure. He was on the Rimington Trophy Watch List, awarded to college football's top center, in both 2015 and 2016, and was a nominee for the Burlsworth Trophy in 2016, given to the the best Division I player who started his career as a walk on.

Originally from Fort Mitchell, Ky., Halpin earned his degree in Business Administration from WKU in 2016 and later completed his masters in Technology Leadership and Innovation from Purdue in 2020.

He was a four-year letterwinner and three-year starter at Covington Catholic High School and earned all-state honorable mention laurels his senior season. He was also selected as the starting center for the Kentucky Best of the Bluegrass All-Star game.

Reggie Johnson



Asst. Coach, Inside LBs 3rd Season

Reggie Johnson joined the Missouri State staff in 2020 as the team's inside linebackers coach.

In his first campaign in Springfield, Johnson helped guide the Bears to a share of the MVFC championship and first NCAA FCS Playoff appearance in 30 years. He mentored All-MVFC linebacker Tylar Wiltz who posted a team-high 80 tackles in 2020-21, including 51 solo stops and 7.0 tackles for loss. Wiltz was back on the All-MVFC team in 2021 and earned third-team All-American honors from Phil Steele after racking up 106 tackles and 14.5 TFLs.

Johnson served three seasons as defensive line coach at Purdue from 2017-19 before arriving at Missouri State. His tenure with the Boilermakers netted five All-Big Ten Conference selections. He joined the Boilermakers after spending the 2016 season at Western Kentucky, where he coached the defensive ends. The Hilltoppers' primary defensive ends had 98 total stops, 22 tackles for loss and 11 sacks.

Prior to Western Kentucky, Johnson spent two seasons (2014-15) as defensive coordinator, line-backers and defensive line coach at Alabama A&M, two seasons as defensive coordinator and linebackers coach at UAB (2012-13) and four seasons as linebackers coach at Arkansas (2008-11).

Johnson also spent time with head coach Bobby Petrino previously, serving four seasons as linebackers coach (2004-07), one season as defensive line coach (2003) and two years as a graduate assistant (1997-98) at Louisville, his alma mater. Johnson had a three-year stint at Alabama A&M, where he served as special teams coordinator and defensive coach (1998-99) and inside linebackers coach (2000) and spent two seasons at UTEP as defensive ends (2001) and linebackers (2002) coach.

He has coached in 10 bowl games, including the 2005 Gator Bowl, 2006 Orange Bowl, 2010 Sugar Bowl and 2011 Cotton Bowl.

At Louisville, he helped mentor consensus All-American and Broncos draft pick Elvis Dumervil in 2003, as well as freshman and future first-round NFL Draft pick Amobi Okoye. Okoye, was the youngest player ever drafted at the age of 19 when he was selected by Houston in 2007.

He was a four-year letterman as a linebacker at Louisville from 1987-90 and played on a team that went 10-1-1 his senior year. He earned a bachelor's degree in Political Science in 1996 and a Master's degree in Education from Louisville in 1998.

Johnson and his wife, Eulice, have two children, Sydney and Jordan.



L.D. Scott



Asst. Coach, Defensive Line 3rd Season

L.D. Scott joined the Missouri State staff in 2020 after building a reputation of one of the country's top recruiters and defensive line specialists.

In 2020-21, Scott engineered a defensive front that helped set a school record for sacks (27), while racking up 65 tackles for loss. He also boasted a pair of all-conference selections in second-team picks Kevin Ellis and Eric Johnson. The tandem combined for 58 total stops, 14.0 tackles for loss and 7.5 sacks on the year.

In 2021, the Bears broke their season sack record again (30), while Johnson was drafted by the Indianapolis Colts in the fifth round. Four of Scott's linemen earned postseason honors with Ellis (first team) and Johnson (second team) earning All-MVFC distinction. Allen Love and Siale Suliafu were also named to the MVFC All-Newcomer Team.

He spent the 2014-18 seasons at Louisville, coaching the defensive line at his alma mater and developing five NFL players in his tenure. His 2014 and 2015 defensive lines both finished in the top 20 nationally against the run.

Scott was influential in the development of All-ACC performer Sheldon Rankins, who ranked in the school's top 10 for career tackles for loss and sacks and was the No. 12 overall pick by the New Orleans Saints. Louisville finished sixth in the country against the run in 2014 and 10th in total defense en route to a 9-4 mark and an appearance in the Belk Bowl.

Scott served one season as Western Kentucky's defensive ends coach for head coach Bobby Petrino in 2013-14. He worked with defensive line coach Don Dunn to craft together a lineup that saw much of its unit depart due to graduation. The new lineup held its final four conference opponents to just 105 vards per game on the ground.

Scott spent 2011 as an intern with Arkansas under Petrino working with the defensive tackles, before moving to a grad assistant role in 2012.

As a player at Louisville, Scott was a four-year letterman, putting together a 41-tackle season in his senior year of 2009. He had at least 20 tackles in each of his final three seasons and played a key role in Louisville's 2006 season, when the Cardinals went 12-1 and won the Orange Bowl.

Scott played the 2010 season in the CFL with Winnipeg before starting his coaching career as the D-line coach at Seneca High in Louisville.

Scott graduated with a degree in Communications from Louisville in 2009. He is married to the former Kelsey Petrino and the couple has four children, Brianna, Braylon, Emmett, and Anissa.

Tramain Thomas



Asst. Coach, Cornerbacks 3rd Season

Tramain Thomas joined Bobby Petrino's staff in November 2020 as the Bears defensive backs coach

During his tenure in Springfield, the Bears have established themselves as one of the best defensive secondaries in the league and secured three All-MVFC performers in All-American Montrae Braswell, Kyrig McDonald and Titus Wall.

In 2020-21, the Bears led the MVFC in defensive third-down percentage (.287) thanks in part to an exemplary secondary full of playmakers. In 2021, MoState racked up 15 interceptions to finish 14th among all FCS programs, while its 25 forced turnovers ranked the Bears No. 9 nationally.

Thomas, who was most-recently the corner-backs coach at Oklahoma Baptist, was a two-time All-Southeastern Conference defensive back at Arkansas under Petrino from 2008-11.

He also worked under Petrino at the University of Louisville where he served as a defensive quality control coach for nickelbacks and cornerbacks during the 2018 season.

He previously served two seasons coaching defensive backs as a graduate assistant at Midwestern State where he was instrumental in leading the Mustangs to a conference title in 2017, while helping the unit finish fifth nationally in red zone defense and first in the conference in scoring defense.

The Winnie, Texas, native began his coaching career as a defensive backs coach at East Chambers High School in his hometown.

A four-year letter winner at Arkansas, Thomas was named a Yahoo! Sports All-American in 2011 after finishing second on the team with 91 tackles and a team-best five interceptions. He was tabbed a second-team All-SEC selection in 2010, an honorable mention All-SEC pick in 2011, and the Most Outstanding Player in the Auto Zone Liberty Bowl. Thomas was a three-time SEC Defensive Player of the Week honoree and was on the Jim Thorpe Award watch list during the 2011 season.

Following his successful collegiate career, Thomas signed as an undrafted free agent with the Tampa Bay Buccaneers in 2012. He later played one season in the Arena Football League with the lowa Barnstormers.

Thomas is currently working on his master's degree in sport administration from Midwestern State University after graduating with his bachelor's degree in Criminology from Arkansas in 2013.

Lynn Mentzer



Dir. of Football Operations 5th Season

Lynn Mentzer joined the Missouri State staff as director of football operations in January 2018

She came to Springfield from Coastal Carolina University where she has served in a similar capacity for the Coastal football program since 2005.

Mentzer was a student office assistant when the Coastal Carolina program began in 2002 and its first season of competition in 2003. She was also a part of the program's transition from FCS to FBS competition in 2016 after a successful run of seven Big South Conference championships, six FCS playoff appearances and 10 weeks ranked No. 1.

She was awarded the game ball for a win in 2011 after taking over the equipment manager responsibilities for the last week of the season.

The native of Kenton, Ohio earned her degree in business management from Coastal Carolina in 2005.



David Consiglio Strength & Conditioning Coach



Andrew Cheney Football Athletic Trainer (MS, ATC)



Josiah Lilly Football Equipment Manager



Alex Murphy Quality Control -Defense



Ryan Bennett Quality Control Offense



Ross Williams Quality Control -Offense / Video



Graduate Asst.
Stregnth/Conditioning



Colin Biegas Graduate Asst AMRS



Brandon MacTrinder Graduate Asst. AMRS





2021 Brings Second Straight NCAA Playoff Run; Shelley Emerges as Valley's Top QB

Despite winning a share of the Missouri Valley regular-season title and making the school's first NCAA Playoff run in 30 years during the spring of 2021, Missouri State entered the (fall) 2021 season unranked and picked a distant sixth in the MVFC preseason poll.

Instead of "repeat," the theme for coach Bobby Petrino's second season became "respect." And boy did the Bears earn it quickly.

On opening night, Missouri State took its show to Stillwater, Okla., to battle the No. 22-ranked Cowboys. The visitors gave the crowd of nearly 51,000 its money's worth, outgaining OSU by a 214-120 margin in the second half to cut into a 20-3 halftime deficit. The Bears made it a 23-16 game with just over three minutes to play and had time to recover an onside kick, turn the ball over on downs, force OSU into a punt and drive into the red zone in the final 30 seconds for a potential



All-MVFC defensive lineman Kevin Ellis racked up 13 tackles for loss, 8.0 sacks and 7 QB hurries for a Bears defensive unit that accumulated 30 sacks on the season with 24 takeaways.

Poll Date	STATS	AFCA
Preseason	*24	RV
9/6/21	23	25
9/13/21	17	19
9/20/21	18	18
9/27/21	16	16
10/4/21	15	16
10/11/21	20	23
10/18/21	17	18
10/25/21	17	20
11/1/21	17	20
11/8/21	16	14
11/15/21	14	14
11/22/21	12	10
Final	14	14

game-tying drive. However, MSU's efforts came up short in a 23-16 loss in Stillwater.

The Bears then reeled off three wins in a row to solidify a 3-1 start to the year. A thrilling 43-34 win over UCA in the home opener saw five touchdowns in the game's final 3 minutes, 17 seconds for the year's first win. Jason Shelley's 26-yard pass to Xavier Lane with 29 seconds to go secured the victory.

MSU followed that with a 31-23 win over South Dakota, shutting out the Coyotes in the second half to erase an early 23-14 deficit, before a dominant 41-20 victory at Illinois State in week four.

A week five setback at Youngstown State only fueled the team's motivation down the stretch as the Bears cruised to a 37-7 homecoming win over Indiana State that featured a 442-yard day by the home side.

In week seven, the Bears led 10-0 six minutes into the game and didn't trail No. 3 North Dakota State until the Bison broke up a 20-20 tie with 4:57 to go. Ultimately, MSU suffered a 27-20 loss, despite a 242-yard passing effort by Shelley.

The Bears then closed out the regular season with four straight wins, including two over ranked foes, catapulting them to an 8-3 regular-season finish and 6-2 ledger in the MVFC which was good enough for sole possession of second place. That push set MoState up for its second NCAA FCS Playoff appearance in as many years, a home game against OVC champ UT Martin.

In a playoff game that featured eight

lead changes, it seemed only fitting that the "Cardiac Bears" -- who had four fourth-quarter comebacks on the season -- had the ball in the game's deciding moments, driving into UT Martin territory for the potential go-ahead score. But with 1:03 to go, on the heels of 25-and 9-yard completions from Shelley to Lane, a tipped pass was intercepted by UT Martin's D'Carrious Stephens at his own 46, killing MSU's drive and crushing its playoff hopes.

UT Martin ran the clock out and escaped Springfield with a 32-31 win, helped by six MSU turnovers and three interceptions.

A total of 12 Missouri State players were honored as All-MVFC Team selections, the squad's most since 2004. The list included six first-team selections with Shelley named MVFC Offensive Player of the Year and Newcomer of the Year.

Shelley also finished 10th in the Walter Payton Award voting for FCS Offensive Player of the Year.

Teammates Grant Burkett (P), Jose Pizano (K), Montrae Braswell (DB/RS), Ty Scott (WR) and Tylar Wiltz (LB) each earned All-America honors from various organizations, setting a program high-water mark.

And despite a first-round playoff setback, MSU was ranked 14th in both the AFCA and Stats Perform final polls, earning the Bears the respect they sought from season's onset.



Quarterback Jason Shelley threw for a school-record 3,347 yards in his first season at Missouri State, earning him MVFC Offensive Player of the Year and Newcomer of the Year honors.



Departing Letterman Summaries

80 ISAIAH ALLRED ■ WR. 6-3, 214, Van, Texas, 2 Letters

Year	G-GS	TC	Yds	Avg	TD	Lng	Rec	Yds	TD
2018	8-0	0	0	0.0	0	0	0	0	0
2019	4-0	0	0	0.0	0	0	0	0	0
20-21	5-0	0	0	0.0	0	0	0	0	0
2021	1-0	0	0	0.0	0	0	0	0	0
Total	18-0	0	0	0.0	0	0	0	0	0

■ HONORS

MSU Athletic Director's Honor Roll: Spring 2020

39 BR	OCK C	ARTE	R∎s	5-11, 19	91, Ozar	k, Mo., 2 Le	etters		
Year	G-GS	UT	AT	TŤ	ŤFL	Sk-Yd	Int-Yd	PD	FF-R
20-21	7-0 11-0	2	3	5	0	0-0 0-0	0-0 0-0	0	0-0 0-0
Total	18-0	6	6	12	0	0-0	0-0	0	0-0

■ HONORS

MVFC Honor Roll: 2020-21; MSU Athletic Director's Honor Roll: Spring 2020, Spring 2021.

75 KENDRICK DAVIS ■ OL, 6-3, 310, West Bend, Wis., 1 Letter

■ HONORS

MVFC Honor Roll: 2021; MSU Athletic Director's Honor Roll: Fall 2021.

77 CLAYTON INGRAM ■ OL, 6-6, 308, Concord, Calif., 1 Letter

Games: 7 (0 starts).

93 ERIC JOHNSON ■ DL, 6-5, 298, Plainfield, III., 5 Letters

Year	G-GS	UT	AT	TT	TFL	Sk-Yd	Int-Yd	PD	FF-R
2017	11-8	6	12	18	3-12	1-5	0-0	0	0-0
2018	11-9	13	12	25	4-25	2.5-17	0-0	0	1-1
2019	11-7	3	15	18	0-0	0-0	0-0	0	0-0
20-21	10-10	15	12	27		1.5-14	0-0	0	0-1
2021	12-12	19	24	43	6.5-30	1.5-14	0-0	2	1-1
Total	55-46	56	75	131	19.5	6.5	0-0	2	2-3

■ HONORS

All-MVFC: 2020-21 (2nd team); 2021 (2nd team); NFLPA Bowl; Reese's Senior Bowl; Drafted by Indianapolis Colts (5th round, 2022).

1 XAVIER LANE ■ WR, 6-4, 210, Montgomery, Ala., 1 Letter

Year	G-GS	TC	Yds	Avg	ŤD	Rec	Yds	TD	Lg
2021	11-11	0	0	0.0	0	56	784	3	45
Total	11-11	0	0	0.0	0	56	784	3	45

■ HONORS

All-MVFC: 2021 (hon, mention): MVFC All-Newcomer Team (2021): MVFC Offensive Player of Week (9/12/21): MVFC Newcomer of Week (9/12/21); Phil Steele All-Conference: 2021 (3rd team); College Sports Madness Offensive Player of Week (9/12/21).

O TOBIAS LITTLE ■ RB. 6-0. 230, Atlanta, Ga., 2 Letters

Year	G-GS	TC	Yds	Avg	TD	Rec	Yds	TD	Lg
20-21 2021	6-3 12-6	64 137	260 599	4.1 4.4	0 10	9 13	75 79	0	25 15
Total	18-9	201	859	4.3	10	22	154	0	25

■ HONORS

MVFC Offensive Player of Week (10/2/21).

48 TYLER LOVELACE ■ LB, 6-2, 224, Lee's Summit, Mo., 5 Letters

Year	G-GS	UT	ΑT	TT	TFL	Sk-Yd	Int-Yd	PD	FF-R
2017	8-2	6	13	19	1.5-7	0-0	0-0	0	0-1
2018 2019	11-3 10-4	25 20	19 23	44 43	2-2 0.5-1	0-0 0-0	1-18 3-67	3	0-1 1-3
20-21 2021	9-6 10-6	27 19	12 16	39 35	3.5-10 3-11	1-1 1.5-9	0-0 0-0	0	1-0 0-0
Total	48-26	97	83	180	10.5	2.5	4-85	<u>'</u>	2-5

■ HONORS

MVFC Defensive Player of Week (9/16/18); MSU Athletic Director's Honor Roll (Spring 2020).

14 MYRON MASON ■ RB, 5-9, 188, Denton, Texas., 4 Letters

Year	G-GS	TC	Yds	Avg	TD	Rec	Yds	TD	Lg	
2017	11-0	58	231	4.0	2	4	25	0	19	
2019	11-1	66	247	3.7	1	9	26	0	9	
20-21	4-0	10	39	3.9	0	0	0	0	0	
2021	8-0	12	60	5.0	0	0	0	0	0	
Total	34-1	146	577	4 0	3	13	51	0	19	

9 MIKEY MILES ■ S, 6-2, 192, Kansas City, Mo., 2 Letters

Year	G-GS	UT	AT	TT	TFL S	Sk-Yd	Int-Yd	PD	FF-R
20-21 2021	10-3 7-0	14 3	14 2		3.5-12 0-0		0-0 0-0	2	0-0 0-0
Total	17-3	17	16	33	3.5	1.0	0-0	2	0-0

3 DIMITRI MOORE ■ LB, 6-3, 232, Cedar Hill, Texas, 1 Letter

Year	G-GS	UT	AT	TT	TFL	Sk-Yd	Int-Yd	PD	FF-R
2021	6-1	6	5	11	0-0	0-0	0-0	0	0-1
Total	6-1	6	5	11	0-0	0-0	0-0	0	0-1

■ HONORS

MVFC Honor Roll: 2021; MSU Athletic Director's Honor Roll: Fall 2021

9 JORDAN MURRAY ■ WR, 6-4, 233, Lee's Summit, Mo., 4 Letters

Year	G-GS	TC	Yds	Avg	TD	Rec	Yds	TD	Lg
2018	11-9	0	0	0.0	0	33	378	4	33
2019	10-1	0	0	0.0	0	24	280	5	26
20-21	9-7	0	0	0.0	0	16	187	0	38
2021	12-8	0	0	0.0	0	26	351	2	43
Total	42-24	0	0	0.0	0	99	1196	11	43

■ HONORS

Phil Steele FCS Freshman All-America: 2018 (1st Team); All-MVFC: 2018 (hon. mention); MVFC All-Newcomer Team (2018); MVFC Commissioner's Academic Excellence Award: 2020-21; MVFC Honor Roll: 2019, 2020-21; MSU Athletic Director's Honor Roll: Fall 2019, Spring 2020, Fall 2020, Spring 2021.

6 CAIRO PAYNE ■ WR, 5-11, 175, O'Fallon, Mo., 2 Letters

Year	G-GS	TC	Yds	Avg	TD	Rec	Yds	TD	Lg
20-21	9-0	3	4	1.3	0	8	77	0	25
2021	12-0	0	0	0.0	0	4	58	1	17
Total	21-0	3	4	1.3	0	12	135	1	25

89 ISAAC SMITH ■ TE, 6-7, 259, Kansas City, Mo., 4 Letters

Year	G-GS	TC	Yds	Avg	TD	Rec	Yds	TD	Lg
2017	4-0	0	0	0.0	0	0	0	0	0
2018	5-0	0	0	0.0	0	Ō	0	Ō	0
2019	5-0	0	0	0.0	0	4	35	0	18
20-21	10-9	0	0	0.0	0	11	85	1	26
2021	12-2	0	0	0.0	0	12	218	1	56
Total	26 11	0	0	0.0	Λ	27	220	2	56

■ HONORS

MVFC Commissioner's Academic Excellence Award: 2020-21, 2021; MVFC Honor Roll: 2018, 2019, 2020-21 2021; MSU Athletic Director's Honor Roll: Fall 2018, Fall 2019, Spring 2020, Fall 2020, Spring 2021, Fall 2021.

50 PAUL SOGIALOFA ■ OL, 6-5, 342, PogoPogo, American Samoa, 2 Letters

Games: 16 (11 starts).



Senior tight end Isaac Smith completed his six-year tenure with the Bears in 2021 by racking up 12 catches for 218 yards and a touchdown. He finished his career with 36 games played, 27 pass receptions and 338 receiving yards.





Senior Eric Johnson appeared in the 2022 Senior Bowl and NFLPA Bowl before being drafted by the Indianapolis Colts in the fifth round of the 2022 NFL Draft. Johnson played in a school-record 55 consecutive games from 2017-21.

2021 MSU STARTERS BY GAME

OFFENSE	LT	LG	00	RG	RT	TE	QB	XWR	ZWR	YWR/TB	TB
at OKST	Bebee	Davis	R. Suliafu	S.Fitzgerald	I.Fitzgerald	Tiavaasue	Shelley	Lane	Vick	Latulas (TB)	Little
UCA	Bebee	Davis	R. Suliafu	S.Fitzgerald	I.Fitzgerald	Scott (WR)	Shelley	Lane	Vick	Murray	Latulas
USD	Bebee	Davis	R. Suliafu	S.Fitzgerald	I.Fitzgerald	Tiavaasue	Shelley	Lane	Scott	Murray	Latulas
at ILST	Bebee	Davis	R. Suliafu	S.Fitzgerald	I.Fitzgerald	Wilkins (FB)	Shelley	Lane	Scott	Vick	Latulas
at YSU	Bebee	Davis	R. Suliafu	S.Fitzgerald	I.Fitzgerald	Tiavaasue	Shelley	Lane	Scott	I.Smith (TE)	Little
INST	Bebee	Davis	R. Suliafu	S.Fitzgerald	I.Fitzgerald	Tiavaasue	Shelley	Lane	Scott	Murray	Latulas
at NDSU	Bebee	Sogialofa	R. Suliafu	S.Fitzgerald	I.Fitzgerald	Tiavaasue	Shelley	Lane	Scott	Murray	Latulas
UND	Bebee	Sogialofa	R. Suliafu	S.Fitzgerald	I.Fitzgerald	Tiavaasue	Shelley	Lane	Scott	Murray	Little
at SIU	Bebee	Sogialofa	R. Suliafu	S.Fitzgerald	I.Fitzgerald	Tiavaasue	Shelley	Lane	Scott	I.Smith (TE)	Little
UNI	Bebee	Sogialofa	R. Suliafu	S.Fitzgerald	I.Fitzgerald	Mitchell (WR)	Shelley	Lane	Scott	Murray	Little
at DIXIE	Bebee	Sogialofa	R. Suliafu	S.Fitzgerald	I.Fitzgerald	Mitchell (WR)	Shelley	Owens	Scott	Murray	Little
UT MARTIN	Bebee	Sogialofa	R. Suliafu	S.Fitzgerald	I.Fitzgerald	Mitchell (WR)	Shelley	Lane	Scott	Murray	Latulas
						. ,					
DEFENSE	DE	DT	DT	DE	ILB	ILB	OLB/NB	СВ	S	S	СВ
DEFENSE at OKST	DE Ellis	DT E.Johnson						CB Braswell	S McDonald		CB Joe
			DT	DE	ILB	ILB	anders (NB)		-	S	
at OKST	Ellis	E.Johnson	DT Ahumibe	DE Payne	ILB Wiltz	ILB Manuleleua S	anders (NB)	Braswell	McDonald	S Wall	Joe Joe
at OKST UCA	Ellis Ellis	E.Johnson E.Johnson	DT Ahumibe Ahumibe	DE Payne Payne	ILB Wiltz Wiltz	ILB Manuleleua S Manuleleua S	anders (NB) anders (NB)	Braswell Braswell	McDonald McDonald	S Wall Wall	Joe
at OKST UCA USD	Ellis Ellis Ellis	E.Johnson E.Johnson E.Johnson	DT Ahumibe Ahumibe Ahumibe	DE Payne Payne Payne	ILB Wiltz Wiltz Wiltz	ILB Manuleleua S Manuleleua S Moore	anders (NB) anders (NB) Lovelace	Braswell Braswell	McDonald McDonald McDonald	S Wall Wall Wall	Joe Joe Sanders
at OKST UCA USD at ILST	Ellis Ellis Ellis Ellis	E.Johnson E.Johnson E.Johnson	Ahumibe Ahumibe Ahumibe Ahumibe	Payne Payne Payne Payne Payne Payne	ILB Wiltz Wiltz Wiltz Wiltz Wiltz	ILB Manuleleua S Manuleleua S Moore Manuleleua	anders (NB) anders (NB) Lovelace Lovelace	Braswell Braswell Braswell	McDonald McDonald McDonald McDonald	S Wall Wall Wall	Joe Joe Sanders Joe
at OKST UCA USD at ILST at YSU	Ellis Ellis Ellis Ellis Ellis	E.Johnson E.Johnson E.Johnson E.Johnson E.Johnson	Ahumibe Ahumibe Ahumibe Ahumibe Ahumibe	Payne Payne Payne Payne Payne Payne Payne	ILB Wiltz Wiltz Wiltz Wiltz Wiltz Wiltz	ILB Manuleleua S Manuleleua S Moore Manuleleua Manuleleua	anders (NB) anders (NB) Lovelace Lovelace Lovelace	Braswell Braswell Braswell Braswell	McDonald McDonald McDonald McDonald McDonald	S Wall Wall Wall Wall	Joe Joe Sanders Joe Joe
at OKST UCA USD at ILST at YSU INST	Ellis Ellis Ellis Ellis Ellis Ellis	E.Johnson E.Johnson E.Johnson E.Johnson E.Johnson	Ahumibe Ahumibe Ahumibe Ahumibe Ahumibe Ahumibe Ahumibe	Payne Payne Payne Payne Payne Payne Payne Payne Payne	ILB Wiltz Wiltz Wiltz Wiltz Wiltz Wiltz Wiltz Wiltz Wiltz	ILB Manuleleua S Manuleleua S Moore Manuleleua Manuleleua Manuleleua Manuleleua	anders (NB) anders (NB) Lovelace Lovelace Lovelace Lovelace Lovelace	Braswell Braswell Braswell Braswell Braswell	McDonald McDonald McDonald McDonald McDonald McDonald McDonald	S Wall Wall Wall Wall Wall Wall Wall	Joe Joe Sanders Joe Joe Sanders
at OKST UCA USD at ILST at YSU INST at NDSU	Ellis Ellis Ellis Ellis Ellis Ellis Ellis Ellis	E.Johnson E.Johnson E.Johnson E.Johnson E.Johnson E.Johnson	Ahumibe Ahumibe Ahumibe Ahumibe Ahumibe Ahumibe Ahumibe Ahumibe	Payne	ILB Wiltz	Manuleleua S Manuleleua S Moore Manuleleua Manuleleua Manuleleua Manuleleua	anders (NB) anders (NB) Lovelace Lovelace Lovelace Lovelace Lovelace Stewart (NB)	Braswell Braswell Braswell Braswell Braswell Braswell Braswell	McDonald McDonald McDonald McDonald McDonald McDonald McDonald	S Wall Wall Wall Wall Wall Wall Wall Wal	Joe Joe Sanders Joe Joe Sanders J. Smith
at OKST UCA USD at ILST at YSU INST at NDSU UND	Ellis Ellis Ellis Ellis Ellis Ellis Ellis Ellis Ellis	E.Johnson E.Johnson E.Johnson E.Johnson E.Johnson E.Johnson E.Johnson	Ahumibe Ahumibe Ahumibe Ahumibe Ahumibe Ahumibe Ahumibe Ahumibe J.Williams	Payne Payne Payne Payne Payne Payne Payne Payne Payne Love Love	ILB Wiltz	ILB Manuleleua S Manuleleua S Moore Manuleleua Manuleleua Manuleleua Manuleleua Manuleleua Manuleleua Manuleleua	anders (NB) Lovelace Lovelace Lovelace Lovelace Lovelace Lovelace Stewart (NB) anders (NB)	Braswell Braswell Braswell Braswell Braswell Braswell Braswell Braswell	McDonald McDonald McDonald McDonald McDonald McDonald McDonald McDonald	S Wall Wall Wall Wall Wall Wall Wall Wal	Joe Joe Sanders Joe Joe Sanders J. Smith Joe
at OKST UCA USD at ILST at YSU INST at NDSU UND at SIU	Ellis	E.Johnson E.Johnson E.Johnson E.Johnson E.Johnson E.Johnson E.Johnson E.Johnson E.Johnson	Ahumibe Ahumibe Ahumibe Ahumibe Ahumibe Ahumibe Ahumibe J.Williams J.Williams	Payne Payne Payne Payne Payne Payne Payne Payne Payne Love Love	ILB Wiltz	ILB Manuleleua S Manuleleua S Moore Manuleleua Manuleleua Manuleleua Manuleleua Manuleleua Manuleleua Manuleleua Manuleleua Manuleleua	anders (NB) Lovelace Lovelace Lovelace Lovelace Lovelace Lovelace Lovelace Stewart (NB) Stewart (NB)	Braswell Braswell Braswell Braswell Braswell Braswell Braswell Braswell Braswell	McDonald McDonald McDonald McDonald McDonald McDonald McDonald McDonald McDonald	S Wall Wall Wall Wall Wall Wall Wall Wal	Joe Joe Sanders Joe Joe Sanders J. Smith Joe Joe

76 JAKE SWOPE ■ OL, 6-7, 284, West Plains, Mo., 2 Letters

Games: 12 (0 starts).

■ HONORS

MVFC Honor Roll: 2019; MSU Athletic Director's Honor Roll: Fall 2019, Spring 2020.

2 RON TIAVAASUE ■ TE, 6-3, 270, Aukland, New Zealand., 2 Letters

Year	G-GS	TC	Yds	Avg	TD	Rec	Yds	TD	Lg
20-21 2021	7-1 12-1	0	0	0.0	0	7 14	74 173	0	30 41
Total	19-2	0	0	0.0	0	21	247	2	41

■ HONORS

MVFC Honor Roll: 2020-21; MSU Athletic Director's Honor Roll: Spring 2021.

10 JAKE VAN DYNE ■ QB, 6-3, 192, Kansas City, Mo., 1 Letter

Year	G-GS	Cm	Att	Yds	TD	Int	TC	Yds.	TD
20-21 2021	4-0 4-0	10 4	24 9	109 53	0	2 2	10 4	15 -1	0
Total	8-0	14	33	162	0	4	14	14	0

7 TITUS WALL ■ S, 6-0, 202, Plano, Texas, 5 Letters

Year	G-GS	UT	AT	TT	TFL	Sk-Yd	Int-Yd	PD	FF-R
2017	11-2	16	11	27	0.0	0-0	0-0	1	0-0
2018 2019	11-0 11-11	24 39	26 19	50 58	1.5-13 0-0	0-0 0-0	0-0 0-0	1 0	0-0 0-1
20-21	9-8	37	16	53	1-10	0-0	Õ-Õ	2	0-1
2021	12-12	41	33	/4	3.5-15	1-7	1-1	5	0-0
Total	54-33	157	105	262	6.0	1.0	1-1	9	0-2

■ HONORS

Three-time captain (2019, 2020-21, 2021); All-MVFC: 2021 (hon. mention); MVFC Honor Roll: 2017; MSU Athletic Director's Honor Roll: Fall 2017, Fall 2019, Spring 2020.

10 TYLAR WILTZ ■ LB, 6-1, 219, Breaux Bridge, La., 3 Letters

Year	G-GS	UT	ΑT	TT	TFL	Sk-Yd	Int-Yd	PD	FF-R
2019	11-2	12	14	26	1-5	0-0	0-0	0	0-0
20-21	10-10	51	29	80	7-25	1-3	0-0	1	0-1
2021	12-12	51	55	106	14.5-43	3.5-22	3-87	4	4-2
Total	33-24	114	98	212	22.5	4.5	3-87	8	4-3

■ HONORS

All-MVFC: 2020-21 (2nd team); MVFC Defensive Player of Week (9/12/20, 4/10/21).



Three-time team captain Titus Wall completed his collegiate career with 262 total tackles in 54 games at Missouri State. Wall also earned All-Missouri Valley Football Conference honorable mention distinction in 2021 to cap his final campaign.

Total.....

TEAM

Grant Burkett

Opponents.....

51 2358

52 2358

66 2799 46.2

0.0

45.3

42.4

0

1

62

0

62

66

> 13 15

0 0

13 17 15 25



25.0 1.0 **14.4**

13.7

25

216

151

15

11

0

0

1

25

46

95

RUSHING	G	тс	Gain	Lost	Net	Avg.	TD	Lg.	YPG	KICKOFF RETURNS		No		Yds.	Avg.	TD
von Latulas	11	90	648	23	625	6.9	3	87	56.8	Montrae Braswell		20		589	29.5	1
bias Little	12	137	625	26	599	4.4	10	28	49.9	Cairo Payne		4		69	17.2	0
ason Shelley	12	155	755	313	442	2.9	10	54	36.8	Siale Suliafu		3		19	6.3	0
Ayron Mason	8	12	64	4	60	5.0	0	15	7.5	Trae Thompson		1		13	13.0	Ö
Tywuan Lee	3	11	52	1	51	4.6	Õ	12	17.0	Steven Ward		1		57	57.0	1
D'Vontae Key	9	2	33	0	33	16.5	0	17	3.7			1		15	15.0	0
Naveon Mitchell	11	5	33	3	30	6.0	0	21	2.7	D'Vontae Key		1				-
	10	4		0			0	7	1.0	Von Young		1		4	4.0	0
Frae Thompson			10	-	10	2.5				TEAM		2		0	0.0	0
Celdon Manning	1	4	7	0	7	1.8	0	4	7.0	Total		33		766	23.2	2
Tyrone Scott	12	1	5	0	5	5.0	0	5	0.4	Opponents		31		730	23.5	1
Siale Suliafu	11	1	0	0	0	0.0	0	0	0.0							
Jeremiah Johnsn	1	2	2	2	0	0.0	0	2	0.0	PUNT RETURNS		No).	Yds.	Avg.	TD
Jake VanDyne	4	4	14	15	-1	-0.2	0	8	-0.2	Hunter Wood		10)	29	2.9	0
ГЕАМ		7	0	29	-29	-4.1	0	0	-2.4	Naveon Mitchell			7	37	5.3	Õ
Гotal	12	435	2248	416	1832	4.2	23	87	152.7	Kyrig McDonald			2	0	0.0	0
Opponents	12	407	1811	284	1527	3.8	17		127.2	, , ,				-		
эрропополи		401		204	1027	0.0		,,	127.2	Cairo Payne				-3	-3.0	0
PASSING	G	Effic	. Cmp	-Att-Int	. Pct.	Yds.	. TD	Lg.	YPG	Total		20		63	3.2	0
Jason Shelley	12	142.69	9 235	-400-9	58.7	3347	22	69	278.9	Opponents		2	2	106	4.8	0
lake VanDyne	4	49.4	7	4-9-2	44.4	53	0	16	13.2	TOTAL OFFENSE		G I	Plays	Rush	Pass	Total
Jaden Johnson	2	91.60	0	1-1-0	100.0	-1	0	0	-0.5	Jason Shelley		12	555	442	3347	3789
ГЕАМ		0.0	0	0-2-0	0.0	0	0	0	0.0	Kevon Latulas		11	90	625	0	625
Total	12	139.8	3 240-4		58.3	3399	22	69	283.2	Tobias Little		12	137	599	0	599
Opponents	12		1 217-3		54.4	2925		75	243.8							
		0.0			U 1.7	_5_5		. •	0.0	Myron Mason		8	12	60	0	60
RECEIVING		G	No.	Yds.	Av	g. T	D	Lg.	YPG	Jake VanDyne		4	13	-1	53	52
										Tywuan Lee		3	11	51	0	51
Tyrone Scott		12	66	1110	16.8			60	92.5	D'Vontae Key		9	2	33	0	33
Xavier Lane		11	56	784	14.0			45	71.3	Naveon Mitchell		11	5	30	0	30
Jordan Murray		12	26	351	13.5			43	29.2	Trae Thompson		10	4	10	Ö	10
Naveon Mitchell		11	15	208	13.9			55	18.9	Celdon Manning		1	4	7	0	7
Ron Tiavaasue		12	14	173	12.4	1 2	2	41	14.4	Tyrone Scott		12	1	5	0	5
Kevon Latulas		11	13	174	13.4	1 3	3	69	15.8	,		2	1	0	-1	-1
Tobias Little		12	13	79	6.1	1 ()	15	6.6	Jaden Johnson						
saac Smith		12	12	218	18.2	2	1	56	18.2	Total		12	847	1832	3399	5231
Damoriea Vick		4	5	86	17.2	2 ()	25	21.5	Opponents	•	12	806	1527	2925	4452
Terique Owens		7	5	66	13.2			25	9.4	ALL-PURPOSE G	2	Rush	Re	c PR	KOR	IR Tot
Cairo Payne		12	4	58	14.5			17	4.8				1/6	C FIX	NON	110
D'Vontae Key		9	4	48	12.0			17	5.3	Tyrone Scott 12	2	5		1110	0	0 0 1115
Sary Clinton		11	2	31	15.5			21	2.8	Kevon Latulas 11	1	625		174	0	0 0 799
		12	1	7	7.0			7	0.6	Xavier Lane 11	1	0		784	0	0 0 784
Hunter Wood			1							Tobias Little 12	2	599		79	0	0 0 678
Celdon Manning		1	1	5	5.0			5	5.0	Montrae Braswell 12		0		0	0 58	
Tywuan Lee		3	1	4	4.0			4	1.3	Jason Shelley 12		442		-7		0 0 435
Carson Buddemey	er	11	1	4	4.0			4	0.4	Jordan Murray 12		0		351		0 0 351
Jason Shelley		12	1	-7	-7.0) ()	0	-0.6	Naveon Mitchell 11		30		208	-	0 0 331
			[PA		-				Isaac Smith 12		0		218		0 0 218
SCORING	TD	FG	Kick	Rush	Rec	Pass	DXI	P Sfty	Pts	Ron Tiavaasue 12		0		173		0 0 173
Jose Pizano	0	21-24	46-47	0-0	0	0-0	0	0	109	Cairo Payne 12		0		58	-3 6	
Tobias Little	10	0-0	0-0	0-0	Ö	0-0	Ö	Ö	60	D'Vontae Key 9		33		48	0 1	
Jason Shelley	10	0-0	0-0	0-0	0	1-1	0	0	60	Tylar Wiltz 12	2	0		0	-	0 87 87
Tyrone Scott	8	0-0	0-0	0-0	0	0-0	0	0	48	Damoriea Vick 4		0		86	0	0 0 86
Kevon Latulas	6	0-0	0-0	0-0	0	0-0	0	0	36	Terique Owens 7	,	0		66	0	0 0 66
								-		Myron Mason 8	}	60		0	0	0 0 60
Kavier Lane	3	0-0	0-0	0-0	1	0-0	0	0	20	Steven Ward 9		0		0	0 5	
lordan Murray	2	0-0	0-0	0-0	0	0-0	0	0	12	Tywuan Lee 3		51		4		0 0 55
Montrae Braswell	2	0-0	0-0	0-0	0	0-0	0	0	12	Lemondre Joe 11		0		0		0 45 45
Naveon Mitchell	2	0-0	0-0	0-0	0	0-0	0	0	12	Hunter Wood 12		0		7		0 0 36
Ron Tiavaasue	2	0-0	0-0	0-0	0	0-0	0	0	12	Gary Clinton 11		0		31		0 0 30
_emondre Joe	1	0-0	0-0	0-0	0	0-0	0	0	6	PJ Hall 9		0		0		0 25 25
Γylar Wiltz	1	0-0	0-0	0-0	0	0-0	0	0	6			-				
saac Smith	1	0-0	0-0	0-0	0	0-0	0	0	6	Trae Thompson 10		10		0	0 1	
Steven Ward	1	0-0	0-0	0-0	0	0-0	0	0	6	Siale Suliafu 11		0		0	0 1	
Cairo Payne	1	0-0	0-0	0-0	Ö	0-0	Ö	Ö	6	Celdon Manning 1		7		5		0 0 12
Total			46-47	0-0	1	1-1	Ŏ	Ŏ	411	Ferrin Manuleleua 12		0		0	-	0 12 12
										Von Young 11	1	0		0	0 -	4 0 4
Opponents	40	13-17	31-35	1-1	1	1-4	0	0	314	Carson Buddemeyer 11	1	0		4	0	0 0 4
Field Goal sequenc	e (mac	e field a	oals are	e underli	ned):					Titus Wall 12		Ö		0		0 1 1
Pizano (51- <u>30-48</u> - <u>33</u> -3	<u>39-35-3</u>	<u>3-42</u> -46-3	9- <u>36</u> - <u>32</u> -	·38-33-35·	- <u>47-25-2</u>				21/24 (.875)	Jake VanDyne 4	ļ.	-1		Ö		0 0 -1
Opp.: (<u>35</u> -50- <u>27</u> - <u>45</u> -2	<u> 28-46-4</u>	<u>1-50</u> -41- <u>5</u>	5-27-47	- <u>45</u> -47-44	1- <u>33</u> - <u>26</u> .	Total 13	/17 (.7	65)		Total		1832		3399	63 76	
KICKOFFS	No	Yo	ls A	vg T	в о	В	Ret.	Net	YLn	Opponents 12	2	1527			106 73	0 151 5439
lose Pizano	77	449	96 5	58.4	35	1				INTERCEPTIONS		No).	Yds.	Avg.	TD
Spencer Grosz	3	16	3 5	54.3	1	0				Montrae Braswell		4		46	11.5	1
Fotal	80	465			36		730	37.9	27	Tylar Wiltz		3		87	29.0	i
		357			25		766	35.8	29	Lemondre Joe		3		45	15.0	1
	61			4				JJ.0		LOHIOHUIC JUC		J		70	13.0	1
Opponents	61	331								Kyria McDonald		2		Λ	0.0	0
	61 No		Avg	_		FC	120	50+	Blk	Kyriq McDonald		2		0	0.0	0
pponents		Yds	_	Long		FC	120	50+	Blk 0	Kyriq McDonald Ferrin Manuleleua P.I Hall		1		0 12 25	0.0 12.0 25.0	0 0 0

PJ Hall

Titus Wall

Total.....

Opponents.....

16

0

16

13

0

1



Date 0	Opponent					Att	endanc	е	Result		
Sept. 4	at (22) Ok	ιla	homa	State	N (ESPI	N+) 5	0,807		L 16-23		
Sept.11 ((16) Cent	ral	Arkar	nsas N	(ESPN+	·) 1	1,247		W 43	-34	
Sept. 25	South Da	ko	ta n (E	SPN3)		1	2,738		W 31	-23	
Oct. 2	at Illinois	Sta	ate* (E	SPN+)		1	3,415		W 41	-20	
Oct. 9	at Youngs	to	wn St	ate* (E	SPN+)	1	2,444		L 33-	41	
Oct. 16	ndiana S	tat	e* (ES	PN+) H 0	:	1	4,336		W 37	-7	
	at (3) Nor					N+) 1	5,559		L 20-	27	
	North Dal						8,372		W 32		
	at (7) Sou				(ESPN3)		7,176		W 38		
	(20) North						9,173		W 34		
	at Dixie S				14.)		2,794		W 55		
	13) UT N		<u> </u>				5,072		L 31-		
*Missouri Valley F	,		,	,	niaht aan			and TV			ses
DEFENSE		G	UT	AT	TT	TFL-Yd					
Tylar Wiltz Titus Wall		2	51 41	55 33	106 74	14.5-43 3.5-15	3.5 - 22 1.0 - 7	1 4	2	2-0	4
Ferrin Manule		2	33	37	70	4.5-20	2.0-11	2	3	1-0	•
Kyriq McDona		2	45	19	64	9.5-27	2.0 11	8			1
Kevin Ellis		2	22	37	59	13.0-57	8.0-44		7		3
Montrae Bras	well 1	2	33	11	44	2.5-5	1.0-2	13			
Eric Johnson		2	19	24	43	6.5-30	1.5-14	2	5	1-0	1
Tyler Lovelace		0	19	16	35	3.0-11	1.5-9	1			
Lemondre Joe		1 1	30	3	33 24	1.0-4	2020	5	3		٠
Jalen Williams Ikenna Ahumi		8	9 6	15 17	23	3.0-20 1.5-2	3.0 - 20 0.5 - 0		3 1		•
Zack Sanders		1	15	8	23	2.5-10	1.0-5	4	1		
Anthony Payr		0	4	15	19	2.0-7	0.5-4		2		
Devin Goree	1	2	9	8	17	5.5-24	4.0-19		4		1
Von Young		1	5	9	14	1.0-2					1
Allen Love		2	4	9	13		-	1	1		
Moore, Dimitri		6 8	6 8	5 1	11 9	1.0-1	-	. 2	1	1-0	1
Jaylen Stewar		9	3	5	8	1.0-1	•		'		'
Siale Suliafu		1	5	3	8	2.0-7	1.0-4				
Dwight Jacob	S	8	6	1	7			1			
Brock Carter	1	0	4	3	7						
Steven Ward		9	5	1	6						2
Armon Wallac		0	2	4	6	1.5-6	0.5-4		1		
Ja'Veo Toliver Mikey Miles		1 7	4	2	6 5	1.0-1	1.0-1	•	2		•
Javian Smith		4	3	1	4	•	•	2	•		٠
Naveon Mitch		1	2	1	3			-			į.
Tyrone Scott	1	2	2	1	3						
Nick Hessefor		1	2	1	3			1		2-0	
Trae Thompso			1	1	2		-			1-0	
Donovan Clar		4	1	1	2	•	•	•			
Lucas Eatmar Jeremiah Joh		6 7	2 1	1	2	•	•	•	•		٠
Kaunor Ashle		9	2	'	2	•	•	1	•		•
Hunter Wood		2	1		1						į.
Kevon Latulas	s 1	1	1		1						
Ron Tiavaasu				1	1						
Cairo Payne		2	:	1	1						
Paul Soglialof		0	1		1	•				•	
Arian Bhat Jason Shelley		2	1	1	1						•
Xavier Lane		2 1	1	ı	1	•	•		•		•
Tobias Little	1		1	1	1		•	•	•	•	•
Caleb Dietlin		1	1		1						
Isaac Smith	1	2	1		1						
Myron Mason		8								1-0	
Total	1	2	414	354	768	79-292	30-166	48	34	9-0	14

Blocked Kicks -- MSU (6) Eric Johnson 3; Ikenna Ahumibe 1, Montrae Braswell 1; Von Young 1; Opponents 2. Safeties -- MSU (0); Opponents 0.

Opponents.....

12 512 268 780 88.0-390 47-294 43 27 14-10 13

TEAM STATISTICS				MSU	Орр.
SCORING				411	314
Points Per Game Points Off Turnovers				34.2 75	26.2 84
TOUCHDOWNS SCORED				50	40
FIELD GOALS-ATTEMPTS				21-24	13-17
PAT-ATTEMPTS				46-47	31-35
PAT Percentage				98%	89%
Two-Point Conversions Safeties Scored				1-1 0	2-5 0
Defensive PATs				0	0
FIRST DOWNS				271	222
Rushing				109	70
Passing				137	125
Penalty				25	27
RUSHING YARDAGE				1832	1527
Yards gained rushing				2248	1811
Yards lost rushing				416 435	284 407
Rushing Attempts Average Per Rush				4.2	3.8
Average Per Game				152.7	127.2
TDs Rushing				23	17
PASSING YARDAGE				3399	2925
Comp-Att-Int				240-412-11	217-399-15
Average Per Pass				8.2	7.3
Average Per Catch Average Per Game				14.2 283.2	13.5 243.8
TDs Passing				203.2	243.0
TOTAL OFFENSE				5231	4452
Total Plays				847	806
Average Per Play				6.2	5.5
Average Per Game				435.9	371.0
KICK RETURNS: #-Yards KICK RETURN AVERAGE				33-766 23.2	31-730 23.5
PUNT RETURNS: #-Yards				20-63	22-106
PUNT RETURN AVERAGE				3.2	4.8
INT RETURNS: #-Yards INT RETURN AVERAGE				15-216 14.4	11-151 13.7
FUMBLES-LOST				23-14	21-9
PENALTIES-Yards Average Per Game				71-689 57.4	73-689 57.4
PUNTS-Yards				52-2358	66-2799
Average Per Punt				45.3	42.4
Net punt average				42.9	40.2
KICKOFFS-Yards				80-4659	61-3573
Average Per Kick				58.2	58.6
Net kick average				37.9	35.8
TIME OF POSSESSION/Game	9			31:20	28:40
3RD-DOWN Conversions 3rd-Down Pct				75/170 44%	58/168 35%
4TH-DOWN Conversions				5/14	11/25
4th-Down Pct SACKS BY-Yards				36%	44%
MISC YARDS				30-166	47-294
					<u></u>
ON-SIDE KICKS				0-0	0-3
RED-ZONE SUMMARY				44-49	33-39
Red-Zone Scoring Percentage Red-Zone Touchdowns	е			89.8% 30 - 49	84.6% 27-39
Red-Zone Touchdown Percer	itage			61.2%	69.2%
Red-Zone Field Goals-Attemp				14-14	6-7
Red-Zone Turnovers-Downs-	End Half			1-2-2	2-3-0
ATTENDANCE (total 158,061) Games Avg. Attendance Per 0	Game			60,938 6/10,156	102,195 6/17,032
SCORE BY QUARTERS		2nd	J=4		OT Total
Missouri State	1st 67	2na 105	3rd 101	4th (411
Opponents	55	97	41	121	314

First Downs

Penalty Yards

Interceptions By

Punts inside 20

Long Punt Return

Turnovers

Punting Avg

Long Punt

Punts

Penalties

30

8

76

6

3

6

53.5

62

3

15



at Youngstown St. (Oct. 9)

at Southern III. (Nov. 6)

vs Central Ark. (Sept. 11)

vs North Dakota (Oct. 30)

vs UT Martin (Nov. 27)

vs UT Martin (Nov. 27)

at Southern III. (Nov. 6)

at Southern III. (Nov. 6)

vs South Dakota (Sept. 25)

vs Indiana State (Oct. 16)

at North Dakota St. (Oct. 23)

at North Dakota St. (Oct. 23)

done 6 times, last vs UNI (Nov. 13)

MSU Individual			Opponent Indi		
Rushes	22	Jason Shelley at Southern III. (Nov. 6)	Rushes	22	Luke Hensley, at Youngstown St. (Oct. 9)
Yards Rushing	162	Kevon Latulas at Dixie State (Nov. 20)			Orew Kannely-Robles, at Dixie State (Nov. 20)
TD Rushes	3	Tobias Little at Illinois State (Oct. 2)	Yards Rushing	195	Luke Hensley, at Youngstown St. (Oct. 9)
Long Rush	87	Kevon Latulas at Southern III. (Nov. 6)	TD Rushes	3	Otis Weah, vs North Dakota (Oct. 30)
Pass attempts	48	Jason Shelley at Youngstown St. (Oct. 9)	Long Rush	73	Luke Hensley, at Youngstown St. (Oct. 9)
Pass completions	29	Jason Shelley vs North Dakota (Oct. 30)	Pass attempts	49	Kobe Tracy, at Dixie State (Nov. 20)
Yards Passing	372	Jason Shelley at Youngstown St. (Oct. 9)	Pass completions	25	Breylin Smith, vs Central Ark. (Sept. 11)
TD Passes	4	Jason Shelley at Youngstown St. (Oct. 9)	Yards Passing	332	Breylin Smith, vs Central Ark. (Sept. 11)
Long Pass	69	Jason Shelley at Illinois State (Oct. 2)	TD Passes	3	Jackson Waring, at Illinois State (Oct. 2)
Receptions	10	Xavier Lane at Youngstown St. (Oct. 9)			Nic Baker, at Southern III. (Nov. 6)
		Tyrone Scott vs North Dakota (Oct. 30)	Long Pass	75	Jackson Waring, at Illinois State (Oct. 2)
Yards Receiving	174	Tyrone Scott at Dixie State (Nov. 20)	Receptions	10	Luj Winningham, vs Central Ark. (Sept. 11)
TD Receptions	2	Tyrone Scott at Youngstown St. (Oct. 9)			Dante Hendrix, vs Indiana State (Oct. 16)
		Tyrone Scott vs Indiana State (Oct. 16)	Yards Receiving	178	Donnel Williams, vs UT Martin (Nov. 27)
Long Reception	69	Kevon Latulas at Illinois State (Oct. 2)	TD Receptions	2	Deion McShane, vs UNI (Nov. 13)
Field Goals	3	Jose Pizano at Oklahoma St. (Sept. 4)	Long Reception	75	Jabari Khepera, at Illinois State (Oct. 2)
		Jose Pizano vs Central Ark. (Sept. 11)	Field Goals	2	Nick DeSalvo, at Youngstown St. (Oct. 9)
		Jose Pizano vs Indiana State (Oct. 16)			Luke Weerts, at North Dakota St. (Oct. 23)
Long Field Goal	51	Jose Pizano at Southern III. (Nov. 6)			Nico Gualdoni, at Southern III. (Nov. 6)
Punts	6	Grant Burkett at Oklahoma St. (Sept. 4)			Matthew Cook, vs UNI (Nov. 13)
		Grant Burkett vs South Dakota (Sept. 25)			Tyler Larco, vs UT Martin (Nov. 27)
		Grant Burkett vs UT Martin (Nov. 27)	Long Field Goal	55	Nico Gualdoni, at Southern III. (Nov. 6)
Punting Avg	53.5	Grant Burkett vs Central Ark. (Sept. 11)	Punts	9	Tyler Larco, vs UT Martin (Nov. 27)
Long Punt	62	Grant Burkett vs Central Ark. (Sept. 11)	Punting Avg	50.9	Jack Colquhoun, at Southern III. (Nov. 6)
Punts inside 20	3	Grant Burkett at Oklahoma St. (Sept. 04)	Long Punt	66	Jack Colquhoun, at Southern III. (Nov. 6)
		Grant Burkett at Illinois State (Oct. 2)	Punts inside 20	4	Brady Schutt, vs South Dakota (Sept. 25)
Long Punt Return	15	Naveon Mitchell vs UT Martin (Nov. 27)	Long Punt Return	13	JJ Henderson, vs Indiana State (Oct. 16)
Long Kickoff Return	96	Montrae Braswell vs Central Ark. (Sept. 11)	Long Kickoff Return	99	Wesley Eliodor, vs South Dakota (Sept. 25)
Tackles	16	Tylar Wiltz at Youngstown St. (Oct. 9)	Tackles	16	Cale Cabbiness, at Oklahoma St. (Sept. 4)
Sacks	3.0	Kevin Ellis vs South Dakota (Sept. 25)	Sacks	3.0	Jessup, Logan, vs Central Ark. (Sept. 11)
Tackles For Loss	3.5	Kyriq McDonald vs UT Martin (Nov. 27)	Tackles For Loss	4.0	Jessup, Logan, vs Central Ark. (Sept. 11)
Interceptions	1	done 15 times	Interceptions	1	done 11 times
MSU Team Gan	ne Highs		Opponent Tear	n Game Highs	6
Rushes	53	at Southern III. (Nov. 6)	Rushes	50	at Youngstown St. (Oct. 9)
Yards Rushing	297	at Dixie State (Nov. 20)	Yards Rushing	377	at Youngstown St. (Oct. 9)
Yards Per Rush	8.2	at Dixie State (Nov. 20)	Yards Per Rush	7.5	at Youngstown St. (Oct. 9)
TD Rushes	4	at Southern III. (Nov. 6)	TD Rushes	3	vs Central Ark. (Sept. 11)
		at Dixie State (Nov. 20)			at Youngstown St. (Oct. 9)
Pass attempts	49	at Youngstown St. (Oct. 9)			vs North Dakota (Oct. 30)
Pass completions	29	vs North Dakota (Oct. 30)	Pass attempts	49	at Dixie State (Nov. 20)
Yards Passing	372	at Youngstown St. (Oct. 9)	Pass completions	25	vs Central Ark. (Sept. 11)
Yards Per Pass	11.8	at Illinois State (Oct. 2)	Yards Passing	332	vs Central Ark. (Sept. 11)
TD Passes	4	at Youngstown St. (Oct. 9)	Yards Per Pass	10.6	at Illinois State (Oct. 2)
Total Plays	83	at Oklahoma St. (Sept. 4)	TD Passes	3	at Illinois State (Oct. 2)
Total Offense	574	at Dixie State (Nov. 20)			at Southern III. (Nov. 6)
Yards Per Play	8.8	at Dixie State (Nov. 20)	Total Plays	85	at Dixie State (Nov. 20)
Points	55	at Dixie State (Nov. 20)	Total Offense	476	at Youngstown St. (Oct. 9)
Sacks By	5	vs South Dakota (Sept. 25)	Yards Per Play	6.9	at Youngstown St. (Oct. 9)
E: 4 D	00		I B	44	-t \/ Ct (O-t 0)

at Youngstown St. (Oct. 9)

at Oklahoma St. (Sept. 4)

at Illinois State (Oct. 2)

vs UT Martin (Nov. 27)

at Illinois State (Oct. 2)

vs Central Ark. (Sept. 11)

vs Central Ark. (Sept. 11)

at Oklahoma St. (Sept. 4)

at Illinois State (Oct. 2)

vs UT Martin (Nov. 27)

at North Dakota St. (Oct. 23)

at North Dakota St. (Oct. 23)

done 3 times, last vs UT Martin (Nov. 27)

Points

Sacks By

Penalties

Turnovers

Punting Avg

Punts inside 20

Long Punt Return

Long Punt

Punts

Penalty Yards

Interceptions By

First Downs

41

8

22

11

101

3

3

9

50.9

66

4

13



PLAYER GAME-BY-GAME STATISTICS

RUSHING Kevon Latulas Tobias Little Jason Shelley Myron Mason Tywuan Lee D'Vontae Key Naveon Mitchell Trae Thompson Celdon Manning Tyrone Scott Siale Suliafu Jeremiah Johnsn Jake VanDyne	No-Yds/TD 90-625/3 137-599/10 155-442/10 11-51/0 2-33/0 5-30/0 4-10/0 4-7/0 1-5/0 1-0/0 2-0/0 4-(-1)/0	@OKST 6-45/0 10-17/0 17-31/0 3-7/0 DNP - 1-2/0 DNP DNP - - DNP	UCA 10-98/0 7-29/1 15-26/1 DNP DNP DNP 12/0 - DNP - - DNP	USD 11-33/0 14-62/0 17-62/2 DNP DNP - DNP 1-5/0 1-0/0 DNP	@ILST 15-57/0 14-90/3 6-41/0 - DNP - - - DNP - - 2-0/0 1-6/0	@YSU 5-36/0 10-40/0 11-71/0 DNP DNP DNP DNP DNP DNP DNP DNP	INST 10-46/0 9-54/0 11-15/1 3-17/0 6-21/0 1-16/0 1-21/0 3-10/0 DNP - DNP 110/0	@NDSU 6-22/0 9-41/2 15-5/0 1-11/0 DNP - 1-0/0 DNP - DNP DNP DNP	UND DNP 15-111/0 9-10/1 12/0 - - - - DNP - DNP DNP	@SIU 7-104/1 21-78/1 22-48/2 - DNP DNP 2-9/0 - DNP - DNP DNP	UNI 8-14/0 10-34/1 13-12/2 - DNP DNP - DNP - DNP - DNP	@DIXIE 8-162/2 9-32/1 6-28/1 4-27/0 5-30/0 1-17/0 - - DNP - - DNP 2-3/0	UTM 4-8/0 9-11/1 13-93/0 DNP DNP - - - 4-7/0 - DNP DNP
PASSING Jason Shelley Yards-TD Jake Van Dyne Yards-TD Jaden Johnson Yards-TD	Att-Cmp-Int 44-23-0 235-1 0-0-0 0-0 1-1-0 (-1)-0	@OKST 44-23-0 235-1 1-1-0 (-1)-0	UCA 36-18-0 231-1 	USD 29-19-0 281-2 	@ILST 27-19-1 319-2 0-0-0 0-0 	@YSU 48-27-2 372-4 	INST 21-11-0 235-3 4-2-1 27-0 	@NDSU 25-16-1 242-0 	UND 42-29-1 349-3 0-0-0 0-0	@SIU 29-16-1 243-1 	UNI 33-22-0 320-1 	@DIXIE 24-13-0 251-1 5-2-1 26-0 	UTM 42-22-3 279-3
RECEIVING Tyrone Scott Xavier Lane Jordan Murray Isaac Smith Naveon Mitchell Kevon Latulas Ron Tiavaasue Damoriea Vick Tobias Little Terique Owens Cairo Payne D'Vontae Key Gary Clinton Hunter Wood Celdon Manning Tywuan Lee C. Buddemeyer Jason Shelley	No-Yds/TD 66-1110/8 56-784/3 26-351/2 12-218/1 15-208/2 13-174/3 14-173/2 5-86/0 13-79/0 5-66/0 4-58/1 4-48/0 2-31/0 1-7/0 1-5/0 1-4/0 1-4/0 17/0	@OKST 3-40/1 8-78/0 1-14/0 1-13/0 1-12/0 11/0 4-19/0 2-33/0 2-16/0 DNP - 1-10/0 - DNP DNP	UCA 2-20/0 9-148/1 1-4/0 - 2-14/0 1-3/0 1-11/0 2-31/0 - DNP - DNP - DNP - -	USD 7-111/1 1-6/0 2-34/0 2-54/0 DNP 1-3/1 3-52/0 - 1-3/0 DNP - 1-14/0 - DNP DNP DNP 1-4/0	@ILST 4-79/0 2-16/0 5-85/1 3-32/0 1-6/0 2-72/1 - 1-22/0 1-7/0 DNP DNP	@YSU 8-121/2 10-114/0 1-5/0 1-20/0 1-27/0 3-39/1 DNP DNP 2-29/1 1-17/0 DNP DNP DNP DNP DNP	INST 3-106/2 3-71/1 1-9/0 - 1-9/0 - DNP 1-2/0 2-27/0 - 1-7/0 1-21/0 - DNP	@NDSU 6-104/0 5-91/0 1-6/0 2-31/0 - 1-7/0 - DNP 1-3/0 - - - - DNP DNP DNP	UND 10-147/1 5-47/0 6-76/1 1-2/1 2-52/0 DNP 1-7/0 DNP 2-21/0 DNP 1-4/0 - 17/0	@SIU 5-83/1 4-75/0 3-44/0 - 2-9/0 1-30/0 - DNP 1-2/0 DNP - DNP - DNP - -	UNI 4-54/0 2-28/0 2-15/0 2-30/0 3-74/1 3-29/0 1-41/0 DNP 2-10/0 3-39/0 - DNP	@DIXIE 8-174/0 DNP 2-50/0 - 2-12/1 - - DNP 1-15/0 - 1-16/0 1-10/0 - - DNP - -	UTM 6-71/0 7-110/1 1-9/0 1-56/0 2-4/1 1-4/1 DNP 2-7/0 - 1-13/0 - 1-5/0 DNP
TACKLES Tylar Wiltz Titus Wall F. Manuleleua Kyriq McDonald Kevin Ellis M. Braswell Eric Johnson Tyler Lovelace Lemondre Joe Jalen Williams Zack Sanders Ikenna Ahumibe Anthony Payne Devin Goree Von Young Allen Love Moore, Dimitri Jaylen Stewart PJ Hall Siale Suliafu Dwight Jacobs Brock Carter Ja'Veo Toliver Steven Ward Armon Wallace Mikey Miles Javian Smith Nick Hessefort Naveon Mitchell Tyrone Scott Donovan Clark Jeremiah Johnso Lucas Eatman Kaunor Ashley Trae Thompson Hunter Wood Cairo Payne Arian Bhat Caleb Dietlin	UA-A-Total 51-55106 41-33-74 33-37-70 45-19-64 22-37-59 33-1144 19-24-43 19-16-35 30-3-33 9-15-24 15-8-23 6-17-23 4-15-19 9-8-17 5-9-14 4-9-13 6-511 8-1-9 3-5-8 6-1-7 4-3-7 4-2-6 5-1-6 2-4-6 3-2-5 3-1-4 2-1-3 2-1-3 2-1-3 2-1-3 2-1-3 1-1-2 1-0-2 1-0-1 1-0-1	@OKST 4-2 2-3 1-2 6-4 3-3 4-2 1-1 2-2 5-0 0-5 2-2 1-1 - 0-1 DNP 0-1 - DNP 0-1 - DNP	UCA 3-1 7-1 1-1 4-1 1-0 2-1 3-0 1-0 3-0 1-0 3-0 2-2 1-1 0-2 2-0 2-0 2-2 DNP 1-0 - DNP 1-0 - DNP 1-0 - DNP 1-0 - DNP - DNP	USD 3-1 5-5 1-4 3-0 4-6 2-0 1-2 2-0 1-4 0-1 2-0 1-2 1-0 DNP - DNP - DNP - DNP - DNP - DNP DNP - DNP DNP - DNP DNP - DNP DNP	@ILST 4-6 1-5 6-5 1-2 1-3 3-1 4-2 1-1 1-0 0-2 0-1 0-1 DNP - 0-1 1-0 DNP 1-0 1-0 DNP	@YSU 6-10 10-4 5-2 1-1 1-6 2-0 1-1 4-2 2-0 0-3 1-4 1-0 DNP	INST 8-1 1-1 2-2 5-0 1-1 2-2 DNP - 1-1 2-1 0-1 2-0 1-0 1-0 DNP 1-0 2-0 1-0 1-0 1-0	@NDSU 4-7 3-2 5-3 3-2 2-4 1-1 2-2 0-2 1-0 - DNP 1-3 0-2 0-1 DNP 1-0 0-1 - 1-0 DNP 1-0 1-0 DNP 1-0	UND 4-8 3-3 0-10 3-5 0-4 5-0 0-2 DNP 3-1 0-4 0-1 DNP DNP 0-2 1-0 2-1 4-0 1-0 1-1	@SIU 2-3 3-5 5-2 3-2 0-4 5-2 3-2 DNP 1-0 0-2 2-1 DNP DNP 1-1 - 0-1 1-0 1-1 1-1 1-1 0-2 - 0-1 1-0 DNP - DNP	UNI 3-5 2-3 3-6 5-1 2-5 4-2 1-3 1-1 4-1 2-1 3-0 DNP 0-1 0-2 0-2 0-1 DNP - 0-1 1-0	@DIXIE 4-3 3-0 4-0 3-0 6-0 2-0 1-1 2-0 5-0 2-0 DNP 3-0 - 1-0 DNP 1-0 DNP 3-0 1-0 DNP 3-0 1-0 DNP 3-0 1-0 DNP	UTM 6-8 1-1 - 8-1 1-1 3-2 3-8 1-5 5-0 DNP 1-0 0-2 0-2 1-0 - 0-1 DNP 1-0 DNP 1-0 DNP 1-0 DNP 1-0 DNP 1-0 DNP 1-0 DNP DNP 1-0 DNP DNP 1-0 DNP DNP DNP DNP



(22) OKLAHOMA ST. 23, MISSOURI STATE 16 Sept. 4, 2021 at Stillwater, Oklahoma

Score by Quarters 1	2	3	4	Score
Missouri State0	3	6	7	16
Oklahoma State6	14	0	3	23

SCORING SUMMARY

1st	09:47	OSU Martin 5 yd pass from (Hale kick failed), 9-72 3:05
2nd	11:38	OSU Warren 1 yd run (Hale kick), 9-66 3:28
	10:57	OSU Brown 11 yd run (Hale kick), 2-25 0:29
	01:51	MSU Pizano 30 yd field goal, 10-51 4:23
3rd	07:27	MSU Pizano 48 yd field goal, 6-12 1:30
	01:15	MSU Pizano 33 yd field goal, 10-45 4:11
4th	13:05	OSU Hale 35 yd field goal, 47 0:49
	03:06	MSU Scott 8 yd pass from Shelley (Pizano kick), 11-84 4:06

	- , (. ,,
TEAM STATS	MSU	OSU
FIRST DOWNS	23	16
RUSHES-YARDS (NET)	37-102	28-54
PASSING YDS (NET)	234	315
Passes Att-Comp-Int	46-24-0	40-22-1
TOTAL OFFENSE PLAYS-YARDS	83-336	68-369
Fumble Returns-Yards	0-0	1-0
Punt Returns-Yards	2-5	3-15
Kickoff Returns-Yards	3-68	2-36
Interception Returns-Yards	1-0	0-0
Punts (Number-Avg)	6-49.0	7-45.4
Fumbles-Lost	3-2	2-2
Penalties-Yards	8-57	10-68
Possession Time	35:30	24:30
Third-Down Conversions	6 of 18	7 of 16
Fourth-Down Conversions	0 of 2	0 of 1
Red-Zone Scores-Chances	3-4	4-4
Sacks By: Number-Yards	1-8	5-41

INDIVIDUAL STATS

RUSHING: (MSU) Kevon Latulas 6-45; Jason Shelley 17-31; Tobias Little 10-17; Myron Mason 3-7; Naveon Mitchell 1-2. (OSU) LD Brown 15-30; Dezmon Jackson 3-14; Braydon Johnson 1-13; Jaylen Warren 6-9; TEAM 1-(-5); Shane Illingworth 2-(-7).

PASSING: (MSU) Jason Shelley 23-44-0-235; TEAM 0-1-0-0; Jaden Johnson 1-1-0-(-1). (OSU) Shane Illingworth 22-40-1-315.

RECEIVING: (MSU) Xavier Lane 8-78; Ron Tiavaasue 4-19; Tyrone Scott 3-40; Damoriea Vick 2-33; Tobias Little 2-16; Jordan Murray 1-14; Isaac Smith 1-13; Naveon Mitchell 1-12; Gary Clinton 1-10; Kevon Latulas 1-(-1). (OSU) Tay Martin 6-107; Brennan Presley 4-68; Bryson Green 3-41; Jaden Bray 2-52; Jaylen Warren 2-15; Braydon Johnson 2-2; LD Brown 2-2; Rashod Owens 1-28.

TOTAL TACKLES: (MSU) Kyriq McDonald 10; Montrae Braswell 6; Tylar Wiltz 6; Kevin Ellis 6; Lemondre Joe 5; Titus Wall 5; Jalen Williams 5. (OSU) Malcom Rodriguez 15; Devin Harper 9; Tanner McCalister 7; Kolby Harvell-Peel 7; Tre Sterling 6.

GAME INFO

Stadium: Boone Pickens Stadium || Attendance: 50,807 Kickoff: 6:05 p.m. || Total Elapsed Time: 3:48 Referee: Dan Scanlan; Umpire: Rod Tucker; Linesman: George Shoup; Line Judge: Steve Hoslett; Back Judge: Dion Spenard; Field Judge: Patrick Herror; Side Judge: Joseph Martinez.
Temperature: 87 || Wind: N16 || Weather: Warm, Humid

Tomporatare. or || TVIIIa. I

BEAR NOTES

- Jason Shelley earns MVFC Co-Newcomer of the Week after throwing for 100 yards in 4th quarter comeback and 235 yards for game.
- Bears defense holds OSU to 6 punts and fumble in 8 second-half possessions.
- MSU outscores Cowboys 13-3 in second half; outgains OSU 214-120 in that span while allowing just 3 first downs.
- * Xavier Lane 8 receptions, 78 yards in debut.
- Grant Burkett 49.0 average on 6 punts, 3 inside 20, 3 50+
- Tied for 2nd-fewest points allowed by MSU vs. FBS foe.

(23) MISSOURI STATE 43, (16) UCA 34 SEPT. 11, 2021 AT SPRINGFIELD, MISSOURI

Score by Quarters 1	2	3	4	Score
Central Arkansas 0	14	0	20	34
Missouri State7	10	6	20	43

SCORING SUMMARY

ısı	04.13	WISO LITTLE 2 YO TUTT (PIZATIO KICK), 0-00 0.42
2nd	09:51	UCA Camargo 4 pass from B.Smith (Ray kick), 12-56 5:09
	07:23	MSU Shelley 16 yd run (Pizano kick), 5-60 2:28
	04:32	UCA Hale 1 yd run (Ray kick), 7-61 2:46
	00:20	MSU Pizano 39 yd field goal, 10-53 4:12
3rd	07:34	MSU Pizano 35 yd field goal, 15-57 7:26
	01:10	MSU Pizano 36 yd field goal, 9-49 3:47
4th	13:04	UCA Hale 3 yd run (Ray kick), 7-30 2:55
	03:17	UCA T.Smith 19 yd run (B. Smith pass failed), 3-97 0:58
	03:05	MSU Braswell 96 yd kickoff return (Pizano kick)
	02:14	UCA Hudson 71 yd pass from B. Smith (Ray kick), 2-75 0:51
	00:29	MSU Lane 26 yd pass from Shelley (Pizano kick), 7-69 1:37
	00:00	MSU Wiltz 45 yd interception return (no PAT)

, ,	, ,	
TEAM STATS	UCA	MSU
FIRST DOWNS	22	24
RUSHES-YARDS (NET)	29-121	34-147
PASSING YDS (NET)	332	231
Passes Att-Comp-Int	38-25-2	36-18-0
TOTAL OFFENSE PLAYS-YARDS	67-453	70-378
Fumble Returns-Yards	0-0	0-0
Punt Returns-Yards	2-4	13
Kickoff Returns-Yards	4-128	3-109
Interception Returns-Yards	0-0	2-52
Punts (Number-Avg)	3-36.0	4-53.5
Fumbles-Lost	3-0	2-0
Penalties-Yards	7-92	7-64
Possession Time	27:43	32:17
Third-Down Conversions	3 of 11	9 of 16
Fourth-Down Conversions	2 of 3	0 of 0
Red-Zone Scores-Chances	4-4	5-5
Sacks By: Number-Yards	4-17	3-16

INDIVIDUAL STATS

RUSHING: (UCA) Trysten Smith 8-79; Darius Hale 16-60; Myles Kitt-Denton 1-1; TEAM 1-(-2); Breylin Smith 3-(-17). (MSU) Kevon Latulas 10-98; Tobias Little 7-29; Jason Shelley 15-26; Naveon Mitchell 1-(-2); TEAM 1-(-4).

PASSING: (UCA) Breylin Smith 25-38-2-332. (MSU) Jason Shelley 18-36-0-231.

RECEIVING: (UCA) Lujuan Winningham 10-144; Tyler Hudson 3-117; Tobias Enlow 3-22; Mitchell Perkinson 2-8; Same Camargo 2-7; Trysten Smith 2-3; Christian Richmond 1-25; Darius Hale 1-6; Jack Short 1-0. (MSU) Xavier Lane 9-148; Damoriea Vick 2-31; Tyrone Scott 2-20; Naveon Mitchell 2-14; Ron Tiavaasue 1-11; Jordan Murray 1-4; Kevon Latulas 1-3.

TOTAL TACKLES: (UCA) Logan Jessup 8; TaMuarion Wilson 6; Nathan Page 6; Trenton Dunn 6; Deandre Lamont 5. (MSU) Titus Wall 9; Kyriq McDonald 5; Tylar Wiltz 4; Zack Sanders 4: Dimitri Moore 4.

GAME INFO

Stadium: Robert W. Plaster Stadium || Attendance: 11,047 Kickoff: 7:05 p.m. || Total Elapsed Time: 3:25 Referee: Rick Warne; Umpire: Steve Flanagan; Linesman: Matthew Banks; Line Judge: Grant Henderson; Back Judge: Devin Aller; Field Judge: Austin Hills; Side Judge: Harlan Bizzell.
Temperature: 88 || Wind: S10 || Weather: Warm

BEAR NOTES

- Five touchdowns scored in the final 3 minutes, 17 sec.
- Xavier Lane snags career-high 9 rec., 148 yds., TD, including go-ahead TD with 29 seconds remaining. Earns MVFC Offensive Player and Newcomer of the Week.
- Montrae Braswell 96-yard kickoff return for TD with 3:05 remaining. Earns MVFC Special Teams Player of Week.
- Grant Burkett 53.5 punting average on 4 attempts.
- Jason Shellev second straight 200-vard pass game (231).
- LeMondre Joe, Tylar Wiltz with 4th Quarter interceptions.

(18) MISSOURI STATE 31, SOUTH DAKOTA 23 Sept. 25, 2021 at Springfield, Missouri

Score by Quarters 1	2	3	4	Score
South Dakota14	9	0	0	23
Missouri State7	7	3	14	31

SCORING SUMMARY

000	,,,,,,,	OUMBAN!
1st	12:19	USD Travis Theis 8 yd run (Mason Lorber kick), 1-8 0:05
	09:28	USD Case 21 yd pass from Camp (Lorber kick), 1-21 0:08
	05:38	MSU Jason Shelley 26 yd run (Jose Pizano kick), 7-75 3:50
2nd	01:52	MSU Scott 46 yd pass from Shelley (Pizano kick), 1-46 0:08
	01:38	USD Wesley Eliodor 99 yd kickoff return (kick blocked)
	00:00	USD Mason Lorber 27 yd field goal, 7-66 1:05
3rd	10:21	MSU Jose Pizano 42 yd field goal, 9-49 4:31

4th 13:02 MSU Latulas 3 yd pass f/ Shelley (Pizano kick), 12-74 6:19 04:42 MSU Jason Shelley 12 yd run (Jose Pizano kick), 4-27 1:34

USD	MSU
14	22
33-130	46-158
231	281
29-12-2	29-19-0
62-361	75-439
0-0	0-0
3-20	1-0
3-133	2-26
0-0	2-12
7-43.4	6-45.7
1-1	4-4
4-60	4-40
24:11	35:49
5 of 15	9 of 17
0 of 2	0 of 0
2-5	2-2
6-42	5-30
	14 33-130 231 29-12-2 62-361 0-0 3-20 3-133 0-0 7-43.4 1-1 4-60 24:11 5 of 15 0 of 2 2-5

INDIVIDUAL STATS

RUSHING: (USD) Nate Thomas 4-60; Mike Mansaray 6-31; Travis Theis 8-22; Shomari Lawrence 4-13; Carson Camp 11-4. (MSU) Tobias Little 14-62; Jason Shelley 17-62; Kevon Latulas 11-33; Tyrone Scott 1-5; Siale Suliafu 1-0; TEAM 2-(-4).

PASSING: (USD) Carson Camp 12-29-2-231. (MSU) Jason Shelley 19-29-0-281.

RECEIVING: (USD) Carter Bell 3-102; Kody Case 3-71; Shomari Lawrence 2-46; Caleb Vander Esch 2-12; Travis Theis 1-2; Nate Thomas 1-(-2). (MSU) Tyrone Scott 7-111; Ron Tiavaasue 3-52; Isaac Smith 2-54; Jordan Murray 2-34; D'Vontae Key 1-14; Xavier Lane 1-6; Carson Buddemeyer 1-4; Tobias Little 1-3; Kevon Latulas 1-3.

TOTAL TACKLES: (USD) Jack Cochrane 10; Elijah Reed 8; Jacob Matthew 7; Brock Mogersen 7; Myles Harden 5. (MSU) Titus Wall 10; Kevin Ellis 10; Ikenna Ahumibe 5; Ferrin Manuleleua 5; Tylar Wiltz 4.

GAME INFO

Stadium: Robert W. Plaster Stadium || Attendance: 12,738 Kickoff: 7:05 p.m. || Total Elapsed Time: 3:25 Referee: Aaron Adams; Umpire: Keith Wohlers; Linesman: John Winter; Line judge: Scott Landy; Back judge: Kurt Dingmann; Field judge: Brad Brunet; Side judge: Leanne Surmin.

Temperature: 71 || Wind: E NE 1 || Weather: Cool, Clear.

- Bears out-score South Dakota 17-0 in second half.
- Tyrone Scott 7 receptions, 111 yds., TD.
- Jason Shelley MVFC Newcomer of Week after going 19-for-29 for 281 yds. Accounted for 4 TDs -- 2 passing, 2 rushing. 3rd straight 200-yard passing game.
- Kevin Ellis, 10 tackles, 3.0 sacks, 2 QB hurries, FF.
- Bears 4th straight win in MVFC opener.
- Damoriea Vick streaks of 33 straight starts and 19 straight games with a pass reception both snapped.
- Bears 9-for-17 on third down
- Montrae Braswell 4th quarter INT in end zone.
- MSU 2 goal-line stands to turn ball over on downs, including one with 3:12 left in 4th guarter.



(16) MISSOURI STATE 41. ILLINOIS STATE 20 OCT. 2, 2021 AT NORMAL, ILLINOIS

Score by Quarters	1	2	3	4	Score
Missouri State	. 7	14	13	7	41
Illinois State	13	7	0	0	20

SCORING SUMMARY

11:09 MSU J. Murray 22 pass from Shelley (Pizano kick), 8-75 3:51 07:26 ILST Lewis 7 pass from Waring (kick blockd), 7-81 3:36 02:26 ILST Deming 23 pass from Waring (Bresnahan k), 5-82 2:48 2nd 08:57 MSU Tobias Little 2 yd run (Jose Pizano kick), 9-77 4:12 08:43 ILST Khepera 75 pass from Waring (Bresnahan k), 1-75 0:14 03:16 MSU Tobias Little 2 yd run (Jose Pizano kick), 10-58 5:22 08:43 MSU Tobias Little 5 yd run (Pizano kick failed), 5-33 2:20 07:11 MSU Montrae Braswell 46 yd 46 yd (Jose Pizano kick) 05:06 MSU Latulas 69 pass from Shelley (Pizano kick), 6-94 3:00

TEAM STATS	MSU	ILST
FIRST DOWNS	26	17
RUSHES-YARDS (NET)	38-194	31-40
PASSING YDS (NET)	319	318
Passes Att-Comp-Int	27-19-1	30-19-3
TOTAL OFFENSE PLAYS-YARDS	65-513	61-358
Fumble Returns-Yards	0-0	0-0
Punt Returns-Yards	2-4	11
Kickoff Returns-Yards	1-4	3-51
Interception Returns-Yards	3-47	1-0
Punts (Number-Avg)	4-42.8	6-38.7
Fumbles-Lost	0-0	0-0
Penalties-Yards	7-76	6-45
Possession Time	31:22	28:38
Third-Down Conversions	8 of 13	4 of 13
Fourth-Down Conversions	0 of 0	0 of 0
Red-Zone Scores-Chances	3-3	1-2
Sacks By: Number-Yards	3-22	0-0

INDIVIDUAL STATS

RUSHING: (MSU) Tobias Little 14-90: Kevon Latulas 15-57: Jason Shelley; 6-41; Jake VanDyne 1-6; Jeremiah Johnson 2-0. (ISU) Phaleak Brown 7-27; Cole Mueller 15-25; Nigel White 3-2; Jackson Waring 6-(-14).

PASSING: (MSU) Jason Shelley 19-27-1-319. (ISU) Jackson Waring 19-30-3-318.

RECEIVING: (MSU) Jordan Murray 5-85; Tyrone Scott 4-79; Isaac Smith 3-32; Kevon Latulas 2-72; Xavier Lane 2-16; Damoriea Vick 1-22; Hunter Wood 1-7; Naveon Mitchell 1-6. (ISU) Jabari Khepera 5-107; Bryson Deming 4-56; Kacp Rutkiewicz 2-41; Brett Spaulding 2-4; Austin Nagel 1-59; Cole Mueller 1-24; TreShawn Watson 1-17; Mitchell Lewis 1-7; Eric Rogers 1-3; Tanner Taula 1-0.

TOTAL TACKLES: (MSU) Ferrin Manuleleua 11; Tylar Wiltz 9; Tyler Lovelace 6; Titus Wall 6; Montrae Braswell 4; Eric Johnson 4; Kevin Ellis 4. (ISU) Kenton Wilhoit 10; Clayton Isbell 9; LD McCoy 6; Frank y West 5; Iverson Brown 5; Damien Jackson 5.

GAME INFO

Stadium: Hancock Stadium || Attendance: 13,415 Kickoff: 1:05 p.m. || Total Elapsed Time: 3:15 Referee: Packowski, Matt; Umpire: McClurg, Adam; Linesman: Moss, Kevin; Line judge: Haduch, AJ; Back judge: Miller, Cleo; Field judge: Cameron,Marcus; Side judge: Berke,Jen.
Temperature: 74 || Wind: SW 9 || Weather: Overcast, pleasant.

BEAR NOTES

- Missouri State's first 500-yard outburst since 2017.
- · Jason Shelley career-high 319 passing yards, the first by any MSU QB since Peyton Huslig (2019).
- Tobias Little 3 touchdowns, career-high 90 rushing vards to earn MVFC Offensive Player of the Week.
- Montrae Braswell 6th interception in 11 games at MSU, a 46-yard pick-six in 3rd quarter.
- Damoriea Vick moves into program all-time top 10 in career receiving yards.
- Jordan Murray 5 rec. for 85 yards, first TD of the game.
- · Offensive line, no sacks allowed.
- . Defense 100 yds., 0 points allowed in 2nd half.

YOUNGSTOWN ST. 41. (15) MISSOURI STATE 33 OCT. 9, 2021 AT YOUNGSTOWN, OHIO

Score by Quarters 1	2	3	4	Score
Missouri State0	3	7	23	33
Youngstown State 6	11	3	21	41

SCORING SUMMARY

- 12:28 YSU St.Surin 28 pass from D.Crenshaw (pass fd), 2-44 0:36 2nd 10:56 YSU Colt McFadden 45 yd field goal, 13-72 5:47 07:06 MSU Jose Pizano 36 yd field goal, 9-56 3:50 00:12 YSU Portorreal 8 pass f/ D.Crenshaw (gd pass), 11-66, 3:53 11:47 MSU Ty Scott 21 pass from Shelley (Pizano kick), 7-82 3:08 03:16 YSU Colt McFadden 28 yd field goal, 10-56 5:51
 - 10:02 MSU Jose Pizano 32 yd field goal, 8-65 2:43 04:38 MSU R.Tiavaasue 7 pass f/ Shelley (Pizano kick), 11-71 3:58 04:17 YSU Jalen McLaughlin, 22 run (McFadden kick), 1-22 0:06 02:08 YSU Jalen McLaughlin, 60 run (McFadden kick), 2-75 0:49 01:06 MSU Ty Scott 27 pass from Shelley (Pizano kick), 6-68 0:56 00:40 YSU Demeatrc Crenshaw 73 run (McFadden kck), 3-80 0:24 00:00 MSU Cairo Payne 12 yd pass from Jason Shelley, 6-75 0:40

TEAM STATS	MSU	YSU
FIRST DOWNS	30	21
RUSHES-YARDS (NET)	27-131	50-377
PASSING YDS (NET)	372	99
Passes Att-Comp-Int	49-27-2	19-10-0
TOTAL OFFENSE PLAYS-YARDS	76-503	69-476
Fumble Returns-Yards	0-0	1-10
Punt Returns-Yards	3-18	1-3
Kickoff Returns-Yards	5-115	3-90
Interception Returns-Yards	0-0	2-2
Punts (Number-Avg)	4-44.8	6-44.5
Fumbles-Lost	3-2	0-0
Penalties-Yards	2-23	8-82
Possession Time	26:47	33:13
Third-Down Conversions	5 of 12	7 of 16
Fourth-Down Conversions	0 of 0	0 of 1
Red-Zone Scores-Chances	4-4	2-2
Sacks By: Number-Yards	2-7	4-22

INDIVIDUAL STATS

RUSHING: (MSU) Jason Shelley 11-71; Tobias Little 10-40; Kevon Latulas 5-36; TEAM 1-(-16). (YSU) Demeatric Crenshaw 22-195; Jaleel McLaughlin 19-156; London Pearson 7-23: Sam St. Surin 1-2: Jelani Stafford 1-1.

PASSING: (MSU) Jason Shellev 27-48-2-372: TEAM 0-1-0-0. (YSU) Demeatric Crenshaw 10-19-0-99.

RECEIVING: (MSU) Xavier Lane 10-114; Tyrone Scott 8-121; Ron Tiavaasue 3-39; Cairo Payne 2-29; Kevon Latulas 1-27; Naveon Mitchell 1-20; D'Vontae Key 1-17; Jordan Murray 1-5. (YSU) Jorge Portorreal 4-33; Sam St. Surin 2-39; Andrew Ogletree 2-17; Jake Benio 1-12; Jaleel McLaughlin 1-(-2)

TOTAL TACKLES:(MSU) Tylar Wiltz 16; Titus Wall 14; Ferrin Manuleleua 7; Kevin Ellis 7; Tyler Lovelace 6; Anthony Payne 5. (YSU) Jordan White 9; Natavious Payne 6; Grant Dixon 5; Keyon Martin 5; Griffin Hoak 5; Tyjon Jones 5

GAME INFO

Stadium: Stambaugh Stadium || Attendance: 12,444 Kickoff: 1:05 p.m. || Total Elapsed Time: 3:37 Referee: Brown, Art; Umpire: Schult, Joel; Linesman: Spryszak, Frank; Line judge: Carpenter, Brett; Back judge: Curry, Chris; Field judge: Cameron, Marcus; Side judge: Flesch, Jared; Temperature: 71 || Wind: W 10 || Weather: Rainy, overcast.

BEAR NOTES

- Jason Shelley 443 yards total offense ranks No. 2 in MSU history. Fifth straight 200-yard passing game (372). Finishes 27-of-48 with 4 touchdowns.
- * Xavier Lane career-high 10 catches for 114 vds.
- Tyrone Scott 8 catches for 121 yards, 2 touchdowns.
- Career tackle highs for Tylar Wiltz (16) and Titus Wall (14).
- Bears tie game for first time (20-20) with 4:38 to go. Teams combine for 5 more touchdowns from there.
- MSU offense 503 yards, 30 first downs, 4 turnovers

(20) MISSOURI STATE 37. INDIANA STATE 7 OCT. 16, 2021 AT SPRINGFIELD, MISSOURI

Score by Quarters	1	2	3	4	Score
Indiana State	. 0	0	0	7	7
Missouri State	. 3	21	10	3	37

SCORING SUMMARY

1st 06:16 MSU Jose Pizano 38 yd field goal, 12-59 6:08

2nd 02:19 MSU X.Lane 45 pass J.Shelley (Jose Pizano kick) 6-68 3:26 01:18 MSU Jason Shelley 3 yd run (Jose Pizano kick), 3-24 0:59 00:40 MSU Ty Scott 26 pass Shelley (Jose Pizano kick), 2-35 0:31 09:18 MSU Ty Scott 59 pass Shelley (Jose Pizano kick), 4-80 2:03 04:02 MSU Jose Pizano 33 yd field goal, 7-57 2:58

11:31 MSU Jose Pizano 35 yd field goal, 12-67 5:44

06:08 INST D.Hendrix 19 f/ Thompson (A.Selzer kick), 12-75 5:23

TEAM STATS	INST	MSU
FIRST DOWNS	15	21
RUSHES-YARDS (NET)	24-84	45-190
PASSING YDS (NET)	177	252
Passes Att-Comp-Int	33-18-1	25-13-1
TOTAL OFFENSE PLAYS-YARDS	57-261	70-442
Fumble Returns-Yards	0-0	0-0
Punt Returns-Yards	1-13	3-12
Kickoff Returns-Yards	1-49	2-43
Interception Returns-Yards	1-0	1-25
Punts (Number-Avg)	7-41.6	4-39.0
Fumbles-Lost	3-2	2-0
Penalties-Yards	8-55	6-60
Possession Time	24:40	35:20
Third-Down Conversions	1 of 11	6 of 15
Fourth-Down Conversions	2 of 3	0 of 0
Red-Zone Scores-Chances	1-1	4-5
Sacks By: Number-Yards	5-34	1-8

INDIVIDUAL STATS

RUSHING: (INST) Peterson Kerlegrand 16-67: Anthony Thompson 4-13; Zach Larkin 1-3; Michael Haupert 1-1; Matt Sora 1-1; Rontrez Morgan 1-(-1). (MSU) Tobias Little 9-54; Kevon Latulas 10-46; Tywuan Lee 6-21; Naveon Mitchell 1-21; Myron Mason 3-17; D'Vontae Key 1-16; Jason Shelley 11-15; Trae Thompson 3-10; Jake VanDyne

PASSING: (INST) Anthony Thompson 18-31-1-177; See, Gunnar 0-2-0-0. (MSU) Jason Shelley 11-21-0-225; Jake VanDyne 2-4-1-27.

RECEIVING: (INST) Dante Hendrix 10-121; Phazione Mc-Clurge 3-20; Harry Van Dyne 1-15; Zach Larkin 1-11; Matt Sora 1-8; Rontrez Morgan 1-4; Noah Ellison 1-(-2). (MSU) Tyrone Scott 3-106: Xavier Lane 3-71: Terique Owens 2-27; Gary Clinton 1-21; Jordan Murray 1-9; Naveon Mitchell 1-9; D'Vontae Key 1-7; Tobias Little 1-2.

TOTAL TACKLES: (INST) Michael Thomas 7; Dwayne Thompson II 5: Geoffrey Brown 5: Ethan Hoover 4: Rylan Cole 4; Kelvin Broome Jr. 4; Lucas Hunter 4. (MSU) Tylar Wiltz 9; Kyriq McDonald 5; Ferrin Manuleleua 4; Tyler Lovelace 4; Ikenna Ahumibe 3; Javian Smith 3.

GAME INFO

Stadium: Robert W. Plaster Stadium || Attendance: 14,336 Kickoff: 2:05 p.m. || Total Elapsed Time: 3:24 Referee: Warne, Rick; Umpire: Flanagan, Steve; Linesman: Banks, Matthew; Line judge: Henderson, Grant; Back judge: Aller, Devin; Field judge: Aveni Phil: Side judge: Bizzell Harlan: Temperature: 63 || Wind: NW 14 || Weather: Sunny

- Bears score 3 touchdowns in span of 99 seconds in 2Q to pull ahead 24-0 at the half
- Tyrone Scott 3 receptions for 106 yds., 2 TD (26, 59 yds.)
- Jason Shelley 11-for-21, 235 yds. 3 TD
- Jose Pizano 3-for-3 on FG's -- 38, 33, 35 yds.
- Bears shut Sycamores out for first 53 minutes, 52 seconds
- Steven Ward two forced fumbles on back-to-back KO plays, both leading to MSU touchdowns moments later.
- First homecoming win since 2017
- . P.J. Hall first career interception



(3) NORTH DAKOTA ST. 27, (17) MISSOURI ST. 20 OCT. 23, 2021 AT FARGO, NORTH DAKOTA

Score by Quarters 1	2	3	4	Score
Missouri State10	3	7	0	20
North Dakota State 0	10	3	14	27

SCORING SUMMARY

- 1st
 12:56
 MSU Jose Pizano 47 yd field goal, 4-7 1:55

 09:07
 MSU Tobias Little 11 yd run (Jose Pizano kick), 3-61 1:28

 2nd
 12:09
 NDS Q.Patterson 15 yd run (Jake Reinholz kick), 1-15 0:07

 01:13
 MSU Jose Pizano 25 yd field goal, 11-84 5:44

 00:00
 NDS Jake Reinholz 46 yd field goal, 9-42 1:09

 3rd
 12:20
 NDS Jake Reinholz 41 yd field goal, 5-52 2:40

 09:08
 MSU Tobias Little 5 yd run (Jose Pizano kick), 6-75 3:06
- 09:08 MSU Tobias Little 5 yd run (Jose Pizano kick), 6-75 3:06
 4th 13:40 NDS P.Sproles 29 pass C. Miller (Reinholz kick), 4-59 1:37
 04:57 NDS C.Watson 24 pass f/C.Miller (Reinholz kick), 12-62 7:06

TEAM STATS	MSU	NDSU
FIRST DOWNS	15	15
RUSHES-YARDS (NET)	32-79	35-144
PASSING YDS (NET)	242	189
Passes Att-Comp-Int	25-16-1	26-12-1
TOTAL OFFENSE PLAYS-YARDS	57-321	61-333
Fumble Returns-Yards	0-0	0-0
Punt Returns-Yards	05	4-19
Kickoff Returns-Yards	4-104	2-24
Interception Returns-Yards	1-0	1-43
Punts (Number-Avg)	4-49.2	5-40.8
Fumbles-Lost	2-1	0-0
Penalties-Yards	8-76	11-101
Possession Time	26:40	33:20
Third-Down Conversions	3 of 13	4 of 12
Fourth-Down Conversions	1 of 3	0 of 1
Red-Zone Scores-Chances	3-4	2-3
Sacks By: Number-Yards	2-6	5-35

INDIVIDUAL STATS

RUSHING: (MSU) Tobias Little 9-41; Kevon Latulas 6-22; Myron Mason 1-11; Jason Shelley 15-5; Trae Thompson 1-0. (NDSU) Quincy Patterson 8-56; Cam Miller 7-23; Kobe Johnson 4-23; Domini Gonnella 6-22; TaMeri Williams 3-14; Hunter Luepke 3-10; Jalen Bussey 1-0; Christian Watson 2-(-2); TEAM 1-(-2).

PASSING: (MSU) Jason Shelley 16-25-1-242. (NDSU) Quincy Patterson 5-16-1-77; Cam Miller 7-9-0-112; TEAM 0-1-0-0.

RECEIVING: (MSU) Tyrone Scott 6-104; Xavier Lane 5-91; Isaac Smith 2-31; Kevon Latulas 1-7; Jordan Murray 1-6; Tobias Little 1-3. (NDSU) Christian Watson 4-106; Phoenix Sproles 3-46; Kobe Johnson 2-4; Zach Mathis 1-17; RaJa Nelson 1-8; Noah Gindorff 1-8.

TOTAL TACKLES: (MSU) Tylar Wiltz 12; Ferrin Manuleleua 8; Kevin Ellis 6; Titus Wall 5; Eric Johnson 4; Kyriq McDonald 4; Ikenna Ahumibe 4. (NDSU) Cole Wisniewski 8; Michael Tutsie 7; Dawson Weber 7; Jackson Hankey 5.

GAME INFO

Stadium: Fargodome || Attendance: 15,559
Kickoff: 2:35 p.m. || Total Elapsed Time: 3:12
Referee: Andrew Speciale; Umpire: Scott Jones; Linesman: Frank
Bullock; Line judge: Micha Lowenberg; Back judge: Damon Wilcox; Field
judge: Paul Winglewich; Side judge: Ken Cloud.
Temperature: 70 || Wind/Weather: Indoors.

BEAR NOTES

- NDSU game-winning TD with 4:57 to go first lead of the game covered 62 yds. on 12 plays and took 7:06
- Tylar Wiltz 12 tackles; 3rd 10+ tackle effort in 4-games.
 Bears outgain NDSU 218-114 in first half; score most
- points against Bison since 2013.

 A Jason Shelley 242 passing yards on 16-for 25 and
- Jason Shelley 242 passing yards on 16-for-25 and seventh straight 200-yard effort.
- Tyrone Scott 6 catches for 104 yards and 63 YAC.
- Tobias Little 9 carries, 41 yds., 2 TD
- Bears led 10-0 less than 6 minutes into the game
- Jose Pizano converts 2 FG (47, 25) and extends streak to 7 consecutive makes.

(17) MISSOURI STATE 32, NORTH DAKOTA 28 Oct. 30, 2021 at Springfield, Missouri

Score by Quarters	1	2	3	4	Score
North Dakota	0	7	14	7	28
Missouri State	7	3	7	15	32

SCORING SUMMARY

- 1st
 08:25
 MSU T.Scott 6 pass J.Shelley (Jose Pizano kick), 13-75 6:35

 2nd
 02:21
 UND A.Zavalney 21 pass Q.Vaughn (Stvns kick), 11-63 5:22

 00:36
 MSU Jose Pizano 27 yd field goal, 10-55 1:45

 3rd
 11:12
 UND Otis Weah 3 yd run (Stevens kick), 8-73 3:41
- 08:46 MSU Jordan Murray 20 pass Shelley (Pizano kick), 6-75 2:26 06:26 UND Weah, Otis 1 yd run (Stevens, Brady kick), 5-65 2:20 4th 13:16 UND Weah, Otis 11 yd run (Stevens kick), 8-78 3:50
- 04:33 MSU J. Shelley 12 yd run (X.Lane/Shelley pass), 6-63 2:03 00:15 MSU Isaac Smith 2 pass J. Shelley (Pizano kick), 8-76 1:24

TEAM STATS	UND	MSU
FIRST DOWNS	22	25
RUSHES-YARDS (NET)	41-256	25-119
PASSING YDS (NET)	185	349
Passes Att-Comp-Int	23-14-1	42-29-1
TOTAL OFFENSE PLAYS-YARDS	64-441	67-468
Fumble Returns-Yards	0-0	0-0
Punt Returns-Yards	1-8	0-0
Kickoff Returns-Yards	2-33	0-0
Interception Returns-Yards	1-1	1-0
Punts (Number-Avg)	2-35.0	2-51.0
Fumbles-Lost	4-2	0-0
Penalties-Yards	3-38	6-57
Possession Time	32:48	27:12
Third-Down Conversions	4 of 9	5 of 10
Fourth-Down Conversions	2 of 3	1 of 3
Red-Zone Scores-Chances	3-3	5-6
Sacks By: Number-Yards	2-16	0-0

INDIVIDUAL STATS

RUSHING: (UND) Otis Weah 21-156; Isaiah Smith 11-58; Quincy Vaughn 4-17; Brock Boltmann 2-16; Tommy Schuster 2-11; Team 1-(-2). (MSU) Tobias Little 15-111; Jason Shelley 9-10; Myron Mason 1-(-2).

PASSING:(UND) Tommy Schuster 13-21-1-164; Quincy Vaughn 1-1-0-21; Brock Boltmann 0-1-0-0. (MSU) Jason Shelley 29-42-1-349.

RECEIVING: (UND) Otis Weah 4-25; Adam Zavalney 2-54; Bo Belquist 2-30; Garett Maag 2-28; Brock Boltmann 2-8; Jacob Richter 1-29; Isaiah Smith 1-11. (MSU) Tyrone Scott 10-147; Jordan Murray 6-76; Xavier Lane 5-47; Naveon Mitchell 2-52; Tobias Little 2-21; Ron Tiavaasue 1-7; Tywuan Lee 1-4; Isaac Smith 1-2; Jason Shelley 1-(-7).

TOTAL TACKLES: (UND) CJ Siegel 9; Ty Shannon 6; Evan Holm 5; Jaxson Turner 5; Jordan Canady 5. (MSU) Tylar Wiltz 12; Ferrin Manuleleua 10; Kyriq McDonald 8; Titus Wall 6; Montrae Braswell 5; Jaylen Stewart 4; Lemondre Joe 4; Kevin Ellis 0-4; Jalen Williams 0-4.

GAME INFO

Stadium: Robert W. Plaster Stadium || Attendance: 8,372 Kickoff: 2:05 p.m. || Total Elapsed Time: 3:27 Referee: Packowski,Matt; Umpire: McClurg,Adam; Linesman: Skaggs,Todd; Line judge: Haduch,A J; Back judge: Birr,Martin; Field judge: Ayeni,Phil; Side judge: Evans,Travis; Temperature: 57 || Wind: NW7 || Weather: Sunny.

BEAR NOTES

- Jason Shelley ties school record with 29 completions; 8th straight 200-yard passing game. Finishes 29-of-42 for 349 and 3 TDs, rushes for 1 TD.
- Shelley engineers game-winning TD drive -- 8 plays, 76 yards in final 1:39. His third GW drive of season.
- Tylar Wiltz 12 tackles; 4th 10+ tackle effort in 5 games.
- Tyrone Scott 10 receptions, 147 yards, TD
- Bears overcome 11-point deficit in 4th guarter
- Tyrone Scott 6 catches for 104 yards and 63 YAC. 4th 100-yd. receiving game.
- Isaac Smith GW touchdown reception with 15 sec. left
- MSU 468 yards total offense to avenge spring playoff loss

(17) MISSOURI STATE 38, (7) SOUTHERN ILL. 28 NOV. 6, 2021 AT CARBONDALE, ILLINOIS

Score by Quarters	1	2	3	4	Score
Missouri State	.10	0	7	21	38
Southern Illinois	7	6	0	15	28

SCORING SUMMARY

- 1st 09:48 MSU Jason Shelley 20 yd run (Jose Pizano kick), 10-82 5:12 08:37 SIU Strong 17 pass from Baker (Gualdoni kick), 1-17 0:05 00:45 MSU Jose Pizano 51 yd field goal, 10-35 5:37
- 2nd 12:24 SIU Nico Gualdoni 50 yd field goal, 9-42 3:21 00:00 SIU Nico Gualdoni 55 yd field goal, 4-21 0:18
- 8rd 03:14 MSU Jason Shelley 14 yd run (Jose Pizano kick), 11-58 4:37
 - 14:27 MSU Tobias Little 1 yd run (Jose Pizano kick), 8-65 2:12 12:03 MSU Kevon Latulas 87 yd run (Jose Pizano kick), 2-96 0:47 10:26 SIU Hartrup 19 pass from Baker (Gualdoni kick), 8-75 1:37 06:37 MSU T Scott 31 pass from J. Shelley (Pizano kick), 4-35 1:39
- 10:26 SIU Hartrup 19 pass from Baker (Gualdoni kick), 8-75 1:37 06:37 MSU T Scott 31 pass from J. Shelley (Pizano kick), 4-35 1:39 04:06 SIU T. Daniel 11 pass from Baker (Hartrup rush), 8-76 2:24 AM STATS MSU SIU SIU T. DOWNIS 25 18

TEAM STATS	MSU	SIU
FIRST DOWNS	25	18
RUSHES-YARDS (NET)	53-237	31-36
PASSING YDS (NET)	243	262
Passes Att-Comp-Int	29-16-1	39-21-0
TOTAL OFFENSE PLAYS-YARDS	82-480	70-298
Fumble Returns-Yards	0-0	0-0
Punt Returns-Yards	2-0	1-11
Kickoff Returns-Yards	4-43	3-27
Interception Returns-Yards	0-0	1-0
Punts (Number-Avg)	5-43.4	7-50.9
Fumbles-Lost	2-2	1-0
Penalties-Yards	7-70	6-66
Possession Time	37:00	23:00
Third-Down Conversions	12 of 19	3 of 15
Fourth-Down Conversions	0 of 1	1 of 3
Red-Zone Scores-Chances	3-3	3-4
Sacks By: Number-Yards	4-25	8-48

INDIVIDUAL STATS

RUSHING: (MSU) Kevon Latulas 7-104; Tobias Little 21-78; Jason Shelley 22-48; Naveon Mitchell 2-9; TEAM 1-(-2). (SIU) Donnava Spencer 11-15; Ja Williams Jr. 2-6; Nic Baker 11-5; Izaiah Hartrup 1-5; Landon Lenoir 1-3; Romeir Elliott 2-2; Avante Cox 1-2; Justin Strong 2(-2).

PASSING: (MSU) Jason Shelley 16-29-1-243. (SIU) Nic Baker 21-38-0-262; Ja Williams Jr. 0-1-0-0.

RECEIVING: (MSU) Tyrone Scott 5-83; Xavier Lane 4-75; Jordan Murray 3-44; Naveon Mitchell 2-9; Kevon Latulas 1-30; Tobias Little 1-2. (SIU) Landon Lenoir 7-100; Avante Cox 3-60; Justin Strong 3-36; Tyce Daniel 2-19; Ja Williams Jr. 2-14; Romeir Elliott 2-4; Izaiah Hartrup 1-19; Jerron Rollins 1-10.

TOTAL TACKLES: (MSU) Titus Wall 8; Montrae Braswell 7; Ferrin Manuleleua 6; Kyriq McDonald 5; Tylar Wiltz 5; Eric Johnson 4; Kevin Ellis 4. (SIU) Bryce Notree 13; Jordan Berner 8; Qua Brown 7; CLayton Bush 6; PJ Jules 6; Anthon Knighton 5; Makel Calhoun 5; Richie Hagarty 5.

GAME INFO

Stadium: Saluki Stadium || Attendance: 7,176 Kickoff: 12:05 p.m. || Total Elapsed Time: 3:28 Referee: Art Brown; Umpire: Joel Schult; Linesman: Frank Spryszak; Line judge: Brett Carpenter; Back judge: Cleo Miller; Field judge: Marcus Cameron; Side judge: Jared Flesch; Center judge: Dustin Carter. Temperature: 65 || Wind: none || Weather: Sunny.

- Jason Shelley eclipses 4,000 career passing yards with 9th straight 200-yard passing game (243).
- Bears overcome 13-10 halftime deficit after 3 turnovers,
 SIU sacks in first half.
- MSU season-high 237 rushing yards and 13-for-19 on third down
- Kevon Latulas 87-yard TD run in 4th quarter 6th longest rush in school history. Finishes 7-104 in first 100-yd. game.
- Montrae Braswell team-high 5 solos, 4 PBU
- Devin Goree 2.0 sacks; Bears 4.0 sacks, 8.0 TFL on day



(14) MISSOURI STATE 34, (20) UNI 27 NOV. 13. 2021 AT SPRINGFIELD, MISSOURI

Score by Quarters	1	2	3	4	Score
Northern Iowa	3	3	7	14	27
Missouri State	6	7	7	14	34

SCORING SUMMARY

 1st
 10:14
 MSU Jose Pizano 30 yd field goal, 6-18 2:44

 04:55
 UNI
 Matthew Cook 27 yd field goal, 9-66 5:11

 01:03
 MSU Jose Pizano 38 yd field goal, 9-35 3:44

 2nd
 12:54
 UNI
 Matthew Cook 47 yd field goal, 7-45 3:09

 05:21
 MSU Tobias Little 1 yd run (Jose Pizano kick), 13-75 7:33

 3rd
 12:44
 MSU Jason Shelley 3 yd run (Jose Pizano kick), 4-75 2:10

 06:10
 UNI Tyler Hoosman 2 yd run (Cook kick), 12-73 6:25

 4th
 13:01
 MSU Jason Shelley 8 yd run (Jose Pizano kick), 9-80 3:54

 05:11
 UNI
 D. McShane 8 pass from Day (Cook kick), 8-77 2:02

 02:14
 UNI
 D. McShane 18 pass from Day (Cook kick), 5-32 1:41

00:58 MSU N. Mitchell 55 pass J.Shelley (Pizano kick), 4-75 1:16

TEAM STATS	UNI	MSU
FIRST DOWNS	21	18
RUSHES-YARDS (NET)	33-122	32-59
PASSING YDS (NET)	238	320
Passes Att-Comp-Int	30-17-2	33-22-0
TOTAL OFFENSE PLAYS-YARDS	63-360	65-379
Fumble Returns-Yards	0-0	0-0
Punt Returns-Yards	4-9	0-0
Kickoff Returns-Yards	4-73	2-66
Interception Returns-Yards	0-0	2-14
Punts (Number-Avg)	3-38.0	4-36.0
Fumbles-Lost	2-1	0-0
Penalties-Yards	2-7	5-37
Possession Time	29:28	30:32
Third-Down Conversions	2 of 10	6 of 13
Fourth-Down Conversions	1 of 2	0 of 1
Red-Zone Scores-Chances	4-4	4-4
Sacks By: Number-Yards	3-13	3-15

INDIVIDUAL STATS

RUSHING: (UNI) Dom Williams 16-82; Theo Day 9-26; Tyler Hoosman 7-13; Sam Schnee 1-1. (MSU) Tobias Little 10-34; Kevon Latulas 8-14; Jason Shelley 13-12; TEAM 1-(-1).

PASSING: (UNI) Theo Day 17-30-2-238. (MSU) Jason Shelley 22-33-0-320.

RECEIVING: (UNI) Deion McShane 6-86; Sam Schnee 5-60; Isaiah Weston 2-29; Tyler Hoosman 2-20; Dom Williams 1-26; Tysen Kershaw 1-17. (MSU) Tyrone Scott 4-54; Naveon Mitchell 3-74; Terique Owens 3-39; Kevon Latulas 3-29; Isaac Smith 2-30; Xavier Lane 2-28; Jordan Murray 2-15; Tobias Little 2-10; Ron Tiavaasue 1-41.

TOTAL TACKLES: (UNI) Jared Brinkman 8; Austin Evans 7; Korby Sander 7; Ca Houghtelling 6; Stefan Black II 5; Alfonzo Lambert 5. (MSU) Ferrin Manuleleua 9; Tylar Wiltz 8; Kevin Ellis 7; Kyriq McDonald 6; Montrae Braswell 6; Lemondre Joe 5; Titus Wall 5; Eric Johnson 4.

GAME INFO

Stadium: Robert W. Plaster Stadium || Attendance: 9,173. Kickoff: 2:05 p.m. || Total Elapsed Time: 3:04 Referee: Referee: Adams, Aaron; Umpire: Wohlers, Keith; Linesman: Hanson, Gordon; Line judge: Lively, Scott; Back judge: Dingmann, Kurt; Field judge: Brunet, Brad; Side judge: Surmin, Leanne. Temperature: 45 || Wind: W 7 || Weather: Sunny.

BEAR NOTES

- Jason Shelley 55-yard TD pass to Naveon Mitchell with 58 seconds remaining secures Bears win.
- Shelley's 4th, game-winning, fourth-quarter scoring drive of the season.
- Bears no turnovers, three takeaways.
- Jose Pizano 2/2 FG (30, 38)
- MSU's 6th conference win for second time in school history (1978) and completes 5-0 regular home season
- Shelley (320 yards) breaks MSU single-season passing record.

(14) MISSOURI STATE 55, DIXIE STATE 24 Nov. 20, 2021 at St. George, Utah

Score by Quarters	1	2	3	4	Score
Missouri State	. 3	24	14	14	55
Dixie State	. 3	0	7	14	24

SCORING SUMMARY

- st 13:01 MSU Jose Pizano 39 yd field goal, 6-53 1:59 08:18 DSU Brooksby 45 yd field goal, 12-47 4:43
- 12:38 MSU Tobias Little 7 yd run (Jose Pizano kick), 13-70 5:03
 09:58 MSU Jose Pizano 25 yd field goal, 5-63 1:20
- 08:18 MSU Kevon Latulas 68 yd run (Jose Pizano kick), 1-68 0:14 06:50 MSU Kevon Latulas 7 yd run (Jose Pizano kick), 3-50 0:34
- 3rd 06:18 MSU Jason Shelley 12 yd run (Jose Pizano kick), 9-68 4:57
 05:57 MSU Lemondre Joe 38 yd interception ret (Jose Pizano kick)
 01:41 DSU Tracy 4 yd run (Day kick), 9-75 4:16
- 4th 13:25 MSU N.Mitchell 6 pass from J.Shelley (Pizano kck) 6-75 3:16
 06:32 DSU Veach 13 yd pass from Tracy (Day kick), 12-92 3:30
 03:19 DSU Perkins 95 yd interception return (Day kick)
 - 03:14 MSU Steven Ward 57 yd kickoff return (Jose Pizano kick)

TEAM STATS	MSU	DSU
FIRST DOWNS	26	21
RUSHES-YARDS (NET)	36-297	36-75
PASSING YDS (NET)	277	307
Passes Att-Comp-Int	29-15-1	49-24-1
TOTAL OFFENSE PLAYS-YARDS	65-574	85-382
Fumble Returns-Yards	0-0	0-0
Punt Returns-Yards	1-2	0-0
Kickoff Returns-Yards	4-122	3-68
Interception Returns-Yards	1-38	1-95
Punts (Number-Avg)	3-42.7	4-39.2
Fumbles-Lost	1-0	3-1
Penalties-Yards	6-69	3-25
Possession Time	28:50	31:10
Third-Down Conversions	4 of 11	12 of 22
Fourth-Down Conversions	1 of 1	2 of 4
Red-Zone Scores-Chances	5-6	2-2
Sacks By: Number-Yards	4-14	2-11

INDIVIDUAL STATS

RUSHING: (MSU) Kevon Latulas 8-162; Tobias Little 9-32; Tywuan Lee 5-30; Jason Shelley 6-28; Myron Mason 4-27; D'Vontae Key 1-17; Jake VanDyne 2-3; TEAM 1-(-2). (DSU) Drew Kannely-Robles 22-78; David Fisher 2-2; Kobe Tracy 9-1; Quah Conley 2-1; TEAM 1-(-7).

PASSING: (MSU) Jason Shelley 13-24-0-251; Jake Van-Dyne 2-5-1-26. (DSU) Kobe Tracy 24-49-1-307.

RECEIVING: (MSU) Tyrone Scott 8-174; Jordan Murray 2-50; Naveon Mitchell 2-12; Cairo Payne 1-16; Tobias Little 1-15; D'Vontae Key 1-10. (DSU) Keith Davis 7-146; Rickie Johnson 5-43; Devien Osborne 3-53; Michael Moten 3-34; Cade Veach 2-14; Drew Kannely-Robles 2-5; David Fisher 1-13; Quali Conley 1-(-1).

TOTAL TACKLES:(MSU) Tylar Wiltz 7; Kevin Ellis 6; Lemondre Joe 5; Ferrin Manuleleua 4. (DSU) Tyrell Grayson 12; Malaki Malaki 6; Micah Gardner 4; Isaac Fotu 4; Bradley Brown 4; Kae Smith Bjgnowicz 4.

GAME INFO

Stadium: Greater Zion Stadium || Attendance: 2,794. Kickoff: 7:05 p.m. (MT) || Total Elapsed Time: 3:25 Referee: Referee: Marcus Thorton; Umpire: Scott Johnson; Linesman: Jeremy Jolles; Line judge: Keith Laurant; Back judge: Joe Wise; Field judge: Tom Drzazgowski; Side judge: Patrick Herron; Temperature: 57 || Wind: S 15 || Weather: Clear, Crisp.

BEAR NOTES

- Jason Shelley eclipses 3,000 season passing yards and records 11th straight 200-yard game (251).
- Kevon Latulas 8 carries, 162 yards, 2 TD, MVFC New-comer of Week. 68-vard TD run from scrimmage.
- Tyrone Scott 8 receptions for 174 yards, breaks MSU single-season receiving record and eclipses 1,000 yds.
- Jose Pizano 2/2 FG (39, 25), 7/7 PAT, 13 points, MVFC Special Teams Player of the Week
- Bears season-high 574 total yards; 8th win.

(13) UT MARTIN 32, (10) MISSOURI STATE 31 NOV. 27, 2021 AT SPRINGFIELD, MISSOURI

Score by Quarters	1	2	3	4	Score
UT Martin	.31	16	7	6	32
Missouri State	7	10	14	0	31

SCORING SUMMARY

- st 04:15 UTM Larco, Tyler 33 yd field goal, 9-58 3:53
- 02:17 MSU Tiavaasue 4 pass fm J.Shelley (Pizano kick), 4-75 1:58
 2nd 14:48 UTM Roberts 6 pass from Winn (kick blockd), 3-5 1:02
 07:14 MSU Tobias Little 2 yd run (Jose Pizano kick), 10-40 4:06
 - 01:52 UTM Peyton Logan, 14 yd run (Larco,Tyler kick), 6-61 3:04 00:55 UTM Tyler Larco, 26 yd field goal, 5-27 0:51 00:00 MSU Jose Pizano 47 yd field goal, 5-16 0:28
- 3rd 05:48 MSU Latulas 4 yd pass f/ Shelley (Pizano kick), 6-75 2:45 03:15 UTM Wallace,Zak 14 yd run (Tyler Larco kick), 6-88 2:27
- 00:18 MSU X Lane 29 yd pass f/ Shelley (Pizano kick), 7-67 2:55 4th 03:36 UTM D Williams 37 yd pass from Winn (pass fail), 1-37 0:08

TEAM STATS	UTM	MSU
FIRST DOWNS	19	17
RUSHES-YARDS (NET)	35-89	30-119
PASSING YDS (NET)	272	279
Passes Att-Comp-Int	43-23-1	42-22-3
TOTAL OFFENSE PLAYS-YARDS	78-361	72-398
Fumble Returns-Yards	0-0	0-0
Punt Returns-Yards	1-5	4-30
Kickoff Returns-Yards	1-18	3-66
Interception Returns-Yards	3-10	1-28
Punts (Number-Avg)	9-41.2	6-47.0
Fumbles-Lost	2-0	4-3
Penalties-Yards	5-50	5-60
Possession Time	31:44	28:16
Third-Down Conversions	4 of 17	3 of 14
Fourth-Down Conversions	1 of 2	2 of 3
Red-Zone Scores-Chances	5-5	3-3
Sacks By: Number-Yards	3-15	2-15

INDIVIDUAL STATS

RUSHING: (UTM) Peyton Logan 12-68; Zak Wallace 16-43; Marqwell Odom 1-(-3); Dresser Winn 4-(-8); TEAM 2-(-11). (MSU) Jason Shelley 13-93; Tobias Little 9-11; Kevon Latulas 4-8; Celdon Manning 4-7.

PASSING: (UTM) Dresser Winn 23-43-1-272. (MSU) Jason Shelley 22-42-3-279.

RECEIVING: (UTM) Donnel Williams 7-178; Marqwell Odom 5-(-2); Rod Williams II 3-65; Zoe Roberts 3-13; Peyton Logan 3-11; Deray Lawrence 1-11; Zak Wallace 1(-4); (MSU) Xavier Lane 7-110; Tyrone Scott 6-71; Tobias Little 2-7; Kevon Latulas 2-4; Isaac Smith 1-56; Cairo Payne 1-13; Jordan Murray 1-9; Celdon Manning 1-5; Ron Tiavassue 1-4

TOTAL TACKLES: (UTM) Shaw Shamburger 7; Austin Pickett 6; Oshae Baker 5; Carson Evans 5; Deven Sims 5; D'Carr Stephens 5; Tevin Shipp 4. (MSU) Tylar Wiltz 14; Eric Johnson 11; Kyriq McDonald 9; Tyler Lovelace 6; Lemondre Joe 5; Montrae Braswell 5.

GAME INFO

Stadium: Robert W. Plaster Stadium || Attendance: 5,072. Kickoff: 3:02 p.m. || Total Elapsed Time: 6:41 Referee: Referee: Todd Boyd; Umpire: Jonathan Kirk; Linesman: Gary Corvello; Line judge: Nate Long; Back judge: Steve Wood; Field judge: Scott Browder; Side judge: Eryc Dykes. Temperature: 63 || Wind: W 11 || Weather: Sunny.

- Two fourth-quarter interceptions by UTM spoil Bears lead and first NCAA home game since 1990. Skyhawks score winning TD with 3:36 left after pick sets them up at MSU 37.
- Jason Shelley 22-for-42 for 279 yards, 3 TDs, seasonhigh 3 interceptions; 93 rushing yards on 12 carries.
- Xavier Lane 7 receptions, 110 yards, 1 TD
- Bears outgain UTM by 398-361 margin, including 145-132 on the ground.
- Tylar Wiltz (14 stops) and Eric Johnson (11) lead MSU defense in final Bears appearances, including INT by Wiltz.



2021 MVFC FINAL TEAM LEADERS

SCORING OFFENSE	G					DXP	Saf	Pts	Avg	
Missouri State North Dakota State	12 15	50 66	21 21	46 61	1 1	0 0	0 2	411 511	34.2 34.1	
South Dakota State	15	64	17	67	0	1	0	504	33.6	
Southern Illinois	13	44	18	44	2	0	0	366	28.2	
South Dakota Northern Iowa	12 12	41 34	13 20	39 33	0	0	0 1	324 299	27 24.9	
Youngstown State	10	32	8	29	1	0	0	247	24.9	
North Dakota	11	34	10	31	2	0	0	269	24.5	
Western Illinois	11	35	8	32	1	0	0	268	24.4	
llinois State ndiana State	11 11	26 22	7 6	25 19	0	0	0	20 175	18.4 15.9	
CORING DEFENSE	G	TD	FG	ΧP	2X	PDXP	Saf	Pts	Avg	
lorth Dakota State	15	19	11	18	0	0	1	167	11.1	
South Dakota State Northern Iowa	15 12	31 22	13 21	33 21	0	0	1 0	260 216	17.3 18	
lorth Dakota	11	27	11	26	1	0	0	223	20.3	
South Dakota	12	30	13	29	0	0	0	248	20.7	
linois State	11	32	7	29	2	0	0	246	22.4	
Southern Illinois	13 12	38 40	10 13	40 31	0 2	0 0	0 0	298 314	22.9 26.2	
ndiana State	11	42	13	39	0	0	0	330	30	
oungstown State Vestern Illinois	10 11	47 56	8 12	42 55	2	1 0	0	354 427	35.4 38.8	
OTAL OFFENSE outh Dakota State	G 15	Rush 3183	3434	9		ards 6617	6.9	64	YPG 441.1	
lissouri State	12	1832	3399			5231	6.2	45	435.9	
orth Dakota State	15	4209	2263			6472 5415	6.9 5.9	65	431.5	
outhern Illinois Iorth Dakota	13 11	2085 1793	3330 2641			5415 4434	5.9	48 33	416.5 403.1	
outh Dakota	12	2049	2479			4528	5.6	38	377.3	
orthern Iowa	12	1686	2679	7	78	4365	5.6	32	363.8	
/estern Illinois	11	683	3310			3993	5.3	32	363	
oungstown State ndiana State	10 11	2072 1228	1339 1952			3411 3180	5.1 4.7	32 20	341.1 289.1	
inois State	11	1403	1373			2776	4.5	23	252.4	
OTAL DEFENSE		Rush							YPG	
orth Dakota State	15 12	1314 1047	2657		396 326	3971	4.4 4.4	18 21	264.7	
orthern Iowa orth Dakota	11	1554			620 682	3666 3740	5.5	27	305.5 340	
outh Dakota	12	1451			785	4127	5.3	29	343.9	
outh Dakota State	15	1648				5263	5.2	37	350.9	
linois State	11	1512			761	3865	5.1	29	351.4	
outhern Illinois	13 12	2332 1527	2420 292		905 8 05	4752 4452	5.3 5.5	39 38	365.5 371	
ndiana State	11	1950	2516		45	4466	6	40	406	
Vestern Illinois oungstown State	11 10	2307 2215	2705 2523		746 864	5012 4738	6.7 7.1	54 47	455.6 473.8	
USHING OFFENSE	G		\tt		ds	Avg			YPG	
lorth Dakota State	15	67			us 209	6.2		5	280.6	
outh Dakota State	15	55			83	5.8		3	212.2	
oungstown State	10	43)72	4.8		1	207.2	
outh Dakota orth Dakota	12 11	49 37)49 793	4.1 4.8		0 4	170.8 163.0	
outern Illinois	13	47			95	4.4		0	160.4	
lissouri State	12	43			332	4.2		3	152.7	
lorthern Iowa	12	43			886	3.9		5	140.5	
linois State	11 11	39			103	3.6 3.5		4 0	127.5 111.6	
Vestern Illinois	11	34 27			228 83	2.5		9	62.1	
USHING DEFENSE	G		tt	Ya	rds	Avg		D	YPG	
lorthern Iowa	12	4	15	10)47	2.5	1	1	87.3	
orth Dakota State	15	45			314	2.9		6	87.6	
outh Dakota State outh Dakota	15 12	50 41			348 151	3.3 3.5		5 3	109.9 120.9	
lissouri State	12	40			527	3.8		7	127.3	
linois State	11	42			512	3.5		4	137.5	
lorth Dakota	11		36		554	4		9	141.3	
ndiana State Soutern Illinois	11 13	41 53			950 332	4.7 4.3		7	177.3 179.4	
Vestern Illinois	11	42			307	5.4		8	209.7	
oungstown State	10	34	1 5	22	215	6.4	2	2	221.5	
ASS OFFENSE	G					Yds			YPG	
/estern Illinois	11	482 3 412 2	315 1	4	65.4	3310	6.9	23 22		
Missouri State Southern Illinois		439 2								
lorth Dakota	11								240.1	
South Dakota State		404 2	253	7	62.6	3434	8.5	31	228.9	
Northern Iowa		345								
South Dakota State ndiana State		314 °				2479 1952		18 10	206.6 177.5	
North Dakota State	15	257	159	7	61.9	2263	8.8	20	150.9	
oungstown State	10	238	138 1	1	58	1339	5.6	11	133.9	
linois State		224							124.8	
	G	Att C	mp I	nt	Pct.	Yds	Avg		Yds/G	
	15	437 1	251 1	4	57 4					
North Dakota State	15	437 2 367 2							177.1 186.2	
North Dakota State Southern Illinois North Dakota	15 13 11	367 2 296	223 1 186 1	6 2	60.4 62.8	2420 2186	6.6 7.4	16 18	186.2 198.7	
PASS DEFENSE NNorth Dakota State Southern Illinois North Dakota Illinois State	15 13 11	367 2	223 1 186 1	6 2	60.4 62.8	2420 2186	6.6 7.4	16 18	186.2 198.7	

Northern Iowa			248 14	60.1	2619	6.4	10	218.3	
South Dakota	12	373 2	246 10	66	2676	7.2	16	223.0	
Indiana State	11	327 1	190 11	58.1	2516	7.7	23	228.7	
South Dakota State			305 21	60		7.2		241.0	
Missouri State		399 2				7.3			
				54.4				243.8	
Western Illinois		319 2		63.9		8.5	26	245.9	
Youngstown State	10	319 1	195 9	61.1	2523	7.9	25	252.3	
PASS EFFICIENCY	G	Δti	Cmp	Int	Pct	Yds	TD	Effic	
North Dakota State	15			7	61.9	2263	20	156.1	
South Dakota State	15			7	62.6	3434	31	155.9	
South Dakota	12	2 314	199	9	63.4	2479	18	142.9	
Southern Illinois	13	3 439	271	12	61.7	3330	28	141	
Missouri State	12			11	58.3	3399	22	139.8	
North Dakota	11			7	64.4	2641	19	134.2	
Western Illinois	11			14	65.4	3310	23	130	
Northern Iowa	12	345	187	15	54.2	2679	17	127	
Youngstown State	10			11	58	1339	11	111.3	
Illinois State	11			7	51.8	1373	9	110.3	
Indiana State	11	337	196	11	58.2	1952	10	110.1	
PASS DEF. EFFICIEN	ICY G	Att	Cmp	Int	Pct	Yds	TD	Effic	
North Dakota State	15	437	251	14	57.4	2657	12	111.2	
Northern Iowa	12	2 411		14	60.3	2619	10	115.1	
	13			16		2420			
Southern Illinois					60.8		16	121.8	
Missouri State	12			15	54.5	2925	21	125.8	
South Dakota State	15	5 505	303	21	60	3615	22	126.2	
Illinois State	11	332	197	12	59.3	2353	15	126.6	
South Dakota	12			10	66	2676	16	135.0	
North Dakota	11			12	62.8	2186	18	136.8	
Indiana State	11			11	58.1	2516	23	139.2	
Youngstown State	10			9	61.1	2523	25	147.8	
Western Illinois	11	319	204	6	63.9 2	27005	26	158.3	
KICKOFF RETURNS		G	R	et	Yds	т	D.	Avg	
South Dakota		12	2				1		
					560			28.0	
Missouri State		12		3	766		2	23.2	
Youngstown State		10	2	:3	499		0	21.7	
Indiana State		11	2	9	616		0	21.2	
North Dakota State		15	2	6	550		0	21.2	
North Dakota		11	3		653		0	21.1	
South Dakota State		15	3		583		0	18.8	
Southern Illinois		13		9	357		0	18.8	
Northern Iowa		12	1	8	322		0	17.9	
Illinois State		11	1	8	311		0	17.3	
Western Illinois		11		9	462		0	15.9	
Western millors		- 11		.5	402		U	13.9	
								Avg	
PUNT RETURN AVG		G	R	et	Yds		D.	7.9	
North Dakota State		G 15		et :6	Yds 333		บ 1	12.8	
North Dakota State		15	2	6	333		1	12.8	
North Dakota State South Dakota		15 12	2	6	333 140		1	12.8 10.0	
North Dakota State South Dakota Indiana State		15 12 11	2 2 1	6 6 4	333 140 95		1 1 0	12.8 10.0 7.3	
North Dakota State South Dakota Indiana State Youngstown State		15 12 11 10	2 2 1 1	66 64 3	333 140 95 49		1 1 0 0	12.8 10.0 7.3 7.0	
North Dakota State South Dakota Indiana State		15 12 11	2 2 1 1	6 6 4	333 140 95		1 1 0	12.8 10.0 7.3	
North Dakota State South Dakota Indiana State Youngstown State		15 12 11 10	2 2 1 1	66 64 3	333 140 95 49		1 1 0 0	12.8 10.0 7.3 7.0	
North Dakota State South Dakota Indiana State Youngstown State North Dakota Southern Illinois		15 12 11 10 11	2 2 1 1 7	66 66 4 3 7	333 140 95 49 74		1 1 0 0 0 0	12.8 10.0 7.3 7.0 6.7 6.3	
North Dakota State South Dakota Indiana State Youngstown State North Dakota Southern Illinois Northern Iowa		15 12 11 10 11 13	2 2 1 1 1	66 64 3 7 1	333 140 95 49 74 82 156		1 1 0 0 0 0 0 0 0 0 0 0 0 0 0 0 0 0 0 0	12.8 10.0 7.3 7.0 6.7 6.3 4.9	
North Dakota State South Dakota Indiana State Youngstown State North Dakota Southern Illinois Northern Iowa South Dakota State		15 12 11 10 11 13 12 15	2 2 1 1 1 1 3	66 64 3 7 1 3	333 140 95 49 74 82 156 79		1 1 0 0 0 0 0 0 1	12.8 10.0 7.3 7.0 6.7 6.3 4.9 4.6	
North Dakota State South Dakota Indiana State Youngstown State North Dakota Southern Illinois Northern Iowa South Dakota State Illinois State		15 12 11 10 11 13 12 15	2 2 1 1 1 1 1 3 1	66 66 4 3 7 1 3 2 7	333 140 95 49 74 82 156 79 37		1 1 0 0 0 0 0 0 0 1 0 0 0 0 0 0 0 0 0 0	12.8 10.0 7.3 7.0 6.7 6.3 4.9 4.6 4.1	
North Dakota State South Dakota Indiana State Youngstown State North Dakota Southern Illinois Northern Iowa South Dakota State Illinois State Missouri State		15 12 11 10 11 13 12 15 11	2 2 1 1 1 1 3 1	66 4 3 7 1 3 2 7	333 140 95 49 74 82 156 79 37 63		1 1 0 0 0 0 0 0	12.8 10.0 7.3 7.0 6.7 6.3 4.9 4.6 4.1 3.2	
North Dakota State South Dakota Indiana State Youngstown State North Dakota Southern Illinois Northern Iowa South Dakota State Illinois State		15 12 11 10 11 13 12 15	2 2 1 1 1 1 3 1	66 66 4 3 7 1 3 2 7	333 140 95 49 74 82 156 79 37		1 1 0 0 0 0 0 0 0 1 0 0 0 0 0 0 0 0 0 0	12.8 10.0 7.3 7.0 6.7 6.3 4.9 4.6 4.1	
North Dakota State South Dakota Indiana State Youngstown State North Dakota Southern Illinois Northern Iowa South Dakota State Illinois State Missouri State		15 12 11 10 11 13 12 15 11	2 2 1 1 1 1 3 1	66 4 3 7 1 3 2 7	333 140 95 49 74 82 156 79 37 63		1 1 0 0 0 0 0 0	12.8 10.0 7.3 7.0 6.7 6.3 4.9 4.6 4.1 3.2	
North Dakota State South Dakota Indiana State Youngstown State North Dakota Southern Illinois Northern Iowa South Dakota State Illinois State Missouri State Western Illinois	G	15 12 11 10 11 13 12 15 11 12	2 2 1 1 1 1 3 1 1 8	66 44 3 7 1 3 2 7 9	333 140 95 49 74 82 156 79 37 63 31		1 1 0 0 0 0 0 0 0 0 0	12.8 10.0 7.3 7.0 6.7 6.3 4.9 4.6 4.1 3.2 2.4	
North Dakota State South Dakota Indiana State Youngstown State North Dakota Southern Illinois Northern Iowa South Dakota State Illinois State Wissouri State Western Illinois PUNTING	G N	15 12 11 10 11 13 12 15 11 12 11	2 2 1 1 1 1 3 1 8 2	66 44 3 7 1 3 2 7 9	333 140 95 49 74 82 156 79 37 63 31	Avg	1 1 1 0 0 0 0 0 0 0 0 0 0 0 0 0 0 0	12.8 10.0 7.3 7.0 6.7 6.3 4.9 4.6 4.1 3.2 2.4	
North Dakota State South Dakota Indiana State Youngstown State North Dakota Southern Illinois Northern Iowa South Dakota State Illinois State Missouri State Western Illinois PUNTING Missouri State	12	15 12 11 10 11 13 12 15 11 12 11	2 2 1 1 1 1 3 1 8 2 2 ards	66 4 3 7 1 3 2 7 9 0 Avg.	333 140 95 49 74 82 156 79 37 63 31 PR 106	Avg 2.0	1 1 1 0 0 0 0 0 0 0 0 0 0 0 0 0 0 0 0 0	12.8 10.0 7.3 7.0 6.7 6.3 4.9 4.6 4.1 3.2 2.4 Net/P	
North Dakota State South Dakota Indiana State Youngstown State North Dakota Southern Illinois Northern Iowa South Dakota State Illinois State Missouri State Western Illinois PUNTING Missouri State Illinois State	12 11	15 12 11 10 11 13 12 15 11 12 11 10 . Y	2 2 2 1 1 1 1 1 1 3 3 1 1 5 2 2 2 2 2 2 2 2 2 2 3 5 8 3 3 0 9 3	66 66 4 3 7 1 3 2 7 9 0 0 Avg. 45.3 44.2	333 140 95 49 74 82 156 79 37 63 31 PR 106 132	Avg 2.0 1.9	1 1 1 0 0 0 0 0 0 0 0 0 0 0 0 0 0 0 1 1 0	12.8 10.0 7.3 7.0 6.7 6.3 4.9 4.6 4.1 3.2 2.4 Net/P 42.9 41.2	
North Dakota State South Dakota Indiana State Youngstown State North Dakota Southern Illinois Northern Iowa South Dakota State Illinois State Missouri State Western Illinois PUNTING Missouri State	12 11	15 12 11 10 11 13 12 15 11 12 11 10 . Y	2 2 2 1 1 1 1 1 1 1 3 3 1 1 5 2 2 2 2 2 2 2 3 5 8 3 3 0 9 3	66 4 3 7 1 3 2 7 9 0 Avg.	333 140 95 49 74 82 156 79 37 63 31 PR 106 132 51	Avg 2.0	1 1 1 0 0 0 0 0 0 0 0 0 0 0 0 0 0 0 0 0	12.8 10.0 7.3 7.0 6.7 6.3 4.9 4.6 4.1 3.2 2.4 Net/P 42.9 41.2 40.7	
North Dakota State South Dakota Indiana State Youngstown State North Dakota Southern Illinois Northern Iowa South Dakota State Illinois State Missouri State Western Illinois PUNTING Missouri State Illinois State	12 11 13	15 12 11 10 11 13 12 15 11 12 11 10 . Y 52	2 2 1 1 1 1 3 1 1 8 2 2 ards 2358 3093 2270	66 66 4 3 7 1 3 2 7 9 0 0 Avg. 45.3 44.2	333 140 95 49 74 82 156 79 37 63 31 PR 106 132 51	Avg 2.0 1.9	1 1 1 0 0 0 0 0 0 0 0 0 0 0 0 0 0 0 1 1 0	12.8 10.0 7.3 7.0 6.7 6.3 4.9 4.6 4.1 3.2 2.4 Net/P 42.9 41.2	
North Dakota State South Dakota Indiana State Youngstown State North Dakota Southern Illinois Northern Iowa South Dakota State Illinois State Western Illinois PUNTING Missouri State Illinois State South Dakota South Dakota	12 11 13 12	15 12 11 10 11 13 12 15 11 12 11 10. Y : 52 70 54	2 2 2 2 1 1 1 1 1 1 1 1 3 1 1 1 1 1 1 1	66 66 44 3 7 1 1 3 2 7 9 0 Avg. 45.3 44.2 42.0 43.3	333 140 95 49 74 82 156 79 37 63 31 PR 106 132 51 95	Avg 2.0 1.9 0.9 1.6	1 1 1 0 0 0 0 0 0 0 0 0 0 0 0 0 0 0 0 0	12.8 10.0 7.3 7.0 6.7 6.3 4.9 4.6 4.1 3.2 2.4 Net/P 42.9 41.2 40.7 40.7	
North Dakota State South Dakota Indiana State Youngstown State North Dakota Southern Ilinois Northern Iowa South Dakota State Illinois State Missouri State Western Illinois PUNTING Missouri State Illinois State Southern Illinois South Dakota South Dakota State	12 11 13 12 15	15 12 11 10 11 13 12 15 11 11 12 11 11 10 10. Yiii 17 17 15 11 11 12 11 11 11 11 11 11 11 11 11 11	2 2 2 1 1 1 1 1 1 1 1 1 1 1 1 1 1 1 1 1	66 66 44 33 7 11 3 2 2 7 9 0 0 Avg. 44.2 42.0 43.3 42.1	333 140 95 49 74 82 156 79 37 63 31 PR 106 132 51 95 58	Avg 2.0 1.9 0.9 1.6 1.3	11 10 00 00 00 00 00 00 00 00 00 00 00 0	12.8 10.0 7.3 7.0 6.7 6.3 4.9 4.6 4.1 3.2 2.4 Net/P 42.9 41.2 40.7 40.7 40.3	
North Dakota State South Dakota Indiana State Youngstown State North Dakota Southern Illinois Northern Iowa South Dakota State Illinois State Missouri State Western Illinois PUNTING Missouri State Illinois State Illinois State Southern Illinois South Dakota South Dakota South Dakota South Dakota State Youngstown State	12 11 13 12 15 10	15 12 11 10 11 13 12 15 11 11 12 11 11 11 11 11 11 11 11 11 11	2 2 2 1 1 1 1 1 1 1 1 1 1 1 1 1 1 1 1 1	66 66 44 33 77 11 33 22 77 90 00 Avg. 44.2 42.0 43.3 42.1 44.9	333 140 95 49 74 82 156 79 37 63 31 PR 106 132 51 95 58 121	Avg 2.0 1.9 0.9 1.6 1.3 2.3	1 1 1 0 0 0 0 0 0 0 0 0 0 0 0 0 0 0 0 0	12.8 10.0 7.3 7.0 6.7 6.3 4.9 4.6 4.1 3.2 2.4 Net/P 42.9 40.7 40.3 38.1	
North Dakota State South Dakota Indiana State Youngstown State Youngstown State North Dakota Southern Illinois Northern Iowa South Dakota State Illinois State Western Illinois PUNTING Missouri State Illinois State Southern Illinois South Dakota State Southern Illinois South Dakota	12 11 13 12 15 10 11	15 12 11 10 11 13 12 15 11 11 10 15 11 11 11 11 11 11 11 11 11 11 11 11	2 2 2 1 1 1 1 1 1 3 3 1 1 5 2 2 3 5 8 3 0 9 3 2 2 7 9 8 1 8 1 1 2 1 8 0 1 7 3 6	66 66 44 33 77 11 33 22 77 90 00 Avg. 44.2 42.0 43.3 42.1 41.9 40.4	333 140 95 49 74 82 156 79 37 63 31 PR 106 132 51 95 58 121 44	Avg 2.0 1.9 0.9 1.6 1.3 2.3 1.0	1 1 1 0 0 0 0 0 0 0 0 0 0 0 0 0 0 0 0 0	12.8 10.0 7.3 7.0 6.7 6.3 4.9 4.6 4.1 3.2 2.4 Net/P 42.9 41.2 40.7 40.3 38.1 38.0	
North Dakota State South Dakota Indiana State Youngstown State North Dakota Southern Illinois Northern Iowa South Dakota State Illinois State Missouri State Western Illinois PUNTING Missouri State Illinois State Southern Illinois South Dakota State Youngstown State Youngstown State North Dakota Western Illinois	12 11 13 12 15 10 11	15 12 11 10 11 13 12 15 11 11 12 11 11 10	2 2 2 1 1 1 1 1 1 1 1 1 1 1 1 1 1 1 1 1	66 66 44 33 7 11 33 22 7 9 0 0 Avg. 45.3 42.1 44.2 44.2 44.0 43.3 42.1 41.9 40.4	333 140 95 49 74 82 156 79 37 63 31 PR 106 132 51 95 58 121 44 156	Avg 2.0 1.9 0.9 1.6 1.3 2.3 1.0 2.3	1 1 1 0 0 0 0 0 0 0 0 0 0 0 0 0 0 0 0 0	12.8 10.0 7.3 7.0 6.3 4.9 4.6 4.1 3.2 2.4 Net/P 42.9 41.2 40.7 40.7 40.3 38.1 38.0 37.1	
North Dakota State South Dakota Indiana State Youngstown State North Dakota Southern Illinois Northern Iowa South Dakota State Illinois State Missouri State Western Illinois PUNTING Missouri State Illinois State Illinois State Southern Illinois South Dakota South Dakota South Dakota South Dakota State Youngstown State North Dakota Western Illinois Northern Iowa	12 11 13 12 15 10 11 11 12	15 12 11 10 11 13 12 15 11 11 12 11 11 11 11 11 11 11 11 11 11	2 2 2 1 1 1 1 1 1 1 1 1 1 1 1 1 1 1 1 1	66 66 44 33 7 11 33 22 7 90 0 Avg. 45.3 42.1 41.9 40.4 39.7 38.3	333 140 95 49 74 82 156 79 37 63 31 PR 106 132 51 95 58 121 44 156 54	Avg 2.0 1.9 0.9 1.6 1.3 2.3 1.0 2.3 0.8	1 1 1 0 0 0 0 0 0 0 0 0 0 0 0 0 0 0 0 0	12.8 10.0 7.3 7.0 6.7 6.3 4.9 4.6 4.1 3.2 2.4 Net/P 42.9 41.2 40.7 40.3 38.1 38.1 37.1 36.8	
North Dakota State South Dakota Indiana State Youngstown State North Dakota Southern Illinois Northern Iowa South Dakota State Illinois State Missouri State Western Illinois PUNTING Missouri State Illinois State Southern Illinois South Dakota State Youngstown State Youngstown State North Dakota Western Illinois	12 11 13 12 15 10 11 11 12	15 12 11 10 11 13 12 15 11 11 12 11 11 11 11 11 11 11 11 11 11	2 2 2 1 1 1 1 1 1 1 1 1 1 1 1 1 1 1 1 1	66 66 44 33 7 11 33 22 7 9 0 0 Avg. 45.3 42.1 44.2 44.2 44.0 43.3 42.1 41.9 40.4	333 140 95 49 74 82 156 79 37 63 31 PR 106 132 51 95 58 121 44 156	Avg 2.0 1.9 0.9 1.6 1.3 2.3 1.0 2.3	1 1 1 0 0 0 0 0 0 0 0 0 0 0 0 0 0 0 0 0	12.8 10.0 7.3 7.0 6.3 4.9 4.6 4.1 3.2 2.4 Net/P 42.9 41.2 40.7 40.7 40.3 38.1 38.0 37.1	
North Dakota State South Dakota Indiana State Youngstown State North Dakota Southern Illinois Northern Iowa South Dakota State Illinois State Missouri State Western Illinois PUNTING Missouri State Illinois State Illinois State Southern Illinois South Dakota South Dakota South Dakota South Dakota State Youngstown State North Dakota Western Illinois Northern Iowa	12 11 13 12 15 10 11 11 12 15	15 12 11 10 11 13 12 15 11 11 11 11 11 11 11 11 11 11 11 11	2 2 2 2 1 1 1 1 1 1 1 1 1 1 1 1 1 1 1 1	66 66 44 33 7 11 33 22 7 90 0 Avg. 45.3 42.1 41.9 40.4 39.7 38.3	333 140 95 49 74 82 156 79 37 63 31 PR 106 132 51 95 58 121 44 156 54	Avg 2.0 1.9 0.9 1.6 1.3 2.3 1.0 2.3 0.8	1 1 1 0 0 0 0 0 0 0 0 0 0 0 0 0 0 0 0 0	12.8 10.0 7.3 7.0 6.7 6.3 4.9 4.6 4.1 3.2 2.4 Net/P 42.9 41.2 40.7 40.3 38.1 38.1 37.1 36.8	
North Dakota State South Dakota Indiana State Youngstown State North Dakota Southern Illinois Northern Iowa South Dakota State Illinois State Illinois State Western Illinois PUNTING Missouri State Illinois State Illinois State Southern Illinois South Dakota State Youngstown State North Dakota Western Illinois Northern Iowa North Dakota State	12 11 13 12 15 10 11 11 12 15	15 12 11 10 11 13 12 15 11 11 11 11 11 11 11 11 11 11 11 11	2 2 2 2 1 1 1 1 1 1 1 1 1 1 1 1 1 1 1 1	66 66 44 33 7 1 1 3 2 2 7 9 0 0 Avg. 44.2 42.0 43.3 44.1 9 40.4 39.7 38.3 38.3 38.7	333 140 95 49 74 82 156 79 37 63 31 PR 106 132 51 95 58 121 44 156 54 112	Avg 2.0 1.9 0.9 1.6 1.3 2.3 0.8 2.2	1 1 0 0 0 0 0 0 0 0 0 0 0 0 0 0 0 0 0 0	12.8 10.0 7.3 7.0 6.7 6.3 4.9 4.6 4.1 3.2 2.4 Vet/P 42.9 40.7 40.3 38.1 38.0 37.1 38.8 35.8	
North Dakota State South Dakota Indiana State Youngstown State North Dakota Southern Illinois Northern Iowa South Dakota State Illinois State Illinois State Western Illinois PUNTING Missouri State Illinois State Illinois State Southern Illinois South Dakota State Youngstown State North Dakota Western Illinois Northern Iowa North Dakota State	12 11 13 12 15 10 11 11 12 15	15 12 11 10 11 13 12 15 11 12 11 11 10 10 11 11 12 11 11 12 11 11 12 11 11 12 11 11	2 2 2 2 1 1 1 1 1 1 1 1 1 1 1 1 1 1 1 1	66 66 44 33 7 1 1 3 2 2 7 9 0 0 Avg. 44.2 42.0 43.3 44.1 9 40.4 39.7 38.3 38.3 38.7	333 140 95 49 744 82 156 79 37 63 31 PR 106 132 51 95 58 121 44 156 54 112 259	Avg 2.0 1.9 0.9 1.6 1.3 2.3 1.0 2.3 8.2 2.3 3.8	1 1 0 0 0 0 0 0 0 0 0 0 0 0 0 0 0 0 0 0	12.8 10.0 7.3 7.0 6.7 6.3 4.9 4.6 4.1 3.2 2.4 Vet/P 42.9 40.7 40.3 38.1 38.0 37.1 38.8 35.8	
North Dakota State South Dakota Indiana State Youngstown State North Dakota Southern Illinois Northern Iowa South Dakota State Illinois State Illinois State Western Illinois PUNTING Missouri State Illinois State Illinois State Southern Illinois South Dakota State Youngstown State North Dakota Western Illinois Northern Iowa North Dakota State North Dakota State North Dakota State North Dakota State Illinois Northern Iowa North Dakota State Indiana State	12 11 13 12 15 10 11 11 12 15 11	15 12 11 10 11 11 12 15 11 11 12 11 11 12 11 11 12 11 11 12 11 11	2 2 2 2 2 2 2 2 2 2 2 2 2 2 2 2 2 2 2	66 66 4 3 7 7 1 3 2 7 9 0 0 Avg. 44.2 42.0 43.3 44.2 42.1 41.9 40.4 39.7 38.3 38.7 40.2	333 140 95 49 74 82 156 79 37 63 31 PR 106 132 51 95 58 121 44 156 54 112 259	Avg 2.0 1.9 0.9 1.6 1.3 2.3 1.0 2.3 3.8 Lost	11 11 00 00 00 00 00 00 00 00 00 00 00 0	12.8 10.0 7.3 7.0 6.7 6.3 4.9 4.6 4.1 3.2 2.4 40.7 40.7 40.3 38.1 38.0 35.8 35.8 35.3	
North Dakota State South Dakota Indiana State Youngstown State North Dakota Southern Illinois Northern Iowa South Dakota State Illinois State Missouri State Western Illinois PUNTING Missouri State Illinois State Southern Illinois State South Dakota State Youngstown State Youngstown State Youngstown State North Dakota Western Illinois Northern Iowa North Dakota State Indiana State Indiana State	12 11 13 12 15 10 11 11 12 15 11	15 12 11 10 11 13 12 15 11 11 12 15 11 11 12 15 11 11 12 15 11 11 12 15 11 11 12 11 11 11 12 11 11 11 11 11 11	2 2 2 2 2 2 2 2 2 2 2 2 2 2 2 2 2 2 2	66 66 43 37 71 32 27 79 00 Avg. 45.3 44.2 42.0 43.3 42.1 40.4 39.7 38.3 38.7 40.2	333 140 95 49 74 82 1566 79 37 63 31 PR 106 132 51 95 58 121 44 156 54 112 259	Avg 2.0 1.9 0.9 1.6 1.3 2.3 0.8 2.2 3.8 Lost	11 10 00 00 00 00 00 00 00 00 00 00 00 0	12.8 10.0 7.3 7.0 6.7 6.3 4.9 4.6 4.1 3.2 2.4 Net/P 42.9 41.2 40.7 40.3 38.1 38.0 35.8 35.8	
North Dakota State South Dakota Indiana State Youngstown State North Dakota Southern Illinois Northern Iowa South Dakota State Illinois State Missouri State Illinois State Illinois State Illinois State Illinois State Illinois State Southern Illinois South Dakota South Dakota South Dakota South Dakota South Dakota South Dakota Western Illinois Northern Iowa North Dakota State Indiana State TURNOVER MARGIN South Dakota State	12 11 13 12 15 10 11 11 12 15 11	15 12 11 10 11 13 12 15 11 11 11 11 11 11 11 11 11 11 11 11	2 2 2 2 1 1 1 1 1 1 1 1 1 1 1 1 1 1 1 1	66 66 43 37 71 13 32 77 90 00 Avg. 45.3 44.2 42.0 43.3 42.1 41.9 40.4 73 88.3 38.7 40.2	333 140 95 49 74 82 156 79 37 63 31 PR 106 132 51 95 58 121 44 156 54 112 259	Avg 2.0 1.9 0.9 1.6 1.3 2.3 1.0 2.3 3.8 2.2 3.8 Lost Tot 13	11 10 00 00 00 00 00 00 00 00 00 00 00 0	12.8 10.0 7.3 7.0 6.7 6.3 4.9 4.6 4.1 3.2 2.4 40.7 40.7 40.3 38.1 38.0 35.8 35.8 35.3	
North Dakota State South Dakota Indiana State Youngstown State North Dakota Southern Illinois Northern Iowa South Dakota State Illinois State Missouri State Western Illinois PUNTING Missouri State Illinois State Southern Illinois State South Dakota State Youngstown State Youngstown State Youngstown State North Dakota Western Illinois Northern Iowa North Dakota State Indiana State Indiana State	12 11 13 12 15 10 11 11 12 15 11	15 12 11 10 11 13 12 15 11 11 12 15 11 11 12 15 11 11 12 15 11 11 12 15 11 11 12 11 11 11 12 11 11 11 11 11 11	2 2 2 2 2 2 2 2 2 2 2 2 2 2 2 2 2 2 2	66 66 43 37 71 13 32 77 90 00 Avg. 45.3 44.2 42.0 43.3 42.1 41.9 40.4 73 88.3 38.7 40.2	333 140 95 49 74 82 1566 79 37 63 31 PR 106 132 51 95 58 121 44 156 54 112 259	Avg 2.0 1.9 0.9 1.6 1.3 2.3 0.8 2.2 3.8 Lost	11 10 00 00 00 00 00 00 00 00 00 00 00 0	12.8 10.0 7.3 7.0 6.7 6.3 4.9 4.6 4.1 3.2 2.4 Net/P 42.9 41.2 40.7 40.3 38.1 38.0 35.8 35.8	
North Dakota State South Dakota Indiana State Youngstown State North Dakota Southern Illinois Northern Iowa South Dakota State Illinois State Illinois State Western Illinois PUNTING Missouri State Illinois State Illinois State Illinois State South Dakota State South Dakota State Youngstown State North Dakota North Dakota State Indiana State TURNOVER MARGIN South Dakota State North Dakota State Indiana State	12 11 13 12 15 10 11 11 12 15 11	15 12 11 10 11 13 12 15 11 11 11 11 11 11 11 11 11 11 11 11	2 2 2 2 1 1 1 1 1 1 1 1 1 1 1 1 1 1 1 1	66 66 43 37 71 13 22 77 90 00 Avg. 45.3 44.2 44.2 44.3 342.1 41.9 40.4 338.3 38.7 40.2	333 140 95 49 74 82 1566 79 37 63 31 PR 106 132 51 95 58 121 112 259	Avg 2.0 1.9 0.9 1.6 1.3 2.3 1.0 2.3 3.8 Lost Tot 13 12	11 10 00 00 00 00 00 00 00 00 00 00 00 0	12.8 10.0 7.3 7.0 6.7 7.0 6.7 9.4 1.0 1.00 1.00 1.00 1.00 1.00 1.00 1.0	
North Dakota State South Dakota Indiana State Youngstown State North Dakota Southern Illinois Northern Iowa South Dakota State Illinois State Western Illinois PUNTING Missouri State Illinois State Southern Illinois South Dakota State Youngstown State Youngstown State North Dakota South Dakota State Youngstown State North Dakota South Dakota State Illinois Northern Iowa North Dakota State Indiana State Indiana State South Dakota State Indiana State South Dakota State Indiana State Southern Illinois	12 11 13 12 15 10 11 11 12 15 11 15 11	15 12 11 10 11 13 12 15 11 11 12 11 11 12 11 11 12 11 11 12 11 11	2 2 2 1 1 1 1 1 1 1 1 1 1 1 1 1 1 1 1 1	66 66 44 33 77 11 32 27 90 00 Avg. 44.2 42.0 43.3 44.1 940.4 43.9 740.2 t Fun	333 140 95 49 74 82 156 79 37 63 31 PR 106 132 51 95 58 121 44 112 259	Avg 2.0 1.9 0.9 1.6 1.3 2.3 1.0 2.3 8.8 Lost Tot 13 12 19	11 10 00 00 00 00 00 00 00 00 00 00 00 0	12.8 10.0 7.3 7.0 6.7 6.3 4.6 4.1 3.2 2.40.7 40.7 40.7 40.3 38.1 38.0 37.1 38.0 35.8 9 Per/G 0.67	
North Dakota State South Dakota Indiana State Youngstown State North Dakota Southern Illinois Northern lowa South Dakota State Illinois State Missouri State Missouri State Illinois State South Dakota State Illinois State South Dakota State Illinois State South Dakota State South Dakota State Youngstown State North Dakota Western Illinois Northern lowa North Dakota State Indiana State Indiana State North Dakota State South Dakota State Indiana State South Dakota State South Dakota State South Dakota State Illinois South Dakota State South Dakota State Southern Illinois Northern Illinois Northern Illinois	12 11 13 12 15 10 11 11 12 15 11 15 11 15 11 15 11	15 12 11 10 11 13 12 15 11 11 12 11 11 12 15 11 11 12 15 11 11 12 15 11 11 12 15 11 11 12 15 11 11 12 15 11 11 12 11 11 11 11 11 11 11 11 11 11	2 2 2 2 1 1 1 1 1 1 1 1 1 1 1 1 1 1 1 1	66 66 44 33 77 11 32 27 90 00 Avg. 45.3 44.2 42.1 41.9 40.4 73.3 8.7 40.2 40.2 40.2 40.2 40.2 40.2 40.2 40.2	333 140 95 49 74 82 156 67 93 37 63 31 195 132 51 95 54 41 112 259	Avg 2.0 1.9 0.9 0.9 0.9 2.3 1.0 2.3 3.8 Lost Tot 13 12 19 23	11 10 00 00 00 00 00 00 00 00 00 00 00 0	12.8 10.0 7.3 7.0 6.7 7.0 6.7 6.3 4.9 4.6 4.1 3.2 2.4 9.7 40.7 40.3 38.1 35.8 35.3 Per/G 1.00 0.67 0.62 0.25	
North Dakota State South Dakota Indiana State Youngstown State North Dakota Southern Illinois Northern Iowa South Dakota State Illinois State North Dakota South Dakota State Youngstown State North Dakota State North Dakota State Indiana State TURNOVER MARGIN South Dakota State North Dakota State Indiana State North Dakota State	12 11 13 12 15 10 11 11 12 15 11 15 11 15 11 15 11 11 15 11 11 15 11 11	15 12 11 11 13 12 15 11 1 12 11 11 12 15 11 11 12 15 11 11 12 15 11 11 12 15 11 11 12 15 11 11 12 15 11 11 12 15 11 11 12 15 11 11 12 15 11 11 12 15 11 11 12 15	2 2 2 1 1 1 1 1 1 1 1 1 1 1 1 1 1 1 1 1	66 66 44 33 77 11 32 27 76 90 00 Avg. 45.3 44.2 42.0 43.3 44.2 42.0 43.3 44.2 40.4 43.3 74.0 40.4 40.4 40.2 40.2 40.2 40.2 40.2 4	333 1400 95 49 74 82 156 79 37 63 31 PR 106 132 51 95 58 121 44 112 259	Avg 2.0 1.9 0.9 1.6 1.3 2.3 1.0 2.3 8 2.2 3.8 Lost Tot 13 12 19 23 15	11 11 00 00 00 00 00 00 00 00 11 00 00 0	12.8 10.0 7.3 7.0 6.7 7.3 7.0 6.7 6.3 4.9 4.6 4.1 3.2 2.4 11.2 2.4 12.7 40.7 40.3 37.1 38.0 37.1 35.8 35.3 Per/G 0.62 0.25 0.25 0.18	
North Dakota State South Dakota Indiana State Youngstown State North Dakota Southern Illinois Northern Iowa South Dakota State Illinois State Missouri State Western Illinois PUNTING Missouri State Illinois State Southern Illinois South Dakota State Youngstown State Youngstown State North Dakota South Dakota State Youngstown State North Dakota State Illinois Northern Iowa North Dakota State Indiana State Indiana State Southern Illinois Northern Iowa Illinois State Southern Illinois Northern Iowa Illinois State Southern Illinois Northern Iowa Illinois State	12 11 13 12 15 10 11 11 12 15 11 15 11 15 11 15 11 11 11 11 11 11	15 12 11 11 13 12 15 11 11 12 15 11 11 12 15 11 11 12 15 11 11 12 15 11 11 12 15 11 11 12 15 11 11 12 15 11 11 12 15 11 11 12 15 11 11 12 11 11 11 11 11 11 11 11 11 11	2 2 2 1 1 1 1 1 1 1 1 1 1 1 1 1 1 1 1 1	66 66 64 43 37 7 1 1 3 2 2 7 9 0 0 0 0 0 0 0 4 4 5 3 3 4 2 4 2 4 2 4 2 4 4 2 4 4 4 0 2 4 4 4 0 2 4 4 4 0 2 4 4 4 0 2 4 4 4 0 2 4 4 4 4	333 1400 95 49 74 82 156 79 37 63 37 63 132 51 95 58 121 44 156 54 112 259	Avg 2.0 1.9 0.9 1.6 1.3 2.3 0.8 2.2 3.8 Lost Tot 13 12 19 23 15 15	11 11 00 00 00 00 00 00 00 00 00 00 00 0	12.8 10.0 7.3 7.0 6.7 7.3 7.0 6.7 6.3 4.9 4.6 4.1 3.2 2.4 Net/P 42.9 41.2 40.7 40.7 40.3 35.3 35.3 Per/G 0.62 0.25 0.18 0.09	
North Dakota State South Dakota Indiana State Youngstown State North Dakota Southern Illinois Northern Iowa South Dakota State Illinois State North Dakota South Dakota State Youngstown State North Dakota State North Dakota State Indiana State TURNOVER MARGIN South Dakota State North Dakota State Indiana State North Dakota State	12 11 13 12 15 10 11 11 12 15 11 15 11 15 11 15 11 11 15 11 11 15 11 11	15 12 11 11 13 12 15 11 1 12 11 11 12 15 11 11 12 15 11 11 12 15 11 11 12 15 11 11 12 15 11 11 12 15 11 11 12 15 11 11 12 15 11 11 12 15 11 11 12 15 11 11 12 15	2 2 2 1 1 1 1 1 1 1 1 1 1 1 1 1 1 1 1 1	66 66 64 43 37 7 1 1 3 2 2 7 9 0 0 0 0 0 0 0 4 4 5 3 3 4 2 4 2 4 2 4 2 4 4 2 4 4 4 0 2 4 4 4 0 2 4 4 4 0 2 4 4 4 0 2 4 4 4 0 2 4 4 4 4	333 1400 95 49 74 82 156 79 37 63 31 PR 106 132 51 95 58 121 44 112 259	Avg 2.0 1.9 0.9 1.6 1.3 2.3 1.0 2.3 8 2.2 3.8 Lost Tot 13 12 19 23 15	11 11 00 00 00 00 00 00 00 00 11 00 00 0	12.8 10.0 7.3 7.0 6.7 7.3 7.0 6.7 6.3 4.9 4.6 4.1 3.2 2.4 11.2 2.4 12.7 40.7 40.3 37.1 38.0 37.1 35.8 35.3 Per/G 0.62 0.25 0.25 0.18	
North Dakota State South Dakota Indiana State Youngstown State North Dakota Southern Illinois Northern Iowa South Dakota State Illinois State Western Illinois PUNTING Missouri State Illinois State South Dakota State Illinois State South Dakota State South Dakota State Youngstown State Youngstown State Youngstown State North Dakota State Indiana State Indiana State North Dakota State North Dakota State Indiana State North Dakota State Southern Illinois Northern Ilowa Illinois State Indiana State South Dakota	12 11 13 12 15 10 11 11 12 15 11 15 11 15 15 11 11 11 12 15 11 11 11 11 11 11 11 11 11 11 11 11	15 12 11 11 13 12 15 11 11 11 11 11 11 11 11 11 11 11 11	2 2 2 1 1 1 1 1 1 1 1 1 1 1 1 1 1 1 1 1	66 66 64 43 37 71 13 32 27 90 00 Avg. 44.2 42.3 42.1 41.9 40.4 40.4 40.4 40.2 40.2 40.2 40.2 40.2	333 1400 95 49 74 89 75 156 156 156 156 156 156 156 156 156 15	Avg 2.0 1.9 0.9 1.6 1.3 2.3 1.0 0.8 2.2 3.8 Lost Tot 13 12 19 23 15 15 17	11 11 10 00 00 00 00 00 00 00 00 00 00 0	12.8 10.0 7.3 7.0 6.7 6.3 4.9 4.6 4.1 3.2 2.4 Net/P 42.9 4.6 3.5 8.3 35.3 Per/G 1.00 0.67 0.62 0.25 0.18 0.09 0.08	
North Dakota State South Dakota Indiana State Youngstown State North Dakota Southern Illinois Northern Iowa South Dakota State Illinois State North Dakota South Dakota South Dakota South Dakota State North Dakota State North Dakota State Indiana State Indiana State Southern Illinois Northern Iowa Illinois South Dakota State Indiana State Southern Illinois Northern Iowa Illinois State Indiana State South Dakota State Southern Illinois South Dakota State Southern Illinois Southern Illinois Northern Iowa Illinois State Indiana State South Dakota Youngstown State	12 11 13 12 15 10 11 11 12 15 11 11 15 11 15 11 15 11 11 11 12 15 11 11 11 11 11 11 11 11 11 11 11 11	15 12 11 11 13 12 15 11 11 12 15 11 11 12 15 11 11 12 15 11 11 11 12 15 15 11 11 12 15 11 11 11 12 15 11 11 11 12 15 11 11 11 12 15 11 11 11 11 11 11 11 11 11 11 11 11	2 2 2 1 1 1 1 1 1 1 1 1 1 1 1 1 1 9 1 1 1	66 66 64 43 7 7 1 1 3 2 2 7 7 9 0 0 0 0 0 0 0 0 0 1 0 1 0 1 0 1 0 1 0	333 1400 95 49 744 82 156 79 37 63 31 195 51 95 58 121 44 112 259 n Int 6 7 7 7 7 7 2 259	Avg 2.0 1.9 0.9 1.6 1.3 2.3 1.0 2.3 3.8 Lost Tot 13 12 19 23 15 15 15 17 15	11 11 10 00 00 00 00 00 00 00 00 00 00 0	12.8 10.0 7.3 7.0 6.7 7.3 7.0 6.7 7.3 4.9 4.6 4.1 3.2 2.4 1.2 2.4 1.2 2.4 1.2 2.4 1.2 2.5 1.3 8.0 35.3 8.0 35.3 Per/G 0.62 0.25 0.18 0.09 0.08 0.00 0.09 0.08 0.00 0.00 0.0	
North Dakota State South Dakota Indiana State Youngstown State North Dakota Southern Illinois Northern Iowa South Dakota State Illinois State Illinois State Western Illinois PUNTING Missouri State Usestern Illinois South Dakota State Illinois State Southern Illinois South Dakota State Youngstown State North Dakota State Youngstown State Indiana State Indiana State Indiana State Southern Illinois Northern Iowa North Dakota State Indiana State Southern Illinois Northern Iowa Illinois State	12 11 13 12 15 10 11 11 12 15 11 15 15 15 15 11 15 15 11 11 11 12 15 11 11 11 11 11 11 11 11 11 11 11 11	15 12 11 10 11 13 12 15 11 11 12 15 11 11 12 15 11 11 12 15 15 11 11 12 15 15 11 11 12 15 15 11 11 12 15 15 11 11 12 15 15 11 11 12 15 15 18 16 19	2 2 2 1 1 1 1 1 1 1 1 1 1 1 1 1 1 1 1 1	66 66 4 4 3 7 7 1 1 3 2 7 7 9 0 0 Avg. 44.2 42.0 43.3 38.7 40.2 40.2 40.2 40.2 40.2 40.2 40.2 40.2	333 1400 95 49 744 875 875 877 122 259 88 157 77 122 88 157 77 12 88 157 88 157 84 111 88 9 9 14 114 111	Avg 2.0 1.9 0.9 0.9 1.6 1.3 2.3 1.0 2.3 3.8 Lost Tot 13 12 19 23 15 15 15 15 25	11 11 10 00 00 00 00 00 00 00 00 00 00 0	12.8 10.0 7.3 7.0 6.7 7.3 7.0 6.7 6.3 4.9 4.6 4.1 3.2 2.4 1.2 4.7 40.7 40.7 40.7 40.7 40.7 6.6 2.2 5.0 6.6 2.0 6.6 2.0 6.6 0.0 6.0 0.0 0.0 0.0 0.0 0.0 0.0 0	
North Dakota State South Dakota Indiana State Youngstown State North Dakota Southern Illinois Northern Iowa South Dakota State Illinois State Western Illinois PUNTING Missouri State Illinois State Western Illinois South Dakota State Southern Illinois South Dakota State Youngstown State Youngstown State North Dakota State Indiana State Indiana State North Dakota State Indiana State North Dakota State Indiana State Southern Illinois Northern Iowa Illinois State North Dakota State North Dakota State North Dakota State North Dakota State Southern Illinois Northern Iowa Illinois State Indiana State South Dakota State Southern Illinois State Indiana State South Dakota State Southern Illinois State Indiana State South Dakota State	12 11 13 12 15 10 11 11 12 15 15 11 15 15 15 15 11 11 15 15 11 11	15 12 11 10 11 11 12 15 11 11 10 10 11 11 11 11 11 11 11 11 11	2 2 2 1 1 1 1 1 1 1 3 3 3 1 1 1 1 2 2 2 7 7 2 1 2 2 1 1 1 1 1 1 1	66 66 64 43 77 11 33 22 77 90 00 Avg. 45.3 32 42.0 43.3 38.7 40.4 43.3 38.7 40.2 42.0 40.4 40.4 40.4 40.4 40.2 40.2	333 1400 95 49 74 86 79 37 63 31 121 195 58 121 144 112 259 166 7 7 7 7 7 12 259	Avg 2.0 1.9 0.9 1.6 1.3 2.3 1.0 2.3 3.8 Lost Tot 13 12 19 23 15 15 17 15 25 17	11 10 00 00 00 00 00 00 00 00 00 00 00 0	12.8 10.0 7.3 7.0 6.7 6.3 4.9 4.6 4.1 3.2 2.4 10.7 40.7 40.3 38.1 38.0 0.67 1.00 0.67 0.62 0.25 0.18 0.00 0.00 -0.08 -0.09 -0.08 -0.09	
North Dakota State South Dakota Indiana State Youngstown State North Dakota Southern Illinois Northern Iowa South Dakota State Illinois State Illinois State Western Illinois PUNTING Missouri State Usestern Illinois South Dakota State Illinois State Southern Illinois South Dakota State Youngstown State North Dakota State Youngstown State Indiana State Indiana State Indiana State Southern Illinois Northern Iowa North Dakota State Indiana State Southern Illinois Northern Iowa Illinois State	12 11 13 12 15 10 11 11 12 15 11 15 15 15 15 11 15 15 11 11 11 12 15 11 11 11 11 11 11 11 11 11 11 11 11	15 12 11 10 11 13 12 15 11 11 12 15 11 11 12 15 11 11 12 15 15 11 11 12 15 15 11 11 12 15 15 11 11 12 15 15 11 11 12 15 15 11 11 12 15 15 18 16 19	2 2 2 1 1 1 1 1 1 1 1 1 1 1 1 1 1 1 1 1	66 66 64 43 77 11 33 22 77 90 00 Avg. 45.3 32 42.0 43.3 38.7 40.4 43.3 38.7 40.2 42.0 40.4 40.4 40.4 40.4 40.2 40.2	333 1400 95 49 744 875 875 877 122 259 88 157 77 122 88 157 77 12 88 157 88 157 84 111 88 9 9 14 114 111	Avg 2.0 1.9 0.9 0.9 1.6 1.3 2.3 1.0 2.3 3.8 Lost Tot 13 12 19 23 15 15 15 15 25	11 10 00 00 00 00 00 00 00 00 00 00 00 0	12.8 10.0 7.3 7.0 6.7 7.3 7.0 6.7 6.3 4.9 4.6 4.1 3.2 2.4 1.2 4.7 40.7 40.7 40.7 40.7 40.7 6.6 2.2 5.0 6.6 2.0 6.6 2.0 6.6 0.0 6.0 0.0 0.0 0.0 0.0 0.0 0.0 0	
North Dakota State South Dakota Indiana State Youngstown State North Dakota Southern Illinois Northern Iowa South Dakota State Illinois State Southern Illinois South Dakota South Dakota South Dakota South Dakota State North Dakota Western Illinois Northern Iowa North Dakota State Indiana State TURNOVER MARGIN South Dakota State Indiana State Southern Illinois Northern Iowa Illinois State Indiana State South Dakota State South Dakota State South Dakota State North Dakota State Indiana State Indiana State Indiana State Indiana State North Dakota Youngstown State Missouri State North Dakota Voungstown State North Dakota Voungstown State North Dakota Voungstown State Illinois	12 11 13 12 15 10 11 11 12 15 11 15 11 15 13 12 11 11 11 11 11 12 15 13 12 15 10 10 11 11 11 11 11 11 11 11 11 11 11	15 12 11 10 11 13 12 15 11 11 10 10 11 11 15 11 11 11 11 11 11 11 11 11 11	2 2 2 1 1 1 1 1 1 1 1 1 1 1 1 1 1 1 1 1	66 66 64 33 7 7 11 33 22 7 9 9 00 Avg. 45.3 44.2 44.9 44.9 44.9 44.9 44.9 44.9 44.9	333 340 95 49 95 49 74 82 156 79 76 331 PR 106 54 152 259 n Int 12 259 n Int 14 11 14 11 14 11 14 11 14 11 14 11 15 6 6 14 15 15 15 15 15 15 15 15 15 15 15 15 15	Avg 2.0 1.9 0.9 0.9 1.6 1.3 2.3 0.8 2.2 3.8 Lost Tot 13 12 19 23 15 17 15 17 15 25 17 20	11 11 10 00 00 00 00 00 00 00 00 00 00 0	12.8 10.0 7.3 7.0 6.7 6.3 4.9 4.6 4.1 3.2 2.4 10.7 40.7 40.3 38.1 38.0 0.67 1.00 0.67 0.62 0.25 0.18 0.00 0.00 -0.08 -0.09 -0.08 -0.09	
North Dakota State South Dakota Indiana State Youngstown State North Dakota Southern Illinois Northern Iowa South Dakota State Illinois State North Dakota South Dakota South Dakota South Dakota South Dakota State North Dakota State North Dakota State Indiana State Indiana State Southern Illinois Northern Iowa Illinois Northern Iowa Illinois State Indiana State Southern Illinois Northern Iowa Illinois State Indiana State South Dakota Vestern Illinois First Downs	12 11 13 12 15 10 11 11 12 15 11 11 15 15 13 12 11 11 12 15 13 12 11 11 11 11 12 15 15 16 17 18 18 18 18 18 18 18 18 18 18 18 18 18	15 12 11 10 11 13 12 15 11 11 10 10 11 11 15 11 11 11 11 11 11 11 11 11 11	2 2 2 2 1 1 1 1 1 1 1 1 1 1 1 1 1 1 1 1	66 66 64 33 7 7 11 33 22 7 9 0 0 Avg. 44.2.0 43.3 44.1.9 40.4 39.7 40.2 44.2 6 44.2 6 44.2 6 44.2 6 44.2 6 44.2 7 7 7 7 8 8 8 8 8 8 8 8 8 8 8 8 8 8 8	333 1400 95 49 744 822 1566 79 377 63 31 195 58 815 77 122 259 n ln lntt 66 7 7 7 12 259 n ln lntt 4 11 4 11 4 11 4 11 7 6 6 14 Pen	Avg 2.0 1.9 1.6 1.3 1.0 2.3 3.8 2.2 3.8 2.2 19 23 15 15 15 15 25 17 20 Total	11 11 00 00 00 00 00 00 00 00 00 00 00 0	12.8 10.0 7.3 7.0 6.7 6.3 4.9 4.6 4.1 3.2 2.4 10.7 40.7 40.3 38.1 38.0 0.67 1.00 0.67 0.62 0.25 0.18 0.00 0.00 -0.08 -0.09 -0.08 -0.09	
North Dakota State South Dakota Indiana State Youngstown State North Dakota Southern Illinois Northern Iowa South Dakota State Illinois State Southern Illinois South Dakota South Dakota South Dakota South Dakota State North Dakota Western Illinois Northern Iowa North Dakota State Indiana State TURNOVER MARGIN South Dakota State Indiana State Southern Illinois Northern Iowa Illinois State Indiana State South Dakota State South Dakota State South Dakota State North Dakota State Indiana State Indiana State Indiana State Indiana State North Dakota Youngstown State Missouri State North Dakota Voungstown State Morth Dakota Western Illinois	12 11 13 12 15 10 11 11 12 15 11 15 11 15 13 12 11 11 11 11 11 12 15 13 12 15 10 10 11 11 11 11 11 11 11 11 11 11 11	15 12 11 10 11 11 12 15 11 11 10 10 11 11 11 11 11 11 11 11 11	2 2 2 1 1 1 1 1 1 1 1 1 1 1 1 1 1 1 1 1	66 66 64 33 7 7 11 33 22 7 9 9 00 Avg. 45.3 44.2 44.9 44.9 44.9 44.9 44.9 44.9 44.9	333 340 95 49 95 49 74 82 156 79 76 331 PR 106 54 152 259 n Int 12 259 n Int 14 11 14 11 14 11 14 11 14 11 14 11 15 6 6 14 15 15 15 15 15 15 15 15 15 15 15 15 15	Avg 2.0 1.9 0.9 0.9 1.6 1.3 2.3 0.8 2.2 3.8 Lost Tot 13 12 19 23 15 17 15 17 15 25 17 20	11 11 00 00 00 00 00 00 00 00 00 00 00 0	12.8 10.0 7.3 7.0 6.7 6.3 4.9 4.6 4.1 3.2 2.4 10.7 40.7 40.3 38.1 38.0 0.67 1.00 0.67 0.62 0.25 0.18 0.00 0.00 -0.08 -0.09 -0.08 -0.09	
North Dakota State South Dakota Indiana State Youngstown State North Dakota Southern Illinois Northern Iowa South Dakota State Illinois State North Dakota South Dakota South Dakota South Dakota South Dakota State North Dakota State North Dakota State Indiana State Indiana State Southern Illinois Northern Iowa Illinois Northern Iowa Illinois State Indiana State Southern Illinois Northern Iowa Illinois State Indiana State South Dakota Vestern Illinois First Downs	12 11 13 12 15 10 11 11 12 15 11 11 15 15 13 12 11 11 12 15 13 12 11 11 11 11 12 15 15 16 17 18 18 18 18 18 18 18 18 18 18 18 18 18	15 12 11 10 11 11 12 15 11 11 10 10 11 11 11 11 11 11 11 11 11	2 2 2 2 1 1 1 1 1 1 1 1 1 1 1 1 1 1 1 1	66 66 64 33 7 7 11 33 22 7 9 0 0 Avg. 44.2.0 43.3 44.1.9 40.4 39.7 40.2 44.2 6 44.2 6 44.2 6 44.2 6 44.2 6 44.2 7 7 7 7 8 8 8 8 8 8 8 8 8 8 8 8 8 8 8	333 1400 95 49 744 822 1566 79 377 63 31 195 58 815 77 122 259 n ln lntt 66 7 7 7 12 259 n ln lntt 4 11 4 11 4 11 4 11 7 6 6 14 Pen	Avg 2.0 1.9 1.6 1.3 1.0 2.3 3.8 2.2 3.8 2.2 19 23 15 15 15 15 25 17 20 Total	11 11 00 00 00 00 00 00 00 00 00 00 00 0	12.8 10.0 7.3 7.0 6.7 6.3 4.9 4.6 4.1 3.2 2.4 10.7 40.7 40.3 38.1 38.0 0.67 1.00 0.67 0.62 0.25 0.18 0.00 0.00 -0.08 -0.09 -0.08 -0.09	
North Dakota State South Dakota Indiana State Youngstown State North Dakota Southern Illinois Northern Iowa South Dakota State Illinois State Western Illinois PUNTING Missouri State Western Illinois South Dakota State Illinois State Southern Illinois South Dakota State Youngstown State North Dakota State Indiana State Indiana State Indiana State Indiana State North Dakota State Indiana State South Dakota State Indiana State Indiana State Indiana State South Dakota State North Dakota State	12 11 13 12 15 10 11 11 12 15 11 11 12 15 11 11 12 10 11 11 11 12 10 11 11 11 11 12 15 15 11 11 11 11 11 11 11 11 11 11 11	15 12 11 10 11 11 12 15 11 11 10 10 11 11 11 11 11 11 11 11 11	2 2 2 1 1 1 1 1 1 1 1 1 1 1 1 1 1 1 1 1	66 66 66 44 33 77 11 33 22 77 99 00 Avg. 45.3 44.2 42.4 43.3 42.1 41.9 40.2 43.3 88 40.2 40.2 40.2 40.2 40.2 40.2 40.2 40.2	333 1400 95 49 74 8 156 79 37 63 31 17 18 18 19 19 18 18 18 19 18 18 18 19 18 18 18 18 18 18 18 18 18 18 18 18 18	Avg 2.0 1.9 1.6 1.3 2.3 0.8 2.2 3.8 Lost Tot 13 12 19 23 15 17 17 25 17 20 Tot 27 27 27 27 27 27 27 27 27 27 27 27 27	11 11 00 00 00 00 00 00 00 00 00 00 00 0	12.8 10.0 7.3 7.0 6.7 6.3 4.9 4.6 4.1 3.2 2.4 10.7 40.7 40.3 38.1 38.0 0.67 1.00 0.67 0.62 0.25 0.18 0.00 0.00 -0.08 -0.09 -0.08 -0.09	
North Dakota State South Dakota Indiana State Youngstown State North Dakota Southern Illinois Northern Iowa South Dakota State Illinois State North Dakota South Dakota South Dakota State North Dakota State North Dakota State Indiana State Indiana State Illinois Northern Iowa Illinois Northern Iowa Illinois State Indiana State North Dakota State North Dakota State North Dakota State North Dakota South Dakota Youngstown State Indiana State Indiana State Indiana State North Dakota South Dakota Youngstown State Illinois FIRST DOWNS South Dakota State North Dakota State	12 11 13 12 15 10 11 11 12 15 15 11 11 15 15 13 12 10 11 11 11 12 10 11 11 15 15 16 17 17 18 18 18 18 18 18 18 18 18 18 18 18 18	15 12 11 10 11 11 12 15 11 11 10 10 11 11 11 11 11 11 11 11 11	2 2 2 1 1 1 1 1 1 3 3 1 1 1 1 1 1 1 1 1	66 66 64 33 7 11 33 22 7 90 00 Avg. 44.2.0 43.3 42.1 44.2.0 43.3 38.7 40.2 t Fun 66 61 61 7 7 7 Poss 66 61 61 61 61 61 61 61 61 61 61 61 61	333 1400 95 49 95 49 74 482 1566 79 377 63 31 192 51 95 51 121 44 156 6 7 7 7 12 259 10 16 17 7 16 14 11 16 13 23 23	Avg 2.0 1.9 1.9 1.6 1.3 1.0 2.3 3.8 2.2 3.8 2.2 1.5 1.5 1.5 1.7 2.0 Tota 31 2.9 2.7 2.9 2.7	11 11 00 00 00 00 00 00 00 00 00 00 00 0	12.8 10.0 7.3 7.0 6.7 6.3 4.9 4.6 4.1 3.2 2.4 10.7 40.7 40.3 38.1 38.0 0.67 1.00 0.67 0.62 0.25 0.18 0.00 0.00 -0.08 -0.09 -0.08 -0.09	
North Dakota State South Dakota Indiana State Youngstown State North Dakota Southern Illinois Northern Iowa South Dakota State Illinois State Illinois State Illinois State Illinois State Illinois State Western Illinois South Dakota State Illinois State Southern Illinois South Dakota State Youngstown State North Dakota State Youngstown State Indiana State Indiana State Southern Illinois Northern Iowa Illinois State Indiana State Southern Illinois Northern Iowa Illinois State Indiana State Southern Illinois Northern Iowa Illinois State Indiana State South Dakota State South Dakota State Indiana State South Dakota Youngstown State Illinois State Indiana State North Dakota State South Dakota State North Dakota State North Dakota State North Dakota State Illinois State Illinois Illinois State Illinois Illin	12 11 13 12 15 10 11 11 12 15 15 11 11 12 15 13 12 11 11 12 10 11 11 12 15 15 11 11 11 11 12 15 15 15 16 17 17 18 18 18 18 18 18 18 18 18 18 18 18 18	15 12 11 10 11 11 12 15 11 11 10 10 11 11 11 11 11 11 11 11 11	2 2 2 1 1 1 1 1 1 1 1 1 1 1 1 1 1 1 1 1	66 66 64 33 77 11 33 22 79 90 00 Avg. 44.2 44.2 43.3 42.1 44.2 43.3 42.1 40.4 43.3 38.7 40.2 40.2 40.2 40.2 40.2 40.2 40.2 40.2	333 1400 95 49 74 42 1566 79 377 63 31 195 58 8 121 44 112 259 114 41 11 14 11 14 11 16 13 23 25 19	Avg 2.0 1.9 0.9 1.6 1.3 1.0 2.3 3.8 2.2 3.8 Lost Tot 13 15 15 15 17 20 Tota 31 29 27 72 27 72 7	11 11 10 00 00 00 00 00 00 11 00 00 00 11 10 10	12.8 10.0 7.3 7.0 6.7 6.3 4.9 4.6 4.1 3.2 2.4 10.7 40.7 40.3 38.1 38.0 0.67 1.00 0.67 0.62 0.25 0.18 0.00 0.00 -0.08 -0.09 -0.08 -0.09	
North Dakota State South Dakota Indiana State Youngstown State North Dakota Southern Illinois Northern Iowa South Dakota State Illinois State Western Illinois PUNTING Missouri State Western Illinois South Dakota State Illinois State Southern Illinois South Dakota State Youngstown State Youngstown State North Dakota South Dakota State Indiana State Indiana State Indiana State Indiana State Indiana State Indiana State Southern Illinois Northern Iowa Illinois State Indiana State Indiana State South Dakota State North Dakota State Indiana State South Dakota State South Dakota Youngstown State Missouri State North Dakota Western Illinois FIRST DOWNS South Dakota State North Dakota	12 11 13 12 15 10 11 11 11 12 15 11 11 15 15 13 12 10 11 11 11 12 15 11 11 11 11 11 11 11 11 11 11 11 11	15 12 11 10 11 11 12 15 11 11 10 10 11 11 11 11 11 11 11 11 11	2 2 2 1 1 1 1 1 1 1 1 1 1 1 1 1 1 1 1 1	66 66 64 33 7 7 1 1 3 2 2 7 9 9 0 0 Avg. 44.2 44.2 44.2 44.9 44.3 38.7 38.3 40.2 41.0 41.0 41.0 41.0 41.0 41.0 41.0 41.0	333 1400 95 49 74 95 49 74 156 79 37 63 31 PR 106 132 51 95 58 121 144 112 259 In Int 16 7 7 7 12 8 15 6 7 7 7 12 8 15 7 7 7 7 12 8 15 7 7 7 7 12 8 15 7 7 7 7 12 8 15 7 7 7 7 12 8 15 7 7 7 7 12 8 15 7 7 7 7 12 8 15 7 7 7 7 12 8 15 7 7 7 7 12 8 15 7 7 7 7 12 8 15 7 7 7 7 12 8 15 7 7 7 7 12 8 15 7 7 7 7 7 12 8 15 7 7 7 7 12 8 15 7 7 7 7 7 12 8 15 7 7 7 7 7 12 8 15 7 7 7 7 7 12 8 15 7 7 7 7 7 12 8 15 7 7 7 7 7 7 12 8 15 7 7 7 7 7 7 12 8 15 7 7 7 7 7 12 8 15 7 7 7 7 7 7 7 7 7 7 7 7 7 7 7 7 7 7	Avg 2.0 1.9 0.9 1.6 1.3 2.3 0.8 2.2 3.8 Lost Tot 13 15 15 17 20 Tota 31 227 27 27 24	11 11 10 00 00 00 00 00 00 00 00 00 00 0	12.8 10.0 7.3 7.0 6.7 6.3 4.9 4.6 4.1 3.2 2.4 10.7 40.7 40.3 38.1 38.0 0.67 1.00 0.67 0.62 0.25 0.18 0.00 0.00 -0.08 -0.09 -0.08 -0.09	
North Dakota State South Dakota Indiana State Youngstown State North Dakota Southern Illinois Northern Iowa South Dakota State Illinois State Illinois State Illinois State Illinois State Illinois State Western Illinois South Dakota State Illinois State Southern Illinois South Dakota State Youngstown State North Dakota State Youngstown State Indiana State Indiana State Southern Illinois Northern Iowa Illinois State Indiana State Southern Illinois Northern Iowa Illinois State Indiana State Southern Illinois Northern Iowa Illinois State Indiana State South Dakota State South Dakota State Indiana State South Dakota Vestern Illinois FIRST DOWNS South Dakota State North Dakota State North Dakota State Illinois State Illinois State Illinois State Illinois State Illinois Ill	12 11 13 12 15 10 11 11 12 15 15 11 11 12 15 13 12 11 11 12 10 11 11 12 15 15 11 11 11 11 12 15 15 15 16 17 17 18 18 18 18 18 18 18 18 18 18 18 18 18	15 12 11 10 11 11 12 15 11 11 10 10 11 11 11 11 11 11 11 11 11	2 2 2 1 1 1 1 1 1 1 1 1 1 1 1 1 1 1 1 1	66 66 64 33 77 11 33 22 79 90 00 Avg. 44.2 44.2 43.3 42.1 44.2 43.3 42.1 40.4 43.3 38.7 40.2 40.2 40.2 40.2 40.2 40.2 40.2 40.2	333 1400 95 49 74 42 1566 79 377 63 31 195 58 8 121 44 112 259 114 41 11 14 11 14 11 16 13 23 25 19	Avg 2.0 1.9 0.9 1.6 1.3 1.0 2.3 3.8 2.2 3.8 Lost Tot 13 15 15 15 17 20 Tota 31 29 27 72 27 72 7	11 11 10 00 00 00 00 00 00 00 00 00 00 0	12.8 10.0 7.3 7.0 6.7 6.3 4.9 4.6 4.1 3.2 2.4 10.7 40.7 40.3 38.1 38.0 0.67 1.00 0.67 0.62 0.25 0.18 0.00 0.00 -0.08 -0.09 -0.08 -0.09	
North Dakota State South Dakota Indiana State Youngstown State North Dakota Southern Illinois Northern Iowa South Dakota State Illinois State North Dakota South Dakota South Dakota State North Dakota State North Dakota State Indiana State Indiana State Indiana State Indiana State Southern Illinois Northern Iowa Illinois State Indiana State Southern Illinois State Indiana State South Dakota Youngstown State Indiana State South Dakota State North Dakota State Indiana State South Dakota State Indiana State South Dakota South Dakota South Dakota South Dakota	12 11 13 12 15 10 11 11 11 12 15 11 11 15 15 13 12 10 11 11 11 12 15 11 11 11 11 11 11 11 11 11 11 11 11	15 12 11 10 11 11 12 15 11 11 10 10 11 11 11 11 11 11 11 11 11	2 2 2 1 1 1 1 1 1 1 1 1 1 1 1 1 1 1 1 1	66 66 64 33 7 7 11 3 3 2 2 7 9 0 0 Avg. 42.3 42.2 42.0 43.3 38.7 40.2 44.2 9 40.4 43.3 38.7 7 40.2 40.2 40.2 40.2 40.2 40.2 40.2 40.2	333 1400 95 49 74 95 49 74 156 79 37 63 31 PR 106 132 51 95 58 121 144 112 259 In Int 16 7 7 7 12 8 15 6 7 7 7 12 8 15 7 7 7 7 12 8 15 7 7 7 7 12 8 15 7 7 7 7 12 8 15 7 7 7 7 12 8 15 7 7 7 7 12 8 15 7 7 7 7 12 8 15 7 7 7 7 12 8 15 7 7 7 7 12 8 15 7 7 7 7 12 8 15 7 7 7 7 12 8 15 7 7 7 7 12 8 15 7 7 7 7 7 12 8 15 7 7 7 7 12 8 15 7 7 7 7 7 12 8 15 7 7 7 7 7 12 8 15 7 7 7 7 7 12 8 15 7 7 7 7 7 12 8 15 7 7 7 7 7 7 12 8 15 7 7 7 7 7 7 12 8 15 7 7 7 7 7 12 8 15 7 7 7 7 7 7 7 7 7 7 7 7 7 7 7 7 7 7	Avg 2.0 1.9 0.9 1.6 1.3 1.0 2.3 3.8 2.2 3.8 Lost Tot 13 15 15 15 15 17 720 Tota 31 29 27 27 27 24 23	11 11 10 00 00 00 00 00 00 00 00 00 00 0	12.8 10.0 7.3 7.0 6.7 6.3 4.9 4.6 4.1 3.2 2.4 10.7 40.7 40.3 38.1 38.0 0.67 1.00 0.67 0.62 0.25 0.18 0.00 0.00 -0.08 -0.09 -0.08 -0.09	
North Dakota State South Dakota Indiana State Youngstown State North Dakota Southern Illinois Northern Iowa South Dakota State Illinois State South Dakota State Youngstown State North Dakota State North Dakota State Indiana State Indiana State North Dakota State North Dakota State Indiana State Southern Illinois Northern Iowa Illinois State Indiana State Southern Illinois Northern Iowa Illinois State Indiana State Southern Illinois FIRST DOWNS South Dakota State North Dakota State North Dakota State North Dakota State Southern Illinois Illinois Illinois State North Dakota State	12 11 13 12 15 10 11 11 12 15 11 11 15 11 11 11 11 12 11 11 11 11 11 11 11 11	15 12 11 10 11 11 12 15 11 11 10 10 11 11 11 11 11 11 11 11 11	2 2 2 1 1 1 1 1 1 1 1 1 1 1 1 1 1 1 1 1	66 66 64 33 7 11 33 22 7 9 0 0 Avg. 44.2 44.2 44.2 44.2 44.2 43.3 38.7 40.2 44.2 7 66 66 67 7 7 86 67 7 87 87 87 87 87 87 87 87 87 87 87 87	333 1400 95 49 74 42 1566 79 377 63 31 121 44 112 259 16 77 7 12 259 17 16 16 13 25 25 23 31 5 30	Avg 2.0 1.9 0.9 1.6 1.3 1.0 2.3 3.8 2.2 3.8 2.2 15 15 17 20 Tota 31 29 23 21 29 24 23 21	11 11 10 00 00 00 00 00 00 00 00 00 00 0	12.8 10.0 7.3 7.0 6.7 6.3 4.9 4.6 4.1 3.2 2.4 10.7 40.7 40.3 38.1 38.0 0.67 1.00 0.67 0.62 0.25 0.18 0.00 0.00 -0.08 -0.09 -0.08 -0.09	
North Dakota State South Dakota Indiana State Youngstown State North Dakota Southern Illinois Northern Iowa South Dakota State Illinois State Western Illinois PUNTING Missouri State Western Illinois South Dakota State Illinois State Southern Illinois South Dakota State Youngstown State North Dakota South Dakota State Indiana State Indiana State Indiana State Indiana State Southern Illinois Northern Iowa Illinois State Illinois State Indiana State Indiana State Indiana State Illinois Illinois Illinois State Illinois Illi	12 11 13 12 15 10 11 12 15 11 15 11 15 13 12 10 11 11 11 12 10 11 11 11 11 12 15 13 11 11 11 11 11 11 11 11 11 11 11 11	15 12 11 10 11 11 12 15 11 11 10 10 11 11 11 11 11 11 11 11 11	2 2 2 1 1 1 1 1 1 1 3 3 3 2 2 2 3 2 3 5 8 3 3 2 2 7 0 2 5 9 8 1 8 1 1 1 1 1 1 1 1 1 1 1 1 1 1 1 1	66 66 64 3 3 7 7 1 1 3 2 2 7 9 0 0 0 0 44.2 42.0 43.3 42.1 44.9 44.9 44.9 44.9 44.9 44.9 45.9 46.1 46.1 46.1 46.1 46.1 46.1 46.1 46.1	333 1400 95 49 74 95 49 74 156 79 37 63 31 PR 106 61 32 51 54 156 77 7 12 259 n Int 112 259 n Int 259 n Int 32 31 150 6 14 Pen 16 13 23 15 30 0 15	Avg 2.0 1.9 0.9 0.9 1.6 1.3 2.3 0.8 2.2 3.8 Lost Tot 13 15 15 17 20 Tota 23 21 29 27 24 23 21 20	11 11 00 00 00 00 00 11 00 00 00 11 00 00	12.8 10.0 7.3 7.0 6.7 6.3 4.9 4.6 4.1 3.2 2.4 10.7 40.7 40.3 38.1 38.0 0.67 1.00 0.67 0.62 0.25 0.18 0.00 0.00 -0.08 -0.09 -0.08 -0.09	
North Dakota State South Dakota Indiana State Youngstown State North Dakota Southern Illinois Northern Iowa South Dakota State Illinois State North Dakota South Dakota South Dakota State North Dakota State North Dakota State Indiana State Indiana State Indiana State Indiana State Southern Illinois Northern Iowa Illinois State Indiana State South Dakota State North Dakota Youngstown State Indiana State South Dakota Youngstown State Indiana State South Dakota State Indiana State South Dakota Youngstown State Indiana State South Dakota State North Dakota State North Dakota State North Dakota State South Dakota State South Dakota State South Dakota North Dakota Vestern Illinois Illinois Illinois Illinois North Dakota Vestern Illinois North Dakota Vestern Illinois North Dakota Vestern Illinois North Dakota North Dakota Vestern Illinois	12 11 13 12 15 10 11 11 12 15 11 11 12 15 11 11 11 12 15 13 12 11 11 11 12 15 13 12 15 11 11 11 11 11 11 11 11 11 11 11 11	15 12 11 10 11 11 12 15 11 11 10 10 11 11 11 11 11 11 11 11 11	2 2 2 1 1 1 1 1 3 3 1 1 1 1 1 3 3 1 1 1 1	66 66 64 33 7 7 11 3 3 2 2 7 9 0 0 4 4 5 3 3 4 2 4 2 4 2 0 0 0 1 4 1 4 1 4 1 4 1 4 1 4 1 4 1 1 1 1	333 1400 95 49 74 82 156 79 377 63 31 1906 132 259 101 101 101 101 101 101 101 101 101 10	Avg 2.0 1.9 0.9 1.6 1.3 1.0 2.3 8 2.2 3.8 Lost Tot 13 15 15 15 25 17 17 20 Tota 31 29 27 27 27 24 23 21 20 18	11 11 10 00 00 00 00 00 00 00 00 11 00 00	12.8 10.0 7.3 7.0 6.7 6.3 4.9 4.6 4.1 3.2 2.4 10.7 40.7 40.3 38.1 38.0 0.67 1.00 0.67 0.62 0.25 0.18 0.00 0.00 -0.08 -0.09 -0.08 -0.09	
North Dakota State South Dakota Indiana State Youngstown State North Dakota Southern Illinois Northern Iowa South Dakota State Illinois State South Dakota State South Dakota State Youngstown State North Dakota State North Dakota State Indiana State Indiana State Southern Illinois Northern Iowa Illinois State Indiana State Southern Illinois Northern Iowa Illinois State Indiana State Southern Illinois Northern Iowa Illinois State Indiana State Southern Illinois FIRST DOWNS South Dakota State North Dakota Western Illinois Missouri State Southern Illinois Missouri State Southern Illinois Northern Iowa Vestern Illinois Northern Iowa Vestern Illinois Northern Iowa Voungstown State North Dakota Vestern Illinois Northern Iowa Voungstown State Illinois Northern Iowa Voungstown State North Dakota Vestern Illinois Northern Iowa Voungstown State Indiana State	12 11 13 12 15 10 11 11 12 15 15 11 11 12 15 15 13 12 10 11 11 11 12 11 11 11 12 15 13 14 15 15 10 11 11 11 11 11 11 11 11 11 11 11 11	15 12 11 10 11 11 12 15 11 11 10 10 11 11 11 11 11 11 11 11 11	2 2 2 1 1 1 1 1 1 1 1 1 1 1 1 1 1 1 1 1	66 66 64 33 7 11 33 22 7 9 0 0 Avg. 44.2 42.2 42.2 42.2 42.2 43.3 38.7 40.2 44.2 7 66 61 61 61 61 61 61 61 61 61 61 61 61	333 1400 95 49 74 82 1566 79 377 63 31 PR 106 54 112 259 nn Int 107 77 125 8 8 7 125 8 8 7 125 8 1	Avg 2.0 1.9 0.9 1.6 1.3 1.0 2.3 3.8 2.2 3.8 2.2 19 23 15 17 15 25 17 20 Tota 2.9 2.7 2.7 2.4 2.3 2.1 2.0 1.8 1.7	11 11 00 00 00 00 11 00 00 00 11 00 00 0	12.8 10.0 7.3 7.0 6.7 6.3 4.9 4.6 4.1 3.2 2.4 10.7 40.7 40.3 38.1 38.0 0.67 1.00 0.67 0.62 0.25 0.18 0.00 0.00 -0.08 -0.09 -0.08 -0.09	
North Dakota State South Dakota Indiana State Youngstown State North Dakota Southern Illinois Northern Iowa South Dakota State Illinois State North Dakota South Dakota South Dakota State North Dakota State North Dakota State Indiana State Indiana State Indiana State Indiana State Southern Illinois Northern Iowa Illinois State Indiana State South Dakota State North Dakota Youngstown State Indiana State South Dakota Youngstown State Indiana State South Dakota State Indiana State South Dakota Youngstown State Indiana State South Dakota State North Dakota State North Dakota State North Dakota State South Dakota State South Dakota State South Dakota North Dakota Vestern Illinois Illinois Illinois Illinois North Dakota Vestern Illinois North Dakota Vestern Illinois North Dakota Vestern Illinois North Dakota North Dakota Vestern Illinois	12 11 13 12 15 10 11 11 12 15 11 11 12 15 11 11 11 12 15 13 12 11 11 11 12 15 13 12 15 11 11 11 11 11 11 11 11 11 11 11 11	15 12 11 10 11 13 12 15 11 11 10 10 11 11 11 11 11 11 11 11 11	2 2 2 1 1 1 1 1 3 3 1 1 1 1 1 3 3 1 1 1 1	66 66 64 33 7 7 11 3 3 2 2 7 9 0 0 4 4 5 3 3 4 2 4 2 4 2 0 0 0 1 4 1 4 1 4 1 4 1 4 1 4 1 4 1 1 1 1	333 1400 95 49 74 82 156 79 377 63 31 1906 132 259 101 101 101 101 101 101 101 101 101 10	Avg 2.0 1.9 0.9 1.6 1.3 1.0 2.3 8 2.2 3.8 Lost Tot 13 15 15 15 25 17 17 20 Tota 31 29 27 27 27 24 23 21 20 18	11 11 00 00 00 00 11 00 00 00 11 00 00 0	12.8 10.0 7.3 7.0 6.7 6.3 4.9 4.6 4.1 3.2 2.4 10.7 40.7 40.3 38.1 38.0 0.67 1.00 0.67 0.62 0.25 0.18 0.00 0.00 -0.08 -0.09 -0.08 -0.09	

	-				
ODDONENT 40T DOMAIO		D I	D D	T-4-1	
OPPONENT 1ST DOWNS Northern Iowa	G 12	Rush 64	Pass Pen 113 13	Total 190	
North Dakota	11	91	94 12	197	
Illinois State North Dakota State	11 15	82 72	104 17 118 17	203 207	
South Dakota	12	78	123 12	213	
Missouri State Indiana State	12 11	70 108	125 27 102 20	222 230	
Western Illinois	11	114	100 17	231	
Youngstown State	10	98	110 25	233	
Southern Illinois South Dakota State	13 15	133 102	111 24 168 24	268 294	
3RD-DOWN CONVERSION		G	Conv	Att	Pct
North Dakota State		15	85	178	47.8
Missouri State South Dakota State		12 15	75 82	170 189	44.1 43.4
Youngstown State		10	61	141	43.3
North Dakota		11	61	147	41.5
South Dakota Western Illinois		12 11	65 54	162 160	40.1 33.8
Southern Illinois		13	58	177	32.8
Northern Iowa		12	53	1661	31.9
Indiana State Illinois State		11 11	48 37	153 134	31.4 27.6
OPPONENT 3RD DOWN PC	T.	G	Conv	Att	Pct
North Dakota State		15	55	204	27.0
Northern Iowa North Dakota		12 11	58	188 143	30.9
Missouri State		12	48 57	167	33.6 34.1
South Dakota		12	58	167	34.7
Southern Illinois Indiana State		13 11	71 60	182 147	39.0 40.8
Western Illinois		11	61	148	41.2
South Dakota State		15	88	213	41.3
Youngstown State Illinois State		10 11	46 79	110 169	41.8 46.7
SACKS BY		G	Sack		Yards
North Dakota State		15	49.0		316
South Dakota State		15	37.0		245
Southern Illinois Northern Iowa		13 12	36.0 36.0		231 231
South Dakota		12	33.0		214
Missouri State		12	30.0		166
Indiana State North Dakota		11 11	28.0 26.0		235 170
Western Illinois		11	21.0		150
					121
Illinois State		11	20.0		
Illinois State Youngstown State		10	14.0		101
Illinois State Youngstown State PENALTIES		10 G	14.0 No	Yds	101 Avg/G
Illinois State Youngstown State PENALTIES North Dakota South Dakota		10	14.0		101
Illinois State Youngstown State PENALTIES North Dakota South Dakota North Dakota State		10 G 11 12 15	14.0 No 47 56 77	Yds 428 472 685	101 Avg/G 38.9 39.3 45.7
Illinois State Youngstown State PENALTIES North Dakota South Dakota		10 G 11 12	14.0 No 47 56	Yds 428 472	101 Avg/G 38.9 39.3
Illinois State Youngstown State PENALTIES North Dakota South Dakota North Dakota State Youngstown State Illinois State Northern lowa		10 G 11 12 15 10 11 12	14.0 No 47 56 77 46 66 72	Yds 428 472 685 492 547 635	101 Avg/G 38.9 39.3 45.7 49.2 49.7 52.9
Illinois State Youngstown State PENALTIES North Dakota South Dakota North Dakota State Youngstown State Illinois State Northern lowa South Dakota State		10 G 11 12 15 10 11 12 15	14.0 No 47 56 77 46 66 72 92	Yds 428 472 685 492 547 635 809	101 Avg/G 38.9 39.3 45.7 49.2 49.7 52.9 53.9
Illinois State Youngstown State PENALTIES North Dakota South Dakota North Dakota State Youngstown State Illinois State Northern lowa		10 G 11 12 15 10 11 12	14.0 No 47 56 77 46 66 72	Yds 428 472 685 492 547 635	101 Avg/G 38.9 39.3 45.7 49.2 49.7 52.9
Illinois State Youngstown State PENALTIES North Dakota South Dakota North Dakota State Youngstown State Illinois State Northern lowa South Dakota State Indiana State Indiana State Southern Illinois Missouri State		10 G 11 12 15 10 11 12 15 11 13 12	14.0 No 47 56 77 46 66 72 92 72 77	Yds 428 472 685 492 547 635 809 610 728 689	101 Avg/G 38.9 39.3 45.7 49.2 49.7 52.9 53.9 55.5 56.0 57.4
Illinois State Youngstown State PENALTIES North Dakota South Dakota North Dakota State Youngstown State Illinois State Northern lowa South Dakota State Indiana State Southern Illinois Missouri State Western Illinois		10 G 11 12 15 10 11 12 15 11 13 12 11	14.0 No 47 56 77 46 66 72 92 72 77 71 78	Yds 428 472 685 492 547 635 809 610 728 689 712	101 Avg/G 38.9 39.3 45.7 49.2 49.7 52.9 53.9 55.5 56.0 57.4 64.7
Illinois State Youngstown State PENALTIES North Dakota South Dakota South Dakota State Youngstown State Illinois State Northern lowa South Dakota State Indiana State Indiana State Southern Illinois Missouri State Western Illinois FIELD GOALS		10 G 11 12 15 10 11 12 15 11 13 12 11 G	14.0 No 47 56 77 46 66 72 92 72 77 71 78 Made	Yds 428 472 685 492 547 635 809 610 728 689 712	101 Avg/G 38.9 39.3 45.7 49.2 49.7 52.9 53.9 55.5 56.0 57.4 64.7 Pct
Illinois State Youngstown State PENALTIES North Dakota South Dakota North Dakota State Youngstown State Illinois State Northern lowa South Dakota State Indiana State Southern Illinois Missouri State Western Illinois		10 G 11 12 15 10 11 12 15 11 13 12 11	14.0 No 47 56 77 46 66 72 92 72 77 71 78	Yds 428 472 685 492 547 635 809 610 728 689 712	101 Avg/G 38.9 39.3 45.7 49.2 49.7 52.9 53.9 55.5 56.0 57.4 64.7 Pct .889 .875
Illinois State Youngstown State PENALTIES North Dakota South Dakota South Dakota State Youngstown State Illinois State Northern lowa South Dakota State Indiana State Indiana State Southern Illinois Missouri State Western Illinois FIELD GOALS Youngstown State Missouri State Northern lowa		10 G 11 12 15 10 11 12 15 11 13 12 11 G 10 11	14.0 No 47 56 77 46 66 72 92 72 77 71 78 Made 8 21	Yds 428 472 685 492 547 635 809 610 728 689 712 Att 9 24 23	101 Avg/G 38.9 39.3 45.7 49.2 49.7 52.9 53.9 55.5 56.0 57.4 64.7 Pct .889 .875
Illinois State Youngstown State PENALTIES North Dakota South Dakota North Dakota State Youngstown State Illinois State Northern Iowa South Dakota State Indiana State Southern Illinois Missouri State Western Illinois FIELD GOALS Youngstown State Missouri State		10 G 11 12 15 10 11 12 15 11 13 12 11 G 10 11	14.0 No 47 56 77 46 66 72 92 72 77 71 78 Made 8 21	Yds 428 472 685 492 547 635 809 610 728 689 712 Att 9 24	101 Avg/G 38.9 39.3 45.7 49.2 49.7 52.9 53.9 55.5 56.0 57.4 64.7 Pct .889 .875
Illinois State Youngstown State PENALTIES North Dakota South Dakota South Dakota State Youngstown State Illinois State Northern lowa South Dakota State Indiana State Indiana State Indiana State Indiana State Western Illinois Missouri State Western Illinois FIELD GOALS Youngstown State Misouri State Northern lowa South Dakota Western Illinois Southern Illinois Southern Illinois		10 G 11 12 15 10 11 12 15 11 13 12 11 13 12 11 13 12 11 13 12 11 13 11 11 13 11 11 11 11 11	14.0 No 47 56 77 46 66 72 92 72 77 71 78 Made 8 21 20 13 8 18	Yds 428 472 685 492 547 635 809 610 728 689 712 Att 9 24 23 16 10 23	101 Avg/G 38.9 39.3 45.7 49.2 49.7 52.9 53.9 55.5 56.0 57.4 64.7 Pct .889 .875 .870 .812 .800 .783
Illinois State Youngstown State PENALTIES North Dakota South Dakota State Youngstown State Illinois State Northern lowa South Dakota State Indiana State Southern Illinois Missouri State Western Illinois FIELD GOALS Youngstown State Missouri State Missouri State Western Illinois Southern Illinois Southern Illinois Southern Illinois Southern Illinois Southern Illinois Southern Illinois North Dakota Notate		10 G 11 12 15 10 11 12 15 11 13 12 11 G 10 12 11 13 12 11 13 15 11 11 13 15 11 11 11 13 15 11 11 11 11 11 11 11 11 11	14.0 No 47 56 77 46 66 72 92 77 71 78 Made 8 21 20 13 8 18	Yds 428 472 685 492 547 635 809 610 728 689 712 Att 9 24 23 16 10 23 21	101 Avg/G 38.9 39.3 45.7 49.2 49.7 52.9 53.9 55.5 56.0 57.4 64.7 Pct .889 .875 .870 .812 .800 .783 .762
Illinois State Youngstown State PENALTIES North Dakota South Dakota South Dakota State Youngstown State Illinois State Northern lowa South Dakota State Indiana State Indiana State Indiana State Indiana State Western Illinois Missouri State Western Illinois FIELD GOALS Youngstown State Misouri State Northern lowa South Dakota Western Illinois Southern Illinois Southern Illinois		10 G 11 12 15 10 11 12 15 11 13 12 11 13 12 11 13 12 11 13 12 11 13 11 11 13 11 11 11 11 11	14.0 No 47 56 77 46 66 72 92 72 77 71 78 Made 8 21 20 13 8 18	Yds 428 472 685 492 547 635 809 610 728 689 712 Att 9 24 23 16 10 23	101 Avg/G 38.9 39.3 45.7 49.2 49.7 52.9 53.9 55.5 56.0 57.4 64.7 Pct .889 .875 .870 .812 .800 .783
Illinois State Youngstown State PENALTIES North Dakota South Dakota State Youngstown State Illinois State Northern Iowa South Dakota State Indiana State Southern Illinois Missouri State Western Illinois FIELD GOALS Youngstown State Missouri State Missouri State Western Illinois Southern Illinois Southern Illinois Southern Illinois Southern Illinois Southern Illinois Southern Illinois North Dakota Western Illinois Southern Illinois Southern Illinois Southern Illinois North Dakota State Illinois State North Dakota State Illinois State North Dakota		10 G 11 12 15 10 11 12 15 15 11 13 15 15 15 11 11 11	14.0 No 47 56 77 46 66 72 92 77 71 78 Made 8 21 20 13 8 18 16 19 7	Yds 428 472 685 492 547 635 809 6100 728 689 712 Att 9 24 23 16 10 23 21 8 11 16	101 Avg/G 38.9 39.3 45.7 49.2 49.7 52.9 55.5 56.0 57.4 64.7 Pct .889 .875 .870 .812 .800 .783 .762 .679 .636 .625
Illinois State Youngstown State PENALTIES North Dakota South Dakota State Youngstown State Illinois State Northern lowa South Dakota State Illinois State Northern lowa South Dakota State Indiana State Southern Illinois Missouri State Western Illinois FIELD GOALS Youngstown State Missouri State Missouri State Northern lowa South Dakota Southern Illinois Southern Illinois North Dakota Uestern Illinois North Dakota State Illinois State North Dakota State Illinois State North Dakota State Illinois State North Dakota Indiana State	2007	10 G 11 12 15 10 11 12 12 12 12 12 11 13 15 15 15 11 11 11 11 11	14.0 No 47 56 77 46 66 72 92 77 71 78 Made 8 21 20 13 8 18 16 19 7	Yds 428 472 6472 6472 6472 6472 6472 6472 6472	101 Avg/G 38.9 39.3 45.7 49.2 49.7 52.9 55.5 56.0 64.7 Pct .889 .875 .870 .812 .800 .679 .636 .625 .500
Illinois State Youngstown State PENALTIES North Dakota South Dakota State Youngstown State Illinois State Northern lowa South Dakota State Illinois State Northern lowa South Dakota State Indiana State Southern Illinois Missouri State Western Illinois FIELD GOALS Youngstown State Missouri State Northern lowa South Dakota Western Illinois Southern Illinois South Dakota Western Illinois South Dakota State Illinois State North Dakota State Illinois State North Dakota State Illinois State North Dakota Indiana State 4TH-DOWN CONVERSION I	PCT.	10 G 11 12 15 10 11 12 15 11 11 13 15 15 11 11 11 G	14.0 No 47 56 77 46 66 72 92 72 77 71 78 Made 8 21 20 13 8 18 16 19 7 10 6 Conv	Yds 428 472 685 492 547 685 809 610 728 809 24 23 16 10 23 21 28 11 16 12 Att	101 Avg/G 38.9 38.9 39.3 45.7 49.2 52.9 55.5 55.5 55.5 64.7 Pct 8870 8875 870 636 625 679 636 6255 500 Pct
Illinois State Youngstown State PENALTIES North Dakota South Dakota State Youngstown State Illinois State Northern lowa South Dakota State Illinois State Northern lowa South Bakota State Indiana State Southern Illinois Missouri State Western Illinois FIELD GOALS Youngstown State Missouri State Western Illinois Southern lowa South Dakota Vestern Illinois Southern Illinois North Dakota State Illinois State North Dakota State Indiana State ATH-DOWN CONVERSION I	PCT.	10 G 11 12 15 10 11 12 15 11 13 12 11 11 11 11 G 15 15 11 11 11 11 11 11 11 11 11 11 11 1	14.0 No 47 56 77 46 66 72 92 77 71 78 Made 8 21 20 13 8 16 19 7 10 6 Conv 9 10	Yds 428 428 492 547 635 809 610 724 23 16 10 23 21 28 Att 15 18	101 Avg/G 38.9 39.3 45.7 49.2 49.7 52.9 55.5 56.0 64.7 Pct .889 .875 .870 .812 .800 .679 .636 .625 .500
Illinois State Youngstown State PENALTIES North Dakota South Dakota State Youngstown State Illinois State Northern lowa South Dakota State Illinois State Northern lowa Southern Illinois Missouri State Western Illinois FIELD GOALS Youngstown State Missouri State Western Illinois Southern lowa South Dakota State Illinois Southern Illinois North Dakota State Illinois State North Dakota State Illinois State North Dakota State Illinois State North Dakota State Indiana State Southern Illinois	PCT.	10 G 11 12 15 10 11 12 15 11 13 12 12 11 13 15 15 15 15 15 11 11 11 11 G 15 11 11 11 11 11 11 11 11 11 11 11 11	14.0 No 47 56 77 46 66 72 92 72 77 71 78 Made 8 21 20 13 8 18 16 19 7 10 6 Conv 9 10	Yds 428 472 685 492 547 635 809 6100 728 689 712 Att 924 23 16 10 23 11 16 12 Att 15 18 35	101 Avg/G 38.93 39.3 45.7 49.2 49.7 52.9 53.9 55.5 56.0 57.4 64.7 Pct 8800 .875 .870 .636 .625 .600 Pct 60.0 55.6 55.3
Illinois State Youngstown State PENALTIES North Dakota South Dakota State Youngstown State Illinois State Northern lowa South Dakota State Illinois State Northern lowa South Bakota State Indiana State Southern Illinois Missouri State Western Illinois FIELD GOALS Youngstown State Missouri State Western Illinois Southern lowa South Dakota Vestern Illinois Southern Illinois North Dakota State Illinois State North Dakota State Indiana State ATH-DOWN CONVERSION I	PCT.	10 G 11 12 15 10 11 12 15 11 13 12 11 11 11 11 G 15 15 11 11 11 11 11 11 11 11 11 11 11 1	14.0 No 47 56 77 46 66 72 92 77 71 78 Made 8 21 20 13 8 16 19 7 10 6 Conv 9 10	Yds 428 428 492 547 635 809 610 724 23 16 10 23 21 28 Att 15 18	101 Avg/G 38.93 39.3 45.7 49.2 49.7 49.2 53.9 55.6 57.4 64.7 Pet 889 875 870 636 6625 5500 Pet 60.0 55.6
Illinois State Youngstown State PENALTIES North Dakota South Dakota State Youngstown State Illinois State Northern lowa South Dakota State Indiana State Southern Illinois Missouri State Western Illinois FIELD GOALS Youngstown State Missouri State Western Illinois FIELD GOALS Youngstown State Missouri State Northern lowa Southern Illinois Southern Illinois Southern Illinois North Dakota State Illinois State North Dakota State Illinois State North Dakota State Indiana State ATH-DOWN CONVERSION I North Dakota State Indiana State Southern Illinois South Dakota State Indiana State Southern Illinois South Dakota State Indiana State Southern Illinois	PCT.	10 G 11 12 15 10 11 12 15 11 13 12 11 15 15 11 11 11 G 15 15 11 11 11 11 G 15 15 11 11 11 11 11 11 11 11 11 11 11 1	14.0 No 47 56 77 46 66 72 92 72 77 71 78 Made 8 21 20 13 8 18 16 19 7 10 6 Conv 9 10 19 12 8	Yds 428 472 685 492 547 635 809 610 728 689 712 Att 92 24 23 316 12 Att 15 18 35 23 23 23 17	101 Avg/G 38.93 39.3 45.7 49.2 49.7 53.9 55.6.0 57.4 64.7 Pct 889 875 8.870 6.32 6.625 5.500 Pct 60.0 554.3 52.2 52.2 52.2 52.2
Illinois State Youngstown State PENALTIES North Dakota South Dakota South Dakota State Youngstown State Illinois State Northern lowa South Dakota State Indiana State Southern Illinois Missouri State Western Illinois FIELD GOALS Youngstown State Missouri State Northern lowa South Dakota Western Illinois Southern lilinois Southern lilinois South Dakota Western Illinois South Dakota State North Dakota State Illinois Southern lilinois South Dakota State Illinois State North Dakota State Illinois South Dakota State Illinois State North Dakota State South Dakota State Indiana State 4TH-DOWN CONVERSION I North Dakota State Indiana State Southern Illinois South Dakota State Indiana State South Dakota State South Dakota State North Dakota Youngstown State South Dakota	PCT.	10 G 11 12 15 10 11 12 15 11 13 12 11 14 15 15 11 11 16 15 11 11 11 16 15 11 11 11 11 11 11 11 11 11 11 11 11	14.0 No 47 56 77 46 66 72 92 72 77 71 78 Made 8 21 20 13 8 18 16 19 7 10 6 Conv 9 10 19 12 12 8 6	Yds 428 472 685 492 547 635 809 610 728 689 712 Att 23 16 10 23 21 28 11 16 12 Att 15 18 35 23 23 17 16	101 Avg/G 38.9 3 45.7 49.2 49.7 52.9 53.9 55.5 55.5 57.4 64.7 Pct 889 8.875 8.679 6.36 6.25 5.2 52.2 47.1 37.5 37.5 37.5 37.5 52.2 52.2 47.1 37.5 389.3 389.3 52.2 52.2 47.1 37.5 389.3 389.3 52.2 52.2 47.1 37.5 37.5 389.3 39.3 39.3 52.2 52.2 47.1 37.5 37.5 389.3 39.3 39.3 39.3 39.3 39.3 39.3 39.
Illinois State Youngstown State PENALTIES North Dakota South Dakota State Youngstown State Illinois State Northern lowa South Dakota State Indiana State Southern Illinois Missouri State Western Illinois FIELD GOALS Youngstown State Missouri State Western Illinois FIELD GOALS Youngstown State Missouri State Northern lowa Southern Illinois Southern Illinois Southern Illinois North Dakota State Illinois State North Dakota State Illinois State North Dakota State Indiana State ATH-DOWN CONVERSION I North Dakota State Indiana State Southern Illinois South Dakota State Indiana State Southern Illinois South Dakota State Indiana State Southern Illinois	PCT.	10 G 11 12 15 10 11 12 15 11 13 12 11 15 15 11 11 11 G 15 15 11 11 11 11 G 15 15 11 11 11 11 11 11 11 11 11 11 11 1	14.0 No 47 56 77 46 66 72 92 72 77 71 78 Made 8 21 20 13 8 18 16 19 7 10 6 Conv 9 10 19 12 8	Yds 428 472 685 492 547 635 809 610 728 689 712 Att 92 24 23 316 12 Att 15 18 35 23 23 23 17	101 Avg/G 38.93 39.3 45.7 49.2 49.7 53.9 55.6.0 57.4 64.7 Pct 889 875 8.870 6.32 6.625 5.500 Pct 60.0 554.3 52.2 52.2 52.2 52.2
Illinois State Youngstown State PENALTIES North Dakota South Dakota South Dakota State Youngstown State Illinois State Northen lowa South Dakota State Indiana State Southern llimois Missouri State Western Illinois FIELD GOALS Youngstown State Missouri State Northern lowa South Dakota South Dakota Western Illinois Southern llinois Southern llinois South Dakota Hillinois South Dakota State North Dakota State Illinois State North Dakota State Illinois State North Dakota State Illinois State North Dakota State Indiana State 4TH-DOWN CONVERSION I North Dakota State Indiana State Southern Illinois South Dakota State Indiana State South Dakota State North Dakota Illinois State Missouri State Missouri State Northern lowa	PCT.	10 G 11 12 15 10 11 12 15 11 13 12 11 14 15 15 11 11 11 G 15 15 11 11 11 11 11 11 11 11 11 11 11 1	14.0 No 47 56 77 46 66 72 92 72 77 71 78 Made 8 21 20 13 8 18 16 19 7 10 6 Conv 9 10 12 12 8 6 4 5 5	Yds 428 472 685 492 547 635 809 6100 728 689 712 Att 924 23 16 10 23 15 18 35 23 23 17 16 11 14 18	101 Avg/G 38.9 3 45.7 49.2 49.7 52.9 55.5 55.5 55.5 57.4 64.7 Pct 8.875 6.625 6.79 6.36 6.625 6.79 6.36 6.25 5.2 2 52.2 49.7 37.5 36.4 35.7 27.8
Illinois State Youngstown State PENALTIES North Dakota South Dakota South Dakota State Youngstown State Illinois State Northern lowa South Dakota State Indiana State Southern Illinois Missouri State Western Illinois FIELD GOALS Youngstown State Missouri State Northern lowa South Dakota South Dakota Western Illinois Southern Illinois Southern Illinois South Dakota Hillinois South Dakota State North Dakota State Illinois State North Dakota State Illinois State North Dakota State Illinois State North Dakota State Indiana State South Dakota State Indiana State Southern Illinois South Dakota State Indiania State Southern Illinois South Dakota State Indiania State Southern Illinois South Dakota State Indiania State Southern Illinois South Dakota State North Dakota Illinois State Missouri State Missouri State Missouri State Missouri State Missouri State Missouri State		10 G 11 12 15 10 11 12 15 11 13 12 11 15 11 11 G 15 15 11 11 11 G 15 11 11 11 11 11 11 11 11 11 11 11 11 1	14.0 No 47 56 77 46 66 72 92 72 77 71 78 Made 8 21 20 13 8 18 16 19 7 10 6 Conv 9 10 12 12 8 6 4 5 5 5	Yds 428 472 685 492 547 635 809 6100 728 689 712 Att 924 23 16 10 23 15 18 35 23 23 17 16 11 14 18 18	101 Avg/G 38.9 3 45.7 49.2 49.7 52.9 55.5 55.5 55.5 56.4 49.7 Pct 8800 .875 .870 636 .625 52.2 49.7 37.5 36.4 35.7 27.8 27.8
Illinois State Youngstown State PENALTIES North Dakota South Dakota State Youngstown State Illinois State Northern lowa South Dakota State Illinois State Illinois State Illinois State Illinois State Illinois State Illinois State Western Illinois FIELD GOALS Youngstown State Missouri State Western Illinois FIELD GOALS Youngstown State Missouri State Northern lowa South Dakota Western Illinois Southern Blinois North Dakota State Illinois State North Dakota State Illinois State North Dakota State Indiana State ATH-DOWN CONVERSION I North Dakota State Indiana State South Dakota State North Dakota State North Dakota State North Dakota Illinois State Missouri State Missouri State Missouri State Missouri State Morthern Illinois OPPONENT 4TH DOWN PC		10 G 11 12 15 10 11 12 15 11 13 12 12 11 13 15 15 11 11 11 11 G 10 12 12 11 13 15 15 15 15 11 11 11 11 11 11 11 11 11	14.0 No 47 56 77 46 66 72 92 77 71 78 Made 8 21 20 13 8 16 19 7 10 6 Conv 9 10 11 12 12 8 6 4 5 5 Conv	Yds 428 472 685 492 547 635 809 9 10 6728 689 712 23 16 10 23 21 28 Att 15 18 35 23 23 17 16 11 14 18 18 Att	101 Avg/G 38.93 39.3 45.7 49.2 45.7 52.9 53.9 55.6 64.7 64.7 64.7 889 .875 .870 .820 .820 .830 .835 .830 .830 .830 .830 .830 .830 .830 .830
Illinois State Youngstown State PENALTIES North Dakota South Dakota South Dakota State Youngstown State Illinois State Northen lowa South Dakota State Indiana State Southern llinois Missouri State Western Illinois FIELD GOALS Youngstown State Missouri State Western Illinois Southern lowa South Dakota Western Illinois Southern lowa South Dakota Usestern Illinois Southern llinois Southern llinois North Dakota Hillinois Southern llinois South Dakota State Indiana State ATH-DOWN CONVERSION I North Dakota State Indiana State Southern llinois South Dakota State Indiana State Southern llinois South Dakota Illinois State Missouri State Missouri State Northern lowa Western llinois OPPONENT 4TH DOWN PC Northern lowa Illinois State		10 G 11 12 15 10 11 12 15 11 13 12 11 14 15 15 11 11 11 11 11 11 11 11 11 11 11	14.0 No 47 56 77 46 66 72 92 72 77 71 78 Made 8 21 20 13 8 18 16 19 7 10 6 Conv 9 10 19 12 12 8 6 4 5 5 Conv 8 5	Yds 428 472 685 492 685 809 6100 728 689 712 Att 924 23 610 23 21 28 11 16 12 Att 15 18 35 23 23 17 16 11 14 18 18 Att 28 817	101 Avg/G 38.9 3 45.7 49.2 49.7 52.9 55.5 55.5 55.5 55.5 64.7 Pct 8.870 636 6.255 6.79 636 6.255 6.2 2 52.2 49.7 7.8 27.8 27.8 27.8 27.8 27.8 27.8 27.
Illinois State Youngstown State PENALTIES North Dakota South Dakota State Youngstown State Illinois State Northern lowa South Dakota State Illinois State Indiana State Southern Illinois Missouri State Western Illinois FIELD GOALS Youngstown State Missouri State Western Illinois Southern lowa South Dakota Western Illinois Southern Illinois Southern Dakota Western Illinois South Dakota State Illinois State North Dakota State Illinois State North Dakota State Illinois State North Dakota State Indiana State South Dakota State North Dakota Illinois South Dakota State North Dakota Illinois State Morthern Illinois South Dakota Illinois State Missouri State Northern Iowa Western Illinois OPPONENT 4TH DOWN PC Northern Iowa Illinois State Youngstown State		10 G 11 12 15 10 11 12 15 11 13 12 12 11 13 15 15 15 11 11 11 G 10 12 12 11 13 15 15 15 15 11 11 11 G 11 12 12 11 11 11 G 12 12 11 11 11 11 11 11 11 11 11 11 11 1	14.0 No 47 56 77 46 66 72 92 77 71 78 Made 8 21 20 13 8 16 19 7 10 6 Conv 9 10 12 12 8 6 4 5 5 Conv 8 5 5	Yds 428 472 685 492 547 635 809 9 24 23 16 10 23 21 28 21 11 16 12 Att 15 18 35 23 23 17 16 18 18 18 Att 28 17 15	101 Avg/G 38.93 39.3 45.7 49.2 45.7 52.9 53.9 55.6 64.7 Pet 889 875 870 636 625 550 Pet 60.0 625 52.2 47.1 37.5 52.2 47.1 37.5 727.8 86.6 29.4 86.6 29.4 33.3
Illinois State Youngstown State PENALTIES North Dakota South Dakota South Dakota State Youngstown State Illinois State Northen lowa South Dakota State Indiana State Southern llinois Missouri State Western Illinois FIELD GOALS Youngstown State Missouri State Western Illinois Southern lowa South Dakota Western Illinois Southern lowa South Dakota Usestern Illinois Southern llinois Southern llinois North Dakota Hillinois Southern llinois South Dakota State Indiana State ATH-DOWN CONVERSION I North Dakota State Indiana State Southern llinois South Dakota State Indiana State Southern llinois South Dakota Illinois State Missouri State Missouri State Northern lowa Western llinois OPPONENT 4TH DOWN PC Northern lowa Illinois State		10 G 11 12 15 10 11 12 15 11 13 12 11 14 15 15 11 11 11 11 11 11 11 11 11 11 11	14.0 No 47 56 77 46 66 72 92 72 77 71 78 Made 8 21 20 13 8 18 16 19 7 10 6 Conv 9 10 19 12 12 8 6 4 5 5 Conv 8 5	Yds 428 472 685 492 685 809 6100 728 689 712 Att 924 23 610 23 21 28 11 16 12 Att 15 18 35 23 23 17 16 11 14 18 18 Att 28 817	101 Avg/G 38.9 3 45.7 49.2 49.7 52.9 55.5 55.5 55.5 55.5 64.7 Pct 8.870 636 6.255 6.79 636 6.255 6.2 2 52.2 49.7 7.8 27.8 27.8 27.8 27.8 27.8 27.8 27.
Illinois State Youngstown State PENALTIES North Dakota South Dakota South Dakota State Youngstown State Illinois State Northern lowa South Dakota State Indiana State Southern Illinois Missouri State Western Illinois FIELD GOALS Youngstown State Missouri State Western Illinois FIELD GOALS Youngstown State Missouri State Northern lowa South Dakota South Dakota South Dakota State Illinois State North Dakota State Illinois State North Dakota State Illinois State North Dakota State Indiana State Southern Illinois South Dakota State Indiana State South Dakota State Indiana State North Dakota State Indiana State South Dakota State Indians State North Dakota Illinois State Missouri State Northern lowa Western Illinois OPPONENT 4TH DOWN PC Northern lowa Western Illinois OPPONENT 4TH DOWN PC Northern lowa Illinois State Youngstown State North Dakota		10 G 11 12 15 10 11 12 15 11 13 12 12 11 13 15 15 11 11 11 11 G 10 12 12 11 13 15 15 15 15 11 11 11 11 11 12 12 12 11 11 11 12 12	14.0 No 47 56 77 46 66 72 92 77 71 78 Made 8 21 20 13 8 16 19 7 10 6 Conv 9 10 12 12 8 6 4 5 5 Conv 8 5 7 16 11	Yds 428 472 685 492 547 635 809 689 712 423 16 10 23 21 28 Att 15 18 35 23 23 17 16 18 18 18 Att 28 8 17 15 19 3 25	101 Avg/G 38.99 38.93 45.7 49.2 53.9 55.6 64.7 64.7 Pet 889 875 870 62.5 500 Pet 60.0 625 54.3 37.5 52.2 47.1 37.5 53.6 Pet 28.6 60.0 80.0 80.0 80.0 80.0 80.0 80.0 8
Illinois State Youngstown State PENALTIES North Dakota South Dakota State Youngstown State Illinois State Northern lowa South Dakota State Illinois State Northern lowa South Bakota State Indiana State Southern Illinois Missouri State Western Illinois FIELD GOALS Youngstown State Missouri State Missouri State Northern lowa South Dakota Southern Illinois Southern Illinois North Dakota State Illinois State North Dakota State Illinois State North Dakota State Illinois State North Dakota State Indiana State ATH-DOWN CONVERSION I North Dakota State Indiana State South Dakota State Illinois State South Dakota State North Dakota State Illinois State North Dakota State		10 G 11 12 15 10 11 12 15 10 11 13 12 11 15 15 11 11 11 11 11 11 11 11 11 11	14.0 No 47 56 77 46 66 72 92 72 77 71 78 Made 8 21 20 13 8 16 19 7 10 6 Conv 9 12 12 8 6 4 5 5 5 Conv 8 5 7 16 11 15	Yds 428 472 685 492 547 635 809 610 728 689 712 24 23 16 10 23 21 28 11 16 12 Att 15 18 35 23 23 23 17 16 18 18 18 18 18 18 17 75 32 32 32 32 32 32 32 32 32 32 32 32 32	101 Avg/G 38.9 38.9 39.3 45.7 49.2 53.9 555.5 56.0 57.4 64.7 Pet 889 .875 .870 .636 .625 .500 Pet 60.0 54.3 35.7 27.8 27.8 27.8 27.8 28.6 29.4 43.3 33.3 36.8 43.2 44.0
Illinois State Youngstown State PENALTIES North Dakota South Dakota South Dakota State Youngstown State Illinois State Northern lowa South Dakota State Indiana State Southern Illinois Missouri State Western Illinois FIELD GOALS Youngstown State Missouri State Western Illinois FIELD GOALS Youngstown State Missouri State Northern lowa South Dakota South Dakota South Dakota State Illinois State North Dakota State Illinois State North Dakota State Illinois State North Dakota State Indiana State Southern Illinois South Dakota State Indiana State South Dakota State Indiana State North Dakota State Indiana State South Dakota State Indians State North Dakota Illinois State Missouri State Northern lowa Western Illinois OPPONENT 4TH DOWN PC Northern lowa Western Illinois OPPONENT 4TH DOWN PC Northern lowa Illinois State Youngstown State North Dakota		10 G 11 12 15 10 11 12 15 11 13 12 12 11 13 15 15 11 11 11 11 G 10 12 12 11 13 15 15 15 15 11 11 11 11 11 12 12 12 11 11 11 12 12	14.0 No 47 56 77 46 66 72 92 77 71 78 Made 8 21 20 13 8 16 19 7 10 6 Conv 9 10 12 12 8 6 4 5 5 Conv 8 5 7 16 11	Yds 428 472 685 492 547 635 809 689 712 423 16 10 23 21 28 Att 15 18 35 23 23 17 16 18 18 18 Att 28 8 17 15 19 3 25	101 Avg/G 38.99 38.93 45.7 49.2 53.9 55.6 64.7 64.7 Pet 889 875 870 62.5 500 Pet 60.0 625 54.3 37.5 52.2 47.1 37.5 53.6 Pet 28.6 60.0 80.0 80.0 80.0 80.0 80.0 80.0 8
Illinois State Youngstown State PENALTIES North Dakota South Dakota South Dakota State Youngstown State Illinois State Northen lowa South Dakota State Indiana State Southern llinois Missouri State Western Illinois FIELD GOALS Youngstown State Missouri State Northern lowa South Dakota South Dakota Western Illinois Southern llinois Southern llinois South Dakota Hillinois South Dakota State North Dakota State Illinois State North Dakota State Indiana State Southern Illinois Southern Illinois South Dakota State Indiana State Southern Illinois South Dakota State Indiana State North Dakota Illinois State North Dakota Illinois State North Dakota Illinois State Northern lowa Western Illinois OPPONENT 4TH DOWN PC Northern lowa Illinois State North Dakota Illinois State North Dakota State South Dakota State North Dakota State North Dakota North Dakota North Dakota State South Dakota State South Dakota State Missouri State South Dakota State Illinois State Illinois State South Dakota State Illinois State		10 G 11 12 15 10 11 12 15 11 13 12 12 11 1	14.0 No 47 56 77 46 66 72 92 72 77 71 78 Made 8 21 20 13 8 18 16 19 7 10 6 Conv 9 10 19 12 12 8 6 4 5 5 5 Conv 8 5 7 16 11 15	Yds 428 472 685 492 685 809 6100 728 689 712 Att 924 23 16 10 23 17 16 12 Att 15 18 35 23 23 17 16 11 14 18 18 18 Att 288 Att 28 37 25 32 21	101 Avg/G 38.99 39.3 45.7 49.2 49.7 52.9 55.5 55.5 55.5 55.5 55.5 67.4 64.7 Pct 60.0 55.6 6.25 52.2 52.2 40.2 72.8 80.0 Pct 60.0 60.0 60.0 60.0 60.0 60.0 60.0 60.



2021 MVFC FINAL INDIVIDUAL LEADERS

ZUZI MIVI 6 I II	M	. IIIU		UN				
RUSHING	G	Att	Yds		vg TD		YPG	
McLaughlin, J., YSU	10	175	1139		3.5 12		113.9	
Pierre Strong, SDSU Weah, Otis, UND	15 9	240 159	1686 818		7 18 5.1 9		112.4 90.9	
Mueller, Cole, ILS	11	189	977		5.2 6		88.8	
Kerlegrand, Pet., INS	11	185	830	4	4.5 5	59	75.5	
Thomas, Nate, USD	10	114	717		6.3 5		71.7	
Crenshaw, D, YSU Theis, Travis, USD	9 11	132 152	599 677		4.5 7 4.5 8		66.6 61.5	
Williams, Dom, UNI	12	121	723		6 4		60.2	
Kevon Latulas, MSU	11	90	625	(6.9 3	87	56.8	
PASSING	G	Cmp	At	t I	Int Y	ds TD	YPG	
Sampson, Connor, WIU	11	311			14 31		289.3	
Jason Shelley, MSU	12 13	235			9 33 11 32		278.9 249.7	
Baker, Nic, SIU Schuster, Tommy, UND	11	265 237			7 24		226.6	
Chris Oladokun, SDSU	15	238			7 31		210.9	
Day, Theo, UNI	11	154			11 23		210.5	
Camp, Carson, USD	12	180			7 22		187.7	
Thompson, A, INS Cam Miller, NDSU	10 13	135 103			8 13 3 14	26 8 44 14	132.6 111.1	
Waring, Jackson, ILS	8	71				79 6	109.9	
PASS EFFICIENCY	G	Cmp	At	t I	Int Y	ds TD	Eff.	
Cam Miller, NDSU	13	103	152		3 14		174	
Chris Oladokun, SDSU	15	238			7 31		149.8	
Camp, Carson, USD Baker, Nic, SIU	12 13	180 265			7 22 11 32		149 1440	
Jason Shelley, MSU	12	235			9 33		142.7	
Day, Theo, UNI	11	154	276	3	11 23	16 16	137.4	
Q. Patterson, NDSU	14	55				13 6	133.8	
Schuster, Tommy, UND Sampson, Connor, WIU	11 11	237 311			7 24 14 31		131.3 130.6	
Waring, Jackson, ILS	8	71				79 6	120.5	
RECEIVING YDS/GAME	G	Rec	Yds	TD	Long	Avg/C	YPG	
Tyrone Scott, MSU	12	68	1110	8	60	16.8	92.5	
Houston, Dennis, WIU	11 15	90 72	1015 1165	6 5	75 55	11.3 16.2	92.3 77.7	
axon Janke, SDSU Cox, Avante, SIU	10	43	739	5 5	99	17.2	73.9	
Veston, Isaiah, UNI	12	37	883	5	68	23.9	73.6	
avier Lane, MSU	11	56	784	3	45	14	71.3	
enoir, Landon, SIU C. Watson, NDSU	13 12	61 53	876 801	10 7	52 85	14.4 18.6	67.4 66.8	1
Bell, Carter, USD	12	აა 41	673	5	91	16.4	56.1	١
Tate, Tony, WIU	11	63	597	3	35	9.5	54.3	
RECEPTIONS/GAME	G	Rec	Yds		Long		Rec/G	
Houston, Dennis, WIU Tate, Tony, WIU	11 11	90 63	1015 597	6 3	75 35	92.3 54.3	8.2 5.7	
Tyrone Scott, MSU	12	66	1110	8	60	92.5	5.5	
Belquist, Bo, UND	10	52	535	5	45	53.5	5.2	
(avier Lane, MSU	11	56	784	3	45	71.3	5.1	
Hampton, Quan, UNI Jaxon Janke, SDSU	8 15	39 72	430 1165	2 5	52 55	53.8 77.7	4.9 4.8	
enoir, Landon, SIU	13	61	876	10	52	67.4	4.7	
Choquette, L., WIU	11	48	390	5	30	35.5	4.4	
ucker, Kraft, SDSU	15	65	780	6	38	52	4.3	
OTAL OFFENSE Jason Shelley, MSU	G 12	Rush 442		ss 47	Plays 555	Total 3789	YPG 315.8	
Sampson, Connor, WIU	11	,211		82	551	2971	270.1	
Baker, Nic, SIU	13	35	32	46	512	3281	252.4	
Schuster, Tommy, UND	11	89		93	403	2582	252.4	
Chris Oladokun, SDSU Day, Theo, UNI	16 11	166 49		64 16	455 347	3330 2365	222 215	
Camp, Carson, USD	12	97			360	2349	195.8	
Crenshaw, D. ,YSU	9	599	7	91	288	1390	154.4	
Fhompson, A, INS Cam Miller, NDSU	10 13	79 280		26 44	272 221	1405 1724	140.5 132.6	
ALL PURPOSE YDS.		Rush	Rcv	PR	KR	Yds	YPG	
ALL PURPOSE YDS. AcLaughlin, J. ,YSU	10	1139	176	0	2	1317	131.7	
Pierre Strong, SDSU	15	1686	150	0	0	1836	122.4	
	9	818	161	0	0	979	108.8	
	11	63 977	1015 72	0	0	1078 1049	98 95.4	
Weah, Otis ,UND Houston, Dennis, WIU		114	801	0	227	1142	95.4	
Houston, Dennis, WIU Mueller, Cole,ILS	11 12	114		31	313	1039	94.5	
Houston, Dennis, WIU Mueller, Cole, ILS C. Watson, NDSU		98	597					
Houston, Dennis, WIU Mueller, Cole,ILS C. Watson, NDSU Fate, Tony, WIU Fyrone Scott, MSU	12 11 12	98 5	1110	0	0	1115	92.9	
Houston, Dennis, WIU Mueller, Cole,ILS C. Watson, NDSU Fate, Tony, WIU Fyrone Scott, MSU Forelegrand, Pet., INS	12 11	98			0 0 198	940 654	92.9 85.5 81.8	
Houston, Dennis, WIU Mueller, Cole, ILS . Watson, NDSU date, Tony, WIU yyrone Scott, MSU derlegrand, Pet., INS skokna, Luke, UND	12 11 12 11 8	98 5 830 221	1110 110 183	0 0 52	0 198	940 654	85.5 81.8	
louston, Dennis, WIU flueller, Cole, ILS :. Watson, NDSU ate, Tony, WIU grone Scott, MSU erlegrand, Pet., INS ikokna, Luke, UND :CORING	12 11 12 11	98 5 830	1110 110 183	0 0	0	940	85.5	
Jouston, Dennis, WIU Jueller, Cole, ILS Watson, NDSU jate, Tony, WIU Jyrone Scott, MSU Jerlegrand, Pet., INS Jeckokna, Luke, UND Jeccority Jec	12 11 12 11 8 G 12 15	98 5 830 221 TD 0	1110 110 183 FG 2 21 19	0 52 XPT 46 65	0 198 2XP 0 0	940 654 Pts 109 116	85.5 81.8 PPG 9.1 7.7	
louston, Dennis, WIU flueller, Cole, ILS Watson, NDSU fate, Tony, WIU fyrone Scott, MSU serlegrand, Pet., INS skokna, Luke, UND scCORING ose Pizano, MSU cole, Frahm, SDSU coladdoni, Nico, SIU	12 11 12 11 8 G 12 15 13	98 5 830 221 TD 0 0	1110 110 183 FG 2 21 19 18	0 52 XPT 46 65 44	0 198 2XP 0 0 0	940 654 Pts 109 116 9	85.5 81.8 PPG 9.1 7.7 7.5	
Jouston, Dennis, WIU Jueller, Cole, ILS L. Watson, NDSU Jueller, Cole, ILS L. Watson, NDSU Jueller, MSU Jueller, SBU Jueller, SIU Jueller, Jueller, Jueller Jueller, Jueller Jueller, Jueller Juel	12 11 12 11 8 G 12 15 13	98 5 830 221 TD 0 0 0	1110 110 183 FG 21 19 18 19	0 52 XPT 46 65 44 33	0 198 2XP 0 0 0	940 654 Pts 109 116 9	85.5 81.8 PPG 9.1 7.7 7.5 7.5	
Houston, Dennis, WIU Jueller, Cole, ILS . Watson, NDSU fate, Tony, WIU Jyrone Scott, MSU Gerlegrand, Pet., INS Skokna, Luke, UND GCORING JOSE Pizano, MSU Cole, Frahm, SDSU Jualdoni, Nico, SIU Jook, Matthew, UNI Jockaughlin, J., YSU	12 11 12 11 8 G 12 15 13	98 5 830 221 TD 0 0	1110 110 183 FG 2 21 19 18	0 52 XPT 46 65 44	0 198 2XP 0 0 0	940 654 Pts 109 116 9	85.5 81.8 PPG 9.1 7.7 7.5	
Jouston, Dennis, WIU Jueller, Cole, ILS 2. Watson, NDSU Jueller, Cole, ILS 3. Watson, NDSU Jueller, MSU Jue	12 11 12 11 8 G 12 15 13 12 10 15 12	98 5 830 221 TD 0 0 0 12 0 0	1110 110 183 FG : 21 19 18 19 0 16 13	0 52 XPT 46 65 44 33 0 58 39	0 198 2XP 0 0 0 0 0	940 654 Pts 109 116 9 90 72 106 78	85.5 81.8 PPG 9.1 7.7 7.5 7.5 7.2 7.1 6.5	
Houston, Dennis, WIU Mueller, Cole, ILS 2. Watson, NDSU Fate, Tony, WIU Fyrone Scott, MSU Kerlegrand, Pet., INS Skokna, Luke, UND SCORING Jose Pizano, MSU Cole, Frahm, SDSU Gualdoni, Nico, SIU Cook, Matthew, UNI McLaughlin, J. ,YSU Jake Reinholz, NDSU Pierre Strong, SDSU	12 11 12 11 8 G 12 15 13 12 10 15 12 15	98 5 830 221 TD 0 0 0 12 0 0 16	1110 110 183 FG : 21 19 18 19 0 16 13 0	0 52 XPT 46 65 44 33 0 58 39 0	0 198 2XP 0 0 0 0 0 0 0	940 654 Pts 109 116 9 90 72 106 78 96	85.5 81.8 PPG 9.1 7.7 7.5 7.5 7.2 7.1 6.5 6.4	
Houston, Dennis, WIU Mueller, Cole, ILS Watson, NDSU Fate, Tony, WIU Fyrone Scott, MSU Gerlegrand, Pet., INS Skokna, Luke, UND SCORING JOSE Pizano, MSU JOSE, Frahm, SDSU JOSE, Matthew, UNI McLaughlin, J., YSU Jake Reinholz, NDSU Jorber, Mason, USD	12 11 12 11 8 G 12 15 13 12 10 15 12	98 5 830 221 TD 0 0 0 12 0 0	1110 110 183 FG : 21 19 18 19 0 16 13	0 52 XPT 46 65 44 33 0 58 39	0 198 2XP 0 0 0 0 0	940 654 Pts 109 116 9 90 72 106 78	85.5 81.8 PPG 9.1 7.7 7.5 7.5 7.2 7.1 6.5	

SCORING (TDs) G	TD	Rush	Pass	Ret	PAT I	Pts PPG
McLaughlin, J., YSU 10	12	12	0	0	0	72 7.2
Pierre Strong, SDSU 15	16	18	0	0	0	96 6.4
Weah, Otis ,UND 9	9	9	0	0	0	54 6
Oliver, Bryce, YSU 9	8	0	8	0	1	50 5.6
T. Williams, NDSU 14 Hunter Luepke, NDSU 13	12 11	12 8	0 3	0	0	72 5.1 66 5.1
Tobias Little, MSU 12	10	10	0	0	0	60 5
Jason Shelley, MSU 12	10	10	Ö	ō	Ö	60 5
Crenshaw, D. ,YSU 9	7	7	0	0	0	42 4.7
Houston, Dennis, WIU 11	8	2	6	0	1	50 4.5
INTERCEPTIONS	G	Int	Yds	TD	Lone	Int/G
White, Jordan, YSU	8	Int 3	13	0	Long 13	
Lawson, Michael, WIU	11	4	75	11	75	
Isbell, Clayton, ILS	9	3	52	1	40	
Montrae Braswell, MSU	12	4	46	1	46	0.33
Sapp, Benny, UNI	12	4	43	0	41	
Cochrane, Jack, USD	12	4	31	0	23	
Blankenship, J, SIU	10 11	3	22 96	0 1	22 95	
Jackson, Jarrell, ILS Lemondre Joe, MSU	11	3	45	1	38	
Henderson, JJ, INS	11	3	26	0	26	
TACKLES	G	Solo		st	Total	
Joiner, Darius, WIU	11	79		63	142	
Lawson, Michael, WIU	11 12	62 50		35 55	97 105	8.8 8.8
Tylar Wiltz, MSU Adam, Bock, SDSU	15	66		55 59	125	8.3
Cuvelier, Spence, UNI	9	20		54	74	8.2
Cochrane, Jack, USD	12	55		43	98	8.2
Reid, Shannon, ILS	11	48		37	85	7.7
Lambert, Alfonzo, UNI	11	40		38	78	
Notree, Bryce, SIU	13	55		37	92	7.1
Isbell, Clayton, ILS Mogensen, Brock, USD	9 12	37 42		25 40	62 82	6.9 6.8
Brown, Qua, SIU	13	56		32	88	6.8
Dixon, Grant, YSU	10	40		27	67	6.7
Vandenburgh, Zek, ILS	11	44		29	73	6.6
Jackson, Hankey, NDSU	15	43		55	98	6.5
Van Whye, Riley,UNI	12	33		45	78	6.5
Reed, Elijah, USD	12	44 30		35 21	77	6.4
White, Jordan, YSU Krzanowski, Devo, UND	8 11	35		34	51 69	6.4
McKinney, DaRaun, USD	8	35		15	50	
Wilhoit, Kenton, ILS	11	31		37	68	6.2
Titus Wall, MSU	12	41		33	74	6.2
SACKS	G	Solo	٨	st	Total	Avg/G
Brayden Thomas, NDSU	13	8		2	9	
Moala, Inoke, INS	11	7		2	8	0.73
Kevin Ellis, MSU	12	7		2	8	
Eli Mostaert, NDSU	15	6	\/	3	7.5	0.5
Houghtelling, Ca, UNI	12 12	7	Ψ.	1	7.5	0.62
Gaes, Nick,USD Matthew, Jacob, USD	12	$\begin{bmatrix} 7 \\ 7 \end{bmatrix}$	NE	0	R 17	0.58 0.58
Brinkman, Jared, UNI	12	6		2	7	0.58
Glajchen, Kevin, SIU	12	6		0	6	0.5
Turner, Jaxson, UND	11	5		0	6	0.55
TACKLES FOR LOSS		Colo		st	Total	AvalC
TACKLES FOR LOSS LBrinkman, Jared, UNI	G 12	Solo 10	-	10	Total 15	
Butcher, Tim,UNI	12	9		11	14.5	1.21
Brayden Thomas, NDSU	13	13		3	14.5	
Tylar, Wiltz, MSU	12	13		3	14.5	
Kevin Ellis, MSU	12	11		4	13	
Moala, Inoke, INS	11	11		4	13	
Winkelman, Reece, SDSU Houghtelling, Ca, UNI	14 12	11 10		4 4	13 12	
Sanders, Caleb, SDSU	15	9		6	12	
Matthew, Jacob, USD	12	9		3	10.5	
		_	A .		_	
		1				



In his first season at Missouri State, Tyrone Scott led The Valley in reception yards per game (92.5) on school-records 66 pass receptions for 1,110 yards and 8 touchdowns.

FUMBLES RECOVERED Lawson, Michael, WIU Belizaire, Gia, SIU Houghtelling, Ca, UNI Cuvelier, Spence, UNI Smith, Dakota, USD Jackson, James, YSU Blankenship, H, WIU Martin, Dallas, WIU Nick Hessefort, MSU Tylar Wiltz, MSU FUMBLES FORCED Lawson, Michael, WIU Reed, Elijah, USD Tylar Wiltz, MSU Kevin Ellis, MSU Kevin Ellis, MSU Steven Ward, MSU		G 11 11 12 9 9 10 10 11 12 12 12 12 12 12		Num 4 3 3 2 2 2 2 Num 6 4 4 3 2		Avg/G 0.36 0.27 0.25 0.22 0.22 0.2 0.18 0.17 0.17 Avg/G 0.55 0.33 0.33 0.25 0.20
Lambert, Alfonzo, UNI Rice, Devin,UNI Brown, Iverson, ILS Moala, Inoke, INS Powe, Jalen, WIU		11 11 11 11		2 2 2 2 2		0.18 0.18 0.18 0.18 0.18
PASSES DEFENDED Montrae Braswell, MSU Jackson, Jarrell, ILS Martin, Keyon, YSU Henderson, JJ, INS McKinney, DaRaun, USD Jackson, Tre, USD White, Jordan, YSU Kyriq McDonald, MSU Cochrane, Jack, USD Lawson, Michael, WIU	G 12 11 10 11 8 8 8 12 11	Brup 13 10 10 9 8 6 4 8 6 5	Int 4 3 1 3 0 1 3 2 4		17 13 11 12 8 7 7 10 10 9	Avg/G 1.42 1.18 1.1 1.09 1 0.88 0.88 0.83 0.83
PUNT RETURN AVG.	G	Ret	Yds	TD	Long	Avg
Jayden Price, NDSU Bell, Carter, USD Hampton, Quan, UNI Williams, Jr., J, SIU	15 12 8 13	25 14 15 13	333 130 99 82	1 1 0 0	45 47 33 35	13.3 9.3 6.3 6.3
KICK RETURN AVG. Montrae Braswell, MSU Eliodor, Wesley, USD St. Surin, Sam, YSU Haupert, Michael, INS Holm, Evan, UND	G 12 12 8 8 11	20 18 13 14 20	Yds 589 516 333 309 410	TD 1 1 0 0 0	96 99 75 33 31	Avg 29.5 28.7 25.6 22.1 20.5
PUNTING Grant Burkett, MSU Bohlken, JT,ILS Schutt, Brady, USD Colquhoun, Jack, SIU DeSalvo, Nick, YSU Lynch, Paddy, YSU Hunter Dustman, SDSU Fellner, Adam, WIU Peterson, Cade, UND K. Steindorf, NDSU	G 12 11 12 13 10 10 13 11 11 15	Pun 57 67 58 52 22 30 34 64 43	1 7 3 2 2 2 2 0 1 1 1 1 3	Yds 2358 2998 2562 2270 932 1248 1410 2585 1736 2012	62 64 67 68 57 55 59 70 57 53	Avg 46.2 44.7 44.2 43.7 42.4 41.6 41.5 40.4 40.4
FIELD GOALS Jose, Pizano, MSU Cook, Matthew, UNI Gualdoni, Nico, SIU Cole, Frahm, SDSU Lorber, Mason, USD Jake Reinholz, NDSU McFadden, Colt, YSU Selzer, Alan, INS Laramie, Mason, WIU Bresnahan, Aidan, ILS	G 12 13 15 12 15 10 8 11	FG 2' 19 18 19 10 16 8 8	1 9 3 9 3 3 6 3 3 3 3	FGA 24 22 23 28 16 21 9 12 10 9	Pct 87.5 86.4 78.3 67.9 81.2 76.2 88.9 50 80 55.6	FG/G 1.75 1.58 1.38 1.27 1.08 1.07 0.8 0.75 0.73 0.45
FIELD GOAL PCT. Jose Pizano, MSU	G 12	F0 2*		FGA 24	Long 51	Pct 87.5
PAT KICKING PCT. Cole, Frahm, SDSU Jake Reinholz, NDSU Cook, Matthew, UNI Laramie, Mason, WIU Jose Pizano, MSU Gualdoni, Nico, SIU Lorber, Mason, USD McFadden, Colt, YSU Bresnahan, Aidan, ILS	G 15 15 12 11 12 13 12 10 11	М	65 58 33 32 46 44 39 29 23		Att 65 58 33 32 47 45 40 30 24	Pct 100 100 100 100 97.9 97.8 97.5 96.7 95.8
SCORING BY KICKERS Jose Pizano, MSU Cole, Frahm, SDSU Gualdoni, Nico, SIU Cook, Matthew, UNI Jake Reinholz, NDSU Lorber, Mason, USD McFadden, Colt, YSU Laramie, Mason, WIU Selzer, Alan, INS Bresnahan, Aldan, ILS	G 12 15 13 12 15 12 10 11 8	PAT 46-4 65-6 44-4 33-3 58-5 39-4 29-3 32-3 16-1 23-2	7 25 55 63 33 63 00 00 22 66	FGs 21-24 19-28 18-23 19-22 16-21 13-16 8-9 8-10 6-12 5-9	Pts 109 116 98 90 106 78 53 56 34 38	PPG 9.1 7.7 7.5 7.5 7.1 6.5 5.3 5.1 4.2 3.5



	2021 All-Missouri Valley Football Conference	
QB	First Team Jason Shelley, Missouri State	l.
RB	Jaleel McLaughlin, Youngstown State	
ND	Pierre Strong Jr., South Dakota State	
FB	Hunter Luepke, North Dakota State	
TE	Tucker Kraft, South Dakota State	
WR	Dennis Houston, Western Illinois.	
VVIX	Tyrone Scott, Missouri State	
	Christian Watson, North Dakota State	
OL	Zeveyon Furcron, Southern Illinois	
OL	Cody Mauch, North Dakota State	
	Trevor Penning, UNI	
	Cordell Volson, North Dakota State	
	Matt Waletzko, North Dakota	
DL		
DL	Jared Brinkman, UNI	
	Kevin Ellis, Missouri State	
	Inoke Moala, Indiana State	
LB	Brayden Thomas, North Dakota State	
LD	Logan Backhaus, South Dakota State	
	Adam Bock, South Dakota State	
	Jack Cochrane, South Dakota	
DB	Spencer Cuvelier, UNI Montrae Braswell, Missouri State	
υБ	Qua Brown, Southern Illinois	
	Darius Joiner, Western Illinois Benny Sapp III, UNI	
	Michael Tutsie, North Dakota State	
Р	Grant Burkett, Missouri State	
PK	Matthew Cook, UNI	
RS	Montrae Braswell, Missouri State	
DS	Dalton Godfrey, South Dakota	
AP	Christian Watson, North Dakota State	
AF		. 01.
QB	Second Team Connor Sampson, Western Illinois	Qr.
RB	•	
ND	Otis Weah, North Dakota	
FB	Tim McCloyn, Illinois State	
TE	Josh Babicz, North Dakota State	
WR	Jaxon Janke, South Dakota State	
VVIX	Landon Lenoir, Southern Illinois	
	Isaiah Weston, UNI	
OL	Landon Bebee, Missouri State	
OL	Wes Genant, South Dakota State	
	Alex Jensen, South Dakota	
	Aron Johnson, South Dakota State	
	Mason McCormick, South Dakota State	
DL	Eric Johnson, Missouri State	
DL	Anthony Knighton, Southern Illinois	
	Caleb Sanders, South Dakota State	
	Reece Winkelman, South Dakota State	
LB	Jasir Cox, North Dakota State	
LD	Jackson Hankey, North Dakota State	
	Bryce Notree, Southern Illinois	
	Tylar Wiltz, Missouri State	
DB	Don Gardner, South Dakota State	
טט	Evan Holm, North Dakota State	
	Clayton Isbell, Illinois State	
	Michael Lawson, Western Illinois	
	Elijah Reed, South Dakota	
Р	Brady Schutt, South Dakota	
PK	Jose Pizano, Missouri State	
RS	Jayden Price, North Dakota State	
DS	Bradey Sorenson, South Dakota State	
	Brade, Coronour, Court Bunda Olalo	. 01.

Honorable Mention

Isaiah Weston, UNI......RJr.

Illinois State – LB Zeke Vandenburgh, OL Trey Georgie, P.J.T. Bohlken, RB Cole Mueller Indiana State – DB JJ Henderson, DS Wyatt Harwood, WR Dante Hendrix Missouri State -- DB Kyriq McDonald, DB Titus Wall, WR Xavier Lane

North Dakota - DB Jordan Canady, LB Devon Krzanowski, LB Jaxson Turner

North Dakota State - DL Eli Mostaert, DL Lane Tucker, TE Noah Gindorff

UNI -- DB Omar Brown, RB Bradrick Shaw, WR Deion McShane

ΑP

South Dakota – AP Carter Bell, DL Jacob Matthew, RB Travis Theis, RS Wesley Eliodor, TE Brett Samson South Dakota State – PK Cole Frahm, QB Chris Oladokun, TE Zach Heins

Southern Illinois -- DB PJ Jules, QB Nic Baker, WR Avante Cox;

Western Illinois - DL Hunter Mason, LB Greg Benton Jr., WR Tony Tate Youngstown State – LB Grant Dixon, OL Jaison Williams, PK Colt McFadden

All-Academic Team

First Team

LB Logan Backhaus, SDSU

QB Nic Baker, SIU

LB Adam Bock, SDSU

LB Jack Cochrane USD

LB Grant Dixon, YSU

OG ZeVeyon Furcron, SIU

OL Wes Genant, SDSU DS Dalton Godfrey, USD

Jackson Hankey, NDSU

WR Dante Hendrix, INS

WR Austin Nagel, ILS

Brady Schutt, USD WR Tony Tate, WIU

LB Zeke Vandenburgh, ILS

OL Matt Waletzko, UND

DE Reece Winkelman, SDSU

Second Team

WR Dennis Houston, WIU

OL Alex Jensen, USD

OL Aron Johnson, SDSU

FB Hunter Luepke, NDSU

Colt McFadden, YSU K

DT Eli Mostaert, NDSU

Cade Peterson, UND

Jake Reinholz, NDSU K

QB Tommy Schuster, UND DT Lane Tucker, NDSU

TB Christian Turner, YSU

WR Caleb Vander Esch, USD

Honorable Mention

WR Jordan Murray (MSU); OL Ben Christian (UND), DL Chandon Pierre (UND), RB Luke Skokna (UND), LB Caden White (UND), TE Adam Zavalney (UND); DT Costner Ching (NDSU), TE Noah Gindorff (NDSU), LB Cole Wisniewski (NDSU); DT Tim Butcher (UNI), RB Tyler Hoosman (UNI), LB Spencer Cuvelier (UNI), LB Alfonzo Lambert (UNI), OL Erik Sorensen (UNI), LB Riley Van Wyhe (UNI), PK Matthew Cook (UNI); WR Carter Bell (USD), PK Mason Lorber (USD); PK Cole Frahm (SDSU), WR Jaxon Janke (SDSU); DE Hunter Mason (WIU); DT Vinny Gentile

All-Newcomer Team

Offense

QB Demeatric Crenshaw, YSU

QB Theo Day, UNI

TE Bryson Deming, ILS

WR Xavier Lane, MSU RB Cole Mueller, ILS

QB Chris Oladokun, SDSU

QB Quincy Patterson, NDSU

WR Tyrone Scott, MSU

QB Jason Shelley, MSU

RB Isaiah Smith, UND

RB Nate Thomas, USD

RB Tamerik Williams, NDSU

Defense

LB Geoffrey Brown, INS

DL Braydon Deming, ILS DT Nick Gaes, USD

DB Josiah Ganues, USD

DB JJ Henderson, INS

DB Darius Joiner, WIU

DL Allen Love, MSU

DL Ben McNaboe, UND

CB David Miller, SIU

DE Loshiaka Roques, NDSU

CB Marques Sigle, NDSU DL Siale Suliafu, MSU

Players of the Week

Sept. 5: Jaleel McLaughlin, YSU (Off.); Nic Baker, SIU (Off.); Michael Thomas, INST (Def.); Colt McFadden, YSU (ST); Jason Shelley, MSU (NC); Chris Oladokun, South Dakota St. (NC); Matt Waletzko, UND (OL).

Sept. 12: Xavier Lane, MSU (Off.); Spencer Cuvelier, UNI (Def.); Montrae Braswell, MSU (ST); Xavier Lane, MSU (NC); Cordell Volson, NDSU (OL).

Sept. 19: Connor Sampson, WIU (Off.); Braydon Deming, ILS (Def.); Hunter Lunsford, INS (ST); Phazione McClurge, INS (NC); Alex Jensen, USD (OL).

Sept. 26: Pierre Strong Jr., SDSU (Off.); Darius Joiner, WIU (Def.); Izaiah Hartrup, SIU (ST); Jason Shelley, MSU (NC); Garret Greenfield, SDSU (OL).

Oct. 3: Tobias Little, MSU (Off.); Spencer Cuvelier, UNI (Def.); Jake Reinholz, NDSU (ST); Nate Thomas, USD (NC); Landon Bebee, MSU (OL).

Oct. 10: Nic Baker, SIU (Off.); Inoke Moala, INS (Def.); Jack Colquhoun, SIU (ST); Demeatric Crenshaw, YSU (NC); ZeVeyon Furcron, SIU (OL).

Oct. 17: Isaiah Smith, UND (Off.); Jack Cochrane, USD (Def.); Steven Ward, MSU (ST); Quincy Patterson, NDSU (NC); Cordell Volson, NDSU (OL).

Oct. 24: Cole Mueller, ILS (Off.); JJ Henderson, INS (Def.); Matthew Cook, UNI (ST); Cole Mueller, ILS (NC); Trevor Penning, UNI (OL).

Nov. 1: Jason Shelley, MSU (Off.); Ferrin Manuleleua, MSU (Def.); Nate Murphy, UNI (ST); Jason Shelley, MSU (NC); Cordell Volson, NDSU (OL)

Nov. 8: Pierre Strong Jr., SDSU (Off.); Zeke Vandenburgh, ILS (Def.); JT Bohlken, ILS (ST); Nate Thomas, USD (NC); Aron Johnson, SDSU (OL).

Nov. 15: Jason Shelley, MSU (Off.); David Miller, SIU (Def.); Cade Peterson, UND (ST); Jeremiah Webb, USD (ST); NDSU Offensive Line (OL).

Nov. 22: Jaleel McLaughlin, YSU (Off.); Riley Van Wyhe, UNI (Def.); Jose Pizano, MSU (ST); Kevon Latulas, MSU (NC); Jordan Velez, YSU (OL).

Off. - Offensive Player of the Week Def. - Defensive Player of the Week ST - Special Teams Player of the Week NC - Newcomer of the Week OL - Offensive Lineman of the Week

MVFC Individual Honors

Offensive Player of the Year: QB Jason Shelley, MSU

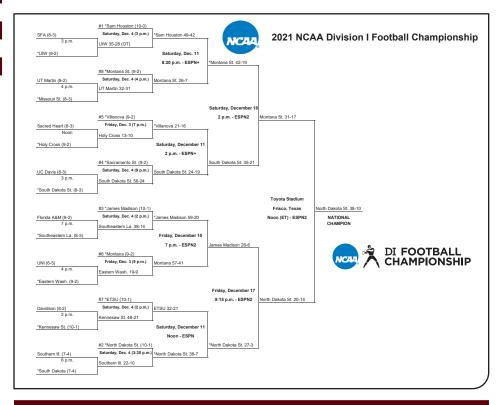
Defensive Player of the Year: DL, Jared Brinkman, UNI

Coach of the Year: Matt Entz, NDSU

Newcomer of the Year: QB Jason Shelley, MSU

Freshman of the Year: QB Demeatric Crenshaw, YSU





	NCAA Division I FCS (Championship Ga	me Results	
Year	Result	Winning Coach	Game Site	Attendance
1978	Florida A&M 35, Massachusetts 28	Rudy Hubbard	Wichita Falls, Texas	13,604
1979	Eastern Kentucky 30, Lehigh 7	Roy Kidd	Orlando, Fla.	5,500
1980	Boise State 31, Eastern Kentucky 29	Jim Criner	Sacramento, Calif.	8,157
1981	Idaho State 34, Eastern Kentucky 23	Dave Kragthorpe	Wichita Falls, Texas	11,003
1982	Eastern Kentucky 17, Delaware 14	Roy Kidd	Wichita Falls, Texas	11,257
1983	Southern Illinois 43, Western Carolina 7	Rey Dempsey	Charleston, S.C.	15,950
1984	Montana State 19, Louisiana Tech 6	Dave Arnold	Charleston, S.C.	9,125
1985	Georgia Southern 44, Furman 42	Erk Russell	Tacoma, Wash.	5,306
1986	Georgia Southern 48, Arkansas State 21	Erk Russell	Tacoma, Wash.	4,419
1987	Northeast Louisiana 43, Marshall 42	Pat Collins	Pocatello, Idaho	11,513
1988	Furman 17, Georgia Southern 12	Jimmy Satterfield	Pocatello, Idaho	11,500
1989	Georgia Southern 37, Stephen F. Austin 34	Erk Russell	Statesboro, Ga.	25,725
1990	Georgia Southern 36, Nevada 13	Tim Stowers	Statesboro, Ga.	23,204
1991	Youngstown State 25, Marshall 17	Jim Tressel	Statesboro, Ga.	12,667
1992	Marshall 31, Youngstown State 28	Jim Donnan	Huntington, W.Va.	31,304
1993	Youngstown State 17, Marshall 5	Jim Tressel	Huntington, W.Va.	29,218
1994	Youngstown State 28, Boise State 14	Jim Tressel	Huntington, W.Va.	27,674
1995	Montana 22, Marshall 20	Don Read	Huntington, W.Va.	32,106
1996	Marshall 49, Montana 29	Bob Pruett	Huntington, W.Va.	30,052
1997	Youngstown State 10, McNeese State 9	Jim Tressel	Chattanooga, Tenn.	14,771
1998	Massachusetts 55, Georgia Southern 43	Mark Whipple	Chattanooga, Tenn.	17,501
1999	Georgia Southern 59, Youngstown St. 24	Paul Johnson	Chattanooga, Tenn.	20,052
2000	Georgia Southern 27, Montana 25	Paul Johnson	Chattanooga, Tenn.	17,156
2001	Montana 13, Furman 6	Joe Glenn	Chattanooga, Tenn.	12,698
2002	Western Kentucky 34, McNeese State 14	Jack Harbaugh	Chattanooga, Tenn.	12,360
2003	Delaware 40, Colgate 0	K. C. Keeler	Chattanooga, Tenn.	14,281
2004	James Madison 31, Montana 21	Mickey Matthews	Chattanooga, Tenn.	16,771
2005	Appalachian State 21, UNI 16	Jerry Moore	Chattanooga, Tenn.	20,236
2006	Appalachian State 28, Massachusetts 17	Jerry Moore	Chattanooga, Tenn.	22,808
2007	Appalachian State 49, Delaware 21	Jerry Moore	Chattanooga, Tenn.	23,010
2008	Richmond 24, Montana 7	Mike London	Chattanooga, Tenn.	17,823
2009	Villanova 23, Montana 21	Andy Talley	Chattanooga, Tenn.	14,328
2010	Eastern Washington 20, Delaware 19	Beau Baldwin	Frisco, Texas	13,027
2011	North Dakota State 17, Sam Houston St. 6	Craig Bohl	Frisco, Texas	20,586
2012	North Dakota State 39, Sam Houston St. 13	Craig Bohl	Frisco, Texas	21,411
2013	North Dakota State 35, Towson 7	Craig Bohl	Frisco, Texas	19,802
2014	North Dakota State 29, Illinois State 27	Chris Klieman	Frisco, Texas	20,918
2015	North Dakota State 37, Jacksonville State 10	Chris Klieman	Frisco, Texas	21,836
2016	James Madison 28, Youngstown State 14	Mike Houston	Frisco, Texas	14,423
2017	North Dakota State 17, James Madison 13	Chris Klieman	Frisco, Texas	19,090
2018	North Dakota State 38, Eastern Wash. 24	Chris Klieman	Frisco, Texas	17,802
2019	North Dakota State 28, James Madison 20	Matt Entz	Frisco, Texas	17,866
20-21	Sam Houston 23, South Dakota State 21	K.C. Keeler	Frisco, Texas	7,840
2021	North Dakota State 38, Montanta State 10	Matt Entz	Frisco, Texas	18,942

2021 Missouri Valley Football Conference Standings

FINAL (Conf.	PF	PA	ALL	PF	PA
North Dakota St.*	7-1	261	120	14-1	511	167
Missouri State*	6-2	266	201	8-4	411	314
Southern Illinois*	5-3	248	233	8-5	402	336
South Dakota*	5-3	218	188	7-5	324	248
South Dakota St.*	5-3	261	164	11-4	542	296
Northern Iowa*	4-4	202	162	6-6	299	216
Indiana State	3-5	120	264	5-6	175	330
North Dakota	3-5	172	161	5-6	269	223
Western Illinois	2-6	184	292	2-9	268	427
Illinois State	2-6	122	187	4-7	202	246
Youngstown State	2-6	189	271	3-7	247	354

*NCAA FCS playoff qualifier

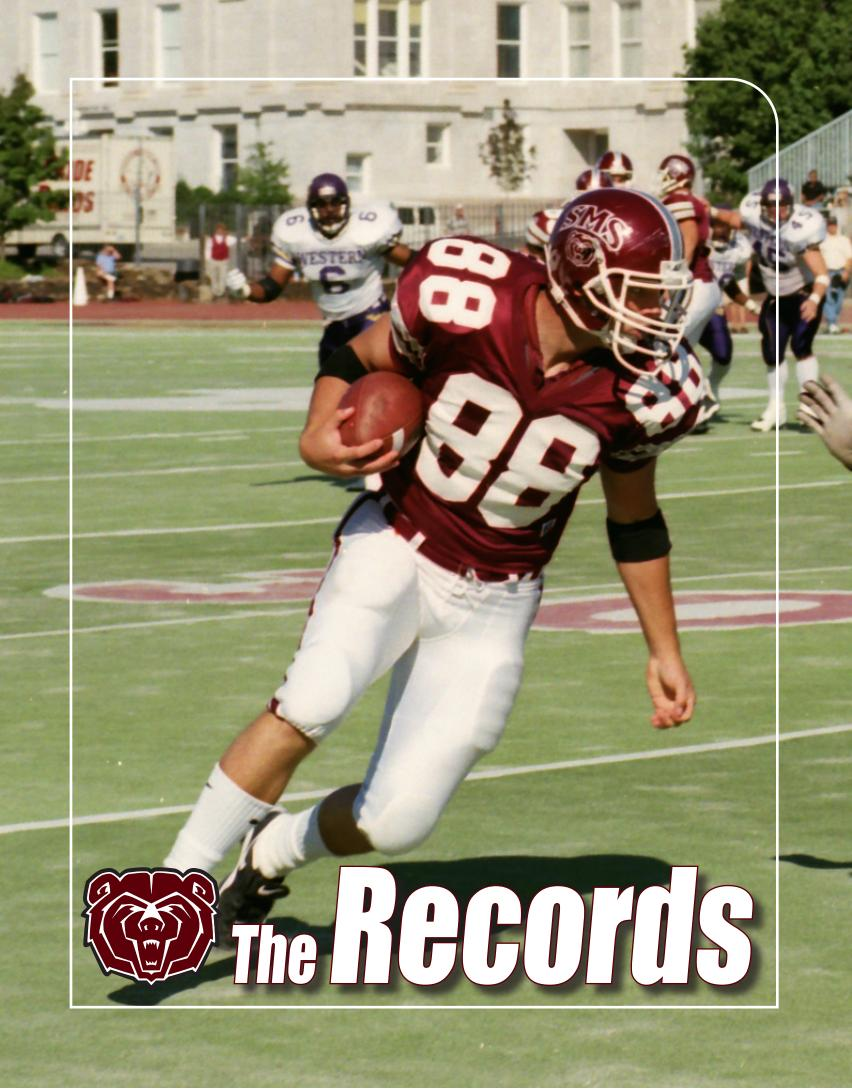


NCAA Division I FCS Playoff Results by MVFC School

Team	Yrs.	W	L	Pct.
UNI	22	26	22	.542
(85-87-90-91-92-93-94-9 17-18-19-21)	5-96-2001-03	-05-07-0	8-10-11-	14-15-
North Dakota State (2010-11-12-13-14-15-16	12 i-17-18-19-20	41 /21-21)	3	.932
Youngstown State (1987-89-90-91-92-93-94	12 I-97-98-00-06	29 -16)	8	.784
South Dakota State (2009-12-13-14-15-16-17	11 '-18-19-20/21	14 -21)	11	.560
Western Illinois (1988-91-96-97-98-2000-	11 -02-03-10-15-	7	11	.389
Southern Illinois (1983-2003-04-05-06-07-	10 -08-09-20/21-	10 21)	9	.526
*Western Kentucky (1987-88-97-2000-01-02-	8-03-04)	8	7	.533
*Eastern Illinois (1982-83-86-89-95)	5	3	5	.375
Missouri State (1989-90-20/21-22)	4	1	4	.200
Indiana State (1983-84-2014)	3	2	3	.400
South Dakota (2017-21)	2	1	2	.333
North Dakota (20/21)	1	1	1	.500

*Eastern Illinois left the Valley after 1995; Western Kentucky joined in 2001 and left after 2006. Only appearances at MVFC school listed.







1909 Coach Walter Langston 10/6 Springfield HS	1917 Coach Arthur Briggs 10/19 NW Missouri State*	1925 Coach Arthur Briggs 9/26 Ozark Wesleyan W 48 0 10/3 at Saint Louis T 0 0 10/16 McKendree W 19 0	1932 Coach Arthur Briggs 9/23 Lyon
11/6 Aurora H\$	11/16 SE Missouri State	10/24 at Central Missouri* L 0 7 10/31 SE Missouri State* W 40 0 11/6 Truman State*	10/28 Missouri S&T*
Coach Corliss Buchanan 10/11 Drury	11/22 at Arkansas	1926 Coach Arthur Briggs 9/20 Southwest Baptist	Coach Arthur Briggs 9/29 Lyon
Total (1-4)	10/11 Pittsburg State L 0 14 10/17 Kemper Academy W 13 7 10/25 at Camp Pike L 5 47 11/8 Missouri Valley* W 49 0 11/14 at Missouri S&T L 0 32 11/22 Missouri Wesleyan* L 7 14	10/15 McKendree W 10 0 10/22 NW Missouri State* L 0 3 10/29 Central Missouri* L 0 7 11/12 At Truman State* L 7 44 11/25 Missouri S&T L 0 21 Total (3-5, 1-3 MIAA) 69 87	11/3 SE Missouri State L 13 22 11/10 at Central Missouri L 6 21 Total (2-5, 0-4 MIAA) 90 134
11/4 Verona Town	11/27 SE Missouri State	1927 Coach Arthur Briggs 9/24 Southwest Baptist	A.J. McDonald
Arthur	10/15 Missouri S&T L 0 33 10/22 at Missouri Wesleyan L 15 33 10/29 Missouri Valley W 26 14 11/5 at William Jewell L 0 14 11/12 at SE Missouri State W 35 0 11/19 Culver-Stockton cancelled	10/28 at NW Missouri State* W 15 6 11/4 Truman State*	∇
ur Briggs ▽	11/25 Drury	Coach Arthur Briggs 9/21 McKendree W 28 0 9/29 Shurtleff W 26 0 10/6 at Saint Louis W 7 0 10/12 Lyon W 12 0 10/19 at SE Missouri State* W 40 0	1934 Coach A.J. McDonald 9/27 Lyon T 0 0
1912	10/7 Missouri Wesleyan L 0 10 10/14 at Missouri S&T L 6 66 10/20 SE Missouri State W 7 0 10/28 Tarkio L 0 2 11/4 William Jewell L 0 10 11/11 at Missouri Valley W 14 7 11/24 Drury W 16 13	10/26 NW Missouri State* W 14 0 11/2 at Truman State* T 0 0 11/9 Central Missouri* W 6 0 11/16 at Central Methodist L 0 13 Total (7-1-1, 3-0-1 MIAA) 133 13	10/5 at Northeastern St. (Okla.) L 6 33 10/12 NW Missouri State* L 12 13 10/19 at Truman State* L 0 52 11/2 at SE Missouri State* L 7 29 11/9 Central Missouri S&T W 6 0 11/16 Missouri S&T L 0 49
Coach Arthur Briggs	Total (3-5)	Coach Arthur Briggs 9/27 McKendree	Total (1-5-1, 1-3 MIAA) 31 176 1935 Coach A.J. McDonald 9/27 Northeastern Okla. A&M L 13 14 10/4 Northeastern State (OK) L 6 18 10/11 at NW Missouri State* L 0 7
1914 Coach Arthur Briggs 9/25 Marshfield HS	10/27 Tarkio W 50 0 11/3 at Missouri Wesleyan W 7 6 11/11 Central Wesleyan W 84 6 11/17 Culver-Stockton W 19 0 11/30 at Drury. W 28 0 Total (7-0) 288 18	11/1 Truman State*	10/19 at Missouri S&T*
10/23 Pittsburg State	1923 Coach Arthur Briggs 9/29 Memphis	1930 Coach Arthur Briggs 9/19 Shurtleff	1936 Coach A.J. McDonald 9/25 at NE'ern Okla. A&M T 6 6 10/2 Northwestern Okla. State L 0 14 10/9 Central Missouri* L 0 13
Coach Arthur Briggs 10/8 Marionville College	10/26 Cumberland	10/17 Kansas Wesleyan L 7 14 10/31 at Truman State* L 7 13 11/7 at Pittsburg State* L 6 25 11/14 NW Missouri State* L 7 26 11/21 at SE Missouri State* W 20 6 Total (4-5, 2-2 MIAA) 130 103	10/23 NW Missouri State* L 0 13 10/30 at SE Missouri State* L 0 20 11/6 at Central Methodist W 34 0 11/13 Missouri S&T* T 13 13 Total (1-5-2, 0-4-1 MIAA) 55 93
11/25 at Drury	1924 Coach Arthur Briggs 9/27 at Saint Louis L 0 8 10/4 at Arkansas L 0 47	1931 Coach Arthur Briggs 10/2 Benedictine	1937 Coach A.J. McDonald 9/24 Central Arkansas L 0 26 10/1 Central Methodist T 7 7 10/8 SE Missouri State* L 0 33
10/6 at Westimister (wb.) U 77 0 11/3 Pittsburg State L 2 23 11/17 at NW Missouri St.* W 46 0 11/24 Truman State* T 6 6 11/30 at Drury* T 7 7 Total (2-2-2) 144 57	10/17 NW Missouri State* L 0 3 10/25 Central Missouri State* L 0 7 10/31 at SE Missouri State* L 6 9 11/7 Little Rock College L 13 14 11/15 Truman State* T 0 0 11/27 Missouri S&T W 13 10 Total (1-6-1, 0-3-1 MIAA) 32 98	10/30 Truman State*	10/15 at NW Missouri State* L 0 47 10/22 at Central Missouri* L 0 19 10/30 Missouri JV L 19 38 11/5 Truman State* L 6 20 11/13 at Missouri S&T* L 0 35 11/24 at Northwestern Okla L 18 20 Total (0-8-1, 0-5 MIAA) 50 245



1938		
Coach	Howard	Blair

9/30	at Central Methodist W	7	0
10/7	Northeastern St. (Okla.)	0	0
10/14	at Truman State* L	0	20
	NW Missouri State* L	0	7
10/29	Central Missouri* T	13	13
11/11	Missouri S&T*W	19	7
11/18	at SE Missouri State* W	12	7
11/26	Southwestern (Kan.) W	20	0
	Total (4-2-2, 2-2-1 MIAA)	71	54

12	(
19	14
0	21
27	(
20	6
ancell	led
13	13
6	(
25	21
7	(
129	75
	19 0 27 20 ancel 13 6 25 7

10 10			
Coacl	n Howard Blair		
9/27	Northeastern St. (Okla.) W	38	C
10/4	at Pittsburg State	34	C
10/11	at Truman State* W	28	C
10/18	NW Missouri State* W	13	C
10/25	Southwestern (Kan.) W	20	C
11/2	Missouri S&T*W	27	7
11/8	Central Missouri*W	13	C
11/15	at SE Missouri State* W	21	7
11/21	Arkansas-Pine Bluff W	34	C
11/30	HastingsW	51	6
	Total (10-0 5-0 MIAA)	279	20

Coach Howard Blair

9/19	Southeastern Okla, St W	46	C
9/26	Culver-Stockton	33	C
10/3	Pittsburg StateW	19	C
10/10	at NW Missouri State* W	13	7
10/18	Truman State* W	19	14
10/25	Northeastern Okla. St L	14	20
11/1	at Missouri S&T* L	0	3
11/8	at Central Missouri* L	0	7
11/14	SE Missouri State* W	32	21
11/21	Baker W	40	C
11/26	Southwestern (Kan.) W	6	C
	Total (8-3, 3-2 MIAA)	222	72
	9/26 10/3 10/10 10/18 10/25 11/1 11/8 11/14 11/21	9/26 Culver-Stockton W 10/3 Pittsburg State W 10/10 at NW Missouri State* W 10/18 Truman State* W 10/25 Northeastern Okla St L 11/1 at Missouri S&T* L 11/14 SE Missouri State* W 11/21 Baker W 11/26 Southwestern (Kan.) W	9/26 Culver-Stockton W 33 10/3 Pittsburg State W 19 10/10 at NW Missouri State W 19 10/18 Truman State W 19 10/25 Northeastern Okla St. L 14 11/1 at Missouri S&T* L 0 11/14 SE Missouri State* W 32 11/21 Baker W 40 11/26 Southwestern (Kan.) W 6

1943-44 - No Teams

194Z			
Coacl	n Howard Blair		
9/18	at Rockhurst L	12	14
9/25	at Murray State L	6	24
10/2	at Pittsburg State L	13	19
10/9	Memphis L	0	6
10/23	NW Missouri State* W	14	13
10/31	Southwestern (Kan.) T	7	7
11/7	Missouri S&T* L	0	13
11/14	Central Missouri* W	21	0
11/20	at SE Missouri State* L	6	19
11/26	Central Oklahoma L	7	14
	Total (2-7-1, 2-2 MIAA)	86	129

Coach Howard Blair						
9/21		0	6			
9/29	Rockhurst W	6	0			
10/5	at Pittsburg State T	0	0			
	at Missouri S&TW	20	12			
	at RockhurstW	25	0			
10/26	Missouri S&T W	18	7			
11/3	Northeastern Okla. A&M W	33	25			
11/10	Pittsburg State T	12	12			
11/22	Missouri JV L	6	7			
	Total (5-2-2)	120	69			

Coach	n Howard Blair			
9/20	Rockhurst	L	6	12
10/4	Pittsburg State	L	0	14
10/11	at NW Missouri State*	L	0	7
10/19	Truman State*	L	19	26
10/25	Northeastern Okla. St W		25	21
11/2	at Missouri S&T*	L	0	12
11/8	at Central Missouri* W		12	7
11/16	SE Missouri State*	L	0	27
	Total (2-6, 1-4 MIAA)		62	126

Coacl	n Tommy O'Boyle		
9/19	at RockhurstW	20	C
9/26	BenedictineW	21	6
10/3	at Pittsburg StateW	21	C
10/10	at Truman State*W	14	6
10/18	NW Missouri State* T	7	7
10/24	Northeastern Okla. StW	13	6
10/31	Missouri S&T*W	14	7
11/8	Central Missouri* W	13	C
11/14	at SE Missouri State* L	0	13
11/27	Southwestern (Kan.) L	6	20
	Total (7-2-1, 3-1-1 MIAA)	129	65

Coach	n Tommy O'Boyle			
9/17	RockhurstW		18	C
9/25	at BenedictineW		14	6
10/1	Pittsburg State W		13	C
10/8	at NW Missouri State*	L	13	14
10/15	Truman State* W		12	6
10/22	AustinW		25	6
10/30	at Missouri S&T*W		18	C
11/5	at Central Missouri* W		25	C
11/13	SE Missouri State* W		54	C
11/20	Northeastern State W		21	C
Mo-Kar	Bowl, Kansas City, Mo.			
12/4	vs. Emporia State	L	20	34
	Total (9-2, 4-1 MIAA)		233	66

Fred Thomsen > 1949-52

1949			
Coacl	r Fred Thomsen		
9/17	Central Arkansas W	24	6
9/24	Northeastern State W	29	6
9/30	at Pittsburg State L	14	27
10/7	at Truman State* W	33	12
10/14	NW Missouri State* T	14	14
10/22	at Austin L	0	33
10/29	Missouri S&T*L	7	33
11/5	Central Missouri* W	28	18
11/11	at SE Missouri State* W	21	6
11/19	at Emporia State L	13	44
	Total (5-4-1, 3-1-1 MIAA)	183	199

Coach	n Fred Thomsen		
9/16	at Central ArkansasL	13	21
9/22	at Northeastern State W	13	7
9/30	Pittsburg StateW	20	7
10/6	Truman State* T	19	19
10/14	at NW Missouri State* W	41	14
10/20	at Delta StateL	7	47
10/28	at Missouri S&T* L	34	35
11/4	at Central Missouri* W	27	12
11/11	SE Missouri State* W	35	0
11/18	Emporia State T	14	14
11/23	Missouri Valley L	0	26
	Total (5-4-2, 3-1-1)	223	202

Coach	r Fred Thomsen		
9/15	Central Arkansas W	19	(
9/22	Northeastern State L	7	40
9/29	at Pittsburg StateL	0	28
10/4	NW Missouri State* W	19	6
10/11	at Truman State* T	19	19
10/20	at Delta StateW	27	26
10/27	Missouri S&T*W	13	7
11/3	Central Missouri* W	31	6
11/9	at SE Missouri State* W	7	6
11/17	Missouri Valley L	7	14
	Total (6-3-1, 4-0-1)	149	152

1952						
Coach Fred Thomsen						
9/19	at Benedictine		6	C		
9/27	Pittsburg State	L	0	14		
10/4	Truman State*	L	14	19		
10/9	at NW Missouri State*	L	27	31		
	Missouri JV			47		
10/25	at Missouri S&T*	L	20	25		
10/31	at Central Missouri*	L	6	7		
11/8	SE Missouri State* W		7	(
11/15	Nebraska Wesleyan W		32	14		
	Total (3-6, 1-4 MIAA)		119	157		

1953			
Coach Bill Dellastatious			
9/19 Benedictine	L	6	14
9/26 at Pittsburg State	L	0	6
10/2 at Truman State*	L	7	27
10/10 NW Missouri State* W		13	0
10/17 Eastern New Mexico	L	12	29
10/24 at SE Missouri State*	L	7	28
10/31 Missouri S&T*W		19	6
11/7 Central Missouri* W		19	7
11/14 Washburn	L	7	27
Total (3-6, 3-2 MIAA)		90	144

1954				
Coach	Bill Dellastatious			
9/17	Missouri ValleyW		21	7
9/24	Fort Hays State	L	0	6
10/2	at Missouri S&T*	L	12	18
10/9	at Central Missouri* W		13	7
10/15	Truman State*	L	0	20
10/23	at NW Missouri State*	L	6	20
10/30	SE Missouri State*	L	0	27
11/13	at Washburn	L	6	14
	Total (2-6, 1-4 MIAA)		58	119
1955				

Coaci	n Harold Stratton		
9/16	at Missouri ValleyL	0	14
9/24	at Fort Hays State L	7	19
10/1	Emporia StateW	27	26
10/8	Missouri S&T* L	7	13
10/15	Central Missouri* L	0	13
10/21	at SE Missouri State* L	0	14
10/29	at Truman State* L	7	21
11/5	NW Missouri State* W	20	14
11/11	Washburn T	21	21
	Total (2-6-1, 1-4 MIAA)	89	155
l			

1	1		
1	-	2	1
	1	2	
	1		1)

Aldo Sebben > 1956-60

Coach Aldo Sebben					
9/15	William Jewell	L	6	27	
9/22	at Pittsburg State	L	7	19	
9/29	at Emporia State	L	0	13	
10/6	Missouri Valley	L	6	7	
10/13	SE Missouri State* W		25	0	
10/20	at Missouri S&T*W		9	7	
10/27	at NW Missouri State* W		10	7	
11/3	Truman State*	L	19	26	
11/9	at Central Missouri*	L	0	14	
	Total (3-6, 3-2 MIAA)		82	120	

n Aldo Sebben			
at William Jewell	Γ	7	7
Pittsburg State	L	0	13
Emporia StateW		33	13
at Missouri ValleyW		37	13
NW Missouri State* W		3	0
at Truman State* W		32	26
Central Missouri*	L	6	35
at SE Missouri State*	L	0	20
Missouri S&T*	L	0	3
Total (4-4-1, 2-3 MIAA)		118	130
	at William Jewell	at William Jewell	at William Jewell 7 7 Pittsburg State. L 0 Emporia State. W 33 at Missouri Valley. W 37 NW Missouri State* W 32 Central Missouri* L 6 at SE Missouri State* L 0 Missouri S&T*. L 0

Coach	n Aldo Sebben			
9/13	Benedictine	L	21	25
9/20	at Pittsburg State W		7	6
9/27	at Emporia State		14	0
10/4	Missouri Valley	L	7	34
10/10	at Truman State*	L	7	39
10/18	NW Missouri State* W		13	0
10/25	at SE Missouri State*	L	6	19
11/1	at Central Missouri* W		19	14
11/8	Missouri S&T*	L	19	36
	Total (4-5, 2-3 MIAA)		113	173

Coach Aldo Sebben				
9/12	at BenedictineW		19	6
9/19	Pittsburg State	L	7	18
9/26	Emporia StateW		12	7
10/3	at Missouri Valley W		13	6
10/10	Truman State*	L	20	33
10/17	at NW Missouri State*	L	12	14
10/24	SE Missouri State*	L	7	17
10/31	Central Missouri* W		28	8
11/7	at Missouri S&T*	L	8	32
	Total (4-5, 1-4 MIAA)		126	141

106N

IJUU				
Coach	n Aldo Sebben			
9/17	at Pittsburg State	L	0	6
9/24	at Emporia State	L	0	6
10/1	Missouri Valley	L	0	29
10/8	Benedictine	L	0	22
10/15	at Central Missouri* W		19	6
10/22	Missouri S&T*W		20	7
10/29	at Truman State*	L	0	24
11/5	NW Missouri State*	L	13	16
11/12	at SE Missouri State*	L	0	21
	Total (2-7, 2-3 MIAA)		52	137






1961		
Coach Orville Pottenger		
9/16 Pittsburg StateL	0	21
9/23 Emporia StateW	19	12
9/30 at Missouri Valley T	7	7
10/7 at Benedictine	7	0
10/14 Central Missouri* L	14	22
10/21 at Missouri S&T* L	6	13
10/28 Truman State* L	7	12
11/4 at NW Missouri State* W	34	7
11/11 SE Missouri State* W	15	6
Total (4-4-1, 2-3 MIAA)	109	100

1962				
Coach	n Orville Pottenger			
9/15	at Pittsburg StateL	_	7	14
9/22	at Emporia StateW		14	7
9/29	Missouri ValleyW		35	20
10/6	Benedictine T		13	13
10/13	NW Missouri State* W		33	0
10/20	at SE Missouri State* L	_	0	21
10/27	at Central Missouri* W		27	0
11/3	Missouri S&T*W		28	3
11/10	at Truman State* L	_	20	60
	Total (5-3-1, 3-2 MIAA)		177	138

1963 Coach Orville Pottenger		
9/14 Pittsburg StateW	21	0
9/21 at Emporia StateW	14	0
9/28 DrakeW	13	6
10/12 at NW Missouri State* W	47	0
10/19 SE Missouri State* W	27	16
10/26 Central Missouri*W	59	0
11/2 at Missouri S&T*W	42	0
11/9 Truman State*W	15	6
11/16 Akron UniversityW	13	12
Mineral Water Bowl, Excelsior Springs, I	Mo.	
11/30 vs. Northern Illinois I	L 14	21
Total (9-1, 5-0 MIAA)	265	61

1964				
Coach	Orville Pottenger			
9/19	Emporia StateW		21	14
9/26	at Akron University	L	0	17
10/3	Henderson State W		21	3
	at Pittsburg State W		13	0
10/17	at SE Missouri State*	L	14	17
10/24	at Central Missouri* W		35	0
10/31	Missouri S&T*W		49	13
11/7	at Truman State*	L	0	14
11/14	NW Missouri State* W		42	0
11/21	Lamar Tech	L	7	14
	Total (6-4, 3-2 MIAA)		202	92
				1




1965			
Coach Jim Mentis			
9/18 at Emporia State		38	13
9/25 Okla. Panhandle State W		35	13
10/2 at Drake	L	8	24
10/9 Pittsburg State		13	0
10/16 SE Missouri State* W		27	13
10/23 Central Missouri* W		35	14
10/30 at Missouri S&T*W		14	0
11/6 Truman State*	L	0	28
11/13 at NW Missouri State* W		41	15
11/20 at Southern Illinois	L	6	19
Total (7-3, 4-1 MIAA)		217	139
1066			

1966 Coach Jim Mentis		40	_
9/17 Emporia StateW		48	7
9/24 at Lamar Tech	L	12	55
10/1 WashburnW		21	6
10/8 at Pittsburg State	L	6	7
10/15 Missouri S&T*W		39	10
10/22 at Truman State*W		27	6
10/29 NW Missouri State* W		20	7
11/5 at SE Missouri State* W		20	7
11/12 at Central Missouri* W		10	0
11/19 Southern Illinois	L	0	19
Mineral Water Bowl, Excelsior Springs,	Mo).	
11/26 vs. Adams State	L	8	14
Total (7-4, 5-0 MIAA)		211	138
1067			

1967				
Coac	n Jim Mentis			
9/16	at Emporia StateW		27	13
9/23	Texas A&M-Commerce	L	15	37
9/30	at WashburnW		30	7
10/7	Pittsburg State	L	0	7
10/14	at Missouri S&T*W		21	9
10/21	Truman State*	L	0	16
10/28	at NW Missouri State* W		7	6
11/4	SE Missouri State*	L	0	31
11/11	Central Missouri*	L	9	40
11/18	at Hillsdale College	L	6	14
	Total (4-6, 2-3 MIAA)		115	180
4000				

1968				
Coach	n Jim Mentis			
9/21	Central Oklahoma	L	7	34
9/28	at Texas A&M-Commerce	L	0	52
10/5	at Pittsburg State	L	20	27
10/12	Illinois-Chicago	L	14	21
10/19	at Truman State*	L	13	24
10/26	NW Missouri State* W		30	21
11/2	at SE Missouri State*	L	6	19
11/9	at Central Missouri*	L	7	35
11/16	Missouri S&T*W		14	9
11/22	vs. Southern III. (at St. Louis)	L	6	68
	Total (2-8, 2-3 MIAA)		117	310



ı	4600	Manager and American Street, and an artist of the contract of		SSCHOOL	
	1969				
	Coacl	n Don Cross			
	9/20	at Central Oklahoma	L	0	25
	9/27	at Lincoln	L	0	35
	10/4	Pittsburg State	L	14	34
	10/11	Hillsdale College	L	0	9
	10/18	Truman State*	L	0	23
	10/25	at NW Missouri State*	L	16	20
	11/1	SE Missouri State*	L	29	33
	11/8	Central Missouri*	L	13	52
	11/15	at Missouri S&T*	L	12	45
	11/22	Southern Illinois	L	7	41
		Total (0-10, 0-5 MIAA)		91	317
1					

1970		
Coach Don Cross		
9/19 Central Oklahoma L	0	28
9/26 at Pittsburg State L	13	56
10/2 at Illinois-Chicago W	26	13
10/10 at SE Missouri State* L	0	24
10/17 Central Missouri* L	14	28
10/24 at Missouri S&T* T	14	14
10/31 Henderson State L	12	14
11/7 Truman State* L	20	35
11/14 at NW Missouri State* W	31	8
11/21 Lincoln* L	18	19
Total (2-7-1, 1-4-1 MIAA)	148	239
1971		

1971 Coach Don Cross 9/18 at Central Oklahoma	0	33
	•	
9/25 Pittsburg State L	7	10
10/2 Illinois State L	18	21
10/9 SE Missouri State* L	6	35
10/16 at Central Missouri* L	13	16
10/23 Missouri S&T* T	20	20
10/30 at Eastern Illinois L	21	32
11/6 at Truman State* L	16	20
11/13 NW Missouri State* W	26	13
11/20 Lincoln* L	7	13
Total (1-8-1, 1-4-1 MIAA)	134	213
4070		

1972				
Coach	n Don Cross			
9/16	Central Oklahoma	L	18	39
9/23	at Pittsburg State W		37	20
9/30	at Illinois State	L	7	42
	at SE Missouri State*	L	7	10
10/14	Central Missouri*		31	25
	at Missouri S&T*		3	0
10/28	Eastern IllinoisW		41	37
11/4	Truman State*	L	7	20
11/11	at NW Missouri State*	L	7	14
11/18	Lincoln*	L	27	52
	Total (4-6, 2-4 MIAA)		185	259

9/15 9/22 9/29 10/6 10/13	Pittsburg StateIllinois State		0 13 3 6 13	21 14 20 13 17
10/27 11/3	at Evansvilleat Truman State*	L	14 14	42 20
, 0	NW Missouri State* W	L	24	19
,	Lincoln*W		17	0
	Total (3-7, 3-3 MIAA)		153	198

1974				
Coacl	n Don Cross			
9/14	Emporia StateW		24	13
9/21	at Pittsburg State W		26	3
9/28	at Illinois State	L	0	28
10/5	Missouri Southern W		41	26
10/12	Central Missouri* W		37	26
10/19	at SE Missouri State*	L	20	39
10/26	at NW Missouri State* W		29	24
11/9	Lincoln*W		55	3
11/16	Truman State* W		31	7
11/23	Missouri S&T*	L	31	35
	Total (7-3, 4-2 MIAA)		294	204
407E				

1975				
Coach	Don Cross			
9/13	at Emporia State	L	32	36
9/20	Pittsburg StateW		21	8
9/27	at Eastern Illinois	t	7	7
10/4	at Missouri Southern W		29	20
10/11	at Central Missouri*	L	14	24
10/18	SE Missouri State*	L	3	17
10/25	NW Missouri State* W		25	21
11/1	Arkansas-Pine Bluff W		16	13
11/8	at Lincoln*W		41	14
11/15	at Truman State* W		38	19
11/22	Missouri S&T*	L	7	20
	Total (6-4-1, 3-3 MIAA)		233	199



1976				
Coacl	n Rich Johanningmeier			
9/11	Emporia StateW		28	0
9/18	at Pittsburg State	L	6	10
9/25	Eastern Illinois	L	0	41
10/2	Missouri Southern	L	13	27
10/9	at NW Missouri State*	L	16	18
10/16	Truman State*	L	6	20
10/23	at Missouri S&T*W		10	0
10/30	at Arkansas Pine Bluff	L	13	23
11/6	at SE Missouri State* W		30	17
11/13	Lincoln*W		65	0
11/20	Central Missouri* W		34	12
	Total (5-6, 4-2 MIAA)		221	168
1977				

1977 Coach	n Rich Johanningmeier		
9/10	at Emporia StateW	33	6
9/17	Pittsburg StateW	16	7
9/24	HardingW	41	14
10/1	at Northwestern Okla L	17	20
10/8	NW Missouri State* T	10	10
	at Truman State* L	0	49
10/22	Missouri S&T*W	26	17
11/5	SE Missouri State* W	14	10
11/12	at Lincoln*W	41	20
11/19	at Central Missouri* L	7	14
	Total (6-3-1, 3-2-1 MIAA)	205	167

1978				
Coacl	n Rich Johanningmeier			
9/9	at Arkansas Tech	L	13	26
9/16	at Pittsburg StateW		44	16
9/23	at Harding	L	3	18
9/30	Northwestern Oklahoma W		55	14
10/7	Lincoln*W		68	17
10/14	at NW Missouri State* W		58	22
10/21	at Missouri S&T*W		37	13
10/28	Evangel	L	21	33
11/4	Central Missouri* W		38	7
11/11	Truman State*W		12	10
11/18	at SE Missouri State* W		38	6
	Total (8-3, 6-0 MIAA)		387	182
4070				

	10tai (6-3, 6-0 WIAA)		301	102
1979				
Coach	n Rich Johanningmeier			
9/8	Arkansas TechW		42	24
9/15	Pittsburg StateW		41	37
9/22	HardingW		10	0
9/29	at Northeastern Okla I	_	34	40
10/6	at Lincoln* l	_	22	24
10/13	NW Missouri State* I	_	22	31
10/20	Missouri S&T*W		27	3
10/27	at EvangelW		17	7
11/3	at Central Missouri* W		60	14
11/10	at Truman State*W		48	0
11/17	SE Missouri State* I	_	29	36
	Total (7-4, 3-3 MIAA)		352	216

	Total (7-4, 3-3 MIAA)		352	216
1980				
Coacl	n Rich Johanningmeier			
9/6	Missouri Southern	L	15	17
9/13	at Pittsburg State	L	0	7
9/20	at Harding		29	13
9/27	Northeastern Oklahoma	L	7	25
10/4	at SE Missouri State* W		36	29
10/11	Central Missouri* W		21	14
10/18	at Missouri S&T*	L	16	27
10/25	at Northern Iowa	L	0	41
11/1	Truman State* W		7	3
11/8	at NW Missouri State* W		19	8
11/15	Lincoln*W		27	0
	Total (6-5, 5-1 MIAA)		177	184

			II
1981	1986 Coach Jesse Branch 9/6 at Illinois State*	1992 Coach Jesse Branch 9/5 at (19) MoNeese State L 13 16 9/12 Washburn W 66 15 9/19 North Texas W 35 10 9/26 at Pacific L L L L 48 10/3 Western Illinois* W 16 L L L L L L L L L	1997 Coach Del Miller 8/28 Pittsburg State
Coach Rich Johanningmeier 9/4 at North Alabama	Coach Jesse Branch 9/5 Central Oklahoma W 20 7	1993 Coach Jesse Branch 9/4 SE Missouri State W 24 10 9/11 at Oklahoma State L 7 45 9/18 at North Texas L 33 34 9/25 Indiana State W 31 21 10/2 (11) Northern Iowa L 14 20 10/9 Illinois State W 40 28 10/16 Jacksonville State W 24 7 10/23 at Southern Illinois W 21 18 11/13 Samford W 42 14 Total (7-4, 4-2 MVFC) 271 249	1998 Coach Del Miller 9/5 at Tulsa
South Coach Rich Johanningmeier 9/10 at Western Illinois* W 21 9 9/17 Northern Iowa* W 35 13 9/24 at Lincoln W 36 12 10/1 SE Missouri State W 40 0 10/8 at Murray State L 7 19 10/15 Southern Illinois L 6 24 10/22 at Drake W 22 11 10/29 at Nicholls State L 7 33 11/5 at Eastern Illinois* L 3 12 11/12 at Illinois State L 7 34 11/19 Truman State W 17 14 Total (6-5, 2-1 MCC) 201 181	Coach Jesse Branch 9/3 at (18) Northwestern State L 8 24 9/10 Missouri Southern W 56 12 9/17 (12) Western Illinois* L 31 35 9/24 at Northern Illinois* W 26 9 10/1 at Northern Illinois L 3 17 10/8 at Indiana State* L 24 27 10/15 (8) Western Kentucky L L 21 11/5 Southern Illinois* W 28 24 11/12 at Illinois State* W 21 10 Total (5-5, 4-2 MVFC) 252 200 1989 Coach Jesse Branch 9/2 (8) Northwestern State W 20 10 Coach Jesse Branch W 20 10 C	10	Randy Ball > 1999-2005
Coach Rich Johanningmeier 9/1 at Drake	9/9 (14) Indiana State* W 31 10 9/16 at Western Illinois* W 31 24 9/23 at Austin Peay W 41 3 9/30 Northern Iowa* W 37 22 10/7 Illinois State* W 42 7 10/14 at Western Kentucky L 33 42 10/21 at Southern Illinois* W 59 19 11/11 at Eastern Illinois* L 15 16 11/18 at Liberty W 31 20 NCAA Division I FCS Playoffs 11/25 (8) Maine W 38 35 12/2 at (3) Stephen F. Austin L 25 55 Total (10-3, 5-1 MVFC) 434 288	Del Miller > 1995-98	1999 Coach Randy Ball 9/4 at Tulsa L 21 45 9/11 Texas Southern W 37 7 9/18 Henderson State W 50 3 9/25 (11) Illinois State L 42 46 10/2 at (18) Western Illinois W 27 17 10/16 (8) Northern Iowa* L 17 29 10/23 at SE Missouri State L 23 28 10/30 at Southern Illinois L 49 52 11/6 at (13) Youngstown St.* L 14 17 11/13 Tennessee-Martin W 62 7 11/20 Indiana State W 31 14 14 14 14 14 14 15 14 15 14 16 16 16 16 16 16 16
8/31 at Drake	Coach Jesse Branch 9/1 at UNLV W 31 24 9/8 at Tulsa L 28 41 9/15 at Indiana State* W 33 26 9/22 Austin Peay W 34 7 9/29 Washburn W 31 7 10/13 at Alcorn State W 38 0 10/6 Southern Illinois* W 31 7 10/13 at Alcorn State W 38 0 10/27 Western Illinois* W 45 30 10/27 Western Illinois* W 45 30 11/10 Eastern Illinois* W 48 6 NCAA Division I FCS Playoffs 11/24 (13) Idaho L 35 41 Total (9-3, 5-1 MVFC) 413 219	1995 Coach Del Miller 9/2 (3) McNeese State	Total (5-6, 2-4 MVFC) 373 265 2000 Coach Randy Ball 9/2 at Arkansas (at Little Rook) L 0 38 9/9 Missouri Southern W 48 3 9/16 at McNeese State L 2∞19 26 9/30 (3) Youngstown State L 13 19 10/7 at Indiana State L 13 19 10/21 Southern Illinois* L 10 14 10/21 Southern Illinois* W 27 9 10/28 at Northern Iowa* L 13 31 11/4 Tennessee-Martin W 52 6 11/11 SE Missouri State W 24 7 11/18 at Illinois State* L 7 40 Total (5-6, 2-4 MVFC) 237 200
Jesse Branch > 1986-94	1991 Coach Jesse Branch 8/31 at Tulsa L 13 34 9/14 McNeese State W 7 3 9/21 Prairie View A&M W 61 0 9/28 at North Texas T 21 21 10/5 at (15) Southern Illinois* W 17 13 10/12 at Western Illinois* L 21 26 10/19 Indiana State* W 68 19 10/26 at Arkansas State W 37 20 11/2 (4) Northern Iowa* L 0 22 11/9 Illinois State* W 21 6 11/16 Eastern Illinois* L 29 35 Total (6-4-1, 3-3 MVFC) 295 199	1996 Coach Del Miller 8/31 at Oklahoma State	2001 Coach Randy Ball 9/1 at Kansas L 10 24 9/8 Midwestern State W 21 6 9/15 at SE Missouri State W 31 28 9/22 at (8) Western Kentucky* L 7 23 10/6 (15) Northern Iowa* L 3 27 10/13 at (5) Youngstown State* L 20 41 10/27 at (16) Western Illinois* W 43 28 11/3 Drake W 63 14 11/10 at Southern Illinois* W 25 24 11/17 Illinois State* W 48 31 Total (6-5, 3-4 MVFC) 290 271



	*			
2003 Coach Randy Ball 8/28 East Central (Okla.)W 9/13 at Oklahoma StateL 9/20 at SE Missouri State	28 26 9/6 at 24 44 9/15 at 28 21 9/22 Ce 77 24 9/23 10/6 (22 20 30 10/6 (22 20 23 10/13 at 7 31 10/20 at 38 28 10/27 24 25 11/10 SE 255 294 2008 Coach Te 48 0 9/4 Wa 3 42 9/13 at 17 10 9/20 at 51 14 10/4 (21 7 34 10/11 Yor 6 9 10/18 at 20 26 10/25 (13	17 17 17 17 17 18 18 18	2013 Coach Terry Allen 8/29 Northwestern State	11/11 (25) Northern lowa* L 10 25 11/18 at Youngstown State* L 10 38 Total (3-8, 2-6 MVFC) 266 421 2018 Coach Dave Steckel 8/30 at (25) Oklahoma State L 17 58 9/6 Lincoln
10/25 at (4) Southern Illinois* L 11/1 Indiana State* L 11/15 at (10) Western Illinois* L 11/15 at (10) Western Illinois* L 11/15 at (10) Western Illinois* L 10/16 Toach Randy Ball 19/2 Drake W 19/18 Union College W 19/18 Union College W 10/2 Western Illinois* L 10/2 Western Illinois State* L 10/16 at Indiana State* W 10/23 (1) Southern Illinois* L 10/30 at Northern Illinois* L 11/6 (5) Western Kentucky* L	45 10 11/8 at 14/3 48 11/15 No 11/22 at 1288 276 2009 Coach Te 33 31 9/12 Te 45 0 9/5 at 36 31 10/3 at 31 34 10/10 (15 31 28 10/17 at 12 20 42 10/31 Illir 20 42 10/31 Illir 20 42 10/31 Illir 20 48	(4) Northern lowa* L 0 42 rth Dakota State* L 27 48 Indiana State* W	10/15 3 (9) Illinois State* L 7 21 11/1 at (19) Indiana State* L 18 20 11/8 (24) Southern Illinois* L 22 32 11/15 (4) North Dakota State* L 10 45 11/22 at (11) Northern Iowa* L 24 38 Total (4-8, 1-7 MVFC) 275 312	10/19 at (1) North Dakota St.* L 10 45 10/19 at (1) North Dakota St.* L 0 22 10/26 (11) Northern Iowa* L 6 29 11/2 (4) South Dakota State* L 14 35 11/9 at Southern Illinois* L 14 37 11/16 at (7) Illinois State* L 12 17 11/23 Indiana State* L 24 51 Total (1-10, 1-7 MVFC) ■ Control 10 45 Total (1-10, 1-7 MVFC) ■ Control 10 45 Total (1-10, 1-7 MVFC)
11/13 Youngstown State* W Total (6-5, 3-4 MVFC) 2005 Coach Randy Ball 9/3 at Arkansas L 9/10 Quincy W 9/17 SE Missouri State W 9/24 at Sam Houston State ca 10/1 at (2) Southern Illinois* L 10/8 (6) Northern lowa* W 10/15 at (3) Western Kentucky* L 10/22 at (14) Youngstown St.* L 10/29 Indiana State* W 11/5 Illinois State* L 11/12 at Western Illinois* L	2010 Coach Te 17 49 9/3 Ea 51 14 9/11 ati 45 21 9/25 ati nocelled 10/2 (2C 123 30 10/9 ati 124 21 10/16 ati 28 37 10/30 So 31 27 11/6 ati 24 34 11/13 at 11/20 (17	Stern Kentucky	2015 Coach Dave Steckel 9/5 at Memphis	2020-21 Coach Bobby Petrino 9/12 at (6) Oklahoma L 0 48 9/25 at (11) Central Arkanasas L 20 27 10/17 (11) Central Arkanasas L 24 33 2/27 at Western Illinois*
2006 Coach Terry Allen 9/2 at Oklahoma State L	9/3 at 9/10 at 9/17 at 9/24 at 10/1 (2) 10/8 Illir 10/22 at 10/22 at 10/22 at 11/12 (23 11/19 at 9/14 at 9/15 Mt	(15) Arkansas L 7 51 Eastern Kentucky L 24 28 (12) Oregon L 7 56 (13) Southern Illinois* L 18 20 Northern Iowa* L 7 42 nois State* L 13 38 (4) North Dakota St.* L 21 51 Western Illinois* W 31 17 with Dakota State* L 20 28 Youngstown State* W 38 34 Total (2-9, 2-6 MVFC) 222 408 erry Allen (22) Kansas State L 9 51 (23) Louisville L 7 35 Irray State L 23 28	11/21 at (3) North Dakota St.* L 0 55	3/2
9/9 Southwest Baptist	45 14 9/29 at 14 16 10/6 at 17 20 10/13 So 10/27 We 14 17 27 28 11/17 at 17 27	uthern Illinois* L 6 14 (25) South Dakola St.* L 7 17 Indiana State* L 17 31 uth Dakota* W 27 24 (11) Illinois State* W 24 17 sstern Illinois* W 42 3 North Dakota State* L 17 21 North Dakota State* L 13 38 Total (3-8, 3-5 MVFC) 192 279	2017 Coach Dave Steckel 9/2 at Missouri L 43 72 9/9 at (11) North Dakota L 0 34 9/16 Murray State W 28 21 9/23 (12) Illinois State* L 9 34 9/30 at (2) North Dakota St.* L 11 38 10/14 at (14) Western Illinois* L 30 49 10/28 Indiana State* W 59 20 11/4 at Southern Illinois* W 36 28	11/27 (13) UT Martin L 31 32 Total (8-4, 6-2 MVFC) 411 314



MVFC SCHOOLS	MSU Record
Illinois State University, Normal	18-22-1
Indiana State University, Terre Haute .	21-14-0
North Dakota, University of, Grand Fo	rks2-2-0
North Dakota State University, Fargo	
Northern Iowa, Univ. of, Cedar Falls	7-35-0
South Dakota, University of, Vermillio	
South Dakota State Univ., Brookings	
Southern Illinois Univ., Carbondale	22-22-0
Western Illinois University, Macomb	
Youngstown (Ohio) State University	6-16-0
MISSOURI SCHOOLS	MSU Record
Central Methodist College, Fayette	4-1-1
Central Missouri, Univ. of, Warrensburg.	
Central Wesleyan College, Warrenton	
Culver-Stockton College, Canton	3-0-0
Drury University, Springfield	
Evangel University, Springfield	1-1-0
Lincoln University, Jefferson City	11-5-0
Marionville College, Marionville	3-0-0
Missouri Southern State Univ., Joplin	5-2-0
Missouri, University of-Columbia	0-2-0
Missouri Univ. of Science & Tech., Rolla	27-29-3
Missouri Valley College, Marshall	7-7-1
Missouri Wesleyan College, Cameron	
Northwest Missouri State, Maryville	32-22-4
Ozark Wesleyan College, Carthage	
Rockhurst College, Kansas City	4-2-0
Saint Louis University, St. Louis	1-4-1
Southeast Mo. State, Cape Girardeau	46-28-0
Southwest Baptist University, Bolivar	3-0-0
Tarkio College, Tarkio	1-1-0
Truman State University, Kirksville	21-33-7
Westminster College, Fulton	0-1-0
William Jewell College, Liberty	0-3-1
OTHER SCHOOLS	MSU Record
Adams State College, Alamosa, Colo	
Akron, University of, Akron, Ohio	
Alcorn State University, Lorman, Miss	
Arkansas State University, Jonesboro	
Arkansas Tech University, Russellville	

Arkansas, University of-Little Rock	1-1-0
Arkansas, University of-Monticello	
Arkansas, University of-Pine Bluff	
Austin College, Sherman, Texas	
Austin Peay State U., Clarksville, Tenn	
Bacone College, Muskogee, Okla	
Baker University, Baldwin City, Kan	
Benedictine College, Atchison, Kan	
California State Univ-Northridge	
Central Arkansas, Univ. of, Conway	
Central State Univ., Wilberforce, Ohio	
Central Oklahoma, Univ. of, Edmond	
Chadron (Neb.) State College	1-0-0
Cumberland Univ., Cumberland, Tenn	
Delta State University, Cleveland, Miss	1-1-0
Doane College, Crete, Neb.	1-0-0
Drake University, Des Moines, Iowa	6-1-0
East Central University, Ada, Okla	
Eastern Illinois University, Charleston	5-13-1
Eastern Kentucky University, Richmond	1-1-0
Eastern New Mexico Univ., Portales	
Emporia (Kan.) State University	14-6-0
Evansville (Ind.), University of	
Fort Hays State University, Hays, Kan	
Hampton (Va.) University	1-0-0
Harding University, Searcy, Ark	6-1-0
Hastings (Neb.) College	
Henderson State University, Arkadelphia, Ark.	2-1-0
Hillsdale College, Hillsdale, Mich	0-2-0
Idaho, University of, Moscow	0-1
Illinois, University of-Chicago	1-1-0
Iowa, University of, Iowa City	0-1-0
Jackson (Miss.) State University	1-0-0
Jacksonville (Ala.) State University	5-0-0
Kansas School of Mines, Weir City	1-0-0
Kansas State University, Manhattan	
Kansas, University of, Lawrence	0-2-0
Kansas Wesleyan University, Salina	0-1-0
Kennesaw State University, Kennesaw, Ga	0-1-0
Lamar University, Beaumont, Texas	0-2-0
Liberty University, Lynchburg, Va	1-1-0
Louisiana Tech University, Ruston	
Louisville (Ky.), University of	
Lyon College, Batesville, Ark	
McKandraa Callaga Labanan III	

McNeese State Univ., Lake Charles, La	
Maine, University of, Orono	
Memphis (Tenn.), University of	1-2-0
Midwestern St., Wichita Falls, Texas	1-0-0
Middle Tennessee St., Murfreesboro	0-1-0
Murray (Ky.) State University	
Nebraska Wesleyan University, Lincoln	1-0-C
Nevada, University of-Las Vegas	1-0-0
NE Okla. A&M Junior College, Miami, Okla	1-1-1
Nicholls State Univ., Thibodaux, La	
North Alabama, University of, Florence	
North Texas, University of, Denton	
Northeastern St. U., Tahlequah, Okla	7-8-1
Northern Arizona University, Flagstaff	
Northern Illinois University, DeKalb	
Northwestern Oklahoma State U., Alva	
Northwestern State, Natchitoches, La	
Oklahoma, University of, Norman	
Oklahoma State University, Stillwater	
Oregon, University of, Eugene	
Pacific, University of, Stockton, Calif	
Panhandle State Univ., Goodwell, Okla	1-0-0
Pittsburg (Kan.) State University	
Prairie View (Texas) A&M University	
Quincy (III.) University	
Sam Houston St. U., Huntsville, Texas	
Samford University, Birmingham, Ala	
Shurtleff College, Alton, III.	1-1-0
Southeastern Louisiana U., Hammond	0-1-0
Southeastern Oklahoma St. U., Durant	
Southern University, Baton Rouge, La	
Southwestern College, Winfield, Kan	
Stephen F. Austin St., Nacogdoches, Texas	
Sterling College, Sterling, Kan	
Tennessee, University of, Martin	
Texas A&M University, Commerce	
Texas Southern University, Houston	
Tulane University, New Orleans, La.	
Tulsa (Okla.), University of	
Union College, Barbourville, Ky	
Utah Tech University, St. George, Utah	
Washburn University, Topeka, Kan	
Western Kentucky Univ., Bowling Green	
2022 foes in bold	
· · · · · · · · · · · · · · · · ·	

Missouri State All-Time Head Coaching Summary

	Seasons	Overall	(Conference)
Coach	Coached	Record	Pct.	Record*	Pct.
Walter Langston	1 (1909)	4-2-0	.667		
Corliss Buchanan	2 (1910-11)	2-10	.167		
Arthur Briggs	20 (1912, 14-17, 19-33)	76-59-10	.559	15-20-6	.439
Paul Andrews	1 (1918)	1-2	.333		
Andrew McDonald	4 (1934-37)	5-22-5	.234	3-14-2	.211
Howard Blair	7 (1936-42, 45-46)	38-21-6	.631	16-11-2	.586
Tommy O'Boyle	2 (1947-48)	16-4-1	.786	7-2-1	.750
Fred Thomsen	4 (1949-52)	19-17-4	.525	11-6-3	.625
Bill Dellastatious	2 (1953-54)	5-12	.294	4-6-0	.400
Harold Stratton	1 (1955)	2-6-1	.278	1-4-0	.200
Aldo Sebben	5 (1956-60)	17-27-1	.389	10-15-0	.400
Orville Pottenger	4 (1961-64)	24-12-2	.658	13-7-0	.650
Jim Mentis	4 (1965-68)	20-21	.488	13-7-0	.650
Don Cross	7 (1969-75)	23-45-3	.345	14-25-2	.366
Rich Johanningmeier	10 (1976-85)	58-44-5	.565	27-17-3	.606
Jesse Branch	9 (1986-94)	55-44-1	.555	31-23-0	.574
Del Miller	4 (1995-98)	21-23	.477	7-10-0	.412
Randy Ball	7 (1999-05)	34-42	.447	15-32-0	.319
Terry Allen	9 (2006-14)	37-64	.366	25-44	.362
Dave Steckel	5 (2015-19)	13-42	.236	7-33	.175
Bobby Petrino	2 (2020-22)	13-9	.591	11-3	.786

*MSU Conference Affiliation: Missouri Intercollegiate Athletic Association, 1924-1980; Mid-Continent Conference, 1981-1984; Gateway/Missouri Valley Football Conference, 1985-present.







Clockwise from top, left: Orville Pottenger led the Bears to the 1963 MIAA title; Jim Mentis was the MSU sideline boss during the 1966 conference title run; Howard Blair talks with his 1938 team before an afternoon practice.



Series Scores vs. 2022 Opponents

Central Arkansas (5-6)

9/24/1937at Plaster StadiumL, 0-26
9/17/1949at Plaster StadiumW, 24-6
9/18/1950at Conway, ArkL, 13-21
9/15/1951at Plaster StadiumW, 19-0
9/16/2006at Conway, ArkL, 14-16
9/22/2007at Plaster StadiumW, 42-38
9/21/2013at Plaster StadiumL, 13-17
9/20/2014at Conway, ArkW, 33-31
9/26/2020at Conway, ArkL, 20-27
10/17/2020at Plaster StadiumL, 24-33
9/11/2021 at Plaster Stadium W, 43-34
■ PF - 245 (22.3); PA - 249 (22.6)

- MSU is 4-3 at home, 1-3 in Conway
- Shutouts Bears 1, UCA 1

UT Martin (6-1)

!	9/21/1996at Martin, Tenn
!	9/20/1997at Plaster StadiumW, 27-14
	11/13/1999at Plaster StadiumW, 62-7
	11/4/2000at Plaster StadiumW, 52-6
!	9/6/2007at Martin, Tenn
!	9/12/2009at Plaster StadiumW, 24-14
	11/27/2021at Plaster StadiumL, 31-32
	■ DE 000 (40 0), DA 404 (47.7)

- PF 286 (40.9); PA 124 (17.7)
- MSU is 4-1 at home, 2-0 in Martin
- Shutouts Bears 0, UTM 0

Arkansas (0-7)

9/30/1911at Fayetteville, ArkL, 0-100
11/22/1918at Fayetteville, ArkL, 6-12
10/4/1924at Fayetteville, ArkL, 0-47
9/2/2000at Little Rock, ArkL, 0-38
9/3/2005at Fayetteville, ArkL, 17-49
9/5/2009at Little Rock, ArkL, 10-48
9/3/2011at Fayetteville, ArkL, 7-51
■ PF - 40 (5.7) · PA - 345 (49.3)

- MSU is 0-0 at home, 0-5 in Fayetteville, 0-2 in Little Rock
- Shutouts Bears 0, Ark. 3

South Dakota State (1-11)

11/1/2008at Brookings, S.DL, 13-43
10/10/2009at Plaster StadiumL, 17-24
11/6/2010at Brookings, S.DL, 10-31
10/29/2011 at Plaster Stadium L, 36-43
9/29/2012at Brookings, S.DL, 7-17
10/19/2013at Plaster StadiumW, 35-21
10/11/2014at Brookings, S.DL, 28-32
10/31/2015at Plaster StadiumL, 0-39
11/5/2016 at Brookings, S.D L, 24-29
10/21/2017at Plaster StadiumL, 30-62
11/3/2018 at Brookings, S.DL, 7-59
11/2/2019at Plaster StadiumL, 14-35
■ PF - 221 (18.4); PA - 435 (36.3)

- MSU is 1-5 at home, 0-6 in Brookings
- Shutouts Bears 0, SDSU 1

North Dakota (2-2)

9/13/2014	.at	Plaster StadiumW	l, 38-	0
9/9/2017	.at	Grand Forks, N.DL	., 0-3	4
4/24/2021	.at	Grand Forks, N.D L,	10-4	4
10/30/2021	.at	Plaster StadiumW,	32-2	8

- PF 80 (20.0); PA 106 (26.5) MSU is 2-0 at home, 0-2 in Grand Forks
- Shutouts Bears 1, UND 1

Southern Illinois (22-22)

Southern	IIIIIIUIS (22-22)	
	at Plaster Stadium	L, 6-19
11/19/1967	at Carbondale, III	L, 0-19
11/22/1968.	.at St. Louis (Busch II)	L, 6-68
	at Carbondale, III	
11/13/1982.	at Plaster Stadium	L, 7-28
	at Carbondale, III	
11/10/1984.	at Plaster Stadium	W, 31-6
9/7/1985	at Carbondale, III	W, 40-28
11/1/1986	at Plaster Stadium at Carbondale, III	L, 14-35
9/12/1987	at Carbondale, III	W, 18-13
11/5/1988	at Plaster Stadium	W, 28-24
10/21/1989.	at Carbondale, III	W, 31-25
	at Plaster Stadium	
10/5/1991	at Carbondale, III	W, 17-13
11/7/1992	at Plaster Stadium	W, 51-12
	at Carbondale, III	
11/5/1994	at Plaster Stadium	W, 33-27
10/14/1995	.at Carbondale, III. [ot]	L, 30-33
10/5/1996	at Plaster Stadium	W, 24-17
	at Carbondale, III	
	at Plaster Stadium	
10/30/1999.	at Carbondale, III	L, 49-52
10/21/2000.	at Plaster Stadium	W, 27-9
11/10/2001	at Carbondale, III	W, 25-24
10/26/2002.	at Plaster Stadium	W, 38-28
	at Carbondale, III	
	at Plaster Stadium	
	.at Carbondale, III. [ot]	
10/28/2006.	at Plaster Stadium	L, 17-27
10/20/2007.	at Carbondale, III	L, 10-45
	at Plaster Stadium	
	at Carbondale, III	
	at Plaster Stadium	
	at Carbondale, III	
9/22/2012	at Plaster Stadium	L, 6-14
	at Carbondale, III	
	at Plaster Stadium	
	at Carbondale, III	
	at Plaster Stadium	
11/4/2017	at Carbondale, III	W, 36-28
	at Plaster Stadium	
	at Carbondale, III	
3/27/2021	at Plaster Stadium	W, 30-27
11/6/2021	at Carbondale, Ill	W, 38-28
■ PF - 105	6 (24.0); PA - 1244 (28.3	3)
■ MSILic 1	12-9 at home 10-12 in C	arhondala

- MSU is 12-9 at home, 10-12 in Carbondale, 0-1 in St. Louis
- Shutouts SIU 1, Bears 0

Northern Iowa (7-35)

10/25/1980at Cedar Falls, IowaL, 0-41
10/24/1981at Plaster StadiumL, 17-20
9/11/1982at Cedar Falls, IowaL, 0-10
9/17/1983at Plaster StadiumW, 35-13
9/22/1984at Cedar Falls, IowaL, 10-24
9/21/1985at Plaster StadiumL, 17-38
9/27/1986at Cedar Falls, IowaL, 3-45
11/7/1087 at Plaster Stadium I 13-17



9/24/1988at Cedar Falls, IowaW, 26-9
9/30/1989at Plaster StadiumW, 37-22
11/3/1990at Cedar Falls, IowaL, 17-20
11/2/1991at Plaster StadiumL, 0-22
11/21/1992at Cedar Falls, IowaL, 12-37
10/2/1993at Plaster StadiumL, 14-14
9/17/1994at Cedar Falls, IowaL, 7-12
10/28/1995at Plaster StadiumL, 17-19
10/19/1996at Cedar Falls, IowaL, 31-38
11/1/1997at Plaster StadiumL, 22-23
10/3/1998at Cedar Falls, IowaW, 24-21
10/16/1999at Plaster StadiumL, 17-29
10/28/2000at Cedar Falls, IowaL, 13-31
10/6/2001at Plaster StadiumL, 3-27
10/26/2002at Cedar Falls, IowaL, 24-25
10/18/2003at Plaster StadiumL, 20-26
10/30/2004at Cedar Falls, IowaL, 20-42
10/8/2005at Plaster StadiumW, 24-21
10/7/2006at Cedar Falls, IowaL, 7-38
11/3/2007at Plaster StadiumL, 17-38
11/8/2008at Cedar Falls, IowaL, 0-42
9/26/2009at Plaster StadiumL, 7-35
11/13/2010at Cedar Falls, IowaL, 14-38
10/1/2011at Plaster StadiumL, 7-42
11/17/2012at Cedar Falls, IowaL, 13-38
11/16/2013at Plaster StadiumL, 10-17
11/22/2014at Cedar Falls, IowaL, 24-38
11/14/2015at Plaster StadiumL, 0-41
10/22/2016at Cedar Falls, IowaL, 35-38
11/11/2017at Plaster StadiumL, 10-25
11/17/2018at Cedar Falls, IowaL, 0-37
10/26/2019at Plaster StadiumL, 0-22
3/20/2021at Cedar Falls, IowaW, 13-6
11/13/2021 at Plaster StadiumW, 34-27
■ PF - 614 (14.6); PA - 1168 (27.8)

- MSU is 4-17 at home, 3-18 in Cedar Falls ■ Shutouts - Bears 0, UNI 6

Western Illinois (19-18-1)

9/26/1981at Macomb, III	L, 9-19
10/16/1982at Plaster Field	W, 35-16
9/10/1983at Macomb, III	W, 21-9
9/8/1984at Plaster Field	T, 13-13
11/2/1985at Macomb, III	W, 27-17
9/20/1986at Plaster Field	L, 10-27
9/26/1987at Macomb, III	L, 19-20
9/17/1988at Plaster Field	L, 31-35
9/16/1989at Macomb, III	W, 31-24
10/27/1990at Plaster Field	W, 35-14
10/12/1991at Macomb, III	L, 21-26
10/3/1992at Plaster Field	W, 16-13
11/6/1993 at Macomb, III	W, 21-18
10/1/1994at Plaster Field [ot]	L, 24-31
10/21/1995at Macomb, III	W, 13-7
11/2/1996at Plaster Field	
10/25/1997at Macomb, III	L, 7-37
10/10/1998at Plaster Field	L, 13-20
10/2/1999at Macomb, III	W, 27-17
10/14/2000at Plaster Field	L, 10-14
10/27/2001at Macomb, III	W, 43-28
11/2/2002at Plaster Field	L, 23-28
11/15/2003at Macomb, III	L, 42-63
10/2/2004at Plaster Field	
11/12/2005at Macomb, III	L, 24-34
11/11/2006at Plaster Field	
10/13/2007at Macomb, III	
10/14/2008at Plaster Field	
10/17/2009at Macomb, III	W, 17-16
10/22/2010at Plaster Field	W, 31-38
10/22/2011 at Macomb, III	
10/27/2012at Plaster Field	W, 42-3
10/26/2013at Macomb, III	
10/15/2016at Plaster Field	
10/14/2017at Macomb, III	
10/20/2018at Plaster Stadium	L, 14-31
10/5/2019at Macomb, III. [3ot]	
2/27/2021at Macomb, III	W, 30-24
■ PF - 928 (24.4); PA - 943 (24.8)	

- MSU is 7-10-1 at home, 12-8 in Macomb
- Shutouts Bears 0, WIU 0

South Dakota (4-4)

10/13/2012at Plaster StadiumW, 27-24
10/5/2013at Vermillion, S.DL, 14-17
10/18/2014at Plaster StadiumW, 31-12
10/24/2015at Vermillion, S.DL, 10-40
10/6/2018at Vermillion, S.DL, 28-35
10/12/2019at Plaster StadiumL, 10-45
3/13/2021at Vermillion, S.DW, 27-24
9/25/2021at Plaster StadiumW, 31-23
■ PF - 178 (22.3): PA - 220 (275)

- MSU is 3-1 at home, 1-3 in Vermillion
- Shutouts Bears 0. USD 0

Youngstown State (6-16)

- MSU is 4-7 at home, 2-9 in Youngstown
- Shutouts Bears 0, YSU 0 **Indiana State** (21-14)

9/13/1986.....at Terre Haute, Ind.L, 10-14 10/3/1987.....at Plaster Stadium......W, 42-0 10/8/1988.....at Terre Haute, Ind.L, 24-27 9/9/1989......at Plaster Stadium......W, 31-10 9/15/1990.....at Terre Haute, Ind.W, 33-26 10/19/1991...at Plaster StadiumW, 68-19 11/14/1992...at Terre Haute, Ind.L, 28-31 9/25/1993.....at Plaster StadiumW, 31-21 10/22/1994...at Terre Haute, Ind.W, 10-7 10/7/1995.....at Plaster StadiumL, 9-16 10/19/1996...at Terre Haute, Ind.W, 27-12 10/11/1997...at Plaster Stadium......W, 22-7 10/17/1998...at Terre Haute, Ind.L, 14-24 11/20/1999...at Plaster StadiumW, 31-14 10/7/2000.....at Terre Haute, Ind.W, 24-7 10/30/2001...at Plaster StadiumL, 19-25 10/12/2002...at Terre Haute, Ind. [ot]L, 20-23 11/1/2003.....at Plaster Stadium.....W, 45-10 10/16/2004...at Terre Haute, Ind.W, 31-28 10/29/2005...at Plaster StadiumW, 31-27 10/21/2006...at Terre Haute, Ind.L, 22-28 10/27/2007...at Plaster StadiumW, 63-7 11/22/2008...at Terre Haute, Ind. [ot]W 27-24 11/7/2009.....at Plaster Stadium.......W, 31-7 10/16/2010...at Terre Haute, Ind [ot].L, 35-38 11/12/2011 ...at Plaster StadiumL, 20-28 10/6/2012.....at Terre Haute, Ind.L, 17-31 11/2/2013.....at Plaster StadiumW, 37-10 11/1/2014.....at Terre Haute, Ind.L, 18-20 10/3/2015.....at Plaster Stadium......L, 28-56 10/1/2016.....at Terre Haute, Ind.W, 45-24 10/28/2017...at Plaster StadiumW, 59-20 11/23/2018...at Terre Haute, Ind.....W, 29-26 11/23/2019...at Plaster Stadium......L, 24-51 10/16/2021...at Plaster StadiumW, 37-7

- PF 1042 (29.6); PA 725 (21.1) ■ MSU is 13-5 at home, 8-9 in Terre Haute
- Shutouts Bears 1, INS 0



Bears vs. Top 25 Teams

	113 V3. 10p 23 1	
10/26/85	#19 Murray State	L 21-36
9/27/86	#11 at Northern Iowa	
10/4/86	#12 Nicholls State	
10/25/86	#8 Eastern Illinois	L 20-34
11/1/86	#18 Southern Illinois	L 14-35
9/12/87	#15 at Southern Illinois	W 18-13
11/7/87	#7 at Northern Iowa	L 13-17
9/3/88	#18 at Northwestern State	1 8-24
9/17/88	#12 Western Illinois	
10/15/88	#8 Western Kentucky	
9/2/89	#8 Northwestern State	W 20-10
9/9/89	#14 Indiana State (Bears #10)	
10/28/89	#20 Alcorn State (Bears #7)	
11/24/89	#8 Maine (Bears #9)	W 38-35
12/2/89	#2 at Stephen F. Austin (Bears #9)	L 25-55
11/3/90	#17 at Northern Iowa (Bears #2)	L 17-20
11/24/90	#13 Idaho (Bears #8)	L 35-41
10/5/91	#15 at Southern Illinois (Bears #19)	W 17-13
11/2/91	#4 Northern Iowa (Bears #17)	L 0-22
9/5/92	#19 at McNeese State (Bears #20)	
11/21/92	#3 at Northern Iowa (Bears #22)	
10/2/93	#11 Northern Iowa	L 14-20
9/17/94	#9 at Northern Iowa	
9/2/95	#3 McNeese State	
10/28/95	#11 Northern Iowa	
	#3 at McNeese State (Bears #21) %	
9/7/96 10/19/96	#3 at McNeese State (Bears #21) %	VV 1Z-7
11/2/96	#13 Western Illinois (Bears #7)	
11/9/96	#23 Youngstown State (Bears #6)	
9/13/97	#20 McNeese State	
10/25/97	#3 at Western Illinois	
11/1/97	#25 Northern Iowa	
11/15/97	#4 at Youngstown State	
10/3/98	#17 at Northern Iowa	W 24-21
10/10/98	#5 Western Illinois	
11/7/98	#17 at Illinois State	
11/14/98	#24 Cal. State-Northridge	L 38-42
9/25/99	#11 Illinois State	L 42-46
10/2/99	#18 at Western Illinois	
10/16/99	#8 Northern Iowa	L 17-29
11/6/99	#13 at Youngstown State	L 14-17
9/30/00	#3 Youngstown State	L 13-19
10/14/00	#7 Western Illinois	
9/22/01	#8 at Western Kentucky	
10/6/01	#4= N # 1	
10/13/01	#15 Northern Iowa	L 3-27
	#5 at Youngstown State	L 3-27 L 20-41
10/27/01	#5 at Youngstown State #16 at Western Illinois	L 3-27 L 20-41 W 43-28
9/7/02	#5 at Youngstown State #16 at Western Illinois #23 at Hampton	L 3-27 L 20-41 W 43-28 W 28-26
9/7/02 9/28/02	#5 at Youngstown State #16 at Western Illinois #23 at Hampton #21 Youngstown State	L 3-27 L 20-41 W 43-28 W 28-26 L 17-24
9/7/02 9/28/02 10/19/02	#5 at Youngstown State	L 3-27 L 20-41 W 43-28 W 28-26 L 17-24 L 7-31
9/7/02 9/28/02 10/19/02 11/2/02	#5 at Youngstown State	L 3-27 L 20-41 W 43-28 W 28-26 L 17-24 L 7-31 L 23-28
9/7/02 9/28/02 10/19/02 11/2/02 10/11/03	#5 at Youngstown State	L 3-27 L 20-41 W 43-28 W 28-26 L 17-24 L 7-31 L 23-28
9/7/02 9/28/02 10/19/02 11/2/02 10/11/03 10/18/03	#5 at Youngstown State	L 3-27 L 20-41 W 43-28 W 28-26 L 17-24 L 7-31 L 23-28 L 6-9 L 20-26
9/7/02 9/28/02 10/19/02 11/2/02 10/11/03 10/18/03 10/25/03	#5 at Youngstown State	L 3-27 L 20-41 W 43-28 W 28-26 L 17-24 L 7-31 L 23-28 L 6-9 L 6-20
9/7/02 9/28/02 10/19/02 11/2/02 10/11/03 10/18/03 10/25/03 11/15/03	#5 at Youngstown State	L 3-27L 20-41W 43-28W 28-26L 17-24L 7-31L 23-28L 6-9L 6-20L 42-63
9/7/02 9/28/02 10/19/02 11/2/02 10/11/03 10/18/03 10/25/03 11/15/03	#5 at Youngstown State	L 3-27L 20-41W 43-28W 28-26L 17-24L 7-31L 23-28L 6-9L 6-20L 6-20L 42-63
9/7/02 9/28/02 10/19/02 11/2/02 10/11/03 10/18/03 10/25/03 11/15/03 10/23/04 11/6/04	#5 at Youngstown State	L 3-27L 20-41W 43-28W 28-26L 17-24L 23-28L 6-9L 6-20L 6-20L 42-63L 3-27L 24-28
9/7/02 9/28/02 10/19/02 11/2/02 10/11/03 10/18/03 10/25/03 11/15/03 10/23/04 11/6/04 10/1/05	#5 at Youngstown State	L 3-27L 20-41W 43-28W 28-26L 17-24L 23-28L 23-28L 42-63L 42-63L 24-28L 23-30
9/7/02 9/28/02 10/19/02 11/2/02 10/11/03 10/18/03 10/25/03 11/15/03 10/23/04 11/6/04 10/1/05 10/8/05	#5 at Youngstown State	L 3-27L 20-41W 43-28W 28-26L 17-24L 7-31L 23-28L 6-9L 20-26L 42-27L 42-37L 23-30L 23-30W 24-21
9/7/02 9/28/02 10/19/02 11/2/02 10/11/03 10/18/03 10/25/03 11/15/03 10/23/04 11/6/04 10/1/05	#5 at Youngstown State	L 3-27L 20-41W 43-28W 28-26L 17-24L 7-31L 23-28L 6-9L 20-26L 42-63L 42-63L 23-30W 24-21L 28-37
9/7/02 9/28/02 10/19/02 11/2/02 10/11/03 10/18/03 10/25/03 11/15/03 10/23/04 11/6/04 10/1/05 10/8/05 10/15/05 10/15/05	#5 at Youngstown State	L 3-27L 20-41W 43-28W 28-26L 17-24L 7-31L 23-28L 6-9L 20-26L 42-63L 42-63L 23-30W 24-21L 28-37L 7-31
9/7/02 9/28/02 10/19/02 11/2/02 10/11/03 10/18/03 10/25/03 11/15/03 10/23/04 10/1/05 10/8/05 10/15/05	#5 at Youngstown State	L 3-27L 20-41W 43-28W 28-26L 17-24L 23-28L 6-9L 20-26L 42-63L 24-28L 24-28L 24-28L 24-28L 23-30W 24-21L 28-37L 10-37
9/7/02 9/28/02 10/19/02 11/2/02 10/11/03 10/18/03 10/25/03 11/15/03 10/23/04 11/6/04 10/1/05 10/8/05 10/15/05 10/22/05 9/30/06	#5 at Youngstown State	L 3-27L 20-41W 43-28W 28-26L 17-24L 23-28L 6-9L 42-63L 23-30W 24-21L 23-30W 24-27L 24-38L 23-30W 24-31L 23-30W 24-31L 23-30
9/7/02 9/28/02 10/19/02 11/2/02 10/11/03 10/18/03 10/25/03 11/15/03 10/23/04 11/6/04 10/1/05 10/8/05 10/15/05 10/15/05 9/30/06 10/14/06	#5 at Youngstown State	L 3-27L 20-41W 43-28W 28-26L 17-24L 23-28L 6-9L 42-63L 24-28L 23-30W 24-21L 23-30L 24-28L 24-28L 23-30L 24-28L 24-28L 23-30L 24-28L 24-28L 24-28L 23-30L 24-28L 23-30L 24-28L 23-30L 24-28L 23-30L 24-28L 24-28L 24-28L 24-28L 24-28L 23-30L 24-28L 24
9/7/02 9/28/02 10/19/02 11/2/02 10/11/03 10/18/03 10/25/03 11/15/03 10/23/04 11/6/04 10/1/05 10/8/05 10/15/05 10/22/05 9/30/06 10/14/06 10/28/06	#5 at Youngstown State	L 3-27L 20-41W 43-28W 28-26L 17-24L 23-28L 6-9L 42-63L 24-28L 23-30W 24-21L 28-37L 7-31L 10-37L 7-38L 17-27L 14-38
9/7/02 9/28/02 10/19/02 11/2/02 10/11/03 10/18/03 10/25/03 11/15/03 10/23/04 11/6/04 10/1/05 10/8/05 10/15/05 10/22/05 9/30/06 10/14/06	#5 at Youngstown State	L 3-27L 20-41W 43-28W 28-26L 17-24L 7-31L 23-28L 6-9L 42-63L 42-63L 23-30W 24-21L 28-37L 7-31L 10-37L 7-38L 17-27L 14-28L 14-28L 14-38
9/7/02 9/28/02 10/19/02 11/2/02 10/11/03 10/18/03 10/25/03 11/15/03 10/23/04 11/6/04 10/1/05 10/8/05 10/15/05 10/15/05 9/30/06 10/14/06 10/28/06 11/4/06 9/6/07 9/29/07 10/6/07	#5 at Youngstown State	L 3-27L 20-41W 43-28W 28-26L 17-24L 23-28L 20-26L 20-26L 42-63L 24-28L 23-30W 24-21L 28-37L 7-31L 10-37L 7-38L 17-27L 14-38W 51-44L 21-49W 58-41
9/7/02 9/28/02 10/19/02 11/2/02 10/11/03 10/18/03 10/25/03 11/15/03 10/23/04 11/6/04 10/1/05 10/8/05 10/15/05 10/15/05 10/22/05 9/30/06 10/14/06 10/28/06 11/4/06 9/6/07 9/29/07 10/6/07 10/13/07	#5 at Youngstown State	L 3-27L 20-41W 43-28W 28-26L 17-24L 23-28L 6-9L 20-26L 42-63L 24-28L 24-28L 28-37L 7-31L 10-37L 17-27L 14-38W 51-44L 21-49W 58-41W 58-41L 10-31
9/7/02 9/28/02 10/19/02 11/2/02 10/11/03 10/18/03 10/25/03 11/15/03 10/23/04 11/6/04 10/1/05 10/8/05 10/15/05 10/22/05 9/30/06 10/14/06 10/28/06 11/4/06 9/6/07 9/29/07 10/6/07 10/13/07	#5 at Youngstown State	L 3-27L 20-41W 43-28W 28-26L 17-24L 23-28L 6-9L 20-26L 6-20L 42-63L 23-30W 24-28L 23-30W 24-17L 7-31L 10-37L 7-38L 17-27L 14-38W 58-41L 21-49W 58-41L 10-31L 10-31
9/7/02 9/28/02 10/19/02 11/2/02 10/11/03 10/18/03 10/25/03 11/15/03 10/23/04 11/6/04 10/1/05 10/8/05 10/15/05 10/22/05 9/30/06 10/14/06 10/28/06 11/4/06 9/6/07 9/29/07 10/6/07 10/13/07	#5 at Youngstown State	L 3-27L 20-41W 43-28W 28-26L 17-24L 23-28L 6-9L 20-26L 42-63L 23-30W 24-28L 23-30W 24-21L 24-28L 10-37L 7-31L 10-37L 10-37L 10-37L 14-38W 54-41L 21-49W 58-41L 10-31L 10-31L 10-33
9/7/02 9/28/02 10/19/02 11/2/02 10/11/03 10/18/03 10/25/03 11/15/03 10/23/04 11/6/04 10/1/05 10/8/05 10/15/05 10/22/05 9/30/06 10/14/06 9/6/07 9/29/07 10/6/07 10/13/07 10/20/07 11/3/07	#5 at Youngstown State	L 3-27L 20-41W 43-28W 28-26L 17-24L 17-24L 23-28L 6-9L 42-26L 42-27L 23-30W 24-21L 28-37L 7-38L 17-27L 14-38W 51-44L 21-49W 58-41L 10-45L 10-45L 17-38L 17-38
9/7/02 9/28/02 10/19/02 11/2/02 10/11/03 10/18/03 10/25/03 11/15/03 10/23/04 11/6/04 10/1/05 10/8/05 10/15/05 10/22/05 9/30/06 10/14/06 10/28/06 11/4/06 9/6/07 9/29/07 10/6/07 10/13/07	#5 at Youngstown State	L 3-27L 20-41W 43-28W 28-26L 17-24L 17-24L 23-28L 6-9L 42-63L 23-30W 24-21L 28-37L 7-37L 7-38L 14-38W 51-44L 10-31L 10-31

,		
9/26/09	#3 Northern Iowa	L 7-35
10/10/09	#19 South Dakota State	L 17-24
11/14/09	#1 at Southern Illinois	L 24-44
9/25/10	#25 at Illinois StateL 4	11-44 (2ot)
10/2/10	#20 Youngstown State	
10/23/10	#18 Western Illinois	
11/13/10 11/20/10	#16 at Northern Iowa #17 North Dakota State	
9/3/11	#15 (FBS) at Arkansas	
9/3/11	#12 (FBS) at Oregon	L /-51
9/24/11	#13 at Southern Illinois	I 18-20
10/1/11	#2 Northern Iowa	
10/15/11	#4 at North Dakota State	L 21-51
11/12/11	#23 Indiana State	L 20-28
9/1/12	#22 (FBS) at Kansas State	
9/8/12	#23 (FBS) at Louisville	
9/29/12	#25 at South Dakota State	
10/20/12 11/3/12	#11 at Illinois State#1 North Dakota State	
9/21/13 9/28/13	#13 Central Arkansas	
10/12/13	#24 Illinois State#1 at North Dakota State	
10/12/13	#15 South Dakota State	
10/4/14	#12 Youngstown State (Bears #23)	
10/4/14	#19 at South Dakota State	
10/25/14	#9 at Illinois State	
11/1/14	#19 at Indiana State	L 18-20
11/8/14	#24 Southern Illinois	
11/15/14	#4 North Dakota State	
11/22/14	#11 at Northern Iowa	
10/3/15	#24 Indiana State	
10/17/15	#4 Illinois State	
10/31/15 11/7/15	#13 South Dakota State#21 at Youngstown State	
11/1/15	#19 Northern Iowa	
11/21/15	#3 at North Dakota State	
10/1/16	#24 at Indiana State	
10/8/16	#1 North Dakota State	
10/15/16	#12 Western Illinois	L 35-38
11/5/16	#13 at South Dakota State	L 24-49
11/19/16	#14 Youngstown State	
9/9/17	#11 at North Dakota	
9/23/17	#12 Illinois State	
9/30/17	#2 at North Dakota State	
10/14/17 10/21/17	#14 at Western Illinois #13 South Dakota State	
11/11/17	#25 Northern Iowa	
8/30/18	#25 (FBS) at Oklahoma State	
9/15/18	#20 Northern Arizona	
9/29/18	#9 Illinois State	
11/3/18	#7 at South Dakota State	L 7-59
11/10/18	#1 North Dakota State	L 7-48
9/21/19	#6 Kennesaw State	L 24-35
10/19/19	#1 at North Dakota State	L 0-22
10/26/19	#11 Northern Iowa	
11/2/19	#4 South Dakota State	
11/16/19	#7 at Illinois State	
9/12/20	#6 (FBS) at Oklahoma	
9/26/20 10/17/20	#11 at Central Arkansas#11 Central Arkansas	
3/6/21	#6 North Dakota State	
3/13/21	#21 at South Dakota	
3/20/21	#10 at Northern Iowa	
3/27/21	#10 Southern Illinois	W 30-27
4/24/21	#7 at North Dakota (Bears #12)	L 10-44
9/4/21	#22 (FBS) at Oklahoma State	
9/11/21	#16 Central Arkansas (Bears #17)	W 43-34
10/23/21	#3 at North Dakota State (Bears #17)	
11/6/21	#7 at Southern Illinois (Bears #14)	
11/13/21	#20 Northern Iowa (Bears #14)	
11/27/21	#13 UT Martin (Bears #10)	∟ 31-32
Games vs	s. No. 1 teams in bold.	(8 13)

- Games Vs. No. 1 teams in Dold.

 MSU ranking in parentheses in ranked-vs.-ranked games (8-13).

 MSU is 30-107 all-time against the FCS Top 25 (8-16 non-conference).

 MSU is 0-7 vs. FBS Top 25.

 % Highest-ranked Bears win -- No. 3 McNeese State (9/7/96).

Bears in the Top 25

pag	'8 III UI	e lup zo
Poll Date	Ranking	Poll
9/14/85	18	NCAA
9/30/85	18 17	NCAA NCAA NCAA NCAA
10/14/85	15	NCAA
Preseason 1989		NCAA
9/18/89	5	NCAA
10/2/89	4	NCAA NCAA
10/9/89	4	NCAA NCAA
10/10/89	6 7	NCAA NCAA
10/30/89	5 5	NCAA NCAA
11/13/89	9	NCAA
Preseason 1990	7	The Sports Network
9/17/90	6	NCAA
9/24/90	6	NCAA
10/1/90	3 3	NCAA
10/15/90	2* 2*	NCAA
10/29/90	2*	
11/5/90	8	NCAA
Final 1990	6	NCAA NCAA
Preseason 1991	13	The Sports Network
9/16/91	17	NCAA
9/30/91	12	NCAA NCAA NCAA NCAA NCAA The Sports Network NCAA NCAA The Sports Network The Sports Network
10/7/91	15	NCAA
10/14/91	18	NCAA
10/28/91	17	NCAA
11/11/91	21	The Sports Network
Preseason 1992	20	NCAA
9/14/92		NCAA NCAA
9/21/92	11 17	NCAA NCAA
10/5/92	16	NCAA NCAA
10/12/92	1 <i>7</i> 14	NCAA
10/26/92	13	
11/9/92	12 11	The Sports Network
Preseason 1993	17	The Sports NetworkThe Sports Network
Preseason 1996	21	The Sports NetworkThe Sports NetworkThe Sports NetworkThe Sports Network
9/9/96	14	The Sports Network
9/30/96	7	The Sports Network
10/7/96 10/14/96	6 5	The Sports NetworkThe Sports NetworkThe Sports NetworkThe Sports Network
10/21/96	<u>9</u>	The Sports Network
10/28/96 11/4/96	7 14	The Sports NetworkThe Sports Network
11/11/96	20	The Sports Network
11/18/96	21 21	The Sports NetworkThe Sports NetworkThe Sports NetworkThe Sports NetworkThe Sports NetworkThe Sports Network
Final 1996	23	The Sports Network
		ESPN/USA Today
9/29/14	23	FCS Coaches Poll FCS Coaches Poll
		STATS FCS
4/6/21	19/23	STATS FCS / AFCA
4/13/21	14/18	STATS/FCS / AFCA
4/20/21 Final 2020-21	12/17 13 <u></u>	STATS FCS / AFCA STATS/FCS / AFCA STATS FCS / AFCA STATS FCS / AFCA STATS FCS / AFCA
9/6/21	23/25	STATS FCS / AFCA
9/13/21 9/20/21	17/19 18/18	STATS FCS / AFCA STATS FCS / AFCA
9/27/21	16/16	STATS FCS / AFCA
10/4/21 10/11/21	15/16 20/23	STATS FCS / AFCA
10/18/21	17/18	STATS FCS / AFCA
10/25/21 11/1/21	1//20 17/20	STATS FCS / AFCA STATS FCS / AFCA
11/8/21	16/14	STATS FCS / AFCA
11/22/21	14/14 12/10	STATS FCS / AFCA
Final 2021	14/14	STATS FCS / AFCA
*Bears' highest eve	er Division I FCS	poll ranking



1989 142	Year	Overall	Conf/Place N	on-Conf	Home	Away	Neut	ОТ	7pts	Day	Night	Mon	Tue	Wed	Thu	Fri	Sat	Aug.	Sept.	Oct.	Nov.	Dec.
1911 16	1909	4-2		4-2		1-1				4-2	-		1-1	1-0	1-0	0-1		-		2-1		
1915 60																						
1916 242																				0-2		
1949 22.2															1-0							
1916																						
1992 246																				2-0		
1902 266																				1-2		
1922 7-0																						
1922 1936							-				-											
1926 4-22 2-1-1 2-11 4-1 0-1-2 2-1 2-1 0-1-2 0-1-2 2-1 1-1-1 0-1-2	1923	7-2		7-2	6-0	1-2			1-0	7-2					1-0	3-1	3-1		1-0	3-1	3-1	
1966 3-5 1-3 (4h)			, ,																			
928 6 7-1-1 30-1 (right) 41 51 0 2-1 1-1 - 2 3-1 1-1 1 - 2 3-1 1 1 - 2 3-1 1 1 1 1 1 1 1 1 1 1 1 1 1 1 1 1 1 1			, ,																			
929 6-21 2-1-1 (1707) 4-1 4-1 2-1 4- 2-1 4- 2-1 5- 8- 3-14 6-24 5- 8- 8- 8- 8- 8- 8- 8- 8- 8- 8- 8- 8- 8-																						
524 24-1 12m2 31			, ,					_														
1993 252 21-1 [2700] 1-11 21-12 1-1 1-10 2 2 -			` '					-														
1932 256			, ,					_														
1935 3-41 22-1 13-3 12-2 23 11-1	1933	2-5	0-4 (5th)	2-1	2-2	0-3				2-5						2-5			1-0	1-3	0-2	
1956 1-52 0.4-1 (filth) 1-1-1 0.3-1 1.2-1 0. 0.0-2 1.5-2 0. 0.1 0.4-1 0.8-1 0.1-1 0.8-1 0.1-1 0.8-1 0.1-1 0.8-1 0.1-1 0.8-1 0.1-1 0.8-1 0.1-1 0.8-1 0.1-1 0.8-1 0.1-1 0.8-1 0.1-1 0.8-1 0.1-1 0.8-1 0.1-1 0.8-1 0.1-1 0.8-1 0.1-1 0.8-1 0.1-1 0.8-1 0.1-1 0.8-1 0.1-1 0.8-1 0.1-1 0.8-1 0.1-1 0.8-1 0.1-1 0.8-1 0.8-1 0.1-1 0.8-1 0.8-1 0.8-1 0.1-1 0.8-1			' '														1-0					
1989 74-12 1980 2-12 2-12 2-1	1936	1-5-2	0-4-1 (6th)	1-1-1	0-3-1	1-2-1			0-0-2	1-5-2						1-5-2			0-0-1	0-5	1-0-1	
1990 1900 50-10 1901 1900 1900 1901 1900			, ,																			
1942 27.7 22 23 24 25 25 25 25 25 25 25			` ,					_														
1945 5.22 5.22 3.11 0.4 1.41 2.71 0.1 1.5 1.11 0.2 1.21 1.3 1.946 2.6 1.4 (fift) 1.2 1.4 1.2 2.3 2.6 0.1 1.11 1.0 1.3 0.1 1.11 1.946 2.6 1.4 1.2 1.4 1.2 2.3 2.6 2.3 0.3 0.1 1.3 0.0 1.11 1.0 1.949 1.2 1.4 1.2 1.3 2.0 1.7 1.0 2.3 0.3 0.1 1.3 0.0 1.1 1.0			` '																			
1946 5-22			, ,																			
1948 92 4-1 (11st) 5-1 6-0 3-1 0-1 5-1 6-0 3-1 0-1 1-1 9-2 1-1 9-2 1-1 9-2 1-1 9-2 1-1 9-2 1-1 9-2 1-1 9-2 1-1 9-2 1-1 9-2 1-1 9-2 1-1 9-2	1945	5-2-2		5-2-2	3-1-1	2-1-1			1-2-2	5-2-2						1-1-1	4-0-1		1-1	3-0-1	1-1-1	
1948 9-2			, ,																			
1950 5.42 3.11 2nd 2.3 2.12 3.3 1.12 5.42			, ,																			
1951 6-3-1 4-0-1 (*Itst) 2-3 4-2 2-1-1 3-1-1 3-1 3-2-1			, ,																			
1953 3-6 3-2 20nd 0-4 3-3 0-3 0-1 1-1 2-5 - - 0-1 3-5 - 0-2 2-3 1-1 - 1954 2-6 1-4 (48th) 1-2 1-3 1-3 1-3 - 1-2 0-3 2-3 - - - 0-2 1-2 1-4 - 1-1 1-4 0-1 - 1955 2-6-1 1-4 (18th) 1-2 1-3 1-3 1-3 - 1-2 1-1 1-0 1-6-1 - - - 0-2 1-4 - 0-2 1-4 1-0-1 - 1956 3-6 3-2 (13rd) 0-4 1-3 2-3 - - 2-1 1-1 1-0 1-6-1 - - - 0-1 3-5 - 0-3 3-1 0-2 - 1957 4-4-1 2-3 (4th) 2-1-1 2-3 2-1-1 - 2-1-1 1-2 3-2-1 - - - - 0-1 3-5 - 0-3 3-1 0-2 - 1959 4-5 2-3 (4th) 2-1-1 2-3 2-1-1 - 2-1-1 1-2 3-2-1 - - - - 0-1 4-4 - 2-1 1-1 3-1 0-2 - 1959 4-5 1-4 (4th) 3-1 2-3 2-2 - 2-1 1-1 3-4 - - - - - 0-1 4-4 - 2-1 1-3 1-1 - 1960 2-7 2-3 (4th) 2-1-1 2-3 2-1 - 2-1 1-1 3-4 - - - - - 4-5 - 2-7 0-2 2-3 0-2 - 1961 4-4-1 2-3 (4th) 2-1-1 2-3 2-1 - 2-2-1 1-2 3-2-1 - - - - 4-4 - - - -			, ,					_														
1956 2-6 1-4 (195h) 1-2 1-3 1-3 1-2 0-3 2-3 1-2 1-4 1-1 1-4 0-1 1955 2-6-1 1-4 (195h) 1-2-1 2-2-1 0-4 2-2-1 2-3 0-4 0-2-1 2-4 0-2 1-4 1-0-1 1956 3-6 3-2 (187h) 0-4 1-3 2-3 2-2-1 0-1 1-2 3-2-1 0-1 3-5 0-3 3-1 0-2 1957 4-4-1 2-3 (4th) 2-2 1-3 3-2 2-1 0-1 4-4 0-1 3-5 0-3 3-1 0-2 1958 4-5 2-3 (4th) 2-2 1-3 3-2 2-1 0-1 4-4 0-1 4-4 2-1 1-3 1-1 1959 4-5 1-4 (4th) 3-1 2-3 2-2 2-1 1-1 3-4 4-5 2-7 2-3 0-1 1960 2-7 2-3 (4th) 0-4 1-3 1-4 0-3 2-1 0-6 4-5 2-7 2-0 2-3 0-2 1961 4-4 1-3 1-4 1-2 3-2-1 1-2 3-2-1 1-2 3-2-1 4-4-1 1-1-1 1-3 2-0 1962 5-3-1 3-2 (3rd) 3-2 4-1 2-3 2-1 1-1 2-2 3-1-1 5-3-1 2-1 2-1 1-1 1-3 2-0 1964 6-4 3-2 (3rd) 3-2 4-1 3-2 1-2 2-2 4-2 6-4 1-1 4-1 1-2 1-1 1-2 1-1 1-2								-							0-2							
1955 26-1 1.4 (15th) 1.2-1 2.2-1 0.4 2.1-1 1.0 1.6-1			, ,																			
1957 44-1 2-3 (4th) 2-1-1 2-3 2-1-1 2-3 2-1-1 1-2 3-2-1 2-3 2-1-1 2-3 2-1-1 3-1 0-2 2-1 1958 4-5 2-3 (4th) 3-1 2-3 2-2 2-3 2-1 1-1 3-4 2-3 2-3 2-3 2-1 1-1 3-4 2-3 2-3 2-3 2-1 1-1 3-4 2-3 2-3 2-3 2-3 2-1 2-3 0-1 2-3 2-1 1-1 3-4 2-3 2	1955	2-6-1	1-4 (t5th)		2-2-1	0-4			2-1-1	1-0	1-6-1					0-2-1	2-4		0-2	1-4	1-0-1	
1958 4-5			. ,																			
1960 2-7 2-3 (4th) 0-4 1-3 1-4 1-2 0-3 2-1 0-6 1-2 1-2 3-2-1 1-2 1-2 3-2-1 1-2 1-2 3-2-1 1-2 1-2 3-2-1 1-2 1																						
1961 4-4-1 2-3 (4th) 2-1-1 2-3 2-1-1 2-2-1 1-2 3-2-1 4-4-1 1-1-1 1-3 2-0 1962 5-3-1 3-2 (3rd) 2-1-1 3-0-1 2-3 2-1 1-1-1 2-2 3-1-1 5-3-1 - 2-1 2-1-1 1-1 1963 9-1 5-0 (1st) 4-1 6-0 3-0 0-1 - 2-1 4-1 5-0 9-1 - 3-0 3-0 3-1 1964 6-4 3-2 (3rd) 3-2 4-1 2-3 1-2 2-2 4-2 3-2 4-1 6-4 - 1-1 4-1 1-2 - 1965 7-3 4-1 (2rd) 3-2 4-1 3-2 0-1 3-2 3-2 4-1 6-4 - 1-1 4-1 1-2 - 1965 7-3 4-1 (2rd) 3-2 4-1 3-2 0-1 - 0-2 2-2 5-2 7-3 - 2-0 4-1 1-2 - 1967 4-6 2-3 (13rd) 2-3 0-5 4-1 1-1 2-4 2-2 4-6 - 2-1 2-2 0-3 - 1968 2-8 2-3 (13rd) 0-5 2-2 0-5 0-1 - 1-2 2-4 0-4 0-1 2-7 - 0-2 1-3 1-3 - 1969 0-10 0-5 (6th) 0-5 0-6 0-4 0-2 0-6 0-4 0-01 0-0 0-5 (6th) 0-5 0-6 0-4 0-2 0-6 0-4 1-0 1-7-1 - 0-2 1-3-1 1-2 - 1971 1-8-1 1-4-1 (7th) 0-4 1-4-1 0-4 0-5-1 1-4 0-4-1 1-1 4-2 0-4 0-4 1- 1-8-1 1-4-1 (7th) 0-4 1-4-1 0-4 0-5-1 1-4 0-4-1 1-1 8-1 0-2 0-4-1 1-2 0-1 1-2 1-1 1-2 0-1 1-3 1-3 1-3 1-1 1-3 1-3 1-3 1-3 1-3 1			, ,																			
1963 9-1 5-0 (1st) 4-1 6-0 3-0 0-1 - 2-1 4-1 5-0 9-1 - 3-0 3-0 3-1 - 1964 6-4 3-2 (3rd) 3-2 4-1 2-3 1-2 2-2 4-2 6-4 - 1-1 4-1 1-2 - 1965 7-3 4-1 (2rd) 3-2 4-1 3-2 3-2 4-1 3-2 4-1 7-3 - 2-0 4-1 1-2 - 1966 7-4 5-0 (1st) 2-4 4-1 3-2 0-1 - 0-2 2-2 5-2 7-4 1-1 4-1 2-2 - 1967 4-6 2-3 ((3rd) 2-3 0-5 4-1 1-1 1-2 2-4 0-4 7-4 1-1 4-1 2-2 0-3 - 1968 2-8 2-3 ((3rd) 0-5 2-2 0-5 0-1 - 1-2 2-4 0-4 0-1 2-7 - 0-2 1-3 1-3 - 1969 0-10 0-5 (6th) 0-5 0-6 0-4 0-2 0-6 0-4 0-10 0-0 0-2 0-4 0-4 - 1970 2-7-1 1-4-1 (5th) 1-3 0-5 2-2 1 0-2 1-1 1-2 1-1 1-5 1-1 1-1 1-1 1-2 1-1 1-2 1-1 1-1			, ,																			
1964 6-4 3-2 (3rd) 3-2 4-1 2-3 1-2 2-2 4-2 6-4 - 1-1 4-1 1-2 - 1965 7-3 4-1 (2nd) 3-2 4-1 3-2 3-2 4-1 3-2 4-1 7-3 - 2-0 4-1 1-2 - 1966 7-4 5-0 (1st) 2-4 4-1 3-2 0-1 - 0-2 2-2 5-2 7-4 1-1 4-1 2-2 - 1966 7-4 5-0 (1st) 2-4 4-1 3-2 0-1 - 0-2 2-2 5-2 7-4 1-1 4-1 2-2 - 1966 7-4 5-0 (1st) 2-4 4-1 3-2 0-1 - 0-2 2-2 5-2 7-4 1-1 4-1 2-2 - 1966 7-4 5-0 (1st) 2-4 4-1 3-2 0-1 - 0-2 2-2 5-2 7-4 1-1 4-1 2-2 - 1969 7-4 5-2 (1st) 2-4 4-1 3-2 0-1 - 0-2 2-2 5-2 4-6 2-1 2-2 0-3 - 1968 2-8 2-3 (13rd) 0-5 2-2 0-5 0-1 - 1-1 2-2 2-4 0-4 0-1 0-1 2-7 - 0-2 1-3 1-3 - 1969 0-10 0-5 (6th) 0-5 0-6 0-4 0-2 0-6 0-4 0-2 1-2 1-2 1-5 0-10 0-5 (6th) 1-3 0-5 2-2-1 0-2-1 1-2-1 1-5 0-10 0-5 (6th) 1-3 0-5 2-2-1 0-2-1 1-2-1 1-5 0-10 0-5 (6th) 1-3 0-5 2-2-1 0-2-1 1-2-1 1-5 1-0 1-7-1 - 0-2 0-2 0-4 0-4 1971 1-8-1 1-4-1 (7th) 0-4 1-4-1 0-4 0-5-1 1-4 0-4-1 1-0 1-7-1 - 0-2 0-2 0-4-1 1-2 - 1972 4-6 2-4 (5th) 2-2 2-3 2-3 2-3 2-3 2-3 2-1 4-3-2 2-2 1- 4-6 0-1 1-2 3-1 0-3 2-1 1-2 1-1 1-1			` '																			
1965 7-3 4-1 (2nd) 3-2 4-1 3-2 3-2 4-1 3-2 4-1 7-3 2-0 4-1 1-2 1966 7-4 5-0 (1st) 2-4 4-1 3-2 0-1 - 0-2 2-2 5-2 7-4 1-1 4-1 2-2 1967 4-6 2-3 (13rd) 2-3 0-5 4-1 1-1 1-2 2-4 0-4 7-4 1-1 4-1 2-2 1968 2-8 2-3 (13rd) 0-5 2-2 0-5 0-1 1-2 2-4 0-4 0-1 2-7 0-2 1-3 1-3 1969 0-10 0-5 (6th) 0-5 0-6 0-4 0-2 0-6 0-4 0-2 0-6 0-4 0-1 0-1 0-1 0-2 0-2 0-4 0-4 0-4 1-1 1-2 1-1 1-2 1-1 1-8 1 1-4-1 (7th) 0-4 1-4-1 0-4 0-5-1 1-4 0-4-1 1-8 1 0-2 0-4-1 1-2 1971 1-8-1 1-4-1 (7th) 0-4 1-4-1 0-4 0-5-1 1-4 0-4-1 1-8 1 0-2 0-4-1 1-2 1973 3-7 3-3 (13rd) 0-4 3-3 0-4 1-4 2-4 1-3 4-6 1-2 3-1 0-3 1973 3-7 3-3 (13rd) 0-4 3-3 0-4 1-4 2-4 1-3 6-4-1 1-0 1-7-1 2- 2- 3-1 1-2 1-1 1-2			` '																			
1967			4-1 (2nd)	3-2	4-1	3-2			-	3-2	4-1						7-3		2-0	4-1	1-2	
1968 2-8 2-3 (t3rd) 0-5 2-2 0-5 0-1 - 1-2 2-4 0-4 0-1 2-7 - 0-2 1-3 1-3 - 1969 0-10 0-5 (6th) 0-5 0-6 0-4 0-2 0-6 0-4 0-2 0-6 0-4 0-10 0-5 (6th) 0-5 0-6 0-4 0-4 - 0-1970 2-7-1 1-4-1 (5th) 1-3 0-5 2-2-1 0-2-1 1-2-1 1-5 0-10 1-7-1 - 0-2 1-3-1 1-2 1-3-1 1-2 1-3-1 1-4-1 (7th) 0-4 1-4-1 0-4 1-4-1 0-4 1-4-1 0-4 1-4-1 0-4 1-4-1 0-4 1-4-1 0-4-1 1-4-1 1-4-1 0-4-1 1-4-1 0-4-1 1-4-1 0-4-1 1-4-1 0-4-1 1-4-1 0-4-1 1																						
1970 2-7-1 1-4-1 (5th) 1-3 0-5 2-2-1 0-2-1 1-2-1 1-5 1-0 1-7-1 0-2 1-3-1 1-2 1971 1-8-1 1-4-1 (7th) 0-4 1-4-1 0-4 0-5-1 1-4 0-4-1 18-1 1-2 1-8-1 1-8-1 1-4-1 (7th) 0-4 1-4-1 0-4 0-5-1 1-4 0-4-1 18-1 1-2 0-2 0-4-1 1-2 1972 4-6 2-4 (5th) 2-2 2-3 2-3 3-2 1-4 3-2 4-6 1-2 3-1 0-3 1973 3-7 3-3 (13rd) 0-4 3-3 0-4 1-4 2-4 1-3 3-7 0-3 1-3 2-1 1974 7-3 4-2 (13rd) 3-1 5-1 2-2 1-1 4-2 3-1 6-4-1 11-1 2-2 3-1 1975 6-4-1 3-3 (13rd) 3-1-1 3-2 3-2-1 2-1-1 5-2-1 1-2 6-4-1 11-1 2-2 3-1 1976 5-6 4-2 (13rd) 1-4 3-3 2-3 0-2 4-2 1-4 5-6 1-2 1-4 3-0 1977 6-3-1 3-2-1 (4th) 3-1 4-0-1 2-3 1-2-1 3-1 3-2-1 6-3-1 3-3 (13rd) 4-1 4-2 3-2 1-0 6-1 2-2 6-3-1 3-3 (13rd) 4-1 4-2 3-2 1-3 4-1 3-3 3 6-5- 1-3 3-3 (13rd) 4-1 4-2 3-2 1-3 4-1 3-3 3 6-5 1-3 2-2 3-1 3-0 1981 3-5-2 0-3 (4th) 3-5-2 2-2 1-3-2 1-3-2 1-5-1 1-0-1 6-5 1-2 1-2 1-2 1-1-1 1-1 1-1 1985 6-4-1 2-2-1 (2nd) 4-4 3-1 3-4 1-0 2-4 4-1 6-5 3-0 2-3 1-2 1984 6-3-1 1-1-1 (3rd) 5-2 3-1-1 3-2 1-2-1 6-3 0-1-1 6-6-1 1-0 2-1-1 1-2 2-1 1985 6-4-1 2-2-1 (2nd) 4-2 2-2-1 4-2 1-2-1 6-3 0-1-1 6-6-1 1-0 2-1-1 1-2 2-1 1985 6-4-1 2-2-1 (2nd) 4-2 2-2-1 4-2 1-2-1 6-3 0-1-1 6-6-1 1-0 2-1-1 1-2 2-1 1985 6-4-1 2-2-1 (2nd) 4-2 2-2-1 4-2 1-2-1 6-3 0-1-1 6-6-1 1-0 2-1-1 1-2 2-1 1-1-1 1-1 1-1 1-1 1-1 1-1	1968	2-8	2-3 (t3rd)	0-5	2-2	0-5	0-1		1-2	2-4	0-4					0-1	2-7		0-2	1-3	1-3	
1971			, ,																			
1973 3-7 3-3 (t3rd) 0-4 3-3 0-4 1-4 2-4 1-3 3-7 0-3 1-3 2-1 1974 7-3 4-2 (t3rd) 3-1 5-1 2-2 1-1 4-2 3-1 7-3 2-1 3-1 2-1 1975 6-4-1 3-3 (t3rd) 3-1-1 3-2 3-2-1 2-1-1 5-2-1 1-2 6-4-1 1-1-1 2-2 3-1 1976 5-6 4-2 (t3rd) 1-4 3-3 2-3 0-2 4-2 1-4 6-6-1 1-2 1-4 3-0 1977 6-3-1 3-2-1 (4th) 3-1 4-0-1 2-3 1-2-1 3-1 3-2-1 6-3-1 3-0 1-2-1 2-1 1978 8-3 6-0 (1st) 2-3 4-1 4-2 1-0 6-1 2-2 8-3 2-2 3-1 3-0 1979 7-4 3-3 (t3rd) 4-1 4-2 3-2 1-3 4-1 3-3 6-5 1-3 2-2 3-1 3-0 1980 6-5 5-1 (2nd) 1-4 3-2 3-3 3-1 5-1 1-4 6-5 1-3 2-2 3-0 1981 3-5-2 0-3 (4th) 3-5-2 2-2 1-3-2 1-3-2 1-5-1 1-0-1 3-5-2 1-2 1-2-1 1-1-1 1982 5-6 1-2 (3rd) 4-4 3-2 2-4 1-10 2-4 3-2 6-3-1 3-0 2-3 1-2 1984 6-3-1 1-1-1 (3rd) 5-2 3-1-1 3-2 1-2-1 5-2 1-1-1 6-3-1 3-1-1 2-1 1-1 1985 6-4-1 2-2-1 (2nd) 4-2 2-2-1 4-2 1-2-1 6-3 0-1-1 6-4-1 1-0 2-1-1 1-2 2-1 1985 6-4-1 2-2-1 (2nd) 4-2 2-2-1 4-2 1-2-1 6-3 0-1-1 6-4-1 1-0 2-1-1 1-2 2-1 1985 6-4-1 2-2-1 (2nd) 4-2 2-2-1 4-2 1-2-1 1-2-1 1-1-1	1971	1-8-1	1-4-1 (7th)	0-4	1-4-1	0-4			0-5-1	1-4	0-4-1						1-8-1		0-2	0-4-1	1-2	
1974 7-3 4-2 (t3rd) 3-1 5-1 2-2 1-1 4-2 3-1 7-3 2-1 3-1 2-1 1975 6-4-1 3-3 (t3rd) 3-1-1 3-2 3-2-1 2-1-1 5-2-1 1-2 6-4-1 1-1-1 2-2 3-1 1976 5-6 4-2 (t3rd) 1-4 3-3 2-3 0-2 4-2 1-4 5-6 1-2 1-4 3-0 1977 6-3-1 3-2-1 (4th) 3-1 4-0-1 2-3 1-2-1 3-1 3-2-1 5-6 1-2 1-4 3-0 1978 8-3 3-0 (0.1st) 2-3 4-1 4-2 1-0 6-1 2-2 8-3 2-2 3-1 3-0 1979 7-4 3-3 (t3rd) 4-1 4-2 3-2 1-3 4-1 3-3 6-5 1-3 2-2 2-1 1980 6-5 5-1 (2nd) 1-4 3-2 3-3 3-1 5-1 1-4 6-5 1-3 2-2 3-0 1981 3-5-2 0-3 (4th) 3-5-2 2-2 1-3-2 1-3 2-2 1-5-1 1-0-1 5-6 2-2 3-2 0-2 1-2-1 1-1-1 1982 5-6 1-2 (3rd) 4-4 3-2 3-4 1-1 2-4 3-2 1-1 2-4 3-2 5-6 2-2 3-2 0-2 1-2-1 1-1-1 1-1 1-1 1-1 1-1 1-1 1-1 1																						
1975 6-4-1 3-3 (t3rd) 3-1-1 3-2 3-2-1 2-1-1 5-2-1 1-2 6-4-1 1-1-1 2-2 3-1 1976 5-6 4-2 (t3rd) 1-4 3-3 2-3 0-2 4-2 1-4 5-6 1-2 1-4 3-0 1977 6-3-1 3-2-1 (4th) 3-1 4-0-1 2-3 1-2-1 3-1 3-2-1 5-6 1-2 1-4 3-0 1978 8-3 6-0 (1st) 2-3 4-1 4-2 1-0 6-1 2-2 8-3 2-2 3-1 3-0 1979 7-4 3-3 (t3rd) 4-1 4-2 3-2 1-3 4-1 3-3 6-5 1-3 2-2 2-1 1980 6-5 5-1 (2nd) 1-4 3-2 3-3 3-1 5-1 1-4 6-5 1-3 2-2 3-0 1981 3-5-2 0-3 (4th) 3-5-2 2-2 1-3-2 1-3-2 1-5-1 1-0-1 5-6 2-2 3-2 0-2 1-2-1 1-1-1 1982 5-6 1-2 (3rd) 4-4 3-2 3-4 1-1 2-4 3-2 1-1 2-4 3-2 6-5 3-0 2-3 1-2 1984 6-3-1 1-1-1 (3rd) 5-2 3-1-1 3-2 2-1 1-5-2 1-1-1 6-5-1 3-0 2-3 1-2 1984 6-3-1 1-1-1 (3rd) 5-2 3-1-1 3-2 2-1 1-2-1 6-3 0-1-1 6-4-1 1-0 2-1-1 1-2 2-1 1985 6-4-1 2-2-1 (2nd) 4-2 2-2-1 4-2 1-2-1 6-3 0-1-1 6-6-1 1-0 2-1-1 1-2 2-1 1985 6-4-1 2-2-1 (2nd) 4-2 2-2-1 4-2 1-2-1 6-3 0-1-1 6-6-1 1-0 2-1-1 1-2 2-1 1-2-1 1-1-1 6-6-1 1-0 2-1-1 1-2 2-1 1985 6-4-1 2-2-1 (2nd) 4-2 2-2-1 4-2 1-1-2-1 6-3 0-1-1 6-6-1 1-0 2-1-1 1-2 2-1 1-1-1 1-2 2-1 1-1-1 1-2 1-1 1-1																						
1977 6-3-1 3-2-1 (4th) 3-1 4-0-1 2-3 1-2-1 3-1 3-2-1 6-3-1 3-0 1-2-1 2-1 1978 8-3 6-0 (1st) 2-3 4-1 4-2 1-10 6-1 2-2 1-0 6-1 2-2 8-3 2-2 3-1 3-0 1979 7-4 3-3 (t3rd) 4-1 4-2 3-2 1-3 4-1 3-3 1980 6-5 5-1 (2nd) 1-4 3-2 3-3 3-1 5-1 1-4 1981 3-5-2 0-3 (4th) 3-5-2 2-2 1-3-2 1-3-2 1-5-1 1-0-1 3-5-2 1-2 1-2-1 1-1-1 1-1 1-1 1-1 1-1 1-	1975	6-4-1	3-3 (t3rd)	3-1-1	3-2	3-2-1		-	2-1-1	5-2-1	1-2						6-4-1		1-1-1	2-2	3-1	
1978 8-3 6-0 (1st) 2-3 4-1 4-2 1-0 6-1 2-2 8-3 2-2 3-1 3-0 1979 7-4 3-3 (13rd) 4-1 4-2 3-2 1-3 4-1 3-3 7-4 3-1 2-2 2-1 1980 6-5 5-1 (2nd) 1-4 3-2 3-3 3-1 5-1 1-4 6-5 1-3 2-2 3-0 1981 3-5-2 0-3 (4th) 3-5-2 2-2 1-3-2 1-3-2 1-5-1 1-0-1 5-6 2-2 3-2 0-2 1982 5-6 1-2 (3rd) 4-4 3-2 2-4 1-1 2-4 3-2 1-0 2-4 4-1 6-5 3-0 2-3 1-2 1984 6-3-1 1-1-1 (3rd) 5-2 3-1-1 3-2 2-1 1-2-1 5-2 1-1-1 6-3-1 3-1-1 2-1 1-1 1985 6-4-1 2-2-1 (2nd) 4-2 2-2-1 4-2 1-2-1 6-3 0-1-1 6-3-1 1-0 2-1-1 1-2 2-1 1-2 2-1 1-2-1 1-2-1 1-2 2-1 1-1-1 1-2 2-1 1-1-1 1-2 2-1 1-1-1 1-2 2-1 1-1-1 1-2 2-1 1-1-1 1-2 2-1 1-1-1 1-2 2-1 1-2-1								-														
1980 6-5 5-1 (2nd) 1-4 3-2 3-3 3-1 5-1 1-4 6-5 1-3 2-2 3-0 1981 3-5-2 0-3 (4th) 3-5-2 2-2 1-3-2 1-3-2 1-5-1 1-0-1 3-5-2 1-2 1-2-1 1-1-1 1982 5-6 1-2 (3rd) 4-4 3-2 2-4 1-1 2-4 3-2 5-6 2-2 3-2 0-2 1983 6-5 2-1 (2nd) 4-4 3-1 3-4 1-0 2-1 5-2 1-1-1 6-5 3-0 2-3 1-2 1984 6-3-1 1-1-1 (3rd) 5-2 3-1-1 3-2 2-1 1-5-2 1-1-1 6-3-1 3-1-1 2-1 1-1 1985 6-4-1 2-2-1 (2nd) 4-2 2-2-1 4-2 1-2-1 6-3 0-1-1 6-4-1 1-0 2-1-1 1-2 2-1	1978	8-3	6-0 (1st)	2-3	4-1	4-2			1-0	6-1	2-2						8-3		2-2	3-1	3-0	
1981 3-5-2 0-3 (4th) 3-5-2 2-2 1-3-2 1-3-2 1-5-1 1-0-1 3-5-2 1-2 1-2-1 1-1-1 1982 5-6 1-2 (3rd) 4-4 3-2 2-4 1-1 2-4 3-2 5-6 2-2 3-2 0-2 1983 6-5 2-1 (2nd) 4-4 3-1 3-4 1-0 2-4 4-1 6-5 3-0 2-3 1-2 1984 6-3-1 1-1-1 (3rd) 5-2 3-1-1 3-2 2-1 1-1 5-2 1-1-1 6-3-1 3-1-1 2-1 1-1 1985 6-4-1 2-2-1 (2nd) 4-2 2-2-1 4-2 1-2-1 6-3 0-1-1 6-4-1 1-0 2-1-1 1-2 2-1																						
1983 6-5 2-1 (2nd) 4-4 3-1 3-4 1-0 2-4 4-1 6-5 3-0 2-3 1-2 1984 6-3-1 1-1-1 (3rd) 5-2 3-1-1 3-2 2-1-1 5-2 1-1-1 6-3-1 3-1-1 2-1 1-1 1985 6-4-1 2-2-1 (2nd) 4-2 2-2-1 4-2 1-2-1 6-3 0-1-1 6-4-1 1-0 2-1-1 1-2 2-1	1981	3-5-2	0-3 (4th)	3-5-2	2-2	1-3-2			1-3-2	1-5-1	1-0-1						3-5-2		1-2	1-2-1	1-1-1	
1984 6-3-1 1-1-1 (3rd) 5-2 3-1-1 3-2 2-1-1 5-2 1-1-1 6-3-1 3-1-1 2-1 1-1 1985 6-4-1 2-2-1 (2nd) 4-2 2-2-1 4-2 1-2-1 6-3 0-1-1 6-4-1 1-0 2-1-1 1-2 2-1																						
1985 6-4-1 2-2-1 (2nd) 4-2 2-2-1 4-2 1-2-1 6-3 0-1-1 6-4-1 1-0 2-1-1 1-2 2-1			, ,																			
1980 3-7 1-5 (Total) 2-7 U-5 3-7 2-1 1-5 2-7 3-7 1-3 1-3 1-1	1985	6-4-1	2-2-1 (2nd)	4-2	2-2-1	4-2		-	1-2-1	6-3	0-1-1						6-4-1	1-0	2-1-1	1-2	2-1	
1987 5-6 3-3 (t3rd) 2-3 3-2 2-4 2-5 4-4 1-2 5-6 2-2 2-2 1-2	1986 1987	3-7 5-6	1-5 (t6th) 3-3 (t3rd)	2-2 2-3	0-5 3-2	3-2 2-4		-	2-1 2-5	1-5 4-4	2-2 1-2						3-7 5-6		1-3 2-2	1-3 2-2	1-1 1-2	
1988 5-5 4-2 (t2nd) 1-3 3-2 2-3 1-3 3-2 2-3 5-5 2-2 1-3 2-0	1988	5-5	4-2 (t2nd)	1-3	3-2	2-3			1-3	3-2	2-3						5-5		2-2	1-3	2-0	
1989 10-3 5-1 (1st) 5-2 6-0 4-3 3-1 6-2 4-1 10-3 5-0 3-1 2-1 0-1 1990 9-3 5-1 (t1st) 4-2 6-1 3-2 2-2 5-1 4-2 9-3 4-1 4-0 1-2																						
1990 9-3 5-1 (1st) 4-2 6-1 3-2 2-2 5-1 4-2 9-3 4-1 4-0 1-2 1991 6-4-1 3-3 (4th) 3-1-1 4-2 2-2-1 2-2-1 4-3 2-1-1 6-4-1 0-1 2-0-1 3-1 1-2			, ,																			
Missouri State did not sponsor a team in 1913, 1943 or 1944	Missour	ri State did n	ot sponsor a team i	in 1913, 19	43 or 1944																	



Year	Overall	Conf/Place	Non-Conf	Home	Away	Neut	OT	7pts	Day	Night	Mon	Tue	Wed	Thu	Fri	Sat	Aug.	Sept.	Oct.	Nov.	Dec.
1992	6-5	4-2 (t2nd)	2-3	5-0	1-5			3-3	4-2	2-3						6-5		2-2	3-1	1-2	
1993	7-4	4-2 (t2nd)	3-2	5-1	2-3			2-2	5-1	2-3						7-4		2-2	3-2	2-0	
1994	4-7	2-4 (t5th)	2-3	2-4	2-3		0-1	3-3	4-2	0-5						4-7		0-3	2-3	2-1	
1995	4-7	1-5 (7th)	3-3	2-4	2-3		0-2	1-5	3-3	1-4						4-7		1-4	1-3	2-0	
1996	7-4	3-2 (t2nd)	4-2	3-2	4-2		0-1	2-4	3-2	4-2						7-4	0-1	4-0	2-1	1-2	
1997	5-6	3-3 (4th)	2-3	3-3	2-3			2-2	3-4	2-2				0-1		5-5	0-1	2-1	3-1	0-3	
1998	5-6	3-3 (t3rd)	2-3	3-3	2-3			2-4	3-5	2-1						5-6		1-2	3-2	1-2	
1999	5-6	2-4 (t4th)	3-2	4-2	1-4			0-4	3-4	2-2						5-6		2-2	1-3	2-1	
2000	5-6	2-4 (t5th)	3-2	4-2	1-4		0-1	1-3	4-3	1-3						5-6		1-3	2-2	2-1	
2001	6-5	3-4 (5th)	3-1	3-2	3-3			1-1	4-4	2-1						6-5		2-2	1-3	3-0	
2002	4-7	1-6 (8th)	3-1	3-3	1-4		0-1	2-4	2-5	2-2				1-0		3-7	1-0	2-2	1-3	0-2	
2003	4-7	1-6 (7th)	3-1	3-2	1-5			1-3	1-3	3-4				1-0		3-7	1-0	2-1	0-4	1-2	
2004	6-5	3-4 (4th)	3-1	5-2	1-3			5-2	2-4	4-1				1-0		5-5		3-1	2-3	1-1	
2005	4-6	2-5 (7th)	2-1	4-1	0-5		0-1	2-1	2-5	2-1						4-6		2-1	2-3	0-2	
2006	2-9	1-6 (t7th)	1-3	2-4	0-5			1-4	1-5	1-4						2-9		1-4	0-4	1-1	
2007	6-5	2-4 (t5th)	4-1	5-1	1-4			2-0	3-4	3-1				2-0		4-5	1-0	2-2	2-2	1-1	
2008	4-7	3-5 (t6th)	1-2	1-4	3-3		1-0	2-1	3-6	1-1				0-1		4-6		1-2	2-2	1-3	
2009	6-5	4-4 (t5th)	2-1	3-3	3-2			2-1	4-4	2-1						6-5		2-2	3-2	1-1	
2010	5-6	4-4 (t3rd)	1-2	5-0	0-6		0-2	2-2	5-4	0-2					1-0	4-6		1-2	3-2	1-2	
2011	2-9	2-6 (t7th)	0-3	0-4	2-5		0-1	1-3	1-5	1-4						2-9		0-4	1-4	1-1	
2012	3-8	3-5 (8th)	0-3	2-3	1-5			2-2	3-5	0-3						3-8		0-5	3-1	0-2	
2013	5-7	5-3 (t2nd)	0-4	3-3	2-4			0-5	4-4	1-3				0-1		5-6	0-1	1-3	2-2	2-1	
2014	4-8	1-7 (8th)	3-1	2-3	2-5			2-3	1-6	3-2				1-0		3-8	1-0	2-1	1-3	0-4	
2015	1-10	0-8 (10th)	1-2	1-4	0-6			0-0	1-7	0-3						1-10		1-2	0-5	0-3	
2016	4-7	2-6 (t8th)	2-1	2-3	2-4			2-1	2-6	2-1				1-0		3-7		2-1	2-3	0-3	
2017	3-8	2-6 (t8th)	1-2	2-3	1-5			1-0	3-8							3-8		1-4	1-2	1-2	
2018	4-7	2-6 (9th)	2-1	3-3	1-4			2-1	4-6	0-1				1-1		3-6	0-1	3-0	1-4	0-3	
2019	1-10	1-7 (t9th)	0-3	0-5	1-5		1-0	1-1	1-8	0-2						1-10	0-1	0-2	1-3	0-4	
2020-2	21 5-5	5-1 (t1st)	0-4	2-2	3-3			4-1	5-2	0-3						5-5	0-0	0-2	0-1	(Sprir	ng 5-2)
2021	8-4	6-2 (2nd)	2-2	5-1	3-3			2-3	5-3	3-1						8-4		2-1	3-2	3-1	
Total	483-528-3		5-261-21		76-304-1		2-10		43-359-2		1-2		2-2		8-89-16		5-6		6-231-1		0-3
		228-268-18	30	7-220-23		0-4	14	46-187-3	39	140-169-	11	2-1		22-16-3	3	58-410-20		133-133-8	14	14-154-1	5

All-Time MSII Cantains

1969

Fred Harle, Dennis Darnell

Bill Endres, Clark Kynion Mike Cluck, Stan Rinker

Au	i-Tillie M30 Captali	15	
1909	Harry Knight	1971	Tim Tate, Larry Dickerson
1910	Otis Burton	1972	Frank Miller, Bob Gillis, Steve Jennings
1911	Scott Smith	1973	Tom McIntyre, John Sheldon, Tom Mullen, Mike Brown
1912	Luther Adamson	1974	Dave Preston, Brent Boehringer, Sonny Hopson,
1914	George Danenhour		Bill Donegan
1915	Earl Ğreer	1975	Roy Shoffer, Derk Ralls, Kent Stringer,
1916	Lester Barnard		Mark Matheson
1917	Red Oliver	1976	Gino Travline, Stan Wallace
1918	Max Cherry	1977	Tom Hamilton, Dennis Heim
1919	Matt Greer	1978	Morgan Trokey, Craig Weldy
1920	Victor Reaves	1979	Rick Suchenski, Mitch Ware
1921	Virgil Cheek	1980	Steve Newbold, Dennis O'Hagan
1922	Paul Matthews	1981	Tim Bauer, John Harvey
1923	Efton Henderson	1982	Darrin Newbold, Keith Odehnal
1924	John Phillips	1983	William Bates, Mike Panko
1925	Burl Henderson	1984	Mike Armentrout, Cornelius Blow, Johnny Longstreet
1926	Oliver Davis	1985	Kevin Bor, Keith Williams
1927	Herbert Austin	1986	David Heim, Chris Tayrian
1928	Jeff Wise	1987	Ken Braden, Preston Estes, Bill Norton, Matt Soraghan
1929	Eugene Scafe	1988	Doug Gardner, Scott Hartwig
1930	Carl Dunham	1989	Mark Christiansen, Tony Gilbert, Craig Phillips
1931	Burnard Parker	1990	Doug Adams, Chris Reed, DeAndre Smith
1932	Lonnie Adams	1991	Tim McDuffey, Marcus Shipp,Bill Walter
1933	Bert Smith	1992	Derek Cooper, Damon Frost, Matt Irvin, Rick Perry
1934	Walton Harmon	1993	David Dow, Bobby Godwin
1935	Marion Berry	1994	Dan Eason, Jerry Feeny
1936	Clell Spradling	1995	DeLaun Fowler, Kyle Geller, Luke Hake, Willie Parks,
1937	Carl Fox, Max Richesin		Phil Perkins, Tom Procter
1947	Fred Chaffin, Orvis Sigler	1996	Michael Cosey, Earenest Grayson, Mike Miano,
1948	Dick Kerin, Homer Martin		Jeremy Hoog, Paxton Parker, Travis Richardson
1949	Ray Forsythe, Don Provance	1997	Corey Brunsvold, Brad Duke, Jeremy Hoog,
1950	Ralph Harrison, Henry May		Jake Jacobsmeyer, Brad Kubik, Jason Whittle
1951	Paul Lees, Bob Latarola	1998	Tony Flint, Derek Jensen, Michael Holloway, Corky Martin
1952	John Batten, Don Simmons	1999	Shawn Lockhart, Corky Martin, Jay Rodgers, Brad St. Louis
1953	Merrill Rogers	2000	Luis Almanzar, Jeff Hewitt, Matt White, Brent Withers
1954	Robert Jennings, Ralph Colby, Jack Clingan	2001	P.J. Jones, Austin Moherman, Rod Pickett, Demetrius Smith,
1955	Ron Whitaker, Tom Finan	0000	Enoch Smith
1956	Charles Cleland, Jim Toler	2002	Crockett Ladd, Jeff Bristol, Daryl Warren, Colin Johnson
1957	Bill Kaczmarek, Bob Riddels	2003	Darryl Robinson, Kailan Williams, Brad Durham,
1958	Dan Atha, Steve Rule, George Ballard	0004	Nate Schurman
1959	Charles Finley, Dale Cramer	2004	Travis Brown, Brad Durham, Torre Endsley, Steven Rush
1960	Kay Holaday, Art Giacomin	2005	A.J. Porter, Steve Kohenskey, Sid Rone, Kevin Sears,
1961	Al Cummins, Bill Howell, Darrel McFerron	0000	Jon Scifres
1962	George Sample, Irv Kappler	2006	Jason Anthony, Derrick Byrd, Steve Kohenskey,
1963	Jerry Boyer, Charles Wade	0007	Justin Williamson
1964	Paul Krebs, Eldo Perry	2007	Marcus Colbert, Gerald Davis, Jeron Poole, David Tillman
1965	Wally Dawson, Cornelius Perry, Dan Young	2008	Chris Brehmer, Jeremy Dawson, Cody Kirby, Roger Wright
1966	Bill Stringer, Dennis Scott	2009	Cedric Alvis, David Arkin, Clay Harbor, Cody Kirby,
1967	Tom Gold, Sam McDowell, Richard Pickering	0040	Skylar Smith
1968	Fred Harle Dennis Darnell	2010	David Arkin, Cody Kirby, Waylon Richardet, Skylar Smith

2010

Antoine Wilkinson

Chris Douglas, David Ingram, Stephen Johnston, Mikel Ruder, Travis Simmons 2012 Nate Davis, Cadarrius Dotson, Tevan Ferguson, Randy Richards, Matt Thayer
Zack Cooley, Tevan Ferguson, Caleb Schafflitzel, Matt Swan
Andrew Beisel, Zack Cooley, Kierra Harris,
Robert Booker, Caleb Schafflitzel
James Barnes, Eric Christophel, Dylan Cole 2013 2014 Dylan Cole, Malik Earl, Riley Shantz Jared Beshore, Malik Earl, Erik Furmanek, Colby Isbell Jared Beshore, McNeece Egbim, Peyton Huslig, Jordan 2016 2017 Turner
2019 McNeece Egbirn, Peyton Huslig, Titus Wall
2020-21 Daniel Allen, Kevin Ellis, Jaden Johnson, Zack Sanders,
Damoriea Vick, Titus Wall
2021 Landon Bebee, Kevin Ellis, Titus Wall

2011



Titus Wall (2019-2021) is the only three-time captain in program history. After 48 games with the Bears, the safety from Plano, Texas went on to sign a free agent deal with the Calgary Stampeders of the CFL.

David Arkin, Cody Kirby, Waylon Richardet, Skylar Smith,



Year-by-Year Team Statistics

rear (Record)	1st Dwn	Rushes	Rush Yds.	Cmp-Att-Int	Pass Yds	Plays	Total Off	Punt Avg	Fum-Lost	Pen-Yds.	TD	PAT	FG	Pts.
961 (4-4-1)	_	496	1869	31-77-4	265	573	2134	31.9	14	_	16	10	0	109
Opponents		391	1439	46-128-10	605	519	2044		14	_	15	8	0	100
062 (5-3-1)	134	539	2000	38-95-11	565	634	2565	36.0	25	_	26	19	0	177
Opponents	96 175	387 582	1514	42-122-15	459 627	509 684	1973 3058	40.8	19 15	_	20 38	15 32	1 1	138 265
963 (9-1) Opponents	113	440	2431 1311	46-102-4 73-173-21	825	613	2136	40.6	16	_	9	4	1	61
964 (6-4)	150	495	2205	49-103-10	645	598	2850	38.9	10	_	29	28	ó	202
Opponents	138	431	1358	80-181-16	901	612	2259	_	14	_	12	11	3	92
965 (7-3)	157	488	2020	73-156-9	981	644	3001	45.7	10	_	32	23	0	217
Opponents	143	410	1488	122-221-21	1096	631	2584	_	10	_	20	15	1	138
966 (7-4)	147	565	1820	65-157-4	769	722	2589	39.2	11	_	31	22	1	211
Opponents	150	482	1794	86-336-29	1117	818	2911	_	15	_	20	13	1	138
967 (4-6)	141	472	1572	57-146-13	715	618	2287	33.6	13	_	16	13	2	115
Opponents	152	453	1911	77-186-8	1114	639	3025	35.3	13	_	23	18	8	180
968 (2-8)	108	446	1409	34-115-18	454	561	1863	35.8	15	_	16	11	3	117
Opponents	197 115	535 431	2146 978	86-202-15 95-239-5	1480 982	737 670	3626 1960	26.9 36.6	14 12	_	42 13	38 8	6 1	310 91
969 (0-10) Opponents	177	556	2458	86-158-23	1251	714	3709	37.3	12	_	45	34	3	317
970 (2-7-1)	127	450	1658	52-170-18	546	620	2204	38.5	20-12		22	10	2	148
Opponents	199	514	2423	93-221-23	1470	735	3893	33.8	28-12	_	34	32	1	239
971 (1-8-1)	147	400	1242	125-245-14	1290	645	2532	35.5	28-19	_	19	11	3	134
Opponents	143	496	2199	68-150-12	946	646	3145	28.6	15-12	_	30	21	4	213
972 (4-6)	174	466	1613	126-232-14	1479	698	3092	35.7	25-15	48/565	25	23	4	185
Opponents	173	526	2512	55-122-9	999	648	3511	31.9	26-13	65/655	38	24	2	259
973 (3-7)	169	495	1941	78-161-12	1033	656	2974	36.8	23-11	46/458	21	18	3	153
Opponents	178	486	1884	97-200-12	1399	686 654	3283	33.6	23-12	59/531	29	19	1	198
974 (7-3) Opponents	190 170	468 479	2358 1951	87-186-12 83-193-16	1404 1188	654 672	3762 3139	38.5 36.3	31-17 28-16	55/555 45/408	41 28	34 20	4 5	294 204
• • • • • • • • • • • • • • • • • • • •														
975 (6-4-1) Opponents	205 180	583 495	2781 1871	72-179-11 111-227-17	1022 1571	762 722	3803 3442	36.4 34.7	36-20 32-14	76/730 78/857	29 27	27 20	10 5	233 199
976 (5-6)	171	550	1616	93-191-13	1360	741	2976	36.5	35-18	73/743	30	24	5	221
Opponents	151	489	1646	92-219-17	1270	708	2916	31.9	30-23	93/819	21	15	9	168
77 (6-3-1)	156	458	1744	102-191-8	1333	649	3077	38.1	24-17	51/472	24	22	11	205
Opponents	165	475	1747	105-282-10	1543	757	3290	31.8	16-7	81/707	23	14	4	167
78 (8-3)	245	625	3069	94-181-14	1491	806	4560	37.2	28-18	60/620	51	46	11	387
Opponents	195	525	1970	127-282-22	1627	807	3597	31.3	27-16	75/696	25	14	5	182
79 (7-4)	227	646	2984	86-161-3	1506	807	4490	35.3	24-17	46/550	47	39	8	352
Opponents	180	499	1813	114-239-23	1496	738	3309	36.5	17-12	62/689	28	22	7	216
980 (6-5)	164	502	1729	100-218-10	1620	720	3349	36.1	26-19	58/570	24	17	5	177
Opponents	208	530	1900	161-289-22	1790	819	3690	35.1	21-12	85/943	24	20	6	184
981 (3-5-2)	159	522	1867	70-170-13	903	692	2770	36.6	39-25	52/456	27	22	4	196
Opponents	158	390	837	152-325-17	1813	715	2650	35.1	28-17	56/458	21	16	11	179
982 (5-6)	186	538	2025	104-226-17	1598	764	3623	38.5	23-14	67/570	28	27	5 7	214
Opponents 983 (6-5)	152 174	470 581	1470 2419	124-251-15 66-153-16	1507 919	721 734	2977 3338	36.5 36.5	24-20 38-22	72/679 88/776	26 28	20 22	3	197 201
Opponents	184	398	1415	186-334-23	2191	732	3215	33.2	23-12	78/643	21	14	13	181
984 (6-3-1)	198	485	2474	99-215-9	1313	700	3787	35.6	27-11	98/842	31	28	8	241
Opponents	194	362	1029	177-332-14	2360	694	3389	36.4	28-7	65/565	22	13	12	182
985 (6-4-1)	236	599	3286	80-156-9	1487	755	4773	33.3	34-17	71/640	46	42	11	351
Opponents	217	429	1663	189-362-12	2579	791	4242	35.7	28-16	69/627	35	30	6	262
986 (3-7)	134	575	1803	48-125-13	624	700	2427	39.7	30-17	42/363	14	13	10	127
Opponents	165	366	1336	170-306-16	2285	672	3621	37.5	18-11	62/558	35	30	7	263
987 (5-6)	187	599	2323	87-165-11	1163	764	3486	38.9	32-15	63/566	23	18	13	195
Opponents	186	478	1594	154-280-14	1599	758	3193	36.1	29-14	44/392	17	14	9	145
088 (5-5)	198 180	580	2725	65-133-6 174-297-12	885 1030	713	3610 3204	30.4	36-24	54/509	35	29 18	4 8	252
Opponents 989 (10-3)	189 278	415 702	1355 3811	174-297-12 123-214-5	1939 1828	712 916	3294 5639	36.4 36.1	24-16 33-15	75/721 91/861	26 57	18 53	8 11	200 434
Opponents	27 6 257	500	1678	207-422-19	2973	922	4651	33.2	24-15	68/473	37	32	9	288
90 (9-3)	266	639	3120	153-250-9	2134	889	5254	39.8	28-15	62/691	54	49	12	413
Opponents	194	452	1484	172-356-16	2344	808	3828	38.3	2 7-15 27-16	67/566	28	49 24	8	219
991 (6-4-1)	203	556	2606	109-214-6	1286	770	3892	36.0	25-12	57/507	42	33	2	295
Opponents	189	480	1920	136-272-12	1504	752	3424	38.2	26-16	56/501	26	16	9	199
992 (6-5)	204	646	3037	59-109-6	965	755	4002	36.3	22-10	59/479	36	32	12	286
Opponents	186	442	1820	141-269-16	2027	711	3847	35.9	18-11	72/589	28	25	12	230
93 (7-4)	209	535	1836	174-302-17	1967	837	3803	32.5	29-17	75/567	36	30	7	271
Opponents	172	464	1453	110-248-21	1570	712	3023	36.7	27-11	64/523	34	26	5	249
94 (4-7) Opponents	195 207	497 472	1840 1773	160-277-14 154-293-5	1805 2343	774 765	3645 4116	41.3 39.6	23-12 8-20	62/526 77/635	29 33	26 30	4 11	217 263
•••														
95 (4-7) Opponents	203 190	430 426	1539 1494	198-382-16 144-334-12	2581 1982	812 760	4120 3476	40.5 37.3	21-12 19-7	98/973 79/669	25 23	24 20	14 15	220 204
Opponents 96 (7-4)	208	426 452	1494 1666	178-351-12	1982 2425	803	3476 4091	37.3 41.7	19-7 16-10	90/799	23 30	20 28	25	204 285
Opponents	159	432 434	1010	123-289-14	1997	723	3007	38.2	21-9	62/573	22	2 6 18	25 9	2 65 179
97 (5-6)	216	434	1666	200-395-10	2461	818	4127	40.0	23-12	105/883	22 29	24	21	266
Opponents	193	423 465	1849	140-300-9	2291	765	4140	38.1	19-10	73/638	38	2 4 29	8	282
98 (5-6)	221	390	1850	217-397-11	2692	787	4542	37.6	19-10	98/860	42	42	8	318
Opponents	210	473	1775	180-319-12	2422	792	4197	39.8	15-9	85/746	37	34	9	285
		374	1749	213-336-13	2847	710	4596	41.1	13-6	67/564	50	46	9	373
99 (5-6)	236						7000	71.1		01/304				




											11			
Year (Record)	1st Dwn	Rushes	Rush Yds.	Cmp-Att-Int	Pass Yds	Plays	Total Off.	. Punt Avg	Fum-Lost	Pen-Yds.	TD	PAT	FG	Pts.
2000 (5-6)	195	397	1581	172-326-11	2091	723	3672	37.8	16-10	75/585	29	28	11	237
Opponents	204	482	1836	167-319-16	1938	801	3774	37.5	27-15	78/834	24	20	12	200
2001 (6-5)	232	497	2463	165-289-7	2158	786	4621	39.0	21-16	63/539	37	35	12	297
Opponents	211	471	2325	143-253-14	1753	724	4078	35.3	19-16	72/616	36	32	7	271
2002 (4-7)	186	426	1488	166-305-11	2035	731	3523	34.6	21-11	63/584	33	29	9	255
Opponents	209	523	1947	155-259-11	1921	782	3768	40.1	14-11	57/513	36	30	15	294
2003 (4-7)	207	475	2032	141-276-10	1925	751	3957	36.8	17-12	80/689	37	31	11	288
Opponents	204	478	2207	133-261-16	1508	739	3715	39.2	13-8	55/432	35	33	11	276
2004 (6-5)	199	453	1879	160-293-9	1954	746	3833	38.1	12-8	60/573	36	34	15	295
Opponents	251	479	2407	194-327-18	2250	806	4657	38.3	13-9	67/540	43	42	8	324
2005 (4-6)	194	394	1595	175-281-8	2163	675	3758	35.9	13-7	62/522	32	31	10	273
Opponents	226	406	2118	188-303-5	2116	709	4234	37.9	21-12	71/588	39	37	9	312
2006 (2-9)	182	355	1110	176-313-10	2105	668	3215	40.5	23-8	50/487	24	23	9	194
Opponents	219	456	2090	173-297-9	2162	735	4252	37.4	17-10	73/625	40	38	10	308
2007 (6-5)	250	474	2232	179-293-9	2325	767	4557	39.5	16-11	60/441	54	50	8	399
Opponents	255	501	2503	196-332-12	2478	833	4981	39.7	18-9	88/820	5 4 51	48	11	388
		376		182-323-7		699	3442	39.7 37.8		71/580		40 32	8	
2008 (4-7)	192		1430		2012				16-10		35 50			266
Opponents	254	534	3313	154-263-10	1860	797	5173	36.9	21-10	75/628	52	44	9	389
2009 (6-5)	198	427	1375	186-300-16	2225	727	3600	38.4	14-7	54/492	28	28	7	217
Opponents	208	421	1572	189-311-11	2288	732	3860	39.2	15-7	68/594	32	31	7	246
2010 (5-6)	222	485	2356	180-317-6	2324	802	4680	37.0	11-7	67/581	43	43	11	334
Opponents	222	413	1722	215-360-11	3097	773	4819	40.6	10-6	65/572	48	40	12	374
2011 (2-9)	174	439	1564	149-244-9	1945	683	3509	40.6	15-8	57/426	30	25	5	222
Opponents	243	458	2255	197-289-3	2637	737	4892	39.1	20-9	68/531	55	51	9	408
2012 (3-8)	187	375	1385	215-376-20	2218	751	3603	41.0	16-10	66/642	22	20	12	192
Opponents	212	459	1789	208-339-12	2094	798	3883	39.4	12-5	64/556	35	34	11	279
2013 (5-7)	210	515	2149	164-314-13	1968	829	4117	38.3	20-14	61/547	44	38	8	328
Opponents	210	444	1563	246-410-17	2616	854	4179	40.3	11-8	78/636	36	29	9	276
2014 (4-8)	215	527	2164	161-294-8	1997	821	4161	39.9	9-4	77/677	35	29	12	275
Opponents	221	461	2240	201-339-13	2410	800	4650	39.7	16-9	62/557	38	33	15	312
2015 (1-10)	145	415	1405	155-298-12	1160	713	2565	38.9	19-9	45/439	14	13	3	108
Opponents	190	534	3313	209-306-6	2725	840	6038	41.2	17-7	63/531	71	67	14	535
2016 (4-7)	183	393	1413	184-331-17	2122	724	3535	39.0	17-11	48/504	33	31	8	257
Opponents	222	413	2016	238-367-10	2861	780	4877	39.6	16-8	56/504	51	48	13	393
2017 (3-8)	200	400	1863	172-304-11	2108	704	3971	41.0	21-8	50/304	33	28	12	266
	244	400 416		220-338-5	2815	7 04 754	5201	38.0	21-6 14-7	76/692	55	46	13	421
Opponents			2386											
2018 (4-7)	206	404	1522	179-347-18	2278	751	3800	40.2	17-10	54/482	34	32	5	253
Opponents	264	472	2448	227-350-8	2740	822	5188	42.6	10-6	79/687	52	47	11	396
2019 (1-10)	195	334	815	229-403-10	2311	737	3126	42.2	18-11	59/496	21	15	9	170
Opponents	208	461	2476	164-256-7	2390	717	4866	40.3	16-10	78/798	52	45	12	397
2020-21 (5-5)	157	377	1116	155-284-10	1685	661	2801	42.4	18-9	66-558	20	19	12	175
Opponents	174	366	1191	191-301-8	2342	667	3533	39.9	10-7	61-578	32	28	14	268
2021 (8-4)	271	435	1832	240-412-11	3399	847	5231	45.3	23-14	71-689	50	46	21	411
Opponents	222	407	1527	217-399-15	2925	806	4452	42.4	21-9	73-689	40	31	13	314

	Ototo I	lland Once	hime D	
MISSOUP	ZTATE I	Head Coac	nınn k	ecoros

Career Victories			
Coach (Seasons)	W-L-T	Pct.	
Arthur Briggs (20)	76-59-10	.559	
Rich Johanningmeier (10)	58-44-5	.565	
Jesse Branch (9)	55-44-1	.555	
Howard Blair (7)	38-21-6	.631	
Terry Allen (9)	37-64	.366	
Randy Ball (7)	34-42	.447	
Career W-L Pct. (mir	n. 4 yrs.)		
Coach (Seasons)	Ŵ-L-T	Avg.	
Orville Pottenger (4)	24-12-2	.658	
Howard Blair (7)	38-21-6	.631	
Rich Johanningmeier (10)	58-44-5	.565	
Arthur Briggs (20)	76-59-10	.559	
Jesse Branch (9)	55-44-1	.555	
Conference Wins			
Coach (Seasons)	W-L-T	Avg.	
Jesse Branch (9)	31-23	.574	
Rich Johanningmeier (10)	27-17-3	.606	
Terry Allen (9)	25-44	.362	
Howard Blair (7)	16-11-2	.586	
Arthur Briggs (20)	15-20-6	.439	
Randy Ball (7)	15-32	.319	

Longest Coaching T	enure	
Coach (Seasons)	W-L-T	Pct.
Arthur Briggs (20)	76-59-10	.559
Rich Johanningmeier (10)	58-44-5	.565
Jesse Branch (9)	55-44-1	.555
Terry Allen (9)	37-64-0	.366
Howard Blair (7)	38-21-6	.631
Don Cross (7)	28-45-3	.345
Randy Ball (7)	34-42-0	.447
Scoring Defense (m	in. 4 yrs.))
Coach (Seasons)	Points	Avg.
Howard Blair (7)	545	8.4
Arthur Briggs (20)	1279	8.8
Orville Pottenger (4)	391	10.3
Aldo Sebben (5)	701	15.6
Fred Thomsen (4)	710	17.8
Total Scoring		
Coach (Seasons)	Points	Avg.
Rich Johanningmeier (10)	2545	23.8
Jesse Branch (9)	2490	24.9
Terry Allen (9)	2427	24.0
Arthur Briggs (20)	2385	16.3
Randy Ball (7)	2018	26.6
Scoring Average (m	in. 4 yrs.))
Coach (Seasons)	Points	Avg.
Randy Ball (7)	2018	26.6
Jesse Branch (9)	2490	24.9
Del Miller (4)	1089	24.8
Terry Allen (9)	2427	24.0
Rich Johanningmeier (10)	2545	23.8



Arthur Briggs (right) is the longest-tenured football coach in school history, racking up 76 wins -- and 10 ties -- over 20 seasons at the helm.



Bears Postseason History

Mo-Kan Bowl December 4, 1948, Kansas City, Mo.

Coach Tommy O'Boyle's Bears shared the MIAA title with a 4-1 conference record and then took a 9-1 season mark into the Mo-Kan Bowl game, a contest matching Missouri and Kansas small college conference champions. The Bears came away on the short end of a 34-20 score with Emporia State. Ray Haley scored twice for MSU after Emporia State grabbed a 21-0 lead but the Hornets put the game away late.

Missouri State	0	6	7	7	20
Emporia State	21	0	0	13	34

ESU--Litchfield, 1, run (Baranoski kick)
ESU--Litchfield, 10, run (Baranoski kick)
ESU--Edwards, 2, run (Baranoski kick)
MSU--Haley, 3, run (kick blocked)
MSU--Haley, 1, run (Hartzog kick)
MSU--Lees, 1, run (Haley pass from Forsythe)
ESU--Squier, 27, pass from Shanelec (kick failed)
ESU--Nightengale, 85, intrception return (Baranoski kick)



NCAA FCS First Round November 25, 1989, Springfield, Mo.

The Missouri State Bears hosted their first NCAA FCS football playoff game ever and earned the first postseason grid win in MSU history as K Chris Potthast hit a 33-yard field goal with eight seconds left in the game to beat Maine, 38-35 before a packed home crowd on an overcast but warm afternoon on the Bears' home field. QB DeAndre Smith brought the Bears back from an early 17-7 deficit with three TD runs, and QB Paul Carney ran for the Bears' final two scores after Smith went out with an injury. Both MSU passers fired with pin-point accuracy, hitting 11-of-14 aerials for the contest. Carl Smith, the nation's top rusher, led Maine as he ran for a pair of touchdowns, but the Bears held on to tie the school mark for wins in a season with 10 and advance to the NCAA quarterfinals.

Maine	3	17	8	7	35
Missouri State	0	14	14	10	38
	7				1 10

Maine-McCleish, 24, field goal
Maine-C. Smith, 9, run (McCleish kick)
MSU-D. Smith, 4, run (Potthast kick)
Maine-Buck, 1, run (McCleish kick)
MSU-D. Smith, 7, run (Potthast kick)
Maine-McCleish, 47, field goal
MSU-D. Smith, 11, run (Potthast kick)
Maine-Depree, 33, pass from Buck (C. Smith run)
MSU-Carney, 1, run (Potthast kick)
MSU-Carney, 13, run (Potthast kick)
Maine-C. Smith, 35, run (McCleish kick)
MSU-Potthast, 33, field goal
Attendance-8,750

STATISTICS	Maine	MSU
First Downs	26	22
Rushes	54	46
Rushing Yards	299	248
Passes	11-21-1	11-14-0
Passing Yards	130	161
Return Yards	20	4
Punts/Average	2/35.5	3/41.0
Fumbles/Lost	2/0	2/0
Penalties/Yards	2/20	4/31
Possession Time	27.42	32.18

INDIVIDUAL LEADERS

Rushing: UM-C. Smith 30/205 yds, Simans 18/97; MSU-Collins 6/70, Jenkins 13/66, D. Smith 10/53, Frost 4/26.

Passing: UM-Buck 10-20-1/124 yds; MSU-Smith 7-7-0/103. Receiving: UM-Dupree 4/69 yds, Roth 2/28, C. Smith 2/12; MSU-Collins 3/41, Gilbert 3/28, Eden 2/29, Adams 1/44. Punting: UM-Bell 2/35.5 yds; MSU-VonWiller 3/41.0.

Mineral Water Bowl November 30, 1963, Excelsior Springs, Mo.

Coach Orville Pottenger's 1963 squad had the first perfect Missouri State season in 23 years, going 5-0 in MIAA play. The Bears went to the Mineral Water Bowl to face the nation's top small college passer, George Bork of Northern Illinois. It was 7-7 after three periods but NIU got TD passes from Bork to Hugh Rohrschneider and Dave Broderick in just four minutes early in the final period. MSU RB Cornelius Perry got his second TD late in the period but the Bears couldn't pull even and NIU won, 21-14.

Missouri State	0	7	0	7	14
Northern Illinois	7	0	0	14	21

NIU--Stearns, 42, pass from Bork (Henigan kick)
MSU--C. Perry, 16, run (Bybel kick)
NIU--Rohrschneider, 24, pass fm. Bork (Henigan kick)
NIU--Broderick, 40, pass from Bork (Henigan kick)
MSU--C. Perry, 66, pass from Melton (Bybel kick)

Statistics	MSU	NIU
First Downs	17	18
Yards Rushing	220	129
Yards Passing	128	277
Passes	5-12-0	26-41-2
Punts/Average	5/42	5/40
Fumbles Lost	2	1
Yards Penalized	5	5

NCAA FCS Quarterfinals December 2, 1989, Nacogdoches, Texas

The pass-happy Stephen F. Austin State Lumber-jacks scored early and often on their home field behind QB Todd Hammel to oust Missouri State from the Bears' first appearance in the NCAA FCS playoffs, 55-25. Southland Conference champion SFA was on top 13-0 after just 3:29 of the game and MSU closed to within 26-18 late in third period, but SFA got rolling again to pull away and win the game handily. Missouri State QB DeAndre Smith amassed 307 yards in total offense and helped MSU to a new passing yardage record just six days after undergoing arthroscopic knee surgery, but SFA's 613 total yards matched the most ever given up by a Missouri State team in a game. The Bears wound up the campaign with a final 10-3 season record.

SFAJackson, 63, p	ass from I	lamm	el (kic	k wide)	
Stephen F. Austin	16	7	11	21	55
Missouri State	3	7	8	7	25

SFA--Centers, 22, pass from Hammel (Rawlinson kick) MSU--Potthast, 31, field goal SFA--Rawlinson, 36, field goal MSU--Gilbert, 18, run (Potthast kick) SFA--Kelley, 11, pass from Hammel (Rawlinson kick) SFA--Rawlinson, 51, field goal MSU--McConico, 92, pass from Smith (Smith run) SFA--Bradford, 10, pass from Hammel (Kelley pass) SFA--Dumes, 36, run (Rawlinson kick) SFA--Dumes, 62, run, (Rawlinson kick)

MSU-Adams, 50, pass from Carney (Potthast kick)
SFA-Gaines, 44, run (Rawlinson kick)
Attendance-10.491

STATISTICS	MSU	SFA
First Downs	18	22
Rushes	47	26
Rushing Yards	93	208
Passes	19-41-1	24-43-4
Passing Yards	401	405
Return Yards	184	88
Punts/Average	7/39.7	4/34.8
Fumbles/Lost	3/2	1/1
Penalties/Yards	8/90	4/49
Possession Time	35:50	24:10

INDIVIDUAL LEADERS

Rushing: MSU-Jenkins 12/52 yds, Gilbert 2/23, Smith 21/15, Frost 3/10; SFA-Dumes 5/103, Gaines 1/44, Centers 11/40. Passing: MSU-Smith 13-30-1/292, Carney 6-11-0/109; SFA-Hammel 24-41-3/405.

Receiving: MSU-Gilbert 6/56 yds, Rapert 3/63, Collins 3/40, Eden 3/79, McConico 1/92, Adams 2/61; **SFA-**Bradford 7/108, Jackson 6/119, Kelley 5/78, Centers 3/40.

Mineral Water Bowl November 26, 1966, Excelsior Springs, Mo.

Missouri State posted another 5-0 MIAA championship season in 1966 under coach Jim Mentis to earn a repeat invitation to the Mineral Water Bowl. The Bears took a 7-3 record against Adams (Colo.) State. Adams State got a scoring pass from QB Jim Attaway to HB Don Alley just before halftime and added another TD on a 19-yard run by FB Hugh Wright with seven minutes left in the last quarter. A pass from QB Tom Young to end Bill Douglass set up a one-yard plunge by FB Mike Howell for the Bears' only score late in the game as Missouri State lost, 14-8.

Missouri State	0	0	0	8	8
Adams State	0	7	0	7	14

AS--Alley, 20, pass from Attaway (Cockroft kick) AS--Wright, 19, run (Cockroft kick) MSU--Howell, 1, run (Douglass pass from Dixon)

Statistics	MSU	ASU
First Downs	11	9
Rushing Yards	67	64
Passing Yards	117	120
Passes	11-22-0	10-21-1
Punts/Average	10/40.6	9/44.5
Fumbles Lost	0	0
Yards Penalized	30	34

NCAA FCS First Round November 24, 1990, Springfield, Mo.

The Missouri State Bears couldn't handle the one-two offensive punch of the nation's top FCS rusher, TB Devon Pearce, and the leading receiver in the nation, WR Kasey Dunn, in dropping a 41-35 shootout to the Idaho Vandals in the NCAA playoffs first round. Big Sky Conference champ Idaho jumped out to a quick 14-3 lead but RB Rodney McConico scored a pair of touchdowns and helped draw closer in the game before a field goal by Richard Grote made it 35-35 on the first play of the fourth quarter. The Vandals added two more field goals in the closing minutes and finally stopped Missouri State on downs on the Idaho 45 with half a minute remaining in the game to prevail.

Idaho	14	7	14	6	41
Missouri State	10	7	15	3	35

MSU--Grote, 22, field goal Idaho--Taylor, 56, pass from Nolan (Doyle kick) Idaho--Pearce, 14, run (Doyle kick) MSU--D. Smith, 30, run (Grote kick) Idaho--Murphy, 10, pass from Nolan (Doyle kick) MSU--McConico, 17, run (Grote kick) Idaho--Pearce, 10, run (Doyle kick) MSU--Jenkins, 50, run (Grote kick) Idaho--Pearce, 1, run (Doyle kick) MSU--McConico, 7, run (Pegues run) MSU--Grote, 24, field goal Idaho--Doyle, 29, field goal Idaho--Doyle, 50, field goal Attendance-8.750

STATISTICS	Idaho	MSU
First Downs	25	21
Rushes	38	56
Rushing Yards	172	284
Passes	24-41-0	9-14-0
Passing Yards	406	172
Return Yards	64	19
Punts/Average	6/39.7	7/40.4
Fumbles/Lost	1/1	3/1
Penalties/Yards	11/100	1/13
Possession Time	30:40	29:20

INDIVIDUAL LEADERS

Rushing: IU-Pearce 27/169 yds, Carter 4/13; MSU-Jenkins 12/80, McConico 11/71, Smith 24/68, Pegues 5/42. Passing: IU-Nolan 24-41-0/406 yds; MSU-Smith 9-14-0/172. Receiving: IU-Dunn 13/234 yds, Dahlquist 3/35, Murphy 3/27, Taylor 278; MSU-McConico 4/89, Pegues 3/51, Rapert 2/32.

Punting: IU-Carrasco 6/39.7 yds; MSU-VonWiller 7/40.4.

MOSTATEFOOTBALL

2020-21 NCAA FCS Playoffs





(7) NORTH DAKOTA 44. (12) MISSOURI STATE 10 APRIL 24, 2021 AT ALERUS CENTER, GRAND FORKS, N.D.

Score by Quarters	1	2	3	4	Score
Missouri State	3	0	0	7	10
North Dakota	14	10	13	7	44

SCORING SUMMARY


1st 12:40 UND Maag 50 yd pass from Schuster (Stage kick), 4-62 1:48 08:00 UND Belquist 48 pass from Schuster (Stage kick), 5-73 2:38

03:18 MSU Jose Pizano 28 yd field goal, 9-53 4:34

| 2nd | 14:22 | UND Stage 31 yd field goal, 8-46 3:50 | 09:55 | UND Weah 6 yd run (Adam Stage kick), 5-35 2:49 | 3rd | 09:21 | UND Reynolds 15 yd blocked punt return (Stage kick) | 06:31 | UND Galvin 90 yd interception return (Stage kick failed)

12:20 MSU Jaden Johnson 8 yd run (Jose Pizano kick), 10-46 2:45 02:17 UND Mitchell 19 yd run (Stage kick), 5-59 2:45

TEAM STATS	MSU	UND
FIRST DOWNS	11	17
RUSHES-YARDS (NET)	35-88	38-141
PASSING YDS (NÈT)	97	223
Passes Att-Comp-Int	31-12-1	18-13-0
TOTAL OFFENSE PLAYS-YARDS	66-185	56-364
Fumble Returns-Yards	0-0	0-0
Punt Returns-Yards	4-44	3-45
Kickoff Returns-Yards	7-178	2-63
Interception Returns-Yards	0-0	1-90
Punts (Number-Avg)	8-43.4	6-38.0
Fumbles-Lost	2-1	1-1
Penalties-Yards	4-41	6-74
Possession Time	29:05	30:55
Third-Down Conversions	5 of 17	3 of 11
Fourth-Down Conversions	0 of 3	0 of 1
Red-Zone Scores-Chances	2-2	3-3
Sacks By: Number-Yards	0-0	8-38
Fourth-Down Conversions	2 of 4	2 of 3
Red-Zone Scores-Chances	2-3	2-2
Sacks By: Number-Yards	2-17	1-1





2021 NCAA FCS Playoffs

(13) UT MARTIN 32, (10) MISSOURI STATE 31 NOV. 27, 2021 AT SPRINGFIELD, MISSOURI

Score by Quarters	1	2	3	4	Score
UT Martin	31	16	7	6	32
Missouri State	7	10	14	0	31

SCORING SUMMARY

04:15 UTM Larco, Tyler 33 yd field goal, 9-58 3:53

02:17 MSU Tiavaasue 4 pass fm J.Shelley (Pizano kick), 4-75 1:58

2nd 14:48 UTM Roberts 6 pass from Winn (kick blockd), 3-5 1:02
07:14 MSU Tobias Little 2 yd run (Jose Pizano kick), 10-40 4:06
01:52 UTM Peyton Logan, 14 yd run (Larco, Tyler kick), 6-61 3:04
00:55 UTM Tyler Larco, 26 yd field goal, 5-27 0:51

00:00 MSU Jose Pizano 47 yd field goal, 5-16 0:28 3rd 05:48 MSU Latulas 4 yd pass f/ Shelley (Pizano kick), 6-75 2:45 03:15 UTM Wallace, Zak 14 yd run (Tyler Larco kick), 6-88 2:27

00:18 MSU X Lane 29 yd pass f/ Shelley (Pizano kick), 7-67 2:55
4th 03:36 UTM D Williams 37 yd pass from Winn (pass fail), 1-37 0:08

4th 05.56 OTIVI D Williams 57 yu pass iroi	ii vviiii (pass i	all), 1-37 0.00
TEAM STATS	UTM	MSU
FIRST DOWNS	19	17
RUSHES-YARDS (NET)	35-89	30-119
PASSING YDS (NET)	272	279
Passes Att-Comp-Int	43-23-1	42-22-3
TOTAL OFFENSE PLAYS-YARDS	78-361	72-398
Fumble Returns-Yards	0-0	0-0
Punt Returns-Yards	1-5	4-30
Kickoff Returns-Yards	1-18	3-66
Interception Returns-Yards	3-10	1-28
Punts (Number-Avg)	9-41.2	6-47.0
Fumbles-Lost	2-0	4-3
Penalties-Yards	5-50	5-60
Possession Time	31:44	28:16
Third-Down Conversions	4 of 17	3 of 14
Fourth-Down Conversions	1 of 2	2 of 3
Red-Zone Scores-Chances	5-5	3-3
Sacks By: Number-Yards	3-15	2-15











Year-by-Year Individual Statistical Leaders

MOSTATEFOOTBALL)									RECORDS 8	L HIST	ORY
Year-by-Yea	r Ir	ndiv	vidu:	al S	tatistica	ıl Lea	ders	5	Passi Year	IN Name	Cmp-Att.	Yds.	TD
Total Offense				1988	Rodney McConico		0 0		1957	Sam Carter	22-65	436	3
Year Name	Plays	Yards	Avg.	1989	DeAndre Smith	15	2 0 0 0	42 92	1958 1959	Sam Carter Rod Kramer		747 377	7 2 2
1957 Dick Birmingham	94	447	4.8	1990 1991	DeAndre Smith Jonah White	9	0 0	108 54	1960 1961	Jim Shreve Mike Wofford	60-137	576 165	2
1958 Sam Carter		744 442	5.6 5.0	1992 1993	Richard Grote Wayne Boyer	0 3	2 12 9 7	68 50	1962	Jerry Melton	23-53	312	2 3 2
1960 Jim Shreve	206	624	3.0	1994	Kyle Geller	6	0 0	36	1963 1964	Jerry Melton Dan Young		405 593	2 8
1961 George Sample 1962 George Sample		605 617	4.0 4.4	1995 1996	Wayne Boyer Wayne Boyer	0 2	4 14 5 28	66 103	1965	Dan Young	68-138	905	6
1963 Cornelius Perry	168	885 905	5.3 5.8	1997	Travis Brawner	0 2	3 21	86	1966 1967		56-126 43-108	665 484	8 6 3 0
1965 Dan Young	234	1156	4.9	1998 1999	Travis Brawner Jason Ringena	13	0 0	66 78	1968 1969	George Kanne	16-51	222 486	0
1966 Tom Young		740 759	3.1 4.3	2000 2001	Brian Long Brian Long	0 2	8 11 5 12	61 71	1970	John Smrcina Bobby George	48-151	512	6
1968 Mike Howell	112	526	4.7	2002	Brian Long	0 2	8 6	46	1971 1972	Frank Miller	121-231 125-230	1256 1469	4 7
1969 Bobby George 1970 Fred Tabron		441 630	3.4 4.4	2003 2004	Cody Pratt Jon Scifres		0 0 34 15	66 79	1973	Kent Stringer	61-117	832	
1971 Frank Miller 1972 Frank Miller	280	1157 1489	4.1 4.7	2005	Jon Scifres	0	31 10	61	1974 1975	Kent Stringer Kent Stringer	77-159 67-171	1297 1009	5 8 7
1973 Kent Stringer	157	875	5.6	2006 2007	Nathan Stokes Gerald Davis	19	23 9 0 0	50 114	1976 1977	Mitch Ware	68-126	996	8 6
1974 Kent Stringer 1975 Kent Stringer		1422 1229	7.0 5.1	2008 2009	Matt Hottelman	0	32 8 28 7	56 49	1978	Mitch Ware	99-184 76-147	1293 1164	10
1976 Mitch Ware	194	883	4.6	2010	Matt Hottelman Cody Kirby	13	0 0	78	1979 1980		79-135 98-213	1429 1601	12 12
1977 Mitch Ware 1978 Mitch Ware		1313 1517	5.7 5.9	2011 2012	Jermaine Saffold Austin Witmer		0 0 20 12	48 56	1981	Matt Marlborough	49-128	617	3
1979 Mitch Ware 1980 Mike Royle		1889 1629	7.4 6.0	2013	Kierra Harris	9	0 0	56 54	1982 1983	Tom Leeker	84-189 39-84	1309 547	8 4
1981 Bill Hedgepath	178	801	4.5	2014 2015	Marcelo Bonani Marcelo Bonani	0	8 3	65 17	1984 1985	Greg Arterburn	89-191 69-125	1147 1337	10
1982 Greg Arterburn 1983 Tom Leeker		1726 753	5.5 4.5	2016 2017	Zach DrakeZach Drake	0	29 7 28 12	50 64	1986	David Johnson	26-52	392	9
1984 Greg Arterburn	292	1499	5.1	2018	Parker Lacina	0	32 5	37	1987 1988		61-112 55-103	861 698	1 5
1985 Tom Leeker 1986 Tony Gilbert		1747 540	8.3 5.6	2019 2020-2	Parker Lacina 1 Jose Pizano	0	15 9 19 12	42 55	1989	DeAndre Smith	105-181	1621	5 7
1987 Daryl Patton 1988 Daryl Patton		958 871	5.3 4.6	2021	Jose Pizano		16 21	109	1990 1991		140-230 64-128	1970 787	9 4
1989 DeÁndre Smith	388	2530	6.5	Rush	ina				1992 1993	Cleveland Antoine	37-70	709 1506	4 3 9
1990 DeAndre Smith 1991 Paul Carney	413	2635 1193	6.4 5.3	Year	Name	TC	Yds.	TD	1994	Jeremy Hoog	135-227	1391	9
1992 Cleveland Antoine	237	1230	5.2	1957 1958	John Thomas Steve Rule		384 573	4	1995 1996	Jeremy Hoog	98-159 163-318	1265 2196	9 5 12
1993 Phil Johnson 1994 Jeremy Hoog		1587 1414	5.4 5.1	1959	Dale Cramer	100	418	4	1997	Jeremy Hoog	173-338	2107	10
1995 Jeremy Hoog 1996 Jeremy Hoog		1564 2250	7.4 5.4	1960 1961	George Sample George Sample	153	386 605	4	1998 1999		208-378 206-326	2554 2741	10 16 24
1997 Jeremy Hoog	408	2098	5.1	1962 1963	George Sample Cornelius Perry	140	617 885	7 10	2000 2001	Austin Moherman	155-296 153-264	1919 2045	10 8 12
1998 Derek Jensen 1999 Jay Rodgers		2697 2768	5.8 7.6	1964	Cornelius Perry	155	905	9	2002	Michael White	138-249	1708	12
2000 Austin Moherman	342	1876	5.5	1965 1966	Pat Hogan Ardie McCoy		696 490	9 6	2003 2004		88-168 156-284	1373 1830	13 13
2001 Austin Moherman 2002 Michael White	296	1940 1635	6.8 5.4	1967 1968	Ardie McCoy	177	759 526	3 7	2005	Scott Carroll	117-195	1394 969	9
2003 A.J. Porter 2004 A.J. Porter		1319 1943	7.1 5.7	1969	Mike Howell Bill Helfrecht	115	410	5	2006 2007	Cody Kirby	82-144 149-246	1742	11
2005 Scott Carroll	236	1503	6.4	1970 1971	Fred Tabron Fred Tabron		630 808	9 10	2008 2009		181-320 181-293	2014 2120	15 11
2006 Tyler Horner	334	1033 1960	5.2 5.9	1972	Fred Tabron	179	808	7	2010	Cody Kirby	179-313	2307	10
2008 Codý Kirbý 2009 Cody Kirby	418	2227 2122	5.3 5.5	1973 1974	Greg Lawson Greg Lawson	11 <i>7</i> 157	455 914	3 12	2011 2012		138-223 116-210	1853 1221	17 2
2010 Cody Kirby	452	2710	6.0	1975 1976	Gino Travline John Gianini	240	1181 542	10 6	2013 2014	Kierra Harris		1220 1984	2 6 19
2011 Trevor Wooden 2012 Ashton Glaser		2420 1294	6.5 5.3	1977	John Gianini	150	593	7	2015	Brodie Lambert	103-194	776	3 18
2013 Kierra Harris	292	1549	5.3	1978 1979	John Gianini Mark Daniels		1002 1039	13 17	2016 2017	Brodie Lambert Peyton Huslin	147-262 159-277	1691 1981	18 9
2014 Kierra Harris 2015 Brodie Lambert	231	2462 706	5.7 3.1	1980	John Gianini	153	641	4	2018	Peyton Huslig	165-322	2113	13
2016 Brodie Lambert 2017 Peyton Huslig		1784 2602	5.4 6.3	1981 1982	Bill Hedgepath John Finders	178	801 495	8 3	2019	Peyton Huslig 1 Jaden Johnson	96-181	2311 1028	16 3
2018 Peyton Huslig	451	2479	6.3 5.5	1983 1984	Johnny Longstreet Johnny Longstreet	185	728 838	6 7	2021	Jason Shelley	235-400	3347	22
2019 Peyton Huslig 2020-21 Jaden Johnson	495	2384 1139	4.8 4.1	1985	Keith Williams	158	1201	9	Recei	iving			
2021 Jason Shelley	555	3789	6.8	1986 1987	Tony Gilbert Rodney McConico	96 80	540 453	0 4	Year	Name	No.	Yds.	TD
Scoring				1988 1989	Rodney McConico DeAndre Smith	106	565 909	7 15	1957 1958	Pete Bybel Pete Bybel	13	347 430	4
Year Name	TD	PAT I	G Pts	1990	Eric Jenkins	183	1037	9	1959 1960	Dale Cramer Kay Holaday		94 71	0
1957 Pete Bybel	8	5 11	0 53 0 53	1991 1992	Jonah White Jonah White		555 880	9 6	1961	George Sample	7	73	į
1959 Sam Claxton	6	0	0 36	1993	Anthony Pegues	115	497	5 5	1962 1963	Bill Hall Cornelius Perry		178 272	3 2 2 4 2 2
1960 Mike Jennings 1961 George Sample		0	0 18 0 30	1994 1995	Dee Debro Michael Cosey		600 566	2	1964 1965	Cornelius Perrý Bill Douglass	17	212 413	2
1962 Bill Hall-Sample	8	0	0 48	1996 1997	Michael Cosey Maurice Daniels	293	1453 918	13	1966	Bill Douglass	21	324	2
1963 Cornelius Perry 1964 Cornelius Perry	13	0	0 78	1998	Maurice Daniels	169	1120	2	1967 1968	Bob Journagan Jay Cummings		464 141	2 0
1965 Pat Hogan 1966 Pat Hogan	9 3	15 20	0 69 0 38	1999 2000	Jason Ringena Jason Ringena	163 169	944 870	12 9	1969	Steve Chatman	31	480	1
1967 Tom Göld	5	0	0 30	2001	Eddie Linscomb	154	984	8	1970 1971	Steve Chatman Tom McIntyre	32	258 337	6 0
1968 Mike Howell 1969 Bill Helfrecht		0	0 42 0 30 0 54	2002 2003	Eddie Linscomb Cody Pratt	251	758 1223	3 11	1972 1973	Glen Wiese Greg Dillard	35	461 251	2
1970 Fred Tabron 1971 Fred Tabron	9	0	0 54 0 60	2004 2005	Cody Pratt Lee Baker		1116 798	12 2 3	1974	Bob Grana	26	558	4
1972 Fred Tabron	7	0	0 42	2006	Michael Cooper	148	540	3	1975 1976	Tom Hamilton Tom Hamilton	26 37	405 574	1 4
1973 G. Lawson-T. Herman 1974 Greg Lawson		0 2	0 30 0 86	2007 2008	Gerald Davis Kingjack Washington	126	830 641	19 3	1977	Tom Hamilton	40	678	
1975 Gino Travline	10	4	0 64	2009 2010	Mikael Cooper-Falls Chris Douglas	92	424 1051	3 2 11	1978 1979	Steve Newbold Steve Newbold	35	586 773	2 5 6
1976 Jan Stahle 1977 Jan Stahle		24 22	5 39 11 55	2011	Trevor Wooden	150	567	7	1980 1981	Steve Newbold Brian Keegan	30	611 214	6 3
1978 John Gianini 1979 Mark Daniels	13	22 0	11 55 0 78 0 110	2012 2013	Ryan Heaston Mikael Cooper-Falls	84	424 604	0 3	1982	Lynn May	45	809	5
1980 Steve Newbold	6	0	0 36	2014	Calan Crowder	153	762		1983 1984	B.J. Torbert B.J. Torbert		214 401	1 4
1981 Bill Hedgepath 1982 Greg Finley	8	0 25	0 48 5 40	2015 2016	Ryan Heaston Jason Randall		483 459	4 2 2	1985	Keith Williams	21	510	7
1983 Johnny Longstreet	8	0	0 48	2017 2018	Peyton Huslig Jason Randall	136	621 426	4 5	1986 1987	Ray Ratcliff Ray Ratcliff	30	281 483	1
1984 Danny Gasser 1985 Keith Williams	16	0	0 96	2019	Myron Mason	66	247	1	1988 1989	Ray Ratcliff Phillip Collins	12	256 418	2
1986 Chris Potthast	0		10 43 13 57	2020-2 2021	Jeremiah Wilson Kevon Latulas	57 90	278 625	4 3	1990	Shawn Cooper	39	437	1 2
	-		٠.	1					1991	Anthony Pegues .	31	406	۷



ale Etter	ame U onny Hopson 2 oy Shoffner 3 ennis Heim 5 ke Murphy 4 ennis Heim 4
illens. Within Within ket under which with his ket under ket und ket u	lens. 96



Single-Game Superlatives

100 Yards Rushing

- 125, Fred Tabron vs. Illinois-Chicago
- 146, Fred Tabron vs. Henderson State 133, Fred Tabron vs. Northwest Missouri St.
- 102, Joe Briley vs. Northwest Missouri St.
- 101, Barry Rinderknecht vs. Northwest Mo. St.
- 100, Fred Tabron vs. Illinois State
- 198. Fred Tabron vs. Missouri S&T
- 191, Fred Tabron vs. Eastern Illinois

1972

- 120, Fred Tabron vs. Central Oklahoma 146, Fred Tabron vs. Pittsburg State
- 125 Fred Tahron vs. Missouri S&T
- 184, Fred Tabron vs. Eastern Illinois 1973
- 159. Greg Lawson vs. Pittsburg State
- 105, Tom Herman vs. Central Missouri St. 117, Tom Herman vs. Missouri S&T
- 144. Gino Travline vs. Truman State
- 114, Tom McIntyre vs. Lincoln

1974

- 196, Greg Lawson vs. Northwest Missouri St.
- 214, Greg Lawson vs. Lincoln
- 140. Gino Travline vs. Truman State

1975

- 113, Gino Travline vs. Emporia State
- 147. Gino Travline vs. Pittsburg State
- 125, Gino Travline vs. Eastern Illinois 122, Gino Travline vs. Missouri Southern
- 122, Gino Travline vs. Northwest Missouri St.
- 167, Gino Travline vs. Truman State 1976

146. Fred Ford vs. Emporia State

- 104, John Gianini vs. Northwest Missouri St.
- 119, John Gianini vs. Central Missouri

- 115, John Gianini vs. Harding
- 109. John Gianini vs. Missouri S&T
- 108, Mark Daniels vs. Southeast Missouri St.

113, Mark Daniels vs. Lincoln 1978

- 111, John Gianini vs. Northwestern Oklahoma
- 110, Scott Fick vs. Northwestern Oklahoma 113. Mark Daniels vs. Lincoln
- 107, John Gianini vs. Lincoln
- 191 John Gianini vs. Northwest Missouri St.
- 152, John Gianini vs. Evangel
- 159, John Gianini vs. Central Missouri
- 121, Craig Weldy vs. Central Missouri 122, John Gianini vs. Truman State

1979

- 141, Mitch Ware vs. Arkansas Tech
- 102, Bill Hedgepath vs. Arkansas Tech
- 203, Mark Daniels vs. Harding
- 113, Mark Daniels vs. Northeastern Oklahoma 104, Mark Daniels vs. Truman State
- 148, Mark Daniels vs. Southeast Missouri St

- 211, John Gianini vs. Harding
- 136, Bill Hedgepath vs. Northern Iowa

- 114, Bill Hedgepath vs. Harding
- 107, Bill Hedgepath vs. Southeast Missouri St. 131, Bill Hedgepath vs. Truman State
- 120, Brian Keegan vs. Nicholls State

1982

- 100, John Finders vs. Central Missouri
- 123, J. D. Ward vs. Western Illinois
- 107, Greg Arterburn vs. Murray State 112, Johnny Longstreet vs. Eastern Illinois

1983

- 100, Greg Arterburn vs. Northern Iowa
- 124, Johnny Longstreet vs. Lincoln 101, Johnny Longstreet vs. Drake
- 101, Johnny Longstreet vs. Truman State

116, Johnny Longstreet vs. Drake

- 110, Johnny Longstreet vs. Western Illinois
- 105, Johnny Longstreet vs. Truman State
- 126, Johnny Longstreet vs. Eastern Illinois
- 137, Keith Williams vs. Eastern Illinois 144. Keith Williams vs. Southeastern Louisiana
- 149, Keith Williams vs. Southern Illinois

- 112. Rod Witt vs. Drake
- 146, Rod Witt vs. Southern Illinois
- 111, Keith Williams vs. Southern Illinois 183, Keith Williams vs. Illinois State
- 118. Rod Witt vs. Western Kentucky

- 102, Keith Williams vs. Western Kentucky
- 177, Keith Williams vs. Truman State 232. Keith Williams vs. Eastern Illinois
- 156, Keith Williams vs. Nicholls State 1986
- 124, Ryan Jackson vs. Central Missouri
- 1987 102. DeAndre Smith vs. Indiana State
- 129, Mark Thomas vs. Eastern Illinois

1988 141. Anthony Webb vs. Missouri Southern

- 139, Andre Holman vs. Missouri Southern
- 101, Rod McConico vs. Western Kentucky 114. DeAndre Smith vs. Southern Illinois
- 100 DeAndre Smith vs. Northwestern State
- 153, Phillip Collins vs. Western Illinois
- 123, DeAndre Smith vs. Western Illinois
- 148 DeAndre Smith vs. Northern Iowa
- 116, DeAndre Smith vs. Illinois State
- 100, Paul Carney vs. Illinois State 100 Phillip Collins vs. Western Kentucky
- 121, Tony Gilbert vs. Alcorn State 106, Eric Jenkins vs. Liberty

1990

- 137, Eric Jenkins vs. UNLV
- 171, Eric Jenkins vs. Indiana State
- 152, Eric Jenkins vs. Illinois State

- 102. Jonah White vs. Tulsa
- 142, Hale Hitchcock vs. Arkansas State
- 112, Hale Hitchcock vs. Eastern Illinois
- 111, Paul Carney vs. Indiana State
- 114, Jonah White vs. North Texas
- 101. Cleveland Antoine vs. Western Illinois
- 139, Anthony Pegues vs. Tulsa
- 102, Jonah White vs. Illinois State 105, Jerry Terry vs. Southern Illinois
- 150, Brian Moore vs. Indiana State 115 Jonah White vs. Indiana State

1994

- 156, Matt Hosey vs. Northern Iowa
- 140 Dee Debro vs. Central State 103, Dee Debro vs. Southern Illinois

1995

- 180. Michael Cosev vs. Illinois State
- 121, Michael Cosey vs. Indiana State
- 105, Michael Cosey vs. Southern Illinois 109, Jeremy Hoog vs. Southeast Missouri St
- 130, Michael Cosey vs. Oklahoma State 116, Michael Cosey vs. Truman State
- 160, Michael Cosey vs. Tennessee-Martin
- Michael Cosev vs. Jacksonville State
- 208, Michael Cosey vs. Southern Illinois
- 126, Michael Cosey vs. Northern Iowa
- 108. Michael Cosev vs. Illinois State
- 120, Michael Cosey vs. Western Illinois

126, Michael Cosey vs. Indiana State

140, Corey McGriff vs. Jacksonville State

- 186, Maurice Daniels vs. Tennessee-Martin 178, Maurice Daniels vs. Southern Illinois
- 124, Corey McGriff vs. Southern Illinois
- 105, Corey McGriff vs. Indiana State
- 105, Corey McGriff vs. Illinois State
- 103, Maurice Daniels vs. Illinois State

117. Maurice Daniels vs. Arkansas State

- 108, Corey McGriff vs. Harding
- 162, Maurice Daniels vs. Arkansas State
- 101, Maurice Daniels vs. Northern Iowa
- 120. Maurice Daniels vs. Southern Illinois
- 179, Maurice Daniels vs. Illinois State

248, Maurice Daniels vs. Cal State-Northridge 1999

- 179, Jason Ringena vs. Texas Southern
- 156, Jason Ringena vs. Illinois State 117, Jason Ringena vs. Western Illinois
- 102, Jason Ringena vs. Southern Illinois
- 122, Eric Tasby vs. Tennessee-Martin 2000
- 147, Jason Ringena vs. Western Illinois 115, Jason Ringena vs. Southern Illinois 178, Jason Ringena vs. Northern Iowa
- 222, Jason Ringena vs. Southeast Missouri St. 2001
- 136, Eddie Linscomb vs. Western Illinois 107, Steve Ennis vs. Western Illinois
- 155. Eddie Linscomb vs. Drake 113, Steve Ennis vs. Drake
- 125, Eddie Linscomb vs. Southern Illinois

- 132, Steve Ennis vs. Southern Illinois 194, Eddie Linscomb vs. Illinois State
- 2002 105, Eddie Linscomb vs. East Central
- 158, Zach Dechant vs. Southeast Mo. St. 172, Eddie Linscomb vs. Indiana State
- 122, Eddie Linscomb vs. Northern Iowa
- 2003 157, Cody Pratt vs. East Central
- 124, Tommicus Walker vs. East Central
- Cody Pratt vs. Southeast Mo. St.
- 160, Tommicus Walker vs. Bacone
- 139, Cody Pratt vs. Western Kentucky
- 141, Cody Pratt vs. Northern Iowa 138, Cody Pratt vs. Southern Illinois
- 123. Cody Pratt vs. Indiana State 121, Cody Pratt vs. Illinois State
- 2004
- 217. Cody Pratt vs. Drake 125, Cody Pratt vs. Western illinois
- 104, Cody Pratt vs. Illinois State
- 137. Cody Pratt vs. Indiana State 176, Cody Pratt vs. Youngstown State
- 2005 137, Lee Baker vs. Southeast Missouri St.
- 121, Lee Baker vs. Indiana State 107. Lee Baker vs. Illinois State
- 2006 108, Michael Cooper vs. Western Kentucky
- 2007 113, Jonathan Davis vs. Missouri S&T
- 110, Gerald Davis vs. Missouri S&T
- 121. Gerald Davis vs. Central Arkansas 123, Gerald Davis vs. Illinois State
- 104, Kingjack Washington vs. Indiana State 2008
- 133, Kingjack Washington vs. Youngstown St. 113, Kingjack Washington vs. Indiana State
- 2009 105, Mikael Cooper-Falls vs. North Dakota State 106, Chris Douglas, vs. Southern Illinois
- 2010 128, Chris Douglas, vs. Eastern Kentucky
- 191. Chris Douglas, at Murray State
- 164, Stephen Johnston, at Murray State 112, Stephen Johnston, at Indiana State 165, Chris Douglas, vs. Western Illinois
- , Stephen Johnston, vs. Western Illinois 122, Chris Douglas vs. North Dakota State
- 107, Trevor Wooden, vs. South Dakota State 121, Trevor Wooden, at Youngstown State
- 2012 126, Ryan Heaston, vs. Southern Illinois
- 148, Ryan Heaston, at South Dakota State 2013
- 201, Vernon Scott, at Murray State 122, Ryan Heaston, vs. South Dakota State 104, Mikael Cooper-Falls, vs. South Dak. St.
- 2014 119, Calan Crowder, vs. North Dakota
- 120, Calan Crowder, vs. Southern Illinois 2015
- 164, Calan Crowder, vs. Chadron State 2016 132. Nick Masoner vs. Southwestern College
- 131, Calan Crowder at Indiana State
- 2017
- 124, Calan Crowder at Missouri 104, Calan Crowder vs. Murray State
- 123, Peyton Huslig vs. South Dakota St. 174, Peyton Huslig vs. Indiana State Jason Randall at Southern Illinois
- 124. Pevton Huslig at Youngstown State 181, Jason Randall vs. Northern Arizona
- 109, Peyton Huslig at Oklahoma State
- 100. Jeremiah Wilson vs. Central Arkansas 2021

111, Tobias Little vs. North Dakota

104. Kevon Latulas at Southern Illinois 162, Kevon Latulas at Dixie State **100 Yards Receiving**

- 1971 108, Tom McIntyre vs. Southeast Missouri St. 111, Jesse Graber vs. Northwest Missouri St.
- 121, Glen Wiese vs. Central Missouri

135. Glen Wiese vs. Lincoln

100, Greg Lawson vs. Southeast Missouri St. 1975 101, Bob Blakley vs. Northwest Missouri St 1976

100, John Gianini vs. Lincoln

- 1977 118, Chris Sella vs. Northwestern Oklahoma
 - 112, Tom Hamilton vs. Northwestern Oklahoma
- 175. Tom Hamilton vs. Missouri S&T

1978 115, Steve Newbold vs. Evangel

- 1979 215, Steve Newbold vs. Pittsburg State
- 142, Steve Newbold vs. Central Missouri 113. Steve Newbold vs. Southeast Mo. St
- 154, Steve Newbold vs. Southeast Mo. St
- 1982
- 143, Lynn May vs. Harding
- 124, Lynn May vs. Lincoln 171, Lynn May vs. Southeast Missouri St.

1984 101 B.I. Torbert vs. Western Illinois

- 1985 104, Keith Williams vs. Truman State
- 132. Keith Williams vs. Western Illinois
- 147, Randy Rapert vs. Tulsa
- 111, Shawn Cooper vs. Tulsa 103, Anthony Pegues vs. Alcorn State
- 1991 152, Anthony Pegues vs. Arkansas State
- 1992 100. Anthony Pegues vs. Illinois State 1993
- 128, Chuck Calhoun vs. Eastern Illinois 1994
- 110, Joel Heman vs. North Texas
- 115, Robbie Fresquez vs. Liberty 1995 183, Phil Perkins vs. Truman State
- 144. Jason Cannon vs. Eastern Illinois 104, Robbie Fresquez vs. Indiana State
- 223, Jason Cannon vs. Western Illinois 123, Jason Cannon vs. Northern Iowa
- 124, Montoi Dixon vs. Southern Illinois
- 108. Chance Thurman vs. Northern Iowa 125, Michael Cosey vs. Youngstown State
- 169, Michael Cosey vs. Indiana State 1997 135, Chance Thurman vs. McNeese State
- 108, Jason Cannon vs. Tennessee-Martin 110, Jason Cannon vs. Indiana State 149, Chance Thurman vs. Arkansas State
- 101, Robert Rose vs. Southeast Missouri
- 110, Jeff Hewitt vs. Illinois State 1999
- 124, Jeff Hewitt vs. Illinois State
- 100. Chance Thurman vs. Southeast Mo. St 109. Chance Thurman vs. Southern Illinois
- 105, Sean Adams vs. Youngstown State
- 128, Chance Thurman vs. Indiana State 2000
- 205, Jeff Hewitt vs. Indiana State
- 102, Jeff Hewitt vs. Southern Illinois 118, Jeff Hewitt vs. Southeast Missouri St.
- 113, Jeff Hewitt vs. Illinois State 2001
- 127, Sean Adams vs. Youngstown State 103, Mark Marcos vs. Youngstown State 141, Mark Marcos vs. Indiana State

197, Mark Marcos vs. Illinois State

152, Mark Marcos vs. Western Illinois

102, Mark Marcos vs. East Central 175. Mark Marcos vs. Southern Illinois

- Career Leaders
- 100-Yard Rushing Games 12, Michael Cosey, 1995-96 12, Cody Pratt, 2003-04
- 11, John Gianini, 1976-80 10, Fred Tabron, 1970-73 100-Yard Receiving Games

9. Jermaine Saffold, 2009-11 6, Chance Thurman, 1996-99 6, Jeff Hewitt, 1998-2001 Clay Harbor, 2006-09

- 6, Tyrone Scott, 2021 200-Yard Passing Games
- 18, Jeremy Hoog, 1994-97 17, Cody Kirby, 2007-10 12, Peyton Huslig, 2017-19
- 12, Jason Shelley, 2021

2003

- 143, Steven Rush vs. Bacone
- 249, Steven Rush vs. Illinois State
- 103. Kava Farris vs. Illinois State 153, Kaya Farris vs. Western Illinois

2004

- 152 Steven Rush vs. Sam Houston State 151, Steven Rush vs. Western Kentucky
- 2005
- 147. Michael Sparks vs. Quincy
- 105. Jeremy Nicholson vs. Illinois State
- 2007 139, Tamarkus McElvane vs. Missouri S&T
- 104, Tamarkus McElvane vs. Central Arkansas
- 106, Clay Harbor vs. Indiana State 2008
- 113, Clay Harbor vs. North Dakota State 2009
- 101, Clay Harbor vs. Youngstown State 101, Jermaine Saffold vs. South Dakota State
- 171, Clay Harbor vs. Western Illinois
- 102, Clay Harbor vs. Illinois State 111, Clay Harbor vs. Southern Illinois
- 2010
- 113, Jermaine Saffold, at Kansas State 114, Jermaine Saffold, vs. Youngstown State
- 103, Cadarrius Dotson, vs. Youngstown State
- 141 Jermaine Saffold at Indiana State
- 176, Jermaine Saffold vs. Southern Illinois 2011
 - 126. Jermaine Saffold, at Eastern Kentucky 122, Jermaine Saffold, at Southern Illinois
 - 207, Jermaine Saffold, vs. Illinois State
- 138, Jermaine Saffold, at Western Illinois
- 114. Dorian Buford, at Kansas State
- 112, Dorian Buford, vs. Murray State
- 100, Dorian Buford, at Illinois State
- 101, Cadarrius Dotson, at Northern Iowa 2013
- 128, Julian Burton, at North Dakota State
- 124, Julian Burton, at Southern Illinois
- 140, Julian Burton, at Northwestern State 194. Julian Burton, at Central Arkansas
- 106, Malik Earl, at Southern Illinois 2016
 - 161, Malik Earl, at Indiana State
- 150, Zac Hoover, vs. Southern Illinois 113, Zac Hoover, at South Dakota State
- 2017
- 163. Malik Earl at Missouri
- 145, Malik Earl at Western Illinois
- 119, Malik Earl at Southern Illinois 2018
- 173, Lorenzo Thomas vs. Southern Illinois 113, Tyler Currie at South Dakota
- 2020-21 138, Damoriea Vick at Western Illinois
- 117, Celdon Manning vs. Southern Illinois 2021
- 148, Xavier Lane vs. Central Arkansas 111. Tyrone Scott vs. South Dakota
- 121, Tyrone Scott at Youngstown State
- 114, Xavier Lane at Youngstown State
- 106. Tyrone Scott vs. Indiana State 104, Tyrone Scott at North Dakota State
- 147, Tyrone Scott vs. North Dakota
- 174, Tyrone Scott at Dixie State

200 Yards Passing

1979

- 209, Frank Miller vs. Southeast Missouri St. 1972
- 231, Frank Miller vs. Central Missouri St.
- 328, Frank Miller vs. Lincoln 1973
- 218, Kent Stringer vs. Missouri S&T 1974
- 229, Kent Stringer vs. Central Missouri 226, Kent Stringer vs. Southeast Missouri St.
- 1977 302, Mitch Ware vs. Northwestern Oklahoma 219, Mitch Ware vs. Northwest Missouri St.
- 313, Mitch Ware vs. Pittsburg State
- 258, Mitch Ware vs. Central Missouri 213, Mitch Ware vs. Southeast Missouri St.
- 299, Mike Royle vs. Southeast Missouri St.
- 240, Mike Royle vs. Missouri S&T
- 215, Jim Klein vs. Truman State 1982

- 205, Greg Arterburn vs. Harding 231, Greg Arterburn vs. Southeast Mo. St.
- 242, Greg Arterburn vs. Nicholls State 1984
- 206, Greg Arterburn vs. Truman State
- 213, Greg Arterburn vs. Murray State 1989
- 202, DeAndre Smith vs. Alcorn State 292. DeAndre Smith vs. Stephen F. Austin
- 1990 405, DeAndre Smith vs. Tulsa
- 256. DeAndre Smith vs. Alcorn State 1991
- 219, Paul Carney vs. Western Illinois 216, Paul Carney vs. Arkansas State 1993
- 325, Phil Johnson vs. Illinois State 1994
- 251, Jeremy Hoog vs. North Texas
- 206, Jeremy Hoog vs. Western Illinois
- 375, Jeremy Hoog vs. Liberty 1995
- 283, Kyle Geller vs. Truman State 248, Derek Jensen vs. Eastern Illinois
- 236, Derek Jensen vs. Indiana State
- 351, Jeremy Hoog vs. Western Illinois 256, Jeremy Hoog vs. Northern Iowa
- 272, Jeremy Hoog vs. Southeast Missouri St.
- 209, Jeremy Hoog vs. Jacksonville State
 - 248, Jeremy Hoog vs. Truman State
 - 218, Jeremy Hoog vs. Jacksonville State 203, Jeremy Hoog vs. Southern Illinois
 - 358, Jeremy Hoog vs. Northern Iowa
- 286, Jeremy Hoog vs. Illinois State
- 210, Jeremy Hoog vs. Tennessee-Martin 218, Jeremy Hoog vs. Southern Illinois
- 201, Jeremy Hoog vs. Illinois State
- 242, Jeremy Hoog vs. Western Illinois 225, Jeremy Hoog vs. Northern Iowa
- 336, Jeremy Hoog vs. Arkansas State
- 1998
- 291, Derek Jensen vs. Harding 296, Derek Jensen vs. Northern Iowa
- 221, Derek Jensen vs. Western Illinois
- 226, Derek Jensen vs. Indiana State
- 271. Derek Jensen vs. Southeast Missouri St.
- 324, Derek Jensen vs. Illinois State
- 224, Derek Jensen vs. Youngstown State 1999
- 321, Jay Rodgers vs. Illinois State
- 237, Jay Rodgers vs. Western Illinois 257. Jav Rodgers vs. Northern Iowa
- 256, Jay Rodgers vs. Southeast Missouri St.
- 395, Jay Rodgers vs. Southern Illinois
- 242, Jay Rodgers vs. Youngstown State 256, Jay Rodgers vs. Tennessee-Martin
- 346, Jay Rodgers vs. Indiana State 2000
- 281, Austin Moherman vs. Missouri Southern
- 221, Austin Moherman vs. Youngstown State 265, Austin Moherman vs. Indiana State
- 204, Austin Moherman vs. Southern Illinois
- 212. Austin Moherman vs. Tennessee-Martin 2001
- 326, Austin Moherman vs. Youngstown State 293. Austin Moherman vs. Indiana State
- 267, Austin Moherman vs. Western Illinois
- 286. Austin Moherman vs. Illinois State 2002
- 218, Ryan Porter vs. East Central 267. Michael White vs. Illinois State
- 284, Michael White vs. Southern Illinois 2003
- 200, A.J. Porter vs. Bacone
- 460, A.J. Porter vs. Illinois State 347, A.J. Porter vs. Western Illinois
- 2004
- 235, A.J. Porter vs. Drake
- 342, A.J. Porter vs. Sam Houston State 217, A.J. Porter vs. Western Kentucky
- 2005
- 220. Scott Carroll vs. Quincy 344, Scott Carroll vs. Southern Illinois
- 225, A.J. Porter vs. Indiana State
- 274 A.I. Porter vs. Western Illinois

2006

- 223. Matt Krapfl vs. Sam Houston State
- 233, Tyler Horner vs. Indiana State
- 221, Tyler Horner vs. Southern Illinois 230, Tyler Horner vs. Illinois State
- 257, Tyler Horner vs. Western Illinois 2007
- 200, Matt Krapfl vs. Missouri S&T

- 247, Cody Kirby vs. Central Arkansas 277, Cody Kirby vs. Illinois State
- 255, Cody Kirby vs. Southeast Missouri St.

2008 261, Cody Kirby vs. Washburn

- 246, Cody Kirby vs. Western Illinois
- 254, Cody Kirby vs. Illinois State
- 253, Cody Kirby vs. Southern Illinois 217, Cody Kirby vs. North Dakota State 2009
- 223, Cody Kirby vs. Murray State
- 252, Cody Kirby vs. Youngstown State 288, Cody Kirby vs. South Dakota State
- 341, Cody Kirby vs. Western Illinois 248, Cody Kirby vs. Illinois State
- 2010
- 281, Cody Kirby at Kansas State
- 298, Cody Kirby vs. Youngstown State 348, Cody Kirby vs. Southern Illinois 210, Cody Kirby at Northern Iowa
- 2011 262, Trevor Wooden, at Eastern Kentucky
- 232, Trevor Wooden, vs. Illinois State 222, Trevor Wooden, at North Dakota State 231, Trevor Wooden, vs. South Dakota State
- 2012 257. Ashton Glaser, at Kansas State
- 357, Ashton Glaser, vs. Murray State
- 214 Kierra Harris vs. South Dakota 230, Kierra Harris, at Northern Iowa 2013
- 212. Kierra Harris, at Murray State
- 310, Ashton Glaser, at Southern Illinois 2014
- 206, Kierra Harris, at Oklahoma State 342, Kierra Harris, at Central Arkansas 2016
- 279, Brodie Lambert, at Indiana State

1970-72

1977

1984-86

1996

2010-16

SMS

- 290, Brodie Lambert, vs. Western Illinois 339, Brodie Lambert, vs. Southern Illinois
- 224, Brodie Lambert, at South Dakota State 2017
- 353, Peyton Huslig at Missouri
- 211, Peyton Huslig vs. Indiana State
- 265, Peyton Huslig at Southern Illinois 2018
- 404, Peyton Huslig, vs. Southern Illinois
- 283, Peyton Huslig, at South Dakota 235, Peyton Huslig, vs. Lincoln 232, Peyton Huslig, vs. Illinois State
- 203, Peyton Huslig, vs. Western Illinois 2019
- 289, Peyton Huslig, at Northern Arizona
- 292, Peyton Huslig, vs. Kennesaw State 315, Peyton Huslig, at Western Illinois (ot) 249, Peyton Huslig, vs. Indiana State
- 2020-21 249, Jaden Johnson at Central Arkansas 278. Jaden Johnson at Western Illinois
- 245, Matt Struck vs. Southern Illinois
- 2021 235, Jason Shelley at Oklahoma State
- 231, Jason Shelley vs. Central Arkansas
- 281, Jason Shelley vs. South Dakota
- 319, Jason Shelley at Illinois State
- 372, Jason Shelley at Youngstown State 225 Jason Shelley vs. Indiana State
- 242, Jason Shelley at North Dakota St.
- 349, Jason Shelley vs. North Dakota 243. Jason Shellev at Southern Illinois
- 320, Jason Shelley vs. Northern Iowa 251, Jason Shelley at Dixie State 279, Jason Shelley vs. UT Martin
- Bears' Helmets Through the Years







1973-74

SMS





1981

1968





1982-83

BEARS

1969

SMS



1987

2014

1978-80







2005-09

1997-99 2000-04



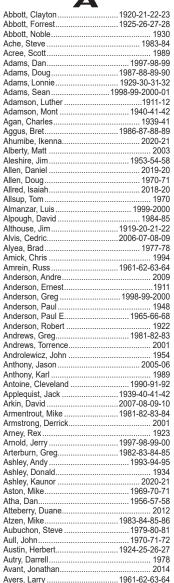
2014-15

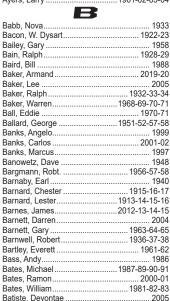
2016-19

71



All-Time Missouri State Football Lettermen







Lonnie Adams 1929-32



Greg Arterburn 1982-85

Brandt, Kobe

Brashears, Guy.



John Batten 1949-52



Dwight Bumpus 1938-41

Carswell, Cedric ...

Carter, Brock..

2019-20

1939-40



Mark Christensen 1986-89

1986

2020-21

Batten, John1949-50-51-52
Bauer, Tim
Baur, Paul 1929-30
Bayless, Bill
Bays, Kenneth
Beach, Dan
Bean, Ray1940-41
Beauchamp, Adam
Bebee, Landon
Becton, Edd
Behlmann, Dan1981-82-83-84
Beisel, Andrew2011-12-13-14
Bell, Aaron
Bell, Bill
Bentley, Rique
Berger, Curtis
Berry, Harry
Berry, Kennan 2012
Berry, Marion
Berry, Nick
Berry, Reuben
Berry, Sybhrian
Beshore, Jared
Bess, Colin
Bhat, Arian
Bills, Shannon
Bird, Max
Birmingham, Dick1956-57
Bisceglia, Michael
Black, Thad
Blackford, Greg
Blair, Bob
Blakley, Bob
Blamey, Kurran2014-15-16-17
Blanar, Patrick
Blanchard, Reggie
Bledsoe, Dan
Bloom, Bob
Bloom, Ron
Bloom, Ron
Bloom, Ron. 1960-61-63 Blount, Michael. 1996 Blow, Cornelius. 1981-82-83-84 Blow, Darius. 2010-11
Bloom, Ron. .1960-61-63 Blount, Michael. 1996 Blow, Cornelius. .1981-82-83-84 Blow, Darius. .2010-11 Blunt, Cory. .1997-98-00
Bloom, Ron. 1960-61-63 Blount, Michael. 1996 Blow, Cornelius. 1981-82-83-84 Blow, Darius. 2010-11 Blunt, Cory. 1997-98-00 Boatright, Ryan. 2013
Bloom, Ron. .1960-61-63 Blount, Michael. .1996 Blow, Cornellius. .1981-82-83-84 Blow, Darius. .2010-11 Blunt, Cory. .1997-98-00 Boatright, Ryan. .2013 Bobsin, Marion. .1932
Bloom, Ron. 1960-61-63 Blount, Michael. 1996 Blow, Cornelius. 1981-82-83-84 Blow, Darius. 2010-11 Blunt, Cory. 1997-98-00 Boatright, Ryan. 2013 Bobsin, Marion. 1932 Bodamer, Brad. 1974-75-76
Bloom, Ron. .1960-61-63 Blount, Michael. .1996 Blow, Cornellius. .1981-82-83-84 Blow, Darius. .2010-11 Blunt, Cory. .1997-98-00 Boatright, Ryan. .2013 Bobsin, Marion. .1932
Bloom, Ron. 1960-61-63 Blount, Michael. 1996 Blow, Cornelius. 1981-82-83-84 Blow, Darius. 2010-11 Blunt, Cory. 1997-98-00 Boatright, Ryan. 2013 Bobsin, Marion. 1932 Bodamer, Brad. 1974-75-76 Bodanske, Harry. 1931 Boehringer, Brent. 1972-73-74 Bohannan, Gary. 1992
Bloom, Ron. 1960-61-63 Blount, Michael. 1996 Blow, Cornelius. 1981-82-83-84 Blow, Darius. 2010-11 Blunt, Cory. 1997-98-00 Boatright, Ryan. 2013 Bobsin, Marion. 1932 Bodamer, Brad. 1974-75-76 Bodanske, Harry. 1931 Boehringer, Brent. 1972-73-74 Bohannan, Gary 1992 Bolda, Greg. 1987-88-89
Bloom, Ron. 1960-61-63 Blount, Michael. 1996 Blow, Cornelius. 1981-82-83-84 Blow, Darius. 2010-11 Blunt, Cory. 1997-98-00 Boatright, Ryan. 2013 Bobsin, Marion. 1932 Bodamer, Brad. 1974-75-76 Bodanske, Harry. 1931 Boehringer, Brent. 1972-73-74 Bohannan, Gary 1992 Bolda, Greg 1987-88-89 Bolz, Caden 2020-21
Bloom, Ron. 1960-61-63 Blount, Michael. 1996 Blow, Cornelius. 1981-82-83-84 Blow, Darius. 2010-11 Blunt, Cory. 1997-98-00 Boatright, Ryan. 2013 Bobsin, Marion. 1932 Bodamer, Brad. 1974-75-76 Bodanske, Harry. 1931 Boehringer, Brent. 1972-73-74 Bohannan, Gary 1992 Bolda, Greg 1987-88-89 Bolz, Caden 2020-21 Bonani, Marcelo 2014-15
Bloom, Ron. 1960-61-63 Blount, Michael. 1998 Blow, Cornelius. 1981-82-83-84 Blow, Darius. 2010-11 Blunt, Cory. 1997-98-00 Boatright, Ryan. 2013 Bobsin, Marion. 1932 Bodamer, Brad. 1974-75-76 Bodanske, Harry. 1931 Boehringer, Brent. 1972-73-74 Bohannan, Gary 1992 Bolda, Greg 1987-88-89 Bolz, Caden 2020-21 Bonani, Marcelo. 2014-15 Booker, Robert. 2012-13-14
Bloom, Ron. 1960-61-63 Blount, Michael. 1996 Blow, Cornelius. 1981-82-83-84 Blow, Darius. 2010-11 Blunt, Cory. 1997-98-00 Boatright, Ryan. 2013 Bobsin, Marion. 1932 Bodamer, Brad. 1974-75-76 Bodanske, Harry. 1931 Boehringer, Brent. 1972-73-74 Bohannan, Gary 1992 Bolda, Greg. 1987-88-89 Bolz, Caden. 2020-21 Bonani, Marcelo. 2014-15 Booker, Robert. 2012-13-14 Boothe, Howard. 1950-51
Bloom, Ron. 1960-61-63 Blount, Michael. 1996 Blow, Cornelius. 1981-82-83-84 Blow, Darius. 2010-11 Blunt, Cory. 1997-98-00 Boatright, Ryan. 2013 Bobsin, Marion. 1932 Bodamer, Brad. 1974-75-76 Bodanske, Harry. 1931 Boehringer, Brent. 1972-73-74 Bohannan, Gary 1992 Bolda, Greg 1987-88-89 Bolz, Caden 2020-21 Bonani, Marcelo 2014-15 Booker, Robert. 2012-13-14 Boothe, Howard 1980-88-89 Bor, Kevin 1984-85
Bloom, Ron. 1960-61-63 Blount, Michael. 1998 Blow, Cornelius. 1981-82-83-84 Blow, Darius. 2010-11 Blunt, Cory. 1997-98-00 Boatright, Ryan. 2013 Bobsin, Marion. 1932 Bodamer, Brad. 1974-75-76 Bodanske, Harry. 1931 Boehringer, Brent. 1972-73-74 Bohannan, Gary 1992 Bolda, Greg 1987-88-89 Bolz, Caden 2020-21 Bonani, Marcelo. 2014-15 Booker, Robert. 2012-13-14 Bothe, Howard 1950-51 Bor, Kevin 1984-85 Boston, Billy 1997-98 Boto, Augie 1948
Bloom, Ron.
Bloom, Ron.
Bloom, Ron. 1960-61-63 Blount, Michael. 1998 Blow, Cornelius. 1981-82-83-84 Blow, Darius. 2010-11 Blunt, Cory. 1997-98-00 Boatright, Ryan. 2013 Bobsin, Marion. 1932 Bodamer, Brad. 1974-75-76 Bodanske, Harry. 1931 Boehringer, Brent. 1972-73-74 Bohannan, Gary 1992 Bolz, Caden 2002-21 Bonani, Marcelo 2014-15 Booker, Robert. 2012-13-14 Bothe, Howard 1950-51 Bor, Kevin 1984-85 Boston, Billy 1997-98 Boto, Augie 1948 Boutwell, Lloyd 1967 Bova, Bryan 2001 Bowens, James 1987-88
Bloom, Ron. 1960-61-63 Blount, Michael. 1998 Blow, Cornelius. 1981-82-83-84 Blow, Darius. 2010-11 Blunt, Cory. 1997-98-00 Boatright, Ryan. 2013 Bobsin, Marion. 1932 Bodamer, Brad. 1974-75-76 Bodanske, Harry. 1931 Boehringer, Brent. 1972-73-74 Bohannan, Gary 1992 Bolda, Greg 1987-88-89 Bolz, Caden 2020-21 Bonani, Marcelo 2014-15 Booker, Robert. 2012-13-14 Boothe, Howard 1950-51 Bor, Kevin 1984-85 Boston, Billy 1997-98 Boto, Augie 1948 Boutwell, Lloyd 1967 Bova, Bryan 2001 Bowens, James 1987-88 Boyer, Jerry 1961-62-63
Bloom, Ron.

Braswell, Montrae	2020-21
Bratton, Cecil	2014-15-16
Braun, Harry	1959-60-61-62
Bravo, Ryan	
Brawner, Travis	1997-98-99
Brecht, Walter	1955
Brehmer, Chris	2007-08
Briggs, Michael	2016
Briley, Joe	1969-70
Brill, Norris	1935-36-37-38
Bristol. Jeff19	99-2000-01-02
Broadnax, Colby	2009
Bromley, Jason	2010
Brown, Dean	1948-49-50-51
Brown, Kevaughn	2007-08
Brown, Kevaughn Brown, Michael	1970-71-72-73
Brown, Richard	1950-51
Brown, Travis	2002-03-04
Broyles, James	
Bruggeman, Pete	1963-64-65-66
Bruna, David	1967-68-69
Brune, Paul	1980
Brunsvold, Corey	1996-97
Bryant, Calvin	1991-92
Bryant, D'Adrian	2005
Bryant, Onjai	1999-2000
Buchholz, Matt	2002-03-04
Buck, Gerald	1918
Buddemeyer, Carson	2020-21
Buford, Dorian Bumpus, Dwight	2011-12-13
Bumpus, Dwight	1938-39-40-41
Bumpus, George	1948
Buncher, Stan	
Bunn, Scott	1981-83
Burkart, Dave	
Burkett, Grant	2020-21
Burkey, John	1063
	1900
Burkey, JohnBurkins, Jerry	1983-84-85-86
Burkins, Jerry	1983-84-85-86
Burks, Ja'Ron Burnett, Shumone	2019-20 1991-92-93-94
Burks, Ja'Ron Burnett, Shumone Burrell. Don (Mgr.)	2019-20 1991-92-93-94 1947-48
Burks, Ja'Ron Burnett, Shumone Burrell, Don (Mgr.) Burrell, Eugene	2019-20 1991-92-93-94 1947-48 1924-25
Burks, Ja'Ron Burnett, Shumone Burrell, Don (Mgr.) Burrell, Eugene Burton, Julian	2019-20 1991-92-93-94 1947-48 1924-25 2011-12-13-14
Burks, Ja'Ron Burnett, Shumone Burrell, Don (Mgr.) Burrell, Eugene Burton, Julian Burton, Otis.	2019-20 1991-92-93-94 1947-48 1924-25 2011-12-13-14 1909-10-11
Burks, Ja'Ron Burnett, Shumone. Burrelt, Don (Mgr.) Burrell, Eugene Burton, Julian. Burton, Otis Butler, James	2019-20 1991-92-93-94 1947-48 1924-25 2011-12-13-14 1909-10-11
Burks, Ja'Ron Burnett, Shumone Burrell, Don (Mgr.) Burrell, Eugene Burton, Julian Burton, Otis. Butler, James Butler, Mike	2019-20 1991-92-93-94 1947-48 1924-25 2011-12-13-14 1909-10-11 1950-51
Burks, Ja'Ron Burnett, Shumone Burrelt, Don (Mgr.) Burrell, Eugene Burton, Julian Burton, Otis. Butler, James Butler, Mike Bybel, Pete	2019-20 1991-92-93-94 1947-48 1924-25 2011-12-13-14 1909-10-11 1950-51 1990-92 1957-58-63-64
Burks, Ja'Ron Burnett, Shumone. Burnett, Don (Mgr.) Burrell, Eugene. Burton, Julian. Burton, Otis. Butler, James. Butler, Mike. Bybel, Pete. Byrd Bryan	2019-20 1991-92-93-94 1994-25 2011-12-13-14 1909-10-11 1950-51 1990-92 1957-58-63-64 2003-04-05-06
Burks, Ja'Ron Burnett, Shumone. Burnett, Don (Mgr.) Burrell, Eugene. Burton, Julian. Burton, Otis. Butler, James. Butler, Mike. Bybel, Pete Byrd, Bryan. Byrd, Derrick.	2019-20 1991-92-93-94 1947-48 1924-25 2011-12-13-14 1950-51 1950-51 1990-92 1957-58-63-64 2003-04-05-06
Burks, Ja'Ron Burnett, Shumone. Burnett, Don (Mgr.). Burrell, Eugene. Burton, Julian. Burton, Otis. Butler, James. Butler, Mike. Bybel, Pete. Byrd, Bryan. Byrd, Derrick. Byrne, Kevin.	2019-20 1991-92-93-94 1947-48 1924-25 2011-12-13-14 1950-51 1950-51 1990-92 1957-58-63-64 2003-04-05-06
Burks, Ja'Ron Burnett, Shumone. Burnett, Don (Mgr.). Burrell, Eugene. Burton, Julian. Burton, Otis. Butler, James. Butler, Mike. Bybel, Pete. Byrd, Bryan. Byrd, Derrick. Byrne, Kevin.	2019-20 1991-92-93-94 1947-48 1924-25 2011-12-13-14 1950-51 1950-51 1990-92 1957-58-63-64 2003-04-05-06
Burks, Ja'Ron Burnett, Shumone. Burnett, Don (Mgr.). Burrell, Eugene. Burton, Julian. Burton, Otis. Buttler, James. Buttler, James. Buttler, Mike. Bybel, Pete. Byrd, Bryan. Byrd, Derrick. Byrne, Kevin	
Burks, Ja'Ron Burnett, Shumone Burrelt, Don (Mgr.) Burrell, Eugene Burton, Julian Burton, Otis. Butler, James Butler, James Butler, Mike Bybel, Pete Byrd, Bryan Byrd, Derrick Byrne, Kevin	
Burks, Ja'Ron Burnett, Shumone Burrelt, Don (Mgr.) Burrell, Eugene Burton, Julian Burton, Otis. Butler, James Butler, James Butler, Mike Bybel, Pete Byrd, Bryan Byrd, Derrick Byrne, Kevin	
Burks, Ja'Ron Burnett, Shumone. Burnett, Don (Mgr.) Burrell, Don (Mgr.) Burrell, Eugene Burton, Julian. Burton, Otis Butler, James. Butler, Mike Bybel, Pete Byrd, Bryan Byrd, Derrick Byrne, Kevin Cacciarelli, Chris Caline, James Calhoun, Chuck	
Burks, Ja'Ron Burnett, Shumone. Burnett, Shumone. Burrell, Don (Mgr.) Burrell, Eugene. Burton, Julian. Burton, Otis. Butler, James. Butler, Mike. Bybel, Pete. Byrd, Bryan. Byrd, Berrick. Byrne, Kevin. Cacciarelli, Chris. Caine, James. Calhoun, Chuck. Calhoun, T. D.	
Burks, Ja'Ron Burnett, Shumone. Burnett, Shumone. Burrell, Don (Mgr.) Burrell, Eugene. Burton, Julian. Burton, Otis. Butler, James. Butler, Mike. Bybel, Pete. Byrd, Bryan. Byrd, Berrick. Byrne, Kevin. Cacciarelli, Chris. Caine, James. Calhoun, Chuck. Calhoun, T. D.	
Burks, Ja'Ron Burnett, Shumone Burnett, Don (Mgr.) Burrell, Don (Mgr.) Burrell, Eugene Burton, Julian. Burton, Otis. Butler, James. Butler, Mike. Bybel, Pete Byrd, Bryan. Byrd, Derrick. Byrme, Kevin Cacciarelli, Chris. Caine, James. Callhoun, T. D. Callaway, Guy. Callender, Ryan.	
Burks, Ja'Ron Burnett, Shumone. Burnett, Don (Mgr.) Burrell, Don (Mgr.) Burrell, Eugene. Burton, Julian. Burton, Otis. Butler, James. Butler, Mike. Bybel, Pete. Byrd, Bryan. Byrd, Derrick. Byrne, Kevin Cacciarelli, Chris. Calinoun, Chuck Calhoun, T. D. Callemay, Guy. Callender, Ryan. Calloway, Vernon.	
Burks, Ja'Ron Burnett, Shumone. Burrelt, Don (Mgr.) Burrelt, Eugene. Burton, Julian. Burton, Otis. Butler, James. Butler, James. Bytler, Pete Byrd, Bryan. Byrd, Derrick. Byrne, Kevin. Cacciarelli, Chris. Caline, James. Calhoun, T. D. Callaway, Guy. Calleder, Ryan. Calloway, Vernon. Cambier, John	
Burks, Ja'Ron Burnett, Shumone. Burnett, Shumone. Burnetl, Don (Mgr.) Burrell, Eugene. Burton, Julian. Burton, Otis. Butler, James. Butler, Mike. Bybel, Pete. Byrd, Bryan. Byrd, Derrick. Byrme, Kevin. Cacciarelli, Chris. Caine, James. Calhoun, T. D. Callaway, Guy. Callender, Ryan. Calloway, Vernon. Cambierl, John Campbell, DeWayne.	
Burks, Ja'Ron Burnett, Shumone. Burnett, Shumone. Burrell, Don (Mgr.) Burrell, Eugene. Burton, Julian. Burton, Otis. Butler, James. Butler, Mike. Bybel, Pete. Byrd, Bryan. Byrd, Derrick. Byrne, Kevin Cacciarelli, Chris. Caine, James. Callhoun, T. D. Callaway, Guy. Callender, Ryan Callloway, Vernon. Campbell, DeWayne. Campbell, DeWayne. Campbell, DeWayne.	
Burks, Ja'Ron Burnett, Shumone. Burnett, Don (Mgr.) Burrell, Don (Mgr.) Burrell, Eugene. Burton, Julian. Burton, Otis. Butler, James. Butler, Mike. Bybel, Pete. Byrd, Bryan. Byrd, Derrick. Byrne, Kevin Cacciarelli, Chris. Calineun, Chuck Calhoun, T. D. Callaway, Guy. Callender, Ryan Calloway, Vernon. Cambier, John Campbell, DeWayne. Campbell, Walter Cannavan, Nick	
Burks, Ja'Ron Burnett, Shumone. Burrelt, Don (Mgr.) Burrelt, Eugene. Burton, Julian. Burton, Otis. Butler, James. Butler, Mike. Bybel, Pete. Byrd, Byran. Byrd, Derrick. Byrne, Kevin Cacciarelli, Chris. Caline, James. Calhoun, T. D. Callaway, Guy. Callender, Ryan. Calloway, Vernon. Cambier, John Campbell, DeWayne. Canpoel, Walter. Canavan, Nick Cannon, James.	
Burks, Ja'Ron Burnett, Shumone Burnett, Shumone Burrell, Don (Mgr.) Burrell, Eugene Burton, Julian. Burton, Otis. Butler, James. Butler, Mike Bybel, Pete Byrd, Bryan. Byrd, Derrick Byrne, Kevin Cacciarelli, Chris. Caine, James. Calhoun, T. D. Callaway, Guy. Callender, Ryan Calloway, Verron Cambier, John Campbell, DeWayne Campbell, Walter Canavan, Nick Cannon, James Cannon, Jason	
Burks, Ja'Ron Burnett, Shumone. Burnett, Don (Mgr.) Burrell, Don (Mgr.) Burrell, Eugene Burton, Julian. Burton, Otis Butler, Mike. Bybel, Pete Byrd, Bryan Byrd, Derrick. Byrne, Kevin Cacciarelli, Chris Caine, James Calhoun, Chuck Calhoun, T. D. Callaway, Guy Callaway, Guy Calloway, Vernon Campbell, DeWayne Campbell, Walter Canavan, Nick Cannon, James Cannon, Jason Cannon, Kirby	
Burks, Ja'Ron Burnett, Shumone Burnett, Shumone Burrell, Don (Mgr.) Burrell, Eugene Burton, Julian. Burton, Otis. Butler, James. Butler, James. Butler, Mike. Bybel, Pete Byrd, Bryan. Byrd, Derrick. Byrne, Kevin Cacciarelli, Chris. Caine, James. Calhoun, Chuck. Calhoun, T. D. Callaway, Guy. Callender, Ryan Calloway, Verron Cambier, John Campbell, DeWayne. Campbell, Walter Cannon, James Cannon, James Cannon, Jason Cannon, Kirby. Capell, Wes Carney, Paul	
Burks, Ja'Ron Burnett, Shumone Burnett, Shumone Burrell, Don (Mgr.) Burrell, Eugene Burton, Julian. Burton, Otis. Butler, James. Butler, James. Butler, Mike. Bybel, Pete Byrd, Bryan. Byrd, Derrick. Byrne, Kevin Cacciarelli, Chris. Caine, James. Calhoun, Chuck. Calhoun, T. D. Callaway, Guy. Callender, Ryan Calloway, Verron Cambier, John Campbell, DeWayne. Campbell, Walter Cannon, James Cannon, James Cannon, Jason Cannon, Kirby. Capell, Wes Carney, Paul	
Burks, Ja'Ron Burnett, Shumone. Burrelt, Don (Mgr.) Burrelt, Eugene. Burton, Julian. Burton, Otis. Butler, James. Butler, Mike. Bybel, Pete. Byrd, Bryan. Byrd, Derrick. Byrne, Kevin. Cacciarelli, Chris. Caline, James. Calhoun, T. D. Callaway, Guy. Callender, Ryan. Calloway, Vernon. Cambier, John Campbell, DeWayne. Canavan, Nick. Cannon, James. Cannon, James. Cannon, Jason. Cannon, Kirby. Cappell, Wes	
Burks, Ja'Ron Burnett, Shumone Burnett, Shumone Burrell, Don (Mgr.) Burrell, Eugene Burton, Julian Burton, Otis. Butler, James. Butler, Mike Bybel, Pete Byrd, Bryan. Byrd, Derrick Byrne, Kevin Cacciarelli, Chris. Caine, James. Calhoun, T. D. Callaway, Guy. Callender, Ryan Calloway, Vernon. Campbell, DeWayne. Campbell, DeWayne. Cannon, James Cannon, James Cannon, Jason Cannon, Kirby. Capell, Wes Carney, Paul Carr, Craig	

Carter, Charles	2040
Carter, Jack	2010
Carter, Jacquez	2019
Carter, Kam	
Carter, Samuel	1957-58
Cashner, Cecil	1945
Cassada, Randall	1939
Castleman, Jon	.1978-79-80-81
Castling, Gordon	
Chaffin, Fred	
Chambers, Brandon	2002
Chambers, Willis	2014-15-16
Chambers, Tahj	2020
Chaney, Seginald	2012-13
Chapin, Wendall	1933
Chappelear, Travis	2009
Chatman, Mike	
Chatman, Stephen	1969-70
Cheaton Brandon	2013-14
Cheaton, Brandon	1010-20-21-22
Cherry, Joe	1026
Cherry, Max	1010 21 22 22
Charm, Matz	1020 20
Cherry, Metz	
Chiles, Jordan	. 2008-09-10-11
Chio, Mauricio	
Chittim, Sim	1931
Chojnacki, Brent	
Christensen, Cole	.2015-16-17-18
Christensen, Mark	.1986-87-88-89
Christian, Richard	1952-53
Christophel, Eric	.2012-13-14-15
Clanton, Coleman	2016-17
Clardy, Aaron	.2015-16-17-18
Clark, Donovan	2021
Clark, Ron	
Clarkson, Eric	1006 07
Clayton Sam	1959-60-62-63
Claxton, Sam	.1959-60-62-63
Claxton, SamClayton, Ted	1939-40-46
Clayton, Ted	.1959-60-62-63 1939-40-46 .1951-52-53-56
Clayton, Ted	.1959-60-62-63 1939-40-46 .1951-52-53-56 1938
Claxton, Sam	.1959-60-62-63 1939-40-46 .1951-52-53-56 1938 45-50-52-53-54
Claxton, Sam. Clayton, Ted. Cleland, Charles Clemensen, Ned Clingan, Jack	.1959-60-62-63 1939-40-46 .1951-52-53-56 1938 45-50-52-53-54 2021
Claxton, Sam	.1959-60-62-63 1939-40-46 .1951-52-53-56 1938 45-50-52-53-54 2021
Claxton, Sam	.1959-60-62-63 1939-40-46 .1951-52-53-56 1938 45-50-52-53-54 2021 1947-56 1911-12-13
Claxton, Sam	.1959-60-62-63 1939-40-46 .1951-52-53-56 1938 45-50-52-53-54 2021 1947-56 1911-12-13
Claxton, Sam Clayton, Ted	.1959-60-62-63
Claxton, Sam. Clayton, Ted Cleland, Charles Clemensen, Ned Clingan, Jack 19 Clinton, Gary Clopton, Danny. Clopton, Tom Close, Jason Cluck, Michael Coats, Rick	.1959-60-62-63
Claxton, Sam Clayton, Ted	.1959-60-62-63
Claxton, Sam Clayton, Ted	.1959-60-62-63
Claxton, Sam Clayton, Ted	.1959-60-62-63
Claxton, Sam Clayton, Ted Cleland, Charles Clemensen, Ned Clingan, Jack	.1959-60-62-631939-40-461951-52-53-561938 45-50-52-53-541947-561911-12-132002-031967-68-69-7019742014-15-161974-752018
Claxton, Sam. Clayton, Ted Cleland, Charles Clemensen, Ned Clingan, Jack 19 Clinton, Gary Clopton, Danny. Clopton, Tom Close, Jason Cluck, Michael Coats, Rick Coburn, Daryl Coburn, Rich Coffin, Alex Coker, Scot	.1959-60-62-63
Claxton, Sam. Clayton, Ted Cleland, Charles Clemensen, Ned Clingan, Jack 19 Clinton, Gary Clopton, Danny Clopton, Tom Close, Jason Cluck, Michael Coats, Rick Coburn, Daryl Coburn, Rich Coffin, Alex Coker, Scot Colbert, Marcus	.1959-60-62-63
Claxton, Sam Clayton, Ted	.1959-60-62-63
Claxton, Sam. Clayton, Ted Cleland, Charles Clemensen, Ned Clingan, Jack Clingan, Jack 19 Clinton, Gary Clopton, Danny Clopton, Tom Close, Jason Cluck, Michael Coburn, Daryl. Coburn, Rick Coburn, Rich Coffin, Alex Coker, Scot Collet, Marcus Colby, Ralph Cole, Dylan	.1959-60-62-63
Claxton, Sam. Clayton, Ted Cleland, Charles Clemensen, Ned Clingan, Jack Clopton, Gary Clopton, Danny. Clopton, Tom Close, Jason Cluck, Michael Coats, Rick Coburn, Daryl Coburn, Rich Coffin, Alex Coker, Scot Colbert, Marcus Cole, Dylan Coleman, Lee	.1959-60-62-63
Claxton, Sam Clayton, Ted	.1959-60-62-63
Claxton, Sam Clayton, Ted Cleland, Charles Clemensen, Ned Clingan, Jack Clingan, Jack Clinton, Gary Clopton, Danny Clopton, Tom Close, Jason Cluck, Michael Coats, Rick Coburn, Daryl Cobun, Rich Coffin, Alex Coker, Scot Colbert, Marcus Coley, Balph Cole, Dylan Coleman, Lee Coleus, Godey Coley, Leon	.1959-60-62-63
Claxton, Sam. Clayton, Ted Cleland, Charles Clemensen, Ned Clingan, Jack 19 Clinton, Gary Clopton, Danny Clopton, Tom Close, Jason Cluck, Michael Coats, Rick Coburn, Daryl. Coburn, Rich Coburn, Rich Coffin, Alex Coker, Scot Colleert, Marcus Coley, Ralph Cole, Dylan Colewan, Lee Coleus, Godey Coley, Leon Collins, Chandler	.1959-60-62-63
Claxton, Sam Clayton, Ted	.1959-60-62-63
Claxton, Sam Clayton, Ted Cleland, Charles Clemensen, Ned Clingan, Jack	.1959-60-62-63
Claxton, Sam. Clayton, Ted Cleland, Charles Clemensen, Ned Clingan, Jack	.1959-60-62-63
Claxton, Sam. Clayton, Ted Cleland, Charles Clemensen, Ned Clingan, Jack Clingan, Jack Clopton, Danny Clopton, Tom Close, Jason Cluck, Michael Coburn, Bich Coburn, Rich Coburn, Rich Coffin, Alex Coker, Scot Colbert, Marcus Coley, Ralph Coleus, Godey Coleus, Godey Coleus, Godey Collins, Chandler Collins, J. Herbert. Collins, Phillip Colon, Chris Colvin, Andrew	.1959-60-62-63
Claxton, Sam Clayton, Ted	.1959-60-62-63
Claxton, Sam Clayton, Ted Cleland, Charles Clemensen, Ned Clingan, Jack	.1959-60-62-63
Claxton, Sam. Clayton, Ted Cleland, Charles Clemensen, Ned Clingan, Jack Clingan, Jack Clopton, Gary Clopton, Danny Clopton, Tom Close, Jason Cluck, Michael Coats, Rick Coburn, Paryl Coburn, Rich Coburn, Rich Coffin, Alex Coker, Scot Colloet, Marcus Colbert, Marcus Coley, Ralph Coleus, Godey Coleus, Godey Coley, Leon Collins, Chandler Collins, Phillip Colon, Chris Colvin, Andrew Congdon, Garrett Condin, James Conners, Bill	.1959-60-62-63
Claxton, Sam Clayton, Ted Cleland, Charles Clemensen, Ned Clingan, Jack	.1959-60-62-63
Claxton, Sam Clayton, Ted	.1959-60-62-63
Claxton, Sam Clayton, Ted Cleland, Charles Clemensen, Ned Clingan, Jack	.1959-60-62-63
Claxton, Sam Clayton, Ted	.1959-60-62-63
Claxton, Sam Clayton, Ted	.1959-60-62-63
Claxton, Sam Clayton, Ted	.1959-60-62-63



.... 1933 1973

Cooper, Derek	1988-91-92
Cooper, Michael	2005-06
Cooper, Shawn	1989-90-91
Cooper, Tra'Keci	2020
Cooper-Falls, Mikael	2009-12-13
Coopwood, Greg	2013
Coose, Vernon	
Cordry, Ron	1955-56-57-58
Cornejo, Keyon	
Cosey, Michael	
Cota, Steve	
Cotton, Cedric	
Cotton, J.C	
Coulter, Robert	1934-35-36
Craig, Jim	1910-11
Craig, John	
Craig, Marlin	1947-48-49-50
Cramer, Dale	
Crase, Len	
Craun, Justin	
Crawford, Phil	1938-39-40-41
Creed, Griff	
Crews, Dolph	1936-37-38-39
Crissup, Chad	
Cross, Dave	1975-76-77-78
Crouch, Derrick	1992-93
Crow, Ralph	1941
Crowder, Calan	2014-15-16-17
Crowder, Tristan	2016
Crutcher, Mike	2011-12-13-14
Cummings, Jay	
Cummings, Dave	
Cummins, Alvin	1958-59-60-61
Cummins, Tim	
Current, Chris	2011
Currie, Tyler	2017-18-19
Curry, Dewayne	
**	

D	
Dahl, Erik	2009-10
Dale, Justin	2001
Damron, Pat	1996
Danenhour, George	1914-15
Daniel, Darius	2014-15-16-17
Daniels, Donovan	2018-19
Daniels, Mark	1977-78-79-80
Daniels, Maurice	1996-97-98
Daniels, Mike	
Danklef, Joe	
Darden, Richard	2014-15
Darnell, Dennis	
Davis, Bill	
Davis, Branyon	1995
Davis, Carl	
Davis, Dick	
Davis, Earl	
Davis, Eric	
Davis, Gerald	
Davis, Jonathan	
Davis, Kendrick	
Davis, Luther	
Davis, Nate	
Davis, Oliver	
Dawson, Jeremy	
Dawson, John	
Dawson, Wally	
Day, Joe	
Debro, Dee	
Dechant, Zach	
Deering, Leo	
Dees, Bob	
Delaney, Donny	
Denney, Frank Denson, Aaron	
DeRogowski, John	
Detherage, H.E	
Detrierage, FLE	1917

Detwiler, Grant	2008-09
Dewitt, Bill	1945-46
Dickehut, Clayton	2007-08
Dickerson, Larry	1968-69-70-71
Dickerson, Mark	1972-73-74-75
Dickey, Carl	1954-55
Dieckhaus, Paul	1978-79-80
Dilbeck, Jeff	1987-88
Dillard, Greg	1970-71-72-73
Dittmar, Joseph	
Dixon, Denver	1966
Dixon, Montoi	1995-96
Dixon, Kelvin	
Dizadyk, Jolley	1941-45
Dobson, Rodderick	2003-04
Dodd, Tom	1927-28-29
Don de'Ville, Derek	1995-96
Donegan, Bill	71-72-73-74
Dorian, Ed	1957-58-59
Dossie, Clarence	1995-96-97
Dotson, Cadarrius	2009-10-11-12
Douglas, Chris	2009-10-11
Douglass, Bill	
Douglass, Gene	1966-67-68
Douglass, John	
Dow, Dave	1990-91-92-93
Downing, Harry	
Drake, Zach	2016-17
Drummond, Jerry	
Dryton, Jack	1953-54-55
Duggan, John	2002-03
Duke, Brad	1994-95-96-97
Dukes, Elijah	1985-86-87
Dula, Darren	2005-06
Dulin, Bill	1991-92
Durham, Brad	
Durham, Carl	
Duron, Jake	2007-08-09-10

E	
Eagleberger, Gerry	1938-39-40
Eales, Vernon	1927-29-30
Earl, Malik	.2014-15-16-17
Earp, Jack	
Easley, Gary	
Eason, Dan	
Eason, Norman	
Eatman, Lucas	
Eaton, Kenny	1967-68-69
Eddy, Brian	
Eddy, Mike	.1969-70-71-72
Eden, Bobby	
Edwards, DeAngelo	2001-02
Edwards, Groshawn	
Edwards, John	
Edwards, Rod	
Egbert, Beach	
Egbim, McNeece	
Ellerman, Fred	
Ellifrits, Sam	
Elliott, Howard	
Elliott, Jacob	
Ellis, Kevin	
Ellison, J. D	
Emerson, Spencer	
Emery, Jared	
Emeterio, Frank	
Endres, William	
Endsley, Torre	
Engleman, Finis	
English, Patrick	
Ennis, Steve	
Erb, Greg	
Eskridge, John	
Esters, Jalen	
Estes, Preston	. 1984-85-86-87

Estas Boss	4000 05 00
Estes, Ryan	
Etter, Dale	1981-82
Eustis, Dave	1959
Evans, Michael	2004-06
Evans, Quintin	1988-89-90-91
Evans, Wayne	1983-84-85-86
Everhardt, Glen	
Eversley, Jordan	2006-07
Ezard, Travis	1989-90-91-92
Ezaru, mavis	1909-90-91-92

F	
Faapouli, Aisali	1999
Farley, Frank	1979-80
Farrar, Chris	2005-06-07-08
Farrar, Sandy	1965-67
Farris, Kaya	2002-03-04-05
Feagin, Corey	2012-13
Ferguson, Bud	1984-85
Ferguson Tevan 20	09-10-11-12-13
Fick, Scott	1976-78-80
Fields. Kent	1988
Fields, KentFields, Robert	2011
Fiester. Richard	1960-61
Fiester, Richard Finan, Tom	1954-55
Finders, John	1979-80-81-82
Finley, C.C.	2004
Finley, Charles	1956-57-58-59
Finley, Greg Finley, Marco	1982
Finley, Marco	2008
Finney, Clay	1995-96
Fishburn, Jeff	1972-73-74
Fisher, Tom	1979
Fitch. Jason	2012
Fitzgerald, lan	2020-21
Fitzgerald, Pat	2001
Fitzgerald, Sean Flaugh, Easton	2021
Flaugh, Easton	.2015-16-17-18
Fleming, Pat	2001-02
Flemming, Cmrn	
Fletcher, Jim	
Fletcher, Rodney	1998-99
Flint, Tony	1996-97-98
Florea, Bryon	4000.00
Fontaine, Tacoma Forcelli, Frank	1060 64 62
Ford Frad	1075 76
Ford, Fred Fornadel, Pat	2011 12
Forrest, Buckshot	2000 01 02
Forsythe, Ray	1046-47-48-40
Fortner, Mike	1972-73-74
Foster, Ben	
Fowler, DeLaun	1992-93-94-95
Fowler, Earl	1989-90-91
Fox, Carl	1934-35-36-37
Fox, Michael	
Frangoulis, Jon	
Franklin, Everett	1965
Franklin, James	1951-57-58
Franks, E. K	1992
Freeny, Jerry	1992-93-94
Freeze. Dalton	2013
Frerichs, Scott	1986-87
Frerichs, Scott Fresquez, Robbie	1994-95
Fromm, Jack Frost, D.J	1982
Frost, D.J	2019
Frost, Damon	
Fulbright, John	1980-81-82
Fulton, Rick	1983-84
Furmanek, Eric	.2014-15-16-17
Fusco, Joe Fuselier, Justin	1981
ruselier, Justin	.∠∪∪7-∪8-09-10

G	
Gaddis, Donnie	1962-63-64
Gailey, Mike	1998-99-2000-01
Galbierz, Richard	2011-12-13-14

Galbraith, Randy	1973
Galloway, Jack	1922-23-24
Garbee, Gene	1929-30
Garbutt, Angelo	2017-18-19
Gardner, Doug	1985-86-87-88
Garnett, C.J.	
Gasser, Danny	
Gatlin, Keith	
Gavins, Mike	
Geddes, RickGehrt, Mark	1972-73
Genrt, Mark	1988-89
Geisz, Chris	2005-06-07-08
Geller, Kyle	
George, Bill	1981-82-83-84
George, Bobby	
George, Christy	1963-66
George, Dean	1940-41
Giacomin, Art	1957-58-59-60
Gianini, John	1976-77-78-80
Giardano, Joe	1982-83-84-85
Gibson, Jack	1945
Gilbert, David	1994
Gilbert, Tony	
Gilbow, Matt	
Gillespie, Brad	1004 05 06 07
Gillespie, Brian	1994-95-96-97
Gillespie, Brian	1993-94
Gilliam, Doug	1986-87-88
Gillis, Robert	1969-70-71-72
Gillon, Tony	
Gist, John	1958
Glaser, Ashton	
Glass, Jim	
Glazier, Bill	1946-47-48-49
Glazier, Bud	1952-55
Glosier, Tony	
Goddard, Larry	1964-65-66
Godfrey, Bernard	
Godwin, Bobby	
Gold, Tom	
Goldak, Paul	
Goode, Chris	2003-04-06
Gore, Beno	1000 00 01 02
Goree, Devin	2020 24
Gose, Tom	1988-89
Gourley, Terry	1981-82-83-84
Graber, Gary	1969-70
Grady, Anthony	2010-12-13
Graf, Mark	
Graham, Dan	
Grammar, Jim	
Grana, Bob	
Grant, Eugene	1930-31
Grantham, Silas	1940-41-42
Graves, Earl	1937-38-39-40
Gray, Marlin	1951-52
Gray, Tim	1986-87-88
Gray, Verick	1999
Grayson, Earenest	
Greely, Eric	
Green, Ryan	
Greene, Ryan	
GIECHE, JUSEUH	1857

Haas, Joe	1985
Hackmann, Tom	
Hageman, Bruce	
Hageman, Ralph	1962-66
Hager, Vance	1968
Hahn, Kyle	2011-12-13
Hake, Luke	1992-93-94-95
Haley, Ray	1947-48-51
Hall, Bill	1962
Hall, Paul	1941-42
Hall, P.J	
Hall, Payne	2005-06
Hall, William	
Halterman, Jack	1956-57
Ham, Dan	1980
Ham, Ray	
Hamilton, Bob	
Hamilton, Lyle	1969-70-71-72
Hamilton, Ron	

Greene, Joseph... Greer, Earl...... Greer, Marion.....

Greer, Matt...... Greer, Milford...

Grosso, Daniel...... Grote, Richard......

Groth, Randy


..... 1957

......1915-16-17

....1913-14-15-16

......19731990-91-92

..... 1972-73-74



Bill Douglas 1963-66



Carl Durham 1928-31



Richard Galbierz 2011-14



John Gianini 1976-80



Harold Harmon 1938-40



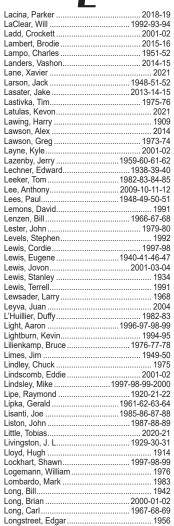
Hamilton, Tom
Hampel Can: 1067 69 60
Hampton, LeKeith
Hanna, Clay 1989-90
Hanneke, John 1981-82
Haraldson, Bob
Harbolt, Robert
Harbor, Clay
Harbor, Cory
Hardy, Cressen
Harle, Fred
Harman, Jason
Harmon, Demetrius2004-05
Harmon, Harold
Harmon, Walton1931-32-33-34
Harper, Luke
Harriger, Jake1998-99-00-01
Harriger, Matt
Harris, Chris
Harris, Jim
Harris, Kierra
Harris, Phil
Tallis, Fill
Harris, Tanyon
Harris, Steve
Harrison, Ralph1945-48-49-50-51
Harrison, Will 1909-10-11
Hart, Dylan2007
Hartwig, Scott
Hartzog, Lewis
Harvey, John1979-80-81
Harvin, Isaac
Haseltine, Kenneth
Haseltine, Martin
Hashagen, David
Hatcher, Marty
Hause, Bill
Haydon, Ronald
Hayes, Gerald1969-70-71
Hayes, Truman 1909
Hays, Hunter2013-14
Hayward, Chris
Head, Bruce
Heaston, Ryan2012-13-14-15
Heaston, Ryan2012-13-14-15 Heck, Bob1948-50-52-53
Heaston, Ryan
Heaston, Ryan 2012-13-14-15 Heck, Bob 1948-50-52-53 Hedgepath, Bill 1978-79-80-81 Heim, David 1984-85-86
Heaston, Ryan 2012-13-14-15 Heck, Bob 1948-50-52-53 Hedgepath, Bill 1978-79-80-81 Heim, David 1984-85-86 Heim, Dennis 1974-75-76-77
Heaston, Ryan 2012-13-14-15 Heck, Bob 1948-50-52-53 Hedgepath, Bill 1978-79-80-81 Heim, David 1984-85-86 Heim, Dennis 1974-75-76-77
Heaston, Ryan 2012-13-14-15 Heck, Bob 1948-50-52-53 Hedgepath, Bill 1978-79-80-81 Heim, David 1984-85-86 Heim, Dennis 1974-75-76-77 Heitert, Danny 1972-73-74 Helfrecht, Bill 1967-68-69
Heaston, Ryan 2012-13-14-15 Heck, Bob 1948-50-52-53 Hedgepath, Bill 1978-79-80-81 Heim, David 1984-85-86 Heim, Dennis 1974-75-76-77 Heitert, Danny 1972-73-74 Helfrecht, Bill 1967-68-69 Helfrecht, Charles 1965-66-67
Heaston, Ryan 2012-13-14-15 Heck, Bob 1948-50-52-53 Hedgepath, Bill 1978-79-80-81 Heim, David 1984-85-86 Heim, Dennis 1974-75-76-77 Heitert, Danny 1972-73-74 Helfrecht, Bill 1967-66-69 Helfrecht, Charles 1965-66-67 Heman, Joel 1993-94
Heaston, Ryan 2012-13-14-15 Heck, Bob 1948-50-52-53 Hedgepath, Bill 1978-79-80-81 Heim, David 1984-85-86 Heim, Dennis 1974-75-76-77 Heifrecht, Danny 1972-73-74 Helfrecht, Bill 1967-68-69 Helfrecht, Charles 1965-66-67 Heman, Joel 1993-94 Henbest, Jen 1976-77
Heaston, Ryan 2012-13-14-15 Heck, Bob 1948-50-52-53 Hedgepath, Bill 1978-79-80-81 Heim, David 1984-85-86 Heim, Dennis 1974-75-76-77 Heitert, Danny 1972-73-74 Helfrecht, Bill 1967-68-69 Helfrecht, Charles 1965-66-67 Heman, Joel 1993-94 Henbest, Jen 1976-77 Henderson, Austin 2016-17-18-19
Heaston, Ryan 2012-13-14-15 Heck, Bob 1948-50-52-53 Hedgepath, Bill 1978-79-80-81 Heim, David 1984-85-86 Heim, Dennis 1974-75-76-77 Heitert, Danny 1972-73-74 Helfrecht, Bill 1967-68-69 Helfrecht, Charles 1965-66-67 Heman, Joel 1993-94 Henbest, Jen 1976-77 Henderson, Austin 2016-17-18-19 Henderson, Burl 1922-23-24-25
Heaston, Ryan. 2012-13-14-15 Heck, Bob. 1948-50-52-53 hedgepath, Bill. 1978-79-80-81 Heim, David. 1984-85-86 Heim, Dennis. 1974-75-76-77 Heiftert, Danny. 1972-73-74 Helfrecht, Bill. 1967-68-69 Helfrecht, Charles. 1995-66-67 Heman, Joel. 1993-94 Henbest, Jen. 1976-77 Henderson, Austin. 2016-17-18-19 Henderson, Burl. 1922-32-42-25 Henderson, David. 1974-75
Heaston, Ryan 2012-13-14-15 Heck, Bob 1948-50-52-53 Hedgepath, Bill 1978-79-80-81 Heim, David 1984-85-86 Heim, Dennis 1974-75-76-77 Heitert, Danny 1972-73-74 Helfrecht, Bill 1967-68-69 Helfrecht, Charles 1965-66-67 Heman, Joel 1993-94 Henbest, Jen 1976-77 Henderson, Austin 2016-17-18-19 Henderson, Burl 1922-23-24-25 Henderson, David 1974-75 Henderson, Effon 1920-21-22-23
Heaston, Ryan 2012-13-14-15 Heck, Bob 1948-50-52-53 Hedgepath, Bill 1978-79-80-81 Heim, David 1984-85-86 Heim, Dennis 1974-75-76-77 Heitert, Danny 1972-73-74 Helfrecht, Bill 1967-68-69 Helfrecht, Charles 1965-66-67 Heman, Joel 1993-94 Henbest, Jen 1976-77 Henderson, Austin 2016-17-18-19 Henderson, Burl 1922-23-24-25 Henderson, David 1974-75 Henderson, Effon 1920-21-22-23
Heaston, Ryan 2012-13-14-15 Heck, Bob 1948-50-52-53 Hedgepath, Bill 1978-78-80-81 Heim, David 1984-85-86 Heim, Dennis 1974-75-76-77 Heitert, Danny 1972-73-74 Helfrecht, Bill 1967-68-69 Helfrecht, Charles 1965-66-67 Heman, Joel 1993-94 Henbest, Jen 1976-77 Henderson, Austin 2016-17-18-19 Henderson, Burl 1922-23-24-25 Henderson, David 1974-75 Henderson, Efton 1920-21-22-23 Henderson, Jaylen 2019
Heaston, Ryan 2012-13-14-15 Heck, Bob 1948-50-52-53 Hedgepath, Bill 1978-79-80-81 Heim, David 1984-85-86 Heim, Dennis 1974-75-76-77 Heitert, Danny 1972-73-74 Helfrecht, Bill 1967-68-69 Helfrecht, Charles 1965-66-67 Heman, Joel 1993-94 Henbest, Jen 1976-77 Henderson, Austin 2016-17-18-19 Henderson, Burl 1922-23-24-25 Henderson, David 1974-75 Henderson, Effon 1920-21-22-23 Henderson, Jaylen 2019 Henderson, Lorenzo 2002-03
Heaston, Ryan 2012-13-14-15 Heck, Bob 1948-50-52-53 Hedgepath, Bill 1978-79-80-81 Heim, David 1984-85-86 Heim, Dennis 1974-75-76-77 Heitert, Danny 1972-73-74 Helfrecht, Bill 1967-68-69 Helfrecht, Charles 1965-66-67 Heman, Joel 1993-94 Henbest, Jen 1976-77 Henderson, Austin 2016-17-18-19 Henderson, Burl 1922-23-24-25 Henderson, David 1974-75 Henderson, Efton 1920-21-22-23 Henderson, Jaylen 2019 Henderson, Lorenzo 2002-03 Henley Dick 1947-487
Heaston, Ryan 2012-13-14-15 Heck, Bob 1948-50-52-53 Hedgepath, Bill 1978-79-80-81 Heim, David 1984-85-86 Heim, Dennis 1974-75-76-77 Heitert, Danny 1972-73-74 Helfrecht, Bill 1967-68-69 Helfrecht, Charles 1965-66-67 Heman, Joel 1993-94 Henbest, Jen 1976-77 Henderson, Austin 2016-17-18-19 Henderson, Burl 1922-23-24-25 Henderson, David 1974-75 Henderson, Efton 1920-21-22-23 Henderson, Lorenzo 2002-03 Henley, Dick 1947-487 Heppert, Jeff 1982
Heaston, Ryan 2012-13-14-15 Heck, Bob 1948-50-52-53 Hedgepath, Bill 1978-79-80-81 Heim, David 1984-85-86 Heim, Dennis 1974-75-76-77 Heitert, Danny 1972-73-74 Helfrecht, Bill 1965-68-69 Helfrecht, Charles 1965-66-67 Heman, Joel 1993-94 Henbest, Jen 1976-77 Henderson, Austin 2016-17-18-19 Henderson, Burl 1922-23-24-25 Henderson, David 1974-75 Henderson, Efton 1920-21-22-23 Henderson, Jaylen 2019 Henderson, Lorenzo 2002-03 Henley, Dick 1947-487 Heppert, Jeff 1982 Herman, Tom 1970-71-72-73
Heaston, Ryan. 2012-13-14-15 Heck, Bob. 1948-50-52-53 hedgepath, Bill. 1978-79-80-81 Heim, David. 1984-85-86 Heim, Dennis. 1974-75-76-77 Heitert, Danny. 1972-73-74 Helfrecht, Bill. 1967-68-69 Helfrecht, Charles. 1995-66-67 Heman, Joel. 1993-94 Henbest, Jen. 1976-77 Henderson, Austin. 2016-17-18-19 Henderson, Burl. 1922-23-24-25 Henderson, Efton. 1920-21-22-23 Henderson, Lorenzo. 2002-03 Henderson, Lorenzo. 2002-03 Henley, Dick. 1947-487 Heppert, Jeff. 1982 Herman, Tom. 1970-71-72-73 Herndon, Dwayne. 1961-62
Heaston, Ryan 2012-13-14-15 Heck, Bob 1948-50-52-53 Hedgepath, Bill 1978-79-80-81 Heim, David 1984-85-86 Heim, Dennis 1974-75-76-77 Heitert, Danny 1972-73-74 Helfrecht, Bill 1967-68-69 Helfrecht, Charles 1965-66-67 Hemnan, Joel 1993-94 Henbest, Jen 1976-77 Henderson, Austin 2016-17-18-19 Henderson, Burl 1922-23-24-25 Henderson, David 1974-75 Henderson, Jaylen 2019 Henderson, Lorenzo 2002-03 Henley, Dick 1947-487 Heppert, Jeff 1982 Herman, Tom 1970-71-72-73 Herndon, Dwayne 1961-62 Herold, Riley 2016
Heaston, Ryan 2012-13-14-15 Heck, Bob 1948-50-52-53 Hedgepath, Bill 1978-79-80-81 Heim, David 1984-85-86 Heim, Dennis 1974-75-76-77 Heitert, Danny 1972-73-74 Heifrecht, Bill 1967-68-69 Helfrecht, Charles 1965-66-67 Heman, Joel 1993-94 Henbest, Jen 1976-77 Henderson, Austin 2016-17-18-19 Henderson, Burl 1922-23-24-25 Henderson, David 1974-75 Henderson, Efton 1920-21-22-23 Henderson, Lorenzo 2002-03 Henley, Dick 1947-487 Heppert, Jeff 1982 Herman, Tom 1970-71-72-73 Herndon, Dwayne 1961-62 Herold, Riley 2016 Herron, Carey 1992-93-94-95
Heaston, Ryan 2012-13-14-15 Heck, Bob 1948-50-52-53 Hedgepath, Bill 1978-78-80-81 Heim, David 1984-85-86 Heim, Dennis 1974-75-76-77 Heitert, Danny 1972-73-74 Heifrecht, Bill 1967-68-69 Helfrecht, Charles 1965-66-67 Heman, Joel 1993-94 Henbest, Jen 1976-77 Henderson, Austin 2016-17-18-19 Henderson, Burl 1922-23-24-25 Henderson, David 1974-75 Henderson, Efton 1920-21-22-23 Henderson, Lorenzo 2002-03 Henley, Dick 1947-487 Heppert, Jeff 1982 Herman, Tom 1970-71-72-73 Herrodo, Dwayne 1961-62 Herold, Riley 2016 Herson, Carey 1992-93-94-95 Hessefort, Nick 2019-20-21
Heaston, Ryan 2012-13-14-15 Heck, Bob 1948-50-52-53 Hedgepath, Bill 1978-79-80-81 Heim, David 1984-85-86 Heim, Dennis 1974-75-76-77 Heitert, Danny 1972-73-74 Helfrecht, Bill 1965-66-67 Heman, Joel 1993-94 Henbest, Jen 1976-77 Henderson, Austin 2016-17-18-19 Henderson, Burl 1922-23-24-25 Henderson, David 1974-75 Henderson, Jaylen 2019 Henderson, Lorenzo 2002-03 Henley, Dick 1947-487 Heppert, Jeff 1982 Herman, Tom 1970-71-72-73 Herrolo, Dwayne 1961-62 Herold, Riley 2016 Herrol, Carey 1992-93-94-95 Hessefort, Nick 2019-20-21 Hewitt, Jeff 1998-99-00
Heaston, Ryan 2012-13-14-15 Heck, Bob 1948-50-52-53 Hedgepath, Bill 1978-79-80-81 Heim, David 1984-85-86 Heim, Dennis 1974-75-76-77 Heitert, Danny 1972-73-74 Helfrecht, Bill 1967-68-69 Helfrecht, Charles 1965-66-67 Heman, Joel 1993-94 Henbest, Jen 1976-77 Henderson, Austin 2016-17-18-19 Henderson, Burl 1922-23-24-25 Henderson, David 1974-75 Henderson, Efton 1920-21-22-23 Henderson, Lorenzo 2002-03 Henley, Dick 1947-487 Heppert, Jeff 1982 Herman, Tom 1970-71-72-73 Herndon, Dwayne 1961-62 Herold, Riley 2016 Herron, Carey 1992-93-94-95 Hessefort, Nick 2019-20-21 Hewitt, Jeff 1998-99-00 Hicks, Everett 1935
Heaston, Ryan 2012-13-14-15 Heck, Bob 1948-50-52-53 Hedgepath, Bill 1978-79-80-81 Heim, David 1984-85-86 Heim, Dennis 1974-75-76-77 Heitert, Danny 1972-73-74 Heifrecht, Bill 1967-68-69 Helfrecht, Charles 1965-66-67 Heman, Joel 1993-94 Henbest, Jen 1976-77 Henderson, Austin 2016-17-18-19 Henderson, Burl 1922-23-24-25 Henderson, David 1974-75 Henderson, Efton 1920-21-22-23 Henderson, Lorenzo 2002-03 Henley, Dick 1947-487 Heppert, Jeff 1982 Herman, Tom 1970-71-72-73 Herrdon, Dwayne 1961-62 Herron, Carey 1992-93-94-95 Hessefort, Nick 2019-20-21 Hewitt, Jeff 1998-99-00 Hicks, Everett 1935 Hicks, Frank 1956
Heaston, Ryan 2012-13-14-15 Heck, Bob 1948-50-52-53 Hedgepath, Bill 1978-79-80-81 Heim, David 1984-85-86 Heim, Dennis 1974-75-76-77 Heitert, Danny 1972-73-74 Helfrecht, Bill 1967-68-69 Helfrecht, Charles 1965-66-67 Heman, Joel 1993-94 Henbest, Jen 1976-77 Henderson, Austin 2016-17-18-19 Henderson, Burl 1922-23-24-25 Henderson, David 1974-75 Henderson, Efton 1920-21-22-23 Henderson, Lorenzo 2002-03 Henley, Dick 1947-487 Heppert, Jeff 1982 Herman, Tom 1970-71-72-73 Herndon, Dwayne 1961-62 Herold, Riley 2016 Herron, Carey 1992-93-94-95 Hessefort, Nick 2019-20-21 Hewitt, Jeff 1998-99-00 Hicks, Everett 1935
Heaston, Ryan 2012-13-14-15 Heck, Bob 1948-50-52-53 Hedgepath, Bill 1978-79-80-81 Heim, David 1984-85-86 Heim, Dennis 1974-75-76-77 Heitert, Danny 1972-73-74 Heifrecht, Bill 1967-68-69 Helfrecht, Charles 1965-66-67 Heman, Joel 1993-94 Henbest, Jen 1976-77 Henderson, Austin 2016-17-18-19 Henderson, Burl 1922-23-24-25 Henderson, David 1974-75 Henderson, Efton 1920-21-22-23 Henderson, Lorenzo 2002-03 Henley, Dick 1947-487 Heppert, Jeff 1982 Herman, Tom 1970-71-72-73 Herrdon, Dwayne 1961-62 Herron, Carey 1992-93-94-95 Hessefort, Nick 2019-20-21 Hewitt, Jeff 1998-99-00 Hicks, Everett 1935 Hicks, Frank 1956
Heaston, Ryan 2012-13-14-15 Heck, Bob 1948-50-52-53 Hedgepath, Bill 1978-79-80-81 Heim, David 1984-85-86 Heim, Dennis 1974-75-76-77 Heitert, Danny 1972-73-74 Helfrecht, Bill 1967-68-69 Helfrecht, Charles 1965-66-67 Hemnan, Joel 1993-94 Henbest, Jen 1976-77 Henderson, Austin 2016-17-18-19 Henderson, Burl 1922-23-24-25 Henderson, David 1974-75 Henderson, Efton 1920-21-22-23 Henderson, Jaylen 2019 Henderson, Jeorenzo 2002-03 Henley, Dick 1947-487 Heppert, Jeff 1982 Herman, Tom 1970-71-72-73 Herndon, Dwayne 1961-62 Herold, Riley 2016 Herron, Carey 1992-93-94-95 Hessefort, Nick 2019-20-21 Hewitt, Jeff 1998-99-00 Hicks, Frank 1956 Hicks, John 1982-83
Heaston, Ryan 2012-13-14-15 Heck, Bob 1948-50-52-53 Hedgepath, Bill 1978-79-80-81 Heim, David 1984-85-86 Heim, Dennis 1974-75-76-77 Heitert, Danny 1972-73-74 Heifrecht, Bill 1967-68-69 Helfrecht, Charles 1965-66-67 Heman, Joel 1993-94 Henbest, Jen 1976-77 Henderson, Austin 2016-17-18-19 Henderson, Burl 1922-23-24-25 Henderson, David 1974-75 Henderson, Efton 1920-21-22-23 Henderson, Lorenzo 2002-03 Henley, Dick 1947-487 Henpert, Jeff 1982 Herman, Tom 1970-71-72-73 Herndon, Dwayne 1961-62 Herron, Carey 1992-93-94-95 Hessefort, Nick 2019-20-21 Hewitt, Jeff 1998-99-00 Hicks, Everett 1935 Hicks, John 1982-83 Hickt, Duke 1926-27 Hiegjins, John 1933
Heaston, Ryan. 2012-13-14-15 Heck, Bob. 1948-50-52-53 hedgepath, Bill. 1978-79-80-81 Heim, David. 1984-85-86 Heim, Dennis. 1974-75-76-77 Heitert, Danny. 1972-73-74 Helfrecht, Bill. 1965-68-67 Hembest, Jen. 1976-77 Hemhest, Jen. 1976-77 Henderson, Austin. 2016-17-18-19 Henderson, Burl. 1922-23-24-25 Henderson, David. 1974-75 Henderson, Daylen. 2019-21-22-23 Henderson, Lorenzo. 2002-03 Henley, Dick. 1947-487 Heppert, Jeff. 1982 Herman, Tom. 1970-71-72-73 Herman, Tom. 1961-62 Herold, Riley. 2016 Herron, Carey. 1992-93-94-95 Hessefort, Nick. 2019-20-21 Hewitt, Jeff. 1998-99-00 Hicks, Frank. 1956 Hicks, John. 1982-83 Hiett, Duke. 1926-27 Higgins, John. 1907-08-09-10 </td
Heaston, Ryan 2012-13-14-15 Heck, Bob 1948-50-52-53 Hedgepath, Bill 1978-79-80-81 Heim, David 1984-85-86 Heim, Dennis 1974-75-76-77 Heitert, Danny 1972-73-74 Helfrecht, Bill 1967-68-69 Helfrecht, Charles 1965-66-67 Heman, Joel 1993-94 Henbest, Jen 1976-77 Henderson, Austin 2016-17-18-19 Henderson, Burl 1922-23-24-25 Henderson, David 1974-75 Henderson, Efton 1920-21-22-23 Henderson, Lorenzo 2002-03 Henderson, Lorenzo 2002-03 Henley, Dick 1947-487 Hespert, Jeff 1982 Herman, Tom 1970-71-72-73 Herndon, Dwayne 1961-62 Herold, Riley 2016 Herron, Carey 1992-93-94-95 Hessefort, Nick 2019-20-21 Hewitt, Jeff 1998-99-00 Hicks, Frank 1956 Hicks, John 1982-83
Heaston, Ryan
Heaston, Ryan 2012-13-14-15 Heck, Bob 1948-50-52-53 Hedgepath, Bill 1978-79-80-81 Heim, David 1984-85-86 Heim, Dennis 1974-75-76-77 Heitert, Danny 1972-73-74 Helfrecht, Bill 1967-68-69 Helfrecht, Charles 1965-66-67 Heman, Joel 1993-94 Henbest, Jen 1976-77 Henderson, Austin 2016-17-18-19 Henderson, Burl 1922-23-24-25 Henderson, David 1974-75 Henderson, Efton 1920-21-22-23 Henderson, Lorenzo 2002-03 Henderson, Lorenzo 2002-03 Henley, Dick 1947-487 Hespert, Jeff 1982 Herman, Tom 1970-71-72-73 Herndon, Dwayne 1961-62 Herold, Riley 2016 Herron, Carey 1992-93-94-95 Hessefort, Nick 2019-20-21 Hewitt, Jeff 1998-99-00 Hicks, Frank 1956 Hicks, John 1982-83

Hilt, Brandon	2007
Hilterbrand, Jack	1923-24
Hitchcock, Hale	1989-91
Hitchcock, Walter	1930-31-32
Hoffmann, Christian	
Hogan, Pat	.1963-64-65-66
Hogge, Chris	2000-01-02
Holaday, Howard Holaday, Richard	1059 50 60
Holden, Jody	1948-50
Holliman, Deion	.2014-15-16-17
Hollis, Chris	1984-86
Holloway, Mike	1996-98
Hollowell, John	
Holman, Andre	1987-88
Holmes, Chris	1992-93
Hoog, Jeremy	.1994-95-96-97
Hoots, Rick	1010-77-70
Hoover, Zac	2013-14-15-16
Hopkins, John	
Hopson, Dennis	1971-73-74
Horine, Bruce	1974
Horn, Jarryd	2008
Hornback, Gary	1934
Horner, Tyler	2006-08-09
Hosey, Matt Hoskins, Jamie	1993-94
Hottelman, Matt	
Houston, James	1982-83-84-85
Howard, Ben	
Howard, Doug	1982-83-84
Howard, Kim	1987-89
Howard, Robb Howell, Mike	1977-78-79
Howell, Mike	1966-67-68
Howell, William	1959-60-61
Howerton, Jim Howey, Adam	2002 04 05 06
Howlett, R.G.	1917
Hrebec, Otto	1934-35-38
Huddleston, John	1965-67
Hudson, James	1973-74-75
Hughes, Brock	2018
Hughes, Ryan	
Hukriede, Mlclm Hull, Willy	.1968-69-70-71
Hulse, Skyler	2015-16-17-18
Hulshof Paul	1952-53
Hulshof, Paul Hunt, Kevin	.1996-97-98-99
Hunte, Lennox	2004
Hunton, John	
Hurst, Chris	1994-95
Hurst, Willie	.1979-80-81-82
Hurt, Kolby	.2007-08-09-10
Husser, James	
Huston, Jim Hutchens, Lewis	1945
Hutchins, Mike	
Hutchinson, Sean	1989
Hutchison, Ken	.1991-92-93-94
Hutsell, Harlin	.1946-47-48-49
latarola, Bob	10/18/10/50/51
Ikner, P.J.	
Ingram, Clayton	2021
Ingram, David	. 2008-09-10-11
Irvin, Matt	.1989-90-91-92
Isbell, Colby	
Iven, Tom	1977-78-79
J	
Jackson, Andre	1992
Jackson, Bryan	
Jackson, David	

Jackson, Dempster	1985-86
Jackson, Derrick	1987-88-89
Jackson, Ervin	1992-94-95
Jackson, Paris	2018-19
Jackson, Ryan	1984-85-86-87
Jackson, Terry	
Jacobs, Dwight	2020-21
Jacobsmeyer, Jake	
James, Clyde	1027
James, Ciyue	1922
James, McKinze	2014-10
Jameson, Butch	
Jaqua, Gary	1965-66-67
Jeffries, Ken	
Jelks, Brandon	2005
Jenkins, Donald	1992-93
Jenkins, Eric	1989-90
Jenkins, Eric	1994
Jenkins, Willie, Sr	1966-67
Jenkins, Willie, Jr	1989-90
Jennings, Mike	
Jennings, Robert	1952-53
Jennings, Steve	1970-71-72
Jensen, Derek	1005 06 07 09
Jett Doug	1070 00-00-000
Jett, Doug	
Joe, Lemondre	2021
Johanningmeier, Rich	
Johnson, Bill	1963-64-65
Johnson, Chanlor	2020
Johnson, Colin	2001-02
Johnson, Darrin	1986
Johnson, Darryl	2004-05-06
Johnson, David	1958-59
Johnson, David	
Johnson, Eric2	
Johnson, Jaden	2020
Johnson, Jeremiah	
Johnson, Joe	
Johnson Loland	1004
Johnson, Leland	1921
Johnson, Maddy	2012-13-14-15
Johnson, Phil	1993
Johnson, Phoenix	
Johnson, Sean	1991
Johnson, Wirt	
Johnston, Stephen	2007-08-10-11
Jones, Alexz	
Jones, Jackson	1998-99-2000
Jones, Kenneth	1956
Jones, Marvin	
Jones, P. J.	
Jones, Tony	
Jones, William	1064-65
Jordan, Andrew	2011
Jordan, Andrew	4004.00
Jordan, Sean	1991-92
Jordan, Sid	1974
Joseph, Darius	
Journagan, Bob	1966-67
Journagan, Sam	1998
Julian, Jim	1950-51
K	
Kaczmarek, Bill	1954-55-56-57
Kaminsky, Russ	1939-40-41

K	
Kaczmarek, Bill	1954-55-56-57
Kaminsky, Russ	1939-40-41
Kanne, George (Mgr.)	1968-69-70
Kapilovic, Chris	1989-90
Kappler, Irvin	1960-61-62
Kasper, Terry	1974-75-76
Kaufman, Jim	1981-82-83-84
Keck, Michael	2009
Keene, Larry	1965
Keegan, Brian	1979-80-81
Keeper, Gene	1945-46
Kelley, Basil	1932
Kelley, Kevin	1970-71-72-73
Kelley, Tre	2012
Kellogg, Bob	1939-40
Kelly, Ken	1987-88-89-90

Kelly, Rodney	2009-10-11-12
Kemp, Robbie	2002-03
Kerin, Dick	1942-46-47-48
Kerin, Gene	1942-47-48-49
Kerr, Pat	1972-73
Ketchum, Lewis	
Key, D'Vontae	
Khalil, Amir	
Kilburn, Hank	
Killeen. Jeff	
King, Donte	
Kirby, Cody	
Kirk, Wallace	
Kirkpatrick, Pat	
Klein, Jim	
Kleitz, Jeff	
Klipsch, Frank	
Klopf, Robert (Mgr.)	
Kneeshaw, Dan	
Knehans, Mike	
Knight, Gail	
Knight, Harry	
Knowski, Dave	
Koeneman, Ben	
Kohenskey, Steve	
Kohler, Derek	
Kolen, Mike	1997
Kostas, Alex	2013
Kowalik, Ted	1981-82-83-84
Kramer, Donald	1967
Kramer, Rodney	1956-58-59
Krapfl, Matt	
Krebs, Paul	
Kruse, David	
Kubik, Brad	
Kubik, Joe	
Kula, Bob	
Kutanovski, Paul	
Kutter, Kurt	
Kynion, Clark	
Rymon, Clark	1900-07-00-09





Pat Hogan 1963-66



Jackson, David.

Rich Johanningmeier 1961-63



Terry Kasper 1974-76



1989-90

Cody Kirby 2007-10



Edward Lechner 1938-40









Tom Mullen 1970-73



Cornelius Perry 1963-65



Vic Reaves 1919-23



Randy Richards 2011-12

Longstreet, Johnny	1082.83.84
Lopez, Tony	
Lorbert, Mark	1974-75-76
Lore, Ed	1940-41-46-47
Lounsbury, John	1916
Love, Allen	2021
Lovejoy, Harold	1933
Lovelace, Tyler	2017-18-19-20-21
Lovelady, Jeff	
Lovely, Greg	
Loverher, Bryan	
Lowry, Rick	
Lowe, Denzil	
Lucz, Edward	
Lueckenhoff, Will	
Lusk, Dietz	1915-16-17
Lutz, Jeremy	1996-97
Lvon. Bruce	1974
Lyon, Bruce Lyon, Paul	1930
	_

M

Mading, Wallace	1952-53
Maggi, Jeff	1985
Malone, Bill	
Mangold, Larry	1958-59-60
Manning, Celdon	2020-21
Manuleleua, Ferrin	2020-21
Marazza, Al	1954-55-56-57
Marcos, Mark	
Marino, Zach	
Marlborough, Matt	
Martin, Charles, Jr.	1929-30
Martin, Claudio	
Martin, Corky	1007_08_00_00
Martin, Homer	10/16-77-78
Martin, Ira	
Martin, Jim	
Marty, Tom	
Mason, Myron	2017 10 20 21
Masoner, Nick	2017-19-20-21
Matheson, Mark	4070 70 74 75
Mattes, Josh	
Matthews, Paul Maxwell, Lee (Mgr.)	1046 47
Manuell Vieter (Man)	1940-47
Maxwell, Victor (Mgr.)	4040 40 50
May, Henry	1948-49-50
May, Kirk	1973
May, Lynn	1979-80-81-82
Mayberry, John	2007-08-09
Mayo, Mark	1973
Maze, Carlos	
McCall, Lusk	
McCalister, Greg	2018-19
McCallister, Charles	1942-40-47
McClellan, Matt	
McClendon, JaMario	2016-18
McConico, Rod	1987-88-89-90
McCoy, Ardie	
McDaniel, Renard	
McDonald, Kyriq	
McDonald, Oral	
McDonald, Wayne	
McDonough, Connor	
McDowell, Benny	1999
McDowell, Sam	1965-66-67
McDuffey, Tim	
McElvane, Tamarkus	
McFerron, Darrel	
McGrath, Kevin	1970-71-72-73
McGriff, Corey	
McInnis, Erik	
McIntosh, RaMel	
McIntyre, Tom	
McKay, Jerry	
McKnight, Yancey	1991
McLaughlin, Jim	1983

McLin, Bennie1993-94-95-96
McMillan, Michael 1970
McMillen, Clarence
McNabb, Orley
Meister, Wilford1958-59
Mejia, Chase
Melton, Jerry1961-62-63
Menke, Harrison2011-12
Mentis, Jim1946-47-48-49
Meredith, Luke 1998
Mesley, Frank
Mettille, Mark
Metz, Leo
Miano, Mike
Mikkelsen, Claude (hon.)
Miles, Harold Jr
Miles, Mikey
Miller, Cedric2012-13-14-15
Miller, Chris
Miller, Derek2007-08-09-10
Miller, Eddie
Miller, Franklin Jr
Miller, Jared
Miller, Kirk
Miller, Leon
Miller, Paul
Miller, Phil
Miller, Randy1987-88-90
Miller, Tad
Miller, Wes2007-08-09-10
Millsap, James
Minick, Mitch
Mitchell, Charles 1939-40-41
Mitchell, Dale
Mitchell, Mat
Mitchell, Naveon2021
Mitchell, Terry
Moherman, Austin
Mollet, Russ
Montgomery, M
Montgomery, Martin2010-11-12-13
Moore, Brian
Moore, Davis
Moore, James 2008
Moore, Levi
Moore, Robert
Moore, Terry
Moore Thomas 1959
Moore, Thomas 1959 Morgan, Micah 2005
Moriarty, Bill
Morris, John
Morris, Michael
Morris, Wilburn
Morse, Jake
Morse, Patrick
Morton, James
Moses, Chris2011
Mottesheard, Lonnie
Mueller, Kaleb2010-11
Mueller, Kaleb
Mullen, Douglas 1967-68 Mullen, Michael 1966-68
Mullen, Douglas 1967-68 Mullen, Michael 1966-68 Mullen, Mike 1976-77-78
Mullen, Douglas 1967-68 Mullen, Michael 1966-68 Mullen, Mike 1976-77-78 Mullen, Tom 1970-71-72-73
Mullen, Douglas 1967-68 Mullen, Michael 1966-68 Mullen, Mike 1976-77-78 Mullen, Tom 1970-71-72-73 Mullins, Paul 1950-51
Mullen, Douglas 1967-68 Mullen, Michael 1966-68 Mullen, Mike 1976-77-78 Mullen, Tom 1970-71-72-73 Mullins, Paul 1950-51 Mumford, Ted 1922
Mullen, Douglas 1967-68 Mullen, Michael 1966-68 Mullen, Mike 1976-77-78 Mullen, Tom 1970-71-72-73 Mullins, Paul 1950-51 Mumford, Ted 1922 Munro, Manson 1928-29
Mullen, Douglas 1967-68 Mullen, Michael 1966-68 Mullen, Mike 1976-77-78 Mullen, Torm 1970-71-72-73 Mullins, Paul 1950-51 Mumford, Ted 1922 Munro, Manson 1928-29 Murphy, Mike 1976-77-78
Mullen, Douglas 1967-68 Mullen, Michael 1966-68 Mullen, Mike 1976-77-78 Mullen, Tom 1970-71-72-73 Mullins, Paul 1950-51 Mumford, Ted 1922 Murno, Manson 1928-29 Murphy, Mike 1976-77-78 Murray, Andrew 1989-90-91
Mullen, Douglas 1967-68 Mullen, Michael 1966-68 Mullen, Mike 1976-77-78 Mullen, Tom 1970-71-72-73 Mullins, Paul 1950-51 Mumford, Ted 1922 Murno, Manson 1928-29 Murphy, Mike 1976-77-78 Murray, Andrew 1989-90-91 Murray, Jordan 2018-19-20-21
Mullen, Douglas 1967-68 Mullen, Michael 1966-68 Mullen, Mike 1976-77-78 Mullen, Torn 1970-71-72-73 Mullins, Paul 1950-51 Mumford, Ted 1922 Murro, Manson 1928-29 Murphy, Mike 1976-77-78 Murray, Andrew 1989-90-91 Murray, Jordan 2018-19-20-21 Myers, Bill 1921-22
Mullen, Douglas 1967-68 Mullen, Michael 1966-68 Mullen, Mike 1976-77-78 Mullen, Tom 1970-71-72-73 Mullins, Paul 1950-51 Mumford, Ted 1922 Murno, Manson 1928-29 Murphy, Mike 1976-77-78 Murray, Andrew 1989-90-91 Murray, Jordan 2018-19-20-21

Naes, Rich	1987
Nance, Steve	2000
Napier, Josh	
Nation, Robert	
Nealy, Calvin	
Necence, J. P	2002-04-00-00
Neely, James	
Neier, Doug	
Neil, Earl	1922
Neil, Mearl	
Nelson, Mark	
Neuhauser, Terrence	
Nevill, Dave	
Newbold, Darrin	
Newbold, Steve	1977-78-79-80
Newhouse, Bill	1956
Newman, Gordon	1934-35-36-37
Newton, George	1961-62-63-64
Newton, Joe	
Nichols, Bob	
Nichols, Rickey	
Nichols, Robert	
Nicholson, Jeremy	
Nickle, Joe	
Nicoll, Chris	
Nieman, Tim	
Niles, Walter	
Nogel, Frank	
Nogel, Laundaus	
Noland, Terry	
North, Dennis	
Norton, Bill	1984-85-86-87

O'Brien, Casey	2017 10 10
O'Brien, Cranford	
O'Connor, Chad	
O'Connor, Mike	
O'Donnell, Casey	1998-99-2000-01
O'Hagan, Dennis	1978-79-80
Odenhal, Keith	1979-80-82
Oetting, Mike	
Old, James	
Oliver, Brandon	2007-08
Oliver, Ron	1998-99
Oliver, Leonard	1915-16-17-19
Oliver, Tom	1916
Oluwafunmila, Taiwo	
Onoh, Johnny	2012
Opp, Jared	2003
Orr, Paul	
Oswald, Joe	
Owens, Eric	
Owens, Steve	
Owens, Terique	

_	
Page, Donald	1954-58
Pallardy, Mike	1979-80
Panetta, Victor	1976-77-78
Panko, Mike	1982-83
Parker, Burnard	1930-31
Parker, Keshun	
Parker, Paxton	
Parks, Willie	.1992-93-94-95
Patterson, Bob	
Patterson, William	
Patton, Daryl	
Patton, Howard	
Paulsen, Mike	
Paur, Steve	
Payne, Anthony	
Payne, Cairo	
Peacher, Kevin	
Peachey, Chad	
Pearce, Eric	
,	

Pena, Eddie Pegues, Anthony	2000-01
Pegues Anthony	1990-91-92-93
Perkins, Greg	1967
Perkins, Phil	1002 04 05
Perry, Cornelius	1062 64 65
Perry, Cornelius	4004 00 00 04
Perry, Eldo	
Perry, John	
Perry, Rick	1991-92
Phillips, Craig	.1986-87-88-89
Phillips, Donald	1973-74-75
Phillips, Eric	
Phillips, Grover	1956-57-58
Phillips, John	.1921-22-23-24
Piccarreto, Tim	2012-13
Pickens, Richard	2001
Pickering leff	1986
Pickering, Jeff Pickering, Richard	1065 66 67
Pickett, Rod	2000-00-07
Pikus, Carl	
Pinson, Roger	1991
Piper, Carl	1969
Pipkin, Lote	
Pipkin, Paul	1924
Pitchford, Dwayne	
Pittman, Ivy	2002-03
Pittman, Stacy	1995-96
Pizano, Jose	2020-21
Platko, Matt	
Plowden, Jeremiah	
Podowski, Russ	
Pool, Scott	
Poole, Jeron Pope, Michael	2006-07
Portee,Preston Porter, A.J.	2003-04
Porter, A.J.	.2002-03-04-05
Porter, Kellen	2020
Porter, Ryan	2001-02
Pottenger, Orville	1939-40-41
Potter, Ed	1923-24
Potter, Mark	1982
Potthast, Chris	.1986-87-88-89
Powers, Wayne	1989
Pratt, Cody	2003-04
Pratt, Henry	1074-75-76-77
Preston, David	1074-73-70-77
Dia Da	1051 50 57
Price, Bob	
Price, Cameron	
Price, Richard Principe, Dan	1965
Priest, Wayne	
Procter, Tom	
Proctor, Nathan	1999-2000
Prophete, Marquis	.2015-16-17-18
Propst, Bob	1976-77-78-79
Provance Don	1946-47-48-49
Pryor, Brad	2014-15-17-18
Pummill, Adam	2005
i uiiiiiii, Audiii	2006

H	
Rader, Gilbert	1920
Radon, Mike	2003-05-06
Radosevich, Rob	1985
Raich, Charles	1954
Ralls, Derk	1973-74-76
Ramsey, Floyd	2005-06
Rand, Rodrecus	
Randall, C.J	2012-13
Randall, Jason	2015-16-17-18
Randolph, Tony	2007-08
Randy, Will	1916
Rapert, Randy	1988-89-90
Rasmussen, Zac	
Ratcliff, Ray	1985-86-87-88
Ray, Bill	
Reaves, Rhoderick	1952
Reaves, Vic	
Rebstock, Gerald	
Redd, Fred	
Redding, Bruce	
Reddix, Scottie	
Reed, Antoine	2000-01
Reed, Chris	
Reed, Deshane	
Reed, Keith	
Reesor, Ron	
Reichel, Jim	
Reichert, Dan	
Reichert, Seth	
Renick, J.D	1950-51
Renvick, Terry	1958-59-60-62
Repp, Ken	
Reynaud, Walter	1922-23-24-25
Reynolds, Jeff	1986
Rhea, Halleck	
Rhodes, Burnest	1999

.. 1976-77

Naert, Dan.





George Sample 1959-62



Dennis Scott 1963-66



DeAndre Smith 1987-90



Kent Stringer 1973-75



Fred Tabron 1970-73

Ribbing, Travis	2008-09
Ricciotti. Nick	1954
Richardet, Waylon	2007-08-09-10
Richards, Randy	
Richardson, Damon	1991
Richardson, Dee	
Richardson, Sean	1988-89-90-91
Richardson, Travis	1993-95-96
Richesin, Max	
Ricks, Ricky	
Riddels, Robert	
Ries, Tim	1075 76 77 70
Riley, Chris	
Riley, Max	1945
Riley, Richard	1957-58
Rimmer, Gene	
Rinderknecht, Barry	1969-70-71
Ringena, Jason	
Rinker, Rudy	1965-66-67
Rinker, Stan	
Rippy, Frank	1945
Roberson, Royce	1996
Roberts, Buford	1927-28-29
Roberts, Roy	1921
Robins, Horace	1916-17-18-19
Robinson, Danny	
Robinson, Darryl	2002-03
Rodgers, Jay	
Rogers, Derek	
Rogers, Merrill	1952-53-54
Rohr, Marc	1988-89-90-91
Rone, Sidney	
Rose, Robert	
Ross, Tom	
Rotar, Chuck	1040
Roweton, Luther	2000
Roy, Cameron	
Roy, Corey	1993-94-95-96
Royle, Mike	1978-79-80
Rucker, Art	2012-13
Ruddick, Breck	
Ruder, Mikel	
Ruff, Steve	1977-78-79-80
Rule, Steve	1956-57-58
Rush, Ernie	
Rush, Matt	
Rush, Steven	2003-04
Russell, Bob	1927-28
Russell, Grady	1930
Russell, Jack	1937-38
Russo, Randall	
Rycraw, Robert	
.,,, , , , , , , , , , , , , , , ,	1070 01-02

-	
Saffold, Jermaine	2009-10-11
Saffold, Marvell	2012
Sallee, Jeff	2003
Samek, Aaron	2018-19
Sample, George	1959-60-61-62
Samuel, Federico	2002-03
Sanders, Gene	1954
Sanders, Zack	2017-18-21
Santel, Randy	
Sargent, Jeff	2005-06-07-08
Saunders, Paris	1989-90-91
Sawyer, Kyle	1986-87-88
Sayles, Isaiah	2020
Scafe, Eugene	
Scarborough, Howard	2010-11-12-13
Schaeffer, Ammon	1916-17
Schaffitzel, Caleb	2011-12-13-14
Schaffner, Scotty	2016-17-18
Schawl, Robert	
Schechinger, Dave	1990-91
Schermer, Bob	1982-83-84

Schiesel, Scott	
	1996
Schomehl, Thomas	
Schuepbach, Dean	1080 82 83 84
Schupp, Oscar	1017 10 10
Scriupp, Oscar	1917-10-19
Schurman, Nate	
Scifres, Jon	2002-03-04-05
Scott, Dennis	1963-64-65-66
Scott, Mark	1989-90-91-92
Scott, Tyrone	2021
Scott, Vernon	2010-11-12-13
Sears, Kevin	
Seering, Bill	1982-83
Self, Thomas	
Sella, Chris	
Sellenriek, Brad	1983-84-85
Seward, Terry	1968-69
Shabaz, Marty (Mgr.)	1948
Shadel, Rusty	1072-73-74
Chafes Fair	2000
Shafer, Eric	2008
Shantz, Riley	2013-14-15-16
Shapel, Bob	2009-10
Sharp, Ron	1960-61-62-63
Shaver, Kendrick	2000-01
Shelden, John	1970-71-72-73
Shelley, Jason	
Shepard, Steve	1070
Sherman, David	1919-20
Sherwood, Cale	1992
Shipp, Marcus	1989-90-91
Shoemaker, John	1967
Shoffner, Rov	1973-74-75-76
Shore, Jeff	1990-91-92
Shreve, James	1960
	1062 63 64
Sidwell, Larry	1962-63-64
Sidwell, LarrySigler, Orvis Jr.	1946-47
Sidwell, Larry Sigler, Orvis Jr Silhavy, Doug	1946-47
Sidwell, Larry Sigler, Orvis Jr. Silhavy, Doug Silkwood, Scott	1946-47 1993 1983
Sidwell, Larry	1946-47 1993 1983 1972
Sidwell, Larry	
Sidwell, Larry	
Sidwell, Larry Sigler, Orvis Jr Silhavy, Doug Silkwood, Scott Silvey, Danny Simmons, Don Simmons, John	
Sidwell, Larry Sigler, Orvis Jr Silhavy, Doug Silkwood, Scott Silvey, Danny Simmons, Don Simmons, John Simmons, Travis	
Sidwell, Larry	
Sidwell, Larry	
Sidwell, Larry Sigler, Orvis Jr Silhavy, Doug Silkwood, Scott Silvey, Danny Simmons, Don Simmons, John Simmons, Travis Simon, Jeff Simpson, George Sims, Larry	
Sidwell, Larry Sigler, Orvis Jr. Silhavy, Doug Silkovod, Scott Silvey, Danny Simmons, Don Simmons, John Simmons, Travis Simon, Jeff Simpson, George Sims, Larry Sinclair, Gannon	
Sidwell, Larry	
Sidwell, Larry Sigler, Orvis Jr. Silhavy, Doug Silkovod, Scott Silvey, Danny Simmons, Don Simmons, John Simmons, Travis Simon, Jeff Simpson, George Sims, Larry Sinclair, Gannon	
Sidwell, Larry Sigler, Orvis Jr Silhavy, Doug Silkwood, Scott Silvey, Danny Simmons, Don Simmons, John Simmons, Travis Simon, Jeff Simpson, George Sims, Larry Sinclair, Gannon Sitton, Jerry Skubis, Shane	
Sidwell, Larry Sigler, Orvis Jr Silhavy, Doug Silkwood, Scott Silvey, Danny Simmons, Don Simmons, Travis Simon, Jeff Simpson, George Sims, Larry Sinclair, Gannon Sitton, Jerry Skubis, Shane	
Sidwell, Larry Sigler, Orvis Jr Silhavy, Doug Silhavy, Doug Silwood, Scott Silvey, Danny Simmons, Don Simmons, John Simmons, Travis Simon, Jeff Simpson, George Sims, Larry Sinclair, Gannon Sitton, Jerry Skubis, Shane Sloan, Greg Smith, Adrion	
Sidwell, Larry Sigler, Orvis Jr. Silhavy, Doug Silkwood, Scott Silvey, Danny. Simmons, Don Simmons, John Simmons, Travis Simon, Jeff. Simpson, George. Sims, Larry Sinclair, Gannon Sitton, Jerry Skubis, Shane Sloan, Greg. Smith, Adrion Smith, Bertrand.	
Sidwell, Larry Sigler, Orvis Jr Silhavy, Doug Silhavy, Doug Silkwood, Scott Silvey, Danny Simmons, Don Simmons, John Simmons, Travis Simon, Jeff Simpson, George Simpson, George Siins, Larry Sinclair, Gannon Sitton, Jerry Skubis, Shane Sloan, Greg Smith, Adrion Smith, Bertrand Smith, Charles	1946-47 1993 1993 1995 1997 1997 1997 1997 1997 1997 1997
Sidwell, Larry. Sigler, Orvis Jr. Silhavy, Doug. Silkwood, Scott. Silvey, Danny. Simmons, Don. Simmons, Travis. Simon, Jeff. Simpson, George. Sins, Larry. Sinclair, Gannon. Sitton, Jerry. Skubis, Shane. Sloan, Greg. Smith, Adrion. Smith, Bertrand. Smith, Chris.	1946-47 1993 1983 1983 1972 1949-50-51-52 2007-09-10-11 1983-84-85 1954 1990-91 2013-14 1963-64 2017 1990-91-92-93 1931-32-33 1954-55 2000
Sidwell, Larry Sigler, Orvis Jr. Silhavy, Doug Silkwood, Scott Silvey, Danny Simmons, Don Simmons, John Simmons, Travis Simon, Jeff Simpson, George Sims, Larry Sinclair, Gannon Sitton, Jerry. Skubis, Shane Sloan, Greg Smith, Adrion Smith, Bertrand Smith, Charles Smith, Charles Smith, Chris Smith, DeAndre	
Sidwell, Larry. Sigler, Orvis Jr. Silhavy, Doug. Silkwood, Scott. Silvey, Danny. Simmons, Don Simmons, John. Simmons, Travis. Simon, Jeff. Simpson, George. Sims, Larry. Sinclair, Gannon Sitton, Jerry. Skubis, Shane Sloan, Greg. Smith, Adrion. Smith, Bertrand. Smith, Charles. Smith, Charles. Smith, Dendre. Smith, Dendre.	1946-47 1993 1983 1972 1949-50-51-52 190-21 1954-55 1954 1954 1954 1954 1954 1954 1954 19
Sidwell, Larry Sigler, Orvis Jr Silhavy, Doug Silhavy, Doug Silkwood, Scott Silvey, Danny Simmons, Don Simmons, John Simmons, Iravis Simon, Jeff Simpson, George Simpson, George Siins, Larry Sinclair, Gannon Sitton, Jerry Skubis, Shane Sloan, Greg Smith, Adrion Smith, Bertrand Smith, Charles Smith, Charles Smith, DeAndre Smith, Demotrius Smith, Elliott	1946-47 1993 1983 1994-50-51-52 1920-21 2007-09-10-11 1983-84-85 1994 1983 2017 1990-91 2013-14 1963-64 1983 2017 1990-91-92-93 1931-32-33 1954-55 2000 1987-88-89-90 1999-00-01 2000-01
Sidwell, Larry. Sigler, Orvis Jr. Silhavy, Doug. Silkwood, Scott. Silvey, Danny. Simmons, Don Simmons, John. Simmons, Travis. Simon, Jeff. Simpson, George. Sims, Larry. Sinclair, Gannon Sitton, Jerry. Skubis, Shane Sloan, Greg. Smith, Adrion. Smith, Bertrand. Smith, Charles. Smith, Charles. Smith, Dendre. Smith, Dendre.	1946-47 1993 1983 1994-50-51-52 1920-21 2007-09-10-11 1983-84-85 1994 1983 2017 1990-91 2013-14 1963-64 1983 2017 1990-91-92-93 1931-32-33 1954-55 2000 1987-88-89-90 1999-00-01 2000-01


Smith, Isaac2	017-18-19-20-21
Smith, Jamarius	2011
Smith, Javian	2021
Smith, Jim	1954
Smith, Pervis	
Owith Dillin	1900-01
Smith, Phillip	1961-62
Smith, Raynard	1985
Smith, Robert	1972-73-74-75
Smith, Scott	
Smith, Skylar	2007-08-09-10
Smith, Steve	
Smith, Tyrone	
Smith, Victor	
Smrcina, John	
Sogialofa, Paul	
Solscheid, Joe	
Solscheid, Paul	
Somers, Jim	1947-48-49
Soraghan, Matt	1984-85-86-87
Sowder, Glenn	1960
Spackler, Scott	
Sparks, Michael	2003-05
Spavital, Jacob	
Speake, Bob	10/10
Spencer, Steve	4074 75 70
Spencer, Sieve	19/4-/5-/6
Speroplous, Kyle	1997-98
Sponsler, Bill	
Sponsler, Bulas	
Spradling, Clell	1933-34-36-37
Spring, David	1986-87-88
Springer, Jeremy	2013-14
Springfield, Justin	1993-94-95-96
St. Louis, Brad	
St. Peter, Adam	
Stager, Carl	
Stahle, Jan	1076 77 70
Stair, Linn	1027 20 20
Otali, Lilli	1937-30-39
Stammers, Wes	
Stanford, Geoff	
Stanton, Rob	
Stark, Louis	
Stark, Louis	1926-27-28-29
Stark, Louis Starnes, Elvyn	1926-27-28-29
Stark, Louis Starnes, Elvyn Starnes, lan	1926-27-28-29 1952-53 2010-11
Stark, Louis Starnes, Elvyn Starnes, Ian Stater, John	1926-27-28-29 1952-53 2010-11 1925-26-27
Stark, Louis	1926-27-28-29 1952-53 2010-11 1925-26-27 1999
Stark, Louis	1926-27-28-29 1952-53 2010-11 1925-26-27 1999 1997-98
Stark, Louis Starnes, Elvyn Starnes, Ian Stater, John Stealy, Jason Steele, C.J. Steiger, Jack	1926-27-28-29
Stark, Louis	1926-27-28-29 1952-53 2010-11 1925-26-27 1999 1997-98 1961-62-63-64 2001-02-03-04
Stark, Louis	1926-27-28-29
Stark, Louis	1926-27-28-29 1952-53 2010-11 1925-26-27 1999 1997-98 1961-62-63-64 2001-02-03-04 1997-98 1933-34-35-36
Stark, Louis Starmes, Elvyn Starnes, Ian Stater, John Stealy, Jason Steele, C.J Steiger, Jack Steinbroner, Jay Stephens, Marc Stephens, Morris Stephenson, Bryan	1926-27-28-29
Stark, Louis. Starnes, Elvyn Starnes, Ian. Stater, John Stealy, Jason Steele, C.J. Steiger, Jack Steinbroner, Jay. Stephens, Marc Stephens, Morris Stephenson, Bryan Stevens, Joe	1926-27-28-29 1952-53 2010-11 1925-26-27 1999 1997-98 1961-62-63-64 2001-02-03-04 1997-98 1933-34-35-36 1998 1948-49-50
Stark, Louis Starnes, Elvyn Starnes, Ian Stater, John Stealy, Jason Steele, C.J. Steiger, Jack Steinbroner, Jay Stephens, Marc Stephens, Morris Stephenson, Bryan Stevens, Joe Stevens, Petey	1926-27-28-29 1952-53 2010-11 1925-26-27 1999 1961-62-63-64 2001-02-03-04 1997-98 1933-34-35-36
Stark, Louis. Starnes, Elvyn Starnes, Ian. Stater, John Stealy, Jason Steele, C.J. Steiger, Jack Steinbroner, Jay. Stephens, Marc Stephens, Morris Stephenson, Bryan Stevens, Joe	1926-27-28-29 1952-53 2010-11 1925-26-27 1999 1961-62-63-64 2001-02-03-04 1997-98 1933-34-35-36
Stark, Louis Starnes, Elvyn Starnes, Ian Stater, John Stealy, Jason Steele, C.J. Steiger, Jack Steinbroner, Jay Stephens, Marc Stephens, Morris Stephenson, Bryan Stevens, Joe Stevens, Petey	
Stark, Louis. Starmes, Elvyn Starmes, Ian. Stater, John. Stealy, Jason. Steele, C.J. Steiger, Jack Steinbroner, Jay. Stephens, Marc. Stephens, Morris. Stephenson, Bryan. Stevens, Joe Stevens, Joe Stevens, Petey. Stewart, Bill.	1926-27-28-29 1952-53 2010-11 1925-26-27 1999 1997-98 1997-98 1997-98 1933-34-35-36 1998 1948-49-50 1985-86 1938-39-40-41

Stewart, LeMarcus	2013-14-15-16
Stewart, Orlin	1931
Stokes, Nathan	2006-07
Stolpa, Jeff	1975-76
Stout, Jeff	
Stracke, Ed	
Strader, Neil	
Strickland, Mike	
Stringer, Kent	
Stringer, Bill	
Stringer, Preston	1983
Strong, Jimmie	2008-09-10-11
Struck, Matt	2020
Struckhoff, Tim	
Strumsky, Mike	1971-72
Stubblefield, David	
Suchenski, Rick	1976-77-78-79
Suliafu, Ryan	
Suliafu, Siale	2021
Sullens, Chris	
Sullivan, Anthony	
Sullivan, J. C	
Summers, Gary	1969-70-71-72
Sutherlin, Terry	1975
Sutton, E.J.	2016-17-18
Swan, Matt	2010-11-12-13
Swanegan, Ethan	
Sweatt, J.W	
Swope, Jake	

Tabor, Tony	1989-90
Tabron, Fred	1970-71-72-73
Talburt, Pat	1965-66-67
Tasby, Eric	1999-2000
Tate, Timothy	1969-70-71
Taylor, Adrian	2008-09
Taylor, Brandon	2003-04-05
Taylor, Joe	2002-03
Taylor, Mike	2007-08
Tayrien, Chris	1984-85-86
Teal, Anthony	2000-01
Terry, Jerry	1992-93
Thayer, Matt	2010-11-12
Theodorakos, George	1967-68
Thomas, Bernard	2011
Thomas, Brendan	1992-93
Thomas, Carl	1946-48-49
Thomas, Carl	2001-02
Thomas, Glenn	
Thomas, John	
Thomas, John	
Thomas, Karlton	2000
Thomas, Lorenzo	2017-18-19-20
Thomas, Mark	1986-87-88
Thomas, Michael	1977
Thomas, Robert	2015
Thomas, Teddy	1950
Thompson, Bill	1985
Thompson, Charlie	2008-10
Thompson, Scott	1972-73-74-75
Thompson, Trae	
Thorn, Russell	1923
Thurman, Chance	1996-97-98-99
Tiavaasue, Ron	2020-21
Tibbets, Frank	
Tim, Kevin	2003-04
Tillman, David	
Tillman, Pete	2000
Tilton, Martin	1970-71
Tilton, Marvin	1970-71
Tindall, John	1926-27-28-29
Tisdale, Irvin	1994
Tisoto, Jeff	
Titus, Steve	1970
Toler, Jim	1955-56



Pat Talburt 1965-67



Jim Toler 1955-56



Gino Travline 1973-76



Mitch Ware 1976-79



Keith Williams 1982-85



Toliver, Ja'Veo	2021
Tolliver, Gaddis	
Tolliver, Pless	
Toman, Richard	
Tomsik, James	1958-59-60
Torano, Eduardo	1985-86-87
Torbert, B. J	1982-83-84-85
Touhey, Ryan	1993-94-96-97
Traphagan, Russ	
Travline, Gino	1973-74-75-76
Treat, James	1909
Trokey, Morgan	1976-77-78
Trotter, Jeran	2008
Truelove, Mike	1982-83-84-85
Tucker, Thomas	1971-72
Tummons, John	1963-64-65
Turnage, James	1988-89
Turner, Brent	1984
Turner, Chris	1987
Turner, Jordan	2015-16-17-18
Turner, Mario	1998-99-2000
Tuttle, William	
Tyler, Kris	1996-97-98-99

Ulhmann, Jerry19	56-57-58-59
Upchurch, Anthony	2015-16

Van Buskirk, Luther	1909-10-11
Van Dyne, Jake	2020
Van Nostrand, Burr	1939-40-41
Vandree, Matt	1996
Vaughan, Mitchell	1933
Vick, Damoriea	2018-19-20
Victor, Robert	1953-55
Vincent, Steven	1986-87-88
von Haas, Franz	2004-05-06
VonWiller, Brett	1989-90-91
3.07	

Voliviller, Blett	7
Wade, Charles	
Wade, Clell	
Wade, Garett	
Wagner, Jordan	2002
Walker, Bill	1958-59
Walker, Doug	1981-82-83
Walker, Jeremy	
Walker, Kelly	
Walker, Mark	
Walker, Rich	1976-77-78-79
Walker, Tommicus	2002
Wall, Titus	
Wallace, Armon	
Wallace, Jeremy	
Wallace, Stan	
Walter, Bill	
Ward, J. D	
Ward, Marvin	
Ward, Steven	2021
Wardell, Gordon	1927-28-29-30
Warden, Walter	1967-68
Ware, Mitch	
Warren, Daryl	2001-02-03
Warren, Gerald	1983
Warren, Harry	1918-19-20-21
Warren, Miguel	2008-09
Wash, Chris	2003-04-05-06
Washington, Greg	2020
Washington, Kingjack	2007-08
Washington, Kylin	2018-19
Washington, Ron	1995-96
Washington, Terian	2007-08-09-10
Waters, Chris	1978-79-80
Watson, Steve	2002-03-04
Watson, Walter	2018
Watts, Andy	2007-08-09
Weaver, Claude	1985
Webb, Anthony	1988
Webb. Jeremy	2020
Weber, Warren	1978-79-80
Weisman, Tim	1979-80-81-82
Weiss, Mitch	1976
Weiss, Ronald	1953
Welch, Ira	
Weldy, Craig	1977-78
Wells, James	2000
Welsh, Tommy	
Wheat, Rusty	2006
Wheeler, Harold	1960-61-62-63
Wheeler, James	
Whipple, Joe	
Whitaker, Ronald	1953-54-55
White, James	
White, Jonah	
•	

White, Matt1997-98-99-00
White, Michael
White, Ted
White, Willie
Whitsett, Bobby
Whittaker, Ken
Whittaker, Kevin
Whittingham, Eric
Whittle, Jason1994-95-96-97
Wickstrom, Wayne
Wickwar, Colby
Wiggins, Dion 1993-94-96
Wilburn, Hubert
Wilcox, Fred
Wilcox, John
Wilkes, Jordan
Wilkins, Ben
Wilkinson, Antoine 2009-10
Will, Fred
Willard, Eddie
Willard, R.R
Williams, DeMarco2000-01-02-03
Williams, Derrick
Williams, Henry1940-41
Williams, Jalen
Williams, Jimmy
Williams, John
Williams, Keith
Williams, Nick
Williamson, John1958-59-60
Williamson, Justin2003-04-05-06
Williamson, Russ 1921 Willis, Lewis 1959
Willis, Ted
Wilson, Frederick
Wilson, Jack
Wilson, Jeremiah 2018-20
Wilson, Loy
Wilson, Rick
Wiltgng, Ryan
Windes, Ted
Winkler, Rick
Winn, Sam1961-62-63-64
Winn, Sam
Winn, Sam
Winn, Sam. 1961-62-63-64 Winney, Mike 1998 Wise, Jeff. 1925-26-27-28 Wisniewski, Tom 1974-75
Winn, Sam 1961-62-63-64 Winney, Mike 1999 Wise, Jeff 1925-26-27-28 Wisniewski, Tom 1974-75 Withers, Brent 1999-00
Winn, Sam 1961-62-63-64 Winney, Mike 1999 Wise, Jeff 1925-26-27-28 Wisniewski, Tom 1974-75 Withers, Brent 1999-00 Withrow, Brendan 2017-18-19 Witmer, Austin 2010-11-12-13
Winn, Sam 1961-62-63-64 Winney, Mike 1999 Wise, Jeff 1925-26-27-28 Wisniewski, Tom 1974-75 Withers, Brent 1999-00 Withrow, Brendan 2017-18-19 Witmer, Austin 2010-11-12-13 Witt, Rod 1982-83-84-85
Winn, Sam 1961-62-63-64 Winney, Mike 1999 Wise, Jeff 1925-26-27-28 Wisniewski, Tom 1974-75 Withers, Brent 1999-00 Withrow, Brendan 2017-18-19 Witmer, Austin 2010-11-12-13 Witt, Rod 1982-83-84-85 Wittaker, David 1948
Winn, Sam 1961-62-63-64 Winney, Mike 1999 Wise, Jeff 1925-26-27-28 Wisniewski, Tom 1974-75 Withers, Brent 1999-00 Withrow, Brendan 2017-18-18 Witmer, Austin 2010-11-12-13 Witt, Rod 1982-83-84-85 Wittaker, David 1949 Wofford, Michael 1960-61-62
Winn, Sam 1961-62-63-64 Winney, Mike 1999 Wise, Jeff 1925-26-27-28 Wisnlewski, Tom 1974-75 Withers, Brent 1999-00 Withrow, Brendan 2017-18-19 Witmer, Austin 2010-11-12-13 Witt, Rod 1982-83-84-85 Wittaker, David 1948 Wofford, Michael 1960-61-62 Wolpers, Henry 1933
Winn, Sam 1961-62-63-64 Winney, Mike 1999 Wise, Jeff 1925-26-27-28 Wisniewski, Tom 1974-75 Withers, Brent 1999-00 Withrow, Brendan 2017-18-19 Wittr, Austin 2010-11-12-13 Witt, Rod 1982-83-84-85 Wittaker, David 1949 Wofford, Michael 1960-61-62 Wolpers, Henry 1933 Wolpers, Robert 1933
Winn, Sam 1961-62-63-64 Winney, Mike 1999 Wise, Jeff 1925-26-27-28 Wisniewski, Tom 1974-75 Withers, Brent 1999-00 Withrow, Brendan 2017-18-19 Witmer, Austin 2010-11-12-13 Witt, Rod 1982-83-84-85 Wittaker, David 1949 Wofford, Michael 1960-61-62 Wolpers, Henry 1933 Wood, Hunter 2020-21 Wood, Jim 1955-56
Winn, Sam 1961-62-63-64 Winney, Mike 1999 Wise, Jeff 1925-26-27-28 Wisniewski, Tom 1974-75 Withers, Brent. 1999-00 Withrow, Brendan 2017-18-19 Witter, Austin. 2010-11-12-13 Witt, Rod 1982-83-84-85 Wittakler, David 1949 Wofford, Michael 1960-61-62 Wolpers, Henry 1933 Wood, Hunter 2020-21 Wood, Jim. 1955-56 Wood, Trevor 2010-11
Winn, Sam 1961-62-63-64 Winney, Mike 1999 Wise, Jeff 1925-26-27-28 Wisniewski, Tom 1974-75 Withers, Brent 1999-00 Withrow, Brendan 2017-18-19 Witter, Austin 2010-11-12-13 Witt, Rod 1982-83-84-85 Wittaker, David 1940 Wofford, Michael 1960-61-62 Wolpers, Henry 1933 Wolpers, Robert 1933 Wood, Hunter 2020-21 Wood, Jim 1955-56 Wooden, Trevor 2010-11 Woods, Antwan 2018-19
Winn, Sam 1961-62-63-64 Winney, Mike 1999 Wise, Jeff 1925-26-27-28 Wisniewski, Tom 1974-75 Withers, Brent 1999-00 Withrow, Brendan 2017-18-13 Wittner, Austin 2010-11-12-13 Witt, Rod 1982-83-84-85 Wittaker, David 1949 Wofford, Michael 1960-61-62 Wolpers, Henry 1933 Wolpers, Robert 1933 Wood, Hunter 2020-21 Wood, Jim 1955-56 Wooden, Trevor 2010-11 Woods, Antwan 2218-18 Woodson, Anthony 1995-96
Winn, Sam 1961-62-63-64 Winney, Mike 1999 Wise, Jeff 1925-26-27-28 Wisniewski, Tom 1974-75 Withers, Brent 1999-00 Withrow, Brendan 2017-18-19 Witmer, Austin 2010-11-12-13 Witt, Rod 1982-83-84-85 Wittaker, David 1946 Wofford, Michael 1960-61-62 Wolpers, Henry 1933 Wood, Hunter 2020-21 Wood, Hunter 2020-21 Wood, Jim. 1955-56 Woods, Antwan 2018-19 Woodson, Anthony 1995-96 Woody, Roger 1921
Winn, Sam 1961-62-63-64 Winney, Mike 1999 Wise, Jeff 1925-26-27-28 Wisniewski, Tom 1974-75 Withers, Brent 1999-00 Withrow, Brendan 2017-18-18 Witmer, Austin 2010-11-12-13 Witt, Rod 1982-83-84-85 Wittaker, David 1949 Wofford, Michael 1960-61-62 Wolpers, Henry 1933 Wood, Hunter 2020-21 Wood, Jim 1955-56 Woodson, Antwan 2018-18 Woodson, Antwan 2018-19 Woodson, Anthony 1995-96 Woody, Roger 1921 Woody, Walter 1910-11 Woof, James 1966-67-88
Winn, Sam
Winn, Sam
Winn, Sam 1961-62-63-64 Winney, Mike 1999 Wise, Jeff 1925-26-27-28 Wisniewski, Tom 1974-75 Withers, Brent 1999-00 Withrow, Brendan 2017-18-19 Wittner, Austin 2010-11-12-13 Witt, Rod 1982-83-84-85 Wittakaer, David 1949 Wofford, Michael 1960-16-20 Wolpers, Henry 1933 Wolpers, Robert 1933 Wood, Hunter 2020-21 Wood, Jim. 1955-56 Wooden, Trevor 2010-11 Woods, Antwan 2018-19 Woody, Roger 1921 Woody, Walter 190-11 Woofl, James 1966-67-88 Worsham, Alan 2018-19 Worght, Ben 1915
Winn, Sam 1961-62-63-64 Winney, Mike 1999 Wise, Jeff 1925-26-27-28 Wisniewski, Tom 1974-75 Withers, Brent 1999-00 Withrow, Brendan 2017-18-19 Witmer, Austin 2010-11-12-13 Witt, Rod 1982-83-84-85 Wittaker, David 1949 Wofford, Michael 1960-61-62 Wolpers, Henry 1933 Woolpers, Robert 1933 Wood, Hunter 2020-21 Wood, Jim 1955-56 Woodson, Anthony 1985-96 Woodson, Anthony 1995-96 Woody, Roger 1921 Woofl, James 1966-67-68 Worrel, Bob 1951-52 Worsham, Alan 2018-19 Wright, Ben 1915 Wright, Jarrett 2008-09-10-11
Winn, Sam 1961-62-63-64 Winney, Mike 1999 Wise, Jeff 1925-26-27-28 Wisniewski, Tom 1974-75 Withers, Brent 1999-00 Withrow, Brendan 2017-18-19 Wittner, Austin 2010-11-12-13 Witt, Rod 1982-83-84-85 Wittakaer, David 1949 Wofford, Michael 1960-16-20 Wolpers, Henry 1933 Wolpers, Robert 1933 Wood, Hunter 2020-21 Wood, Jim. 1955-56 Wooden, Trevor 2010-11 Woods, Antwan 2018-19 Woody, Roger 1921 Woody, Walter 190-11 Woofl, James 1966-67-88 Worsham, Alan 2018-19 Worght, Ben 1915
Winn, Sam 1961-62-63-64 Winney, Mike 1999 Wise, Jeff 1925-26-27-28 Wisniewski, Tom 1974-75 Withers, Brent 1999-00 Withrow, Brendan 2017-18-19 Witmer, Austin 2010-11-12-13 Witt, Rod 1982-83-84-85 Wittaker, David 1949 Wofford, Michael 1960-61-62 Wolpers, Henry 1933 Woolpers, Robert 1933 Wood, Hunter 2020-21 Wood, Jim 1955-56 Woodson, Anthony 1995-96 Woody, Roger 1921 Woody, Roger 1921 Woody, Walter 1910-11 Wooff, James 1966-67-68 Worrel, Bob 1951-52 Worsham, Alan 2018-19 Wright, Ben 1915 Wright, Ben 1915 Wright, Ben 1916 Wright, Ben 2006-07-08 Wright, Eddie 1967 Wyat, Rex 1941-42
Winn, Sam 1961-62-63-64 Winney, Mike 1999 Wise, Jeff 1925-26-27-28 Wisnlewski, Tom 1974-75 Withers, Brent 1999-00 Withrow, Brendan 2017-18-19 Wither, Austin 2010-11-12-13 Witt, Rod 1982-83-84-85 Wittaker, David 1949 Wofford, Michael 1960-61-62 Wolpers, Henry 1933 Woolpers, Robert 1933 Wood, Hunter 2020-21 Wood, Jim. 1955-56 Woods, Antwan 2018-19 Woods, Antwan 2018-19 Woody, Roger 1921-19 Woody, Walter 1910-11 Wooff, James 1966-67-88 Worrel, Bob 1951-52 Worsham, Alan 2018-19 Wright, Ben 1915 Wright, Roger 2006-07-08 Wrinkle, Eddie 1967
Winn, Sam

Zweygardt, Jon....

Bears' All-Time Assistant Coaches

Austin Appleby	2020-
Peter Badovinac	2015-17
Wes Bair	1068-70
Ben Barkema	
Chester Barnard	1921-23
Gary Barnett	
Ryan Beard	2020-
Tim Beck	1996-98
Reuben Berry	1066.68
Channer Dilla	4004.05
Shannon Bills	
Rob Bolks2006	
John Bond	1986-90
Mike Bonfiglio	1985
Bob Boyce	1992-98
Rod Boykin	2004-05
Stephen Bravo-Brown	
Steve Brickey	2006
Mack Brown	2015-18
Mark Caballero1	999-2000
Jamar Cain	
Skyler Cassity	
Dana Chambers1	000 0000
Dana Chambers	999-2002
Wayne Chambers	
Mike Chandler	2009-14
Rob Christophel	2007-14
Jim Colbert	
J.H. Collins	
Distriction	1824-01
Phil Collins	
Butch Conner	
Sean Coughlin	2006-18
Brian Cox	2000-02
Kim Dameron	
Dennis Danielson	
Dennis Danielson	2003
Dennis Darnell	2004-05
Jeremy Darveau	2020
Gerald Davis	2010-14
Dennis Descoteau	
Ron Dickerson, Jr	2002-04
Doug Downing1	
Doug Downing	
Fred Dreer	1948
Fred DreerJohn Egorugwu	1948 2015
Fred Dreer	1948 2015
Fred Dreer	1948 2015 2022-
Fred Dreer	1948 2015 2022-
Fred Dreer	1948 2015 2022- 1999 2018-19
Fred Dreer John Egorugwu. Kevin Elliott. Dan Enos. Trent Figg Nelson Fishback.	1948 2015 1999 2018-19
Fred Dreer John Egorugwu. Kevin Elliott Dan Enos Trent Figg Nelson Fishback. Tim Flannigan	1948 2015 1999 2018-19 2020-
Fred Dreer John Egorugwu Kevin Elliott. Dan Enos Trent Figg Nelson Fishback. Tim Flannigan Andy Follett.	1948 2015 2022- 1999 2018-19 2020- 2001
Fred Dreer John Egorugwu Kevin Elliott Dan Enos Trent Figg Nelson Fishback Tin Flannigan Andy Follett Mike Foster	1948 2015 2022- 1999 2018-19 2020- 2001 2004-07 2000-03
Fred Dreer John Egorugwu Kevin Elliott. Dan Enos Trent Figg Nelson Fishback. Tim Flannigan Andy Follett.	1948 2015 2022- 1999 2018-19 2020- 2001 2004-07 2000-03
Fred Dreer John Egorugwu Kevin Elliott Dan Enos Trent Figg Nelson Fishback Tim Flannigan Andy Follett Mike Foster Ronnie Fouch	1948 2015 2022- 1999 2018-19 2020- 2001 2004-07 2000-03 2020-
Fred Dreer John Egorugwu Kevin Elliott Dan Enos Trent Figg Nelson Fishback Tim Flannigan Andy Follett Mike Foster Ronnie Fouch Doug Gardner	1948 2015 2022- 1999 2018-19 2020- 2004-07 2000-03 2020- 1991-93
Fred Dreer John Egorugwu Kevin Elliott Dan Enos Trent Figg Nelson Fishback Tim Flannigan Andy Follett Mike Foster Ronnie Fouch Doug Gardner William Gay	1948 2015 2022- 1999 2018-19 2020- 2004-07 2000-03 2020- 1991-93
Fred Dreer John Egorugwu Kevin Elliott Dan Enos Trent Figg Nelson Fishback Tim Flannigan Andy Follett Mike Foster Ronnie Fouch Doug Gardner William Gay Josh Gehring	1948 2015 2022- 1999 2018-19 2020- 2004-07 2000-03 2020- 1991-93 2021
Fred Dreer John Egorugwu Kevin Elliott Dan Enos Trent Figg Nelson Fishback Tim Flannigan Andy Follett Mike Foster Ronnie Fouch Doug Gardner William Gay Josh Gehring Kyle Geller	1948 2015 2022- 1999 2018-19 2001 2004-07 2000-03 2020- 1991-93 2021 2025
Fred Dreer John Egorugwu Kevin Elliott Dan Enos Trent Figg Nelson Fishback Tim Flannigan Andy Follett Mike Foster Ronnie Fouch Doug Gardner William Gay Josh Gehring Kyle Geller Bud Glazier	1948 2015 2022- 1999 2018-19 2001- 2001 2004-07 2000-03 2020- 2021 2025 2021 2005 2015
Fred Dreer John Egorugwu Kevin Elliott Dan Enos Trent Figg Nelson Fishback Tim Flannigan Andy Follett Mike Foster Ronnie Fouch Doug Gardner William Gay Josh Gehring Kyle Geller	1948 2015 2022- 1999 2018-19 2001- 2001 2004-07 2000-03 2020- 2021 2025 2021 2005 2015
Fred Dreer John Egorugwu Kevin Elliott. Dan Enos Trent Figg Nelson Fishback. Tim Flannigan Andy Follett Mike Foster Ronnie Fouch Doug Gardner William Gay Josh Gehring Kyle Geller. Bud Glazier Claud Groves	19482015202219992018-192001200120012002200220021991-932021200519971956
Fred Dreer John Egorugwu Kevin Elliott Dan Enos Trent Figg Nelson Fishback Tim Flannigan Andy Follett Mike Foster Ronnie Fouch Doug Gardner William Gay Josh Gehring Kyle Geller Bud Glazier Claud Groves Hank Guenther	1948201520222019202020012004-072000-0320201991-93202120519561947-51
Fred Dreer John Egorugwu Kevin Elliott Dan Enos Trent Figg Nelson Fishback Tim Flannigan Andy Follett Mike Foster Ronnie Fouch Doug Gardner William Gay Josh Gehring Kyle Geller Bud Glazier Claud Groves Hank Guenther Max Halbin.	194820152022
Fred Dreer John Egorugwu Kevin Elliott Dan Enos Trent Figg Nelson Fishback Tim Flannigan Andy Follett Mike Foster Ronnie Fouch Doug Gardner William Gay Josh Gehring Kyle Geller Bud Glazier Claud Groves Hank Guenther Max Halpin J.C. Harper	194820152022
Fred Dreer John Egorugwu Kevin Elliott Dan Enos Trent Figg Nelson Fishback Tim Flannigan Andy Follett Mike Foster Ronnie Fouch Doug Gardner William Gay Josh Gehring Kyle Geller Bud Glazier Claud Groves Hank Guenther Max Halpin. J.C. Harper Ralph Harrison	
Fred Dreer John Egorugwu Kevin Elliott. Dan Enos Trent Figg Nelson Fishback Tim Flannigan Andy Follett Mike Foster Ronnie Fouch Doug Gardner William Gay Josh Gehring Kyle Geller Bud Glazier Claud Groves Hank Guenther Max Halpin. J.C. Harper Ralph Harrison John Heavner	1948201520222018-1920202001-10
Fred Dreer John Egorugwu Kevin Elliott Dan Enos Trent Figg Nelson Fishback Tim Flannigan Andy Follett Mike Foster Ronnie Fouch Doug Gardner William Gay Josh Gehring Kyle Geller Bud Glazier Claud Groves Hank Guenther Max Halpin. J.C. Harper Ralph Harrison	1948201520222018-1920202001-10
Fred Dreer John Egorugwu Kevin Elliott Dan Enos Trent Figg Nelson Fishback Tim Flannigan Andy Follett Mike Foster Ronnie Fouch Doug Gardner William Gay Josh Gehring Kyle Geller Bud Glazier Claud Groves Hank Guenther Max Halpin J.C. Harper Ralph Harrison John Heavner Johnnie Hollinger	
Fred Dreer John Egorugwu Kevin Elliott Dan Enos Trent Figg Nelson Fishback Tim Flannigan Andy Follett Mike Foster Ronnie Fouch Doug Gardner William Gay Josh Gehring Kyle Geller Bud Glazier Claud Groves Hank Guenther Max Halpin J.C. Harper Ralph Harrison Johnnie Hollinger Michael Hunter	
Fred Dreer John Egorugwu Kevin Elliott. Dan Enos. Trent Figg Nelson Fishback. Tim Flannigan Andy Follett. Mike Foster. Ronnie Fouch Doug Gardner William Gay Josh Gehring Kyle Geller. Bud Glazier Claud Groves Hank Guenther Max Halpin. J.C. Harper Ralph Harrison John Heavner Johnnie Hollinger Michael Hunter Brenton Illium	
Fred Dreer John Egorugwu Kevin Elliott Dan Enos Trent Figg Nelson Fishback Tim Flannigan Andy Follett Mike Foster Ronnie Fouch Doug Gardner William Gay Josh Gehring Kyle Geller Bud Glazier Claud Groves Hank Guenther Max Halpin. J.C. Harper Ralph Harrison John Heavner Johnnie Hollinger Michael Hunter Brenton Illum Kenji Jackson	
Fred Dreer John Egorugwu Kevin Elliott Dan Enos Trent Figg Nelson Fishback Tim Flannigan Andy Follett Mike Foster Ronnie Fouch Doug Gardner William Gay Josh Gehring Kyle Geller Bud Glazier Claud Groves Hank Guenther Max Halpin J.C. Harper Ralph Harrison John Heavner Johnnie Hollinger Michael Hunter Brenton Illum Kenji Jackson Reggie Johnson	
Fred Dreer John Egorugwu Kevin Elliott Dan Enos Trent Figg Nelson Fishback Tim Flannigan Andy Follett Mike Foster Ronnie Fouch Doug Gardner William Gay Josh Gehring Kyle Geller Bud Glazier Claud Groves Hank Guenther Max Halpin J.C. Harper Ralph Harrison Johnnie Hollinger Michael Hunter Brenton Illum Kenji Jackson Reggie Johnson Rick Jones	
Fred Dreer John Egorugwu Kevin Elliott Dan Enos Trent Figg Nelson Fishback Tim Flannigan Andy Follett Mike Foster Ronnie Fouch Doug Gardner William Gay Josh Gehring Kyle Geller Bud Glazier Claud Groves Hank Guenther Max Halpin J.C. Harper Ralph Harrison John Heavner Johnnie Hollinger Michael Hunter Brenton Illum Kenji Jackson Reggie Johnson	
Fred Dreer John Egorugwu Kevin Elliott Dan Enos Trent Figg Nelson Fishback Tim Flannigan Andy Follett Mike Foster Ronnie Fouch Doug Gardner William Gay Josh Gehring Kyle Geller Bud Glazier Claud Groves Hank Guenther Max Halpin J.C. Harper Ralph Harrison Johnnie Hollinger Michael Hunter Brenton Illum Kenji Jackson Reggie Johnson Rick Jones	
Fred Dreer John Egorugwu Kevin Elliott Dan Enos Trent Figg Nelson Fishback Tim Flannigan Andy Follett Mike Foster Ronnie Fouch Doug Gardner William Gay Josh Gehring Kyle Geller Bud Glazier Claud Groves Hank Guenther Max Halpin. J.C. Harper Ralph Harrison John Heavner Johnnie Hollinger Michael Hunter Brenton Illum Kenji Jackson Reggie Johnson Rick Jones Chris Kapilovic Chris Klieman	
Fred Dreer John Egorugwu Kevin Elliott Dan Enos Trent Figg Nelson Fishback Tim Flannigan Andy Follett Mike Foster Ronnie Fouch Doug Gardner William Gay Josh Gehring Kyle Geller Bud Glazier Claud Groves Hank Guenther Max Halpin J.C. Harper Ralph Harrison John Heavner Johnnie Hollinger Michael Hunter Brenton Illum Kenji Jackson Reggie Johnson Rick Jones Chris Kapilovic Chris Klieman Walt Klimker	
Fred Dreer John Egorugwu Kevin Elliott Dan Enos Trent Figg Nelson Fishback Tim Flannigan Andy Follett Mike Foster Ronnie Fouch Doug Gardner William Gay Josh Gehring Kyle Geller Bud Glazier Claud Groves Hank Guenther Max Halpin J.C. Harper Ralph Harrison John Heavner Johnnie Hollinger Michael Hunter Brenton Illum Kenji Jackson Reggie Johnson Rick Jones Chris Kapilovic Chris Klieman Wille Michael Mike Kolling	
Fred Dreer John Egorugwu Kevin Elliott Dan Enos Trent Figg Nelson Fishback Tim Flannigan Andy Follett Mike Foster Ronnie Fouch Doug Gardner William Gay Josh Gehring Kyle Geller Bud Glazier Claud Groves Hank Guenther Max Halpin. J.C. Harper Ralph Harrison John Heavner Johnnie Hollinger Michael Hunter Brenton Illum Kenji Jackson Reggie Johnson Rick Jones Chris Kapillovic Chris Klieman Walt Klinker Mike Kolling Justin Kramer	
Fred Dreer John Egorugwu Kevin Elliott Dan Enos Trent Figg Nelson Fishback Tim Flannigan Andy Follett Mike Foster Ronnie Fouch Doug Gardner William Gay Josh Gehring Kyle Geller Bud Glazier Claud Groves Hank Guenther Max Halpin J.C. Harper Ralph Harrison John Heavner Johnnie Hollinger Michael Hunter Brenton Illum Kenji Jackson Reggie Johnson Rick Jones Chris Kapilovic Chris Kapilovic Chris Klieman Walt Klinker Mickey Kwiatkowski	
Fred Dreer John Egorugwu Kevin Elliott Dan Enos Trent Figg Nelson Fishback Tim Flannigan Andy Follett Mike Foster Ronnie Fouch Doug Gardner William Gay Josh Gehring Kyle Geller Bud Glazier Claud Groves Hank Guenther Max Halpin J.C. Harper Ralph Harrison Johnnie Hollinger Michael Hunter Brenton Illum Kenji Jackson Reggie Johnson Rick Jones Chris Kapilovic Chris Kapilovic Chris Klieman Walt Klinker Mike Kolling Justin Kramer Mickey Kwiatkowski Derrick LeBlanc	
Fred Dreer John Egorugwu Kevin Elliott Dan Enos Trent Figg Nelson Fishback Tim Flannigan Andy Follett Mike Foster Ronnie Fouch Doug Gardner William Gay Josh Gehring Kyle Geller Bud Glazier Claud Groves Hank Guenther Max Halpin J.C. Harper Ralph Harrison John Heavner Johnnie Hollinger Michael Hunter Brenton Illum Kenji Jackson Reggie Johnson Rick Jones Chris Kapilovic Chris Kapilovic Chris Klieman Walt Klinker Mickey Kwiatkowski	
Fred Dreer John Egorugwu Kevin Elliott Dan Enos Trent Figg Nelson Fishback Tim Flannigan Andy Follett Mike Foster Ronnie Fouch Doug Gardner William Gay Josh Gehring Kyle Geller Bud Glazier Claud Groves Hank Guenther Max Halpin J.C. Harper Ralph Harrison Johnnie Hollinger Michael Hunter Brenton Illum Kenji Jackson Reggie Johnson Rick Jones Chris Kapilovic Chris Kapilovic Chris Klieman Walt Klinker Mike Kolling Justin Kramer Mickey Kwiatkowski Derrick LeBlanc	





Darryl Mason	1987-88
Mike McCarty	
Ron McCrone	2003
A.J. McDonald	1925_33 1938_46
Dan McNamara	1072-91
Deion Melvin	
Jim Mentis	
Courtney Messingham	1000 02 2009
Perry Miller	
Gene Mitz	
Russ Mollet	
Ted Monachino	
Bob Montgomery	
Jake Morse	
Chris Morton	
Rick Nelson	
Bill O'Neill	
Keith Ochs	
Taiwo Onatolu	
Don Peddie	
Joe Pendry	
Nick Petrino	
Munir Prince	
Kitt Rawlings	1007.00
Jason Ray	
Ozzie Riley	
Jay Rodgers	
Bill Rowe	
Lanear Sampson	
Courtney Sanders	
John Scott, Jr	
L.D. Scott	
Aldo Sebben	
Donny Simmons	
George Simpson	1962-64
Frank Sovich	1965
Steve Spencer	1981-84
Marty Spieler	2019
B.J. Stotser	2011-14
Harry Taylor	
Tramain Thomas	
Ron Totarsky	
Alex Trombetta	
Bob Vanatta	
Mike Vaught	
Mario Verduzco	2015
D.J. Vokolek	2006-14
Charley Wade	1995
Dedric Ward	
Mitch Ware	
Kirk Welch	
Dale Williams	
Jerone Williams	
Gary Withrow	
Dave Wommack	
Marcus Yokeley	
List does not include stude	ent or graduate
assistants.	

. 2002-03

All-Americans

1957

Associated Press All-America OG Jim Somers, hon. mention

T Bill Kaczmarek, hon. mention OG Bill Stringer, first team 1966 Joe Solscheid, hon. mention LB Randy Groth, hon. mention QB Frank Miller, hon. mention 1972 OT Tom Mullen, hon. mention OT Tom Mullen, hon. mention FB Mark Daniels, hon. mention 1973

1979 OG Rick Suchenski, hon. mention OC Rich Walker hon mention QB Mitch Ware, hon. mention OG Tim Bauer, hon. mention 1981

LB John Harvey, hon. mention FB Bill Hedgepath, hon. mention DE Paul Kutanovski, hon. mention S Mike Armentrout, hon. mention 1983

OG Kevin Bor, hon. mention OT Brad Sellenriek, hon. mention OC David Heim, hon. mention HB Keith Williams, hon. mention DE Preston Estes, hon, mention LB James Houston, hon. mention

OG Chris Tayrien, hon. mention 1986 LB Matt Soraghan, second team LB Ken Braden, hon. mention 1987 DE Preston Estes, hon. mention OG Mark Christensen, third team 1988 OC Doug Gardner, hon. mention

LB James Turnage, hon. mention OG Mark Christensen, third team 1989 QB DeAndre Smith, first team 1990 OG Chris Reed, third team DT Bill Walter, first team 1991

OG Matt Irvin, third team 1992 CB Adrion Smith, second team 1993 K Wayne Boyer, first team 1996 DT Mike Miano, first team

1997 K Travis Brawner, first team 2004 K Jon Scifres, first team 2007 TE Clay Harbor, third team TE Clay Harbor, second team 2008

TE Clay Harbor, first team 2010 OL David Arkin, first team OL Randy Richards, third team 2012 S Caleb Schaffitzel, third team S Caleb Schaffitzel, first team

2013 OC Robert Booker, third team S Caleb Schaffitzel, first team LB Dylan Cole, first team 2014 2016

DB Montrae Braswell, second team K Jose Pizano, second team P Grant Burkett, third team

Williamson Little All-America

HB Dwight Bumpus, hon. mention 1940 E Ed Lechner, hon, mention OT Bill Kaczmarek, hon. mention OG Art Giacomin, first team 1960 OT Glenn Sowder, hon, mention

OT Rich Johanningmeier, 1963 honorable mention HB Cornelius Perry, hon. mention

1964 HB Cornelius Perry, hon. mention 1965 HB Cornelius Perry, hon. mention

STATS/ Sports Network All-America

OG Mark Christensen, first team QB DeAndre Smith, second team OG Chris Reed hon mention DT Bill Walter, first team 1991 CB Adrion Smith, hon. mention OG Matt Irvin, hon. mention 1992

CB Adrion Smith, second team 1993 1995 LB DeLaun Fowler, first team OC Luke Hake, third team

1996 K Wayne Boyer, first team DT Mike Miano, third team K Travis Brawner, second team 1997 OT Brad Kubik, second team

K Jon Scifres, first team DB Darren Barnett, third team 2004 2007 TE Clay Harbor, honorable mention

2008 TE Clay Harbor, honorable mention TE Clay Harbor, first team 2009

OL David Arkin, first team LB Antoine Wilkinson, third team 2010 S Caleb Schaffitzel, third team 2012

2013 S Caleb Schaffitzel, first team 2014 S Caleb Schaffitzel, second team

2016 LB Dylan Cole, first team 2019 LS Chandler Collins, second team DB Montrae Braswell, second team P Grant Burkett, third team

Walter Camp
FOOTBALL FOUNDATION, INC.

Walter Camp Football Foundation **FCS All-America**

QB DeAndre Smith DT Bill Walter CB Adrion Smith 1991 1993 K Wayne Boyer 1996 1997 K Travis Brawner TE Clay Harbor 2009 OL David Arkin 2013 S Caleb Schaffitzel S Caleb Schaffitzel 2014 2016 LB Dylan Cole

AFCA FCS All-America

1987 LB Matt Soraghan OG Mark Christensen 1989 QB DeAndre Smith 1990 DT Bill Walter 1991 1996 K Wayne Boyer DT Mike Miano 1997 K Travis Brawner

OL David Arkin 2010 OL Randy Richards 2012 2014 S Caleb Schaffitzel LB Dylan Cole 2016

P Grant Burkett, second team 2021

FCS ADA All-America

2016

HERO Sports All-America

LB Dylan Cole, first team P Grant Burkett, third team

College Sporting News All-America

TE Clay Harbor, first team OL David Arkin, first team 2009 2010 S Caleb Schaffitzel, first team S Caleb Schaffitzel, first team

The Sporting News All-America

1984 S Mike Armentrout, hon. mention

American Football Quarterly **FCS All-America**

1995 LB DeLaun Fowler, first team K Wayne Boyer, first team DT Mike Miano, first team

Football News FCS All-America

RB Keith Williams, first team DE Preston Estes, second team

Football Gazette FCS All-America

QB DeAndre Smith, first team DT Bill Walter, first team 1991 DT Bill Walter, first team CB Adrion Smith, second team PK Richard Grote, second team 1992 OT Tim McDuffey, hon. mention CB Adrion Smith, second team 1993 LB DeLaun Fowler, hon. mention 1995 P Chris Hurst, hon. mention

1996 K Wayne Boyer, first team RB Michael Cosey, first team DT Mike Miano, third team K Travis Brawner, hon. mention

OT Brad Kubik, hon. mention 1999 TE Brad St. Louis, second team DT Luis Almanzar, hon. mention

WR Jeff Hewitt hon mention LB P. J. Jones, first team 2001 K Jon Scifres, second team

CollegeSportsReport.com **FCS All-America**

2004 K Jon Scifres, first team DB Darren Barnett, first team OC Brad Durham, hon, mention

Phil Steele FCS All-America

LS Chandler Collins, second team DB Montrae Braswell, third team 2010 2021 P Grant Burkett, third team K Jose Pizano, third team LB Tylar Wiltz, third team

National Awards

Football Gazette Player of the Year QB DeAndre Smith, Offense

CFPA Co-DB of the Year

2013 S Caleb Schaffitzel, co-DB of the yr.

College Sports Journal Freshman All-America

OL Zac Cooley RB Rvan Heaston

TonySoftli.com Freshman All-America

DL Colby Isbell, second team DL Cecil Bratton, second team WR Malik Earl, third team OL Sam Ellifrits, third team

HERO Sports Freshman All-America

TE Jordan Murray P Grant Burkett

HERO Sports Sophomore All-America

2020-21 DB Montrae Braswell DB Montrae Braswell WR Tyrone Scott

Phil Steele Freshman All-America

2019 DB Jaylen Henderson, second team

AFCA Regional Coach of the Year

1989 Jesse Branch 1990 Jesse Branch

Buck Buchanan Award Finalist

2013 Caleb Schaffitzel (15th) Dylan Cole (3rd) 2016

Walter Payton Award Finalist

2021 Jason Shelley (t10th)

NCAA National

Statistical Champions

1983 Mike Armentrout, FCS interceptions MSU, FCS team rushing 1985 1996 Wayne Boyer, FCS field goals Travis Brawner, FCS field goals MSU, FCS team net punting 1997 1999 Jon Scifres, FCS field goal accuracy Dylan Cole, FCS tackles per game 2004

College Football Performance Awards National Player of Week

PK Austin Witmer (vs. SIU, 10/30/10)

2012 DL Anthony Grady (vs. USD, 10/13/12) PR Julian Burton (vs. USD, 10/13/12) S Caleb Schaffitzel (vs. WIU, 10/27/12) DB Caleb Schaffitzel (vs. NDSU, 11/3/12) also Defensive Player of Week TE Gannon Sinclair (at SIU, 11/9/13) PK Macelo Bonani (at UCA, 9/22/14) WR Julian Burton (at UCA, 9/22/14) LB Dylan Cole (at Okla. St., 9/8/14)

STATS / The Sports Network FCS Player of the Week

TE Gannon Sinclair (at UCA, 9/22/14)

LB James Turnage (Defense) vs. UNI 1988 RB Tony Gilbert (Offense) vs. Alcorn S Caleb Schaffitzel (Defense) vs. NDSU 1989 2012 S Caleb Schaffitzel (Defense) vs. SDSU LB Dylan Cole (Defensive) at Ind. St. 2016

ABC Chevrolet Player of the Game **Scholarships**

LB John Harvey vs. Lincoln HB Brian Keegan vs. SE Missouri St. 1979 1981

Football Gazette Player of Week 96 RB Michael Cosey (Offense) vs. SIU 96 RB Michael Cosey (Offense) vs. INS 1996 S Jason Sykes (Defense) vs. Jax St. K Travis Brawner (Special Tm) vs. SIU 1997 2001 K Brian Long (Special Tm) vs. WIU

LB P. J. Jones (Special Tm) vs. ILST TB Zach Dechant (Offense) vs. SEMO 2002 TB Cody Pratt (Offense) vs. E. Centr. WR Steve Rush (Special Tm) vs. SIU

FCS.org All-Stars

2004

All-Star/Bowl Games

RB Charlie Mitchell selected for NFL-College All-Star Game, Chicago, III. OT Tom Mullen selected for 1974 NFL-College All-Star Game (Chicago)

1996 K/P Wavne Bover. East-West Shrine Game

1999 K Travis Brawner Kelly Tires Blue-Gray Game

1999 TE Brad St. Louis, East-West Shrine Game

TE Brad St. Louis, Hula Bowl, Wailuki, Hawaii

2003 FB Nate Schurman. Las Vegas Classic, Las Vegas, Nev.

2005 K Jon Scifres, East-West Shrine Game

LB Jeron Poole, Texas vs. the Nation TE Clay Harbor, Texas vs. the Nation; East-West Shrine Game 2009

OL David Arkin, Texas vs. the Nation;

East-West Shrine Game LB Dylan Cole, NFLPA Collegiate Bowl 2016 DLEric Johnson, NFLPA Collegiate Bowl; Senior Bowl

All-Conference

Collegiate All-State Team

1916 B Finis Engleman T Horace Robins B Leonard Oliver 1920 B Virgil Cheek B Max Cherry B Virail Cheek 1922 B Max Cherry B Virgil Cheek

1923 C Raymond Lipe B Walter Reynaud

B Max Cherry G Russell Williamson

All-MIAA First Team

1924 F Burl Henderson B Russell Thorne T Oliver Davis 1925 F Burl Henderson T Oliver Davis B Herbert Austin 1926 G Jeff Wise B Herbert Austin 1927 T Jeff Wise B Herbert Austin E John State

B Louis Stark C Pless Tolliver B Forrest Abbott T Eugene Scafe

T Jeff Wise

G Carl Durham B John Tindall B Louis Stark 1930 T Carl Durham

E Carl Durham 1931 G Ray Morey B Lee Livingston G Stanley Lewis 1935

G Stanley Lewis 1939 F Russ Kaminsky B Dwight Bumpus E Russ Kaminsky 1940

F Ed Lechner T Earl Graves G Bob Kellogg B Dwight Bumpus

E Russ Kaminsky B Dwight Bumpus B Dean George 1942

G Mont Adamson T Homer Martin G Jim Somers G Dick Kerin B Ray Forsythe

B Fred Chaffin E Don Provance E Paul Anderson G Jim Somers C Clell Wade



Eric Owens, OL

Luis Almanzar, DL

Travis Brawner, F

Jeff Hewitt WR

Luis Almanzar, DL

Jake Harriger, OL

Mark Marcos, WR

Eric Owens, OL Mario Turner, DL

Corky Martin, LB

Brian Long, PK

Donte King, DB

2001

2002

2003

2004

James Brovles, OL

Brent Withers, DB

Jake Harriger, OL

Mark Marcos, WR

Austin Moherman, QB

Enoch Smith, DL

Eric Owens, OL

P.J. Jones, LB

Jeff Bristol, OL

Eddie Pena, P

Crockett Ladd, OL

Mark Marcos, WR Darryl Robinson, LB

Darryl Warren, DB

Eddie Linscomb. RB

Nate Schurman, RB

Colin Johnson, DB

Nate Schurman FB

Brad Durham, OL

Steve Watson, DL Steven Rush, WR

Jon Zweygardt, OL

Torre Endsley, DB

Steven Rush, WR

Jon Scifres, PK Steve Watson, DL

Darren Barnett, DB

Preston Portee, FB

Brad Durham, OL

Jovon Lewis, DB

Steven Rush, RS

Matt Bucholz, TE

Travis Brown, OL

Cody Pratt, RB

Joe Taylor, DL

Jason Ringena, RB

2000

	T Homer Martin
	G Dick Kerin
	B Ray Haley
1040	B Ray Forsythe
1949	T Jim Mentis G Jim Somers
	B Ray Forsythe
1950	E Jim Julian
	C Henry May B Ralph Harrison
1951	T Bob Dees
	T Paul Mullins
	B John Batten
1952	T Loyce Sowell B John Batten
1953	E Bob Jennings
	B Jack Clingan
1955	G Tom Finan
1956	C Walter Brecht C Ben Koeneman
1957	T Bill Kaczmarek
1960	G Art Giacomin
1961 1962	B George Sample T Rich Johanningmeier
1302	G Eldo Perry
	B George Sample
1963	E Jerry Boyer
	T Rich Johanningmeier G Eldo Perry
	C Wally Dawson
	B Cornelius Perry
1964	C Wally Dawson B Cornelius Perry
1965	OG Bill Stringer
	HB Cornelius Perry
	FB Pat Hogan
	DT John Dawson DG Wally Dawson
	DB Dennis Scott
4000	DB Larry Goddard
1966	OT Pat Talburt OG Bill Stringer
	FB Mike Howell
	DE Gary Jaqua
	DT Joe Solscheid MG Sam McDowell
	LB Chris George
	DB Randy Wheeler
	DB Dennis Scott
1967	DB Larry Goddard DG Sam McDowell
1001	DB Fred Harle
1968	OG Gene Douglass
1969	FB Mike Howell OT Clark Kynion
1000	DE Bill Endres
1970	OT Mike Cluck
1971	DB Stan Rinker
1971	DG Mike Aston OT Tom Mullen
	FB Tom McIntyre
1973	OT Tom Mullen
	OG Kevin McGrath FB Tom McIntyre
1974	OC Mike Fortner
	OG Brent Boehringer
	OT Jeff Fishburn RB Greg Lawson
	RB Bob Blakley
	LB Sonny Hopson
1975	DB Derk Ralls OT Mike Paulsen
1913	OG Barry Brambilla
	OG Brod Hudson
	RB Gino Travline DE Roy Shoffner
	LB Scott Thompson
1976	SE Tom Hamilton
	DT Dennis Heim
1977	LB Mike Murphy SE Tom Hamilton
	DT Dennis Heim
1978	OG Rick Suchenski
	OC Rich Walker FB John Gianini
	K Jan Stahle
	LB Mike Murphy
	DB Tim Ries P Bruce Lillienkamp
1979	QB Mitch Ware
	FB Mark Daniels
	OG Rick Suchenski
1980	OC Rich Walker SE Steve Newbold
	TE John Finders
	FB John Gianini

FB John Gianini

DT Keith Odehnal

MIAA MVP

B Louis Stark (Most Valuable Back)
 B Ray Haley (Most Valuable Back)
 G Jim Somers (Most Valuable Lineman)
 C Henry May (Most Valuable Lineman)
 T Bill Kaczmarek (Most Valuable Lineman)

All-Mid-Continent First Team

QB Mitch Ware (Most Valuable


1981 DE Paul Kutanovski OG Tim Bauer FB Bill Hedgepath LB John Harvey 1982 SE Lynn May OG Mike Carroll LB Darrin Newbold DB Mike Armentrout 1983 OC Mike Panko OG Mike Carroll LB Cornelius Blow DB Mike Armentrout

S Mike Armentrout

DT Dean Schuepbach

1979

1984



CONFERENCE



All-Gateway / All-MVFC

All-Gate 1985 Keith Williams, RB David Heim, OC Brad Sellenriek, OT Kevin Bor, OG James Houston, LB Preston Estes, DL B.J. Torbett, WR Danny Gasser, PK Mike Chatman, DB Mike Atzen, P 1986 Chris Tayrien, OG

Chris Tayrien, OG
Tony Gilbert, RB
Preston Estes, DL
Ken Braden, LB
1987
Preston Estes, DL
Matt Soraghan, LE

Preston Estes, DL Matt Soraghan, LB Ken Braden, LB Doug Gardner, OT Mark Christensen, OG Craig Phillips, DB Chris Potthast, PK Jon Frangoulis, P 1988

1988
Doug Gardner, OC
Mark Christensen, OG
James Turnage, LB
Brian Eddy, OT
James Bowens, DL
Craig Phillips, DB
Rodney McConico, RB
1989

1989
DeAndre Smith, QB
Phillip Collins, RB
Tony Gilbert, RB
Greg Bolda, OC
Brian Eddy, OT
Mark Christensen, OG
Michael Fox, DL
James Turnage, LB
John Douglass, OT
Chris Reed, OG
Bill Walter, DL

Chris Reed, OG Bill Walter, DL 1990 DeAndre Smith, QB Eric Jenkins, RB Ken Kelly, TE John Wilcox, OC Chris Kapilovic, OT Chris Reed, OG Michael Fox, DL Bill Walter, DL Marcus Shipp, DB Matt Irvin, OG Richard Grote, PK Robert Harbolt, LB Tim McDuffey, OT First Team
Second Team
Second Team
Second Team
Second Team

First Team Second Team Second Team Honorable Mention

First Team
First Team
First Team
Second Team
Second Team
Second Team
Second Team
Honorable Mention

First Team
First Team
First Team
Second Team
Second Team
Second Team
Honorable Mention

First Team
Second Team
Second Team
Second Team

First Team
First Team
First Team
First Team
First Team
First Team
First Team
First Team
First Team
First Team
Second Team
Second Team
Second Team
Honorable Mention

Sean Richardson, LB Brett Von Willer, P 1991

Tim McDuffey, OT Matt Irvin, OG Bill Walter, DL Marcus Shipp, DB Adrion Smith, DB Sean Richardson, LB Paul Carney, QB Hale Hitchcock, RB Anthony Pegues, RB 1992

Matt Irvin, OG
Adrion Smith, DB
Will LaClear, OT
Richard Grote, PK
Rick Perry, DL
Bill Dulin, LB
Shumone Burnett, DB
Anthony Pegues, RB
Jonah White, RB
Damon Frost, LB
1993

Cameron Flemming, LB Adrion Smith, DB Chuck Calhoun, WR Luke Hake, OC David Dow, OT Bobby Godwin, DL Anthony Pegues, RB DeLaun Fowler, LB Mike Strickland, LB

1994 Luke Hake, OL Brad Kubik, OL Tom Procter, DL DeLaun Fowler, LB Willie Parks, DB Dee Debro, RB Wayne Boyer, PK Chris Hurst, P 1995

Luke Hake, OL DeLaun Fowler, LB Chris Hurst, P Jason Cannon, WR Brad Kubik, OL Mike Miano, DL Willie Parks, DB Phil Perkins, WR Bennie McLin, LB Branyon Davis, DB

1996 Michael Cosey, RB Brad Kubik, OL Wayne Boyer, PK Earenest Grayson, DL Mike Miano, DL Bennie McLin, LB Jake Cannon, WR Paxton Parker, OL Travis Richardson, DB Jeremy Hoog, QB Jason Whittle, OL Tom Procter, DL Wayne Boyer, P 1997 Brad St. Louis, TE

Brad St. Louis, TE Brad Kubik, OL Travis Brawner, PK Corky Martin, LB Maurice Daniels, RB Jason Whittle, OL Corey Brunsvold, DL Jeremy Hoog, QB Jason Cannon, WR Mitch Minick, DL Travis Brawner, P

Brad St. Louis, TE First Team Travis Brawner, PK First Team Derek Jensen, QB Second Team Maurice Daniels, RB Second Team Tony Flint, OL Second Team Frank Emeterio. DL Second Team Corky Martin, LB Second Team Isaac Harvin, DB Second Team Jeff Hewitt, WR Honorable Mention Jerry Arnold, DL Mike Gailey, DB Honorable Mention Honorable Mention

First Team
First Team
Second Team
Second Team
Second Team
Second Team
Honorable Mention

Honorable Mention Honorable Mention

First Team First Team First Team First Team First Team Second Team Honorable Mention Honorable Mention

First Team
First Team
Second Team
Second Team
Second Team
Second Team
Second Team
Honorable Mention
Honorable Mention

First Team
First Team
Second Team
Second Team
Second Team
Second Team
Honorable Mention
Honorable Mention

Second Team
Second Team
Second Team
Second Team
Second Team
Honorable Mention
Honorable Mention
Honorable Mention

First Team
First Team
First Team
Second Team
Second Team
Second Team
Second Team
Honorable Mention
Honorable Mention

Torre Endsley, DB Jon Scifres, P First Team First Team 2005 First Team Michael Sparks, WR First Team Justin Williamson, OL Jon Scifres, PK First Team First Team Lee Baker, RB Second Team Steve Kohenskev, OL Deyontae Batiste, DL Second Team Second Team 2006 Chris Wash, DL Honorable Mention Nathan Stokes, P Eric Davis, RS Honorable Mention Honorable Mention Honorable Mention Payne Hall, TE Justin Williamson, OL

Derrick Byrd, LB First Team First Team 2007 Clay Harbor, TE First Team First Team David Arkin, OL Nathan Stokes, P Second Team Second Team Gerald Davis RB Second Team Nathan Stokes, PK Honorable Mention Marcus Colbert, DB Roger Wright, DB Honorable Mention Honorable Mention Honorable Mention

Clay Harbor, TE
Cody Kirby, QB
David Arkin, OL
Roger Wright, DB
Cedric Alvis, DB
Chris Geisz, WR
Skylar Smith, DB
2009
Clay Harbor, TE
David Arkin, OL
Antoine Wilkinson, LB

Antoine Wilkinson, LB Waylon Richardet, DL Skylar Smith, DB Jordan Chiles, P Cody Kirby, QB Jared Emery, WR 2010 David Arkin, OL

2010
David Arkin, OL
Antoine Wilkinson, LB
Jermaine Saffold, WR
Skylar Smith, DB

Honorable Mention Honorable Mention Honorable Mention

First Team
First Team
Second Team
Second Team
Second Team
Second Team
Second Team
Second Team
Honorable Mention
Honorable Mention
Honorable Mention
Honorable Mention

First Team
First Team
Second Team
Second Team
Second Team
Honorable Mention
Honorable Mention
Honorable Mention

First Team Second Team Second Team Second Team Honorable Mention Honorable Mention Honorable Mention

Second Team Second Team Second Team Honorable Mention Honorable Mention Honorable Mention Honorable Mention

First Team First Team First Team First Team Second Team Second Team Second Team Honorable Mention Honorable Mention Honorable Mention Honorable Mention Honorable Mention

Second Team Second Team Second Team Honorable Mention Honorable Mention Honorable Mention

Second Team Second Team Second Team Honorable Mention Honorable Mention

First Team Second Team Second Team Honorable Mention Honorable Mention Honorable Mention

First Team Second Team Second Team Second Team Honorable Mention Honorable Mention Honorable Mention

First Team
First Team
First Team
Second Team
Second Team
Honorable Mention
Honorable Mention

First Team First Team Second Team Second Team

1999

Brad St. Louis, TE

Travis Brawner, PK

Jason Ringena, RB

Jason Stealy, OL

Corky Martin I B

Jay Rodgers, QB

Jeff Killeen, DB



	II
Chris Douglas, RB Cody Kirby, QB Terrian Washington, LB 2011	Honorable Mention Honorable Mention Honorable Mention
Jermaine Saffold, WR Mikel Ruder, DL Jimmie Strong, DB Jordan Chiles, P Matt Thayer, TE Trevor Wooden, QB 2012	First Team Second Team Second Team Honorable Mention Honorable Mention Honorable Mention
Dorian Buford, WR Caleb Schaffitzel, DB Randy Richards, OL Nate Davis, LB Anthony Grady, DL Matt Thayer, TE 2013	First Team First Team Second Team Honorable Mention Honorable Mention Honorable Mention
Caleb Schaffitzel, DB Robert Booker, OL Howard Scarborough, CB Sybhrian Berry, CB Anthony Grady, DL Nick Canavan, LB Andrew Beisel, LB Zack Cooley, OL Richard Galbierz, OL 2014	First Team First Team Second Team Second Team Second Team Second Team Honorable Mention Honorable Mention Honorable Mention
Caleb Schaffitzel, DB Robert Booker, OL Richard Galbierz, OL Dylan Cole, LB Gannon Sinclair, TE Chris Sullens, P 2015	First Team Second Team Second Team Honorable Mention Honorable Mention Honorable Mention
Dylan Cole, LB Deion Holliman, RS James Barnes, DL Riley Shantz, OL Chris Sullens, P 2016	First Team First Team Honorable Mention Honorable Mention Honorable Mention
Dylan Cole, LB Deion Holliman, RS Erik Furmanek, TE Colby Isbell, DL Malik Earl, WR Zac Hoover, WR McNeece Egbim, LB 2017	First Team First Team Second Team Second Team Honorable Mention Honorable Mention Honorable Mention
Deion Holliman, RS Malik Earl, WR Colby Isbell, DL Angelo Garbutt, LB Peyton Huslig, QB Darius Joseph, DB Marquis Prophete, OL 2018	First Team Second Team Second Team Second Team Honorable Mention Honorable Mention
Marquis Prophete, OL Tyler Currie, WR McNeece Egbim, LB Angelo Garbutt, LB Jordan Murray, TE	Second Team Honorable Mention Honorable Mention Honorable Mention Honorable Mention
2019 Chandler Collins, LS McNeece Egbim, LB Brendan Withrow, P Tyler Currie, WR Peyton Huslig, QB Matt McClellan, DL 2020-21	First Team First Team Second Team Honorable Mention Honorable Mention Honorable Mention
Montrae Braswell, DB Landon Bebee, OL Kevin Ellis, DL Eric Johnson, DL Kyriq McDonald, DB Jose Pizano, K Tylar Wiltz, LB Grant Burkett, P Celdon Manning, RB Damoriea Vick, WR	First Team Second Team Second Team Second Team Second Team Second Team Second Team Honorable Mention Honorable Mention
Montrae Braswell, DB Montrae Braswell, RS Grant Burkett, P Kevin Ellis, DL Tyrone Scott, WR Jason Shelley, QB Landon Bebee, OL Eric Johnson, DL Jose Pizano, K Tylar Wiltz, LB Xavier Lane, WR Kyriq McDonald, DB Titus Wall, DB	First Team First Team First Team First Team First Team First Team Second Team Second Team Second Team Second Team Honorable Mention Honorable Mention

4-Time All-MVFC Selections*

Brad Kubik, OL 1994-97 Corky Martin, LB 1997-2000

Miccouni State Team Awande

Mis	souri State Team Awa	rds			
	Arthur Briggs Award	2009	QB Tyler Horner	2014	OG Richard Galbierz
	sented to top football scholar-athlete)	2010	LB Sam Block OC Erik Dahl		fensive Lineman of the Year
1991 1992	OT Tim McDuffey OG Matt Irvin	20.0	DE Waylon Richardet	1995 1996	DT Mike Miano DT Mike Miano
1993	CB Willie Parks	2011	RB Stephen Johnston	1990	DE Corey Brunsvold
1994 1995	OT Ryan Touhey OT Jason Whittle	2012	LB David Ingram OC Harrison Menke	1998	DT Jerry Arnold
1996	TE Corey Roy		LB Pat Fornadel	1999	DE Frank Emeterio DT Dan Adams
1997	S Jeff Killeen	2013	RB Mikael Cooper-Falls	2000	DE Mario Turner
1998	P/K Travis Brawner	2014	CB Howard Scarborough OT Zack Cooley	2001	DE Enoch Smith
1999 2000	P/K Travis Brawner TE Matt White	2015	TB Ryan Heaston	2002 2003	DT Kyle Layne DT Joe Taylor
2001	TB Jason Ringena	2016	QB Brodie Lambert	2004	DT Tyree Young
2002	OC Crockett Ladd	2017 2018	DL Colby Isbell DB Matt Rush	2005	DT Deyontae Batiste
2003 2004	OC Brad Durham OC Brad Durham	2019	S Kam Carter	2006 2007	DE Chris Wash DT Chris Brehmer
2005	OC David Tillman	Seni	or Scholar-Athlete of the Year	2007	DE Cory Harbor
2006	TE Payne Hall	2015	OL Jake Lasater	2009	DE Waylon Richardet
2007 2008	OC David Tillman WR Chris Geisz	2016	OL Riley Shantz	2010 2011	DE Levi Moore DE Mikel Ruder
2009	WR Jared Emery	2017 2018	DL Chris Cacciarelli\ S Jared Beshore	2011	NT Eric Pearce
2010	SS Skylar Smith	2019	QB Peyton Huslig	2013	DE Anthony Grady
2011 2012	P Jordan Chiles TE Matt Thayer	Off		2014	DE James Barnes
2013	TE Matt Swan	1995	ensive Most Valuable Player QB Jeremy Hoog	Spe	cial Teams Player of the Year
2014	S Caleb Schaffitzel	1996	RB Michael Cosey	1995	LB Justin Springfield
2015 2016	DL James Barnes LB Dylan Cole	1997	QB Jeremy Hoog	1996	KR Robbie Fresquez K/P Wayne Boyer
2017	TE Erik Furmanek	1998 1999	QB Derek Jensen WR Chance Thurman	1997	K/P Travis Brawner
2018	DL Skyler Hulse	2000	TB Jason Ringena	1998	K/P Travis Brawner
2019	LB McNeece Egbim	2001	TB Eddie Linscomb	1999	B Kevin Hunt K/P Travis Brawner
2020 2021	OL Charles Carter LB Tylar Wiltz	2002 2003	WR Mark Marcos TB Cody Pratt	1333	S Jeff Killeen
		2003	WR/KR Steve Rush	2000	P Eddie Pena
	SU Media Player of the Year formerly Coors Player of the Year)	2005	TB Lee Baker	2001 2002	P Eddie Pena KR Lee Coleman
1982	DE Darrin Newbold	2006 2007	OT Justin Williamson TE Clay Harbor	2002	KR Steven Rush
1983	S Mike Armentrout	2007	TE Clay Harbor	2004	K/P Jon Scifres
1984	FB John Longstreet	2009	TE Clay Harbor	2005 2006	K/P Jon Scifres KR Eric Davis
1985 1986	HB Keith Williams LB Ken Braden	2010	OL David Arkin	2007	K/P Nathan Stokes
1987	LB Matt Soraghan	2011	QB Cody Kirby QB Trevor Wooden	2008	TE Jeff Sargent
1988	LB James Turnage	2012	OT Randy Richards	2009	K Matt Hottelman
1989 1990	QB DeAndre Smith QB DeAndre Smith	2013	OC Robert Booker	2010 2011	LS Kaleb Mueller LS Kaleb Mueller
1991	DT Bill Walter	2014	OG Richard Galbierz	2012	TE Matt Swan
1992	FB Jonah White	Def	fensive Most Valuable Player	2013	WR Zac Hoover
1993 1994	RB Anthony Pegues LB DeLaun Fowler	1995	LB DeLaun Fowler	2014	P Chris Sullens
1995	LB DeLaun Fowler	1996 1997	DT Mike Miano LB Corky Martin		sive Scout Team Player of Year
1996	RB Michael Cosey	1998	LB Corky Martin	1995 1996	OT Cameron Roy OC Matt White
1997 1998	OT Brad Kubik QB Derek Jensen	4000	DT Jerry Arnold	1997	OT Jake Harriger
1999	QB Jay Rodgers	1999 2000	LB Corky Martin LB Corky Martin	1998	OT Jeff Bristol
2000	WR Jeff Hewitt	2001	LB P. J. Jones	1999 2000	TB Lee Coleman QB Eric Ilich
2001 2002	LB P. J. Jones OC Crockett Ladd	2002	LB Darryl Robinson	2001	WR Cory Eden
2003	TB Cody Pratt	2003 2004	S Kailan Williams S Jovon Lewis	2002	QB Steve Cota
2004	TB Cody Pratt	2005	LB Derrick Byrd	2003 2004	TB Tauren Johnson TB Tony Glosier
2005	WR/KR Steven Rush WR/KR Michael Sparks	2006	S Mike Radon	2005	QB Matt Krapfl
2006	S Mike Radon	2007 2008	S Roger Wright S Roger Wright	2006	OL David Arkin
0007	OT Justin Williamson	2009	LB Antoine Wilkinson	2007 2008	TB Miguel Warren OT Harrison Menke
2007 2008	TB Gerald Davis QB Cody Kirby	2010	LB Antoine Wilkinson, LB Terian Washington	2009	QB Trevor Wooden
2009	TE Clay Harbor	2011	DE Mikel Ruder	2010	WR Duane Attacherry
2010	QB Cody Kirby	2012	LB Nate Davis	2011 2012	WR Duane Atteberry WR Zac Hoover
2011 2012	WR Jermaine Saffold S Caleb Schaffitzel	2013 2014	LB Nick Canavan LB Andrew Beisel	2013	RB Calan Crowder
2013	S Caleb Schaffitzel			2014	OL Aaron Clardy
2014	S Caleb Schaffitzel	1995	fensive Lineman of the Year OC Paxton Parker		nsive Scout Player of the Year
2015 2016	LB Dylan Cole LB Dylan Cole	1995	OT Brad Kubik	1995 1996	DT Eric Whittingham
2017	QB Peyton Huslig	1997	OT Brad Kubik	1990	DE Jerry Arnold LB P. J. Jones
Bear	s Team Award / BearUp Award	1998 1999	OT Justin Craun	1998	CB Benny McDowell
1995	QB Kyle Geller	1999	OG Jason Stealy OC Aaron Light	1999	LB Demarco Williams
1996	TE Corey Roy	2000	OC Jake Harriger	2000 2001	DT Derek Rogers LB Darryl Robinson
1997 1998	CB Clarence Dossie DB Michael Holloway	2004	OG Jake Harriger	2002	LB Jared Opp, LB Darron Boone
2000	TE Matt White	2001 2002	OG Jake Harriger OC Crockett Ladd	2003	LB Chris Goode
2001	FB Demetrius Smith	2003	OT Jon Zweygardt	2004 2005	LB Dan Graham LB Eric Small
2002 2003	OC Crockett Ladd FB Nate Schurman	2004	OT Travis Brown	2006	LB Jacob Highfill
2003	OC Brad Durham	2005 2006	OT Justin Williamson OG Steve Kohenskey	2007	LB Chris Current
2005	QB A.J. Porter	2007	OG David Arkin	2008 2009	DE Joe Day DB Rick Dansdill, DL Anthony Grady
2006	LB Jason Anthony DE Sid Rone	2008	OG David Arkin	2010	LB Geoff Stanford
	DE OIU INDITE	2009	OL David Arkin	2011	CB Evan Williams
2007	WR Jeremy Nicholson	2010	OT Jake Duron	2012	LB Dylan Cole

DE Sid Rone WR Jeremy Nicholson LB Jeron Poole

CB Cedric Alvis OG Seth Reichert

2008

2010 2011

2012 OT Randy Richards 2013 OG Richard Galbierz

OT Jake Duron OC Harrison Menke

2012 LB Dylan Cole 2013 LB Ben Howard 2014 DB Anthony Upchurch



IILUUIIDO & III	310111							MOSIAILIOUI	DALL
David Arkin, OL	2007-10	Mike Crutcher, S F	reshman		Michael Cosey, RB, Offensive	Sept. 28	Antoine W	ll ilkinson, LB, Defensive	Nov. 20
*Any combination of 1st team, 2nd tea		2012	roomman		Wayne Boyer, P/PK, Special Teams	Sept. 28	2011		
3-Time First-Tea			reshman		Michael Cosey, RB, Offensive	Oct. 5		oden, QB, Offensive	Oct. 22
Adrion Smith, DB	1991-93	2013			Davis Moore, LB, Defensive	Oct. 5		oden, QB, Offensive	Nov. 19
Travis Brawner, PK	1997-99		reshman		Brad Kubik, OT, Offensive Lineman	Oct. 5 Oct. 5	2012	Menke, OC, Offensive Line.	Nov. 19
Brad St. Louis, Te	1997-99	Brandon Cheaton, S J 2014	lunior		Wayne Boyer, P/PK, Special Teams Michael Cosey, RB, Offensive	Nov. 16		ton, WR/RS, Special Teams	Oct 13
Clay Harbor, TE	2007-09		reshman		Jason Whittle, OT, Offensive Lineman	Nov. 16		ford, WR, Offensive	Oct. 10
Calbe Schaffitzel, S	2012-14		reshman		1997			affitzel, S, Defensive	Oct. 27
Deion Holliman, WR/RS	2015-17	Sam Ellifrits, OL F	reshman		Jason Sykes, FS, Defensive	Sept. 6	Caleb Sch	affitzel, S, Defensive	Nov. 3
•			reshman		Jeff Killeen, FS, Special Teams	Sept. 6	2013		
MVFC All-Newo	comer Team	2015			Maurice Daniels, RB, Offensive	Sept. 20		ott, RB, Offensive	Sept. 15
1994		Jared Beshore, S F 2016	reshman		Brad Kubik, OT, Offensive Lineman Brad Kubik, OT, Offensive Lineman	Sept. 20 Oct. 4		oker, C, Offensive Lineman affitzel, S, Defensive	Sept. 15 Oct. 20
Jeremy Hoog, QB	Freshman		reshman		Travis Brawner, P/PK, Special Teams	Oct. 4		oringer, LB, Defensive	Nov. 3
Ryan Bravo, OL Brad Kubik, OL	Junior Freshman		reshman		Ryan Touhey, OG, Offensive Line	Oct. 11		aser, QB, Offensive	Nov. 10
Kevin Lightburn, LB	Junior	2017			LeKeith Hampton, LB, Defensive	Oct. 18	2014	2001, Q2, 0110110110	
Chris Hurst, P	Junior		Sophomore		Travis Brawner, P/PK, Special Teams	Oct. 18		ell, DL, Newcomer	Aug. 31
1995			Sophomore		1998			ens, P, Special Teams	Sept. 14
Jason Cannon, WR	Sophomore	2018	t		Tony Flint, OG, Offensive Lineman	Oct. 3		ton, WR, Offensive	Sept. 21
Michael Cosey, RB	Junior		lunior Freshman		Aaron Light, OC, Offensive Lineman Derek Jensen, QB, Offensive	Oct. 31 Nov. 7		es, LB, Newcomer ens, P, Special Teams	Sept. 21 Oct. 19
Mike Miano, DL	Junior	2020-21	1631111a11		Justin Craun, OT, Offensive Lineman	Nov. 7	2015	ens, F, Special Teams	OCI. 19
Branyon Davis, DB 1996	Senior		Sophomore		Travis Brawner, P/PK, Special Teams	Nov. 14		iman, WR/RS, Special Team	ns Oct. 10
Chance Thurman, WR	Freshman		reshman		1999		2016		
Mike Blount, DB	Junior		Senior		Jeff Hewitt, RS, Special Teams	Sept. 19		e, LB, Defensive	Oct. 2
1997		2021			Justin Craun, OT, Offensive Lineman	Sept. 26		ts, OL, Offensive Lineman	Oct. 2
Corey McGriff, RB	Junior		Senior	oro	Corky Martin, LB, Defensive	Oct. 3		iman, Special Teams	Sept. 4
Travis Brawner, PK	Sophomore		RS Sophom Sophomore		Jason Stealy, OG, Offensive Lineman Aisali Faapouli, DT, Defensive	Oct. 31 Nov. 14	Brodie Lar 2017	mbert, QB, Offensive	Oct. 30
Mitch Minick, DL	Senior	1 2	RS Junior		Aaron Light, OC, Offensive Lineman	Nov. 14 Nov. 14		ıslig, QB, Newcomer	Sept. 3
Corky Martin, LB Shawn Lockhart, DB	Freshman Sophomore		reshman		Luis Almanzar, DT, Defensive	Nov. 14		iman, KR, Special Teams	Sept. 17
1998	Copholilore				Travis Brawner, P/PK, Special Teams	Nov. 21	Deion Holl	iman, KR, Special Teams	Oct. 1
Justin Craun, OL	Sophomore	MVFC Players of	the Wee	k	2000			e, K, Special Teams	Oct. 29
Eric Owens, OL	Freshman	1985			Eddie Pena, P, Special Teams	Sept. 2		ıslig, QB, Newcomer	Oct. 29
Tacoma Fontaine, WR	Junior	Rod Witt, FB, Offensive		Sept. 7	Austin Moherman, QB, Offensive	Oct. 7		rophete, OL, Offensive Line.	
Jeff Hewitt, WR	Sophomore	Dempster Jackson, CB, Defe Keith Williams, RB, Offensive		Sept. 7 Sept. 14	Jason Ringena, RB, Offensive 2001	Nov. 11		, KR, Special Teams arbutt, LB, Newcomer	Nov. 5 Nov. 12
P.J. Jones, LB	Freshman Freshman	Keith Williams, RB, Offensiv		Oct. 5	Lee Coleman, KR, Special Teams	Sept. 8	2018	indutt, LD, Newcomer	1407. 12
Mike Gailey, DB Isaac Harvin, DB	Junior	James Houston, LB, Defens		Oct. 19	Jake Harriger, OG, Offensive Lineman			rophete, OL, Offensive Line.	Sept. 10
1999	danioi	Preston Estes, DE, Defensiv		Nov. 2	Jeff Bristol, OT, Offensive Lineman	Oct. 27	Tyler Love	lace, LB, Defensive	Sept. 16
Jay Rogers, QB	Senior	Preston Estes, DE, Defensiv	/e	Nov. 16	Brian Long, PK, Special Teams	Oct. 27		seph, DB, Co-Defensive	Sept. 29
Luis Almanzar, DT	Junior	1986			P.J. Jones, LB, Defensive	Nov. 17	2019	With the P. O in I To	0-4-0
Donte King, CB	Junior	Matt Soraghan, LB, Defensiv	ve	Nov. 1	Elliott Smith, OL, Offensive Lineman 2002	Nov. 17		Vithrow, P, Special Teams Vithrow, P, Special Teams	Oct. 6 Nov. 16
2000	Canian	Matt Soraghan, LB, Defensiv	VΑ	Sept. 14	Pat Fleming, LB, Defensive	Sept. 7	2020-21	vitiliow, F, Opecial Tealits	1404. 10
James Broyles, OL Austin Moherman, QB	Senior Junior	Matt Soraghan, LB, Defensiv		Sept. 28	Zach Dechant, RB, Co-Offensive	Sept. 21		, LB, Performer of Week	Sept. 12
Elliot Smith, OG	Junior	DeAndre Smith, QB, Offensi		Oct. 5	Crockett Ladd, OC, Offensive Linemar			ulas, RB, Performer of Week	
2001	ouor	Matt Soraghan, LB, Defensiv		Nov. 16	2003		Jeremiah 1	Wilson, RB, Performer	Oct. 17
Steve Ennis, RB	Junior	1988			Cody Pratt, RB, Offensive	Aug. 30		, DE, Defensive	Feb. 28
Eddie Linscomb, RB	Junior	James Turnage, DT, Defensi		Sept. 24	Torre Endsley, DB, Defensive	Aug. 30		raswell, DB, Defensive	Mar. 14
Mark Marcos, WR	Junior	DeAndre Smith, QB, Offensi 1989	ive	Nov. 5	Michael Sparks, RS, Special Teams Michael Sparks, RS, Special Teams	Sept. 13 Nov. 1		no, K, Special Teams anning, RB, Offensive	Mar. 21 Mar. 28
Crockett Ladd, OC Carlos Banks, CB	Junior Sophomore	DeAndre Smith, QB, Offensi	ive	Sept. 2	Steven Rush, WR, Offensive	Nov. 8		k, QB, Newcomer	Mar.28
Daryl Warren, CB	Sophomore	Phillip Collins, HB, Offensive		Sept. 16	Brad Druham, OL, Offensive Lineman			rald, OL, Offensive Line	Mar. 29
2002	Сорисинско	Tony Gilbert, HB, Offensive		Oct. 30	Steven Rush, RS, Special Teams	Nov. 15	Tylar Wiltz	, LB, Defensive	Apr. 11
Brandon Chambers, LB	Junior	James Turnage, LB, Defensi	ive	Nov. 20	2004		2021		
Darryl Robinson, LB	Junior	1990		0	Brad Durham, OC, Offensive Lineman			elley, QB, Newcomer	Sept. 5
2003		Richard Grote, PK, Offensive Cameron Flemming, LB, De		Sept. 17	Travis Brown, OT, Offensive Lineman Darren Barnett, CB, Defensive	Nov. 6		ne, WR, Offensive ne, WR, Newcomer	Sept.12 Sept.12
Cody Pratt, TB	Junior	DeAndre Smith, QB, Offensi		Sept. 24 Oct. 1	Jon Scifres, PK, Special Teams	Nov. 13		raswell, KR, Special Teams	
Steven Rush, WR Michael Sparks, WR	Junior Sophomore	DeAndre Smith, QB, Offensi		Oct. 29	2005	1101. 10		elley, QB, Newcomer	Sept.26
Torre Endsley, DB	Junior	Robert Harbolt, LB, Defensiv		Nov. 12	Mike Radon, S, Defensive	Sept. 3		le, RB, Offensive	Oct. 2
Kevin Sears, LB	Freshman	1991			Justin Williamson, OT, Offensive Line.			ebee, OL, Offensive Line	Oct. 3
2004		Paul Carney, QB, Offensive		Oct. 7	Justin Williamson, OT, Offensive Line.	Oct. 8		ard, LB, Special Teams	Oct. 17
Darren Barnett, CB	Junior	Adrion Smith, CB, Defensive		Oct. 7	2006 Eric Davis KP, Special Teams	Sont 16		elley, QB, Offensive	Oct. 31 Oct. 31
Darryl Johnson, LB	Junior	Adrion Smith, CB, Defensive	=	Oct. 21	Eric Davis, KR, Special Teams Marcus Colbert, CB, Special Teams	Sept. 16 Nov. 11		elley, QB, Newcomer nuleleua, LB, Defensive	Oct. 31
2005 Lee Baker, TB	Senior	Adrion Smith, DB, Defensive	Э	Sept. 19	2007			elley, QB, Offensive	Nov. 14
Scott Carroll, QB	Sophomore	1993			Gerald Davis, RB, Offensive	Sept. 1	Jose Pizar	no, K, Special Teams	Nov. 21
Deyontae Batiste, DT	Senior	David Tow, OT, Offensive Lir		Sept. 6	David Arkin, OT, Offensive Lineman	Sept. 1	Kevon Lat	ulas, RB, Newcomer	Nov. 21
Greg Lovely, CB	Junior	Luke Hake, OC, Offensive L		Sept. 20	Nathan Stokes, PK, Special Teams	Sept. 8	M	VFC Player of the Yea	r
2006	0 1	Anthony Pegues, RS, Specia		Oct. 4	Cody Kirby, QB, Offensive David Arkin, OG, Offensive Lineman	Sept. 22 Sept. 22		3 James Houston, defense	
Eric Davis, WR	Sophomore	Phil Johnson, QB, Offensive Adrion Smith, DB, Defensive		Oct. 11 Nov. 8	Seth Reichert, OG, Offensive Line.	Sept. 22 Sept. 22		B Keith Williams, offense	
Tamarkus McElvane, WR Jeron Poole, LB	Junior Junior	1994	-	1404. 0	Cody Kirby, QB, Offensive	Oct. 6		B Matt Soraghan, defense	
2007	Jannon	Jeremy Hoog, QB, Offensive	Э	Sept. 10	Kevaughn Brown, OT, Offensive Line.	Oct. 6	1989 Q	B DeAndre Smith, offense	
David Arkin, OG	Freshman	Luke Hake, OC, Offensive L	ineman	Sept. 17	Nathan Stokes, P/PK, Special Teams	Oct. 27		B DeAndre Smith, offense	
Kevaughn Brown, OT	Junior	Kevin Lightburn, LB, Defens		Oct. 15	2008	0		T Mike Miano, defense	
Clayton Dickehut, DE	Junior	Jerry Freeny, SS, Defensive		Oct. 29	Kevaughn Brown, OT, Offensive Line.		2021 Q	B Jason Shelley, offense	
Cody Kirby, QB	Freshman	Brad Kubik, OT, Offensive Li DeLaun Fowler, LB, Defensi		Nov. 5 Nov. 12	Roger Wright, S, Defensive Cody Kirby, QB, Offensive	Oct. 11 Oct. 18	MV	FC Freshman of the Ye	ear
Derek Miller, CB Kingjack Washington, TB	Freshman Freshman	1995	IVG	NOV. IZ	Seth Reichert, OG, Offensive Lineman			B Cody Kirby	
2008	ı resimidii	Phil Perkins, WR, Offensive		Sept. 9	2009				
Jordan Chiles, P	Freshman	Luke Hake, OG, Offensive L		Oct. 7	Waylon Richardet, DL, Defensive	Sept. 19		C Newcomer of the You	ear
David Ingram, LB	Freshman	Wayne Boyer, PK, Special To	eams	Oct. 14	Waylon Richardet, DL, Defensive	Oct. 3		R Jason Cannon	
2009		Luke Hake, OG, Offensive L		Oct. 21	David Arkin, OG, Offensive Lineman	Oct. 3		3 Antoine Wilkinson B Jason Shelley	
Antoine Wilkinson, LB	Junior	Jason Cannon, WR, Co-Offe		Oct. 21	Clay Harbor, TE, Offensive	Oct. 17	2021 Q	D Jason Shelley	
Adam Beauchamp, LB	Junior	DeLaun Fowler, LB, Defensi		Oct. 28	Matt Hottelman, K, Special Teams David Arkin, OG, Offensive Lineman	Oct. 17 Oct. 3	M	VFC Coach of the Yea	r
Michael Keck, LB	Sophomore	Jeremy Hoog, QB, Offensive Paxton Parker, OC, Offensive		Nov. 11 Nov. 11	2010	OUL J	1989 Je	esse Branch	
Mikael Cooper-Falls, RB Cadarrius Dotson, WR	Freshman Freshman	Dee Debro, RB, Offensive	- Lincillall	Nov. 11	Cody Kirby, QB, Offensive	Sept. 11	1990 Je	esse Branch	
2010		1996			David Arkin, OT, Offensive Lineman	Sept. 11			
Nick Canavan, LB	Freshman	Paxton Parker, OC, Offensiv			Jermaine Saffold, WR, Offensive	Oct. 2			
2011		Jeremy Hoog, QB, Offensive		Sept. 14	David Arkin, OT, Offensive Lineman	Oct. 23			
Andrew Beisel, LB	Freshman	Wayne Boyer, P/PK, Special	ı ıeams	Sept. 14	Austin Witmer, PK, Special Teams	Oct. 30			



Academic Awards

National Football Foundation **National Scholar**

2014

NCAA Postgraduate Scholarship

1980 OG Rick Suchenski QB Mitch Ware 1984 S Mike Armentrout 2000 P/PK Travis Brawner

CoSIDA Academic All-America

1973 QB Kent Stringer, first team 1974 QB Kent Stringer, second team 1975 QB Kent Stringer, first team SE Steve Newbold, first team 1978 S Mike Armentrout, second team OT Tim McDuffey, second team 1984 1991 S Jeff Killeen, second team PK Travis Brawner, second team 1998 PK Travis Brawner, second team 1999

S Jeff Killeen, second team 2010 OI David Arkin, second team S Caleb Schaffitzel, second team 2012 S Caleb Schaffitzel, first team

2014

2018

S Caleb Schaffitzel, first team CoSIDA Academic All-District

1994 CB Willie Parks S Jeff Killeen 1997 S Jeff Killeen 1998 K Travis Brawner DE Frank Emeterio 1999 P/PK Travis Brawner DE Frank Emeterio S Jeff Killeen 2002 WR Mark Marcos DE Chris Brehmer 2008 2009 WR Jared Emery OI David Arkin 2010 OL David Arkin 2012 S Caleb Schaffitzel 2013 S Caleb Schaffitzel S Caleb Schaffitzel 2014 K Shelby Harris 2015 S Jared Beshore 2016 LB Dylan Cole 2017 S Jared Beshore

MIAA Sportsmanship Award

1956 FB Jim Toler 1963 DB Charley Wade 1965 RB Cornelius Perry

S Jared Beshore

Mid-Continent All-Academic Team

OG Steve AuBuchon OG Willie Hurst OT Kirk Miller DB Mike Armentrout DE Terry Gourley OG Mike Carroll K Greg Finley OC Willie Hurst DB Jim Kaufman RB J.D. Ward

DB Mike Armentrout 1983 OG Mike Carroll DE Terry Gourley **DB Howard Patton** 1984 S Mike Armentrout **CB Howard Patton** DE Terry Gourley

MVFC All-Academic Team

1994 Ryan Touhey, OT Chris Nicoll, C Corey Roy, S 1995 Ryan Bravo, OG Jason Whittle, OT Jeremy Hoog, QB Ryan Estes, FB Kyle Geller OB Tom Proctor, DT Corey Roy, TE 1996 Montoi Dixon, WR Jake Jacobsmeyer, DT Corev Rov. TE Ryan Touhey, OG Jason Whittle, OT Brad Duke, LB Ryan Estes, SS Jeremy Hoog, QB Tom Procter, DE

1997 Travis Brawner, PK Jeff Killeen, DB Jake Jacobsmeyer, DL Brad St. Louis, TE Ryan Touhey, OL Jason Whittle, OT Brad Duke, LB 1998 Travis Brawner, PK

Derek Jensen, QB Jeff Killeen, DB Matt White, TE Frank Emeterio, DL Robert Rose, WR Brad St. Louis, TE Travis Brawner PK

Jeff Killeen, DB Chance Thurman, WR Matt White, TE 2000 Jerry Arnold, DT Matt White, TE

Jason Ringena, TB 2001 Jason Ringena, RB Sean Adams, WR Eric Owens, OT Jeff Bristol, OT 2002 Zach Dechant, TB

Crockett Ladd, OC Mark Marcos, WR Jeff Bristol, OT Brad Durham, OC

Second Team Honorable Mention Honorable Mention

First Team Second Team Honorable Mention Honorable Mention Honorable Mention Honorable Mention

First Team First Team First Team First Team First Team Second Team Second Team Second Team Second Team

First Team First Team Second Team Second Team Second Team Second Team Honorable Mention

First Team First Team First Team First Team Second Team Second Team Second Team

First Team First Team First Team Honorable Mention

First Team First Team Second Team

First Team Second Team Second Team Honorable Mention

First Team First Team First Team Honorable Mention

Second Team

2004 Brad Durham, OC Second Team 2005 Kevin Sears, LB Second Team

Chris Geisz, WR Honorable Mention Mike Radon, FS Honorable Mention David Tillman, OC Honorable Mention 2006 Payne Hall, TE First Team

Chris Geisz, WR Second Team Mike Radon, FS Honorable Mention Kevin Sears, LB Honorable Mention David Tillman, OC Honorable Mention 2007 First Team

David Tillman, OC Jared Emery, WR Chris Geisz, CB Second Team Honorable Mention 2008 David Arkin, OG Second Team

Chris Brehmer, DT Second Team Chris Geisz, WR Second Team Clayton Dickehut, DE Honorable Mention Jared Emery, WR Honorable Mention 2009

David Arkin, OG First Team Jared Emery, WR First Team Honorable Mention Jordan Chiles, P. Matt Hottelman, K Honorable Mention Skylar Smith, DB Honorable Mention 2010 David Arkin, OL

Jordan Chiles, P Erik Dahl, OL Second Team Honorable Mention 2011 Jordan Chiles P First Team Matt Thayer, TE Second Team

Austin Witmer, PK

2012

2013

2018

Jared Beshore, S

Peyton Huslig, QB

Caleb Schaffitzel, DB First Team Matt Thayer, TE Second Team Andrew Beisel, LB Honorable Mention Kurt Kutter, OL Honorable Mention Austin Witmer. PK Honorable Mention

Honorable Mention

Caleb Schaffitzel, DB First Team Matt Swan, TE Andrew Beisel, LB Second Team Honorable Mention Kurt Kutter, OL Honorable Mention Austin Witmer, PK Honorable Mention

Caleb Schaffitzel, DB First Team Andrew Beisel, LB Second Team Dylan Cole, LB Honorable Mention 2015 Dylan Cole, LB First Team

Jake Lasater, OL Honorable Mention 2016 Dylan Cole, LB First Team Jared Beshore, S Honorable Mention Erik Furmanek, TE Honorable Mention 2017

Jared Beshore, S Second Team Peyton Huslig, QB Second Team Erik Furmanek, TE Honorable Mention

First Team Second Team Peyton Huslig, QB Parker Lacina, PK First Team Honorable Mention 2021 Jordan Murray Honorable Mention

4-Time MVFC All-Academic Selection Chris Geisz, WR 2005-06-07-08

3-Time All-Academic Selections

Ryan Touhey, OL Corey Roy, TE 1994-95-97 1994-95-96 Travis Brawner, PK* 1997-98-99 Jeff Killeen, DB* 1997-98-99 Brad St. Louis, TE 1997-98-99 Matt White, TE Jason Whittle, OL 1998-99-2000 1995-96-97 Jared Emery, WR 2007-08-09 David Arkin, OL 2008-09-10 Jordan Chiles, P 2009-10-11 Austin Witmer, PK 2011-12-13 Caleb Schaffitzel, St 2012-13-14 Andrew Beisel, LB 2012-13-14 Dylan Cole, LB 2014-15-16 Jared Beshore, S. 2016-17-18 * Three-time member of MVFC All-Academic Fir.

NACDA FCS ADA Academic All-Stars

K Travis Brawner 1998 TE Brad St. Louis 1999 P/K Travis Brawner S Jeff Killeen S Caleb Schaffitzel 2016 LB Dylan Cole

Virgil Cheek Award

(presented to outstanding Missouri State graduating senior male student-athlete)

1956 E Ron Whitaker 1960 F Charlie Finley T Rich Johanningmeier 1964 1065 E Jerry Boyer QB Dan Young 1966 E Bill Douglass 1968 DR Dennis Scott TE Bob Grana 1975 QB Kent Stringer 1976 1978 DB Terry Kasper 1980 QB Mitch Ware 1982 FB Mark Daniels 1983 DE Darrin Newbold 1988 DE Preston Estes **DB Scott Hartwig** 1989 OT Tim McDuffev 1992 1999 QB Derek Jensen 2000 TE Brad St. Louis TE Matt White 2001 OC Brad Durham

S Mike Radon

OL David Arkin

LB Dylan Cole

OC David Tillman


S Caleb Schaffitzel


2007

2008

2011

2015









Total Offense

Plays

- Game
 65, Peyton Huslig, vs. Southern III., 10/27/18 65, Jaden Johnson, at Central Ark., 9/26/20
- 61, Jason Shelley, at Oklahoma St., 9/4/21
- 60, Cody Kirby, vs. South Dakota St., 10/10/09

- 60, Peyton Huslig, at South Dakota, 10/6/18 59, Derek Jensen, at UNI, 10/3/98 59, Jason Shelley, at Youngstown St., 10/9/21 58, Peyton Huslig, vs. Kennesaw State, 9/21/19
- 57, Jeremy Hoog, at UNI, 10/19/96 56, Phil Johnson, vs. Illinois State, 10/9/93
- 56, Ashton Glaser, vs. Murray State, 9/15/12
- 555, Jason Shelley, 2021
- 495, Peyton Huslig, 2019 463, Derek Jensen, 1998
- 453, Peyton Huslig, 2018 452, Cody Kirby, 2010
- 432, Kierra Harris, 2014
- 418, Cody Kirby, 2008
- 416, Jeremy Hoog, 1996
- 413, DeAndre Smith, 1990 413, Peyton Huslig, 2017

Career

- Areer 1,588, Cody Kirby, 2007-10 1,359, Peyton Huslig, 2017-19 1,314, Jeremy Hoog, 1994-97 1,106, DeAndre Smith, 1987-90 979, Kierra Harris, 2011-14 935, Mitch Ware, 1976-79 752, Crea Artechur, 1992-95

- 752, Greg Arterburn, 1982-85 746, Derek Jensen, 1995-98
- 651, John Gianini, 1976-80 641, Austin Moherman, 2000-01

Total Offense Yards

- 469, DeAndre Smith, at Tulsa, 9/8/90
- 443, Jason Shelley, at Youngstown St., 10/9/21 426, A.J. Porter, vs. Illinois State, 11/8/03
- 419, Peyton Huslig, vs. Southern III., 10/27/18 415, Jeremy Hoog, at Western III., 11/21/95
- 397, Kierra Harris, at Central Ark., 9/20/14 393, Jay Rodgers, at Southern III., 10/30/99

- 390, Brodie Lambert, vs. Southern III., 10/29/16 385, Peyton Huslig, vs. Indiana St., 10/28/17 384, Cody Kirby vs. Southern Illinois, 10/30/10
- 381, Jeremy Hoog, at SE Mo. St., 11/11/95 374, Jeremy Hoog, vs. Liberty, 10/15/94
- 372, Jason Shelley, vs. UT Martin, 11/27/21 366, Jeremy Hoog, at UNI, 11/19/96
- 360, Jason Shelley, at Illinois St., 10/2/21 359, Jason Shelley, at North Dakota St., 10/23/21
- 356, A.J. Porter, at Western III., 11/15/03
- 351, Jay Rodgers, vs. Indiana St., 11/20/99 350, Scott Carroll, at Southern III., 10/1/05

- 3,789, Jason Shelley, 2021

- 2,768, Jay Rodgers, 1999 2,710, Cody Kirby, 2010 2,697, Derek Jensen, 1998 2,635, DeAndre Smith, 1990
- 2,602, Petyon Huslig, 2017 2,530, DeAndre Smith. 1989
- 2,479, Petyon Huslig, 2018
- 2,384, Peyton Huslig, 2019 2,420, Trevor Wooden, 2011
- 2,250, Jeremy Hoog, 1996 2,227, Cody Kirby, 2008
- 2,122, Cody Kirby, 2009
- 2,098, Jeremy Hoog, 1997

Career

- 9,019, Cody Kirby, 2007-10 7,465, Peyton Huslig, 2017-19
- 7,326, Jeremy Hoog, 1994-97 6,356, DeAndre Smith, 1987-90
- 5,602, Mitch Ware, 1976-79
- 5,245, Kierra Harris, 2011-14 4,058, A.J. Porter, 2002-05
- 4,010, Greg Arterburn, 1982-85 3,987, Derek Jensen, 1995-98 3,816, Austin Moherman, 2000-01 3,789, Jason Shelley, 2021-
- 3,526, Kent Stringer, 1973-75 2,867, John Gianini, 1976-80
- 2,790, Tom Leeker, 1982-85
- 2,768, Jay Rodgers, 1999 2,694, Keith Williams, 1982-85
- 2.646. Frank Miller. 1971-72

Scorina

Points Scored

- Game 37, Louis Stark, vs. SW Baptist, 9/24/27 30, Greg Lawson, vs. Lincoln, 11/9/74

- 30, Keith Williams, at Truman St., 10/5/85
- 30, Steven Rush, vs. Illinois State, 11/8/03 30, Gerald Davis, vs. Indiana St., 10/27/07
- 26, Pete Bybel, at Truman St., 10/19/57 24, Tommy Burns, vs. Emporia St., 10/1/55
- 24, Cornelius Perry, vs. Mo. S&T, 10/31/64 24, Tom Herman, vs. Missouri S&T, 10/23/73
- 24, Bill Hedgepath, at Lincoln, 11/14/81
- 24, Derek Jensen, at Illinois St., 11/7/98 24, Zach Dechant, vs. SE Mo. St., 9/21/02
- 24, Cody Pratt, vs. East Central, 8/28/03 24, Kaya Farris, at Western III., 11/15/03
- 24, Gerald Davis, vs. Missouri S&T, 8/30/07 24, Cody Kirby, at Murray State, 10/9/10
- 24, Jason Randall, vs. Indiana St., 10/28/17 24, Celdon Manning, vs. Southern III., 3/27/21

Season

- 114, Gerald Davis, 2007 110, Mark Daniels, 1979
- 109, Jose Pizano, 2021
- 108, DeAndre Smith, 1990 103, Wayne Boyer, 1996
- 96, Keith Williams, 1985 92, DeAndre Smith, 1989
- 86, Greg Lawson, 1974
- 86, Travis Brawner, 1997 84, Michael Cosey, 1996
- 83, Richard Grote, 1990 82, Chris Potthast, 1989
- 79, Jon Scifres, 2004
- 78, Cornelius Perry, 1963 78, Cornelius Perry, 1964
- 78, John Gianini, 1978 78. Jason Ringena, 1999
- 78, Cody Kirby, 2010

Career

- 247, Wayne Boyer, 1993-96
- 242, DeAndre Smith, 1987-90 225, Travis Brawner, 1997-99 220, Chris Potthast, 1986-89

- 210, Cornelius Perry, 1963-65 210, Jon Scifres, 2002-05
- 198, Cody Kirby, 2007-10 192, Keith Williams, 1982-85
- 190, Richard Grote, 1990-92
- 180, John Gianini, 1976-80 178, Brian Long, 2000-02
- 170, Jan Stahle, 1976-78
- 168, Fred Tabron, 1970-73 167, Pat Hogan, 1963-66
- 167, Austin Witmer, 2010-13
- 164, Jose Pizano, 2020-158, Mark Daniels, 1977-80

Consecutive Games Scoring

- 33, Travis Brawner, 1997-99 32, Brian Long, 2000-02 26, Jon Scifres, 2003-05
- 22, Chris Potthast, 1988-89 22, Nathan Stokes, 2007-08
- 22, Austin Witmer, 2011-13
- 21, Danny Gasser, 1984-85 21, Wayne Boyer, 1995-96
- 20, Wayne Boyer, 1993-94 18, David Kruse, 1974-75

17, Jose Pizano, 3/13/21 to present **Touchdowns Scored**

- 6, Louis Stark, vs. SW Baptist, 9/24/27 5, Greg Lawson, vs. Lincoln, 11/9/74
- 5, Keith Williams, at Truman St., 10/5/85 5, Steven Rush, vs. Illinois St., 11/8/03
- 5, Gerald Davis, vs. Indiana St., 10/27/07 4, Tommy Burns, vs. Emporia St., 10/15/5 4, Pete Bybel, at Truman State, 10/19/57
- , Cornelius Perry, vs. Missouri S&T, 10/31/64 , Tom Herman, vs. Missouri S&T, 10/23/73
- Bill Hedgepath, at Lincoln, 11/14/81
- 4, Derek Jensen, at Illinois State, 11/7/98
- Zach Dechant, vs. Southeast Mo., 9/21/02
- 4, Cody Pratt, vs. East Central, 8/28/03 4, Kaya Farris, at Western Illinois, 11/15/03
- Gerald Davis, vs. Missouri S&T, 8/30/07 4, Cody Kirby, at Murray State, 10/9/10 4, Celdon Manning, vs. Southern III., 3/27/21

- 19, Gerald Davis, 2007
- 18, DeAndre Smith, 1990 18, Mark Daniels, 1979
- 16, Keith Williams, 1985
- 15, DeAndre Smith, 1989 14, Greg Lawson, 1974
- 14, Michael Cosey, 1996 13, Cornelius Perry, 1963 13, Cornelius Perry, 1964
- 13. John Gianini, 1978 13. Jason Ringena, 1999

13, Cody Kirby, 2010

Career

- 40, DeAndre Smith, 1987-90
- 35, Cornelius Perry, 1963-65 33, Cody Kirby, 2007-10
- 32, Keith Williams, 1982-85 30, John Gianini, 1976-80
- 28, Fred Tabron, 1970-73 26, Mark Daniels, 1977-80
- 25, Jason Ringena, 1998-01
- 23, Johnny Longstreet, 1981-84 23, Rodney McConico, 1987-90
- 23, Cody Pratt, 2003-04 22, Anthony Pegues, 1990-93
- 21, Gino Travline, 1973-76
- 21. Chris Douglas, 2009-11 20, Gerald Davis, 2004-07

Scoring by Kickers

Extra Points Kicked

- 9. Jan Stahle, vs. Lincoln, 11/13/76 9, Richard Grote, vs. Washburn, 9/12/92
- 9, Brian Long, vs. Drake, 11/3/01 9, Nathan Stokes, vs. Indiana St., 10/27/07
- 8, Danny Gasser, at Truman St., 10/5/85 8, Richard Grote, vs. Indiana St., 10/19/91
- 8, Travis Brawner, vs. UT Martin, 11/13/99 8, Nathan Stokes, vs. Missouri S&T, 8/30/07
- 8, Jordan Chiles, at Murray State, 10/9/10 8. Zach Drake, vs. Indiana St., 10/28/17
- Season
- 49, Chris Potthast, 1989 49, Nathan Stokes, 2007
- 47, Richard Grote, 1990 46, Travis Brawner, 1999
- 46, Jose Pizano, 2021 43. Jan Stahle, 1978
- 42, Travis Brawner, 1998
- 41, Danny Gasser, 1985 36, Mike Pallardy, 1979
- 35, Brian Long, 2001
- Career 112, Richard Grote, 1990-92
- 111, Travis Brawner, 1997-99 106, Chris Potthast, 1986-89
- 100, Wayne Boyer, 1993-96 93, Jon Scifres, 2002-04
- 91, Brian Long, 2000-02 89, Jan Stahle, 1976-78
- 83, Austin Witmer, 2010-13 74. David Kruse, 1973-75
- 72, Nathan Stokes, 2007-08 68, Danny Gasser, 1984-85 65, Pat Hogan, 1963-66
- **65, Jose Pizano, 2020**-60, Matt Hottelman, 2006-09
- Consec. Games Scoring Extra Point 32, Travis Brawner, 1997-99
 - 22, Nathan Stokes, 2007-08 21, Danny Gasser, 1984-85
 - 20, Richard Grote, 1990-91 20, Wayne Boyer, 1993-94 18, Chris Potthast, 1988-89
 - 17, Brian Long, 2001-02 17, Jose Pizano, 3/13/21 to pres
- Consecutive Conversions Kicked
 - 51, Travis Brawner, 1997-99 47, Brian Long, 2000-02 45, Danny Gasser, 1984-85
 - 37, Chris Potthast, 1988-89 35, Wayne Boyer, 1995-96
 - 34, Matt Hottelman, 11/15/08 to 11/14/09 34, Jose Pizano, 10/2/21 to pres. 33, Jordan Chiles, 9/3/10 to 11/19/11
- 32, Jan Stahle, 1977 to 78 32, Zach Drake, 9/10/16 9/16/17

Field Goals Kicked

- 4, Richard Grote, at Indiana St., 9/15/90 4, Wayne Boyer, at McNeese St., 9/7/96
- 4, Wayne Boyer, at UT-Martin, 9/21/96 3, Tom Tucker, at Truman State, 11/6/71 3, David Kruse, at Mo. Southern, 10/4/75
- 3, Jan Stahle, at SE Missouri St., 11/6/76 3, Jan Stahle, at Pittsburg State, 9/17/78
- 3, Mike Pallardy, at Harding, 9/20/80 3, Danny Gasser, vs. Central Mo., 11/9/85 3, Richard Grote, vs. Western III., 10/3/92
- 3, Wayne Boyer, vs. Truman State, 9/9/95 3, Wayne Boyer, vs. Indiana State, 10/7/95
- 3, Wayne Boyer, at Southern III., 10/14/95 3, Wayne Boyer, vs. Truman St., 9/14/96 3, Wayne Boyer, at UNI, 10/19/96
- 3, Travis Brawner, vs. McNeese St., 9/13/97 3, Travis Brawner, at Southern III., 10/4/97

- - 3, Travis Brawner, vs. Indiana St., 10/11/97 3, Travis Brawner, vs. UNI, 11/1/97
 - 3, Travis Brawner, vs. Texas Southern, 9/18/99
 - 3, Brian Long, vs. Western Illinois, 10/27/01 3, Jon Scifres, at Western Illinois, 12/12/04

 - 3, Jon Scifres, at Southern Illinois, 10/1/05 3, Nathan Stokes, at Indiana St., 10/21/06

 - 3, Nathan Stokes, at UT Martin, 9/6/07 3, Austin Witmer, vs. Southern III., 10/30/10 3, Austin Witmer, at Kansas State, 9/1/12
 - 3, Marcelo Bonani, vs. Southern III., 11/8/14 3, Zach Drake, vs. South Dakota St., 10/21/17

 - 3, Zach Drake, at Southern III., 11/4/17 3, Parker Lacina, at Northern Arizona, 8/29/19
 - 3, Jose Pizano, at Western III., 2/27/21 3, Jose Pizano, at Oklahoma St., 9/4/21
 - 3, Jose Pizano, vs. Central Arkansas, 9/11/21

3, Jose Pizano, vs. Indiana State, 10/16/21

- 25, Wayne Boyer, 1996 21, Travis Brawner, 1997
- 21, Jose Pizano, 2021 15, Jon Scifres, 2004
- 14, Wayne Boyer, 1995 13 Chris Potthast 1987
- 12, Richard Grote, 1990
- 12, Richard Grote, 1992 12, Brian Long, 2001
- 12, Austin Witmer, 2012 12, Marcelo Bonani, 2014

12, Zach Drake, 2017

- 12, Jose Pizano, 2020-21 Career
- 49, Wayne Boyer, 1993-96 39, Jon Scifres, 2002-05
- 38, Chris Potthast, 1986-89 38, Travis Brawner, 1997-99
- **33, Jose Pizano, 2020-pres.** 29, Brian Long, 2000-02
- 28, Austin Witmer, 2010-13 27, Jan Stahle, 1976-78 26, Richard Grote, 1990-92

19, Danny Gasser, 1984-85 19, Zach Drake, 2016-17

- Consecutive Games Kicking FG 12, Jon Scifres, 2004-05
 - 11, Wayne Boyer, 1996 8, Danny Gasser, 1984-85 8, Zach Drake, 2017 8, Jose Pizano, 10/9/21 to present

7, Travis Brawner, 1997 6, Wayne Boyer, 1995 6, Brian Long, 2000

- Consecutive Field Goals Made
- 18, Jon Scifres, 2004-05
- **14, Jose Pizano, 10/9/21 to present** 9, Chris Potthast, 1986 9, Wayne Boyer, 1996 8, Zach Drake, 2018
- 7, Danny Gasser, 1985 7, Jose Pizano, 9/4/21 to 9/25/21
- 6, Jan Stahle, 1977 6, Danny Gasser, 1984-85 6, Nathan Stokes, 2007
- 6, Jose Pizano, 9/26/20 to 2/27/21 6, Jose Pizano, 3/13/21 to 4/24/21
- Longest Field Goal Kicked
 - 57, Wayne Boyer, vs. Truman St., 9/14/96 56, David Kruse, vs. Missouri S&T, 11/23/74 55, Wayne Boyer, vs. Jacksonville St., 9/28/96
 - 54, Danny Gasser, vs. Central Mo., 11/9/85 54, Richard Grote, vs. Washburn, 9/29/90 53, Wayne Boyer, vs. Jacksonville St., 9/28/96
 - 53, Matt Hottelman, at Arkansas, 9/5/09 53, Marcelo Bonani, at Central Ark., 9/20/14
 - 52, David Kruse, vs. Lincoln, 11/16/73 52, Wayne Boyer, at Oklahoma St., 8/31/96 52, Wayne Boyer, vs. Truman St., 9/14/96
 - 52, Travis Brawner, vs. McNeese St., 9/13/97 52, Nathan Stokes, at Western III., 10/13/07
 - 51, Travis Brawner, vs. Indiana St., 10/11/97 51, Jose Pizano, at Southern III., 11/6/21 50, Jan Stahle, at Harding, 9/23/78 50, Mike Pallardy, vs. Missouri S&T, 10/20/79
 - 50, Chris Potthast, at Western III., 9/26/87 50, Wayne Boyer, at Southern III., 10/14/95 50, Brian Long, vs. Mo. Southern, 9/9/2000

50, Zach Drake, vs. North Dakota St., 10/8/16

Points Scored, Kicker

15, Richard Grote, at Indiana St., 9/15/90

- 15, Wayne Boyer, at UT-Martin, 9/21/96 15, Nathan Stokes, at UT Martin, 9/6/07 15, Austin Witmer vs. Southern III., 10/30/10 14, Jan Stahle, at Pittsburg State, 9/16/78

- 14, Wayne Boyer, vs. Truman St., 9/14/96







David Kruse K. 1973-75


Jan Stahle K, 1976-78





Danny Gasser K. 1984-85

Chris Potthast K. 1986-89





Richard Grote K. 1990-92

Wayne Boyer K/P. 1993-96





Travis Brawner K, 1997-99

Jon Scifres K, 2002-05





Cornelius Perry RB. 1963-65

Fred Tabron RB. 1970-73





Gino Travline

Grea Lawson RB. 1973-74



13, Travis Brawner, vs. Tex. Southern, 9/11/99 13, Brian Long, at Western III., 10/27/01

13, Jose Pizano, vs. Central Arkansas, 9/11/21

13. Jose Pizano, vs. Indiana State, 10/16/21 13, Jose Pizano, at Dixie State, 11/20/21

Season

109. Jose Pizano, 2021

103, Wayne Boyer, 1996 86, Travis Brawner, 1997

83, Richard Grote, 1990

82 Chris Potthast 1989

79, Jon Scifres, 2004

76, Jan Stahle, 1978 74, Danny Gasser, 1985

73, Travis Brawner, 1999

73. Nathan Stokes, 2007 71, Brian Long, 2001

Career

247, Wayne Boyer, 1993-96

225, Travis Brawner, 1997-99 220, Chris Potthast, 1986-89

201, Jon Scifres, 2002-05 190, Richard Grote, 1990-92

178, Brian Long, 2000-02 170 Jan Stable 1976-78

167, Austin Witmer, 2010-13

164, Jose Pizano, 2020-pres.

Rushina

Rushing Attempts

43, Cody Pratt, vs. Youngstown St., 11/13/04

41, Michael Cosey, vs. Illinois St., 9/30/95 39, Eddie Linscomb, at Indiana St., 10/12/02

37, Cody Pratt, vs. Sam Houston St., 9/11/04

34, Cody Pratt, vs. Drake, 9/2/04 33, John Gianini, at Northwest Mo., 10/9/76

33, John Gianini, at Harding, 9/20/80 32, Greg Lawson, vs. Lincoln, 11/9/74

32, Gino Travline, vs. Pittsburg St., 9/20/75 32, Rod Witt, at Southern Illinois, 9/7/85

32, Michael Cosey, at UT Martin, 9/21/96

32, Michael Cosey, vs. Southern III., 10/5/96 32, Jason Ringena, vs. Western III., 10/14/00

32, Jason Ringena, vs. SE Mo. St., 11/11/00 Season

293, Michael Cosey, 1996 266, Cody Pratt, 2004

251, Cody Pratt, 2003

240, Gino Travline, 1975 230, Mark Daniels, 1979

207, DeAndre Smith, 1989

192, Fred Tabron, 1971

189. Jonah White, 1992

188, John Gianini, 1978 185, Johnny Longstreet, 1983

183. Eric Jenkins. 1990

183, DeAndre Smith, 1990 Career

651, John Gianini, 1976-80

613, DeAndre Smith, 1987-90

551, Fred Tabron, 1970-73

517, Cody Pratt, 2003-04 488, Gino Travline, 1973-76

468, Cornelius Perry, 1963-65

456, Johnny Longstreet, 1981-84

455, George Sample, 1959-62

438, Michael Cosey, 1995-96 431, Ardie McCoy, 1965-68 430, Mark Daniels, 1977-80 420, Jason Ringena, 1998-01

Yards Gained Rushing

Game

248, Maurice Daniels, vs. UC Northrdge, 11/14/98 240, Mike Cosey, vs. Jacksonville St., 9/28/96

238, Cornelius Perry, vs. Mo. S&T, 10/31/64 232, Keith Williams, at Eastern III., 10/19/85

222, Jason Ringena, vs. SE Mo. St., 11/11/00 217, Cody Pratt, vs. Drake, 9/2/04

214, Greg Lawson, vs. Lincoln, 11/9/74 213, Ardie McCoy, vs. NW Missouri, 10/26/68 211, John Gianini, at Harding, 9/20/80

210 John Batten, at Delta State, 10/29/51 208, Michael Cosey, vs. Southern III., 10/5/96

203, Mark Daniels, vs. Harding, 9/22/79 201, Vernon Scott, at Murray State, 9/14/13

200, Cornelius Perry, at NW Mo. St., 10/12/63 198, Fred Tabron, vs. Missouri S&T, 10/23/71

196, Greg Lawson, at NW Missouri, 10/26/74 194, Eddie Linscomb, vs. Illinois St., 11/17/01

191, Fred Tabron, at Eastern III., 10/30/71 191, John Gianini, at NW Missouri, 10/14/78

191, Chris Douglas, at Murray State, 10/9/10 186, Maurice Daniels, vs. UT Martin, 9/20/97

184, Fred Tabron, vs. Eastern III., 10/28/72 183 Keith Williams vs. Illinois St. 9/14/85

1,453, Michael Cosey, 1996

1,223, Cody Pratt, 2003

1,201, Keith Williams, 1985 1,181, Gino Travline, 1975

1,120, Maurice Daniels, 1998 1,116, Cody Pratt, 2004

1,051, Chris Douglas, 2010 1,039, Mark Daniels, 1979

1,037, Eric Jenkins, 1990

1 002 John Gianini 1978 984, Eddie Linscomb, 2001

944, Jason Ringena, 1999 918, Maurice Daniels, 1997

914, Greg Lawson, 1974

909, DeAndre Smith, 1989

905, Cornelius Perry, 1964 885, Cornelius Perry, 1963

880, Jonah White, 1992 870, Jason Ringena, 2000

Career

2,867, John Gianini, 1976-80 2,694, Keith Williams, 1982-85

2,415, Fred Tabron, 1970-73

2,381, Cornelius Perry, 1963-65

2,339, Cody Pratt, 2003-04

2,286, Gino Travline, 1973-76 2,276, DeAndre Smith, 1987-90

2,218, Jason Ringena, 1998-01 2,040, Maurice Daniels, 1996-98

2,019, Michael Cosey, 1995-96

1,989, Johnny Longstreet, 1981-84

1,920, Mark Daniels, 1977-80

1,887, Chris Douglas, 2009-11 1,850, Ardie McCoy, 1965-68

1,806, Calan Crowder, 2014-17

1,788, Jonah White, 1988-92

1,742, Eddie Linscomb, 2001-02 1.739. Tony Gilbert, 1986-89

1,715, George Sample, 1959-62 1.653. Eric Jenkins, 1989-90

1,637, Jason Randall, 2015-18

1,531, Anthony Pegues, 1990-93 1,581, Ryan Heaston, 2012-15 1,522, Rodney McConico, 1987-90

Touchdowns Rushing

Game 5, Gerald Davis, vs. Indiana St., 10/27/07

4, Louis Stark, vs. SW Baptist, 9/24/27 4, Tommy Burns, vs. Emporia St., 10/1/55

4, Cornelius Perry, vs. Mo. S&T, 10/31/64

4, Tom Herman, vs. Missouri S&T, 10/20/73 4, Greg Lawson, vs. Lincoln, 11/9/74

4, Bill Hedgepath, at Lincoln, 11/14/81 4, Derek Jensen, at Illinois State, 11/7/98

4, Zach Dechant, vs. SE Mo. St., 9/21/02 4, Cody Pratt, vs. East Central, 8/28/03

4, Gerald Davis, vs. Missouri S&T, 8/30/07 4, Cody Kirby, at Murray State, 10/9/10

19, Gerald Davis, 2007

18, DeAndre Smith, 1990

17. Mark Daniels, 1979 15, DeAndre Smith, 1989

13, John Gianini, 1978

13. Michael Cosev. 1996

13, Cody Kirby, 2010

12, Greg Lawson, 1974 12, Jason Ringena, 1999

12, Cody Pratt, 2004

Career 40 DeAndre Smith 1987-90

33, Cody Kirby, 2007-10

30, John Gianini, 1976-80

28. Fred Tabron, 1970-73 25, Mark Daniels, 1977-80

24, Cornelius Perry, 1963-65 24, Jason Ringena, 1998-01

23, Cody Pratt, 2003-04

21, Johnny Longstreet, 1981-84

20, Gino Travline, 1973-76 20. Keith Williams, 1982-86

20, Rodney McConico, 1987-90 20. Gerald Davis, 2004-07 Games, 100 or More Yds. Rushing

Season 9, Michael Cosey, 1996

7, Cody Pratt, 2003 6, Gino Travline, 1975

6, John Gianini, 1978 6, Keith Williams, 1985

12 Michael Cosev 1995-96

12, Cody Pratt, 2003-04 11, John Gianini, 1976-80 10, Fred Tabron, 1970-73

9, Keith Williams, 1982-85 9, Maurice Daniels, 1996-98



Mark Daniels RB. 1977-80





John Longstreet RB. 1981-84

Keith Williams RB. 1982-85



RB/KR. 1986-89



Anthony Pegues RB, 1990-93

Michael Cosey

Maurice Daniels



Jason Ringena **Cody Pratt** RB. 2003-04



Frank Miller

QB, 1971-72



Kent Stringer QB, 1973-75



Rushing Average

- Season (minimum 50 rush attempts) 9.0, Keith Williams, 1984

 - 8.4, Phillip Collins, 1989 7.6, Keith Williams, 1985
 - 6.94, Kevon Latulas, 2021

 - 6.91, Chris Douglas, 2010 6.6, Maurice Daniels, 1998

 - 6.5, Kingjack Washington, 2007 6.5, Calan Crowder, 2017
 - 6.4, Eddie Linscomb, 2001
 - 6.2 Jason Randall 2017
 - 6.1, Maurice Daniels, 1997

- 7.3, Keith Williams, 1982-85
- 6.7, Bob Blakley, 1973-75 6.5, Phillip Collins, 1988-89
- 6.3, Anthony Pegues, 1990-92 6.3, Maurice Daniels, 1996-98
- 6.0, Tony Gilbert, 1986-89
- 5.8, Rodney McConico, 1987-90

Consecutive Games Scoring TD

- 10, DeAndre Smith, 1990 8, John Gianini, 1978
- 8, Keith Williams, 1985 8, DeAndre Smith, 1989
- 7, Mark Daniels, 1979 6. John Gianini, 1976-77
- 6, Chris Douglas, 10/2/10 to 11/6/10

Longest Rushing Play

- 99, Phillip Collins, at Western III., 9/16/89 97. Fred Tabron, at NW Missouri, 11/14/70
- 97, Chris Douglas, at Murray State, 10/9/10
- 95, Cornelius Perry, at NW Missouri, 10/12/63 91, John Gianini, at NW Missouri, 10/14/78

- 87, Kevon Latulas, at Southern III., 11/6/21 86, Fred Tabron, vs. Eastern III., 10/28/72
- 86, P.J. Ikner, at Arkansas, 9/3/05
- 86, Chris Douglas, vs. Eastern Ky., 9/3/10
- 85, Paul Carney, vs. Illinois State, 10/7/89 83, Tom Herman, vs. Missouri S&T, 10/20/73
- 83, Ryan Heaston, vs. S. Dakota St., 10/19/13

Passing

Passes Attempted

Game

- 50, Ashton Glaser, vs. Murray State, 9/15/12 49, Jeremy Hoog, at UNI, 10/19/96
- 48, Jason Shelley, at Youngstown St., 10/9/21 47, Derek Jensen, at UNI, 10/3/98 47, Derek Jensen, at Indiana St., 10/17/98

- 46, Jeremy Hoog, vs. McNeese St., 9/13/97 46, Austin Moherman, at Youngstown 10/13/01
- 46, Cody Kirby, vs. South Dakota St., 10/10/09 46, Peyton Huslig, vs. Southern III., 10/27/18
- 46, Peyton Huslig, vs. Kennesaw St., 9/21/19 45, Phil Johnson, vs. Illinois St., 10/9/93

- 400, Jason Shelley, 2021 399, Peyton Huslig, 2019
- 378, Derek Jensen, 1998 338, Jeremy Hoog, 1997
- 326, Jay Rodgers, 1999 322, Peyton Huslig, 2018
- 320, Cody Kirby, 2008
- 318, Jeremy Hoog, 1996 313, Cody Kirby, 2010
- 298, Kierra Harris, 2014 296, Austin Moherman, 2000
- 293, Cody Kirby, 2009 284, A.J. Porter, 2004

- 1,172, Cody Kirby, 2007-2010
- 1,042, Jeremy Hoog, 1994-97 998, Peyton Huslig, 2017-19 673, Kierra Harris, 2011-14
- 603, Derek Jensen, 1995-98 592, Mitch Ware, 1976-79

- 560, Austin Moherman, 2000-01 532, A.J. Porter, 2002-05
- 493, DeAndre Smith, 1987-90 461, Frank Miller, 1971-72
- 460, Brodie Lambert, 2013-16
- 450, Greg Arterburn, 1982-85

Passes Completed

- 29, Cody Kirby, vs. South Dakota St., 10/10/09 29, Kierra Harris, at Northern Iowa, 11/17/12
- 29, Jason Shelley, vs., North Dakota, 10/30/21
- 28, Phil Johnson, vs. Illinois State. 10/9/93
- A. J. Porter, at Western III., 11/15/03
 A. J. Porter, vs. Sam Houston St., 9/11/04
 Ashton Glaser, vs. Murray State, 9/15/12
- 28, Peyton Huslig, vs. Kennesaw St., 9/21/19 28, Peyton Huslig, at Western Illinois, 10/5/19
- 27, DeAndre Smith, at Tulsa, 9/8/90

- 27, Derek Jensen, at UNI, 10/3/98 27, Jay Rodgers, vs. Indiana St., 11/20/99 27, Scott Carroll, at Southern III., 10/1/05
- 27, Peyton Huslig, vs. Southern III., 10/27/18 27, Jason Shelley, at Youngstown St., 10/9/21

- Season 235, Jason Shelley, 2021
- 229, Peyton Huslig, 2019 208, Derek Jensen, 1998
- 206, Jay Rodgers, 1999 181, Cody Kirby, 2008 181, Cody Kirby, 2009
- 179, Cody Kirby, 2010 173, Jeremy Hoog, 1997 165, Peyton Huslig, 2018
- 163, Jeremy Hoog, 1996

- 690, Cody Kirby, 2007-10
- 569, Jeremy Hoog, 1994-97 553, Peyton Huslig, 2016-19 371, Kierra Harris, 2011-14
- 322, Mitch Ware, 1976-79 313, Derek Jensen, 1995-98
- 308, Austin Moherman, 2000-01 300, A.J. Porter, 2002-05
- 281, DeAndre Smith, 1987-90
- 251. Brodie Lambert. 2013-16
- 246, Frank Miller, 1971-72

Best Pass Completion Percentage

Game (minimum 20 pass attempts) .760 (19/25), Matt Struck at UNI, 3/20/21

- Season (minimum 80 pass attempts) .700 (56/80), A.J. Porter, 2005
- .632 (206/326), Jay Rodgers, 1999 .619 (138/223), Trevor Wooden, 2011 .618 (181/293), Cody Kirby, 2009
- .616 (98/159), Jeremy Hoog, 1995 .613 (49/79), Matt Struck, 2020-21
- .609 (140/230), DeAndre Smith, 1990 .607 (99/163), Kierra Harris, 2012
- .606 (149/246), Cody Kirby, 2007 .600 (117/195), Scott Carroll, 2005 .595 (135/227), Jeremy Hoog, 1994
- Career (minimum 150 pass attempts) .632 (206/326), Jay Rodgers, 1999
- .618 (139/225), Trevor Wooden, 2010-11 .600 (117/195), Scott Carroll, 2005
- .589 (690/1172), Cody Kirby, 2007-10 .575 (134/233), Phil Johnson, 1993
- .570 (281/493), DeAndre Smith, 1987-90
- .564 (300/532), A.J. Porter, 2002-05 .563 (90/160), Ken Whittaker, 1991-93
- .559 (176/315), Ashton Glaser, 2012-13 .554 (138/249), Michael White, 2002

- .594 (138/249), Michael White, 2002 .554 (553/998), Peyton Huslig, 2017-19 .551 (371/673), Kierra Harris, 2011-14 .550 (308/560), Austin Moherman, 2000-01 .546 (569/1042), Jeremy Hoog, 1994-97 .545 (251/460), Brodie Lambert, 2013-16

- Pass Efficiency Rating
- Season (minimum 80 pass attempts) 174.89, A.J. Porter, 2005
- 172.32, Mitch Ware, 1979 156.01, Tom Leeker, 1985
- 150.14, Jay Rodgers, 1999
- 149.66. Trevor Wooden, 2011
- 142.69, Jason Shelley, 2021
- 140.65, Cleveland Antoine, 1992 140.61, A.J. Porter, 2003
- 140.51, DeAndre Smith, 1990 140.48, DeAndre Smith, 1989
- 131.80, Mitch Ware, 1976

 Career (minimum 150 pass attempts)
- 150.14, Jay Rodgers, 1999
- 149 41 Trevor Wooden 2010-11
- 133.60, Mitch Ware, 1976-79
- 133.60, A.J. Porter, 2002-05 132.48, DeAndre Smith, 1987-90

- 127.46, Tom Leeker, 1982-85 124.44, Cody Kirby, 2007-10 121.73, Mike Royle, 1977-80 121.72, Michael White, 2002
- 119.70, Austin Moherman, 2000-01
- 117.05. Kierra Harris, 2011-14
- 115.11, Phil Johnson, 1993 114.62, Jeremy Hoog, 1995-98
- Consec. Games with a Completion
 - 44, Cody Kirby, 8/30/07 to 11/20/10 41, Mitch Ware, 1976-79
 - 28, Kent Stringer, 1973-75 28, DeAndre Smith, 1988-90

27, Jeremy Hoog, 1995-97

- Consecutive Pass Completions 20, Austin Moherman, vs. Indiana St., 10/7/00 14, Peyton Huslig (8), J.T. Granato (6) vs. Indiana St., 10/28/17
 - 13, Huslig (11), Granato (2) vs. Lincoln, 9/6/18

- 12, Mitch Ware, vs. Harding, 9/22/79
- 12, Mitch Ware, vs. Northeastern Okla., 9/29/79
- 10, Kent Stringer, vs. Central Mo., 10/14/74
- 10, Derek Jensen, Southern III., 10/31/98 10, Jay Rodgers, Tenn-Martin, 11/13/99

Yards Gained Passing

- 460, A.J. Porter, vs. Illinois St., 11/8/03 405, DeAndre Smith, at Tulsa, 9/8/90
- 404, Peyton Huslig, vs. Southern III., 10/27/18 395, Jay Rodgers, at Southern III., 10/30/99
- 375, Jeremy Hoog, vs. Liberty, 10/15/94 372, Jason Shelley, at Youngstown St., 10/9/21 358, Jeremy Hoog, at UNI, 10/19/96
- 358, Jeremy Hoog, at UNI, 10/19/96 353, Peyton Huslig, at Missouri, 9/2/17 351, Jeremy Hoog, at Western III., 10/21/95
- 349, Jason Shelley, vs. North Dakota., 10/30/21 348, Cody Kirby, vs. Southern III., 10/30/10
- 347, A. J. Porter, at Western III., 11/15/03 346, Jay Rodgers, vs. Indiana St., 11/20/99

- 344, Scott Carroll, at Southern III., 10/1/05 342, A.J. Porter, vs. Sam Houston St., 9/11/04 342, Kierra Harris, at Central Ark., 9/20/14
- 341, Cody Kirby, at Western Illinois, 10/17/09 339, Brodie Lambert, vs. Southern III., 10/29/16
- 337, Ashton Glaser, vs. Murray State, 9/15/12 336, Jeremy Hoog, at Arkansas St., 11/8/97 328, Frank Miller, vs. Lincoln, 11/18/72 326, Austin Moherman, at YSU, 10/13/01
- 325, Phil Johnson, vs. Illinois St., 10/9/93
- 324, Derek Jensen, at Illinois St., 11/7/98
- 321, Jay Rodgers, vs. Illinois St., 9/25/99 320, Jason Shelley, vs. UNI, 11/13/21 319, Jason Shelley, at Illinois St., 10/2/21
- 315, Peyton Huslig, at Western III., 10/5/19 313, Mitch Ware, vs. Pittsburg St., 9/15/79
- 310, Ashton Glaser, at Southern III., 11/9/13 302. Mitch Ware, at NW Oklahoma, 10/1/77

- **Season**3,347, Jason Shelley, 2021
 2,741, Jay Rodgers, 1999
 2,554, Derek Jensen, 1998
 2,311, Peyton Huslig, 2019
- 2,307, Cody Kirby, 2010
- 2,196, Jeremy Hoog, 1996
- 2,120, Cody Kirby, 2009 2,113, Peyton Huslig, 2018 2,107, Jeremy Hoog, 1997

2,045, Austin Moherman, 2001 2,014, Cody Kirby, 2008

- 8,183, Cody Kirby, 2007-10 6,959, Jeremy Hoog, 1994-97 6,405, Peyton Huslig, 2017-19 4,882, Mitch Ware, 1976-79 4,284, Kierra Harris, 2011-14 4,080, DeAndre Smith, 1987-90
- 3,964, Austin Moherman, 2000-01 3,927, A.J. Porter, 2002-05
- 3,891, Derek Jensen, 1995-98 **3,347, Jason Shelley, 2021-**3,138, Kent Stringer, 1973-75
- 2,908, Greg Arterburn, 1982-85 2,741, Jay Rodgers, 1999

2,725, Frank Miller, 1971-72

- **Touchdown Passes Thrown**

 - 5, Jay Rodgers, at Southern III., 10/30/99 5, A.J. Porter, vs. Illinois St., 11/8/03 5, A.J. Porter, at Western III., 11/15/03
 - 5, Brodie Lambert, vs. Western III., 10/15/16 4, Dwight Bumpus, at Pittsburg St., 10/4/40
 - 4, Ralph Harrison, at NW Missouri, 10/14/50 4, Mitch Ware, at Truman St., 11/10/79
- 4, Mitch Wafe, at Iruman St., 1710/179 4, Phil Johnson, vs. Illinois St., 10/9/93 4, Derek Jensen, vs. Cal Northridge, 11/14/98 4, Jay Rodgers, vs. UT Martin, 11/13/99 4, Cody Kirby, vs. Illinois St., 10/6/07 4, Trevor Wooden, at Youngstown State, 11/19/11
- 4, Brodie Lambert, vs. Southern III., 10/29/16 4, Peyton Huslig, vs. Southern III., 10/27/18 4, Peyton Huslig, at Western III., 10/5/19 4, Jason Shelley, at Youngstown St., 10/9/21
- 24, Jay Rodgers, 1999 22, Jason Shelley, 2021
- 19, Kierra Harris, 2014 18, Brodie Lambert, 2016
- 17, Trevor Wooden, 2011 16, Derek Jensen, 1998
- 16, Peyton Huslig, 2019 15, Cody Kirby, 2008
- 13, A.J. Porter, 2003 13. A.J. Porter, 2004 13, Peyton Huslig, 2018
- 47, Cody Kirby, 2007-10 38, Peyton Huslig, 2017-19

- 36, Mitch Ware, 1976-79
- 36, Jeremy Hoog, 1994-97 33, A.J. Porter, 2002-05
- 33, Kierra Harris, 2011-14 24, Greg Arterburn, 1982-85
- 24, Jay Rodgers, 1999 22, Jason Shelley, 2021-21, Derek Jensen, 1995-98 21, Brodie Lambert, 2013-16

- 20, Kent Stringer, 1973-75 18, Dan Young, 1963-65 18, DeAndre Smith, 1987-90 18, Austin Moherman, 2000-01
- Consecutive Games with TD Pass
 - 10, Jay Rodgers, 9/11/99 to 11/20/99 9, Cody Kirby, 11/10/07 to 11/1/08

 - 9, Cody Kirby, 9/19/09 to 11/7/09 7, Kent Stringer, 10/12/74 to 9/13/75 6, Greg Arterburn, 9/1/84 to 10/6/84 6, Scott Carroll, 9/3/05 to 10/15/05

 - 6, Cody Kirby, 11/7/09 to 10/2/10 6, Trevor Wooden, 10/8/11 to 11/19/11 6, Jason Shelley, 9/4/21 to 10/16/21
- 200-Yard Passing Games
 - 12, Jason Shelley, 2021 8, Jay Rodgers, 1999

 - 7, Derek Jensen, 1998 6, Jeremy Hoog, 1997

 - 5, Jeremy Hoog, 1996 5, Austin Moherman, 2000
 - 5, Cody Kirby, 2008 5, Cody Kirby, 2009 5, Peyton Huslig, 2018
- Career
- 18, Jeremy Hoog, 1994-97
- 8, Jay Rodgers, 1999

- 14, Greg Arterburn, 1982 14, Brodie Lambert, 2016
- 13, Jay Rodgers, 1999 Career 39, Jeremy Hoog, 1994-97 37, Cody Kirby, 2007-10 37, Peyton Huslig, 2017-19 32, Bobby George, 1969-71 30, Mitch Ware, 1976-79 29, Kent Stringer, 1973-75 27, Eropk Miller, 1074-72

27, Frank Miller, 1971-72 26, Greg Arterburn, 1982-85

- Longest Pass Completion
 - at Eastern Illinois, 9/23/95 92, DeAndre Smith to Rodney McConico,
 - at Stephen F. Austin, 12/2/89
 - vs. Illinois State, 10/8/11 91, Brodie Lambert to Zac Hoover at South Dakota St., 11/5/16
- 90, Scott Carroll to Michael Sparks vs. Quincy, 9/10/05 89, Peyton Huslig to Malik Earl, at Missouri, 9/2/17
- 10/19/57 83, Mike Royle to Kelvin Dixon, at SE Missouri St 10/4/80
- at Southeast Missouri St., 10/19/74 82, Jeremy Hoog to Jason Cannon, at Western Illinois, 10/14/95
- 81, Derek Jensen to Michael Cosey at Indiana St., 11/16/96
- 80, Mitch Ware to Ken Repp, at Truman St., 11/10/79 80, Paul Carney to Anthony Pegues
- 80, A. J. Porter to Steven Rush, vs. Illinois St.

- 17, Cody Kirby, 2007-10 12, Peyton Huslig, 2017-19 12, Jason Shelley, 2021-9, Derek Jensen, 1995-98 9. Austin Moherman, 2000-01
- Interceptions Thrown
- Season 16, Bobby George, 1970 16, Cody Kirby, 2009 16, Peyton Huslig, 2018 15, Bobby George, 1969 14, Frank Miller, 1972
- 13, Jeremy Hoog, 1994 13, Jay Rodgers, 1999

- 26, Kierra Harris, 2011-14
- 8, Derek Jensen to Jason Cannon
- 91. Trevor Wooden to Jermaine Saffold
- 86, Sam Carter TO Pete Bybel, vs. Truman St.
- 83, A.J. Porter to Steven Rush, vs. Western Kentucky, 11/6/04 82, Kent Stringer to Greg Lawson,
- 82, Trevor Wooden to Jermaine Saffold, vs. Illinois State, 10/8/11
- at Arkansas St., 10/26/91 80. Kyle Geller to Phil Perkins, vs. Truman St.
- 11/8/03





Mike Royle QB, 1977-80



Mitch Ware QB, 1978-80



Kierra Harris QB. 2011-14



DeAndre Smith QB. 1987-90



Jeremy Hoog QB. 1994-97



Derek Jensen OB. 1995-98



Jay Rodgers



Austin Moherman



A.J. Porter QB. 2002-05



Cody Kirby QB. 2007-10



Brodie Lambert QB. 2013-16



Peyton Huslig QB. 2017-19



Bill Douglass



Tom Hamilton SE. 1974-77

Receivina

Pass Receptions

- Game
 14, Malik Earl, at Western III., 10/14/17
 - 13, Jeff Hewitt, at Indiana St., 10/7/00 11. Jason Cannon, at Western III., 10/21/95
 - Clay Harbor, at Southern Illinois, 11/14/09
- 11, Malik Earl, at Indiana St., 10/1/16 10, Tom McIntyre, vs. SE Missouri, 10/9/71
- 10, Glen Wiese, vs. Lincoln, 11/18/72 10, Dee Debro, vs. UNI, 10/28/95
- 10, Mark Marcos, at Youngstown St., 10/13/01 10, Steven Rush, vs. Sam Houston, 9/11/04
- 10, Steven Rush, vs. Southern III., 10/23/04
- 10, Steven Rush, vs. Western Ky., 11/6/04 10, Tamarkus McElvane, vs. Central Ark., 9/22/07
- 10, Julian Burton, at Central Ark., 9/20/14
- 10, Xavier Lane, at Youngstown St., 10/9/21 10, Tyrone Scott, vs. North Dakota, 10/30/21

Season

- 66, Tyrone Scott, 2021 62. Michael Sparks, 2005
- 59, Mark Marcos, 2001
- 59, Clay Harbor, 2009 59, Dorian Buford, 2012
- 57, Jeff Hewitt, 2000 56, Steve Rush, 2004
- 56, Malik Earl, 2017
- 56. Xavier Lane, 2021
- 54, Julian Burton, 2014 53. Jason Cannon, 1995
- 53, Jermaine Saffold, 2010
- 53, Tyler Currie, 2019 52, Julian Burton, 2013

51, Chance Thurman, 1999 Career

150, Clay Harbor, 2006-09

- 147 Malik Farl 2014-17
- 146, Julian Burton, 2010-14
- 139, Jermaine Saffold, 2009-11 137, Chance Thurman, 1996-99
- 136, Jason Cannon, 1995-97 119, Damoriea Vick, 2018-21
- 117, Cadarrius Dotson, 2009-12 116, Jeff Hewitt, 1998-00
- 113, Anthony Pegues, 1990-93 106, Lorenzo Thomas, 2017-21
- 112, Tom Hamilton, 1974-77
- 102. Dorian Buford. 2011-13 101, Steve Newbold, 1977-80
- 100, Mark Marcos, 2001-02

Receiving Yards

Game 249, Steven Rush, vs. Illinois St., 11/8/03

- 223, Jason Cannon, at Western III., 10/21/95 215, Steve Newbold, vs. Pittsburg St., 9/15/79
- 207, Jermeaine Saffold, vs. Illinois State, 10/8/11 206, Pete Bybel, vs. Truman St., 10/19/57
- 205, Jeff Hewitt, at Indiana St., 10/7/00 197, Mark Marcos, vs. Illinois St., 11/17/01
- 194, Julian Burton, at Central Ark., 9/20/14
- 183, Phil Perkins, vs. Truman State, 9/9/95 176, Jermaine Saffold vs. Southn III., 10/30/10
- 175, Tom Hamilton, vs. Missouri S&T, 10/22/77 175, Mark Marcos, vs. Southern III., 10/26/02
- 174, Tyrone Scott, at Dixie State, 11/20/21 173, Lorenzo Thomas vs. Southern III., 10/27/18
- 171, Lynn May, at SE Missouri, 10/2/82
- 171, Clay Harbor, at Western Illinois, 10/17/09

Season

- 1,110, Tyrone Scott, 2021 913, Jermaine Saffold, 2011
- 905, Mark Marcos, 2001 869, Jermaine Saffold, 2010
- 842, Jason Cannon, 1995 820. Jeff Hewitt. 2000
- 809, Lynn May, 1982
- 784. Xavier Lane. 2021 774, Malik Earl, 2017
- 773, Steve Newbold, 1979 741, Steven Rush, 2004
- 729, Clay Harbor, 2009 727, Julian Burton, 2014
- 720, Steven Rush, 2003

Career

- 2,221, Jermaine Saffold, 2009-11
- 1,990, Steve Newbold, 1977-80 1,971, Chance Thurman, 1996-99
- 1,962, Malik Earl, 2014-17 1,942, Julian Burton, 2010-14
- 1,913, Jason Cannon, 1995-97
- 1,906, Clay Harbor, 2006-09 1,803, Tom Hamilton, 1974-77
- 1 730 .leff Hewitt 1998-00
- 1,505, Damoriea Vick, 2018-21 1.486. Mark Marcos, 2001-02
- 1,461, Steven Rush, 2003-04

- 1,445, Anthony Pegues, 1990-93
- 1.404. Sean Adams, 1998-01
- 1,327, Cadarrius Dotson, 2009-12
- 1.284. Lorenzo Thomas, 2017-21
- 1,255, Kaya Farris, 2002-05
- 1,244, Dorian Buford, 2011-13
- 1.196, Jordan Murray, 2018-21
- 1,150, Tyler Currie, 2017-19
- **1,110, Tyrone Scott, 2021-** 1,076, Jeremy Nicholson, 2004-07
- 1 074 Brad St. Louis, 1996-99
- 1,024, Phil Perkins, 1992-95 1,020, Ray Ratcliff, 1985-88

Touchdown Passes Caught

- 4, Steven Rush, vs. Illinois St., 11/8/03
- 4, Kaya Farris, at Western Illinois, 11/15/03 3, Jim Julian, at NW Missouri St., 10/14/50
- 3 Pete Bybel at Truman St 10/19/57
- 3, Jeff Hewitt, at Illinois St., 11/7/98 3, Jason Randall, vs. Indiana St., 10/28/17

Season

- 8, Jeff Hewitt, 1998
- 8, Steven Rush, 2004
- 8, Jermaine Saffold, 2011
- 8, Tyrone Scott, 2021 7, Keith Williams, 1985
- 7 Jason Cannon 1997 7, Steven Rush, 2003
- 7, Kaya Farris, 2003 7, Gannon Sinclair, 2014
- 6, Steve Chatman, 1970
- 6. Steve Newbold, 1979
- 6, Steve Newbold, 1980
- 6. Chuck Calhoun, 1993
- 6, Sean Adams, 1999 6. Chris Geisz, 2008

6, Zac Hoover, 2016

- 18, Steve Newbold, 1977-80
- 18, Jeff Hewitt, 1998-00 17, Jason Cannon, 1995-97
- 17, Jermaine Saffold, 2009-11
- 15, Steven Rush, 2003-04 12, Keith Williams, 1982-85
- 11, Bill Douglass, 1963-66 11, Julian Burton, 2010-14
- 11, Jordan Murray, 2018-21 10. Kava Farris, 2002-05
- 10, Clay Harbor, 2006-09

10, Gannon Sinclair, 2013-14 Consecutive Games with Reception

- 33. Jason Cannon, 1995-97
- 33, Clay Harbor, 8/30/07 to 11/14/09 32, Julian Burton, 9/1/12 to 11/22/14 31, Jermaine Saffold, 9/19/09 to 11/19/11
- 30, Jordan Murray, 8/30/18 to 4/10/21 22, Steve Newbold, 1978-80
- 22, Eric Davis, 2007-08 21, Cadarrius Dotson, 9/5/09 to 11/13/10

Yards Per Reception

- Season
- 24.3, Keith Williams, 1985 22.2, Travis Ezard, 1990
- 22.1, Steve Newbold, 1979 21.4, Bob Grana, 1974
- 21.3, Ray Ratcliff, 1988 20.6, Montoi Dixon, 1996
- 20.5, Steve Rush, 2003 20.4. Steve Newbold. 1980

- 20.3, Jermaine Saffold, 2011 Career
 - 19.70, Steve Newbold, 1977-80
 - 18.21, Ray Ratcliff, 1985-88 16.09, Tom Hamilton, 1974-77
 - 16.05, Steven Rush, 2003-04 15.98, Jermaine Saffold, 2009-11
 - 15.38, Zac Hoover, 2013-16 14 91 .leff Hewitt 1998-2000
 - 14.86, Mark Marcos, 2001-02 14.45, Kaya Farris, 2002-05 14.39, Chance Thurman, 1996-99

100-Yard Receiving Games

- 6, Tyrone Scott, 2021
- Jeff Hewitt, 2000 4, Mark Marcos, 2001 4, Clay Harbor, 2009

4, Jermaine Saffold, 2010 4, Jermaine Saffold, 2011

- Career 9, Jermaine Saffold, 2009-11
- 6, Chance Thurman, 1996-99 6, Jeff Hewitt, 1998-01
- 6, Clay Harbor, 2006-09 6. Tyrone Scott. 2021



Steve Newbold SE. 1978-80



Lynn May WR/KR. 1979-82



Jermaine Saffold WR, 2009-11



Ray Ratcliff SE. 1985-88



Chuck Calhoun WR/KR, 1990-93



Jason Cannon WR, 1995-97



Brad St. Louis



Jeff Hewitt

TE, 1996-99

Julian Burton WR. 2010-14



Clay Harbor TE, 2006-09



Steven Rush

WR. 2003-04

Cadarrius Dotson WR, 2009-12



All-Purpose Yards

Yards Gained

- 410. Steven Rush, vs. Illinois St., 11/8/03
- 329, Keith Williams, vs. Illinois St., 9/14/85
- 317, Keith Williams, at Nicholls St., 11/16/85 301, Tony Gilbert, vs. Alcorn St., 10/28/89 295, Michael Cosey, at Indiana St., 11/16/96 281, Keith Williams, at Truman St., 10/5/85
- 281, Deion Holliman, vs. Southern III., 10/10/15 279, Cornelius Perry, vs. Mo. S&T, 10/31/64
- 274, Steven Rush, vs. Sam Houston, 9/11/04
- 263, Michael Cosey, vs. Jacksonville St., 9/28/96

- 2,008, Michael Cosey, 1996 1,943, Keith Williams, 1985
- 1,730, Tony Gilbert, 1989 1,488, Gino Travline, 1975
- 1,471, Cornelius Perry, 1964 1,404, Steven Rush, 2003
- 1,403, Steven Rush, 2004 1,352, Kingjack Washington, 2007
- 1,334, Eddie Linscomb, 2001 1,328, Deion Holliman, 2015

- 4,927, Tony Gilbert, 1986-89 4,176, Keith Williams, 1982-85
- 3,824, Julian Burton, 2010-14 3,802, Deion Holliman, 2014-17
- 3,799, Anthony Pegues, 1990-93 3,784, Cornelius Perry, 1963-65
- 3,268, John Gianini, 1976-80
- 3,176, Gino Travline, 1973-76 2,894, Jason Ringena, 1998-01
- 2,891, Jermaine Saffold, 2009-11

Puntina

Punts

- 13, Chris Hurst, vs. McNeese St., 9/2/95
- 12, Eddie Pena, at McNeese St., 9/16/00 12, Chris Sullens, vs. Northern Iowa, 11/14/15
- 11, Warren Baker, vs. Truman St., 11/7/70 11, Jim Klein, vs. Central Mo., 10/11/80
- 11, Jon Frangoulis, at La. Tech, 11/14/87
- 11, Eddie Pena, at Illinois St., 11/18/00 10, Warren Baker, at East Texas, 9/28/68
- 10, Warren Baker, vs. Central Okla., 9/10/70 10, Tom Tucker, at Illinois St., 9/30/72
- 10, Bruce Lilienkamp, vs. Pittsburg St., 9/17/77 10, Bruce Lilienkamp, vs. SEMO, 11/5/77
- 10, Bruce Lilienkamp, at Harding, 9/23/78 10, Mike Atzen, at Jackson St., 10/11/86
- 10, Wayne Boyer, at Oklahoma St., 8/31/96
- 10, Travis Brawner, at Youngstown, 11/15/97 10, Chris Sullens, vs. Central Arkansas, 9/21/13
- 10, Chris Sullens, at Memphis, 9/5/15
 10, Chris Sullens, at Arkansas St., 9/19/15
- 10, Brendan Withrow, at Oklahoma St., 8/30/18

10. Brendan Withrow, at N.Dakota St., 10/19/19

- 96, Chris Sullens, 2015
- 81, Chris Sullens, 2014
- 75, Brendan Withrow, 2019 73, Travis Brawner, 1997
- 73, Eddie Pena, 2000 70, Warren Baker, 1969
- 69, Chris Sullens, 2013
- 68 Chris Hurst 1995

67, Jordan Chiles, 2011

- 312, Chris Sullens, 2012-15
- 239, Warren Baker, 1968-71 229, Jordan Chiles, 2008-11
- 204, Mike Atzen, 1983-86 194, Brendan Withrow, 2016-19
- 190, Pat Hogan, 1963-66 175, Jim Klein, 1978-81 170, Travis Brawner, 1997-99
- 168, Bob Smith, 1972-75 167, Bruce Lilienkamp, 1976-79

Yards Punting

- 543, Chris Sullens, vs. Northern Iowa, 11/14/15 533, Chris Hurst, vs. McNeese St., 9/2/95

- 479, Eddie Pena, at McNeese St., 9/16/00 457, Wayne Boyer, at Okla. St., 8/31/96 449, Jon Frangoulis, at La. Tech, 11/14/87
- 446, Brendan Withrow, at Oklahoma St., 8/30/18 435, Warren Baker, vs. Truman St., 11/7/70

- 407, Bruce Lilienkamp, vs. SE Mo., 11/5/77 407, Eddie Pena, at Illinois St., 11/18/00
- 402, Warren Baker, at Missouri S&T, 11/15/69

Season

- 3,744, Chris Sullens, 2015
- 3.309. Chris Sullens. 2014 3,208, Brendan Withrow, 2019

- 2.918. Travis Brawner, 1997
- 2,798, Grant Burkett, 2020-21
- 2,796, Chris Hurst, 1995 2,794, Eddie Pena, 2000
- 2,724, Wayne Boyer, 1996 2.720. Jordan Chiles, 2011
- 2,708, Chris Sullens, 2012

- 12,405, Chris Sullens, 2012-15
- 8,986, Jordan Chiles, 2008-11 8,891, Warren Baker, 1968-71
- 8,087, Brendan Withrow, 2016-19 7,950, Pat Hogan, 1963-66 7,669, Mike Atzen, 1983-86

- 6,742, Travis Brawner, 1997-99 6,409, Jim Klein, 1978-81
- 6,317, Bob Smith, 1972-75 6,276, Bruce Lilienkamp, 1976-78

Highest Punting Average

- Game (minimum 5 punts) 51.6, Brendan Withrow, at Western III., 10/5/19
- 50.2, Chris Sullens, vs. UNI, 11/16/13 49.6, Grant Burkett, at North Dakota, 4/24/21
- 48.6, Grant Burkett, vs. North Dakota St., 3/6/21 48.5, Brendan Withrow, vs. Kennesaw, 9/21/19
- 48.4, Chris Hurst, at Southern III., 10/14/95 47.8, Chris Hurst, vs. Jacksnville St., 11/18/95
- 47.8, Brendan Withrow, at Southern III., 11/9/19 47.2, Jon Scifres, vs. Western Ky., 11/6/04
- 47.2, Chris Sullens, at Kansas State, 9/1/12

Season

- 46.2, Grant Burkett, 2021 45.7, Pat Hogan, 1965 43.0, Grant Burkett, 2020-21
- 42.8. Nathan Stokes, 2006
- 42.8, Brendan Withrow, 2019
- 41.9, Wayne Boyer, 1996 41.7, Nathan Stokes, 2007
- 41.3 Chris Hurst 1994
- 41.1, Chris Hurst, 1995
- 41.1, Travis Brawner, 1999 41.0, Chris Sullens, 2012

41.0, Brendon Withrow, 2017 41.0, Brendan Withrow, 2018

- Career 42.3, Nathan Stokes, 2004-07
- 41.8, Pat Hogan, 1963-66 41.7, Brendan Withrow, 2016-19
- 41.2, Chris Hurst, 1994-95 39.7, Travis Brawner, 1997-99
- 39.8, Chris Sullens, 2012-15 39.2, Eddie Pena, 2000-01
- 39.2, Jordan Chiles, 2008-11 37.6, Bob Smith, 1972-75
- 37.6, Bruce Lilienkamp, 1976-78 37.6, Mike Atzen, 1983-86
- 37.6, Jon Scifres, 2002-05

Longest Punt

- 79, Pat Hogan, at Southern III., 11/20/65
- 75, Nathan Stokes, at Southern III., 10/20/07 75, Jordan Chiles, at Southern III., 11/14/09
- 75, Grant Burkett, vs. Central Ark., 10/17/20 74, Mike Atzen, vs. Southern III., 11/1/86
- 74, Chris Sullens, vs. South Dakota, 10/18/14
 74, Chris Sullens, vs. Southern III., 11/8/14
- 73, Eddie Pena, at Arkansas, 9/2/00 73, Nathan Stokes, vs. SEMO, 11/10/07

- 7.3, Naman Stokes, vs. SEMO., 11710/07 72, Bob Smith, at Pittsburg St., 9/21/72 72, Jordan Chiles, vs. UNI, 9/26/09 72, Jordan Chiles, at Arkansas, 9/3/11 70, Mike Atzen, vs. Western III., 9/20/86 70, Nathan Stokes, vs. Indiana St., 10/27/07
- 70, Chris Sullens, at Indiana St., 10/6/12 70, Brendon Withrow, at Missouri, 9/2/17 70, Brendan Withrow, at Northern Ariz., 8/29/19

Kick & Punt Returns

Kickoff Returns

Game

9, Deion Holliman at Southern III., 10/10/15

Season 49, Deion Holliman, 2015

- 37, Deion Holliman, 2016
- 35, Tony Gilbert, 1989 28, Tony Gilbert, 1986
- 27, Kingjack Washington, 2007 26, Tony Gilbert, 1988
- 24, Anthony Sullivan, 2002 24, Brandon Oliver, 2008

23, Tony Gilbert, 1987 23, Eric Davis, 2007 23, Jason Cannon, 1997

112, Tony Gilbert, 1986-89

40, Eric Davis, 2006-07 39, Lynn May, 1979-82

110, Deion Holliman, 2014-17 66, Julian Burton, 2010-14

- 38, Rod Edwards, 1990-91 34, Michael Sparks, 2003-05
- 33, Gino Travline, 1973-76 32, Jermaine Saffold, 2009-11

Yards Gained on Kickoff Returns

238, Deion Holliman, at Southern III., 10/10/15

- 1,049, Deion Holliman, 2015
- 869, Deion Holliman, 2016
- 779, Tony Gilbert, 1989 618, Steven Rush, 2003
- 616, Tony Gilbert, 1986 603, Kingjack Washington, 2007
- 589, Montrae Braswell, 2021 563, Anthony Sullivan, 2002
- 533, Tony Gilbert, 1988 528, Brandon Oliver. 2008
- 2,446, Tony Gilbert, 1986-89 2,445, Deion Holliman, 2014-17
- 1,378, Julian Burton, 2010-14 1,120, Steven Rush, 2003-04
- 905, Lynn May, 1979-82 884, Eric Davis, 2006-07
- 822, Montrae Braswell, 2020-
- 737, Gino Travline, 1973-76 726, Michael Sparks, 2003-05 703. Rod Edwards, 1990-91

Longest Kickoff Return

- 103, Cornelius Perry, vs. SEMO, 10/16/65 100, Steven Rush, at Western III., 11/15/03
- 100, Steven Rush, at Illinois St., 10/9/04 100, Deion Holliman, at South Dakota, 10/24/15
- 100, Montrae Braswell, at South Dakota, 3/13/21
- 99, Cornelius Perry, at SEMO, 10/17/64 96, Cornelius Perry, vs. Central Mo., 10/26/63
- 96, Montrae Braswell, vs. Central Ark., 9/11/21 95, Brandon Oliver, at SE Mo. St., 9/20/08
- 94, Eddie Willard, at Emporia St., 9/21/63
- 94, Cornelius Perry, vs. Henderson, 10/3/64 94, Gino Travline, at NW Missouri, 10/26/74 **Punt Returns**
- Game
- 8, Tacoma Fontaine, vs. Texas Southern, 9/1/99 8, Michael Sparks, vs. Indiana St., 11/1/03 7, Robbie Fresquez, at Eastern III., 9/23/95

- 7, Robbie Fresquez, vs. Jax. St., 11/18/95 7, Tacoma Fontaine, at Northern Iowa, 10/3/98 Season 48, Robbie Fresquez, 1995
- 41, Chuck Calhoun, 1990 39, Michael Sparks, 2003
- 33, Chuck Calhoun, 1991 32, Craig Phillips, 1987
- 31, Chuck Calhoun, 1993 30, Robbie Fresquez, 1994 28, Tacoma Fontaine, 1998

- 27, David Stubblefield, 1996

- Tareer
 125, Chuck Calhoun, 1990-93
 80, Craig Phillips, 1986-89
 78, Robbie Fresquez, 1994-95
 65, Julian Burton, 2010-14
 59, Michael Sparks, 2003-05
- 53, Jon Castleman, 1978-81 46, Mike Armentrout, 1981-84

46, Tacoma Fontaine, 1998-99 39, C.J. Steele, 1997-98 35, Deion Holliman, 2014-17

Yards Gained on Punt Returns 126. Michael Sparks, vs. Indiana St., 11/1/03

123, Robbie Fresquez, vs. Jax. St., 11/18/95

- 112, Chuck Calhoun, vs. Austin Peay, 9/22/90
- Season 477, Michael Sparks, 2003 431, Robbie Fresquez, 1995
- 345, Chuck Calhoun, 1990 313, Chuck Calhoun, 1993
- 277, Robbie Fresquez, 1994
- 259 David Stubblefield 1996 246, Eric Davis, 2006 235, Tacoma Fontaine. 1998

222, Chuck Calhoun, 1991

- 218, Craig Phillips, 1987 Career
- 978, Chuck Calhoun, 1990-93 708, Robbie Fresquez, 1994-95 691, Michael Sparks, 2003-05
- 585, Craig Phillips, 1986-89 474, Julian Burton, 2010-14
- 463, Deion Holliman, 2014-17 376, Tacoma Fontaine, 1998-99
- 311, Bill Beckett, 1975-78 308, Mike Armentrout, 1981-84 304, Eric Davis, 2006-07

Longest Punt Return

- 88, Eric Davis, at Central Ark., 9/16/06 71, Chuck Calhoun, at Western III., 10/12/91
- 70, Michael Sparks, vs. Indiana St., 11/1/03 67, Chuck Calhoun, vs. Austin Peay, 9/22/90
- 66, Jeff Hewitt, vs. Henderson St. , 9/18/99 64, Onjai Bryant, vs. UT Martin, 11/13/99
- 63, Deion Holliman, vs. S. Dakota St., 10/21/17
- 61, Bill Donegan, vs. NW Missouri, 11/10/73 59, Steven Rush, vs. Union, 9/18/04
- 58, Deion Holliman, vs. Indiana State, 10/3/15

Total Return Touchdowns

- 2, Cornelius Perry, 1964 2, Cornelius Perry, 1965
- 2, Ken Braden, 1987 2, Tony Gilbert, 1987
- 2, Jason Sykes, 1997 2, Isaac Harvin, 1998
- 2, Darryl Robinson, 2002 2, Steven Rush, 2003
- 2, Eric Davis, 2006
- 2, Deion Holliman, 2015 2, Deion Holliman, 2016
- Career 5, Cornelius Perry, 1963-65 5, Deion Holliman, 2014-17 4, Ken Braden, 1984-87

Defensive Stats

- Interceptions

- 4, Chris Waters, at Truman St., 11/10/79 4, Dennis Scott, vs. Missouri S&T, 10/31/64 4, Larry Goddard, vs. Pittsburg St., 10/9/65

3, Randy Wheeler, vs. Mo. S&T, 10/15/66 3, Adrion Smith, vs. Indiana St., 10/19/91

- Season 10, Mike Armentrout, 1983 9, Larry Goddard, 1965
- 8, Malcolm Hukriede, 1971 7, Adrion Smith, 1991
- 7. Adrion Smith, 1992 7, Darren Barnett, 2004
- 6, Malcolm Hukriede, 1970 6, Steve Jennings, 1970 6, Adrion Smith, 1993 6, Willie Parks, 1995
- 24, Adrion Smith, 1990-93 18, Mike Armentrout, 1981-84 15, Bill Beckett, 1975-78 14, Malcolm Hukriede, 1970-71
- 14, Jon Castleman, 1978-81 13, Tim Ries, 1975-78
- 13, Craig Phillips, 1986-89 12, Chris Waters, 1977-80 11, Mark Matheson, 1972-75
- 11, Willie Parks, 1992-95 Yards on Interception Returns
- Season 216, Caleb Schaffitzel, 2012
- 134, Bill Beckett, 1978 120, Mike Murphy, 1978
- 119, Marcus Shipp, 1989 114, John Thomas, 1986 110, Darryl Robinson, 2002
- 102, Malcolm Hukriede, 1971 101. Malcolm Hukriede, 1970. 100, Ken Braden, 1987
- Career 259, Caleb Schaffitzel, 2011-14
- 230, Adrion Smith, 1990-93 213, Bill Beckett, 1975-78 212, Ken Braden, 1984-87 203, Malcolm Hukriede, 1970-71
- 197, Jimmie Strong, 2008-11 160, Chris Waters, 1977-80 147, Mike Murphy, 1975-78

Longest Interception Return

- 138, Jon Castleman, 1978-81 138, Cedric Alvis, 2006-09
- 100, Caleb Schaffitzel, vs. N. Dakota St., 11/3/12 91, Jimmie Strong, at Western Illinois, 10/22/11
- 90, Jack Steiger, at Missouri S&T, 11/2/63 79, Mike Murphy, at Missouri S&T, 10/21/78
- 77, Marcus Shipp, vs. Northern Iowa, 9/30/89 73, Sybhrian Berry, vs. Indiana State, 11/2/13 67, Darryl Robinson, vs. Youngstown, 9/28/02 66, Terry Sutherlin, at Central Mo., 10/11/75
- 65, Jerry Drummond, vs. Harding, 9/24/77 65, Dempster Jackson, at Truman St., 10/5/85 65, Ken Braden, at Jackson St., 10/11/86





Mike Atzen P. 1983-86



Chris Hurst P. 1994-95



Eddie Pena



Bill Beckett



Tim Ries S. 1975-78



Mike Armentrout S, 1981-84



Craig Phillips



Adrion Smith



Willie Parks CB. 1992-95



Robbie Fresquez CB/KR, 1994-95



Morgan Trokey



Dennis Heim



Dylan Cole LB. 2013-16



WR/RS, 2014-17

Passes Broken Up

7. Adrion Smith, at Western III., 11/6/93

- 15. Adrion Smith, 1993
- 13, Karl Anthony, 1989
- 13 Willie Parks 1995
- 13, Montrae Braswell, 2021
- 13, Howard Scarborough, 2013 12, Tim Ries, 1977
- 12, Darrin Newbold, 1981 Career

37, Adrion Smith, 1990-93

- 34, Willie Parks, 1992-95
- 30, Craig Phillips, 1986-89
- 30, Howard Scarborough, 2010-13 28, Tim Ries, 1975-78
- 27, Caleb Schaffitzel, 2011-14
- 25. Darrin Newbold, 1980-82 25, Marcus Colbert, 2004-07

Total Tackles

Season

- 226, Dennis O'Hagan, 1980
- 186, John Harvey, 1979 183, Matt Soraghan, 1987
- 163, P.J. Jones, 2001 159, James Houston, 1985
- 158, Mike Murphy, 1978
- 152. Dylan Cole, 2015
- 146, Bill Moriarty, 1982
- 145, Dennis O'Hagan, 1979 142, Dylan Cole, 2016
- 140, DeLaun Fowler, 1994 138. Ken Braden, 1987
- 137, John Harvey, 1981 133. Dennis Heim, 1977
- 132, James Houston, 1983
- 132, P.J. Jones, 1998

Career

- 500, P.J. Jones, 1998-01 487, Corky Martin, 1997-00
- 457, Dylan Cole, 2013-16
- 452, John Harvey, 1978-81 423, Dennis O'Hagan, 1976-80 420, DeLaun Fowler, 1992-95
- 386, Caleb Schaffitzel, 2011-14
- 385, Bill Walter, 1988-91 378, James Houston, 1982-85
- 368, Cornelius Blow, 1981-84
- 350, Matt Soraghan, 1984-87
- 340, Andrew Beisel, 2011-14 338. Dennis Heim. 1974-77
- 318, Mike Murphy, 1975-78
- 312 Ken Braden 1984-87

Tackles for Loss

6.0. Dylan Cole, at Oklahoma St., 9/6/14 5.5, Colby Isbell, vs. Southwestern Coll., 9/1/16

Season

- 21.0, Steve Watson, 2002
- 19.0, John Eskridge, 1999 18.0, Corky Martin, 1997
- 17.0, P.J. Jones, 2000 15.0, Corky Martin, 1999
- 14.5, Tylar Wiltz, 2021 Career

- 57.0, Cory Martin, 1997-2000 45.0, Steve Watson, 2001-04 40.5, Dylan Cole, 2013-16
- 34.0, Colby Isbell, 2014-17 32.0, P.J. Jones, 1998-2001
- 28.5, Nick Canavan, 2010-13 28.0, Kevin Ellis, 2018-pres.
- 26.0, McNeece Egbim, 2017-19

TFL Yardage

68. Nick Canavan, 2013

66, Colby Isbell, 2017

59, Colby Isbell, 2016

57, Kevin Ellis, 2021

- 181. Colby Isebell, 2014-17
- 155, Corky Martin, 1997-00

147. Steve Watson, 2001-04

Sacks

- 16.0, Dennis Heim, 1976
- 16.0 Michael Fox 1989
- 15.0, Darrin Newbold, 1982
- 15.0, Dean Schuepbach, 1984
- Career

41. Dennis Heim. 1974-77

- 40. Bill Walter, 1988-91
- 29, Morgan Trokey, 1976-78 27, Keith Odehnal, 1979-82
- 27, Michael Fox, 1989-90 26. Darrin Newbold, 1980-82
- 24, Dean Schuepbach, 1980-84
- 24, DeLaun Fowler, 1992-95
- 23. James Turnage, 1988-89

Fumbles Recovered

- 4, Morgan Trokey, at Ark.-Pine Bluff, 10/30/76
- 3, Mike Armentrout, at Nicholls St., 10/29/83 3, Dempster Jackson, at Southern III., 9/7/85

6. Morgan Trokey, 1976

- 4, Roy Shoffner, 1974
- 4. Jon Castleman, 1979
- 4, John Harvey, 1979
- 4, John Harvey, 1981 4, Keith Odehnal, 1982
- 4, Mike Armentrout, 1983 4, Preston Estes, 1986
- 4, LeKeith Hampton, 1997

Career

- 10, Morgan Trokey, 1976-78
- 10, John Harvey, 1978-81 10, Preston Estes, 1984-87
- 8, Roy Shoffner, 1973-76
- 7, Dennis Heim, 1974-77
- 7, Doug Neier, 1979-82 7, Keith Odehnal, 1979-82 7, Mike Armentrout, 1981-84

Blocked Kicks

- 2, Steve Collins, at Southeast Mo. St., 11/6/76
- 2, Jerry Drummond, at Pittsburg St., 9/16/78 2, Tim Ries, vs. Evangel, 10/28/78
- 2, Doug Neier, vs. Lincoln, 9/25/82 2, Michael Fox, vs. UNI, 9/30/89 2, Karl Anthony, at Eastern III., 11/11/89
- 2, Jeff Killeen, at Jacksonville St., 9/2/97

Season

- 5. Tim Ries, 1978
- 4, Michael Fox, 1989
- 3, Steve Collins, 1976 3, Doug Neier, 1982
- 3, Karl Anthony, 1989 3, Adrion Smith, 1991
- 3, Jeff Killeen, 1997

3 Fric Johnson 2021

- Career 7 .leff Killeen 1996-99
- 6, Tim Ries, 1975-78
- 5, Eric Johnson, 2017-21
- 4, Robert Rycraw, 1978-82 4, Doug Neier, 1980-82
- 4, Michael Fox, 1989-90 4, Mike Murphy, 1976-78 4. Matt Swan, 2010-13



Mike Murphy LB. 1975-78



Dennis O'Hagan LB. 1978-80




John Harvey



James Houston



Ken Braden LB. 1982-85



Matt Soraghan LB, 1984-87



Bill Walter





Michael Fox

DeLaun Fowler IB. 1992-95

Corky Martin LB. 1997-00



Jordan Chiles P. 2008-11





Brendan Withrow **Grant Burkett** P, 2016-19 P, 2020-21

Statistical Notes

game stats are available only from 1972 to the present.

Springfield's Evangel University (NAIA) used Plaster Field for most home games from 1988 to 2000 and is the only other collegiate tenant of the Bears' facility included in stadium records.

The NCAA didn't require kickoff and punt return stats until 1970, making return records incomplete on many

former players, notably Bears TB Cornelius Perry (1963-65) who returned five kickoffs for TDs and had several other long runbacks in three seasons. Defensive statistics on tackles were first maintained in 1972. Complete Missouri State season stats are only available from 1956 to the present, and complete single

Prior to 2002, postseason stats were listed as playoff/bowl game records, but were not included in regular season NCAA stats. From an MSU standpoint, this affects the NCAA season and career stats of people who played in the Bears' three NCAA FCS playoff games in 1989 and 1990, notably DeAndre Smith, Chris Potthast, Richard Grote, Rodney McConico, Phillip Collins, Anthony Peques, Chuck Calhoun and Brett VonWiller. Their career stats in all categories listed include stats compiled in FCS playoff games in MSU records, but in NCAA and Valley records, stats compiled in NCAA playoffs are deleted. That method of charting records was changed in 2002, and all individual and team stats compiled in FCS playoff games are now incorporated into regular season stat categories, for purposes of noting Valley and FCS game, season and career record performances,

Victories

Most Victories, Season

10, 1940

10, 1989 9. 1948

9.1990

Fewest Victories, Season

0 1912 0. 1937

0.1969

Consecutive Victories

18. 11/17/39 to 10/18/40

10, 11/11/21 to 9/29/23

9, 9/14/63 to 11/16/63

9. 10/29/88 to 10/7/89

Consecutive Home Victories

20, 11/11/38 to 10/18/41

13, 11/24/21 to 11/29/23 13. 10/29/88 to 11/24/90

12, 10/13/62 to 11/14/64

Consecutive Winning Seasons

5, 1947-51 5, 1962-66

5, 1989-93

Most Defeats, Season

10, 1969

10 2015

10, 2019

9, 2006 9. 2011

Fewest Defeats, Season

0, 1914

0, 1922 0.1940

Consecutive Defeats

13, 11/22/68 to 9/26/70

Consecutive Losing Seasons

10. 2010-2019 7, 1967-1973

Scorina

Shutouts, Season

8, 1928 7, 1940

6, 1914

Consecutive Shutouts

9. 11/11/27 to 11/9/28

7, 9/25/14 to 10/8/15 6 11/30/39 to 10/25/40

Points Scored

First Quarter 28, vs. Washburn, 9/12/92

28, vs. Missouri S&T, 8/30/07

Second Quarter 28, vs. Southwest Baptist, 9/9/06

28, vs. Lincoln, 9/6/18

Third Quarter

23, vs. Lincoln, 9/25/82

Fourth Quarter 33, vs. Illinois St., 10/9/93

First Half

47, at Indiana St., 10/19/92 42, vs. Indiana St., 10/27/07

Second Half

48, vs. Northwestern Oklahoma, 9/30/78 Game

97, vs. Marionville College (97-0), 10/8/15 94, vs. Southwest Baptist (94-0), 9/24/27 84, vs. Central Wesleyan (84-6), 11/11/22

Road Game

60, at Central Missouri (60-14), 11/3/79

59, at Truman St. (59-33), 10/5/85 59, at Murray State (59-72), 10/9/10

Season

434, 1989

413, 1990

411, 2021 399, 2007

387, 1978

373, 1999

352, 1979

351, 1985

308 1922

318, 1998

Scoring Average, Season

44.0, 1922 (7 games) 36.3, 2007 (11 games)

35.2, 1978 (11 games) 34.4, 1990 (12 games) 34.2, 2021 (12 games)

33.9, 1999 (11 games) 33.4, 1989 (13 games)

32.0, 1979 (11 games)

31.9, 1985 (11 games)

Largest Margin of Victory, Game 97, vs. Marionville College (97-0), 10/8/1915

Points Allowed

First Quarter

31, at Oklahoma, 9/12/20

Second Quarter

35, at Southern Illinois, 10/30/99 31, at South Dakota St., 11/3/18

Third Quarter

29 vs Murray St 10/26/85

28, vs. Youngstown St., 9/30/06

28, vs. Illinois State, 9/23/17 Fourth Quarter 35, at Kansas State, 9/1/12

28, vs. Illinois State, 10/8/11

First Half

48. at Missouri. 9/2/17 42, at Tulsa, 9/5/98

42, at Southern Illinois, 10/30/99 42, at Memphis, 9/5/15

42, at Arkansas State, 9/19/15

Second Half

42, at Kansas State, 9/1/12

41, at Murray St., 10/9/10

150, Pittsburg St. (150-0), 11/28/1912 (scoring by quarter not available)

Season

535, 2015

421, 2017 408, 2011

397 2019

Largest Margin of Defeat, Game

150, vs. Pittsburg St. (150-0), 11/28/1912

Consecutive Games Scoring

94, 9/2/00 through 11/1/2008 90, 11/10/91 through 11/20/99 77, 11/15/08 through 10/24/15 58, 10/11/86 through 10/26/91

Points Scored, Losing Game 59, at Murray State (59-72), 10/9/10 49, at Southern Illinois (49-52), 10/30/99 43, vs. Illinois St. (43-48), 11/8/03

43, at Missouri (43-72), 9/2/17 42, vs. Illinois St. (42-46), 9/25/99

42, at Western Illinois (42-63), 11/15/03

38, vs. Cal Northridge (38-42), 11/14/98 36, vs. South Dakota State (36-43), 10/26/11

35, vs. Idaho (35-41), 11/24/90 (NCAA) 35, vs. Western Illinois (35-38), 10/15/16

35, vs. Southern Illinois (35-49), 10/27/18

Points Allowed, Winning Game 44, at Tennessee-Martin (51-44), 9/6/07 42, at Jacksonville State (47-42), 9/6/97

42, at Illinois State (49-42), 11/7/98 41, vs. Illinois State (58-41), 10/6/07

38, vs. Central Arkansas (42-38), 9/22/07

Touchdowns Scored

15. vs. Southwest Baptist, 9/24/27

Season

57, 1989 54, 1990

54, 2007 51, 1978 50, 1999

50 2021

Conversions Kicked

9, vs. Lincoln, 11/13/76

9, vs. Washburn, 9/12/92 9, vs. Drake, 11/3/01

9, vs. Indiana St., 10/27/07 9, vs. Missouri S&T, 8/30/07

8, done 7 times, last vs. Indiana State, 10/28/17

Season

49, 1989

49, 2007 47, 1990

46, 1978

46, 1999 46, 2021

Field Goals Kicked

4. at McNeese St., 9/7/96 4, at Tennessee-Martin, 9/21/96 4, at Indiana St., 9/15/90

25, 1996 21, 1997

21, 2021 15, 2004

Consecutive Games Kicking FG

18, 8/31/96 through 10/18/97

Offense

First Downs

Game

36, vs. Western Kentucky, 9/28/85

35, vs. Drake, 11/3/01 35, vs. Missouri-S&T, 8/30/07

34 vs Northwestern Oklahoma 9/30/78

34, vs. Missouri Southern, 9/10/88

Season 278, 1989

271, 2021

266, 1990 250, 2007 245, 1978

Offensive Plays Run

93, at Central Arkansas, 9/20/14

92, vs. Missouri Southern, 9/10/88 91, vs. SEMO, 10/17/79

90, at Southern Illinois. 9/7/85

90, vs. Western Kentucky, 9/28/85 90, at UNI, 10/3/98

Season

916, 1989 889, 1990

847, 2021 837, 1993 821, 2014

Yards Gained Total Offense

Game

752, vs. Missouri Southern, 9/10/88 691, vs. Drake, 11/3/01

690, vs. Truman St., 10/5/85 690, vs. Missouri S&T, 8/30/07

674, vs. Northwestern Oklahoma, 9/30/78

636 vs Lincoln 10/7/78 630, vs. Alcorn State, 10/28/89

624, vs. Indiana State, 10/28/17 615, at Northwest Missouri St., 10/14/78

613, at Western Illinois, 10/27/01 611, vs. Illinois St., 11/17/01

607, vs. Missouri S&T, 10/20/73 607, at Murray State, 10/9/10 602, vs. Bacone, 9/27/03

Season 5,639, 1989

5,254, 1990 5,231, 2021

4,773, 1985

4.680, 2010 4,621, 2001

4.596, 1999 4,560, 1978

4 557 2007 4,542, 1998

4,490, 1979 4.161, 2014

4.120, 1995 4,091, 1996

4,002, 1992

Rushing Attempts

83, vs. Missouri Southern, 9/10/88 78, at Southern Illinois, 9/7/85 74, vs. Middle Tennessee St., 10/18/86

73, vs. Northeastern Oklahoma, 9/29/79

Season 702, 1989 646 1979 646, 1992

639 1990

625 1978

Yards Gained Rushing

681, vs. Missouri Southern, 9/10/88

560, vs. Drake, 11/3/01

505, vs. Truman St., 10/5/85 480, vs. Indiana St., 10/19/91

474, vs. Lincoln, 10/7/78 463, vs. Arkansas Tech, 9/8/79 436, at Murray State, 10/9/10

428, vs. Alcorn State, 10/28/89 421, at Central Missouri, 10/24/64

416, at Austin Peay, 9/23/89 Season 3,811, 1989

3,286, 1985

3,120, 1990 3,069, 1978

3 037 1992 Touchdowns Rushing, Season

44, 1989

42, 1990 35, 2007

34, 1978 33, 1985

33, 1991 **Passes Attempted**

51, at Youngstown St., 10/13/01 51, at Kansas State, 9/1/12

50, vs. Murray State, 9/15/12 49, at UNI, 10/19/96

49, at Youngstown St., 10/9/21 48, vs. SEMO, 10/9/71

48, vs. Kennesaw State, 9/21/19 47, at Arkansas State, 11/8/97

47, at UNI, 10/3/98 47, at Indiana St., 10/17/98

Season 452, 1996

412, 2021 403, 2019

397, 1998 395, 1997 382 1995

376, 2012

Passes Completed Game

29, vs. South Dakota State, 10/10/09 29, at UNI, 11/17/12 29, vs. North Dakota, 10/30/21

28, at Western Illinois, 11/15/03

28, vs. Illinois St., 10/9/93 28, vs. Sam Houston St., 9/11/04 28, vs. Murray State, 9/15/12 28, vs. Kennesaw State, 9/21/19

28, at Western Illinois, 10/5/19

Season

240, 2021 229, 2019

217, 1998 215, 2012 213, 1999

200, 1997 198, 1995 186, 2009

184, 2016

Yards Gained Passing Game

460, vs. Illinois State, 11/8/03

404, vs. Southern Illinois, 10/27/18 405, at Tulsa, 9/8/90

401, at Stephen F. Austin, 12/2/89 (NCAA) 395, at Southern Illinois, 10/30/99

384, vs. Liberty, 10/15/94 372, at Youngstown St., 10/9/21 365, vs. Southern Illinois, 10/30/10

358, at UNI, 10/19/96 353, at Youngstown State, 10/13/01

Season 3,399, 2021

2,847, 1999 2.692, 1998

2,581, 1995 2 461 1997 2,425, 1996

2.325, 2007

2,324, 2010 2,311, 2019

2 278 2018 Touchdown Passes, Season 25, 1999 22, 2016

22, 2021 19, 2014 18, 2011 18, 2018 17, 1998

17, 2005

16, 2003

16, 2007

16, 2019

Miscellaneous **Passes Intercepted**

Game 8. at Truman St., 11/10/79 Season

29, 1966 23, 1979



Plaster Stadium Records

Rushing Attempts 44, Mike Harris, Truman vs. Missouri State, 11/11/78

Rushing Yards 300, Derrick Clark, Evangel vs. Missouri Valley, 10/16/93

- Rushing Touchdowns
 6, Pierre Rembert, Illinois State vs. Missouri State, 11/5/05
 5, Gerald Davis, Missouri State vs. Indiana State, 10/27/07

 - 5, Gerald Davis, Missouri State vs. Indiana State, 10/2/10/4, Tommy Burns, Missouri State vs. Emporia State, 10/1/55 4, Cornelius Perry, Missouri State vs. Missouri S&T, 10/31/64 4, Tom Herman, Missouri State vs. Missouri S&T, 10/20/73 4, Greg Lawson, Missouri State vs. Lincoln, 11/9/74 4, Derrick Clark, Evangel vs. Culver-Stockton, 10/19/92

 - 4, LaBarron Burden, Evangel vs. Graceland, 10/30/99
 4, Zach Dechant, Missouri State vs. Southeast Missouri State, 9/21/02
 4, Cody Pratt, Missouri State vs. East Central, 8/28/03
 4, Gerald Davis, Missouri State vs. Missouri S&T, 8/30/07

 - 4, Herb Donaldson, Western Illinois vs. Missouri State, 10/4/08 4, Aaron Bailey, Northern Iowa vs. Missouri State, 11/14/15 4, Mikey Daniel, South Dakota State vs. Missouri State, 10/2/1/7

4, Dominique Dafney, Indiana State vs. Missouri State, 11/23/19

94, Martin Ruiz, Youngstown State vs. Missouri State , 11/19/16 (TD)

Passing

Passes Attempted 59, Casey Brockman, Murray State vs. Missouri State, 9/15/12 56, Eric Black, Evangel vs. Doane, 12/6/97

Passes Completed

41, Casey Brockman, Murray State vs. Missouri State, 9/15/12 35, Wynri Smothers, Central Arkansas vs. Missouri State, 9/21/13

Yards Gained Passing 486, Sean Payton, Eastern Illinois vs. Missouri State, 10/27/84 486, Sean Payton, Eastern Illinois vs. Missouri State, 10/25/86
5, Sean Payton, Eastern Illinois vs. Missouri State, 10/25/86
5, A.J. Porter, Missouri State vs. Illinois State, 11/8/03
5, Cameron Wentz, North Dakota State vs. Missouri State, 11/15/14

- 5, Brodie Lambert, Missouri State vs. Western Illinois, 10/15/16
- 5, Easton Stick, North Dakota State vs. Missouri State, 11/10/18

Receiving

- 13, Kasey Dunn, Idaho vs. Missouri State, 11/24/90 13, Jason Myers, Evangel vs. Baker, 10/22/98 13, Sam Logan, Indiana State vs. Missouri State, 10/29/05

Touchdowns Receiving
307, Anthony Ray, Evangel vs. William Jewell, 11/10/90
Touchdowns Receiving
4, James Feazell, Evangel vs. Nebraska Wesleyan, 11/19/88
4, Steven Rush, Missouri State vs. Illinois State, 11/8/03
Longest Pass Reception
90, Brad Drehle to Brian Clayton, Mo. Valley vs. Evangel (TD), 11/11/89

Special Teams

Field Goals Kicked

- Field Goals Kicked

 4, Justin Langan, Western Illinois vs. Missouri State, 11/2/02

 4, Brian Wingert, Northern Iowa vs. Missouri State, 10/18/03

 4, Jay Carlson, South Dakota State vs. Missouri State, 10/31/15

 4, Sam Drysdale, Northern Iowa vs. Missouri State, 11/11/17

 4, Hayden Ray, Central Arkansas vs. Missouri State, 10/17/20

 Longest Field Goal

 58, Rayd Collins, Cultuer, Stockton, vs. Evangel, 11/3/90

58, David Collins, Culver-Stockton vs. Evangel, 11/3/90

- 9, Jan Stahle, Missouri State vs. Lincoln, 11/13/76 9, Richard Grote, Missouri State vs. Washburn, 9/12/92
- 9, Brian Long, Missouri State vs. Drake, 11/3/01 9, Nathan Stokes, Missouri State vs. Indiana St., 10/27/07

Longest Punt

89. Mike Scifres, Western Illinois vs. Missouri State, 10/14/00 89, Mike Scifres, Western Illinois vs. Miss Longest Punt Return 93, Patrick Plott, Jacksonville State vs. Missouri State, 11/18/95 (TD) Longest Interception Return 100, Caleb Schafflizel, Missouri State vs. North Dakota State, 11/3/12 (TD) 83, Morris Cannon, Evangel vs. Culver-Stockton, 9/21/96 (TD)

Longest Kickoff Return 103, Cornelius Perry, Missouri State vs. SEMO, 10/16/85 (TD)

Longest Fumble Return

97, Warren Reed, Texas Southern vs. Missouri State, 9/11/99

Note - Evangel University used Plaster for its home games from 1988-2000.

Caleb Schaffitzel's 100-yard interception return against North Dakota State in 2012 marked the longest in the history of Robert W. Plaster Stadium.



23 1983

22, 1980 21, 1993

20, 1989

Blocked Kicks

- 11, 1978
- 11, 1989 7. 1976
- 6, 1975
- 6 1977 6. 1997

TDs on Interceptions, Season

Penalties Assessed, Game

21, vs. Truman St., 9/29/84 18. vs. Southeast Missouri St., 10/24/98

16, vs. Southeast Missouri St., 10/1/83

16, at UNI, 10/3/98

Penalties Assessed, Season

105, 1997

98, 1995

98, 1998

91, 1989 90, 1996

Yards Penalized, Game

197, vs. Truman St., 9/29/84 184, vs. Southeast Missouri St., 10/24/98

166, vs. Lincoln, 9/25/82

146, vs. Tennessee-Martin, 9/20/97

145, vs. Northwest Missouri St., 10/14/79

Yards Penalized, Season

883 1997

Opponent Individual Records

Rushing Attempts

44, Mike Harris, Truman St., 11/11/78

Yards Gained Rushing

314, Herb Donaldson, at Western III., 10/13/07

273, Herb Donaldson, Western Illinois, 10/4/08 272, Pierre Rembert, Illinois State, 11/5/05

259, Nate Anderson, Eastern III., 10/28/72 Passes Attempted

59, Casey Brockman, Murray State, 9/15/12 56, Chris Hegg, at Truman St., 10/5/85

Passes Completed

41, Casey Brockman, Murray State, 9/15/12

35, Wynri Smothers, Central Arkansas, 9/21/13 35, K.D. Humphries, at Murray State, 9/10/16

35, Isaac Harker, at Indiana State, 10/1/16

Yards Gained Passing 570, Casey Brockman, at Murray State, 10/9/10

521. Drew Lock, at Missouri, 9/2/17 486, Sean Payton, Eastern Illinois, 10/27/84

Touchdown Passes 7, Drew Lock, at Missouri, 9/2/17

Pass Receptions

15, Jordy Nelson, at Kansas State, 9/15/08 13. Kasev Dunn, Idaho, 11/24/90

13, Sam Logan, Indiana State, 10/29/05 Yards Gained, Pass Receptions

284, Lennie Johnson, at Arkansas St., 11/8/97

Offensive Plays Run

69, Casey Brockman, Murray State, 9/15/12 66, Chris Hegg, at Truman State, 10/5/85

Yards Gained, Total Offense

586, Casey Brockman, at Murray State, 10/9/10 515, Drew Lock, at Missouri, 9/2/17

498, Sean Payton, Eastern Illinois, 10/27/84 **Touchdowns Scored**

6, Pierre Rembert, Illinois State, 11/5/05

5, Marcus Harris, at Murray State, 10/9/10

5, Walter Powell, at Murray State, 9/14/13

5, Dominique Dafney, vs. Indiana State, 11/23/19 4, Mark Ross, at Northeastern Okla., 9/29/79

4, Aaron Stecker, at Western III., 10/25/97 4, Tatum Bell, at Oklahoma St., 9/13/03

4, Sha-Ron Edwards, Illinois St., 11/8/03 4, Travis Glasford, at Western Illinois, 11/15/03

Herb Donaldson, Western Illinois, 10/4/08

4, Ashton Leggett, at Illinois State, 9/25/10 4, Aaron Bailey, vs. Northern Iowa, 11/14/15

4, Mikey Daniel, vs. South Dakota St., 10/21/17 Points Scored

36, Pierre Rembert, Illinois State, 11/5/05 30, Marcus Harris, at Murray State, 10/9/10

30, Walter Powell, at Murray State, 9/14/13

30, Dominique Dafney, vs. Indiana State, 11/23/19

- 24, Mark Ross, at Northeastern Okla., 9/29/79 24, Aaron Stecker, at Western III., 10/25/97
- 24, Tatum Bell, at Oklahoma St., 9/13/03 24, Sha-Ron Edwards, Illinois St., 11/8/03
- 24, Travis Glasford, at Western Illinois, 11/15/03 24, Herb Donaldson, Western Illinois, 10/4/08
- 24, Ashton Leggett, at Illinois State, 9/25/10
- 24. Aaron Bailev, vs. Northern Iowa, 11/14/15 24, Mikey Daniel, vs. South Dakota St., 10/21/17

Field Goals Kicked

- 4, Justin Langan, Western Illinois, 11/2/02
- 4, Mackenzie Hoambrecker, UNI, 11/16/02 4, Brian Wingert, UNI, 10/18/03
- 4, Ben Grogan, at Oklahoma State, 9/6/14 4, Matt Adam, vs. Indiana State, 10/3/15
- 4, Easton Stick, at North Dakota State, 11/21/15
- 4, Sam Drysdale, vs. UNI, 11/11/17

4, Hayden Ray, vs. Central Ark., 10/17/20

- **Longest Rushing Play** 95, John Hubert, at Kansas State, 9/1/12 (TD)
- 94, Martin Ruiz, vs. Youngstown St., 11/19/16 (TD) 92, Justice Hill, at Oklahoma St., 8/20/18 (TD)
- 90, Steve Powell, at Truman St., 10/15/77 90, Pedro Bacon, vs. Western Ky., 10/15/88 (TD) 90, LaMichael James, at Oregon, 9/17/11 (TD)

Longest Pass Completion 93, Mike Smith to Carl Boyd, at UNI, 9/27/86

93, Montressa Kirby to Joey Hamilton, at Jacksonville State, 9/6/97

Longest Kickoff Return 100, Aveion Cason, Illinois St., 9/25/99

100, Greg Heaggans, at Kansas, 9/14/02 99, Wesley Eliodor, vs. South Dakota, 9/25/21

98, Walter Powell, at Murray State, 9/14/13 97, Anthony Green, at Western Ky., 10/14/89

Longest Punt Return

93. Patrick Plott. Jacksonville St., 11/18/95

Longest Interception Return 95, Devyn Perkins, at Dixie State, 11/20/21 85, Carl Thacker, at Lincoln, 11/14/81

Longest Fumble Return

97, Warren Reed, Texas Southern, 9/11/99 95. Jim Johnson, at Northwest Mo., 10/14/78

Longest Punt 89, Mike Scifres, Western Illinois, 10/14/00 76, Mike Wood, at Southeast Mo. State, 11/6/76

73, Doug Spada, Southeast Mo. State, 11/10/07

Longest Field Goal

59, Mackenzie Hoambrecker, at UNI, 11/16/02 55. Joe Lopez, Western Illinois, 11/10/98

55, Nico Gualdoni, at Southern Illinois, 11/5/21

Opponent Team Records

First Downs

35, at Missouri, 9/2/17 34, at Tulsa, 9/5/98 **Rushing Attempts**

75, Northwest Missouri St., 10/13/79

Yards Gained Rushing 572, vs. Youngstown State, 11/19/16

508, at Western Illinois, 10/13/07

483, at Arkansas, 9/3/05 479, vs. Kennesaw State, 9/21/19

Passes Attempted 60, Truman St., 10/5/85

60, Murray State, 9/15/12 Passes Completed

42, Murray State, 9/15/12

Yards Gained Passing

570, at Murray State, 10/9/10 521, at Missouri, 9/2/17

Offensive Plays Run 99. Truman St., 10/5/85

99, Murray State, 9/15/12

Yards Gained, Total Offense 816, at Murray State, 10/9/10

815 at Missouri 9/2/17 747, vs. Youngstown State, 11/19/16

732. at Oklahoma State. 8/30/18 688, at Pacific, 9/26/92

Points Scored

150, at Pittsburg State (150-0), 11/28/1912 100, at Arkansas (100-0), 9/30/1911 79, Drury (79-0), 10/25/1912

73, at Southern Illinois (73-26), 10/10/2015 72. at Murray State (72-59), 10/9/2010

72, at Missouri (72-43), 9/2/2017 70, at Arkansas State (70-7), 9/19/2015

2022 Missouri State Football





C

Arthur Briggs Head Coach, 1912-33

Arthur W. Briggs was one of the pioneers of MSU intercollegiate athletics, a man who looked past the obstacles to the formation of the program at a young institution to establish a balanced and competitive program in all areas

He was the first man to serve MSU as its athletic director and held that position form 1912 until 1938. He set the tone for years to come with his belief that the athletic program should be a first-class, quality endeavor. It was under his leadership that MSU came into the reorganized Missouri Intercollegiate Athletic Association in 1924 and won MIAA all-sports honors six times in the next decade.

Briggs was also the head of the physical education department from 1913 until his death on Dec. 20, 1949.

At one time during his career at MSU, he coached every sport the school had. He guided the football Bears for more years and won more games than any other grid coach in MSU history. Briggs piloted the Bruins from 1912 through the 1933 season and had on overall record of 76 victories, 58 losses, and 11 ties in his 20 seasons at the football helm.

Coach Briggs had unbeaten seasons in football in 1914 and 1922. The school's football facility was renamed Briggs Stadium in his honor by the MSU Board of Regents in 1970.





27


Ray Haley Running Back, 1947-51

The standout backfield teammate of John Batten on the MIAA champion football Bears in 1951, "Wrecker" Ray Haley was then on his second conference title team for MSU.

The Springfield Senior High Product started his Bruin career in 1947 and was promptly selected to the all-conference second team at fullback. He was picked to the all-league team in 1948 and was selected the league's most valuable back as he rushed for 716 yards on 111 carries for an average of 6.45 yards a game. He scored eight touchdowns and was a mainstay on Coach Tommy O'Boyle's powerful 9-2 delegation which outscored its opposition 233-75.

The Bears and Maryville tied for the league title and MSU was selected to go on to Mo-Kan Bowl game against Emporia State. Haley scored two touchdowns in that contest as the Bears lost to the Hornets, 34-20.

The popular gridder signed a conference ban on pro baseball players but he returned in 1951 when the ban was lifted. With just a week of preparation before his first action, he teamed with Batten to help the Bears to an uphill battle for a league title tie. He finished the year with five touchdowns and two extra points and was the club's top rusher in a season finale loss to Missouri Valley. He was selected to the All-MIAA second team.






Rich Johanningmeier Tackle, 1960-63, Coach 1976-85

Rich Johanningmeier had a highlysuccessful MSU athletic career as both a player and coach, gaining All-American honors as a football lineman in his playing days and winding up with the second highest victory total on record in his years as the Bears' grid coach.

He came to MSU in 1960 and was a three-year starter for the Bears at both offensive and defensive tackle, gaining MIAA all-conference recognition as a junior and senior.

The St. Louis native was a first team Little All-American selection as a senior and was given the Virgil Cheek Athletic Achievement Award when he graduated in 1964. He was a standout on the unbeaten MSU team of 1963 as the Bears went through the regular campaign at 9-0 to capture the MIAA title and go on to the Mineral Water Bowl game. He briefly played professional football and then began a career of more than 10 years as a college assistant at American International, Vermont and UConn.

Johanningmeier returned to take over as the Bears' head coach in 1976, and, in a 10-year career, posted a mark of 58-44-5 to trail only Briggs in all-time victories among Bears' head coaches. Johanningmeier's Bears had seven winning seasons in his 10-year tenure, including the 1978 and 1979 teams were two of the most potent offensive machines in Bear grid history.






DeAndre Smith
Quarterback, 1987-90

DeAndre Smith was the triggerman of a very potent triple-option offense for the best two MSU football teams of the Bears' Division I FCS era. He led the Bears to Gateway Football Conference championships and NCAA Division I-AA playoff bids 1989 and 1990 under coach Jesse Branch.

The St. Louis native quarterbacked the Bears four years, with his top exploits coming in his final two seasons. MSU finished 10-3 when Smith was a junior and got to the second round of the FCS playoffs. MSU won the league crown outright, turned back Maine in the playoff first round and lost at Stephen F. Austin in the quarterfinals. When Smith was a senior, MSU finished 9-3, losing in the playoff first round to Idaho.

He was a two-time all-league first team guarterback, was the Gateway Offensive Player of the Year as both a junior and senior, and was the Gateway Offensive Player of the Decade for the league's first 10 years of existence. Smith was a consensus I-AA All-America as a senior and started 34 of the 45 MSU games he played. He completed 281 of 493 passes for 4.080 vards and 18 touchdowns with a .570 completion mark. His 405 passing yards in 1990 at Tulsa set an MSU single-game record. He was also a prolific runner, carrying the ball 613 times for 2,276 yards and 40 more touchdowns.









With a major facelift in 2014, Robert W. Plaster Stadium once again ranks among the top FCS facilities in the country as the historic stadium enters its 82nd year as an MSU landmark in 2022.

After unveiling the stadium's new look and pregame tailgating area --BearFest Village -- for the 2014 season, the Bears attracted a record crowd of 18,386 for its season-opening win over North Dakota on Sept. 13. The Bill O'Neill Gateway, grass berm and bronze bear on the north end of the stadium were also installed as part of the renovation.

The most obvious addition to the facility is the imense new structure on the east side of the stadium. The concrete and steel seating area offers accommodations for more than 5,000 in an area that has traditionally been the student side of the stadium. The east side addition also includes game-day locker rooms for the Bears and visiting team, concessions, restrooms, and a party deck that accommodates more than 400 students.

Aesthetics were another key part of the 2014 expansion project that pushed the playing surface to the west and closer to the main side of the stadium and press box. Likewise, the new surface installed over the summer of 2014 -- Sporturf Powerhouse 3C52H -- is a two-and-a-half inch artificial turf that is attractive, functional and state-of-the-art for practice and game use by the football Bears.

Once home to multiple Missouri State athletics teams, Plaster is now used exclusively for football after years of sharing the facility.

In recent years, the stadium has also seen installation of a brand new Musco lighting system, which was brought in for the 2010 season, and the Bancorp South video scoreboard, which was added over the summer of 2008.

The multi-million dollar scoreboard system features a high-quality video system, enhanced graphics package and live scoring and timing capabilities. The Football ProStar LED Video Display has a 4.4 trillion color-capable display; 23mm pixel spacing and 153,600 total red/green/blue LED's. The top of the scoreboard is more than three stories from the surface and extends 40 feet in width.

Between 1987 and 1991, a four-phase expansion of the facility was further enhanced with an August 1991 gift from the Robert W. Plaster Foundation. The expanded facility, formerly known as Briggs Stadium, was known as Robert W. Plaster Sports Complex from 1991 until 2014.

The late Mr. Plaster was chairman of the board of Evergreen Investments LLC, of Lebanon, Mo. The Plaster Foundation has made numerous gifts to support higher education in the Ozarks.

The completion of the renovation, which nearly doubled the seating capacity of the stadium (to 16,300) coincided with the 50th anniversary of the first use of the original stadium.

Renovation was completed and inaugurated on Sept. 14, 1991. The stadium explansion included its first artificial turf in 1987, a new running track in 1988, and student bleacher seating in 1990.

Plaster now has nearly 8,500 seats in the upper deck, 24 skyboxes of 10 seats each and a 40-seat University box. A climate-controlled press box with elevator access sits at the top of the upper deck.

The ground level includes 12 racquetball and handball courts as well as recreational locker rooms and offices. On the second level, behind the skyboxes, one end of the facility includes large locker room space and classrooms, while the other end contains the Plaster Strength Center, a 7,200-square foot intercollegiate athletics weight room. An elevator at the west entrance connects all three levels with the stadium press box level. Postgame press conferences are held in the classrooms on the suite level.

The current version of the stadium's artificial surface is the fourth carpet used at the facility but first dedicated directly to football. The first "BearTurf" was added in 1987, and was replaced in 2000, 2006 and most recently in 2014.

As part of the 1988 upgrade, the east bleachers were moved back, and the north and south walls of the stadium were relocated to accommodate the enlarged track. At the time, the east bleacher upgrades of 1990 brought an additional 2,000 seats, along with additional concession stands, restrooms, ticket booths, and a new student entrance.

Plaster Sports Complex received many enhancements in the 1970s and 1980s, including additions and improvements to seating, press box, concession and restroom facilities. A lighting system, scoreboard and electronic message center were also added for the first time during this era.

Built originally for \$60,000 as a WPA project at the corner of Grand and Kings, Plaster has served as the home to many other MSU teams over the years — including soccer and track. Plaster Stadium has hosted numerous interscholastic and club events, including the 2016 and 2017 MSHSAA Show-Me Bowl championships, as well as MSU and Greenwood classes.

A new state-of-the-art strength and conditioning center was added to the stadium's second floor prior to the 2016 season. The 7,200-square foot facility was funded exclusively through private donations.



Missouri State Annual Attendance Breakdown

					Milooodi i otato Ali	illuul /\	LLUIIUUIIU	o bi oui	AUG WII		
	Home	Home	Home	NCAA		Road	Road	Road		Season	Season
Year	Games	Attendance	Average	Rank	Largest Home Crowd	Games	Attendance	Average	Largest Road Crowd	Total	Average
1972	5	35.200	7.040		10.500 vs. Truman State. 11/4/72	5	35.400	7,080	12.500 at Illinois State. 9/30/72	70.600	7.060
1973	5	36,000	7,200		10,000 vs. Southeast Missouri, 10/6/73	5	22,500	4,500	9,000 at Central Missouri, 10/13/73	58,500	5,850
1974	5	40,600	8,120		9,600 vs. Missouri Southern, 10/5/74	5	38,000	7,600	12,000 at Northwest Missouri, 10/26/74	78.600	7,860
1975	5	33,500	6,700		10,000 vs. Northwest Missouri, 10/25/75	6	29,500	4.916	11,500 at Central Missouri, 10/11/75	63.000	5,727
1976	6	31,100	5,183		10,700 vs. Missouri Southern, 10/2/76	5	28,400	5,680	9,000 at Southeast Missouri, 11/6/76	59,500	5,409
1977	5	38,500	7,700		10,000 vs. Missouri S&T, 10/22/77	5	11,400	2,280	3,000 at Truman State, 10/15/77	49,900	4,990
1978	5	36.400	7,780		10,500 vs. Lincoln, 10/7/78	6	31.000	5,167	10,000 at Northwest Missouri, 10/14/78	67.400	6,127
1979	6	37,700	6,283		7,400 vs. Harding, 9/22/79	5	16,400	3,280	6,000 at Northeastern Okla., 9/29/79	54,100	4,918
1980	5	25.653	5,131		7,600 vs. Missouri Southern, 9/6/80	6	39,111	6,519	13.111 at Northern Iowa. 10/25/80	64.764	5,888
1981	4	22,200	5,550		7,000 vs. Wissouri Southern, 9/0/00 7,000 vs. Harding, 9/19/81	6	28,735	4,789	9,300 at Western Illinois, 9/26/81	50,935	5,094
1982	5	25,600	5,120		7,000 vs. Harding, 9/19/01 7,200 vs. Central Missouri, 10/9/82	6	44,115	7,353	11,715 at Northern Iowa, 9/11/82	69.715	6,338
1983	4	23,450	5.863		7,700 vs. Southern Illinois, 10/15/83	7	46.150	6,593	12,863 at Murray State, 10/8/83	69,600	6,327
1984	5	24,755	4.951		7,700 vs. Southern Illinois, 10/15/65 7.018 vs. Eastern Illinois, 10/27/84	5	33.000	6.600		67.755	5.776
1985	5 5	33,409	6,682			6	38,506		10,100 at Northern Iowa, 9/22/84	71.915	6,538
1986	5 5	26,658	5,332		7,800 vs. Murray State, 10/26/85 7,808 vs. Western Illinois, 9/20/86	5	48.363	6,417 9,673	12,202 at Drake, 8/31/85 20,000 at Jackson State, 10/11/86	71,915 75.021	7,502
	5 5					6	46,363 58,955			93,163	
1987	5 5	34,208	6,842		8,105 vs. Indiana State, 10/3/87			9,826	13,780 at Louisiana Tech, 11/14/87		8,469
1988		34,069	6,814		8,059 vs. Western Kentucky, 10/15/88	5	52,252	10,450	12,200 at Northwestern State, 9/3/88	86,321	8,632
1989	6	48,175	8,029		9,148 vs. Alcorn State, 10/28/89	7	60,755	8,679	10,843 at Western Illinois, 9/16/89	108,930	8,379
1990	6	58,111	9,685		10,721 vs. Western Illinois, 10/27/90	6	82,176	13,696	22,590 at Tulsa, 9/8/90	140,287	11,691
1991	5	58,603	11,721		15,579 vs. McNeese State, 9/14/91	6	85,811	14,302	31,124 at Tulsa, 8/31/91	144,414	13,219
1992	5	60,639	12,128	29th	14,356 vs. Eastern Illinois, 10/24/92	6	78,151	13,025	21,856 at Tulsa, 10/10/92	138,790	12,617
1993	6	57,647	9,608		12,442 vs. Southeast Missouri, 9/4/93	5	66,834	13,367	40,104 at Oklahoma State, 9/11/93	124,481	11,316
1994	6	53,577	8,930	53rd	14,220 vs. North Texas, 9/10/94	5	53,089	10,618	17,349 at Tulsa, 11/12/94	106,666	9,697
1995	6	65,467	10,911	31st	13,794 vs. McNeese State, 9/2/95	5	64,385	12,877	37,350 at Oklahoma State, 9/16/95	129,852	11,805
1996	5	65,905	13,181	14th	15,878 vs. Western Illinois, 11/2/96	6	78,479	13,080	33,500 at Oklahoma State, 8/31/96	144,384	13,126
1997	6	77,698	12,950	11th	16,672 vs. Pittsburg State, 8/28/97	5	55,776	11,152	14,023 at Jacksonville State, 9/6/97	133,474	12,134
1998	6	57,874	9,646	39th	13,580 vs. Harding, 9/12/98	5	63,940	12,788	24,332 at Tulsa, 9/5/98	121,814	11,074
1999	6	72,590	12,098	24th	15,547 vs. Northern Iowa, 10/16/99	5	54,969	10,994	25,007 at Tulsa, 9/4/99	127,559	11,596
2000	6	63,563	10,594	30th	15,647 vs. Missouri Southern, 9/9/00	5	89,465	17,893	53,946 vs. Arkansas (at Little Rock), 9/2/00	155,028	14,093
2001	5	50,055	10,011	34th	13,662 vs. Indiana State, 10/20/01	6	77,785	12,964	37,500 at Kansas, 9/1/01	127,850	11,622
2002	6	54,598	9,100	33rd	13,002 vs. Western Kentucky, 10/19/02	5	66,900	13,380	40,500 at Kansas, 9/14/02	121,498	13,380
2003	5	46,795	9,359	40th	14,911 vs. Northern Iowa, 10/18/03	6	93,705	15,618	42,152 at Oklahoma State, 9/13/03	140,500	12,773
2004	7	66,881	9,554	32nd	15,122 vs. Southern Illinois, 10/23/04	4	39,121	9,780	17,980 at Tulsa, 9/25/04	106,002	9,637
2005	5	53,302	10,660	25th	13,025 vs. Indiana State, 10/29/05	5	115,235	23,047	66,424 at Arkansas, 9/3/05	168,537	16,853
2006	6	60,270	10,045	34th	12,275 vs. Youngstown State, 9/30/06	5	79,816	15,963	41,393 at Oklahoma State, 9/2/06	140,086	12,735
2007	6	62,841	10,473	31st	12,084 vs. Central Arkansas, 9/22/07	5	94,511	18,902	46,825 at Kansas State, 9/15/07	157,352	14,304
2008	5	44,790	8,958	42nd	13,020 vs. Western Illinois, 10/4/08	6	86,093	14,349	43,388 at Oklahoma State, 9/13/08	130,883	11,898
2009	6	57,417	9,570	39th	15,038 vs. Nothern Iowa, 9/26/09	5	111,415	22,283	55,572 vs. Arkansas (at Little Rock), 9/5/09	168,832	15,348
2010	5	45,138	9,028	39th	13,489 vs. Youngstown State, 10/2/10	6	87,705	14,618	48,672 at Kansas State, 9/11/10	132,843	12,077
2011	4	43,217	10,804	31st	14,827 vs. Northern Iowa, 10/1/11	7	191,097	27,300	70,607 at Arkansas, 9/3/11	234,314	21,301
2012	5	43,549	8,710	47th	10,076 vs. Western Illinois, 10/27/12	6	134,730	22,455	50,007 at Kansas State, 9/1/12	178,279	16,207
2013	6	52,198	8,700	36th	12,312 vs. South Dakota St., 10/19/13	6	112,465	18,744	64,201 at Iowa, 9/7/13	164,663	13,722
2014	5	58,324	11,665	18th	18,386 vs. North Dakota, 9/13/14	7	107,482	15,355	51,562 at Oklahoma State, 9/6/14	165,806	13,817
2015	5	50,182	10,036	27th	17,835 vs. Chadron State, 9/12/15	7	93,673	18,735	41,730 at Memphis, 9/5/15	143,855	13,078
2016	5	50,485	10,097	27th	13,487 vs. Southern Illinois, 10/29/16	6	93,604	15,601	51,686 at Kansas State, 9/24/16	134,089	12,189
2017	5	41,973	8,395	37th	13,648 vs. Murray State, 9/16/17	6	98,894	16,482	50,131 at Missouri, 9/2/17	140,867	12,806
2018	6	44,432	7,405	34th	12,224 vs. Illinois State, 9/29/18	5	82,857	16,571	50,103 at Oklahoma State, 8/20/18	127,289	11,572
2019	5	32,248	6,450	64th	11,421 vs. Kennesaw State, 9/21/19	6	57,417	9,570	18,746 at Tulane, 9/14/19	89,665	8,151
2020-2	21 4	15,165	**3,791	17th	5,489 vs. Central Arkansas, 10/17/20	6	31,854	**5,309	22,700 at Oklahoma, 9/12/20	47,019	4,702
2021	6	60,938	10,156	15th	14,336 vs. Indiana State, 10/16/21	6	102,195	17,032	50,807 at Oklahoma State, 9/4/21	163,133	13,594
		•	· · · · · · · · · · · · · · · · · · ·		*				<u> </u>		


Ton Seasons - Home Attendance Avn

TOP COUC			unoo /11g.	
Avg.	Net	G	Year	NCAA
13,181	65,905	5	1996	14th
12,950	77,698	6	1997	11th
12,128	60,639	5	1992	29th
12,098	72,590	6	1999	24th
11,721	58,603	5	1991	

Arthur Briggs

The MSU football facility was known as Briggs Stadium from 1970 until 1991 in honor of MSU athletics pioneer Arthur W. Briggs. When the Missouri State Board of Gov-

ernors renamed the stadium Plaster Field in 1991, the Board voted to perpetuate the memory of Briggs by changing the name of Belmont Street, just west of the stadium, to Briggs Street; by installing a bust of Briggs at the stadium entrance; by establishing an endowed scholarship fund in his name; and by establishing



the Arthur Briggs Award, to be given annually to the top scholar-athlete on the MSU football team.

The first Missouri State athletics director, Briggs held that post from 1912 to 1938 and was physical education department head until he died in 1949. Briggs is the winningest coach in MSU football history, posting a 76-58-11 mark as field boss of the grid Bears from 1912 to 1933. Briggs guided the Bears to unbeaten state title years in 1914 at 6-0 and in 1922 at 7-0. At various times, he coached every sport MSU had, including posting a 105-32 basketball record from 1913 to 1923 in the years when the Bears dominated the "old MIAA." Mr. Briggs went into the MSU Athletics Hall of Fame in 1978 and was one of the charter inductees into the MSU Wall of Fame in 2002

MSU All-Time Top Home Crowds vs. North Dakota (9/13/14)+

17,835 16,672 15,878	vs. Chadron State (9/13/14)+vs. Chadron State (9/12/15)+vs. Pittsburg St. (8/28/97)+vs. Western Illinois (11/2/96)* vs. Missouri Southern (9/9/00)+
15,579 15,547 15,537	vs. Northern Iowa (11/1/97)* . vs. McNeese State (9/14/91)+ vs. Northern Iowa (10/16/99)* vs. South Dakota (10/18/14)* vs. Southern Illinois (10/23/04)*
15,038 15,005 14,911 14,906	vs. Truman State (9/14/96)+ vs. Northern Iowa (9/26/09) vs. Illinois State (9/25/99) .vs. Northern Iowa (10/18/03)* .vs. Southern Illinois (10/5/96) es Homecoming, **Limited COVID capacity

MSU All-TIME I	IOD FOOTDAII CROWAS
70,607 66,424 64,201 58.847	at Arkansas, 9/3/11 at Arkansas, 9/3/05 at Iowa, 9/7/13 at Oregon, 9/17/11 .vs. Arkansas, 9/5/09 (at Little Rock)
51,686 51,562 50,807	vs. Arkansas, 9/2/00 (at Little Rock)
50,007 48,672 47,553	
42,152 41,730	
40,104 37,500 37,350 33,500	

Year-By-Year at Plaster Stadium

Year	Record	Pct.		Record	Pct.
1941	7-1-0	.875	1983	3-1-0	.750
1942	2-3-1	.417	1984	3-1-1	.700
1945	3-0-1	.875	1985	2-2-1	.500
1946	1-4-0	.200	1986	0-5-0	.000
1947	4-1-1	.755	1987	3-2-0	.600
1948	6-0-0	1.000	1988	3-2-0	.600
1949	3-1-1	.700	1989	6-0-0	1.000
1950	2-1-2	.600	1990	5-1-0	.833
1951	4-2-0	.667	1991	4-1-0	.800
1952	2-3-0	.400	1992	5-0-0	1.000
1953	3-3-0	.500	1993	5-1-0	.833
1954	1-3-0	.250	1994	2-4-0	.333
1955	2-2-1	.500	1995	2-4-0	.333
1956	1-3-0	.250	1996	3-2-0	.600
1957	2-3-0	.400	1997	3-3-0	.500
1958	0-3-0	.000	1998	3-3-0	.500
1959	2-3-0	.400	1999	4-2-0	.667
1960	0-3-0	.000	2000	4-2-0	.667
1961	2-3-0	.400	2001	3-2-0	.600
1962	3-0-1	.875	2002	3-3-0	.500
1963	6-0-0	1.000	2003	3-2-0	.600
1964	4-1-0	.800	2004	5-2-0	.714
1965	4-1-0	.800	2005	4-1-0	.800
1966	4-1-0	.800	2006	2-4-0	.333
1967	0-5-0	.000	2007	5-1-0	.833
1968	2-2-0	.500	2008	1-4-0	.200
1969	0-7-0	.000	2009	3-3-0	.500
1970	0-5-0	.000	2010	5-0-0	1.000
1971	1-3-1	.300	2011	0-4-0	.000
1972	2-3-0	.400	2012	2-3-0	.400
1973	2-3-0	.400	2013	3-3-0	.500
1974	5-0-0	1.000	2014	2-3-0	.400
1975	3-2-0	.600	2015	1-4-0	.200
1976	3-3-0	.500	2016	2-3-0	.400
1977	4-0-1	.900	2017	2-3-0	.400
1978	4-1-0	.800	2018	3-3-0	.500
1979	4-2-0	.667	2019	0-5-0	.000
1980	3-2-0	.600	2020-21	2-2-0	.500
1981	2-2-0	.500	2021	5-1-0	.833
1982	3-2-0	.600	[
Dohoi	+ I// Diactor 9	Stadium has been	the home of Mi	ccouri State	football ci

Robert W. Plaster Stadium has been the home of Missouri State football since 1941. The 2022 campaign is the Bears 80th season in Plaster as MSU didn't field a football team for two seasons during World War II.

MSU football moved to its present site in 1930, ten years before the current stadium was constructed prior to World War II. Before then, the Bears practiced and played games in an area on the northwest corner of the existing campus where Freudenberger House now stands. MSU has a 222-179-12 record for 413 games in Plaster. The Bears have been perfect at home six times, and the club's longest home win streak is 20 games, compiled between 1938 and 1941.





MSU's history of producing pro football talent dates back to 1945 and extends to today with three NFL Draft selections in the last dozen years -- Clay Harbor to the Philadelphia Eagles in 2010, David Arkin to the Cowboys in 2011 and Eric Johnson to the Colts in 2022.

Harbor played seven seasons in the NFL with 114 career receptions in stints with the Eagles, Jaguars, Patriots, Lions and Saints. Meanwhile, Arkin played six seasons in the NFL with the Cowboys, Dolphins and Rams.

In 2022, Johnson was drafted as the sixth pick of the fifth round by the Colts, going as the 159th overall draft selection.

Nine additional Bears have earned undrafted free agent contracts over the last 13 seasons with Malik Earl signing with the Dallas Cowboys in 2018, Dylan Cole signing with the Houston Texans immediately after the 2017 Draft and Gannon Sinclair signing with the Arizona Cardinals in 2015. Other recent free agent signees include Anthony Grady (Jets) in 2014; 2013 addition Randy Richards (Chargers); 2011 professionals Jermaine Saffold (Browns) and Chris Douglas (Bills); and 2010 rookies Kolby Hurt (Saints) and Jake Duron (Jets).

Cole played 37 games with the Houston Texans from 2017-20. racking up 67 total tackles in that span before spending the 2021 season with the Tennessee Titans and seeing action in seven contests.

Likewise, many Bears in recent years have enjoyed extended careers in the Arena Football League and Indoor Football League (IFL), including Jake Duron, Cody Kirby and Tevan Ferguson. Steve Watson appeared in Arena Bowl XXII in 2008 for the San Jose SaberCats. A two-time All-MVFC

> standout (2003-04), Watson

tackles at MSU

and played for

the Columbus

Destroyers and

Louis played 10

nati Bengals from

Tulsa Talons.

Brad St.

seasons with

the Cincin-

posted 238

Bears All-Time NFL Longevity

Seasons Player (Career)

- Jason Whittle (1998-2008)**
- 10 Brad St. Louis (2000-09)
- Clay Harbor (2010-16)**
- Tom Mullen (1974-78)*** 5
- Dylan Cole (2017-21)
- David Arkin (2012-16)
- Charlie Mitchell (1945-46)
- Bob Dees (1952)*
- Mike Murphy (1979)
- Keith Williams (1986)
- Steve Ache (1987)

2000-09. He starred for MSU at tight end from 1996-99 and played in both the East-West Shrine Game and Hula Bowl after his senior season prior to being drafted by the Bengals. He operated as the Bengals' regular long snapper seven seasons with additional work at tight end.


Former Bear Jason Whittle played 11 NFL seasons from 1998-2008. He signed a free agent contract in the 2003 offseason with then-Super Bowl champion Tampa Bay after five years with the New York Giants. He returned to the Giants in 2004 and moved to the Minnesota Vikings for the 2006 campaign before joining the Bills in 2007. A standout lineman at MSU from 1994-97, Whittle signed a free agent contract with the Giants in 1998. He became the first MSU Bear to appear in the NFL title game when he saw action in the 2001 Super Bowl with the Giants.

Cornerback Darren Barnett, an all-conference performer as a junior at Missouri State in 2004, was among the Valley and NCAA leaders in interceptions, rejoined the New York Giants for a second year in 2008 after working on the Giants' developmental squad during 2007.

Adrion Smith played 12 seasons in the CFL with his last 10 seasons in Toronto. He was a four-time CFL all-star, posted 51 career interceptions and helped the Argonauts to CFL Grey Cup Championships in 1997 and 2004. He was a four-year starter at MSU from 1990-93 and the MVFC all-time leader in interceptions with 24.









Bears in Pro Football

	Nativiiai fuutbaii League
1945	E Charlie Mitchell, Chicago Bears
1951	OC Henry May, Chicago Cardinals
1952	OT Bob Dees, Los Angeles Rams
1953	OT Paul Mullins, New York Giants
1957	OC Ben Koeneman, San Francisco 49ers
1958	OT Bill Kaczmarek, San Francisco 49ers
1961	OT Glenn Sowder, Denver Broncos
1964	OT Rich Johanningmeier, Houston Oilers
1966	DT Pat Talburt, Kansas City Chiefs
1968	OT Sam McDowell, Miami Dolphins
1974	OT Tom Mullen, New York Giants
	FB Tom McIntyre, Houston Oilers
	RB Fred Tabron, Minnesota Vikings
1975	TE Bob Grana, St. Louis Cardinals
1978	DT Dennis Heim, New York Giants
1979	LB Mike Murphy, Houston Oilers
	DB Tim Ries, Houston Oilers
	K Jan Stahle, Houston Oilers
	LB Chris Sella, New Orleans Saints
1983	FB John Finders, Dallas Cowboys
1985	FS Mike Armentrout, Kansas City Chiefs
	DT Rick Fulton, New York Giants
1986	HB Keith Williams, Atlanta Falcons
	OT Brad Sellenriek, Green Bay Packers
1987	LB Steve Ache, Minnesota Vikings
1988	LB Matt Soraghan, Green Bay Packers
1991	FB Eric Jenkins, Miami Dolphins
	OG Chris Reed, Chicago Bears

1992 FS Marcus Shipp, Cincinnati Bengals1993 DE Rick Perry, Detroit Lions

1998

CB Adrion Smith, Cleveland Browns
DT Mike Miano, Chicago Bears
K Wayne Boyer, San Diego Chargers
OT Brad Kubik, Kansas City Chiefs
OT Jason Whittle, New York Giants
TE Brad St. Louis, Cincinnati Bengals
LB John Eskridge, New England Patriots
K Travis Brawner, Green Bay Packers
DT Luis Almanzar, Pittsburgh Steelers
OG James Broyles, Kansas City Chiefs
FB Demetrius Smith, New Orleans Saints
FB Nate Schurman, New Orleans Saints
S Kailan Williams, St. Louis Rams
CB Darren Barnett, New York Giants
TE Clay Harbor, Philadelphia Eagles 2001

CB Darren Barnett, New York Giants
TE Clay Harbor, Philadelphia Eagles
OL David Arkin, Dallas Cowboys
LB Kolby Hurt, New Orleans Saints
OL Jake Duron, New York Jets
WR Jermaine Saffold, Cleveland Browns
RB Chris Douglas, Buffalo Bills
OL Randy Richards, San Diego Chargers
DL Anthony Grady, New York Jets
TE Gannon Sinclair, Arizona Cardinals
LB Dylan Cole, Houston Texans

2012

2015

LB Dylan Cole, Houston Texans WR Malik Earl, Dallas Cowboys 2017 2018 DL Eric Johnson, Indianapolis Colts

Canadian Football League

S Joe Kubik, Ottawa Roughriders LB Ken Braden, Ottawa Roughriders CB Karl Anthony, Calgary Stampeders RB Phillip Collins, Calgary Stampeders

DE Michael Fox, Calgary Stampeders

1994

QB DeAndre Smith, Calgary Stampeders
QB Phil Johnson, British Columbia Lions
CB Adrion Smith, Hamilton Tiger Cats
LB DeLaun Fowler, Ottawa Roughriders
TB Eddie Linscomb, British Columbia Lions
S Mike Radon, Hamilton Tiger Cats
QB Cody Kirby, Edminton Eskimos
OL Randy Richards, Winnipeg Blue Bombers
DB Titus Wall, Calgary Stampeders 2003

2007

2021

Arena/Indoor Football Leagues
LB Steve Ache, Pittsburgh Gladiators
WR Tacoma Fontaine, Austin Wranglers
LB Corky Martin, Tulsa Talons
WR Jeff Hewitt, Quad Cities Steamwheelers
DT Luis Almanzar, Los Angeles Avengers
DT Jimmy Williams, San Diego Riptide
OC Brad Durham, Peoria Pirates
WR Steven Rush, Memphis Xplorers
LB Steve Watson, San Jose SaberCats
DB Greg Lovely, San Jose SaberCats
OL Jake Duron, Georgia Force
QB Cody Kirby, Chicago Slaughter
DL Tevan Ferguson, Sioux Falls Storm
RB, Tobias Little, Arizona Rattlers 1987 2000

2000

2000 2002

2005 2005

2007

2008

2013

United States Football League

LB Mike Murphy, Birmingham Stallions FB Bill Hedgepath, Tampa Bay Bandits DB Chris Sella, Oakland Invaders

DE Darrin Newbold, Oklahoma Outlaws LB John Harvey, Oklahoma Outlaws Players listed with original-signing team

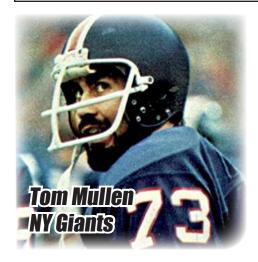
Bears in the NFL Draft

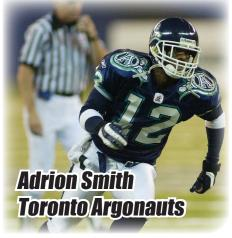
Year	Rd.	Pick	Overall	Player
1951	17	4	199	Henry May (OC)
1952	18	12	217	Bob Dees (T)
1958	25	10	299	Bill Kaczmarek (OC)
1968	9	7	226	Sam McDowell (T)
1968	16	19	427	Pat Talbert (DT)
1974	2	2	28	Tom Mullen (OG)
1974	7	25	181	Fred Tabron (RB)
1978	11	8	286	Dennis Heim (DT)
1979	6	22	159	Mike Murphy (LB)
1979	7	6	171	Tim Ries (DB)
1983	7	22	190	Darrin Newbold (LB)
1985	9	13	237	Mike Armentrout (DB)
1986	6	21	159	Keith Williams (RB)
1997	7	9	210	Mike Miano (DT)
2000	7	4	210	Brad St. Louis (TE)
2010	4	27	125	Clay Harbor (TE)
2011	4	13	110	David Arkin (OL)
2022	5	6	159	Eric Johnson (DL)

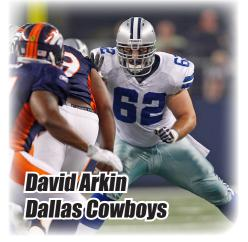
Team

Chicago Cardinals Los Angeles Rams San Francisco 49ers Miami Dolphins Kansas City Chiefs New York Giants Minnesota Vikings New York Giants **Houston Oilers** Houston Oilers New York Jets Kansas City Chiefs Atlanta Falcons Chicago Bears Cincinnati Bengals Philadelphia Eagles Dallas Cowbovs Indianapolis Colts











Recent Homecoming Summaries

SEMO 13, Bears 6 - TB Rick Attig's two touchdowns lead SEMO to win in in MIAA opener.

1974

Bears 37, Central Missouri 26 - Kent Stringer completes first 10 passes of afternoon; FB Dave Preston rambles for three Bears touchdowns in offensive burst

1975

Bears 25, Northwest Missouri 21 - Bob Blakely collects game-winning 54-yard pass from Kent Stringer with 49 seconds left.

Missouri Southern 27, Bears 13 - Lions backs Larry Barnes and Rusty Shelley combine for 228 air yards in MSU setback.

1977

Bears 26, Missouri S&T 17 - QB Mitch Ware completes 11 of his 19 passes; SE Tom Hamilton catches nine throws for 175 yards as Bears claim league victory.

1978

Bears 68, Lincoln 17 - Bears punch up school-record 636 total yards, including 474 yards rushing in rout of Blue Tigers.

Bears 27, Missouri S&T 3 - Mark Daniels runs for two touchdowns in ground battle to maintain his national scoring lead in Bears win over Miners.

1980

Bears 21, Central Missouri 14 - Mike Royle, John Gianini, Steve Newbold collect touchdowns in win over Mules

1981

UNI 20, Bears 17 - UNI gets 74-yard touchdown pass to WR Kirk Hobbs with 1:18 left in fourth quarter to avert upset from pesky Bears.

Bears 21, Central Missouri 3 - Keith Williams runs for two touchdowns in fourth quarter to break open close game as Bears get past Mules again.

1983

Southern Illinois 24, Bears 6 - Bears stay within 7-6 at half against eventual NCAA FCS national champions, but falter late in the game

Bears 29, Eastern Illinois 28 - Greg Arterburn gets touchdown run and HB Dave Cummings dives into end zone corner pylon with two-point PAT with 41 seconds left.

1985

Murray State 36, Bears 21 - Racers punch up 29 points in the span of just over six minutes of third period to overtake Missouri State halftime advantage.

1986

Eastern Illinois 34, Bears 20 - League champs prevail after upset-minded Bears lead in third quarter of league contest.

1987

Bears 31, Illinois State 15 - A 17-point MSU fourth quarter gives cushion to MSU comeback win. Ken Braden pass interception late ends Redbird upset bid.

1988

Bears 41, Eastern Illinois 21 - Phillip Collins sprints to 53-yard punt return for touchdown. Two pass interceptions by CB Craig Phillips key MSU win.

1989

Bears 42, Illinois State 7 - QBs DeAndre Smith and Paul Carney run for 216 yards, and combine to score five Bears touchdowns.

1990

Bears 35, Western Illinois 14 - Four second-half touchdowns snap 7-7 halftime tie as Bears maintain lofty national ranking.

Bears 68, Indiana State 19 - Bears punch up 27 points in first quarter and expand margin to 47-0 by halftime in rout of MVFC foes Sycamores.

1992

Bears 13, Eastern Illinois 10 - Third-quarter FG by Richard Grote snaps 10-10 halftime deadlock as Bears claim win in defensive standoff. 1993

Bears 24. Jacksonville State 7 - Bears defense stifles Gamecocks after Missouri State takes 17-0 halftime lead in non-conference battle.

Liberty 27, Bears 19 - Jeremy Hoog's 375-yard passing game is offset by Bears turnovers as visitors from Virginia pull out late decision.

1995

UNI 19, Bears 17 - UNI field goal as time expires in fourth period squelches late Missouri State touchdown pass as Panthers' capitalize on late-game pass interference penalty.

1996

Western Illinois 23. Bears 17 - Bears take 17-14 lead at half, but can't hold off Leathernecks down the stretch in costly setback.

UNI 23, Bears 22 - Bears come back from a two-touchdown deficit, but miss game-tying PAT kick with five minutes left in final period for fourth straight Homecoming loss.

Bears 45, SEMO 10 - MSU gets 271 yards, three touchdowns passing from QB Derek Jensen to blow open non-conference game with 21-point third quarter.

1999

UNI 29. Bears 17 - Panthers blow open game after a 10-10 halftime tie with 19 unanswered points in the third period in tough league decision.

Bears 27, Southern Illinois 9 - MSU blows open close game with 24 points in fourth

Indiana State 25, Bears 19 - Sycamores battle back to overcome a 19-7 deficit and beat Bears in last period. Potential MSU game-winner nullified when receiver catches pass on end line on final possession of the game.

2002

Western Kentucky 31. Bears 7 - Eventual FCS national champs roll over Bears in second

UNI 26, Bears 20 - Early interception TDs give Panthers lead Bears can't overcome.

2004

Southern Illinois 27, Bears 3 - Top-ranked Salukis steamroll Bears with bruising ground

2005

Bears 31. Indiana State 27 - Bears get game-winning touchdown on pass from QB A.J. Porter to WR Kaya Farris with 28 seconds left in see-saw conference matchup

2006

Southern Illinois 27, Bears 17: Nationally-ranked Salukis overcome an early 10-3 Bears' lead with two TDs in last five minutes of second period.

Bears 63, Indiana State 7 - Bears roll to three touchdowns in each of first three quarters as balanced ground-air attack behind QB Cody Kirby gives MSU its second league win.

2008

Baers 42, Youngstown State 28 - Bears get two rushing touchdowns and 183 total yards from quarterback Cody Kirby, while Kingjack Washington rushes for 133 yards.

2009

Illinois State 24, Bears 14 - Redbirds hold MSU scoreless in second half and amass 311 yards. Bears get 20 tackles by Antoine Wilkinson and 248 passing yards from Kirby.

Bears 31, Western Illinois 28 - Bears topple No. 18 Leathernecks, an eventual NCAA playoff team. MSU tallies 508 total yards including 165 and 130 rushing yards from Chris Douglas and Stephen Johnston, respectively

South Dakota State 43, Bears 36 (20t) - Bears miss a 35-yard field goal late in regulation and score first in overtime, only to spoil a 451-yard day in a double-overtime loss.

2012

Bears 42, Western Illinois 3 - MSU reels off its third win in a row behind three first-half TD passes by Kierra Harris and a stubborn defense that surrenders just 224 yards.

Bears 35, South Dakota State 21 - A 69-yard touchdown run by Ashton Glaser late in the fourth quarter seals MSU's first-ever win over Jackrabbits. Bears rushed for 352 yards

2014

Bears 31, South Dakota 12 - Bears rush for season-high 288 yards, including 242 yards total offense by QB Kierra Harris.

Illinois State 38, Bears 2 - Freshman Jason Randall rushes for 62 yards and snags three receptions vs. No. 4-ranked Redbirds.

Western Illinois 38, Bears 35 - Bears rally from 31-14 deficit late, but surrender gamewinning TD with 43 seconds left. Brody Lambert passes for school record 5 TD passes.

2017

Bears 59, Indiana State 20 - MSU rolls up 624 yards of total offense -- 385 by QB Peyton Huslig -- in landslide win.

Western Illinois 31, Bears 14 - Leathernecks hold MSU to 283 yards, while rolling up a season-high 563 yards of offense themselves 2019

UNI 29, Bears 6 - UNI posts 19-point second quarter after two key Bear turnovers. MSU defense allows just two third-down conversions on 14 tries vs. No. 11 Panthers. 2020-21

UCA 33. Bears 24 - Six Bears turnovers lead to 24 UCA points in only home game of the fall portion of split-season schedule. Jeremiah Wilson posts 100 yards on 13 carries.

2021 Bears 37, Indiana State 7 - Bears build 24-0 lead in first half and roll up 21 first downs and

442 total yards in an efficient performance. Jason Shelley passes for 225 yards, 3 TD's.

Note - MSU Homecoming began in 1921.

BEARS ALL-AMERICANS



