

GAME INFORMATION

Date: Saturday, Dec. 9, 4:00 p.m. ET Site: Athens, Ohio/Convocation Center Live stats: HerdZone.com Live video: ESPN+ Radio: Thundering Herd IMG Sports Network Steve Cotton (PxP), Charlie Hagley (color) Twitter: @Herd_MBB Instagram: @HerdMBB

SCHEDULE

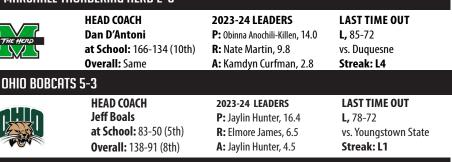
11/6	QUEENS	W, 89-73	ESPN+
11/10	vs. Radford	L, 66-62	ESPN+
11/19	vs. Utah State	L, 83-60	FloHoops
11/20	vs. FIU	W, 80-69	FloHoops
11/21	vs. Oakland	L, 78-71	FloHoops
11/24	at No. 16/16 Kentucky	L, 118-82 SI	EC Network
12/2	MIAMI (OH)	L, 79-74	ESPN+
12/6	DUQUESNE	L, 85-72	ESPN+
12/9	at Ohio	4 p.m.	ESPN+
12/13	at Toledo	7 p.m.	TBD
12/16	UNCG	7 P.M.	ESPN+
12/18	BLUEFIELD	7 P.M.	ESPN+
12/21	UNCW	7 P.M.	ESPN+
12/30	LOUISIANA*	7 P.M.	ESPN+
1/3	at ULM*	7:30 p.m.	TBD
1/6	at Texas State*	5 p.m.	TBD
1/10	GEORGIA SOUTHERN*	7 p.m.	ESPN+
1/13	SOUTH ALABAMA*	7 p.m.	ESPN+
1/18	at Old Dominion*	7 p.m.	TBD
1/20	at James Madison*	6 p.m.	TBD
1/24	GEORGIA STATE*	7 P.M.	ESPN+
1/27	SOUTHERN MISS*	7 P.M.	ESPN+
2/1	OLD DOMINION*	7 P.M.	ESPN+
2/3	COASTAL CAROLINA*	4 P.M.	ESPN+
2/7	at Troy*	7 p.m.	TBD
2/15	at App State*	6:30 p.m.	TBD
2/17	at Coastal Carolina*	2 p.m.	TBD
2/21	JAMES MADISON*	7 P.M.	ESPN+
2/24	APP STATE*	7 P.M.	ESPN+
2/28	at Georgia Southern*	7 p.m.	TBD
3/1	at Georgia State*	TBA	TBD

Home Games in BOLD CAPS; All times Eastern.

* - Sun Belt Conference opponent

MARSHALL UNIVERSITY MEN'S BASKETBALL

MARSHALL MEN'S BASKETBALL // HUNTINGTON, WEST VIRGINIA



// THREE-POINTERS

- 1. Cameron Crawford tallied a career-high 20 points against Duquesne on Wednesday night.
- 2. Obinna Anochili-Killen registered his first double-double of the season with 13 points and 12 rebounds on Wednesday.
- 3. Marshall has outrebounded its opponent in four contests this year.

I PROBABLE STARTING FIVE (BASED ON MAJORITY OF THE PREVIOUS GAMES)

		ייב נטווע			150	
	1 Kamdyn Cu G 6-1 190 Nor			Md.		• Tallied 15 points in season-opener against Queens (Nov. 6).
11.) ppg 2.1 rpg 2	2.8 apg	32.	.0 mpg	,	
#2	5 Obinna An	ochili	-Kil	len		• 14 points and 5 rebounds against Queens (Nov. 6)
Jr.	F 6-8 222 Chaj	pmanvill	e, W.\	/a.		 22 points at No.16/16 Kentucky (Nov. 25) Double-double against Duquesne (Dec. 6)
) ppg 7.6 rpg (.8 mpc	a	
	Jacob Conn					• 15 points in win over FIU (Nov. 20)
So.	G/F 6-10 209	Davton.	Ohio			
	ppg 4.3 rpg 2	•		.0 mpc	,	
#4	1 Nate Mart i				, 	Had 15 points and 9 boards in Marshall debut against
Mask.	F 6-8 232 Hou		25			Queens (Nov. 6).
Carl Degrader Br	1 ppg 9.8 rpg ⁻			.0 mpc	,	• Five double-doubles this season.
	Kevon Voyle		20.	o mpg	1	• Three games of 18 points to start his Herd career.
	G 6-3 198 Cap		c V 2			fince games of to points to state institute careel.
				0	.	
	ppg 3.3 rpg 1			.9 mpg	J	
	SERVES (2023-	24 STH	IISJ			
No. Name (Ht.,				RPG		
	<u>/ (6-10, 198, So.)</u>			1.5		
2 Wyatt Fricks 3 Kyle Braun ((6-9, 196, R-So.)	F G	5.9	3.5	0.5	5 15 points in win over FIU (Nov. 20)
	wford (6-5, 192, R-		9.1	3.1	23	Career-high 20 points against Duquesne (Dec. 6)
	ssaint (6-10, 237, Ji			 	<u> </u>	
	ieneman (6-5, 192, F				0.0)
	(6-4, 189, Fr.)	G	2.8	1.6	2.1	
	ac (6-7, 207, 5th.)	G/F	1.0	1.5	0.5	_
21 Goran Milad	inovic (7-0, 244, 5t	h.) C	4.0	4.4	1.2	2 6 points and 9 rebounds against Oakland (Nov. 21)
30 Kycen Pruett	(6-4, 178, Fr.)	G	4.5	1.5	0.0) Scored 6 points in college debut against Miami (OH) (Dec.2)



F

Pete Moe II (6-9, 217, Fr.)

32

// TEAM NOTES


- FAMOUS FATHERS
 Junior guard Kyle Braun and sophomore forward Chase McKey come to Huntington from famous lineage.
 Braun's father Rick Braun is a songwriter, trumpeter and recorder. Rick cowrote "Here with Me," a top-20 song by REO Speedwagon, with REO Speedwagon frontman and lead guiarist Kevin Cronin. Braun has also been a touring musician with several well known acts including War, Crowded House, Natalie Cole, Tina Turner, Rod Stewart, Sade, Glenn Frey and Tom Petty.
 McKey's father Derrick McKey played 15 seasons in the National Basketball Association for the Indiana Pacers, Seattle Supersonics and Philadelphia 76ers. While in the NBA, McKey scored 10,266 points, grabbed 4,387 rebounds and dished out 2,254 assists in his career



The Sun Belt names a Player of the Week for men's basketball each Tuesday through the regular season. The awards are selected by a media panel with one representative in each league city.

PLAYERS OF THE WEEK Nov. 14 - Terrence Edwards, James Madison Nov. 21 - Freddie Hicks, Arkansas State Nov. 28 - Kobe Julien, Louisiana Dec. 4 - Kobe Julien, Louisiana

// 2023-24 GAME-BY-GAME LEADERS								
OPPONENT	DATE	RESULT	PTS	REBS	ASTS	BLKS		
vs. Queens	11/6	W, 89-73	Voyles, 18	Martin, 9	Two tied, 5	Fricks, 3		
vs. Radford	11/10	L, 66-62	Curfman, 18	Martin, 11	Two tied, 4	Martin, 4		
vs. Utah State	11/19	L, 83-60	Voyles, 17	Conner, 7	Crawfrod, 4	Two tied, 1		
vs. FIU	11/20	W, 80-69	Voyles, 18	Martin, 11	Two tied, 4	Martin, 2		
vs. Oakland	11/21	L, 78-71	Voyles 18	Martin, 10	Three tied, 3	Miladinovoic, 4		
at No.16/16 Kentucky	11/25	L, 118-82	Anochili-Killen, 2	2 Martin, 10	Nutter, 4	Anochili-Killen, 2		
vs. Miami (OH)	12/2	L, 79-74	Martin, 14	Two tied, 10	Nutter, 3	Three tied, 2		
vs. Duquesne	12/6	L, 85-72	Crawford, 20	Anochili-Killen, 1	12 Voyles, 3	Anochili-Killen, 1		
1								



Mike D'Antoni, Marshall 1970-1973 Asst. Coach: Brooklyn Nets; two-time NBA Coach of the Year TOYOTA CENTER COM

MARSHALL'S LARGEST IN 2023-24

21, vs. Queens (Nov. 6)
41, at No. 16/16 Kentucky (Nov. 25)
16, vs. Queens (Nov. 6)
36, at No. 16/16 Kentucky (Nov. 25)
19, vs. FIÚ (Nov. 20)
28, at No. 16/16 Kentucky (Nov. 25)
2, vs. FIÚ (Nov. 20)
N/A
5, vs. Duguesne (Dec. 6)
N/A

2023-24 LED (TIED) THE TEAM IN ...

	Pts.	Rebs.	Asts.	Stls.	Blks.
Obinna Anochili-Kille	<u>n 1</u>	2		1	3
Cameron Crawfo	rd 1		2	2	
Jacob Conner		1	3	2	1
Kamdyn Curfmai	า 1		4		
Wyatt Fricks				2	1
Nate Martin	1	6		2	4
Goran Miladinov	ic				2
Ryan Nutter			2		
Kevon Voyles	4		2	4	

@HerdMBB

/ PERTINENT 2023-24 INFO

ALL-TIME VS. NO	N-CONFE	RENCE OPPONENTS
TEAM	RECORD	LAST TIME
Queens	1-1	11/6/23, home (W, 89-73)
Radford	8-2	11/10/23, neutral (L, 66-62)
Utah State	0-1	11/19/23, neutral (L, 83-60)
FIU	13-3	11/20/23. neutral (W, 80-69)
Oakland	0-1	11/21/23, neutral (L, 78-71)
Kentucky	0-13	11/25/23, away (L, 118-82)
Miami (ÔH)	29-48	12/2/23, home (L, 79-74)
Duquesne	4-5	12/6/23, home (L, 85-82)
Ohio	50-57	12/3/21, home (W, 83-69)
Toledo	24-38	12/17/22, home (W, 100-85)
UNCG	1-1	12/13/22, away (L, 75-67)
Bluefield	5-3	12/8/20, home (W, 100-57)
UNCW	0-0	First Meeting
		-

ALL-TIME VS. SUN BELT

TEAM	RECORD	LAST TIME
App State	34-18	2/2/23, road (W, 66-58)
Arkansas State	4-1	<u>1/21/23, away (W ot, 87-78)</u>
Coastal Carolina	2-0	2/9/23. home (W, 92-74)
Georgia Southern	11-3	2/16/23, home (W, 84-83)
Georgia State	2-0	2/11/23, road (W, 88-77)
James Madison	2-4	2/22/23, away (W, 92-83)
Louisiana	4-4	2/4/23, away (L, 77-67)
Old Dominion	14-13	1/14/23, home (W, 73-65)
South Alabama	1-1	12/29/89, away (L, 78-75)
Southern Miss	16-11	1/12/23, home (W, 89-67)
Texas State	1-1	1/19/23, neutral (L, 71-68)
Troy	3-1	2/18/23, home (W, 87-77)
ULM	0-1	1/26/23, home (L 2ot, 86-82)

THUNDERING HERD IN THE SUN BELT

First Season	2022-23
Regular-Season Record	13-5
Most Wins (season)	13
.500+ Seasons	1
This Year (2023-24)	0-0
SBC Tournament Record	0-1

SUN BELT 2023-24 STANDII	NGS (As of Dec. 4)	
TEAM	SBC	OVERALL
James Madison	0-0	8-0
App State	0-0	6-2
Louisiana	0-0	5-3 4-4 4-4
Southern Miss	0-0	4-4
Troy	0-0	4-4
ULM	0-0	3-3
South Alabama	0-0	4-5
Old Dominion	0-0	3-4
Georgia State	0-0	3-4
Texas State	0-0	<u>3-4</u> 3-5
Coastal Carolina	0-0	2-5
Marshall	0-0	2-6
Arkansas State	0-0	2-6
Georgia Southern	0-0	0-8

MEDIA INFORMATION Marshall Men's Basketball SID
Cody Linn, linnc@marshall.edu
C: 740-424-6342
0: 304-696-2418
Practice coverage
Interviews may be conducted prior to practice on weekdays, or may be arranged through the Marshall Sports
Information office. Herd practices are open to the public.
Postgame coverage
At home games, following the visiting coach's postgame
remarks, selected players will be brought to the Henderson

remarks, selected players will be brought to the Henderson Center's media room for a postgame press conference. Coach Dan D'Antoni will address the media following the players. At road games, D'Antoni will address the media in a location designated by the host institution. Players will be made available, time permitting.

BY THE NUMBERS

MARSHALL'S 2023-24 SEASON	Under D/Antoni	
At home	Under D'Antoni 107-39	1-2
On the road	45-79	0-1
Neutral	14-15	1-3
SBC home game	7-2	0-0
SBC road game	<u> </u>	<u> </u>
SBC Tournament game	0-1	0-0
Vs. Ranked Opponents	2-12	0-1
Vs. Unranked Opponents	164-123	2-5
	121.26	
Leading at half	131-26	2-0
<u>Trailing at half</u> Tied at half	<u>25-102</u> 10-5	<u>0-6</u> 0-0
	10-5	0-0
Leading with 5:00 to play	144-11	2-0
Trailing with 5:00 to play	11-120	0-6
Tied with 5:00 to play	1-3	0-0
Sheating 500/ as better	<i></i>	1.0
Shooting 50% or better Shooting less than 50%	<u>55-9</u> 111-125	<u> </u>
Opponent shoots 50% or better	12-51	0-2
Opponent shoots less than 50%	144-83	2-4
Outrebounding the opponent	83-22	1-3
Outrebounded by opponent	74-105	1-2
Rebounds are equal	7-6	0-1
Having more turnovers	48-58	1-2
Opponent has more turnovers	106-66	1-3
Turnovers are equal	12-10	0-1
Making more free throws	99-35	1-3
Opponent makes more free throws		1-3
Free throws are even	9-11	0-0
Scoring more points in paint	96-30	1-3
Opponent scores more points in pa		1-3
Points in the paint are even	7-8	0-0
·	25.27	
Game decided by 1-5 points	<u>35-37</u> 37-39	<u> </u>
Game decided by 6-10 points Game decided by 11-15 points	35-27	0-1
Game decided by 16+ points	56-30	1-1
<u></u>	50 50	<u> </u>
Scoring fewer than 60 points	0-16	0-0
Scoring 60-69 points	11-49	0-2
Scoring 70-79 points	34-36	0-3
Scoring 80-89 points	<u>73-23</u> 48-7	<u> </u>
Scoring 90-99 points Scoring 100+ points	14-4	0-0
scoring roor points		
Opponent scores fewer than 60 po	ints 14-1	0-0
Opponent scores 60-69 points	57-14	1-1
Opponent scores 70-79 points	54-38	1-2
Opponent scores 80-89 points	<u>28-46</u> 8-28	<u> </u>
Opponent scores 90-99 points Opponent scores 100+ points	4-11	0-0
		<u> </u>
In overtime(s)	8-7	0-0
In single overtime	8-6	0-0
In double overtime	0-1	0-0
One Herd player scores 10+	0.2	0.0
Two Herd player scores 10+	<u> </u>	<u> </u>
Three Herd players score 10+	54-52	0-1
Four Herd players score 10+	62-55	1-2
Five Herd players score 10+	30-9	1-0
Six Herd players score 10+	4-0	0-0
In November	22.22	2.4
<u>In November</u> In December	<u>33-22</u> 34-37	<u>2-4</u> 0-2
In January	34-37	0-2
In February	37-27	0-0
In March	21-15	0-0
In April	2-0	0-0
0.1.1.1	41.54	
On television	41-56	0-1

/ 2023-24 SPECIALTY STATS

Points off					
	Paint	T/0	2ndCh	FB E	<u> Bench</u>
vs. Queens	38	8	19	5	10
Marshall	44	23	16	19	23
vs. Radford	20	3	11	4	5
Marshall	30	14	11	12	8
vs. Utah State	46	17	8	14	28
Marshall	24	16	14	2	9
vs. FIU	38	16	12	9	21
Marshall	30	16	17	10	15
vs. Oakland	48	13	12	10	3
Marshall	36	10	16	8	17
at No.16/16 UK	48	22	13	16	33
Marshall	28	8	14	2	14
vs. Miami (OH)	24	20	0	9	23
Marshall	28	16	13	8	19
vs. Duquesne	34	14	8	11	18
Marshall	26	9	14	9	29

// THE LAST TIME MARSHALL

TEAM WON/LOST

PLAYED RANKED TEAM	11/25/23, at No. 16/16 Kentucky (L, 118-82)
BEAT RANKED TEAM	3/16/18, vs. No. 16 Wichita State (W, 81-75)
PLAYED TOP 10 TEAM	12/19/17, No. 9 Xavier (L, 81-77)
BEAT TOP 10 TEAM	1/25/06, vs. No. 9 West Virginia (58-52, in Charleston, W.Va.)
PLAYED TOP 5 TEAM	12/31/18, at No. 4 Virginia (L, 100-64)
BEAT TOP 5 TEAM	Never
BEAT POWER CONFERENCE TEAM	11/25/11, at Cincinnati (Big East) (73-69)
BEAT POWER CONFERENCE TEAM (F	ROAD) 11/25/11, Cincinnati (Big East) (73-69)
WON IN OVERTIME	1/21/23, at Arkansas State (87-78)
LOST IN OVERTIME	1/26/23, vs. ULM (L, 86-82 20T)
PLAYED DOUBLE OVERTIME	1/26/23, vs. ULM (L, 86-82 20T)
PLAYED TRIPLE OVERTIME	3/8/12, vs. Tulsa (W, 105-100 30T)
WON SBC (ROAD)	2/11/23, at Georgia State (88-77)
WON SBC TOURNAMENT GAME	
WON NON-CONFERENCE (ROAD)	12/10/22, at Robert Morris (69-60)
WON NON-CONFERENCE (NEUTRAL) 11/20/23, vs. FIU (83-61)
LOST SBC (HOME)	1/26/23, vs. ULM (L, 86-82 20T)
LOST NON-CONFERENCE (HOME)	12/6/23, vs. Duquesne (85-72)

TEAM SCORING

SCORED 100+	1/28/23, vs. Georgia State (103)
SCORED 100+ (REGULATION)	1/28/23, vs. Georgia State (103)
SCORED 100+ (D-I OPPONENT)	1/28/23, vs. Georgia State (103)
ALLOWED 100+	11/25/23, at No.16/16 Kentucky (118)
SCORED 90-99	2/9/23, at Coastal Carolina (92)
ALLOWED 90-99	2/19/22, vs. Charlotte (99)
SCORED 80-89	11/25/23, at No. 16/16 Kentucky (82)
SCORED 80+ (SBC)	2/18/23, vs. Troy (87)
SCORED 60+ IN A HALF	11/29/17, at William & Mary (60)
SCORED 50 OR LESS	3/11/15, vs. WKU (49)
ALLOWED 50 OR LESS	11/16/14, vs. Savannah State (47)
SCORED 40 OR LESS	2/4/06, at Tulane (36)
ALLOWED 40 OR LESS	12/3/09, vs. Salem International (35)

TEAM SHOOTING

<u>SHOT 60%+ FG</u>	2/13/21 , vs. Middle Tennessee (60.7%, 37-61)
<u>SHOT 55%+ FG</u>	1/28/23, vs. Georgia State (56.3%, 36-64)
SHOT 70%+ FROM 3PT	3/6/04, vs. Miami (Ohio) (77.8%, 7-9)
SHOT 0.0% FROM 3PT	2/27/89, vs. Appalachian State (0-2)
SHOT 100%+ FROM FT	1/20/18, vs. UAB (100%, 18-18)
SHOT 95%+ FROM FT	1/20/18, vs. UAB (100%, 18-18)
<u>OPP SHOT 60%+ FG</u>	11/25/23, at No. 16/16 Kentucky (60.8%, 45-74)
<u>OPP SHOT 55%+ FG</u>	11/25/23, at No. 16/16 Kentucky (60.8%, 45-74)
OPP SHOT 50% + FROM 3PT	11/25/23, at No. 16/16 Kentucky (59.3%, 16-27)
OPP SHOT 0.0% FROM 3PT	12/19/12, vs. Savannah State (0-7)

TEAM REBOUNDING

50+ REBOUNDS	1/7/23 vs. Coastal Carolina (53)
OPP 50+ REBOUNDS	1/26/23, vs. ULM (58)

TEAM ASSISTS, TURNOVERS, BLOCKS, STEALS

<u>25+ ASSISTS</u>	1/28/23, vs. Georgia State (26)
<u>20+ ASSISTS</u>	2/11/23 at Georgia State (20)
5 OR FEWER TURNOVERS	2/11/12, vs. East Carolina (5)
4 OR FEWER TURNOVERS	1/5/19, at Charlotte (4)
<u>25+ TURNOVERS</u>	11/17/13, at Morehead State (26)
<u>30+ TURNOVERS</u>	1/23/13, at Southern Miss (31)
<u>10+ BLOCKS</u>	12/8/21, vs. Bluefield University (13)
<u>15+ STEALS</u>	12/19/22 vs. Glenville State (15)
<u>10+ STEALS</u>	2/11/23 at Georgia State (10)
<u>OPP 25+ ASSISTS</u>	11/25/23, at No. 16/16 Kentucky (27)
OPP 10+ BLOCKS	1/5/11, vs. UCF (11)
OPP 15+ STEALS	11/20/23, vs. FIU (15)

	INDIVIDUAL SCORING	
)	PLAYER 40+ POINTS	1/31/19, Jon Elmore vs. UTEP (44)
)	PLAYER 30+ POINTS	2/22/23, Taevion Kinsey, at James Madison (31)
)	PLAYER 8+ 3-POINTERS	2/24/18, Jon Elmore vs. Charlotte (9)
)	PLAYER 7+ 3-POINTERS	1/19/21, Kamdyn Curfman at Texas State (7)
)	PLAYER 15+ FTS	3/5/16, Jon Elmore vs. Southern Miss (15)
r	SIX PLAYERS 10+ POINTS	11/12/21 vs. Wright State
)		Andrew Taylor (20), Taevion Kinsey (18), Obinna Anochili-Killen (18)
)		Micah Handlogten (11), Kamdyn Curfman (11), Jacob Conner (10)
)	FIVE PLAYERS 10+ POINTS	11/6/23 vs. Queens
)	Kevon Voyles (18), Kamdyn	<u> Curfman (15), Nate Martin (15), Obinna Anochili-Killen (14),</u>
)	Cameron Crawford (14)	
)	TWO DOUBLE-DOUBLES IN (DNE GAME 12/11/21, at EKU
)	Darius Geor	ge (13 points, 12 rebounds), Andrew Taylor (18 points, 10 rebounds)
_	PLAYER DOUBLE-DOUBLE PT	S/ASSISTS 1/28/23, Taevion Kinsey vs. Georgia State (18 pts., 10 assists)
)	PLAYER 20/20	2/18/16, James Kelly vs. Charlotte (27points, 23 rebounds)
)	PLAYER TRIPLE-DOUBLE	1/20/18, vs. UAB, Jon Elmore (14 points, 12 rebounds, 10 assists)
)	OPP 50+ POINTS	2/27/60, Jim Darrow, Bowling Green (52)
)	OPP 40+ POINTS	11/27/21, Trayce Jackson-Davis, at Indiana (43)
	OPP 30+ POINTS	1/26/23, Jamari Blackmon, vs. ULM (35)
	OPP 10+ 3-POINTERS	11/29/17, Connor Burchfield at William & Mary (10)

INDIVIDUAL REBOUNDING

OPP 8+ 3-POINTERS

<u>OPP 10+ FTS</u>

PLAYER 20+ REBOUNDS	2/18/16, James Kelly vs. Charlotte (23)
PLAYER 15+ REBOUNDS	1/7/23, Micah Handlogten vs. Coastal Carolina (19)
OPP 20+ REBOUNDS	2/5/23, Jordan Brown, at Louisiana (20)
OPP 15+ REBOUNDS	11/19/23, Great Osobor, vs. Utah Stats (16)

11/29/17, Connor Burchfield at William & Mary (10)

1/5/19, Jon Davis, Charlotte (13)

INDIVIDUAL ASSISTS, BLOCKS, STEALS

PLAYER 15+ ASSISTS	12/30/99, Cornelius Jackson vs. Central Michigan (15)
PLAYER 10+ ASSISTS	1/28/22, Taevion Kinsey vs. Georgia State (10)
PLAYER 7+ BLOCKS	12/8/21, Obinna Anochili-Killen vs. Bluefield University (7)
PLAYER 6+ BLOCKS	11/20/22, Micah Handlogten vs. Akron (6)
PLAYER 5+ BLOCKS	1/7/23, Micah Handlogten vs. Coastal Carolina (5)
PLAYER 7+ STEALS	11/23/21, Andrew Taylor vs. Louisiana (7)
PLAYER 6+ STEALS	11/7/21, Taevion Kinsey at Queens (6)
PLAYER 5+ STEALS	11/7/21, Taevion Kinsey at Queens (6)
<u>OPP 15+ ASSISTS</u>	1/26/19, Tyree Griffin at Southern Miss (15)
<u>OPP 10+ ASSISTS</u>	2/5/22, Aly Khalifa at Charlotte (10)
<u>OPP 5+ BLOCKS</u>	3/2/22, Jamarion Sharp, vs. WKU (5)
OPP 5+ STEALS	1/21/19, Josh Anderson, at WKU (5)

NUMERICAL ROSTER

No.	Name	Ht.	Wt.	Position	Yr.	Hometown (High School/Last School)
0	Kevon Voyles	6-3	198	G	Gr.	Cape Charles, Va./Stephen Decatur HS/UMES
1	Chase McKey	6-10	202	F	R-So.	Atlanta, Ga./TSF
2	Wyatt Fricks	6-10	197	F	R-So.	Lawrenceville, Ga./Winder-Barrow HS
3	Kyle Braun	6-2	182	G	Jr.	Los Angeles, Calif./Newnan HS
4	Jacob Conner	6-10	209	G/F	So.	Dayton, Ohio/Archbishop Alter High School
5	Cam Crawford	6-5	192	G	R-So.	Hoover, Ala./Spain Park HS/Indiana State
11	Kamdyn Curfman	6-1	185	G	Sr.	North Bethesda, Md./Georgetown Prep/VMI
12	Aymeric Toussaint	6-10	230	G/F	Jr.	Saint Denis, Reunion Island/Hoosac School
13	Creighton Thieneman	6-5	192	G	R-So.	Louisville, Ky./South Oldham HS
14	Ryan Nutter	6-4	189	G	Fr.	Dublin, Ohio/Dublin Jerome HS
15	Marko Sarenac	6-7	218	G/F	5th	Ljubovija, Serbia/Hoosac School
21	Goran Miladinovic	7-1	240	С	5th	Tivat, Montenegro/Hoosac School
25	Obinna Anochili-Kille	n 6-8	217	F	Jr.	Lagos, Nigeria/Chapmanville HS
30	Kycen Pruett	6-4	178	G	Fr.	Mount Dora, Fla./Mount Dora Christian Academy
32	Pete Moe II	6-9	217	F	Fr.	Atlanta, Ga./The Skill Factory Prep
41	Nate Martin	6-8	232	F	Jr.	Houston, Texas/Cy Creek HS/Texas State

Head coach: Dan D'Antoni (Marshall '70), 10th season

Associate head coach: Cornelius Jackson (Marshall '01) seventh season

Assistant coaches: Mark Cline (Wake Forest, '88), 14th season, , Adam Williams (Marshall, '09) second season, Justin Caldwell (Glenville State, '11) first season Director of Ops: Neal Scaggs (Marshall '13) Assistant Director of Ops: Ryan Taylor (Marshall '17) Video Coordination: Jacon Garnes (Marshall '19) Graduate assistant: Evan Beretta (Xavier, '22)

Athletic trainer: Chris Lapole (Marshall '98)

Strength & Conditioning coach: Evan Mills

0 Kevon Voyles – Key-von Voyles (like foils with a v) 11 Kamdyn Curfman - Cam-DEN Kerf-MEN 12 Aymeric Toussaint – Merick (like Doc Emerick) Too-sant 15 Marko Sarenac – Marco shah-Ren-itz 21 Goran Miladinovic – GO-rahn ME-lah-DIN-oh-vitch 25 Obinna Anochili-Killen – oh-BEE-nuh AN-uh-Chilly - KILL-un 30 Kycen Pruett – Kycen (like Tyson) Prew-it

Dan D'Antoni - dan-TONY

|| QUICK FACTS

THE UNIVERSITY

Name	Marshall University
Founded	1837
Location	Huntington, W.Va.
Enrollment	14,000
Nickname	Thundering Herd
Colors	Kelly Green & White
Conference	Sun Belt
Home	Cam Henderson Center/5,467
President	Brad D. Smith
Director of Athletics	Christian Spears

COACHING STAFF

Head Coach	Dan D'Antoni (Marshall, '70)
Career record (seasons)	164-128 (10th seasons)
SBC record (seasons)	13-5 (second season)
Associate Head Coach	Cornelius Jackson (Marshall, 01)
	Seventh Season
Assistant Coach	Mark Cline (Wake Forest, '88)
	14th season
Assistant Coach	Adam Williams (Marshall, '09)
	Second season
Assistant Coach	Justin Caldwell (Glenville State, '11)
	Second season

Director of Basketball Operations	Neal Scaggs (Marshall, '13) Eighth season
TEAM INFORMATION	-
2022-23 Record	24-8
2022-23 Conference USA Record/Fir	iish 13-5, 3rd
Starters Returning/Lost	2/3
Letterwinners Returning/Lost	10/3
Newcomers	6

PROGRAM HISTORY

First Year of Basketball	1906-07
Overall Record	1,559-1,153-2 (.575), 114 seasons
Sun Belt Record	13-5 (.722), 1 season
Cam Henderson Center Record	455-154 (.747), 40 seasons
Sun Belt Tournament Record	0-1
Last SBC Tournament	


L, 71-68 vs. Texas State (2023 - First Round) NCAA Tournament Appearances 5 (1956, '72, '84, '85, '87, '18) Last NCAA Tournament Appearance

<u>L, 94-71 vs. WVU (2018 - Second Round)</u> NIT Appearances 5 (1967, '68, '73, '88, 2012) Last NIT Appearance

L, 86-78 vs. Middle Tennessee (2012 - First Round) CIT Appearances 3 (2010, '11,'19)

Last CIT Appearance

Last CII Appearance		
W, 90-	<u> 70 vs. Green Bay (2019 - Championsh</u>	nip)
SPORTS INFORM	ATION	
Assoc. Dir., Sports Inform	ation Cody Linn (Ohio '	15)
Cell	(740) 424-63	342
E-Mail	linnc@marshall.e	edu_
Sports Information Fax	(304) 696-23	<u>325</u>
Mailing Address	Marshall University Sports Informat	ion
	P.O. Box 13	360
	Huntington, WV 252	715
Overnight Address	Cam Henderson Center, Room 20	036
	1801 3rd Ave	nue
	Huntington, WV 252	703
Official Athletics Website	www.HerdZone.c	. <u>om</u>
Twitter/Instagram	@HerdZone, @Herd_N	IBB
Facebook	Marshall University Basket	oall
YouTube	Marshall Thundering H	erd



COACHING HISTORY

ASSISTANT COACH, Los Angeles Lakers 2012-14

ASSISTANT COACH, New York Knicks 2008-12

ASSISTANT COACH, Phoenix Suns 2005-08

HEAD COACH, Socastee High School Myrtle Beach, S.C. 1975-2005

ASSISTANT COACH, Marshall University Varsity Team 1971-72

HEAD COACH, Marshall University Freshman Team 1970-71

DAN D'ANTON HEAD COACH // 10TH SEASON MARSHALL, '70

Dan D'Antoni, a Marshall Athletics Hall of Famer, was named the Thundering Herd men's basketball coach on April 25, 2014. A former star MU point guard, D'Antoni helped Marshall to appearances in the 1967 and 1968 National Invitation Tournaments.

The 2022-23 season saw D'Antoni lead The Herd to 24 wins, the most regular-season victories in program history. He also coached Taevion Kinsey to earning the 2023 Sun Belt Conference Player of the Year and first-team all-SBC honors, in addition to Andrew Taylor being named second-team all-conference. He also coach Micah Handlogten to the 2023 SBC Freshman of the Year award.

In 2021-22, D'Antoni coached junior Taevion Kinsey to all-Conference USA second-team and NABC all-district 11 second-team honors. The 2020-21 season saw D'Antoni lead Marshall to a 15-7 record during a season that saw several games canceled due to the COVID-19 pandemic. Despite the struggles during the season with the pandemic, he coached guard Taevion Kinsey as he was named first-team all-Conference USA and guard Jarrod West as he earned second-team all-conference honors and was named to the C-USA all-defensive team.

D'Anon's sixth year at the helm of the Herd mers backetball program came to a halt due to be a halt due to be all of beal pandemic. Marshall finished the season with a 17-15 record and won five of its last six contests before the 2020 Conference USA Tournament was canceled ahead of the second round.

The program saw three post-season award winners as Andrew Taylor was named to the C-USA all-freshman team, Kinsey was named second-team all-conference and West was named to the Conference USA all-defensive squad and third-team all-conference.

During the 2018-19 campaign, D'Antoni led Marshall to the 2019 Collegelnsider.com Postseason title, only the second postseason championship in program history. Also during the season, he coached CJ. Burks and Jon Elmore as they each reached the top five in program history in points scored with Elmore becoming the all-time leader in not just program history, but in Conference USA history.

USA history. D'Antoni's fourth season saw Marshall end a 31-year NCAA Tournament drought, win the program's first ever NCAA Tournament game, win Conference USA for the first time ever, beat multiple ranked teams for the first time in Thundering Herd history, have three players earn all-conference honors and win 25 games.

The 2017-18 Thundering Herd vanquished its postseason demons, captured its first Conference USA championship and received a Big Dance berth for the first time in 31 years. What followed elevated a season from unusual to unrivaled, as the Herd became the 28th No. 13 seed in the 34 years since the NCAA tournament expanded to 64 teams (now 68) to defeat a No. 4 seed (Wichita State). That was Marshall's first tournament win.

The Herd had never defeated multiple Top 25 teams in the same season, as it did in 2017-18, and records fell by the wayside. D'Antoni's fourth year saw the most points (3,017), most 3s (362) and most assists (615) by a Herd team in program history.

D'Antoni became the first coach in Marshall hoops history to improve his team's win total each of the first four seasons at the helm: 11 to 17 to 20 to 25. Only four coaches in Marshall hoops history have had back-to-back 20-win seasons and D'Antoni became the coach to reach that since Rick Huckabay did so in the 80s.

Other on the court honors included Jon Elmore, C.J. Burks and Ajdin Penava combining for six C-USA Player of the Week awards, three all-conference honors, one C-USA Tournament MVP, two all-tournament selections and one Defensive Player of the Year award. It was the second time three Marshall men's basketball players have been named to all-conference team in the same year since Keith Veney, John Brannen and Sidney Coles accomplished that in 1997.

Off the court, Elmore was named to the All-Academic team to become the second player ever in program history to be selected for the team three different times. The team as a whole also thrived in the classroom, as it had a cumulative 3.22 GPA.

In D'Antoni's third season, Marshall reached 20 wins and the Conference USA Conference Tournament final since 2012. Thanks to the team's style of basketball, the Herd broke several records, including points (2,997) and 3-point field goals made (356), while having the No. 7 scoring offense in the nation.

Other on the court highlights included having three separate (Jon Elmore, Stevie Browning and Ryan Taylor) earn C-USA Player of the Week honors, which was the first time a Marshall team had three players recognized in the same season for player of the week honors since the 1986-87 season, Taylor becoming the first player in program and league history to be named the Oscar Robertson National Player of the Week on Jan. 11 and Elmore and Taylor becoming the first Marshall duo to be named on C-USA teams since DeAndre Kane and Damier Pitts in 2012.

Marshall also had academic success during the 2016-17 season. Austin Loop became the first person in program history to be named to the All-Academic team three times, while Elmore became the second player in school history to earn the honor multiple times.

D'Antoni's second season at the helm of the Thundering Herd turned man heads across Conference USA and the country with the nation's No. 3 scoring offense. Marshall finished 17-16 and improved in nearly every statistical category to the year prior.

During the 2015-16 season, D'Antoni led the Herd to its first 12-win season in C – USA play, the best conference season Marshall has had since joining the league in 2005. His high-octane offense broke or tied 14 C-USA, school and Henderson Center records. The Herd earned a program-best No. 3 seed in the league tournament and reached the C-USA semifinals for the first time since the 2011-12 season.

The fan support was tremendous throughout the year. Home attendance averaged 5,574 fans per game, while conference games averaged an attendance of 6,022.

Off the court, the Herd hit many academic milestones as well. Seven players were named to the league's Commissioner's Honor Roll, while Jacob Kilgore earned the Commissioner's Academic Medal for achieving a cumulative GPA of 3.75 or better.

"Coaching Marshall basketball has always been a dream of mine," D'Antoni said as he was introduced as the Herd coach, "even when I was little.

D'Antoni, a native of Mullens, W.Va., is Marshall's 28th men's basketball coach. He signed a four-year contract.

"It's a dream-come-true for me to bring a Dan D'Antoni back to Marshall University," Marshall Athletic Director Mike Hamrick said of D'Antoni's hire. "It's where he belongs. It's taken a while, but he's here."

D'Antoni is the older brother of former NBA coach Mike D'Antoni. Dan served as one of Mike's assistant coaches for nine NBA seasons. He was a member of the Phoenix Suns' staff from 2005 06 through 2007-08. He spent four seasons on the New York Knicks' staff, then served as an assistant on the Los Angeles Lakers' staff for two seasons. During his career, D'Antoni also served as the head coach of the Knicks' and Lakers' NBA Summer League teams.

After D'Antoni graduated from Marshall in 1970, he joined the Herd staff as the head coach of the freshman basketball team, where he coached his younger brother, Mike, before becoming an assistant coach of the Herd varsity.

D'Antoni was named head basketball coach at Socastee High School in Myrtle Beach, S.C., in 1975. In 30 years at Socastee (1975-2005), D'Antoni accumulated over 500 wins and multiple coach of the year honors, while founding the Beach Ball Classic, one of the most prestigious high school basketball tournaments in the country. That event has featured more than 75 players who have gone on to play in the NBA.

D'Antoni was the head coach of the Beach Ball Select AAU basketball team, which featured future NBA players Raymond Felton and Ramon Sessions.

In March 2016, D'Antoni was elected to the South Carolina High School Basketball Coaches Association Hall of Fame.

D'Antoni was an All-State first team selection at Mullens High School. At Marshall, he was the starting point guard on Ellis Johnson's "Iron Man 5" that played in the 1967 and '68 NIT. The 1966-67 team reached the NIT semifinals, and D'Antoni led the tournament in assists as the Herd finished fourth. As a senior, he was an All-Mid-American Conference first team selection in 1968-69, when he led the Herd in scoring, at 17.5 points per game. D'Antoni was All-MAC second team his junior season.

D'Antoni is one of Marshall's 50 players to score 1,000 career points, with 1,109, and ranks 13th on the Herd's career free throw percentage list, at. 774 (301-of-389). D'Antoni --- whose given name is Lewis Joseph D'Antoni II --- was inducted into the Marshall Athletics Hall of Fame in 1990. D'Antoni graduated from Marshall in 1970 with a degree in Speech and Physical Education, and also earned a Master's degree in Principles of Guidance from Marshall in 1972.

He is the father of three sons, all of whom played collegiate basketball: Matt played at Brown; Andrew attended the U.S. Military Academy at West Point and later served 3½ years in Iraq, rising to the rank of captain in the U.S. Army; and Nick attended William & Mary, where he was captain of the basketball team. D'Antoni and his wife, Vanessa, also are parents of a daughter, Morgan.



2023-24 Marshall Men's Basketball Combined Team Statistics All games

Game Records				Score by Periods							
Record	Overall	Home	Away	Neutral	Team	1st	2nd	ОТ	тот		
ALL GAMES	2-6	1-2	0-1	1-3	Marshall	264		0	590		
CONFERENCE	0-0	0-0	0-0	0-0				U			
NON-CONFERENCE	2-6	1-2	0-1	1-3	Opponents	303	348	0	651		

Team Box Score

No	Player				Tota	I	3-Poi	nt	F-Thr	ow		Rebo	ounds	;								
NO.	Player	GP-GS	MIN	AVG	FG-FGA	FG%	3FG-3FGA	3FG%	FT-FTA	FT%	OFF	DEF	тот	AVG	PF	DQ	Α	то	BLK	STL	PTS	AVG
25	ANOCHILI-KILLEN, Obinna	5-5	158:39	31.7	25-59	.424	2-12	.167	18-33	.545	14	24	38	7.6	14	0	3	8	7	4	70	14.0
0	VOYLES, Kevon	8-8	207:54	26.0	41-106	.387	11-46	.239	18-26	.692	7	19	26	3.3	21	1	14	15	1	13	111	13.9
41	MARTIN, Nate	8-8	224:40	28.1	36-58	.621	0-0	.000	25-30	.833	26	52	78	9.8	29	2	9	10	13	6	97	12.1
11	CURFMAN, Kamdyn	8-8	257:11	32.1	28-88	.318	19-65	.292	13-15	.867	3	14	17	2.1	8	0	22	18	0	5	88	11.0
5	CRAWFORD, Cameron	7-1	146:27	20.9	25-68	.368	6-21	.286	8-11	.727	9	13	22	3.1	8	0	16	14	1	8	64	9.1
4	CONNER, Jacob	8-8	200:16	25.0	18-56	.321	7-30	.233	13-18	.722	10	24	34	4.3	15	0	17	20	5	5	56	7.0
2	FRICKS, Wyatt	8-2	139:32	17.4	19-42	.452	2-12	.167	7-12	.583	7	21	28	3.5	11	0	4	6	6	5	47	5.9
30	PRUETT, Kycen	2-0	22:04	11.0	3-6	.500	3-5	.600	0-0	.000	1	2	3	1.5	4	0	0	0	0	1	9	4.5
21	MILADINOVIC, Goran	5-0	65:38	13.1	8-16	.500	1-2	.500	3-6	.500	6	16	22	4.4	8	0	6	4	6	3	20	4.0
14	NUTTER, Ryan	8-0	136:29	17.1	5-17	.294	0-4	.000	12-14	.857	5	8	13	1.6	18	2	17	8	3	1	22	2.8
1	MCKEY, Chase	2-0	25:30	12.8	0-6	.000	0-0	.000	4-4	1.000	1	2	3	1.5	6	0	0	1	0	1	4	2.0
15	SARENAC, Marko	2-0	13:52	6.9	1-5	.200	0-3	.000	0-0	.000	0	3	3	1.5	1	0	1	0	0	0	2	1.0
13	THIENEMAN, Creighton	1-0	01:48	1.8	0-0	.000	0-0	.000	0-0	.000	1	1	2	2.0	0	0	0	2	0	0	0	0.0
Теа	m										21	19	40									
Tot	al	8	1600		209-527	.397	51-200	.255	121-169	.716	111	218	329	41.1	143	5	109	106	42	52	590	73.8
Op	ponents	8	1600		234-515	.454	70-192	.365	113-169	.669	93	230	323	40.4	145	1	132	107	28	68	651	81.4

Team Statistics

	MARSH	OPP
Scoring	590	651
Points per game	73.8	81.4
Scoring margin	-7.6	-
Field goals-att	209-527	234-515
Field goal pct	.397	.454
3 point fg-att	51-200	70-192
3-point FG pct	.255	.365
3-pt FG made per game	6.4	8.8
Free throws-att	121-169	113-169
Free throw pct	.716	.669
F-Throws made per game	15.1	14.1
Rebounds	329	323
Rebounds per game	41.1	40.4
Rebounding margin	+0.8	-
Assists	109	132
Assists per game	13.6	16.5
Turnovers	106	107
Turnovers per game	13.3	13.4
Turnover margin	+0.1	-
Assist/turnover ratio	1.0	1.2
Steals	52	68
Steals per game	6.5	8.5
Blocks	42	28
Blocks per game	5.3	3.5
Winning streak	0	-
Home win streak	0	-
Attendance	12623	20246
Home games-Avg/Game	3-4208	1-20246
Neutral site-Avg/Game	-	4-253

Team Results

culli neoulto				
Date	Opponent		Score	Att.
11/06/2023	Queens (NC)	W	89-73	4443
11/10/2023	vs Radford	L	62-66	1013
11/19/2023	vs Utah St.	L	60-83	0
11/20/2023	vs FIU	W	80-69	0
11/21/2023	vs Oakland	L	71-78	0
11/24/2023	at Kentucky	L	82-118	20246
12/02/2023	Miami (OH)	L	74-79	4233
12/06/2023	Duquesne	L	72-85	3947





Marshall - Game Highs

Marshan - Game myns			
POINTS	89		Queens (NC) (11/06/2023)
	82		at Kentucky (11/24/2023)
	80		vs FIU (N) (11/20/2023)
	74		Miami (OH) (12/02/2023)
	72		Duquesne (12/06/2023)
FIELD GOALS MADE	36		Queens (NC) (11/06/2023)
	29		at Kentucky (11/24/2023)
FIELD GOAL ATTEMPTS	74		Queens (NC) (11/06/2023)
	73		vs Oakland (N) (11/21/2023)
FIELD GOAL PERCENTAGE	.500	(26-52)	vs FIU (N) (11/20/2023)
	.486	(36-74)	Queens (NC) (11/06/2023)
3 PT FG MADE	9		at Kentucky (11/24/2023)
	8		Miami (OH) (12/02/2023)
	8		Queens (NC) (11/06/2023)
3 PT FG ATTEMPTS	35		vs Oakland (N) (11/21/2023)
	27		Miami (OH) (12/02/2023)
3 PT FG PERCENTAGE	.346	(9-26)	at Kentucky (11/24/2023)
	.308	(8-26)	Queens (NC) (11/06/2023)
FREE THROWS MADE	21		vs FIU (N) (11/20/2023)
	20		Miami (OH) (12/02/2023)
FREE THROW ATTEMPTS	27		Miami (OH) (12/02/2023)
	24		Duquesne (12/06/2023)
FREE THROW PERCENTAGE	.955	(21-22)	vs FIU (N) (11/20/2023)
	.741	(20-27)	Miami (OH) (12/02/2023)
REBOUNDS	48		vs Oakland (N) (11/21/2023)
	47		Miami (OH) (12/02/2023)
ASSISTS	19		vs FIU (N) (11/20/2023)
	18		at Kentucky (11/24/2023)
STEALS	11		Queens (NC) (11/06/2023)
	7		Duquesne (12/06/2023)
	7		vs Oakland (N) (11/21/2023)
	7		vs Radford (N) (11/10/2023)
BLOCKED SHOTS	9		Queens (NC) (11/06/2023)
	8		Miami (OH) (12/02/2023)
TURNOVERS	19		vs FIU (N) (11/20/2023)
	16		at Kentucky (11/24/2023)
FOULS	26		Duquesne (12/06/2023)
	21		vs Utah St. (N) (11/19/2023)





Opponent - Game Highs

85 Duquesne (12/06/2023) 83 vs Utah 55. (N) (11/19/2023) 79 Miami (OH) (12/02/2023) 78 vs Oakland (N) (11/21/2023) 79 vs Oakland (N) (11/21/2023) 71 vs Oakland (N) (11/21/2023) 72 vs Oakland (N) (11/21/2023) 74 at Kentucky (11/24/2023) 75 vs Oakland (N) (11/21/2023) 76 vs Oakland (N) (11/21/2023) 77 vs Oakland (N) (11/21/2023) 78 at Kentucky (11/24/2023) 79 vs Utah 51. (N) (11/19/2023) 70 vs Utah 51. (N) (11/19/2023) 71 at Kentucky (11/24/2023) 72 vs Utah 51. (N) (11/19/2023) 73 at Kentucky (11/24/2023) 74 at Kentucky (11/24/2023) 75 (16-27) at Kentucky (11/24/2023) 75 (12-20) (11/10/2023) 76 10 Duquesne (12/06/2023)	opponent - Game mgns			
83 vs Ütah St. (N) (11/19/2023) 79 Miami (OH) (12/12/02/03) 78 at Kentucky (11/24/2023) 78 at Kentucky (11/24/2023) 78 at Kentucky (11/24/2023) 78 at Kentucky (11/24/2023) 78 ys Oakland (N) (11/21/2023) 74 at Kentucky (11/24/2023) 75 ys Oakland (N) (11/21/2023) 76 at Kentucky (11/24/2023) 77 at Kentucky (11/24/2023) 78 (30-55) ys Oakland (N) (11/12/2023) 78 (30-55) ys Utah St. (N) (11/19/2023) 79 at Kentucky (11/24/2023) 70 at Kentucky (11/24/2023) 71 at Kentucky (11/24/2023) 72 at Kentucky (11/24/2023) 73 at Kentucky (11/24/2023) 74 at Kentucky (11/24/2023) 75 (16-27) at Kentucky (11/24/2023) 76 at Kentucky (11/24/2023) 77 at Kentucky (11/24/2023) 78 (12/06/2023) 78 ys Utah St. (N) (11/19/2023)	POINTS	118		at Kentucky (11/24/2023)
79 Miami (OH) (12/02/2023) 78 vs Oakland (N) (11/21/2023) FIELD GOALS MADE 45 at Kentucky (11/24/2023) 72 vs Oakland (N) (11/21/2023) FIELD GOAL ATTEMPTS 74 at Kentucky (11/24/2023) 72 vs Oakland (N) (11/21/2023) FIELD GOAL PERCENTAGE 606 (45-74) 14 Kentucky (11/24/2023) 545 (30-55) vs Uah St. (N) (11/19/2023) 3 PT FG MADE 16 at Kentucky (11/24/2023) 3 PT FG ATTEMPTS 29 vs FU (N) (11/20/2023) 3 PT FG ATTEMPTS 29 vs FU (N) (11/20/2023) 3 PT FG PERCENTAGE .593 (16-27) at Kentucky (11/24/2023) 3 TF G PERCENTAGE .593 (13-26) Miami (OH) (12/02/2023) 5 FREE THROW SMADE 30 Duquesne (12/06/2023) vs Utah St. (N) (11/19/2023) FREE THROW PERCENTAGE .800 (12-15) at Kentucky (11/24/2023) 6 .732 (30-41) Duquesne (12/06/2023) 7 20 Miami (OH) (11/10/2023) 7		85		Duquesne (12/06/2023)
78 vs Oakland (N) (11/21/2023) FIELD GOALS MADE 45 at Kentucky (11/24/2023) 78 vs Oakland (N) (11/21/2023) FIELD GOAL ATTEMPTS 74 at Kentucky (11/24/2023) FIELD GOAL PERCENTAGE .608 (45-74) at Kentucky (11/24/2023) FIELD GOAL PERCENTAGE .608 (45-74) at Kentucky (11/24/2023) 3 PT FG MADE .608 (45-74) at Kentucky (11/24/2023) 3 PT FG MADE .608 (45-74) at Kentucky (11/24/2023) 3 PT FG ATTEMPTS .29 vs FIU (N) (11/20/2023)		83		vs Utah St. (N) (11/19/2023)
FIELD GOALS MADE 45 at Kentucky (11/24/2023) FIELD GOAL ATTEMPTS 74 at Kentucky (11/24/2023) FIELD GOAL ATTEMPTS 74 at Kentucky (11/24/2023) FIELD GOAL PERCENTAGE 608 (45-74) at Kentucky (11/24/2023) S PT FG MADE 545 (30-55) vs Utah St. (N) (11/19/2023) 3 PT FG MADE 13 Miami (OH) (12/02/2023) Miami (OH) (12/02/2023) 3 PT FG ATTEMPTS 29 vs FIU (N) (11/24/2023) at Kentucky (11/24/2023) 3 PT FG PERCENTAGE .500 (13-26) Miami (OH) (12/02/2023) 3 PT FG PERCENTAGE .500 (13-26) Miami (OH) (12/02/2023) 5 FREE THROW S MADE 30 Duquesne (12/06/2023) vs Utah St. (N) (11/19/2023) FREE THROW PERCENTAGE .800 (12-15) at Kentucky (11/24/2023) 6 (21-15) at Kentucky (11/24/2023) VS Radford (N) (11/10/2023) 7 (30-41) Duquesne (12/06/2023) VS Radford (N) (11/10/2023) 7 at Kentucky (11/24/2023) VS Radford (N) (11/10/2023) VS Radford (N) (11/10/2023) 81 <		79		Miami (OH) (12/02/2023)
31 vs Oaklard (N) (11/21/2023) FIELD GOAL ATTEMPTS 74 at Kentucky (11/24/2023) 72 vs Oaklard (N) (11/21/2023) vs Oaklard (N) (11/21/2023) 72 vs Oaklard (N) (11/24/2023) vs Oaklard (N) (11/24/2023) 73 at Kentucky (11/24/2023) vs Oaklard (N) (11/24/2023) 74 at Kentucky (11/24/2023) vs Utah St. (N) (11/19/2023) 75 vs FIU (N) (11/20/2023) at Kentucky (11/24/2023) 76 vs FIU (N) (11/20/2023) at Kentucky (11/24/2023) 77 at Kentucky (11/24/2023) at Kentucky (11/24/2023) 78 29 vs FIU (N) (11/20/2023) 77 at Kentucky (11/24/2023) at Kentucky (11/24/2023) 78 (13-20) (13-20) 79 (13-20) Miami (0H) (12/02/2023) 79 (13-20) vs Utah St. (N) (11/19/2023) 79 at Kentucky (11/24/2023) vs Utah St. (N) (11/19/2023) 79 at Kentucky (11/24/2023) (30-41) 70 at Kentucky (11/24/2023) (30-41) 70 at Kentucky (11/24/2023) (11/10/2023) <th></th> <th>78</th> <th></th> <th>vs Oakland (N) (11/21/2023)</th>		78		vs Oakland (N) (11/21/2023)
FIELD GOAL ATTEMPTS 74 at Kentucky (11/24/2023) FIELD GOAL PERCENTAGE 608 (45-74) at Kentucky (11/24/2023) FIELD GOAL PERCENTAGE .545 (30-55) vs Utah St. (N) (11/19/2023) 3 PT FG MADE 16 at Kentucky (11/24/2023) 3 BT FG ATTEMPTS 29 vs FIU (N) (11/20/2023) 3 PT FG ATTEMPTS 29 vs FIU (N) (11/24/2023) 3 PT FG PERCENTAGE .593 (16-27) at Kentucky (11/24/2023) 3 PT FG PERCENTAGE .500 (13-26) Miami (OH) (12/02/2023) 5 PT FG PERCENTAGE .500 (13-26) Miami (OH) (12/02/2023) 6 FREE THROWS MADE 30 Duquesne (12/06/2023) vs Utah St. (N) (11/19/2023) FREE THROW ATTEMPTS 41 Duquesne (12/06/2023) vs Utah St. (N) (11/19/2023) FREE THROW PERCENTAGE .800 (12-15) at Kentucky (11/24/2023) 6 At Kentucky (11/24/2023)	FIELD GOALS MADE	45		at Kentucky (11/24/2023)
72 vs Oakland (N) (11/21/2023) FIELD GOAL PERCENTAGE .608 (45-74) at Kentucky (11/24/2023) .545 (30-55) vs Utah St. (N) (11/19/2023) 3 PT FG MADE 16 at Kentucky (11/24/2023) 3 BT FG ATTEMPTS 29 vs FIU (N) (11/20/2023) 3 PT FG ATTEMPTS 29 vs FIU (N) (11/20/2023) 3 BT FG PERCENTAGE .593 (16-27) at Kentucky (11/24/2023) 5 CO (13-26) Miami (OH) (12/02/2023)		31		vs Oakland (N) (11/21/2023)
FIELD GOAL PERCENTAGE .608 (45-74) at Kentucky (11/24/2023) 3 PT FG MADE 16 at Kentucky (11/24/2023) 3 PT FG MADE 16 at Kentucky (11/24/2023) 3 PT FG ATTEMPTS 29 vs FIU (N) (11/20/2023) 3 PT FG PERCENTAGE .593 (16-27) at Kentucky (11/24/2023) 3 PT FG PERCENTAGE .593 (16-27) at Kentucky (11/24/2023) 3 PT FG PERCENTAGE .500 (13-26) Miami (OH) (12/02/2023) FREE THROWS MADE 30 Duquesne (12/06/2023) vs Utah St. (N) (11/19/2023) FREE THROW ATTEMPTS 41 Duquesne (12/06/2023) vs Utah St. (N) (11/19/2023) FREE THROW PERCENTAGE .800 (12-15) at Kentucky (11/24/2023) REBOUNDS 50 vs Utah St. (N) (11/10/2023) vs Utah St. (N) (11/10/2023) STEALS .732 (30-41) Duquesne (12/06/2023) STEALS .737 at Kentucky (11/24/2023) 34 Steals .732 (30-41) Duquesne (12/06/2023) 34 Steals .732 .732 (30-41)	FIELD GOAL ATTEMPTS	1 :		at Kentucky (11/24/2023)
.545 (30-55) vs Utah St. (N) (11/19/2023) 3 PT FG MADE 16 at Kentucky (11/24/2023) 13 Miami (OH) (12/02/2023) 3 PT FG ATTEMPTS 29 vs FIU (N) (11/20/2023) 3 PT FG PERCENTAGE .593 (16-27) at Kentucky (11/24/2023) 3 PT FG PERCENTAGE .593 (16-27) at Kentucky (11/24/2023) FREE THROWS MADE .500 (13-26) Miami (OH) (12/02/2023) FREE THROW ATTEMPTS 11 Duquesne (12/06/2023) vs Utah St. (N) (11/19/2023) FREE THROW PERCENTAGE .800 (12-15) at Kentucky (11/24/2023) FREE THROW PERCENTAGE .800 (12-15) at Kentucky (11/24/2023) FREE THROW PERCENTAGE .800 (12-15) at Kentucky (11/24/2023) ASSISTS .732 (30-41) Duquesne (12/06/2023) STEALS .51 vs Radford (N) (11/10/2023) STEALS .20 Wiami (OH) (12/02/203) STEALS .5 vs FIU (N) (11/20/2023) STEALS .5 vs Radford (N) (11/10/2023) STEALS		72		vs Oakland (N) (11/21/2023)
B PT FG MADE 16 at Kentucky (11/24/2023) 13 Miami (OH) (12/02/2023) 3 PT FG ATTEMPTS 29 vs FIU (N) (11/20/2023) 27 at Kentucky (11/24/2023) 3 PT FG PERCENTAGE .593 (16-27) 500 (13-26) Miami (OH) (12/02/2023) FREE THROWS MADE 30 Duquesne (12/06/2023) 578 41 Duquesne (12/06/2023) 589 vs Utah St. (N) (11/19/2023) FREE THROW ATTEMPTS 41 Duquesne (12/06/2023) 580 (12-15) at Kentucky (11/24/2023) 6800 (12-15) at Kentucky (11/24/2023) 772 (30-41) Duquesne (12/06/2023) 780 .30 Vs Had St. (N) (11/10/2023) 781 .30 Queens (NC) (11/06/2023) 845 .30 Queens (NC) (11/06/2023) 851575 27 at Kentucky (11/24/2023) 860 .11 at Kentucky (11/24/2023) 87 .21 .31 Miami (OH) (12/02/203) 881 .21 .21 .21 893 .27 .31 Kentuck	FIELD GOAL PERCENTAGE	.608	(45-74)	at Kentucky (11/24/2023)
13 Miami (OH) (12/02/2023) 3 PT FG ATTEMPTS 29 vs FIU (N) (11/20/2023) 3 PT FG PERCENTAGE .593 (16-27) at Kentucky (11/24/2023) 3 PT FG PERCENTAGE .500 (13-26) Miami (OH) (12/02/2023) FREE THROWS MADE 30 Duquesne (12/06/2023) vs Utah St. (N) (11/19/2023) FREE THROW ATTEMPTS 41 Duquesne (12/06/2023) vs Utah St. (N) (11/19/2023) FREE THROW PERCENTAGE .800 (12-15) at Kentucky (11/24/2023) FREE THROW PERCENTAGE .800 (12-15) at Kentucky (11/24/2023) FREE THROW PERCENTAGE .800 (12-15) at Kentucky (11/24/2023) Garantian Streame .732 (30-41) Duquesne (12/06/2023) ASSISTS .27 at Kentucky (11/24/2023) at Kentucky (11/24/2023) STEALS .20 Miami (OH) (12/02/2023) at Kentucky (11/24/2023) STEALS .11 at Kentucky (11/24/2023) at Kentucky (11/24/2023) STEALS .5 .5 .5 vs Ruford (N) (11/10/2023) STEALS .5 .5		.545	(30-55)	vs Utah St. (N) (11/19/2023)
B PT FG ATTEMPTS 29 vs FIU (N) (1/20/2023) at Kentucky (11/24/2023) 3 PT FG PERCENTAGE .593 (16-27) .500 at Kentucky (11/24/2023) FREE THROWS MADE .500 (13-26) Miami (OH) (12/02/2023) FREE THROW ATTEMPTS .41 Duquesne (12/06/2023) FREE THROW PERCENTAGE .800 (12-15) at Kentucky (11/24/2023) FREE THROW PERCENTAGE .800 (12-15) at Kentucky (11/24/2023) FREE THROW PERCENTAGE .800 (12-15) at Kentucky (11/24/2023) REBOUNDS .50 vs Radford (N) (11/10/2023) ASSISTS .27 at Kentucky (11/24/2023) BIDCKED SHOTS .20 Miami (OH) (12/02/2023) State ShOTS .27 at Kentucky (11/24/2023) BLOCKED SHOTS .6 at Kentucky (11/24/2023) State ShOTS .20 .20 .50 .5 vs FIU (N) (11/10/2023) .5 .5 .5 .5 .5 .5 .5 .5 .5 .5 .5 .5	3 PT FG MADE	16		at Kentucky (11/24/2023)
27 at Kentucky (11/24/2023) 3 PT FG PERCENTAGE .593 (16-27) at Kentucky (11/24/2023) .500 (13-26) Miami (OH) (12/02/2023) FREE THROWS MADE 30 Duquesne (12/06/2023) .500 19 vs Utah St. (N) (11/19/2023) FREE THROW ATTEMPTS 41 Duquesne (12/06/2023) .500 (12-15) at Kentucky (11/24/2023) FREE THROW PERCENTAGE .800 (12-15) .732 (30-41) Duquesne (12/06/2023) FREE THROW PERCENTAGE .800 (12-15) .732 (30-41) Duquesne (12/06/2023) REBOUNDS 50 vs Radford (N) (11/10/2023) ASSISTS 27 at Kentucky (11/24/2023) ASSISTS 27 at Kentucky (11/24/2023) STEALS 15 vs FIU (N) (11/20/2023) BLOCKED SHOTS 6 at Kentucky (11/24/2023) .5 vs Utah St. (N) (11/19/2023) vs Radford (N) (11/10/2023) .5 vs Radford (N) (11/10/2023) vs Radford (N) (11/10/2023) .5 vs Radford (N		13		Miami (OH) (12/02/2023)
B PT FG PERCENTAGE .593 (16-27) at Kentucky (11/24/2023) FREE THROWS MADE 30 Duquesne (12/06/2023) FREE THROW ATTEMPTS 41 Duquesne (12/06/2023) FREE THROW PERCENTAGE 30 Uquesne (12/06/2023) FREE THROW PERCENTAGE 41 Duquesne (12/06/2023) FREE THROW PERCENTAGE .800 (12-15) at Kentucky (11/24/2023) FREE THROW PERCENTAGE .800 (12-15) at Kentucky (11/24/2023) REBOUNDS 50 vs Radford (N) (11/10/2023) vs Radford (N) (11/10/2023) STEALS 50 vs FlU (N) (11/20/2023) vs FlU (N) (11/20/2023) STEALS 15 vs FlU (N) (11/20/2023) vs Radford (N) (11/10/2023) BLOCKED SHOTS 6 at Kentucky (11/24/2023) vs Radford (N) (11/10/2023) 5 vs Radford (N) (11/10/2023) vs Radford (N) (11/10/2023) vs Radford (N) (11/10/2023) 6 at Kentucky (11/24/2023) vs Radford (N) (11/10/2023) vs Radford (N) (11/10/2023) 7 5 vs Radford (N) (11/10/2023) vs Radford (N) (11/10/2023) vs FlU (N) (11/20/2023)	3 PT FG ATTEMPTS	29		vs FIU (N) (11/20/2023)
.500 (13-26) Miami (OH) (12/02/2023) FREE THROWS MADE 30 Duquesne (12/06/2023) 19 vs Utah St. (N) (11/19/2023) FREE THROW ATTEMPTS 41 Duquesne (12/06/2023) 28 vs Utah St. (N) (11/19/2023) FREE THROW PERCENTAGE .800 (12-15) .732 (30-41) Duquesne (12/06/2023) REBOUNDS 50 vs Radford (N) (11/10/2023) ASSISTS 50 vs Radford (N) (11/10/2023) ASSISTS 27 at Kentucky (11/24/2023) STEALS 11 at Kentucky (11/24/2023) BLOCKED SHOTS 6 at Kentucky (11/24/2023) 5 vs Utah St. (N) (11/19/2023) vs Radford (N) (11/19/2023) 5 vs Utah St. (N) (11/19/2023) vs Flat St. (N) (11/19/2023) 6 at Kentucky (11/24/2023) vs Vtah St. (N) (11/19/2023) 7 5 vs Utah St. (N) (11/19/2023) 8 9 vs Flat St. (N) (11/19/2023) 7 5 vs Radford (N) (11/10/2023) 8 7 vs Flu (N) (11/10/2023) <th></th> <th>27</th> <th></th> <th>at Kentucky (11/24/2023)</th>		27		at Kentucky (11/24/2023)
FREE THROWS MADE 30 Duquesne (12/06/2023) FREE THROW ATTEMPTS 41 Duquesne (12/06/2023) FREE THROW PERCENTAGE .800 (12-15) at Kentucky (11/24/2023) FREE THROW PERCENTAGE .800 (12-15) at Kentucky (11/24/2023) REBOUNDS 50 vs Radford (N) (11/10/2023) ASSISTS 27 at Kentucky (11/24/2023) STEALS 10 Queens (NC) (11/06/2023) BLOCKED SHOTS 6 at Kentucky (11/24/2023) STEALS 11 at Kentucky (11/24/2023) STEALS 15 vs FIU (N) (11/10/2023) STEALS 16 at Kentucky (11/24/2023) STEALS 15 vs FIU (N) (11/20/203) STEALS 16 at Kentucky (11/24/2023) STEALS 15 vs FIU (N) (11/20/203) STEALS 16 at Kentucky (11/24/2023) STEALS 16 vs Radford (N) (11/10/2023) STEALS 11 at Kentucky (11/24/2023) STEALS 16 vs Radford (N) (11/10/2023) STURNOVERS	3 PT FG PERCENTAGE	.593	(16-27)	at Kentucky (11/24/2023)
19 vs Utah St. (N) (11/19/2023) FREE THROW ATTEMPTS 41 Duquesne (12/06/2023) 28 vs Utah St. (N) (11/19/2023) FREE THROW PERCENTAGE .800 (12-15) at Kentucky (11/24/2023) at Kentucky (11/24/2023) GBOUNDS 50 vs Radford (N) (11/10/2023) Queens (NC) (11/06/2023) 45 Queens (NC) (11/06/2023) ASSISTS 27 at Kentucky (11/24/2023) STEALS 15 vs FIU (N) (11/20/2023) BLOCKED SHOTS 6 at Kentucky (11/24/2023) 5 vs Utah St. (N) (11/19/2023) 5 5 vs Radford (N) (11/10/2023) 6 at Kentucky (11/24/2023) 7 st Kentucky (11/24/2023) 8 vs FIU (N) (11/20/203) 5 vs Utah St. (N) (11/19/2023) 5 vs Radford (N) (11/10/2023) 5 vs Radford (N) (11/10/2023) 5 vs Radford (N) (11/10/2023) 6 at Kentucky (11/26/2023) 7 st Kentucky (11/26/2023) 8 Queens (NC) (11/06/2023)		.500	(13-26)	Miami (OH) (12/02/2023)
FREE THROW ATTEMPTS 41 Duquesne (12/06/2023) vs Utah St. (N) (11/19/2023) FREE THROW PERCENTAGE .800 (12-15) at Kentucky (11/24/2023) FREE THROW PERCENTAGE .800 (12-15) at Kentucky (11/24/2023) REBOUNDS 50 vs Radford (N) (11/10/2023) ASSISTS 27 at Kentucky (11/24/2023) ASSISTS 27 at Kentucky (11/24/2023) STEALS 15 vs FIU (N) (11/20/2023) BLOCKED SHOTS 6 at Kentucky (11/24/2023) STEALS 15 vs FIU (N) (11/20/2023) STEALS 15 vs Radford (N) (11/19/2023) STEALS 16 at Kentucky (11/24/2023) BLOCKED SHOTS 6 at Kentucky (11/24/2023) STEALS 15 vs FIU (N) (11/10/2023) STEALS 16 at Kentucky (11/24/2023) STEALS 11 at Kentucky (11/24/2023) STEALS 11 at Kentucky (11/24/2023) STEALS 11 at Kentucky (11/24/2023) STEALS 10 vs Radford (N) (11/10/2023)	FREE THROWS MADE	30		Duquesne (12/06/2023)
28 vs Utah St. (N) (11/19/2023) FREE THROW PERCENTAGE .800 (12-15) at Kentucky (11/24/2023) .732 (30-41) Duquesne (12/06/2023) REBOUNDS 50 vs Radford (N) (11/10/2023) ASSISTS 27 at Kentucky (11/24/2023) ASSISTS 27 at Kentucky (11/24/2023) STEALS 15 vs FIU (N) (11/20/2023) BLOCKED SHOTS 6 at Kentucky (11/24/2023) St Substrain 5 vs Utah St. (N) (11/19/2023) TURNOVERS 18 Queens (NC) (11/06/2023) FOULS 24 Miami (OH) (12/02/2023)		19		vs Utah St. (N) (11/19/2023)
FREE THROW PERCENTAGE .800 (12-15) at Kentucky (11/24/2023) REBOUNDS 50 vs Radford (N) (11/10/2023) Queens (NC) (11/06/2023) ASSISTS 27 at Kentucky (11/24/2023) STEALS 20 Miami (OH) (12/02/2023) BLOCKED SHOTS 6 at Kentucky (11/24/2023) STEALS 11 at Kentucky (11/24/2023) STEALS 15 vs FIU (N) (11/20/2023) BLOCKED SHOTS 6 at Kentucky (11/24/2023) VS Radford (N) (11/19/2023) vs Utah St. (N) (11/19/2023) VS Radford (N) (11/10/2023) vs FIU (N) (11/20/2023) FOULS 24 Miami (OH) (12/02/2023)	FREE THROW ATTEMPTS	41		Duquesne (12/06/2023)
.732 (30-41) Duquesne (12/06/2023) REBOUNDS 50 vs Radford (N) (11/10/2023) ASSISTS 27 at Kentucky (11/24/2023) ASSISTS 20 Miami (OH) (12/02/2023) STEALS 15 vs FIU (N) (11/20/2023) BLOCKED SHOTS 6 at Kentucky (11/24/2023) STEALS 15 vs FIU (N) (11/20/2023) STEALS 5 vs Utah St. (N) (11/19/2023) STEALS 6 at Kentucky (11/24/2023) STEALS 15 vs FIU (N) (11/10/2023) STEALS 6 at Kentucky (11/24/2023) STEALS 11 at Kentucky (11/24/2023) STEALS 15 vs Utah St. (N) (11/19/2023) STEALS 16 vs FIU (N) (11/20/2023) STEALS 18 Queens (NC) (11/06/2023) STEALS 16 vs FIU (N) (11/20/2023)		28		vs Utah St. (N) (11/19/2023)
REBOUNDS 50 vs Radford (N) (11/10/2023) ASSISTS 27 at Kentucky (11/24/2023) ASSISTS 27 at Kentucky (11/24/2023) STEALS 15 vs FIU (N) (11/20/2023) BLOCKED SHOTS 6 at Kentucky (11/24/2023) STEALS 15 vs FIU (N) (11/20/2023) BLOCKED SHOTS 6 at Kentucky (11/24/2023) STEALS 11 at Kentucky (11/24/2023) STEALS 15 vs FIU (N) (11/10/2023) BLOCKED SHOTS 6 at Kentucky (11/24/2023) VS Wath St. (N) (11/10/2023) vs Wath St. (N) (11/10/2023) VS Radford (N) (11/10/2023) vs Radford (N) (11/10/2023) VS FIU (N) (11/20/203) vs FIU (N) (11/20/203) VS FIU (N) (11/20/203) vs FIU (N) (11/20/203) VS FIU (N) (11/20/2023) vs FIU (N) (11/20/2023) FOULS 24 Miami (OH) (12/02/2023)	FREE THROW PERCENTAGE	.800	(12-15)	at Kentucky (11/24/2023)
45 Queens (NC) (11/06/2023) ASSISTS 27 at Kentucky (11/24/2023) 20 Miami (OH) (12/02/2023) STEALS 15 vs FIU (N) (11/20/2023) BLOCKED SHOTS 6 at Kentucky (11/24/2023) 8LOCKED SHOTS 6 at Kentucky (11/24/2023) Vs Utah St. (N) (11/19/2023) vs Witah St. (N) (11/19/2023) Vs Radford (N) (11/10/2023) vs Radford (N) (11/10/2023) FOULS 24 Miami (OH) (12/02/2023)		.732	(30-41)	Duquesne (12/06/2023)
ASSISTS 27 20 at Kentucky (11/24/2023) Miami (OH) (12/02/2023) STEALS 15 vs FIU (N) (11/20/2023) at Kentucky (11/24/2023) BLOCKED SHOTS 6 at Kentucky (11/24/2023) STEALS 5 vs VIah St. (N) (11/19/2023) VS FUU (N) (11/20/2023) 5 vs Utah St. (N) (11/19/2023) STEALS 18 Queens (NC) (11/06/2023) FOULS 24 Miami (OH) (12/02/2023)	REBOUNDS	50		vs Radford (N) (11/10/2023)
20 Miami (OH) (12/02/2023) STEALS 15 vs FIU (N) (11/20/2023) 11 at Kentucky (11/24/2023) BLOCKED SHOTS 6 at Kentucky (11/24/2023) 5 vs Utah St. (N) (11/19/2023) 75 vs Radford (N) (11/10/2023) 70 18 Queens (NC) (11/06/2023) 70 16 vs FIU (N) (11/20/203) 70 24 Miami (OH) (12/02/2023)		45		Queens (NC) (11/06/2023)
STEALS 15 vs FIU (N) (11/20/2023) at Kentucky (11/24/2023) at Kentucky (11/24/2023) BLOCKED SHOTS 6 at Kentucky (11/24/2023) 5 vs Utah St. (N) (11/19/2023) vs Wtah St. (N) (11/10/2023) TURNOVERS 18 Queens (NC) (11/06/2023) 6 vs FIU (N) (11/20/2023) vs FIU (N) (11/20/2023) FOULS 24 Miami (OH) (12/02/2023)	ASSISTS	27		at Kentucky (11/24/2023)
11 at Kentucky (11/24/2023) BLOCKED SHOTS 6 at Kentucky (11/24/2023) 5 vs Utah St. (N) (11/19/2023) vs Utah St. (N) (11/10/2023) TURNOVERS 18 Queens (NC) (11/06/2023) 60 vs FIU (N) (11/20/2023) vs FIU (N) (11/20/2023) FOULS 24 Miami (OH) (12/02/2023)		20		Miami (OH) (12/02/2023)
BLOCKED SHOTS 6 at Kentucky (11/24/2023) 5 vs Utah St. (N) (11/19/2023) vs Wtah St. (N) (11/10/2023) 7URNOVERS 18 Queens (NC) (11/06/2023) 16 vs FIU (N) (11/20/2023) FOULS 24 Miami (OH) (12/02/2023)	STEALS	15		vs FIU (N) (11/20/2023)
5 vs Utah St. (N) (11/19/2023) 5 vs Radford (N) (11/10/2023) TURNOVERS 18 Queens (NC) (11/06/2023) 16 vs FIU (N) (11/20/2023) FOULS 24 Miami (OH) (12/02/2023)		11		at Kentucky (11/24/2023)
5 vs Radford (N) (11/10/2023) TURNOVERS 18 Queens (NC) (11/06/2023) 16 vs FIU (N) (11/20/2023) FOULS 24 Miami (OH) (12/02/2023)	BLOCKED SHOTS	6		at Kentucky (11/24/2023)
TURNOVERS 18 Queens (NC) (11/06/2023) 16 vs FIU (N) (11/20/2023) FOULS 24 Miami (OH) (12/02/2023)		5		vs Utah St. (N) (11/19/2023)
16 vs FIU (N) (11/20/2023) FOULS 24 Miami (OH) (12/02/2023)		5		vs Radford (N) (11/10/2023)
FOULS 24 Miami (OH) (12/02/2023)	TURNOVERS	18		Queens (NC) (11/06/2023)
		16		vs FIU (N) (11/20/2023)
21 vs FIU (N) (11/20/2023)	FOULS	24		Miami (OH) (12/02/2023)
		21		vs FIU (N) (11/20/2023)





Marshall - Game Lows

POINTS	60		vs Utah St. (N) (11/19/2023)
	62		vs Radford (N) (11/10/2023)
	71		vs Oakland (N) (11/21/2023)
	72		Duquesne (12/06/2023)
	74		Miami (OH) (12/02/2023)
FIELD GOALS MADE	21		vs Utah St. (N) (11/19/2023)
	21		vs Radford (N) (11/10/2023)
FIELD GOAL ATTEMPTS	52		vs FIU (N) (11/20/2023)
	60		vs Utah St. (N) (11/19/2023)
FIELD GOAL PERCENTAGE	.323	(21-65)	vs Radford (N) (11/10/2023)
	.350	(21-60)	vs Utah St. (N) (11/19/2023)
3 PT FG MADE	4		Duquesne (12/06/2023)
	4		vs Utah St. (N) (11/19/2023)
	4		vs Radford (N) (11/10/2023)
3 PT FG ATTEMPTS	18		vs Utah St. (N) (11/19/2023)
	19		vs Radford (N) (11/10/2023)
3 PT FG PERCENTAGE	.160	(4-25)	Duquesne (12/06/2023)
	.200	(7-35)	vs Oakland (N) (11/21/2023)
FREE THROWS MADE	9		Queens (NC) (11/06/2023)
	10		vs Oakland (N) (11/21/2023)
FREE THROW ATTEMPTS	14		vs Oakland (N) (11/21/2023)
	16		Queens (NC) (11/06/2023)
FREE THROW PERCENTAGE	.563	(9-16)	Queens (NC) (11/06/2023)
	.652	(15-23)	at Kentucky (11/24/2023)
REBOUNDS	36		vs FIU (N) (11/20/2023)
	36		vs Utah St. (N) (11/19/2023)
ASSISTS	7		Duquesne (12/06/2023)
	11		Miami (OH) (12/02/2023)
	11		vs Utah St. (N) (11/19/2023)
STEALS	3		Miami (OH) (12/02/2023)
	5		vs Utah St. (N) (11/19/2023)
BLOCKED SHOTS	1		Duquesne (12/06/2023)
	2		vs Utah St. (N) (11/19/2023)
TURNOVERS	6		vs Radford (N) (11/10/2023)
	12		Duquesne (12/06/2023)
	12		Queens (NC) (11/06/2023)
	13		at Kentucky (11/24/2023)
FOULS	13		vs FIU (N) (11/20/2023)





Opponent - Game Lows

opponent - dunie Lows			
POINTS	66		vs Radford (N) (11/10/2023)
	69		vs FIU (N) (11/20/2023)
	73		Queens (NC) (11/06/2023)
	78		vs Oakland (N) (11/21/2023)
	79		Miami (OH) (12/02/2023)
FIELD GOALS MADE	23		vs Radford (N) (11/10/2023)
	24		Duquesne (12/06/2023)
FIELD GOAL ATTEMPTS	54		Duquesne (12/06/2023)
	55		vs Utah St. (N) (11/19/2023)
FIELD GOAL PERCENTAGE	.377	(23-61)	vs Radford (N) (11/10/2023)
	.386	(27-70)	Queens (NC) (11/06/2023)
3 PT FG MADE	4		vs Utah St. (N) (11/19/2023)
	7		Duquesne (12/06/2023)
	7		vs Oakland (N) (11/21/2023)
	7		vs FIU (N) (11/20/2023)
	7		Queens (NC) (11/06/2023)
3 PT FG ATTEMPTS	14		vs Utah St. (N) (11/19/2023)
	20		Duquesne (12/06/2023)
3 PT FG PERCENTAGE	.241	(7-29)	vs FIU (N) (11/20/2023)
	.269	(7-26)	Queens (NC) (11/06/2023)
FREE THROWS MADE	6		vs FIU (N) (11/20/2023)
	9		vs Oakland (N) (11/21/2023)
FREE THROW ATTEMPTS	12		vs FIU (N) (11/20/2023)
	14		vs Oakland (N) (11/21/2023)
FREE THROW PERCENTAGE	.500		vs FIU (N) (11/20/2023)
	.600	(12-20)	Queens (NC) (11/06/2023)
REBOUNDS	34		vs FIU (N) (11/20/2023)
	35		Miami (OH) (12/02/2023)
ASSISTS	10		Duquesne (12/06/2023)
	12		vs Radford (N) (11/10/2023)
STEALS	4		vs Radford (N) (11/10/2023)
	5		vs Utah St. (N) (11/19/2023)
BLOCKED SHOTS	1		vs Oakland (N) (11/21/2023)
	1		vs FIU (N) (11/20/2023)
TURNOVERS	9		at Kentucky (11/24/2023)
	10		vs Oakland (N) (11/21/2023)
FOULS	14		vs Oakland (N) (11/21/2023)
	14		Queens (NC) (11/06/2023)





2023-24 Marshall Men's Basketball Player Highs Analysis All games

Marshall - Individual Game Highs

POINTS	22		Obinna Anochili-Killen at Kentucky (11/24/2023)
	20		Cameron Crawford vs Duquesne (12/06/2023)
	18		Kevon Voyles vs Oakland (N) (11/21/2023)
	18		Kevon Voyles vs FIU (N) (11/20/2023)
	18		Kamdyn Curfman vs Radford (N) (11/10/2023)
	18		Kevon Voyles vs Queens (NC) (11/06/2023)
FIELD GOALS MADE	10		Obinna Anochili-Killen at Kentucky (11/24/2023)
	9		Cameron Crawford vs Duquesne (12/06/2023)
FIELD GOAL ATTEMPTS	22		Kevon Voyles vs Queens (NC) (11/06/2023)
	20		Obinna Anochili-Killen at Kentucky (11/24/2023)
FIELD GOAL PERCENTAGE (min 5 made)	.750	(6-8)	Wyatt Fricks vs FIU (N) (11/20/2023)
	.667	(6-9)	Nate Martin at Kentucky (11/24/2023)
	.667	(6-9)	Jacob Conner vs FIU (N) (11/20/2023)
3 PT FG MADE	4	. ,	Kamdyn Curfman vs Radford (N) (11/10/2023)
	3		Kamdyn Curfman at Kentucky (11/24/2023)
	3		Kevon Voyles vs Oakland (N) (11/21/2023)
	3		Jacob Conner vs FIU (N) (11/20/2023)
	3		Kamdyn Curfman vs Queens (NC) (11/06/2023)
	3		Cameron Crawford vs Queens (NC) (11/06/2023)
3 PT FG ATTEMPTS	11		Kamdyn Curfman vs Oakland (N) (11/21/2023)
STITIC ATTEM 15	10		Kamdyn Curfman at Kentucky (11/24/2023)
	10		Kevon Voyles vs Queens (NC) (11/24/2023)
3 PT FG PERCENTAGE (min 2 made)	.750	(3-4)	Cameron Crawford vs Queens (NC) (11/06/2023)
S FT FG FERCENTAGE (IIIII 2 IIIdue)	.667	(2-3)	Kycen Pruett vs Miami (OH) (12/02/2023)
	.667	(2-3)	
		(2-3)	Kevon Voyles at Kentucky (11/24/2023)
FREE THROWS MADE	11		Kevon Voyles vs FIU (N) (11/20/2023)
	7		Obinna Anochili-Killen vs Miami (OH) (12/02/2023)
			Ryan Nutter at Kentucky (11/24/2023)
FREE THROW ATTEMPTS	12		Obinna Anochili-Killen vs Miami (OH) (12/02/2023)
	12	(4 4)	Kevon Voyles vs FIU (N) (11/20/2023)
FREE THROW PERCENTAGE (min 3 made)	1.000	(4-4)	Chase McKey vs Duquesne (12/06/2023)
	1.000	(4-4)	Nate Martin vs Oakland (N) (11/21/2023)
	1.000	(4-4)	Nate Martin vs FIU (N) (11/20/2023)
	1.000	(4-4)	Kamdyn Curfman vs Radford (N) (11/10/2023)
	1.000	(3-3)	Kamdyn Curfman vs Miami (OH) (12/02/2023)
REBOUNDS	12		Obinna Anochili-Killen vs Duquesne (12/06/2023)
	11		Nate Martin vs Duquesne (12/06/2023)
	11		Wyatt Fricks vs Oakland (N) (11/21/2023)
	11		Nate Martin vs Oakland (N) (11/21/2023)
	11		Nate Martin vs FIU (N) (11/20/2023)
	11		Nate Martin vs Radford (N) (11/10/2023)
ASSISTS	5		Kamdyn Curfman vs Queens (NC) (11/06/2023)
	5		Kevon Voyles vs Queens (NC) (11/06/2023)
STEALS	5		Kevon Voyles vs Radford (N) (11/10/2023)
	3		Nate Martin vs Duquesne (12/06/2023)
	3		Kevon Voyles vs FIU (N) (11/20/2023)
	3		Wyatt Fricks vs Queens (NC) (11/06/2023)
	3		Cameron Crawford vs Queens (NC) (11/06/2023)
	3		Kevon Voyles vs Queens (NC) (11/06/2023)
BLOCKED SHOTS	4		Goran Miladinovic vs Oakland (N) (11/21/2023)
	4		Nate Martin vs Radford (N) (11/10/2023)
TURNOVERS	6		Jacob Conner at Kentucky (11/24/2023)
	6		Jacob Conner vs Oakland (N) (11/21/2023)
-			





Marshall - Individual Game Highs

FOULS	5	Kevon Voyles vs Duquesne (12/06/2023)
	5	Nate Martin vs Miami (OH) (12/02/2023)
	5	Ryan Nutter vs Miami (OH) (12/02/2023)
	5	Nate Martin vs Oakland (N) (11/21/2023)
	5	Ryan Nutter vs Utah St. (N) (11/19/2023)





2023-24 Marshall Men's Basketball Team Game-by-Game All games

				Tota	I	3-Pointe	ers	Free thr	ows		Rebo	ounds								
Opponent	Date	Score		FG-FGA	РСТ	3FG-3FGA	РСТ	FT-FTA	РСТ	OFF	DEF	тот	AVG	PF	Α	то	BLK	STL	PTS	AVG
Queens (NC)	11/06/2023	89-73	W	36-74	.486	8-26	.308	9-16	.563	14	29	43	43.0	18	15	12	9	11	89	89.0
vs Radford	11/10/2023	62-66	L	21-65	.323	4-19	.211	16-22	.727	14	26	40	41.5	17	12	6	6	7	62	75.5
vs Utah St.	11/19/2023	60-83	L	21-60	.350	4-18	.222	14-21	.667	12	24	36	39.7	21	11	13	2	5	60	70.3
vs FIU	11/20/2023	80-69	W	26-52	.500	7-24	.292	21-22	.955	8	28	36	38.8	13	19	19	4	6	80	72.8
vs Oakland	11/21/2023	71-78	L	27-73	.370	7-35	.200	10-14	.714	17	31	48	40.6	16	16	13	7	7	71	72.4
at Kentucky	11/24/2023	82-118	L	29-69	.420	9-26	.346	15-23	.652	17	21	38	40.2	13	18	16	5	6	82	74.0
Miami (OH)	12/02/2023	74-79	L	23-64	.359	8-27	.296	20-27	.741	15	32	47	41.1	19	11	15	8	3	74	74.0
Duquesne	12/06/2023	72-85	L	26-70	.371	4-25	.160	16-24	.667	14	27	41	41.1	26	7	12	1	7	72	73.8
Total		590		209-527	.397	51-200	.255	121-169	.716	111	218	329	41.1	143	109	106	42	52	590	73.8
Opponents		651		234-515	.454	70-192	.365	113-169	.669	93	230	323	40.4	145	132	107	28	68	651	81.4

Marshall Averages

Games Played	Points/ game	FG Pct	3FG Pct	FT Pct	Rebounds/ game	Assists/ game	Turnovers/ game	Assist/Turnover ratio	Steals/ game	Blocks/ game
8	73.8	39.7	25.5	71.6	41.1	13.6	13.3	1.0	6.5	5.3





#0 VOYLES, Kevon

				Tota	al	3-Pointe	ers	Free tl	hrows		Rebo	unds	5							
Opponent	Date	GS	MIN	FG-FGA	РСТ	3FG-3FGA	РСТ	FT-FTA	РСТ	OFF	DEF	тот	AVG	PF	Α	то	BLK	STL	PTS	AVG
Queens (NC)	11/06/2023	*	31:09	8-22	.364	2-10	.200	0-2	.000	3	3	6	6.0	1	5	1	0	3	18	18.0
vs Radford	11/10/2023	*	28:11	3-16	.188	0-6	.000	2-2	1.000	0	1	1	3.5	3	0	2	0	5	8	13.0
vs Utah St.	11/19/2023	*	31:19	7-17	.412	1-5	.200	2-4	.500	0	2	2	3.0	3	1	3	0	0	17	14.3
vs FIU	11/20/2023	*	20:44	3-7	.429	1-5	.200	11-12	.917	1	3	4	3.3	2	0	4	0	3	18	15.3
vs Oakland	11/21/2023	*	33:19	7-14	.500	3-8	.375	1-2	.500	1	0	1	2.8	2	1	2	1	2	18	15.8
at Kentucky	11/24/2023	*	16:35	4-6	.667	2-3	.667	0-1	.000	0	2	2	2.7	2	3	2	0	0	10	14.8
Miami (OH)	12/02/2023	*	17:32	4-11	.364	2-5	.400	0-0	.000	1	3	4	2.9	3	1	0	0	0	10	14.1
Duquesne	12/06/2023	*	29:05	5-13	.385	0-4	.000	2-3	.667	1	5	6	3.3	5	3	1	0	0	12	13.9
Totals		8	207:54	41-106	.387	11-46	.239	18-26	.692	7	19	26	3.3	21	14	15	1	13	111	13.9

Games Played	Minutes/ game	Points/ game	FG Pct	3FG Pct	FT Pct	Rebounds/ game	Assists/ game	Turnovers/ game	Assist/Turnover ratio	Steals/ game	Blocks/ game
8	26.0	13.9	38.7	23.9	69.2	3.3	1.8	1.9	0.9	1.6	0.1





#1 MCKEY, Chase

				Tota	al	3-Pointe	ers	Free t	hrows	I	Rebou	Ind	5					
Opponent	Date	GS	MIN	FG-FGA	РСТ	3FG-3FGA	РСТ	FT-FTA	РСТ	OFF	DEF T	ΌТ	AVG	PF	A TO) BLK	STL F	TS AVG
vs Utah St.	11/19/2023		06:09	0-3	.000	0-0	.000	0-0	.000	1	0	1	1.0	2	0 0	0	0	0.0
Duquesne	12/06/2023		19:21	0-3	.000	0-0	.000	4-4	1.000	0	2	2	1.5	4	0 1	0	1	4 2.0
Totals		0	25:30	0-6	.000	0-0	.000	4-4	1.000	1	2	3	1.5	6	0 1	0	1	4 2.0

 ames ayed	Minutes/ game	Points/ game	FG Pct	3FG Pct	FT Pct	Rebounds/ game	Assists/ game	Turnovers/ game	Assist/Turnover ratio	Steals/ game	Blocks/ game
2	12.8	2.0	0.0	0.0	100.0	1.5	0.0	0.5	0.0	0.5	0.0





#2 FRICKS, Wyatt

				Tot	al	3-Point	ers	Free tl	hrows		Rebo	und	5							
Opponent	Date	GS	MIN	FG-FGA	РСТ	3FG-3FGA	РСТ	FT-FTA	РСТ	OFF	DEF	тот	AVG	PF	A	то	BLK	STL	PTS	AVG
Queens (NC)	11/06/2023		30:47	4-9	.444	0-2	.000	1-2	.500	1	4	5	5.0	4	1	1	3	3	9	9.0
vs Radford	11/10/2023		20:17	1-5	.200	0-2	.000	2-4	.500	0	4	4	4.5	1	0	0	0	0	4	6.5
vs Utah St.	11/19/2023		10:02	0-1	.000	0-1	.000	1-2	.500	0	2	2	3.7	1	0	1	0	0	1	4.7
vs FIU	11/20/2023	*	29:12	6-8	.750	1-1	1.000	2-2	1.000	0	4	4	3.8	1	0	2	1	0	15	7.3
vs Oakland	11/21/2023	*	22:43	4-9	.444	0-2	.000	1-2	.500	5	6	11	5.2	2	2	0	0	2	9	7.6
at Kentucky	11/24/2023		04:51	0-2	.000	0-0	.000	0-0	.000	0	0	0	4.3	0	0	0	1	0	0	6.3
Miami (OH)	12/02/2023		17:07	3-7	.429	1-4	.250	0-0	.000	1	1	2	4.0	1	1	1	1	0	7	6.4
Duquesne	12/06/2023		04:33	1-1	1.000	0-0	.000	0-0	.000	0	0	0	3.5	1	0	1	0	0	2	5.9
Totals		2	139:32	19-42	.452	2-12	.167	7-12	.583	7	21	28	3.5	11	4	6	6	5	47	5.9

Games Played	Minutes/ game	Points/ game	FG Pct	3FG Pct	FT Pct	Rebounds/ game	Assists/ game	Turnovers/ game	Assist/Turnover ratio	Steals/ game	Blocks/ game
8	17.4	5.9	45.2	16.7	58.3	3.5	0.5	0.8	0.7	0.6	0.8





#4 CONNER, Jacob

				Tota	al	3-Pointe	ers	Free th	nrows	F	Rebo	unds	5							
Opponent	Date	GS	MIN	FG-FGA	РСТ	3FG-3FGA	РСТ	FT-FTA	РСТ	OFF	DEF	тот	AVG	PF	A	то	BLK	STL	PTS	AVG
Queens (NC)	11/06/2023	*	22:10	2-3	.667	0-0	.000	0-0	.000	0	3	3	3.0	4	1	1	2	1	4	4.0
vs Radford	11/10/2023	*	24:26	0-2	.000	0-1	.000	0-0	.000	1	4	5	4.0	2	4	1	0	0	0	2.0
vs Utah St.	11/19/2023	*	21:03	2-6	.333	0-3	.000	2-3	.667	3	4	7	5.0	2	2	1	0	0	6	3.3
vs FIU	11/20/2023	*	24:42	6-9	.667	3-5	.600	0-0	.000	0	1	1	4.0	2	4	3	1	0	15	6.3
vs Oakland	11/21/2023	*	29:44	3-12	.250	1-8	.125	2-4	.500	0	3	3	3.8	3	3	6	0	2	9	6.8
at Kentucky	11/24/2023	*	30:26	3-9	.333	2-6	.333	5-6	.833	1	3	4	3.8	0	2	6	0	2	13	7.8
Miami (OH)	12/02/2023	*	33:23	2-12	.167	1-5	.200	4-5	.800	4	5	9	4.6	1	1	2	2	0	9	8.0
Duquesne	12/06/2023	*	14:22	0-3	.000	0-2	.000	0-0	.000	1	1	2	4.3	1	0	0	0	0	0	7.0
Totals		8	200:16	18-56	.321	7-30	.233	13-18	.722	10	24	34	4.3	15	17	20	5	5	56	7.0

Games Played	Minutes/ game	Points/ game	FG Pct	3FG Pct	FT Pct	Rebounds/ game	Assists/ game	Turnovers/ game	Assist/Turnover ratio	Steals/ game	Blocks/ game
8	25.0	7.0	32.1	23.3	72.2	4.3	2.1	2.5	0.9	0.6	0.6





#5 CRAWFORD, Cameron

				Tota	al	3-Pointe	ers	Free th	rows		Rebo	und	5							
Opponent	Date	GS	MIN	FG-FGA	РСТ	3FG-3FGA	РСТ	FT-FTA	РСТ	OFF	DEF	тот	AVG	PF	Α	то	BLK	STL	PTS	AVG
Queens (NC)	11/06/2023		22:02	5-8	.625	3-4	.750	1-2	.500	1	2	3	3.0	2	1	1	1	3	14	14.0
vs Radford	11/10/2023		17:31	2-8	.250	0-1	.000	0-0	.000	2	1	3	3.0	1	2	1	0	1	4	9.0
vs Utah St.	11/19/2023	*	27:51	2-8	.250	0-0	.000	6-7	.857	1	5	6	4.0	2	4	2	0	2	10	9.3
vs FIU	11/20/2023		18:13	3-9	.333	1-3	.333	0-0	.000	0	0	0	3.0	0	2	1	0	0	7	8.8
vs Oakland	11/21/2023		25:14	4-13	.308	1-6	.167	0-0	.000	1	4	5	3.4	0	3	2	0	0	9	8.8
at Kentucky	11/24/2023		07:27	0-4	.000	0-1	.000	0-0	.000	2	0	2	3.2	0	2	2	0	0	0	7.3
Duquesne	12/06/2023		28:09	9-18	.500	1-6	.167	1-2	.500	2	1	3	3.1	3	2	5	0	2	20	9.1
Totals		1	146:27	25-68	.368	6-21	.286	8-11	.727	9	13	22	3.1	8	16	14	1	8	64	9.1

Games Played	Minutes/ game	Points/ game	FG Pct	3FG Pct	FT Pct	Rebounds/ game	Assists/ game	Turnovers/ game	Assist/Turnover ratio	Steals/ game	Blocks/ game
7	20.9	9.1	36.8	28.6	72.7	3.1	2.3	2.0	1.1	1.1	0.1





#11 CURFMAN, Kamdyn

				Tota	al	3-Pointe	ers	Free th	nrows		Rebo	und	5							
Opponent	Date	GS	MIN	FG-FGA	РСТ	3FG-3FGA	РСТ	FT-FTA	РСТ	OFF	DEF	тот	AVG	PF	Α	то	BLK	STL	PTS	AVG
Queens (NC)	11/06/2023	*	35:36	5-13	.385	3-9	.333	2-2	1.000	1	3	4	4.0	0	5	4	0	0	15	15.0
vs Radford	11/10/2023	*	34:33	5-14	.357	4-7	.571	4-4	1.000	0	1	1	2.5	3	4	1	0	1	18	16.5
vs Utah St.	11/19/2023	*	38:01	3-10	.300	2-6	.333	0-1	.000	0	1	1	2.0	1	1	3	0	1	8	13.7
vs FIU	11/20/2023	*	29:40	2-9	.222	1-8	.125	0-0	.000	0	1	1	1.8	1	4	4	0	2	5	11.5
vs Oakland	11/21/2023	*	31:21	2-12	.167	2-11	.182	0-0	.000	0	3	3	2.0	0	3	1	0	0	6	10.4
at Kentucky	11/24/2023	*	27:25	3-10	.300	3-10	.300	0-0	.000	0	1	1	1.8	0	2	2	0	1	9	10.2
Miami (OH)	12/02/2023	*	30:15	4-10	.400	2-7	.286	3-3	1.000	1	2	3	2.0	1	2	2	0	0	13	10.6
Duquesne	12/06/2023	*	30:20	4-10	.400	2-7	.286	4-5	.800	1	2	3	2.1	2	1	1	0	0	14	11.0
Totals		8	257:11	28-88	.318	19-65	.292	13-15	.867	3	14	17	2.1	8	22	18	0	5	88	11.0

Games Played	Minutes/ game	Points/ game	FG Pct	3FG Pct	FT Pct	Rebounds/ game	Assists/ game	Turnovers/ game	Assist/Turnover ratio	Steals/ game	Blocks/ game
8	32.1	11.0	31.8	29.2	86.7	2.1	2.8	2.3	1.2	0.6	0.0





#13 THIENEMAN, Creighton

				Tota	al	3-Pointe	ers	Free th	rows	F	Rebo	und	5						
Opponent	Date	GS	MIN	FG-FGA	РСТ	3FG-3FGA	РСТ	FT-FTA	РСТ	OFF	DEF	тот	AVG	PF A	то	BLK	STL P	TS A	VG
Miami (OH)	12/02/2023		01:48	0-0	.000	0-0	.000	0-0	.000	1	1	2	2.0	0 0) 2	0	0	0 0).0
Totals		0	01:48	0-0	.000	0-0	.000	0-0	.000	1	1	2	2.0	0 0) 2	0	0	0 0	.0

Games	Minutes/	Points/	FG	3FG	FT	Rebounds/	Assists/	Turnovers/	Assist/Turnover	Steals/	Blocks/
Played	game	game	Pct	Pct	Pct	game	game	game	ratio	game	game
1	1.8	0.0	0.0	0.0	0.0	2.0	0.0	2.0	0.0	0.0	0.0





#14 NUTTER, Ryan

				Tota	al	3-Pointe	ers	Free t	nrows		Rebo	unds	5							
Opponent	Date	GS	MIN	FG-FGA	РСТ	3FG-3FGA	РСТ	FT-FTA	РСТ	OFF	DEF	тот	AVG	PF	A	то	BLK	STL	PTS /	٩VG
Queens (NC)	11/06/2023		09:57	0-0	.000	0-0	.000	0-0	.000	0	1	1	1.0	0	2	0	0	0	0	0.0
vs Radford	11/10/2023		08:25	0-2	.000	0-1	.000	0-0	.000	0	0	0	0.5	0	0	0	2	0	0	0.0
vs Utah St.	11/19/2023		24:16	2-4	.500	0-0	.000	1-2	.500	2	1	3	1.3	5	3	1	0	0	5	1.7
vs FIU	11/20/2023		24:45	0-2	.000	0-2	.000	2-2	1.000	1	2	3	1.8	1	3	2	0	0	2	1.8
vs Oakland	11/21/2023		11:32	0-1	.000	0-0	.000	2-2	1.000	2	0	2	1.8	2	2	0	0	0	2	1.8
at Kentucky	11/24/2023		25:32	1-3	.333	0-1	.000	7-8	.875	0	2	2	1.8	4	4	2	0	0	9	3.0
Miami (OH)	12/02/2023		29:05	2-5	.400	0-0	.000	0-0	.000	0	2	2	1.9	5	3	1	1	1	4	3.1
Duquesne	12/06/2023		02:57	0-0	.000	0-0	.000	0-0	.000	0	0	0	1.6	1	0	2	0	0	0	2.8
Totals		0	136:29	5-17	.294	0-4	.000	12-14	.857	5	8	13	1.6	18	17	8	3	1	22	2.8

Games Played	Minutes/ game	Points/ game	FG Pct	3FG Pct	FT Pct	Rebounds/ game	Assists/ game	Turnovers/ game	Assist/Turnover ratio	Steals/ game	Blocks/ game
8	17.1	2.8	29.4	0.0	85.7	1.6	2.1	1.0	2.1	0.1	0.4





#15 SARENAC, Marko

				Tota	al	3-Pointe	ers	Free th	rows	Re	boun	ds						
Opponent	Date	GS	MIN	FG-FGA	РСТ	3FG-3FGA	РСТ	FT-FTA	РСТ	OFF D	EF TO	T AVG	PF	А ТС) BLK	STL P	TS /	٩VG
vs Utah St.	11/19/2023		09:06	0-2	.000	0-2	.000	0-0	.000	0	3	3 3.0	1	0 0) 0	0	0	0.0
Miami (OH)	12/02/2023		04:46	1-3	.333	0-1	.000	0-0	.000	0	0 () 1.5	0	1 0) 0	0	2	1.0
Totals		0	13:52	1-5	.200	0-3	.000	0-0	.000	0	3 3	3 1.5	1	1 0	0	0	2	1.0

Games	Minutes/	Points/	FG Pct	3FG	FT	Rebounds/	Assists/	Turnovers/	Assist/Turnover	Steals/	Blocks/
Played	game	game		Pct	Pct	game	game	game	ratio	game	game
2	6.9	1.0	20.0	0.0	0.0	1.5	0.5	0.0	1.0	0.0	0.0





#21 MILADINOVIC, Goran

				Tot	al	3-Point	ers	Free t	nrows		Rebou	unds	5							
Opponent	Date	GS	MIN	FG-FGA	РСТ	3FG-3FGA	РСТ	FT-FTA	РСТ	OFF	DEF 1	гот	AVG	PF	Α	то	BLK	STL	PTS	AVG
vs Utah St.	11/19/2023		07:03	1-3	.333	1-1	1.000	0-0	.000	0	0	0	0.0	1	0	0	1	0	3	3.0
vs FIU	11/20/2023		17:28	2-2	1.000	0-0	.000	2-2	1.000	1	6	7	3.5	3	3	2	0	1	6	4.5
vs Oakland	11/21/2023		19:17	3-5	.600	0-0	.000	0-0	.000	3	6	9	5.3	2	1	2	4	1	6	5.0
at Kentucky	11/24/2023		16:54	2-6	.333	0-1	.000	1-4	.250	2	4	6	5.5	2	1	0	1	1	5	5.0
Miami (OH)	12/02/2023		04:56	0-0	.000	0-0	.000	0-0	.000	0	0	0	4.4	0	1	0	0	0	0	4.0
Totals		0	65:38	8-16	.500	1-2	.500	3-6	.500	6	16	22	4.4	8	6	4	6	3	20	4.0

Games Played	Minutes/ game	Points/ game	FG Pct	3FG Pct	FT Pct	Rebounds/ game	Assists/ game	Turnovers/ game	Assist/Turnover ratio	Steals/ game	Blocks/ game
5	13.1	4.0	50.0	50.0	50.0	4.4	1.2	0.8	1.5	0.6	1.2





#25 ANOCHILI-KILLEN, Obinna

				Tota	al	3-Pointe	ers	Free th	rows	I	Rebo	unds	5							
Opponent	Date	GS	MIN	FG-FGA	РСТ	3FG-3FGA	РСТ	FT-FTA	РСТ	OFF	DEF	тот	AVG	PF	A	то	BLK	STL	PTS	AVG
Queens (NC)	11/06/2023	*	26:12	5-8	.625	0-1	.000	4-6	.667	2	3	5	5.0	4	0	1	2	1	14	14.0
vs Radford	11/10/2023	*	31:44	4-8	.500	0-1	.000	4-7	.571	1	4	5	5.0	3	1	1	0	0	12	13.0
at Kentucky	11/24/2023	*	37:22	10-20	.500	2-4	.500	0-2	.000	3	3	6	5.3	3	1	2	2	1	22	16.0
Miami (OH)	12/02/2023	*	29:12	1-6	.167	0-2	.000	7-12	.583	3	7	10	6.5	1	0	4	2	2	9	14.3
Duquesne	12/06/2023	*	34:09	5-17	.294	0-4	.000	3-6	.500	5	7	12	7.6	3	1	0	1	0	13	14.0
Totals		5	158:39	25-59	.424	2-12	.167	18-33	.545	14	24	38	7.6	14	3	8	7	4	70	14.0

Games Played	Minutes/ game	Points/ game	FG Pct	3FG Pct	FT Pct	Rebounds/ game	Assists/ game	Turnovers/ game	Assist/Turnover ratio	Steals/ game	Blocks/ game
5	31.7	14.0	42.4	16.7	54.5	7.6	0.6	1.6	0.4	0.8	1.4





#30 PRUETT, Kycen

				Tota	al	3-Pointe	ers	Free th	rows	R	eboı	unds	5							
Opponent	Date	GS	MIN	FG-FGA	РСТ	3FG-3FGA	РСТ	FT-FTA	РСТ	OFF [DEF 1	ГОТ	AVG	PF	A	то	BLK	STL P	TS /	AVG
Miami (OH)	12/02/2023		08:12	2-4	.500	2-3	.667	0-0	.000	1	1	2	2.0	2	0	0	0	0	6	6.0
Duquesne	12/06/2023		13:52	1-2	.500	1-2	.500	0-0	.000	0	1	1	1.5	2	0	0	0	1	3	4.5
Totals		0	22:04	3-6	.500	3-5	.600	0-0	.000	1	2	3	1.5	4	0	0	0	1	9	4.5

Games	Minutes/	Points/	FG Pct	3FG	FT	Rebounds/	Assists/	Turnovers/	Assist/Turnover	Steals/	Blocks/
Played	game	game		Pct	Pct	game	game	game	ratio	game	game
2	11.0	4.5	50.0	60.0	0.0	1.5	0.0	0.0	0.0	0.5	0.0





#41 MARTIN, Nate

				Tota	al	3-Pointe	ers	Free th	irows		Rebo	ound	s							
Opponent	Date	GS	MIN	FG-FGA	РСТ	3FG-3FGA	РСТ	FT-FTA	РСТ	OFF	DEF	тот	AVG	PF	A	то	BLK	STL	PTS	AVG
Queens (NC)	11/06/2023	*	22:07	7-11	.636	0-0	.000	1-2	.500	4	5	9	9.0	3	0	3	1	0	15	15.0
vs Radford	11/10/2023	*	34:53	6-10	.600	0-0	.000	4-5	.800	3	8	11	10.0	4	1	0	4	0	16	15.5
vs Utah St.	11/19/2023	*	25:10	4-6	.667	0-0	.000	2-2	1.000	1	4	5	8.3	3	0	2	1	2	10	13.7
vs FIU	11/20/2023	*	35:16	4-6	.667	0-0	.000	4-4	1.000	3	8	11	9.0	3	3	1	2	0	12	13.3
vs Oakland	11/21/2023	*	26:50	4-7	.571	0-0	.000	4-4	1.000	4	7	11	9.4	5	1	0	2	0	12	13.0
at Kentucky	11/24/2023	*	33:28	6-9	.667	0-0	.000	2-2	1.000	5	5	10	9.5	2	3	0	1	1	14	13.2
Miami (OH)	12/02/2023	*	23:44	4-6	.667	0-0	.000	6-7	.857	2	8	10	9.6	5	1	3	2	0	14	13.3
Duquesne	12/06/2023	*	23:12	1-3	.333	0-0	.000	2-4	.500	4	7	11	9.8	4	0	1	0	3	4	12.1
Totals		8	224:40	36-58	.621	0-0	.000	25-30	.833	26	52	78	9.8	29	9	10	13	6	97	12.1

Games Played	Minutes/ game	Points/ game	FG Pct	3FG Pct	FT Pct	Rebounds/ game	Assists/ game	Turnovers/ game	Assist/Turnover ratio	Steals/ game	Blocks/ game
8	28.1	12.1	62.1			9.8	1.1	1.3	0.9	0.8	1.6





Opponent - Individual Game Highs

Opponent - Individual Game Highs			:
POINTS	28		D.J. Wagner at Kentucky (11/24/2023)
	24		Jimmy Clark III vs Duquesne (12/06/2023)
	23		Antonio Reeves at Kentucky (11/24/2023)
	22		Kenyon Giles vs Radford (N) (11/10/2023)
	20		Rocket Watts vs Oakland (N) (11/21/2023)
FIELD GOALS MADE	10		D.J. Wagner at Kentucky (11/24/2023)
	9		Chris Conway vs Oakland (N) (11/21/2023)
FIELD GOAL ATTEMPTS	22		Kenyon Giles vs Radford (N) (11/10/2023)
	18		Deyton Albury vs Queens (NC) (11/06/2023)
FIELD GOAL PERCENTAGE (min 5 made)	.875	(7-8)	Rob Dillingham at Kentucky (11/24/2023)
	.714	(10-14)	D.J. Wagner at Kentucky (11/24/2023)
	.714	(5-7)	Mason Falslev vs Utah St. (N) (11/19/2023)
3 PT FG MADE	5	(0 /)	Antonio Reeves at Kentucky (11/24/2023)
	5		Jack Gohlke vs Oakland (N) (11/21/2023)
	5		Chris Ashby vs Queens (NC) (11/06/2023)
3 PT FG ATTEMPTS	15		Jack Gohlke vs Oakland (N) (11/21/2023)
	13		Chris Ashby vs Queens (NC) (11/26/2023)
3 PT FG PERCENTAGE (min 2 made)	1.000	(2-2)	Rob Dillingham at Kentucky (11/24/2023)
J FI FO PERCENTAGE (IIIII 2 IIIdue)	.800	(2-2) (4-5)	Evan Ipsaro vs Miami (OH) (12/02/2023)
		(4-5)	
FREE THROWS MADE	9		Dae Dae Grant vs Duquesne (12/06/2023)
	9		David Dixon vs Duquesne (12/06/2023)
FREE THROW ATTEMPTS	14		David Dixon vs Duquesne (12/06/2023)
	11	()	Great Osobor vs Utah St. (N) (11/19/2023)
FREE THROW PERCENTAGE (min 3 made)	1.000	(5-5)	Kenyon Giles vs Radford (N) (11/10/2023)
	1.000	(4-4)	Darius Brown II vs Utah St. (N) (11/19/2023)
REBOUNDS	16		Great Osobor vs Utah St. (N) (11/19/2023)
	14		Justin Archer vs Radford (N) (11/10/2023)
ASSISTS	8		Rob Dillingham at Kentucky (11/24/2023)
	8		Darius Brown II vs Utah St. (N) (11/19/2023)
	8		Deyton Albury vs Queens (NC) (11/06/2023)
STEALS	4		Petar Krivokapic vs FIU (N) (11/20/2023)
	3		David Dixon vs Duquesne (12/06/2023)
	3		Bradley Dean vs Miami (OH) (12/02/2023)
	3		D.J. Wagner at Kentucky (11/24/2023)
	3		Dashon Gittens vs FIU (N) (11/20/2023)
	3		Max Agbonkpolo vs Utah St. (N) (11/19/2023)
	3		AJ McKee vs Queens (NC) (11/06/2023)
BLOCKED SHOTS	3		Ian Martinez vs Utah St. (N) (11/19/2023)
	2		Halil Barre vs Duquesne (12/06/2023)
	2		Jaquel Morris vs Miami (OH) (12/02/2023)
	2		Adou Thiero at Kentucky (11/24/2023)
	2		Great Osobor vs Utah St. (N) (11/19/2023)
	2		Bryan Antoine vs Radford (N) (11/10/2023)
TURNOVERS	7		Deyton Albury vs Queens (NC) (11/06/2023)
	6		Trey Townsend vs Oakland (N) (11/21/2023)
	6		Arturo Dean vs FIU (N) (11/20/2023)
FOULS	5		Arturo Dean vs FIU (N) (11/20/2023)
	4		Evan Ipsaro vs Miami (OH) (12/02/2023)
	4		Bryson Bultman vs Miami (OH) (12/02/2023)
	4		Jackson Kotecki vs Miami (OH) (12/02/2023)
	4		Jaquel Morris vs Miami (OH) (12/02/2023)
	4		Dashon Gittens vs FIU (N) (11/20/2023)
	4		Truth Harris vs Radford (N) (11/10/2023)
	4		Justin Archer vs Radford (N) (11/10/2023)





ANOCHILI-KILLEN, Obinna

				Field G	oals	3-Poir	nt	F-Thro	ws		Rebo	unds							Sco	ring
SEASON	TEAM	GP-GS	MIN/AVG	FG-FGA	FG%	3FG-3FGA	3FG%	FT-FTA	FT%	OFF	DEF	тот	AVG	PF-FO	A	то	BLK	STL	PTS	AVG
2020-21	Marsh	22-17	371/16.9	41-96	.427	5-29	.172	40-61	.656	13	49	62	2.8	52-1	9	20	22	11	127	5.8
2021-22	Marsh	33-25	906/27.5	148-307	.482	34-107	.318	53-75	.707	61	156	217	6.6	82-2	30	45	87	31	383	11.6
2022-23	Marsh	32-32	810/25.3	107-219	.489	7-50	.140	57-90	.633	46	108	154	4.8	96-5	32	30	45	32	278	8.7
2023-24	Marsh	5-5	159/31.7	25-59	.424	2-12	.167	18-33	.545	14	24	38	7.6	14-0	3	8	7	4	70	14.0
тот	AL	92-79	2246/24.4	321-681	.471	48-198	.242	168-259	.649	134	337	471	5.1	244-8	74	103	161	78	858	9.3

Single Game Highs

Statistic	Value	
Points	23	vs Fla. Atlantic 01/08/22, vs UAB 01/29/22
Rebounds	12	vs FIU 03/08/22, vs Duquesne 12/06/23
Assists	4	vs FIU 02/10/22, vs Western Ky. 03/02/22, at Queens (NC) 11/07/22
Steals	4	vs Glenville St. 12/19/22
Blocks	10	vs Jackson St. 11/21/21
FG Made	11	vs UAB 01/29/22
FG Attempts	20	vs Rice 01/15/22, at Kentucky 11/24/23
3FG Made	5	vs Fla. Atlantic 01/08/22
3FG Attempts	7	vs Fla. Atlantic 01/08/22, vs Coastal Carolina 01/07/23
FT Made	9	vs Robert Morris 12/20/20
FT Attempts	12	vs Miami (OH) 12/02/23

BRAUN, Kyle

				Field G	ioals	3-Poi	nt	F-Th	rows	F	Rebo	und	5						Sco	ring
SEASON	TEAM	GP-GS	MIN/AVG	FG-FGA	FG%	3FG-3FGA	3FG%	FT-FTA	FT%	OFF	DEF	тот	AVG	PF-FO	Α	то	BLK	STL	PTS	AVG
2021-22	Marsh	16-0	197/12.3	16-55	.291	11-42	.262	3-3	1.000	5	16	21	1.3	12-0	17	9	1	6	46	2.9
2022-23	Marsh	6-0	26/4.3	3-10	.300	0-4	.000	0-0	.000	2	3	5	0.8	5-0	1	4	0	1	6	1.0
тот	AL	22-0	223/10.1	3/10.1 19-65 .292		11-46	.239	3-3	1.000	7	19	26	1.2	17-0	18	13	1	7	52	2.4

Statistic	Value	
Points	11	vs UAB 01/29/22
Rebounds	5	at Fla. Atlantic 01/22/22
Assists	5	vs Bluefield Col. 12/08/21
Steals	3	vs Bluefield Col. 12/08/21
Blocks	1	vs Bluefield Col. 12/08/21
FG Made	3	vs UAB 01/29/22
FG Attempts	10	vs Bluefield Col. 12/08/21
3FG Made	2	vs UAB 01/29/22, at Old Dominion 02/03/22
3FG Attempts	6	vs Bluefield Col. 12/08/21
FT Made	3	vs UAB 01/29/22
FT Attempts	3	vs UAB 01/29/22





CONNER, Jacob

				Field G	ioals	3-Poir	nt	F-Thr	ows		Rebo	unds							Sco	ring
SEASON	TEAM	GP-GS	MIN/AVG	FG-FGA	FG%	3FG-3FGA	3FG%	FT-FTA	FT%	OFF	DEF	тот	AVG	PF-FO	Α	то	BLK	STL	PTS	AVG
2022-23	Marsh	32-0	670/21.0	54-135	.400	28-90	.311	25-29	.862	25	93	118	3.7	59-0	40	20	10	41	161	5.0
2023-24	Marsh	8-8	200/25.0	18-56	.321	7-30	.233	13-18	.722	10	24	34	4.3	15-0	17	20	5	5	56	7.0
тот	AL	40-8	871/21.8	72-191	.377	35-120	.292	38-47	.809	35	117	152	3.8	74-0	57	40	15	46	217	5.4

Single Game Highs

Statistic	Value	
Points	15	vs Morehead St. 11/26/22, vs FIU 11/20/23
Rebounds	10	at Arkansas St. 01/21/23
Assists	6	at Miami (OH) 11/17/22
Steals	4	at Miami (OH) 11/17/22, vs Coppin St. 11/19/22, vs Southern Miss. 01/12/23
Blocks	2	4 times
FG Made	6	vs FIU 11/20/23
FG Attempts	12	vs Miami (OH) 12/02/23, vs Oakland 11/21/23
3FG Made	3	at Georgia St. 02/11/23, vs FIU 11/20/23
3FG Attempts	8	vs ULM 01/26/23, vs Oakland 11/21/23
FT Made	6	vs Akron 11/30/22
FT Attempts	6	vs Akron 11/30/22, at Kentucky 11/24/23

CRAWFORD, Cameron

				Field G	oals	3-Poi	nt	F-Thr	ows		Rebo	und	5						Sco	ring
SEASON	TEAM	GP-GS	MIN/AVG	FG-FGA	FG%	3FG-3FGA	3FG%	FT-FTA	FT%	OFF	DEF	тот	AVG	PF-FO	Α	то	BLK	STL	PTS	AVG
2021-22	INS	22-5	273/12.4	25-48	.521	11-26	.423	5-9	.556	10	32	42	1.9	21-0	9	12	2	5	66	3.0
2023-24	Marsh	7-1	146/20.9	25-68	.368	6-21	.286	8-11	.727	9	13	22	3.1	8-0	16	14	1	8	64	9.1
TOTAL FO	R Marsh	7-1	146/20.9	25-68	.368	6-21	.286	8-11	.727	9	13	22	3.1	8-0	16	14	1	8	64	9.1
тот/	AL	29-6	419/14.5	50-116	.431	17-47	.362	13-20	.650	19	45	64	2.2	29-0	25	26	3	13	130	4.5

Statistic	Value	
Points	20	vs Duquesne 12/06/23
Rebounds	8	vs Miami (OH) 12/04/21
Assists	4	vs Utah St. 11/19/23
Steals	3	vs Queens (NC) 11/06/23
Blocks	1	at Green Bay 11/09/21, vs Oakland City 12/20/21, vs Queens (NC) 11/06/23
FG Made	9	vs Duquesne 12/06/23
FG Attempts	18	vs Duquesne 12/06/23
3FG Made	3	at Loyola Chicago 12/01/21, vs Queens (NC) 11/06/23
3FG Attempts	6	vs Duquesne 12/06/23, vs Oakland 11/21/23
FT Made	6	vs Utah St. 11/19/23
FT Attempts	7	vs Utah St. 11/19/23





CURFMAN, Kamdyn

				Field Go	als	3-Poir	nt	F-Thro	ws		Rebo	unds							Sco	ring
SEASON	TEAM	GP-GS	MIN/AVG	FG-FGA	FG%	3FG-3FGA	3FG%	FT-FTA	FT%	OFF	DEF	тот	AVG	PF-FO	Α	то	BLK	STL	PTS	AVG
2019-20	VMI	33-32	990/30.0	114-294	.388	84-221	.380	18-25	.720	13	65	78	2.4	57-0	54	40	0	26	330	10.0
2020-21	VMI	25-25	850/34.0	107-240	.446	70-172	.407	33-38	.868	6	47	53	2.1	33-0	54	31	0	17	317	12.7
2021-22	VMI	32-32	1131/35.4	172-402	.428	117-298	.393	40-50	.800	15	85	100	3.1	44-0	78	39	1	26	501	15.7
2022-23	Marsh	32-32	1130/35.3	118-296	.399	103-255	.404	28-36	.778	16	60	76	2.4	51-0	96	55	0	34	367	11.5
2023-24	Marsh	8-8	257/32.1	28-88	.318	19-65	.292	13-15	.867	3	14	17	2.1	8-0	22	18	0	5	88	11.0
TOTAL FOR	R Marsh	40-40	1387/34.7	146-384	.380	122-320	.381	41-51	.804	19	74	93	2.3	59-0	118	73	0	39	455	11.4
тоти	AL	130-129	4359/33.5	539-1320	.408	393-1011	.389	132-164	.805	53	271	324	2.5	193-0	304	183	1	108	1603	12.3

Statistic	Value	
Points	27	at Marist 11/20/21
Rebounds	10	vs UNC Greensboro 01/08/22
Assists	9	vs Southern Miss. 01/12/23
Steals	4	vs Christendom 11/20/19
Blocks	1	vs Presbyterian 11/24/21
FG Made	9	at Wake Forest 12/14/21
FG Attempts	20	at Marist 11/20/21
3FG Made	7	at Texas St. 01/19/23
3FG Attempts	15	at Coastal Carolina 02/09/23
FT Made	6	at Marist 11/20/21, at Portland 12/03/21
FT Attempts	6	4 times





FRICKS, Wyatt

				Field G	oals	3-Point		F-Throws		Rebounds									Sco	ring
SEASON	TEAM	GP-GS	MIN/AVG	FG-FGA	FG%	3FG-3FGA	3FG%	FT-FTA	FT%	OFF	DEF	тот	AVG	PF-FO	Α	то	BLK	STL	PTS	AVG
2021-22	Marsh	2-0	18/9.2	0-3	.000	0-2	.000	0-0	.000	1	1	2	1.0	1-0	0	1	2	1	0	0.0
2022-23	Marsh	29-0	312/10.7	38-96	.396	16-56	.286	19-31	.613	19	49	68	2.3	46-2	13	21	7	9	111	3.8
2023-24	Marsh	8-2	140/17.4	19-42	.452	2-12	.167	7-12	.583	7	21	28	3.5	11-0	4	6	6	5	47	5.9
тот	AL	39-2	469/12.0	57-141	.404	18-70	.257	26-43	.605	27	71	98	2.5	58-2	17	28	15	15	158	4.1

Single Game Highs

Statistic	Value	
Points	19	at Miami (OH) 11/17/22
Rebounds	11	vs Oakland 11/21/23
Assists	2	4 times
Steals	3	vs Coppin St. 11/19/22, vs Queens (NC) 11/06/23
Blocks	3	vs Queens (NC) 11/06/23
FG Made	7	at Miami (OH) 11/17/22
FG Attempts	11	at Miami (OH) 11/17/22
3FG Made	5	at Miami (OH) 11/17/22
3FG Attempts	7	at Miami (OH) 11/17/22
FT Made	4	vs Coppin St. 11/19/22
FT Attempts	6	vs Coppin St. 11/19/22, at Duquesne 12/08/22

MARTIN, Nate

				Field G	oals	3-Point		F-Throws			Rebo	unds							Sco	oring
SEASON	TEAM	GP-GS	MIN/AVG	FG-FGA	FG%	3FG-3FGA	3FG%	FT-FTA	FT%	OFF	DEF	тот	AVG	PF-FO	Α	то	BLK	STL	PTS	AVG
2020-21	TXST	22-0	183/8.3	18-44	.409	0-0	.000	9-17	.529	17	19	36	1.6	23-0	6	13	1	3	45	2.0
2021-22	TXST	29-26	506/17.5	54-108	.500	0-0	.000	23-40	.575	39	60	99	3.4	62-0	17	22	15	11	131	4.5
2022-23	TXST	30-27	651/21.7	85-164	.518	0-1	.000	69-92	.750	63	81	144	4.8	77-3	25	41	25	10	239	8.0
2023-24	Marsh	8-8	225/28.1	36-58	.621	0-0	.000	25-30	.833	26	52	78	9.8	29-2	9	10	13	6	97	12.1
TOTAL FO	R Marsh	8-8	225/28.1	36-58	.621	0-0	.000	25-30	.833	26	52	78	9.8	29-2	9	10	13	6	97	12.1
тот	4L	89-61	1565/17.6	193-374	.516	0-1	.000	126-179	.704	145	212	357	4.0	191-5	57	86	54	30	512	5.8

Statistic	Value	
Points	16	vs Marshall 01/19/23, vs Radford 11/10/23
Rebounds	11	4 times
Assists	3	6 times
Steals	3	vs Utah Tech 11/19/21, vs Duquesne 12/06/23
Blocks	4	vs Radford 11/10/23
FG Made	7	vs Utah Tech 11/19/21, vs Southern Miss. 02/24/23, vs Queens (NC) 11/06/23
FG Attempts	11	vs Utah Tech 11/19/21, vs Queens (NC) 11/06/23
3FG Attempts	1	vs Mary Hardin-Baylor 12/13/22
FT Made	7	vs Georgia St. 02/28/23
FT Attempts	10	vs Georgia St. 02/28/23





MCKEY, Chase

				Field G	ioals	3-Point		F-Throws		Rebounds									Sco	ring
SEASON	TEAM	GP-GS	MIN/AVG	FG-FGA	FG%	3FG-3FGA	3FG%	FT-FTA	FT%	OFF	DEF	тот	AVG	PF-FO	Α	то	BLK	STL	PTS	AVG
2021-22	Marsh	18-1	182/10.1	15-26	.577	0-0	.000	3-9	.333	9	29	38	2.1	17-0	10	12	3	3	33	1.8
2023-24	Marsh	2-0	26/12.8	0-6	.000	0-0	.000	4-4	1.000	1	2	3	1.5	6-0	0	1	0	1	4	2.0
тот	AL	20-1	207/10.4	15-32	.469	0-0	.000	7-13	.538	10	31	41	2.1	23-0	10	13	3	4	37	1.9

Single Game Highs

Statistic	Value	
Points	9	vs Fla. Atlantic 01/08/22
Rebounds	5	vs Milligan 11/15/21, at FIU 01/20/22
Assists	2	vs Bluefield Col. 12/08/21, at Old Dominion 02/03/22
Steals	2	at Fla. Atlantic 01/22/22
Blocks	1	at Southern Miss. 02/21/22, vs Fla. Atlantic 01/08/22, at FIU 01/20/22
FG Made	4	vs Fla. Atlantic 01/08/22
FG Attempts	6	vs Fla. Atlantic 01/08/22
FT Made	4	vs Duquesne 12/06/23
FT Attempts	4	vs Bluefield Col. 12/08/21, vs Duquesne 12/06/23

MILADINOVIC, Goran

				Field G	oals	3-Poir	F-Throws			Rebo	unds							Sco	ring	
SEASON	TEAM	GP-GS	MIN/AVG	FG-FGA	FG%	3FG-3FGA	3FG%	FT-FTA	FT%	OFF	DEF	тот	AVG	PF-FO	Α	то	BLK	STL	PTS	AVG
2019-20	Marsh	29-0	295/10.2	46-95	.484	0-0	.000	18-31	.581	32	49	81	2.8	55-1	8	33	13	5	110	3.8
2020-21	Marsh	22-3	211/9.6	32-65	.492	1-5	.200	7-9	.778	17	33	50	2.3	27-0	3	15	9	5	72	3.3
2021-22	Marsh	29-25	434/15.0	53-113	.469	8-24	.333	13-28	.464	31	79	110	3.8	53-0	11	24	16	10	127	4.4
2022-23	Marsh	15-0	102/6.8	14-29	.483	0-4	.000	4-6	.667	17	14	31	2.1	17-0	5	8	9	1	32	2.1
2023-24	Marsh	5-0	66/13.1	8-16	.500	1-2	.500	3-6	.500	6	16	22	4.4	8-0	6	4	6	3	20	4.0
тот	AL	100-28	1107/11.1	153-318	.481	10-35	.286	45-80	.563	103	191	294	2.9	160-1	33	84	53	24	361	3.6

Statistic	Value	
Points	17	at UTEP 02/13/22
Rebounds	11	at UTEP 02/13/22, at Western Ky. 03/05/22
Assists	3	vs FIU 11/20/23
Steals	3	at Louisiana Tech 01/02/21
Blocks	4	vs Oakland 11/21/23
FG Made	7	at UTEP 02/13/22
FG Attempts	10	at Louisiana Tech 01/01/21, at Old Dominion 02/06/21, at UTEP 02/13/22
3FG Made	2	vs Wright St. 11/12/21, vs Milligan 11/15/21
3FG Attempts	3	vs Wright St. 11/12/21, at Louisiana Tech 12/30/21
FT Made	4	vs Bluefield St. 12/11/19, at Charlotte 02/05/22
FT Attempts	9	at Charlotte 02/05/22





NUTTER, Ryan

			Field G	ioals	3-Poir	nt	F-Thr	ows	R	ebound	5						Sco	ring
SEASON TEAM	GP-GS	MIN/AVG	FG-FGA	FG%	3FG-3FGA	3FG%	FT-FTA	FT%	OFF D	EF TOT	AVG	PF-FO	Α	TO	BLK	STL	PTS	AVG
2023-24 Marsh	8-0	136/17.1	5-17	.294	0-4	.000	12-14	.857	5	8 13	1.6	18-2	17	8	3	1	22	2.8
TOTAL	8-0	136/17.1	5-17	.294	0-4	.000	12-14	.857	5	8 13	1.6	18-2	17	8	3	1	22	2.8

Single Game Highs

Statistic	Value	
Points	9	at Kentucky 11/24/23
Rebounds	3	vs Utah St. 11/19/23, vs FIU 11/20/23
Assists	4	at Kentucky 11/24/23
Steals	1	vs Miami (OH) 12/02/23
Blocks	2	vs Radford 11/10/23
FG Made	2	vs Utah St. 11/19/23, vs Miami (OH) 12/02/23
FG Attempts	5	vs Miami (OH) 12/02/23
3FG Attempts	2	vs FIU 11/20/23
FT Made	7	at Kentucky 11/24/23
FT Attempts	8	at Kentucky 11/24/23

PRUETT, Kycen

				Field G	ioals	3-Point		F-Throws		Rebounds					Scoring					
SEASON	TEAM	GP-GS	MIN/AVG	FG-FGA	FG%	3FG-3FGA	3FG%	FT-FTA	FT%	OFF I	DEF	тот /	٩VG	PF-FO	A	то	BLK	STL	PTS	AVG
2023-24	Marsh	2-0	22/11.0	3-6	.500	3-5	.600	0-0	.000	1	2	3	1.5	4-0	0	0	0	1	9	4.5
тот	AL	2-0	22/11.0	3-6	.500	3-5	.600	0-0	.000	1	2	3	1.5	4-0	0	0	0	1	9	4.5

Statistic	Value	
Points	6	vs Miami (OH) 12/02/23
Rebounds	2	vs Miami (OH) 12/02/23
Steals	1	vs Duquesne 12/06/23
FG Made	2	vs Miami (OH) 12/02/23
FG Attempts	4	vs Miami (OH) 12/02/23
3FG Made	2	vs Miami (OH) 12/02/23
3FG Attempts	3	vs Miami (OH) 12/02/23





SARENAC, Marko

				Field G	ioals	3-Poir	nt	F-Thr	ows		Rebo	unds			Scoring					
SEASON	TEAM	GP-GS	MIN/AVG	FG-FGA	FG%	3FG-3FGA	3FG%	FT-FTA	FT%	OFF	DEF	тот	AVG	PF-FO	Α	то	BLK	STL	PTS	AVG
2019-20	Marsh	32-5	460/14.4	51-110	.464	18-58	.310	20-26	.769	25	66	91	2.8	35-1	10	35	11	11	140	4.4
2020-21	Marsh	11-0	64/5.8	3-10	.300	3-9	.333	1-2	.500	3	4	7	0.6	3-0	1	3	1	1	10	0.9
2021-22	Marsh	28-0	391/13.9	36-96	.375	32-86	.372	7-9	.778	7	34	41	1.5	17-0	14	16	12	12	111	4.0
2022-23	Marsh	6-0	29/4.9	3-12	.250	2-11	.182	0-1	.000	3	3	6	1.0	2-0	1	2	0	3	8	1.3
2023-24	Marsh	2-0	14/6.9	1-5	.200	0-3	.000	0-0	.000	0	3	3	1.5	1-0	1	0	0	0	2	1.0
тот	AL	79-5	957/12.1	94-233	.403	55-167	.329	28-38	.737	38	110	148	1.9	58-1	27	56	24	27	271	3.4

Single Game Highs

Statistic	Value	
Points	18	at Western Ky. 03/05/22
Rebounds	7	at Western Ky. 03/05/22
Assists	3	at Southern Miss. 02/21/22
Steals	2	4 times
Blocks	4	vs Wright St. 11/12/21
FG Made	6	at FIU 01/30/20, at Western Ky. 01/25/20, at Western Ky. 03/05/22
FG Attempts	11	at Western Ky. 03/05/22
3FG Made	6	at Western Ky. 03/05/22
3FG Attempts	10	at Western Ky. 03/05/22
FT Made	4	vs Charlotte 01/16/20
FT Attempts	4	vs Eastern Ky. 12/19/19, vs Charlotte 01/16/20

THIENEMAN, Creighton

				Field G	oals	3-Poir	nt	F-Thr	Rebounds									Scoring		
SEASON	TEAM	GP-GS	MIN/AVG	FG-FGA	FG%	3FG-3FGA	3FG%	FT-FTA	FT%	OFF	DEF	тот	AVG	PF-FO	A	то	BLK	STL	PTS	AVG
2022-23	Marsh	4-0	10/2.6	0-5	.000	0-1	.000	0-0	.000	0	1	1	0.3	0-0	0	1	0	0	0	0.0
2023-24	Marsh	1-0	2/1.8	0-0	.000	0-0	.000	0-0	.000	1	1	2	2.0	0-0	0	2	0	0	0	0.0
тот	AL	5-0	12/2.4	0-5	.000	0-1	.000	0-0	.000	1	2	3	0.6	0-0	0	3	0	0	0	0.0

Statistic	Value	
Rebounds	2	vs Miami (OH) 12/02/23
FG Attempts	2	vs Glenville St. 12/19/22
3FG Attempts	1	at Miami (OH) 11/17/22





TOUSSAINT, Aymeric

				Field G	ioals	3-Point		F-Thr	Rebounds									Scoring		
SEASON	TEAM	GP-GS	MIN/AVG	FG-FGA	FG%	3FG-3FGA	3FG%	FT-FTA	FT%	OFF	DEF	тот	AVG	PF-FO	A	то	BLK	STL	PTS	AVG
2021-22	Marsh	27-0	270/10.0	37-50	.740	0-0	.000	11-23	.478	19	28	47	1.7	46-3	4	20	7	7	85	3.1
2022-23	Marsh	14-0	80/5.7	10-18	.556	0-0	.000	3-14	.214	9	13	22	1.6	20-0	3	10	7	1	23	1.6
тот	AL	41-0	351/8.6	47-68	.691	0-0	.000	14-37	.378	28	41	69	1.7	66-3	7	30	14	8	108	2.6

Single Game Highs

Statistic	Value	
Points	13	vs Wright St. 11/12/21
Rebounds	6	vs Glenville St. 12/19/22
Assists	2	vs Old Dominion 02/17/22, vs Coppin St. 11/19/22
Steals	2	vs FIU 02/10/22
Blocks	2	vs Glenville St. 12/19/22, vs App State 12/29/22
FG Made	5	vs Wright St. 11/12/21, vs Bluefield Col. 12/08/21
FG Attempts	5	vs Wright St. 11/12/21, vs Milligan 11/15/21, vs Bluefield Col. 12/08/21
FT Made	3	vs Wright St. 11/12/21
FT Attempts	6	vs Bluefield Col. 12/08/21

VOYLES, Kevon

				Field G	oals	3-Poir	3-Point		F-Throws		Rebounds									
SEASON	TEAM	GP-GS	MIN/AVG	FG-FGA	FG%	3FG-3FGA	3FG%	FT-FTA	FT%	OFF	DEF	тот	AVG	PF-FO	Α	то	BLK	STL	PTS	AVG
2019-20	UMES	27-3	331/12.3	45-129	.349	13-62	.210	10-19	.526	11	30	41	1.5	31-0	22	22	2	24	113	4.2
2021-22	UMES	25-24	601/24.0	90-205	.439	32-79	.405	18-30	.600	20	58	78	3.1	39-0	34	37	2	34	230	9.2
2022-23	UMES	20-16	426/21.3	98-199	.492	28-86	.326	33-46	.717	11	47	58	2.9	34-0	15	25	5	39	257	12.9
2023-24	Marsh	8-8	208/26.0	41-106	.387	11-46	.239	18-26	.692	7	19	26	3.3	21-1	14	15	1	13	111	13.9
TOTAL FO	R Marsh	8-8	208/26.0	41-106	.387	11-46	.239	18-26	.692	7	19	26	3.3	21-1	14	15	1	13	111	13.9
тот	AL	80-51	1566/19.6	274-639	.429	84-273	.308	79-121	.653	49	154	203	2.5	125-1	85	99	10	110	711	8.9

Statistic	Value	
Points	27	at South Carolina St. 01/21/23
Rebounds	8	at Howard 02/05/22, at Columbia 12/28/22
Assists	5	vs Queens (NC) 11/06/23
Steals	5	at Duke 12/10/22, at Delaware St. 03/02/23, vs Radford 11/10/23
Blocks	2	at Columbia 12/28/22
FG Made	11	at South Carolina St. 01/21/23
FG Attempts	22	vs Queens (NC) 11/06/23
3FG Made	4	4 times
3FG Attempts	10	vs Queens (NC) 11/06/23
FT Made	11	vs FIU 11/20/23
FT Attempts	12	vs FIU 11/20/23

