



FIU Men's Basketball

23
24

Men's Basketball Contact: Darin Yrigoyen | Director of Athletic Communications | 954.594.2558 | dyrigoye@fiu.edu

2023-24 SCHEDULE

Record: 7-12
Home: 6-3 Away: 1-6 Neutral: 0-3

| | | |
|---------|---------------------------|----------|
| Nov. 6 | at UCF..... | L, 85-62 |
| Nov. 9 | TARLETON STATE..... | L, 82-65 |
| Nov. 13 | at #12 Miami..... | L, 86-80 |
| Nov. 15 | at Houston Christian..... | W, 83-74 |

Cayman Islands Classic

| | | |
|---------|------------------|----------|
| Nov. 19 | Akron..... | L, 77-71 |
| Nov. 20 | Marshall..... | L, 80-69 |
| Nov. 21 | LMU/Oakland..... | L, 61-60 |

| | | |
|---------|------------------------------|---------------|
| Nov. 26 | KENNESAW STATE..... | W, 91-84 |
| Nov. 29 | FGCU..... | L, 68-65 |
| Dec. 2 | LIU..... | W, 74-59 |
| Dec. 13 | at #15 Florida Atlantic..... | L, 94-60 |
| Dec. 16 | TRINITY COLL. OF FLA..... | W, 146-55 |
| Dec. 19 | STETSON..... | L, 80-68 |
| Dec. 21 | MAINE..... | W, 82-74 |
| Dec. 30 | at Utah Tech*..... | L, 96-92 (OT) |
| Jan. 6 | at Jax State*..... | L, 70-63 |
| Jan. 11 | NEW MEXICO STATE*..... | W, 77-67 |
| Jan. 13 | UTEP*..... | W, 72-68 |
| Jan. 18 | at Liberty*..... | L, 78-69 |
| Jan. 25 | at Western Kentucky*..... | 8 PM |
| Jan. 27 | at Middle Tennessee*..... | 6 PM |
| Feb. 1 | LOUISIANA TECH*..... | 7 PM |
| Feb. 3 | SAM HOUSTON*..... | 2 PM |
| Feb. 10 | MIDDLE TENNESSEE*..... | 2 PM |
| Feb. 15 | at Sam Houston..... | 7:30 PM |
| Feb. 17 | at Louisiana Tech*..... | 3 PM |
| Feb. 22 | LIBERTY*..... | 7 PM |
| Feb. 24 | JAX STATE*..... | 6 PM |
| Mar. 2 | WESTERN KENTUCKY*..... | 6 PM |
| Mar. 7 | at UTEP*..... | 9 PM |
| Mar. 9 | at New Mexico State*..... | 4 PM |

*Conference USA Games
All Times ET | Home Games in CAPS

The Matchup

FIU Panthers (7-12, 2-2 Conference USA)

Head Coach: Jeremy Ballard

Record at FIU: 84-91 (Sixth Season)

Overall Record: same



VS

Western Kentucky Hilltoppers (13-6, 2-3 Conference USA)

Head Coach: Steve Lutz

Record at WKU: 13-6 (First Season)

Overall Record: 60-29 (Third Season)



Quick Notes

- Javaunte Hawkins leads CUSA in three-point percentage (44.1) and ranks inside the top-30 nationally in three pointers made per game, total three pointers per game and three point percentage.
- FIU is third in the nation in turnovers forced per game (18.5) and fifth in steals (11.4).
- Head Coach Jeremy Ballard became the all-time winningest head coach in FIU's D1 era with the win over LIU.
- FIU's Arturo Dean leads the nation with 74 steals and 3.9 steals per game.
- Dean is the returning CUSA Freshman of the Year, the first in FIU's CUSA tenure.
- Jonathan Aybar, a transfer from North Florida, joins FIU this season, the same school that his dad attended and played basketball at from 1996-1999. He is the first second-generation play in program history.
- Raja Bell (#13) and Carlos Arroyo (#30) are both FIU Men's Basketball Alumni. Both had long-tenured NBA careers with Bell named to the NBA's All-Defensive Team twice.
- This is the 43rd season of FIU men's basketball, dating back to 1981-82.

Gameday Info

Date: Thursday, Jan. 25 | 8 p.m. ET
Location: EA Diddle Arena | Bowling Green, Ky.
Last Meeting: FIU def. WKU, 78-69 (1/26/2023)

CUSA Standings

| | | |
|-------------|-----|-------|
| LA Tech | 3-1 | 13-6 |
| Sam Houston | 3-1 | 10-9 |
| NM State | 3-1 | 9-10 |
| UTEP | 2-2 | 11-8 |
| FIU | 2-2 | 7-12 |
| WKU | 2-3 | 13-6 |
| Liberty | 2-3 | 13-7 |
| Jax State | 2-3 | 10-10 |
| MTSU | 1-4 | 7-13 |

Around CUSA (ET)

January 25

La Tech vs. UTEP | 7 pm | ESPN+
Western Kentucky vs. FIU | 8 pm | ESPN+
Sam Houston State vs. NM State | 9 pm | CBSS

January 27

La Tech vs. NM State | 3 pm | ESPN+
Jax State vs. Liberty | 5 pm | ESPN+
Sam Houston vs. UTEP | 5:30 pm | ESPN+
Middle Tennessee vs. FIU | 6 pm | ESPN+

By The Numbers

| | | | | | | | | | | | | |
|--|------|------|------|------|------|-----|------|------|------|-------|------|------|
| | 76.3 | 45.3 | 34.2 | 32.9 | 15.4 | 3.3 | 11.4 | 75.7 | 47.1 | 37.1 | 1.1 | -4.5 |
| | PPG | FG% | 3FG% | RPG | APG | BPG | SPG | OPPG | OFG% | O3FG% | A:TO | RMAR |
| | 79.3 | 45.8 | 32.6 | 40.6 | 13.4 | 3.1 | 7.8 | 74.3 | 41.2 | 29.5 | 0.9 | +3.1 |

2023-24 FIU Men's Basketball



@fiuhoops

Numerical Roster

| NO. | NAME | POS. | HT. | YR. | HOMETOWN / PREVIOUS SCHOOL |
|-----|----------------------|------|------|-----|---|
| 0 | Okechukwu Okeke | F | 6-9 | Jr. | East Chicago, Ill. / Tallahassee CC |
| 1 | Dashon Gittens | G | 6-3 | So. | Hartford, Conn. / Putnam Science Academy |
| 2 | Arturo Dean | G | 5-11 | So. | Miami, Fla. / Putnam Science Academy |
| 3 | Javaunte Hawkins | G | 5-11 | Sr. | Lee's Summit, Mo. / Butler CC |
| 4 | Seth Pinkney | C | 7-1 | Sr. | Philadelphia, Pa / Quinnipiac |
| 5 | Jaidon Lipscomb | G | 6-5 | Jr. | Columbus, Ohio / Lakeland CC |
| 10 | Travis Gray | G | 6-5 | Jr. | Syracuse, N.Y. / Mohawk Valley CC |
| 11 | Jayden Brewer | G | 6-6 | So. | Indianapolis, Ind. / Combine Prep |
| 12 | Dante Wilcox | G/F | 6-6 | Gr. | West Palm Beach, Fla. / Oxbridge Academy |
| 15 | Renato Ruiz | G | 6-1 | Jr. | Plantation, Fla. / American Heritage |
| 21 | Jonathan Aybar | F | 6-9 | Jr. | Kissimmee, Fla. / University of North Florida |
| 22 | Onyx Pastoriza | G | 5-8 | Sr. | Arecibo, Puerto Rico / Miami Triple Threat |
| 23 | Petar Krivokapic | G | 6-4 | Jr. | Budva, Montenegro / Miami Prep School |
| 24 | Jaden Grant | G | 5-11 | Jr. | Davie, Fla. / NSU University School |
| 31 | George Pridgett, Jr. | G | 5-11 | Jr. | Boston, Mass. / Polk State College |
| 33 | Mohamed Sanogo | F | 6-9 | Jr. | Pittsfield, Mass. / Putnam Science Academy |

Coaching Staff

| | | | |
|-----------------|-------------------------------|------------|---------------------|
| Jeremy Ballard | Head Coach | 6th Season | Colgate '03 |
| Jesse Bopp | Associate Head Coach | 6th Season | Plymouth State '07 |
| Joey Rodriguez | Assistant Coach | 6th Season | VCU '11 |
| Zavier Anderson | Assistant Coach | 2nd Season | Clemson '11 |
| Vince Caruso | Video Coordinator | 1st Season | Worcester State '15 |
| Jack Sprague | Strength & Conditioning Coach | | |
| Colin Campbell | Director of Basketball Ops | | |



Okechukwu
Okeke




Dashon
Gittens




Arturo
Dean




Javaunte
Hawkins




Seth
Pinkney




Jaidon
Lipscomb




Travis
Gray




Jayden
Brewer



Dante
Wilcox




Renato
Ruiz



Jonathan
Aybar



Onyx
Pastoriza



Petar
Krivokapic



Jaden
Grant



George
Pridgett, Jr.



Mohamed
Sanogo

A-Z Roster

| | |
|----|----------------------|
| 21 | Jonathan Aybar |
| 11 | Jayden Brewer |
| 2 | Arturo Dean |
| 1 | Dashon Gittens |
| 24 | Jaden Grant |
| 10 | Travis Gray |
| 3 | Javaunte Hawkins |
| 23 | Petar Krivokapic |
| 5 | Jaidon Lipscomb |
| 0 | Okechukwu Okeke |
| 22 | Onyx Pastoriza |
| 31 | George Pridgett, Jr. |
| 4 | Seth Pinkney |
| 15 | Renato Ruiz |
| 33 | Mohamed Sanogo |
| 12 | Dante Wilcox |

By Location

| | |
|-------------------|-------------------------------|
| Connecticut (1) | Dashon Gittens |
| Florida (6) | Arturo Dean |
| 4 | Seth Pinkney |
| 12 | Dante Wilcox |
| 15 | Renato Ruiz |
| 21 | Jonathan Aybar |
| 24 | Jaden Grant |
| Ohio (1) | Jaidon Lipscomb |
| New York (1) | Travis Gray |
| Illinois (1) | Okechukwu Okeke |
| Indiana (1) | Jayden Brewer |
| International (2) | Onyx Pastoriza - Puerto Rico |
| 23 | Petar Krivokapic - Montenegro |
| Massachusetts (2) | George Pridgett, Jr. |
| 31 | Mohamed Sanogo |
| Missouri (1) | Javaunte Hawkins |

By Class

| | |
|---------------|----------------------|
| Sophomore (3) | Dashon Gittens |
| 2 | Arturo Dean |
| 11 | Jayden Brewer |
| Junior (9) | Okechukwu Okeke |
| 0 | Jaidon Lipscomb |
| 5 | Travis Gray |
| 10 | Renato Ruiz |
| 15 | Jonathan Aybar |
| 21 | Petar Krivokapic |
| 23 | Jaden Grant |
| 24 | George Pridgett, Jr. |
| 31 | Mohamed Sanogo |
| 33 | Senior (4) |
| 3 | Javaunte Hawkins |
| 4 | Seth Pinkney |
| 22 | Onyx Pastoriza |
| 12 | Dante Wilcox |

Individual Stat Leaders

FIU

Points: Javaunte Hawkins, 13.3 ppg
Rebounds: Arturo Dean, 4.8 rpg
Assists: Arturo Dean, 4.4 apg
Steals: Arturo Dean, 3.9 spg
Blocks: Seth Pinkney, 1.2 bpg
3-PT Made: Javaunte Hawkins, 56 3-PT (45.7%)
FG Made: Arturo Dean, 96 FG (41.0%)

Western Kentucky

Points: Don McHenry, 14.7 ppg
Rebounds: Brandon Newman, 6.2 rpg
Assists: Don McHenry, 2.7 apg
Steals: Tyrone Marshall, 1.7 spg
Blocks: Tyrone Marshall, 1.3 bpg
3-PT Made: Newman/Allen, 29 3-PT
FG Made: Don McHenry, 102 FG (44.0%)

Last Time Out

Opponent: at Liberty
Result: L, 78-69

LYNCHBURG, Va. — FIU's men's basketball program battled to a 78-69 defeat at Liberty on Thursday evening in Conference USA (CUSA) action.

The Panthers (7-12, 2-2 CUSA) cut a seven-point halftime deficit to four points with 6:54 to go, but a strong shooting night from the Flames (12-7, 1-3 CUSA) proved to be the difference. As a team, Liberty made 16 threes, eight in each half.

Javaunte Hawkins had another outstanding night on the offensive end, pouring in 24 points with six made three-pointers in 35 minutes.

Arturo Dean was also in double-figures with 13 points, adding a team-high seven rebounds and two steals.

Seth Pinkney chipped in eight points, adding four offensive rebounds, two steals and one block. As a team,

FIU made more field goals than Liberty, shooting 47.5 percent from the field. The Flames shot 13 free throws, making eight, while FIU was 2-for-4 from the charity stripe.

Matchup Preview

The Panthers (7-12, 2-2 CUSA) are in search of their first CUSA road victory after defeats at Jax State and, most recently, Liberty, to start their 2024 league campaign. WKU (13-6, 2-3 CUSA) has also yet to win a road contest, but, like the Panthers, is 2-0 at home entering tilt. The Hilltoppers are coming off back-to-back defeats to New Mexico State and UTEP on the road.

Both teams are yet to win on the road in CUSA action. So far, CUSA teams have generally struggled in road matchups as home teams are 15-4 in conference action.

In FIU's last game at Liberty, the Panthers cut a large second-half deficit to just four points with 6:54 remaining, but the Flames held off FIU in the final stages to secure a 78-69 win. For WKU, the Hilltoppers were narrowly edged out by UTEP in a game that featured nine lead changes with UTEP winning 93-87. WKU is yet to lose at home this season, sporting an 8-0 record inside E.A. Diddle Arena.

Statistically, this will be a matchup of two of the league's top offenses as Western Kentucky averages a CUSA-best 79.3 ppg while FIU averages 76.3 ppg, third-best in CUSA. On the defensive end, WKU and FIU rank eighth and ninth, respectively, in opponent points per game.

Fans can expect a high-scoring matchup between two evenly-matched sides. FIU is 7-2 in games in which the Panthers have scored 72 or more points and 0-10 when not reaching the 72-point threshold.

One theme to watch will be in the rebounding area where WKU ranks first in CUSA with 40.6 team rebounds per game while FIU sits eighth with just 32.9 rpg.

Last Game's Starting Five



#1 Dashon Gittens



#2 Arturo Dean



#4 Seth Pinkney



#5 Jaidon Lipscomb



#3 Javaunte Hawkins

2023-24 Streaks/Trends

RECORD BREAKDOWN

| | |
|-------------|-----|
| At Home | 6-3 |
| On the Road | 1-6 |
| Neutral | 0-3 |

MONTH-BY-MONTH

| | |
|----------|-----|
| November | 2-7 |
| December | 3-3 |
| January | 2-2 |
| February | 0-0 |
| March | 0-0 |

HALFTIME LEADS/LEADS/OT

| | |
|-------------------------------------|-----|
| Leading at half, home | 4-1 |
| Leading at the half, road/neutral | 1-1 |
| Tied at the half, home | 0-1 |
| Tied at the half, road/neutral | 0-0 |
| Trailing at the half, home | 2-1 |
| Trailing at the half, road/neutral | 0-8 |
| Games decided by 5 points or fewer | 1-3 |
| Games decided by 10 points or fewer | 5-7 |
| Leading with 5:00 left | 6-2 |
| Leading with 2:00 left | 6-1 |
| Overtime games | 0-1 |

STREAKS

| | |
|---------------------|----|
| Overall | L1 |
| Home Won | W3 |
| Home Lost | -- |
| Home CUSA | W2 |
| Home non-conference | L1 |
| Road non-conference | L2 |
| Road Won | -- |
| Road Lost | L4 |
| Road CUSA | L2 |
| Neutral | L3 |



2023-24 FIU Men's Basketball Combined Team Statistics All games

Page 1/1
as of Jan 25, 2024

Game Records

| Record | Overall | Home | Away | Neutral |
|----------------|---------|------|------|---------|
| ALL GAMES | 7-12 | 6-3 | 1-6 | 0-3 |
| CONFERENCE | 2-2 | 2-0 | 0-2 | 0-0 |
| NON-CONFERENCE | 5-10 | 4-3 | 1-4 | 0-3 |

Score by Periods

| Team | 1st | 2nd | OT | TOT |
|-----------|-----|-----|----|------|
| FIU | 667 | 773 | 9 | 1449 |
| Opponents | 695 | 730 | 13 | 1438 |

Team Box Score

| No. | Player | | | | Total | | 3-Point | | F-Throw | | Rebounds | | | | | | | | | | | |
|-----------|----------------------|-------|--------|------|----------|-------|----------|-------|---------|------|----------|-----|-----|------|-----|----|-----|-----|-----|-----|------|------|
| | | GP-GS | MIN | AVG | FG-FGA | FG% | 3FG-3FGA | 3FG% | FT-FTA | FT% | OFF | DEF | TOT | AVG | PF | DQ | A | TO | BLK | STL | PTS | AVG |
| 3 | HAWKINS, Javaunte | 19-8 | 456:46 | 24.0 | 86-188 | .457 | 56-127 | .441 | 25-34 | .735 | 5 | 37 | 42 | 2.2 | 29 | 0 | 32 | 27 | 0 | 18 | 253 | 13.3 |
| 2 | DEAN, Arturo | 19-18 | 547:16 | 28.8 | 96-235 | .409 | 14-51 | .275 | 28-44 | .636 | 18 | 73 | 91 | 4.8 | 47 | 3 | 84 | 70 | 3 | 74 | 234 | 12.3 |
| 22 | PASTORIZA, Onyx | 1-0 | 08:38 | 8.6 | 4-7 | .571 | 3-4 | .750 | 0-0 | .000 | 0 | 3 | 3 | 3.0 | 1 | 0 | 1 | 2 | 0 | 0 | 11 | 11.0 |
| 1 | GITTENS, Dashon | 19-19 | 539:49 | 28.4 | 60-148 | .405 | 16-59 | .271 | 45-55 | .818 | 20 | 44 | 64 | 3.4 | 48 | 0 | 47 | 32 | 5 | 30 | 181 | 9.5 |
| 11 | BREWER, Jayden | 19-0 | 296:48 | 15.6 | 54-109 | .495 | 3-18 | .167 | 29-56 | .518 | 19 | 36 | 55 | 2.9 | 19 | 0 | 12 | 21 | 8 | 11 | 140 | 7.4 |
| 21 | AYBAR, Jonathan | 13-13 | 284:44 | 21.9 | 36-65 | .554 | 6-19 | .316 | 16-21 | .762 | 17 | 30 | 47 | 3.6 | 36 | 1 | 17 | 29 | 4 | 15 | 94 | 7.2 |
| 5 | LIPSCOMB, Jaidon | 15-4 | 235:34 | 15.7 | 37-80 | .463 | 27-63 | .429 | 2-6 | .333 | 7 | 11 | 18 | 1.2 | 13 | 0 | 19 | 9 | 2 | 14 | 103 | 6.9 |
| 23 | KRIVOKAPIC, Petar | 19-13 | 342:56 | 18.0 | 39-112 | .348 | 18-74 | .243 | 17-23 | .739 | 7 | 14 | 21 | 1.1 | 19 | 0 | 14 | 16 | 1 | 17 | 113 | 5.9 |
| 33 | SANOGO, Mohamed | 18-0 | 256:09 | 14.2 | 40-65 | .615 | 0-0 | .000 | 13-27 | .481 | 22 | 35 | 57 | 3.2 | 32 | 1 | 15 | 22 | 8 | 9 | 93 | 5.2 |
| 4 | PINKNEY, Seth | 19-19 | 301:51 | 15.9 | 30-41 | .732 | 0-1 | .000 | 27-42 | .643 | 21 | 34 | 55 | 2.9 | 61 | 4 | 16 | 11 | 22 | 4 | 87 | 4.6 |
| 0 | OKEKE, Okechukwu | 11-0 | 92:54 | 8.4 | 16-31 | .516 | 1-3 | .333 | 5-8 | .625 | 10 | 18 | 28 | 2.5 | 12 | 0 | 4 | 5 | 5 | 4 | 38 | 3.5 |
| 31 | PRIDGETT JR., George | 16-0 | 142:42 | 8.9 | 16-54 | .296 | 13-45 | .289 | 6-7 | .857 | 1 | 13 | 14 | 0.9 | 7 | 0 | 8 | 2 | 1 | 7 | 51 | 3.2 |
| 15 | RUIZ, Renato | 1-0 | 07:53 | 7.9 | 1-1 | 1.000 | 1-1 | 1.000 | 0-0 | .000 | 1 | 1 | 2 | 2.0 | 1 | 0 | 4 | 1 | 1 | 0 | 3 | 3.0 |
| 24 | GRANT, Jaden | 15-0 | 178:47 | 11.9 | 6-17 | .353 | 4-11 | .364 | 6-9 | .667 | 5 | 23 | 28 | 1.9 | 13 | 0 | 10 | 6 | 0 | 7 | 22 | 1.5 |
| 12 | WILCOX, Dante | 18-1 | 132:13 | 7.3 | 9-19 | .474 | 1-1 | 1.000 | 7-12 | .583 | 13 | 6 | 19 | 1.1 | 20 | 1 | 9 | 13 | 3 | 6 | 26 | 1.4 |
| Team | | | | | | | | | | | 39 | 42 | 81 | | | | | 12 | | | | |
| Total | | 19 | 3825 | | 530-1172 | .452 | 163-477 | .342 | 226-344 | .657 | 205 | 420 | 625 | 32.9 | 358 | 10 | 292 | 278 | 63 | 216 | 1449 | 76.3 |
| Opponents | | 19 | 3825 | | 498-1058 | .471 | 159-428 | .371 | 283-409 | .692 | 214 | 497 | 711 | 37.4 | 316 | 3 | 290 | 352 | 72 | 140 | 1438 | 75.7 |

Team Statistics

| | FIU | OPP |
|------------------------|----------|----------|
| Scoring | | |
| Points per game | 1449 | 1438 |
| Scoring margin | 76.3 | 75.7 |
| | +0.6 | - |
| Field goals-att | | |
| Field goal pct | 530-1172 | 498-1058 |
| | .452 | .471 |
| 3 point fg-att | | |
| 3-point FG pct | 163-477 | 159-428 |
| | .342 | .371 |
| 3-pt FG made per game | 8.6 | 8.4 |
| Free throws-att | | |
| Free throw pct | 226-344 | 283-409 |
| | .657 | .692 |
| F-Throws made per game | 11.9 | 14.9 |
| Rebounds | | |
| Rebounds per game | 625 | 711 |
| Rebounding margin | 32.9 | 37.4 |
| | -4.5 | - |
| Assists | | |
| Assists per game | 292 | 290 |
| | 15.4 | 15.3 |
| Turnovers | | |
| Turnovers per game | 278 | 352 |
| Turnover margin | 14.6 | 18.5 |
| Assist/turnover ratio | +3.9 | - |
| | 1.1 | 0.8 |
| Steals | | |
| Steals per game | 216 | 140 |
| | 11.4 | 7.4 |
| Blocks | | |
| Blocks per game | 63 | 72 |
| | 3.3 | 3.8 |
| Winning streak | | |
| Home win streak | 0 | - |
| | 3 | - |
| Attendance | | |
| Home games-Avg/Game | 8255 | 23263 |
| | 9-917 | 7-3323 |
| Neutral site-Avg/Game | - | 3-1277 |

Team Results

| Date | Opponent | | Score | Att. |
|------------|----------------------|-----|--------|------|
| 11/06/2023 | at UCF | L | 62-85 | 6225 |
| 11/09/2023 | Tarleton St. | L | 65-82 | 1242 |
| 11/13/2023 | at Miami (FL) | L | 80-86 | 6620 |
| 11/15/2023 | at Houston Christian | W | 83-74 | 609 |
| 11/19/2023 | vs Akron | L | 71-77 | 1100 |
| 11/20/2023 | vs Marshall | L | 69-80 | 1200 |
| 11/21/2023 | vs LMU (CA) | L | 60-61 | 1531 |
| 11/26/2023 | Kennesaw St. | W | 91-84 | 755 |
| 11/29/2023 | FGCU | L | 65-68 | 1365 |
| 12/02/2023 | LIU | W | 74-59 | 681 |
| 12/13/2023 | at Fla. Atlantic | L | 60-94 | 3161 |
| 12/16/2023 | Trinity (FL) | W | 146-55 | 586 |
| 12/19/2023 | Stetson | L | 68-80 | 709 |
| 12/21/2023 | Maine | W | 82-74 | 602 |
| 12/30/2023 | at Utah Tech | Lot | 92-96 | 1213 |
| 01/06/2024 | at Jacksonville St. | L | 63-70 | 2188 |
| 01/11/2024 | New Mexico St. | W | 77-67 | 1294 |
| 01/13/2024 | UTEP | W | 72-68 | 1021 |
| 01/18/2024 | at Liberty | L | 69-78 | 3247 |





2023-24 FIU Men's Basketball
Team Game-by-Game
All games

Page 1/1
as of Jan 25, 2024

| | | | | Total | | 3-Pointers | | Free throws | | Rebounds | | | | | | | | | | | |
|----------------------|------------|--------|-----|----------|------|------------|------|-------------|------|----------|-----|-----|------|-----|-----|-----|-----|-----|------|------|--|
| Opponent | Date | Score | | FG-FGA | PCT | 3FG-3FGA | PCT | FT-FTA | PCT | OFF | DEF | TOT | AVG | PF | A | TO | BLK | STL | PTS | AVG | |
| at UCF | 11/06/2023 | 62-85 | L | 17-47 | .362 | 4-18 | .222 | 24-32 | .750 | 9 | 21 | 30 | 30.0 | 18 | 10 | 24 | 2 | 11 | 62 | 62.0 | |
| Tarleton St. | 11/09/2023 | 65-82 | L | 23-58 | .397 | 8-32 | .250 | 11-17 | .647 | 10 | 15 | 25 | 27.5 | 13 | 14 | 21 | 6 | 17 | 65 | 63.5 | |
| at Miami (FL) | 11/13/2023 | 80-86 | L | 32-71 | .451 | 11-33 | .333 | 5-8 | .625 | 16 | 18 | 34 | 29.7 | 15 | 17 | 10 | 4 | 7 | 80 | 69.0 | |
| at Houston Christian | 11/15/2023 | 83-74 | W | 30-64 | .469 | 12-31 | .387 | 11-18 | .611 | 16 | 17 | 33 | 30.5 | 26 | 20 | 19 | 1 | 15 | 83 | 72.5 | |
| vs Akron | 11/19/2023 | 71-77 | L | 23-53 | .434 | 8-20 | .400 | 17-23 | .739 | 6 | 17 | 23 | 29.0 | 24 | 15 | 19 | 4 | 14 | 71 | 72.2 | |
| vs Marshall | 11/20/2023 | 69-80 | L | 28-69 | .406 | 7-29 | .241 | 6-12 | .500 | 15 | 19 | 34 | 29.8 | 21 | 13 | 16 | 1 | 15 | 69 | 71.7 | |
| vs LMU (CA) | 11/21/2023 | 60-61 | L | 27-64 | .422 | 3-16 | .188 | 3-6 | .500 | 13 | 18 | 31 | 30.0 | 18 | 12 | 11 | 2 | 11 | 60 | 70.0 | |
| Kennesaw St. | 11/26/2023 | 91-84 | W | 32-57 | .561 | 7-19 | .368 | 20-28 | .714 | 8 | 31 | 39 | 31.1 | 22 | 15 | 18 | 6 | 8 | 91 | 72.6 | |
| FGCU | 11/29/2023 | 65-68 | L | 26-56 | .464 | 8-23 | .348 | 5-12 | .417 | 8 | 20 | 28 | 30.8 | 22 | 14 | 16 | 1 | 15 | 65 | 71.8 | |
| LIU | 12/02/2023 | 74-59 | W | 28-65 | .431 | 4-20 | .200 | 14-22 | .636 | 10 | 22 | 32 | 30.9 | 16 | 15 | 9 | 5 | 19 | 74 | 72.0 | |
| at Fla. Atlantic | 12/13/2023 | 60-94 | L | 23-65 | .354 | 11-31 | .355 | 3-5 | .600 | 12 | 15 | 27 | 30.5 | 17 | 11 | 17 | 2 | 7 | 60 | 70.9 | |
| Trinity (FL) | 12/16/2023 | 146-55 | W | 55-86 | .640 | 19-35 | .543 | 17-21 | .810 | 20 | 50 | 70 | 33.8 | 23 | 35 | 18 | 8 | 13 | 146 | 77.2 | |
| Stetson | 12/19/2023 | 68-80 | L | 23-68 | .338 | 9-28 | .321 | 13-19 | .684 | 11 | 24 | 35 | 33.9 | 17 | 18 | 5 | 3 | 5 | 68 | 76.5 | |
| Maine | 12/21/2023 | 82-74 | W | 30-59 | .508 | 8-23 | .348 | 14-21 | .667 | 14 | 27 | 41 | 34.4 | 16 | 17 | 17 | 5 | 6 | 82 | 76.9 | |
| at Utah Tech | 12/30/2023 | 92-96 | Lot | 33-74 | .446 | 12-35 | .343 | 14-32 | .438 | 10 | 24 | 34 | 34.4 | 32 | 16 | 9 | 1 | 15 | 92 | 77.9 | |
| at Jacksonville St. | 01/06/2024 | 63-70 | L | 24-60 | .400 | 3-17 | .176 | 12-18 | .667 | 10 | 17 | 27 | 33.9 | 18 | 11 | 8 | 4 | 11 | 63 | 76.9 | |
| New Mexico St. | 01/11/2024 | 77-67 | W | 20-42 | .476 | 13-24 | .542 | 24-32 | .750 | 1 | 26 | 27 | 33.5 | 15 | 13 | 11 | 2 | 4 | 77 | 76.9 | |
| UTEP | 01/13/2024 | 72-68 | W | 27-53 | .509 | 7-17 | .412 | 11-14 | .786 | 7 | 18 | 25 | 33.1 | 12 | 14 | 21 | 3 | 15 | 72 | 76.7 | |
| at Liberty | 01/18/2024 | 69-78 | L | 29-61 | .475 | 9-26 | .346 | 2-4 | .500 | 9 | 21 | 30 | 32.9 | 13 | 12 | 9 | 3 | 8 | 69 | 76.3 | |
| Total | | 1449 | | 530-1172 | .452 | 163-477 | .342 | 226-344 | .657 | 205 | 420 | 625 | 32.9 | 358 | 292 | 278 | 63 | 216 | 1449 | 76.3 | |
| Opponents | | 1438 | | 498-1058 | .471 | 159-428 | .371 | 283-409 | .692 | 214 | 497 | 711 | 37.4 | 316 | 290 | 352 | 72 | 140 | 1438 | 75.7 | |

FIU Averages

| Games Played | Points/game | FG Pct | 3FG Pct | FT Pct | Rebounds/game | Assists/game | Turnovers/game | Assist/Turnover ratio | Steals/game | Blocks/game |
|--------------|-------------|--------|---------|--------|---------------|--------------|----------------|-----------------------|-------------|-------------|
| 19 | 76.3 | 45.2 | 34.2 | 65.7 | 32.9 | 15.4 | 14.6 | 1.1 | 11.4 | 3.3 |





2023-24 Western Ky. Men's Basketball Combined Team Statistics All games

Page 1/1
as of Jan 25, 2024

Game Records

| Record | Overall | Home | Away | Neutral |
|----------------|---------|------|------|---------|
| ALL GAMES | 13-6 | 8-0 | 4-4 | 1-2 |
| CONFERENCE | 2-3 | 2-0 | 0-3 | 0-0 |
| NON-CONFERENCE | 11-3 | 6-0 | 4-1 | 1-2 |

Score by Periods

| Team | 1st | 2nd | OT | TOT |
|-------------|-----|-----|----|------|
| Western Ky. | 747 | 759 | 0 | 1506 |
| Opponents | 655 | 756 | 0 | 1411 |

Team Box Score

| No. | Player | | | | Total | | 3-Point | | F-Throw | | Rebounds | | | | | | | | | | | | | |
|-----------|-------------------|-------|--------|------|----------|------|----------|------|---------|-------|----------|-----|-----|------|-----|----|-----|-----|-----|-----|------|------|--|--|
| | | GP-GS | MIN | AVG | FG-FGA | FG% | 3FG-3FGA | 3FG% | FT-FTA | FT% | OFF | DEF | TOT | AVG | PF | DQ | A | TO | BLK | STL | PTS | AVG | | |
| 2 | MCHENRY, Don | 19-19 | 503:03 | 26.5 | 102-232 | .440 | 22-61 | .361 | 53-63 | .841 | 11 | 56 | 67 | 3.5 | 37 | 1 | 51 | 29 | 1 | 15 | 279 | 14.7 | | |
| 10 | NEWMAN, Brandon | 19-19 | 487:53 | 25.7 | 66-170 | .388 | 29-94 | .309 | 38-51 | .745 | 17 | 101 | 118 | 6.2 | 35 | 1 | 32 | 34 | 3 | 25 | 199 | 10.5 | | |
| 4 | LANDER, Khristian | 16-9 | 414:03 | 25.9 | 57-138 | .413 | 25-68 | .368 | 23-32 | .719 | 8 | 34 | 42 | 2.6 | 43 | 1 | 42 | 33 | 2 | 16 | 162 | 10.1 | | |
| 24 | MARSHALL, Tyrone | 19-18 | 479:11 | 25.2 | 70-134 | .522 | 15-40 | .375 | 21-29 | .724 | 17 | 70 | 87 | 4.6 | 33 | 0 | 34 | 29 | 25 | 33 | 176 | 9.3 | | |
| 0 | HOWARD, Rodney | 18-8 | 370:56 | 20.6 | 73-130 | .562 | 0-0 | .000 | 20-32 | .625 | 37 | 52 | 89 | 4.9 | 36 | 0 | 15 | 23 | 3 | 6 | 166 | 9.2 | | |
| 5 | FAYE, Babacar | 19-11 | 358:04 | 18.8 | 58-90 | .644 | 0-2 | .000 | 29-47 | .617 | 44 | 65 | 109 | 5.7 | 40 | 1 | 12 | 19 | 7 | 10 | 145 | 7.6 | | |
| 11 | ALLEN, Dontaie | 19-1 | 343:58 | 18.1 | 42-120 | .350 | 29-79 | .367 | 20-28 | .714 | 6 | 41 | 47 | 2.5 | 34 | 1 | 9 | 27 | 9 | 13 | 133 | 7.0 | | |
| 23 | KALAMBAY, Enoch | 19-8 | 352:34 | 18.6 | 44-88 | .500 | 1-11 | .091 | 23-39 | .590 | 19 | 68 | 87 | 4.6 | 34 | 1 | 21 | 23 | 3 | 7 | 112 | 5.9 | | |
| 30 | MOORE, Teagan | 13-0 | 106:21 | 8.2 | 21-42 | .500 | 5-20 | .250 | 9-14 | .643 | 3 | 13 | 16 | 1.2 | 14 | 1 | 5 | 8 | 0 | 4 | 56 | 4.3 | | |
| 3 | JACKSON, Jalen | 10-2 | 211:12 | 21.1 | 16-39 | .410 | 0-2 | .000 | 11-24 | .458 | 5 | 14 | 19 | 1.9 | 32 | 2 | 25 | 15 | 3 | 14 | 43 | 4.3 | | |
| 22 | DORSEY, Jaylen | 4-0 | 08:05 | 2.0 | 1-3 | .333 | 0-1 | .000 | 4-6 | .667 | 3 | 2 | 5 | 1.3 | 0 | 0 | 0 | 3 | 0 | 1 | 6 | 1.5 | | |
| 15 | EDELEN, Jack | 12-0 | 101:58 | 8.5 | 5-15 | .333 | 1-7 | .143 | 7-12 | .583 | 2 | 4 | 6 | 0.5 | 15 | 0 | 8 | 10 | 0 | 2 | 18 | 1.5 | | |
| 1 | DIAGNE, Fallou | 5-0 | 25:09 | 5.0 | 1-5 | .200 | 0-2 | .000 | 4-4 | 1.000 | 0 | 0 | 0 | 0.0 | 4 | 0 | 0 | 4 | 2 | 0 | 6 | 1.2 | | |
| 13 | MARABLE, BJ | 5-0 | 36:35 | 7.3 | 1-5 | .200 | 0-0 | .000 | 3-10 | .300 | 2 | 5 | 7 | 1.4 | 6 | 0 | 1 | 6 | 1 | 1 | 5 | 1.0 | | |
| 31 | OLDEN, Tyler | 4-0 | 06:58 | 1.7 | 0-4 | .000 | 0-3 | .000 | 0-0 | .000 | 0 | 0 | 0 | 0.0 | 1 | 0 | 0 | 0 | 0 | 1 | 0 | 0.0 | | |
| Team | | | | | | | | | | | 40 | 33 | 73 | | | | 7 | | | | | | | |
| Total | | 19 | 3806 | | 557-1215 | .458 | 127-390 | .326 | 265-391 | .678 | 214 | 558 | 772 | 40.6 | 364 | 9 | 255 | 270 | 59 | 148 | 1506 | 79.3 | | |
| Opponents | | 19 | 3800 | | 500-1213 | .412 | 137-464 | .295 | 274-386 | .710 | 207 | 506 | 713 | 37.5 | 337 | 5 | 250 | 280 | 75 | 144 | 1411 | 74.3 | | |

Team Statistics

| | WESTKY | OPP |
|------------------------|-----------------|-----------------|
| Scoring | 1506 | 1411 |
| Points per game | 79.3 | 74.3 |
| Scoring margin | +5.0 | - |
| Field goals-att | 557-1215 | 500-1213 |
| Field goal pct | .458 | .412 |
| 3 point fg-att | 127-390 | 137-464 |
| 3-point FG pct | .326 | .295 |
| 3-pt FG made per game | 6.7 | 7.2 |
| Free throws-att | 265-391 | 274-386 |
| Free throw pct | .678 | .710 |
| F-Throws made per game | 13.9 | 14.4 |
| Rebounds | 772 | 713 |
| Rebounds per game | 40.6 | 37.5 |
| Rebounding margin | +3.1 | - |
| Assists | 255 | 250 |
| Assists per game | 13.4 | 13.2 |
| Turnovers | 270 | 280 |
| Turnovers per game | 14.2 | 14.7 |
| Turnover margin | +0.5 | - |
| Assist/turnover ratio | 0.9 | 0.9 |
| Steals | 148 | 144 |
| Steals per game | 7.8 | 7.6 |
| Blocks | 59 | 75 |
| Blocks per game | 3.1 | 3.9 |
| Winning streak | 0 | - |
| Home win streak | 8 | - |
| Attendance | 30271 | 29982 |
| Home games-Avg/Game | 8-3784 | 8-3748 |
| Neutral site-Avg/Game | - | 3-3933 |

Team Results

| Date | Opponent | | Score | Att. |
|------------|-----------------------|---|--------|------|
| 11/06/2023 | Ky. Wesleyan | W | 90-64 | 3890 |
| 11/09/2023 | at Wichita St. | L | 61-71 | 6351 |
| 11/14/2023 | at Murray St. | W | 86-81 | 5677 |
| 11/18/2023 | Kentucky St. | W | 95-75 | 3411 |
| 11/24/2023 | vs Bowling Green | W | 72-65 | 1700 |
| 11/25/2023 | vs Canisius | L | 77-85 | 6000 |
| 11/26/2023 | vs UNC Asheville | L | 67-77 | 4100 |
| 11/29/2023 | Campbellsville | W | 101-77 | 2702 |
| 12/03/2023 | Eastern Ky. | W | 79-69 | 3511 |
| 12/09/2023 | at Buffalo | W | 82-65 | 2186 |
| 12/12/2023 | at Wright St. | W | 91-84 | 3138 |
| 12/16/2023 | Austin Peay | W | 65-64 | 3109 |
| 12/19/2023 | at California Baptist | W | 73-70 | 2522 |
| 12/30/2023 | Abilene Christian | W | 86-84 | 4011 |
| 01/06/2024 | Liberty | W | 70-68 | 5057 |
| 01/10/2024 | at Sam Houston | L | 74-78 | 714 |
| 01/13/2024 | Jacksonville St. | W | 80-69 | 4580 |
| 01/18/2024 | at New Mexico St. | L | 70-72 | 5243 |
| 01/20/2024 | at UTEP | L | 87-93 | 4151 |





2023-24 Western Ky. Men's Basketball
Team Game-by-Game
All games

Page 1/1
as of Jan 25, 2024

| | | | Total | | 3-Pointers | | Free throws | | Rebounds | | | | | | | | | | | |
|-----------------------|------------|--------|--------|----------|------------|---------|-------------|---------|----------|-----|-----|-----|------|-----|-----|-----|-----|-----|------|------|
| Opponent | Date | Score | FG-FGA | PCT | 3FG-3FGA | PCT | FT-FTA | PCT | OFF | DEF | TOT | AVG | PF | A | TO | BLK | STL | PTS | AVG | |
| Ky. Wesleyan | 11/06/2023 | 90-64 | W | 32-57 | .561 | 6-20 | .300 | 20-24 | .833 | 9 | 27 | 36 | 36.0 | 17 | 15 | 16 | 5 | 9 | 90 | 90.0 |
| at Wichita St. | 11/09/2023 | 61-71 | L | 24-81 | .296 | 0-21 | .000 | 13-22 | .591 | 22 | 27 | 49 | 42.5 | 21 | 4 | 7 | 3 | 11 | 61 | 75.5 |
| at Murray St. | 11/14/2023 | 86-81 | W | 30-57 | .526 | 8-16 | .500 | 18-21 | .857 | 8 | 24 | 32 | 39.0 | 24 | 10 | 15 | 3 | 7 | 86 | 79.0 |
| Kentucky St. | 11/18/2023 | 95-75 | W | 32-74 | .432 | 9-31 | .290 | 22-36 | .611 | 14 | 45 | 59 | 44.0 | 17 | 15 | 12 | 4 | 7 | 95 | 83.0 |
| vs Bowling Green | 11/24/2023 | 72-65 | W | 24-69 | .348 | 4-17 | .235 | 20-29 | .690 | 13 | 27 | 40 | 43.2 | 20 | 11 | 11 | 5 | 15 | 72 | 80.8 |
| vs Canisius | 11/25/2023 | 77-85 | L | 31-64 | .484 | 2-10 | .200 | 13-22 | .591 | 12 | 26 | 38 | 42.3 | 24 | 9 | 15 | 2 | 5 | 77 | 80.2 |
| vs UNC Asheville | 11/26/2023 | 67-77 | L | 27-54 | .500 | 2-14 | .143 | 11-12 | .917 | 10 | 20 | 30 | 40.6 | 29 | 6 | 19 | 1 | 4 | 67 | 78.3 |
| Campbellsville | 11/29/2023 | 101-77 | W | 37-77 | .481 | 12-35 | .343 | 15-20 | .750 | 16 | 32 | 48 | 41.5 | 16 | 21 | 11 | 2 | 8 | 101 | 81.1 |
| Eastern Ky. | 12/03/2023 | 79-69 | W | 28-69 | .406 | 11-25 | .440 | 12-16 | .750 | 13 | 28 | 41 | 41.4 | 17 | 17 | 12 | 1 | 10 | 79 | 80.9 |
| at Buffalo | 12/09/2023 | 82-65 | W | 29-66 | .439 | 6-25 | .240 | 18-29 | .621 | 17 | 31 | 48 | 42.1 | 14 | 20 | 15 | 4 | 13 | 82 | 81.0 |
| at Wright St. | 12/12/2023 | 91-84 | W | 36-69 | .522 | 8-21 | .381 | 11-19 | .579 | 12 | 30 | 42 | 42.1 | 24 | 14 | 17 | 4 | 6 | 91 | 81.9 |
| Austin Peay | 12/16/2023 | 65-64 | W | 23-58 | .397 | 6-22 | .273 | 13-18 | .722 | 10 | 28 | 38 | 41.8 | 9 | 14 | 9 | 4 | 5 | 65 | 80.5 |
| at California Baptist | 12/19/2023 | 73-70 | W | 26-63 | .413 | 8-18 | .444 | 13-20 | .650 | 6 | 36 | 42 | 41.8 | 23 | 11 | 10 | 3 | 5 | 73 | 79.9 |
| Abilene Christian | 12/30/2023 | 86-84 | W | 35-69 | .507 | 7-20 | .350 | 9-15 | .600 | 14 | 31 | 45 | 42.0 | 13 | 13 | 11 | 4 | 7 | 86 | 80.4 |
| Liberty | 01/06/2024 | 70-68 | W | 25-54 | .463 | 7-18 | .389 | 13-21 | .619 | 5 | 35 | 40 | 41.9 | 22 | 12 | 21 | 3 | 4 | 70 | 79.7 |
| at Sam Houston | 01/10/2024 | 74-78 | L | 28-62 | .452 | 10-22 | .455 | 8-12 | .667 | 9 | 25 | 34 | 41.4 | 21 | 14 | 15 | 3 | 10 | 74 | 79.3 |
| Jacksonville St. | 01/13/2024 | 80-69 | W | 26-53 | .491 | 10-20 | .500 | 18-25 | .720 | 11 | 27 | 38 | 41.2 | 17 | 13 | 17 | 2 | 6 | 80 | 79.4 |
| at New Mexico St. | 01/18/2024 | 70-72 | L | 25-56 | .446 | 7-23 | .304 | 13-18 | .722 | 7 | 32 | 39 | 41.1 | 15 | 17 | 18 | 3 | 8 | 70 | 78.8 |
| at UTEP | 01/20/2024 | 87-93 | L | 39-63 | .619 | 4-12 | .333 | 5-12 | .417 | 6 | 27 | 33 | 40.6 | 21 | 19 | 19 | 3 | 8 | 87 | 79.3 |
| Total | | 1506 | | 557-1215 | .458 | 127-390 | .326 | 265-391 | .678 | 214 | 558 | 772 | 40.6 | 364 | 255 | 270 | 59 | 148 | 1506 | 79.3 |
| Opponents | | 1411 | | 500-1213 | .412 | 137-464 | .295 | 274-386 | .710 | 207 | 506 | 713 | 37.5 | 337 | 250 | 280 | 75 | 144 | 1411 | 74.3 |

Western Ky. Averages

| Games Played | Points/game | FG Pct | 3FG Pct | FT Pct | Rebounds/game | Assists/game | Turnovers/game | Assist/Turnover ratio | Steals/game | Blocks/game |
|--------------|-------------|--------|---------|--------|---------------|--------------|----------------|-----------------------|-------------|-------------|
| 19 | 79.3 | 45.8 | 32.6 | 67.8 | 40.6 | 13.4 | 14.2 | 0.9 | 7.8 | 3.1 |





Official Basketball Box Score - Final
FIU at UCF
 11/06/23 Addition Financial Arena, Orlando
 2023-24 Men's Basketball

Game Time: 8:00 PM
 Game Duration: 2:26
 Attendance: 6,225

Officials: Keith Kimble, Kevin Mathis, James Hicks

FIU - 62

Record: 0-1

| NO. | Name | Min | FG M-A | 3P M-A | FT M-A | Rebounds | | | Fouls | | TP | AS | TO | ST | Blocks | | +/- |
|---------------|---------------------|---------|-----------|-----------|-----------|----------|----|-----|-------|----|----|----|----|----|--------|----|-----|
| | | | | | | OR | DR | TOT | PF | FD | | | | | BS | BA | |
| 21 | Jonathan Aybar | F 21:57 | 2-5 | 0-3 | 0-0 | 0 | 2 | 2 | 4 | 1 | 4 | 0 | 4 | 0 | 0 | 0 | -14 |
| 4 | Seth Pinkney | C 15:50 | 0-1 | 0-0 | 6-8 | 1 | 2 | 3 | 2 | 4 | 6 | 0 | 0 | 0 | 1 | 0 | -17 |
| 1 | Dashon Gittens | G 31:33 | 3-12 | 1-3 | 4-4 | 0 | 1 | 1 | 2 | 2 | 11 | 2 | 2 | 2 | 0 | 3 | -20 |
| 2 | Arturo Dean | G 20:55 | 1-7 | 0-2 | 0-0 | 1 | 3 | 4 | 5 | 0 | 2 | 4 | 4 | 3 | 0 | 1 | -20 |
| 23 | Petar Krivokapic | G 30:38 | 4-6 | 0-2 | 2-3 | 1 | 4 | 5 | 2 | 1 | 10 | 0 | 4 | 2 | 0 | 0 | -21 |
| 3 | Javaunte Hawkins | 15:39 | 3-4 | 3-3 | 0-0 | 0 | 1 | 1 | 2 | 1 | 9 | 1 | 7 | 0 | 0 | 0 | -7 |
| 11 | Jayden Brewer | 22:32 | 2-5 | 0-2 | 5-7 | 1 | 5 | 6 | 0 | 5 | 9 | 1 | 0 | 0 | 0 | 1 | -2 |
| 12 | Dante Wilcox | 08:12 | 0-0 | 0-0 | 0-0 | 0 | 0 | 0 | 0 | 2 | 0 | 0 | 1 | 2 | 0 | 0 | 6 |
| 33 | Mohamed Sanogo | 15:11 | 2-4 | 0-0 | 3-6 | 2 | 1 | 3 | 1 | 3 | 7 | 0 | 0 | 0 | 1 | 0 | -10 |
| 31 | George Pridgett Jr. | 09:45 | 0-2 | 0-2 | 4-4 | 0 | 0 | 0 | 0 | 2 | 4 | 2 | 1 | 2 | 0 | 0 | -1 |
| 24 | Jaden Grant | 01:56 | 0-0 | 0-0 | 0-0 | 0 | 0 | 0 | 0 | 0 | 0 | 0 | 1 | 0 | 0 | 0 | -7 |
| 5 | Jaidon Lipscomb | 05:52 | 0-1 | 0-1 | 0-0 | 0 | 0 | 0 | 0 | 0 | 0 | 0 | 0 | 0 | 0 | 0 | -2 |
| Team | | | | | | 3 | 2 | 5 | | | 0 | | | 0 | | | |
| Totals | | | 17-47 | 4-18 | 24-32 | 9 | 21 | 30 | 18 | 21 | 62 | 10 | 24 | 11 | 2 | 5 | -23 |

Technical Fouls::NONE

| Shooting By Period | | | |
|---------------------|-------|-------|--|
| 1 st FG% | 5-20 | 25.0% | |
| 3PT% | 2-8 | 25.0% | |
| FT% | 9-14 | 64.3% | |
| 2 nd FG% | 12-27 | 44.4% | |
| 3PT% | 2-10 | 20.0% | |
| FT% | 15-18 | 83.3% | |
| GM FG% | 17-47 | 36.2% | |
| 3PT% | 4-18 | 22.2% | |
| FT% | 24-32 | 75.0% | |

Dead Ball Rebounds: 5, 0

UCF - 85

Record: 1-0

| NO. | Name | Min | FG M-A | 3P M-A | FT M-A | Rebounds | | | Fouls | | TP | AS | TO | ST | Blocks | | +/- |
|---------------|-----------------------|---------|-----------|-----------|-----------|----------|----|-----|-------|----|----|----|----|----|--------|----|-----|
| | | | | | | OR | DR | TOT | PF | FD | | | | | BS | BA | |
| 5 | Omar Payne | F 15:05 | 1-2 | 0-0 | 2-2 | 2 | 4 | 6 | 5 | 1 | 4 | 0 | 0 | 1 | 2 | 0 | 12 |
| 2 | Shemarri Allen | G 29:16 | 3-7 | 0-1 | 2-3 | 2 | 3 | 5 | 2 | 4 | 8 | 5 | 2 | 3 | 0 | 1 | 21 |
| 3 | Darius Johnson | G 31:19 | 5-12 | 3-8 | 2-4 | 1 | 3 | 4 | 3 | 3 | 15 | 4 | 6 | 2 | 0 | 0 | 20 |
| 12 | DeMarr Langford Jr. | G 26:06 | 2-4 | 0-0 | 1-4 | 0 | 1 | 1 | 3 | 3 | 5 | 3 | 0 | 2 | 0 | 0 | 31 |
| 24 | Jaylin Sellers | G 32:06 | 8-15 | 1-4 | 6-7 | 2 | 4 | 6 | 1 | 5 | 23 | 2 | 2 | 3 | 0 | 1 | 20 |
| 4 | Comeh Emuobor | 06:18 | 0-2 | 0-1 | 0-0 | 0 | 1 | 1 | 1 | 0 | 0 | 0 | 0 | 0 | 0 | 0 | 0 |
| 10 | Mintautas Mockus | 07:00 | 1-4 | 0-3 | 0-0 | 1 | 0 | 1 | 2 | 0 | 2 | 0 | 0 | 1 | 0 | 0 | -12 |
| 20 | Poohpha Warakulnukroh | 00:38 | 0-0 | 0-0 | 0-0 | 0 | 0 | 0 | 0 | 0 | 0 | 0 | 0 | 0 | 0 | 0 | 0 |
| 11 | Ibrahima Diallo | 10:37 | 3-4 | 0-0 | 1-1 | 1 | 2 | 3 | 0 | 1 | 7 | 0 | 0 | 1 | 3 | 0 | 8 |
| 22 | Nils Machowski | 08:41 | 1-2 | 1-2 | 2-2 | 1 | 0 | 1 | 0 | 1 | 5 | 1 | 2 | 1 | 0 | 0 | 3 |
| 15 | Tyler Hendricks | 14:16 | 3-4 | 1-2 | 0-0 | 1 | 3 | 4 | 2 | 0 | 7 | 1 | 2 | 0 | 0 | 0 | 7 |
| 31 | Thierno Sylla | 18:00 | 4-6 | 1-3 | 0-0 | 1 | 1 | 2 | 2 | 0 | 9 | 0 | 3 | 2 | 0 | 0 | 4 |
| 0 | Charlie May | 00:38 | 0-0 | 0-0 | 0-0 | 0 | 0 | 0 | 0 | 0 | 0 | 0 | 0 | 0 | 0 | 0 | 1 |
| Team | | | | | | 1 | 2 | 3 | | | 0 | | | 1 | | | |
| Totals | | | 31-62 | 7-24 | 16-23 | 13 | 24 | 37 | 21 | 18 | 85 | 16 | 18 | 16 | 5 | 2 | 23 |

Technical Fouls::NONE

| Shooting By Period | | | |
|---------------------|-------|-------|--|
| 1 st FG% | 19-39 | 48.7% | |
| 3PT% | 4-14 | 28.6% | |
| FT% | 1-3 | 33.3% | |
| 2 nd FG% | 12-23 | 52.2% | |
| 3PT% | 3-10 | 30.0% | |
| FT% | 15-20 | 75% | |
| GM FG% | 31-62 | 50.0% | |
| 3PT% | 7-24 | 29.2% | |
| FT% | 16-23 | 69.6% | |

Dead Ball Rebounds: 4, 0

| | FIU | UCF | | | | |
|-------------------------|---------------------------|----------------------------|---------------------------------|-----------------|-----------------|-----|
| Biggest lead | 2 (1 st 19:08) | 30 (2 nd 16:11) | | | | |
| Best Scoring Run | 6 (2 nd 13:43) | 12 (2 nd 19:21) | | | | |
| Lead Changes | 1 | | | | | |
| Times Tied | 1 | | | | | |
| Time with Lead | 00:22 | 38:25 | | | | |
| Points from | FIU | UCF | | | | |
| Turnovers | 18 | 22 | | | | |
| Paint | 26 | 46 | | | | |
| Second Chance | 5 | 20 | | | | |
| Fast Breaks | 24 | 21 | | | | |
| Bench | 29 | 30 | | | | |
| | | | Period by Period Scoring | | | |
| | | | | 1 st | 2 nd | TOT |
| | | | FIU | 21 | 41 | 62 |
| | | | UCF | 43 | 42 | 85 |





Official Basketball Box Score - Final
Tarleton St. at FIU
 11/09/23 Ocean Bank Convocation Center, Miami
 2023-24 Men's Basketball

Game Time: 7:00 PM
 Game Duration: 1:59
 Attendance: 1,242

Officials: Rick Crawford, Jamie Luckie, Kenneth Moreland

Tarleton St. - 82

Record: 1-1

| NO. | Name | | Min | FG M-A | 3P M-A | FT M-A | Rebounds | | | Fouls | | TP | AS | TO | ST | Blocks | | +/- |
|---------------|--------------------|---|-------|-----------|-----------|-----------|----------|----|-----|-------|----|----|----|----|----|--------|----|-----|
| | | | | | | | OR | DR | TOT | PF | FD | | | | | BS | BA | |
| 6 | Jakorie Smith | F | 37:10 | 12-20 | 6-10 | 4-6 | 2 | 6 | 8 | 1 | 3 | 34 | 2 | 2 | 6 | 2 | 0 | 20 |
| 9 | Emmanuel Innocenti | F | 27:40 | 2-3 | 0-1 | 1-2 | 1 | 6 | 7 | 3 | 1 | 5 | 0 | 5 | 0 | 0 | 0 | 13 |
| 4 | Lue Williams | G | 38:29 | 5-11 | 0-2 | 1-2 | 2 | 6 | 8 | 3 | 2 | 11 | 5 | 5 | 2 | 2 | 1 | 23 |
| 11 | Bubu Benjamin | G | 13:03 | 0-3 | 0-1 | 1-2 | 2 | 2 | 4 | 3 | 2 | 1 | 3 | 2 | 1 | 0 | 1 | 6 |
| 13 | Devon Barnes | G | 39:20 | 5-10 | 2-5 | 2-2 | 1 | 1 | 2 | 2 | 1 | 14 | 5 | 3 | 2 | 0 | 2 | 18 |
| 0 | Izzy Miles | | 11:03 | 0-2 | 0-0 | 0-0 | 0 | 0 | 0 | 0 | 0 | 0 | 0 | 1 | 0 | 0 | 0 | 6 |
| 10 | Adam Moussa | | 01:05 | 0-0 | 0-0 | 0-0 | 0 | 0 | 0 | 0 | 0 | 0 | 0 | 2 | 1 | 0 | 0 | -3 |
| 5 | KiAndre Gaddy | | 28:28 | 7-10 | 0-0 | 3-4 | 9 | 5 | 14 | 3 | 4 | 17 | 0 | 1 | 1 | 2 | 2 | 5 |
| 22 | Jalen Thomas | | 03:42 | 0-1 | 0-0 | 0-0 | 0 | 0 | 0 | 2 | 0 | 0 | 0 | 2 | 0 | 0 | 0 | -3 |
| Team | | | | | | | 2 | 2 | 4 | | | 0 | | 3 | | | | |
| Totals | | | | 31-60 | 8-19 | 12-18 | 19 | 28 | 47 | 17 | 13 | 82 | 15 | 26 | 13 | 6 | 6 | 17 |

| Shooting By Period | | | |
|--------------------|------|-------|-------|
| 1 st | FG% | 18-38 | 47.4% |
| | 3PT% | 5-13 | 38.5% |
| | FT% | 3-4 | 75% |
| 2 nd | FG% | 13-22 | 59.1% |
| | 3PT% | 3-6 | 50.0% |
| | FT% | 9-14 | 64.3% |
| GM | FG% | 31-60 | 51.7% |
| | 3PT% | 8-19 | 42.1% |
| | FT% | 12-18 | 66.7% |

Dead Ball Rebounds: 1, 0

Technical Fouls: Williams 1st10:36

FIU - 65

Record: 0-2

| NO. | Name | | Min | FG M-A | 3P M-A | FT M-A | Rebounds | | | Fouls | | TP | AS | TO | ST | Blocks | | +/- |
|---------------|---------------------|---|-------|-----------|-----------|-----------|----------|----|-----|-------|----|----|----|----|----|--------|----|-----|
| | | | | | | | OR | DR | TOT | PF | FD | | | | | BS | BA | |
| 21 | Jonathan Aybar | F | 26:45 | 4-8 | 2-3 | 4-4 | 2 | 3 | 5 | 2 | 4 | 14 | 2 | 5 | 4 | 1 | 0 | 4 |
| 4 | Seth Pinkney | C | 10:56 | 1-2 | 0-0 | 2-2 | 0 | 0 | 0 | 2 | 1 | 4 | 0 | 2 | 0 | 1 | 0 | -15 |
| 1 | Dashon Gittens | G | 34:08 | 2-6 | 1-5 | 3-4 | 1 | 0 | 1 | 4 | 4 | 8 | 2 | 1 | 4 | 0 | 0 | -7 |
| 2 | Arturo Dean | G | 28:01 | 6-12 | 2-6 | 0-0 | 1 | 1 | 2 | 2 | 1 | 14 | 4 | 4 | 3 | 0 | 0 | 1 |
| 23 | Petar Krivokapic | G | 18:41 | 0-5 | 0-4 | 0-0 | 1 | 2 | 3 | 0 | 1 | 0 | 0 | 1 | 1 | 0 | 1 | -23 |
| 3 | Javaunte Hawkins | | 18:39 | 1-5 | 0-4 | 0-0 | 0 | 2 | 2 | 0 | 1 | 2 | 0 | 2 | 1 | 0 | 1 | -21 |
| 11 | Jayden Brewer | | 22:57 | 4-10 | 1-4 | 1-5 | 1 | 3 | 4 | 0 | 3 | 10 | 0 | 4 | 3 | 2 | 3 | -8 |
| 33 | Mohamed Sanogo | | 21:20 | 3-4 | 0-0 | 0-0 | 2 | 1 | 3 | 2 | 0 | 6 | 4 | 0 | 1 | 1 | 1 | -7 |
| 31 | George Pridgett Jr. | | 12:56 | 2-4 | 2-4 | 1-2 | 0 | 1 | 1 | 0 | 1 | 7 | 0 | 1 | 0 | 1 | 0 | -9 |
| 5 | Jaidon Lipscomb | | 05:37 | 0-2 | 0-2 | 0-0 | 0 | 0 | 0 | 1 | 0 | 0 | 2 | 0 | 0 | 0 | 0 | 0 |
| Team | | | | | | | 2 | 2 | 4 | | | 0 | | 1 | | | | |
| Totals | | | | 23-58 | 8-32 | 11-17 | 10 | 15 | 25 | 13 | 16 | 65 | 14 | 21 | 17 | 6 | 6 | -17 |

| Shooting By Period | | | |
|--------------------|------|-------|-------|
| 1 st | FG% | 12-27 | 44.4% |
| | 3PT% | 3-12 | 25.0% |
| | FT% | 11-16 | 68.8% |
| 2 nd | FG% | 11-31 | 35.5% |
| | 3PT% | 5-20 | 25.0% |
| | FT% | 0-1 | 0% |
| GM | FG% | 23-58 | 39.7% |
| | 3PT% | 8-32 | 25.0% |
| | FT% | 11-17 | 64.7% |

Dead Ball Rebounds: 3, 0

Technical Fouls: NONE

| | TSU | FIU |
|------------------|---------------------------|---------------------------|
| Biggest lead | 21 (2 nd 2:19) | 0 (1 st 20:00) |
| Best Scoring Run | 8 (1 st 13:54) | 11 (1 st 1:30) |
| Lead Changes | 0 | |
| Times Tied | 1 | |
| Time with Lead | 38:36 | 00:00 |

| Points from | TSU | FIU |
|---------------|-----|-----|
| Turnovers | 24 | 18 |
| Paint | 46 | 30 |
| Second Chance | 19 | 9 |
| Fast Breaks | 9 | 10 |
| Bench | 17 | 25 |

| Period by Period Scoring | | | |
|--------------------------|-----|-----|-----|
| | 1st | 2nd | TOT |
| TSU | 44 | 38 | 82 |
| FIU | 38 | 27 | 65 |





Official Basketball Box Score - Final

FIU at #12 Miami (FL)

11/13/23 Watsco Center, Coral Gables, Fla.
2023-24 Men's Basketball

Game Time: 7:00 PM

Game Duration: 1:53

Attendance: 6,620

Officials: Ron Groover, Pat Adams, Tony Henderson

FIU - 80

Record: 0-3

| NO. | Name | Min | FG M-A | 3P M-A | FT M-A | Rebounds OR DR TOT | Fouls PF FD | TP | AS | TO | ST | Blocks BS BA | +/- |
|---------------|---------------------|---------|-----------|-----------|-----------|-----------------------|----------------|----|----|----|----|-----------------|-----|
| 21 | Jonathan Aybar | F 25:50 | 2-4 | 0-2 | 0-0 | 4 2 6 | 1 2 | 4 | 2 | 2 | 2 | 2 0 | 4 |
| 4 | Seth Pinkney | C 17:54 | 3-3 | 0-0 | 1-2 | 3 3 6 | 2 2 | 7 | 2 | 1 | 0 | 1 0 | 1 |
| 1 | Dashon Gittens | G 32:58 | 6-14 | 2-7 | 0-0 | 1 1 2 | 2 0 | 14 | 1 | 1 | 1 | 0 0 | 10 |
| 2 | Arturo Dean | G 28:18 | 7-16 | 3-5 | 2-3 | 1 4 5 | 2 2 | 19 | 6 | 2 | 2 | 0 2 | 1 |
| 23 | Petar Krivokapic | G 26:58 | 1-8 | 0-7 | 0-0 | 1 0 1 | 1 0 | 2 | 2 | 1 | 1 | 0 0 | 1 |
| 3 | Javaunte Hawkins | 15:42 | 4-8 | 3-7 | 0-0 | 0 1 1 | 0 0 | 11 | 0 | 1 | 0 | 0 1 | -19 |
| 11 | Jayden Brewer | 10:48 | 3-6 | 0-1 | 0-0 | 1 0 1 | 0 0 | 6 | 1 | 1 | 0 | 0 1 | -19 |
| 33 | Mohamed Sanogo | 19:47 | 3-5 | 0-0 | 2-3 | 2 3 5 | 3 2 | 8 | 1 | 0 | 0 | 1 0 | -5 |
| 12 | Dante Wilcox | 10:55 | 0-1 | 0-0 | 0-0 | 2 1 3 | 2 0 | 0 | 2 | 0 | 1 | 0 0 | -15 |
| 31 | George Pridgett Jr. | 10:50 | 3-6 | 3-4 | 0-0 | 0 1 1 | 2 1 | 9 | 0 | 0 | 0 | 0 1 | 11 |
| Team | | | | | | 1 2 3 | | 0 | | 1 | | | |
| Totals | | | 32-71 | 11-33 | 5-8 | 16 18 34 | 15 9 | 80 | 17 | 10 | 7 | 4 5 | -6 |

Technical Fouls::NONE

| Shooting By Period | | | |
|---------------------|-------|-------|--|
| 1 st FG% | 15-35 | 42.9% | |
| 3PT% | 7-17 | 41.2% | |
| FT% | 2-3 | 66.7% | |
| 2 nd FG% | 17-36 | 47.2% | |
| 3PT% | 4-16 | 25.0% | |
| FT% | 3-5 | 60% | |
| GM FG% | 32-71 | 45.1% | |
| 3PT% | 11-33 | 33.3% | |
| FT% | 5-8 | 62.5% | |

Dead Ball Rebounds: 1, 0

#12 Miami (FL) - 86

Record: 3-0

| NO. | Name | Min | FG M-A | 3P M-A | FT M-A | Rebounds OR DR TOT | Fouls PF FD | TP | AS | TO | ST | Blocks BS BA | +/- |
|---------------|-------------------|---------|-----------|-----------|-----------|-----------------------|----------------|----|----|----|----|-----------------|-----|
| 15 | Norchad Omier | F 23:33 | 2-6 | 0-1 | 2-2 | 4 7 11 | 4 1 | 6 | 2 | 3 | 2 | 2 1 | -5 |
| 0 | Matthew Cleveland | G 35:18 | 8-10 | 3-3 | 4-5 | 2 5 7 | 0 5 | 23 | 4 | 1 | 0 | 0 1 | 5 |
| 4 | Bensley Joseph | G 37:58 | 6-9 | 4-5 | 2-2 | 0 1 1 | 2 1 | 18 | 4 | 2 | 2 | 1 0 | 6 |
| 5 | Wooga Poplar | G 36:03 | 6-11 | 4-6 | 2-2 | 0 6 6 | 2 3 | 18 | 4 | 5 | 2 | 0 1 | 8 |
| 24 | Nijel Pack | G 36:05 | 7-13 | 2-6 | 1-3 | 0 2 2 | 1 4 | 17 | 5 | 3 | 2 | 0 0 | -2 |
| 1 | Michael Nwoko | 12:37 | 1-1 | 0-0 | 0-0 | 0 1 1 | 0 0 | 2 | 0 | 0 | 0 | 1 0 | -3 |
| 7 | Kyshawn George | 03:55 | 0-2 | 0-0 | 0-0 | 0 2 2 | 0 1 | 0 | 0 | 0 | 0 | 0 1 | 8 |
| 3 | Christian Watson | 06:16 | 0-0 | 0-0 | 0-0 | 0 0 0 | 0 0 | 0 | 1 | 0 | 0 | 0 0 | 0 |
| 23 | AJ Casey | 08:15 | 1-1 | 0-0 | 0-0 | 0 1 1 | 0 0 | 2 | 0 | 0 | 0 | 1 0 | 13 |
| Team | | | | | | 1 0 1 | | 0 | | 0 | | | |
| Totals | | | 31-53 | 13-21 | 11-14 | 7 25 32 | 9 15 | 86 | 20 | 14 | 8 | 5 4 | 6 |

Technical Fouls::NONE

| Shooting By Period | | | |
|---------------------|-------|-------|--|
| 1 st FG% | 15-30 | 50.0% | |
| 3PT% | 7-11 | 63.6% | |
| FT% | 4-5 | 80% | |
| 2 nd FG% | 16-23 | 69.6% | |
| 3PT% | 6-10 | 60.0% | |
| FT% | 7-9 | 77.8% | |
| GM FG% | 31-53 | 58.5% | |
| 3PT% | 13-21 | 61.9% | |
| FT% | 11-14 | 78.6% | |

Dead Ball Rebounds: 0, 0

| | FIU | MIA |
|------------------|----------------------------|---------------------------|
| Biggest lead | 12 (2 nd 16:10) | 17 (1 st 9:56) |
| Best Scoring Run | 17(2 nd 16:10) | 19(2 nd 11:29) |
| Lead Changes | 3 | |
| Times Tied | 2 | |
| Time with Lead | 07:46 | 30:24 |

| Points from | FIU | MIA |
|---------------|-----|-----|
| Turnovers | 20 | 15 |
| Paint | 40 | 26 |
| Second Chance | 24 | 2 |
| Fast Breaks | 2 | 28 |
| Bench | 34 | 4 |

| Period by Period Scoring | | | |
|--------------------------|-----|-----|-----|
| | 1st | 2nd | TOT |
| FIU | 39 | 41 | 80 |
| MIA | 41 | 45 | 86 |





Official Basketball Box Score - Final
FIU at Houston Christian
 11/15/23 Sharp Gymnasium, Houston
 2023-24 Men's Basketball

Game Time: 7:00 PM
 Game Duration: 2:13
 Attendance: 609

Officials: Rod Dixon, Joe Wilbert, Brent Simmons

FIU - 83

Record: 1-3

| NO. | Name | Min | FG M-A | 3P M-A | FT M-A | Rebounds OR DR TOT | Fouls PF FD | TP | AS | TO | ST | Blocks BS BA | +/- |
|---------------|---------------------|---------|-----------|-----------|-----------|-----------------------|----------------|----|----|----|----|-----------------|-----|
| 21 | Jonathan Aybar | F 29:58 | 4-7 | 1-2 | 2-3 | 3 5 8 | 2 5 | 11 | 6 | 5 | 3 | 0 0 | 15 |
| 4 | Seth Pinkney | C 03:02 | 0-0 | 0-0 | 0-0 | 0 0 0 | 5 0 | 0 | 0 | 1 | 0 | 0 0 | -7 |
| 1 | Dashon Gittens | G 34:24 | 7-14 | 4-6 | 2-2 | 4 4 8 | 2 4 | 20 | 5 | 2 | 1 | 0 2 | 8 |
| 2 | Arturo Dean | G 34:15 | 7-11 | 1-2 | 3-6 | 1 1 2 | 0 4 | 18 | 6 | 3 | 6 | 0 2 | 11 |
| 23 | Petar Krivokapic | G 23:15 | 4-9 | 3-6 | 2-3 | 1 0 1 | 2 1 | 13 | 0 | 2 | 0 | 1 0 | 7 |
| 33 | Mohamed Sanogo | 15:46 | 2-3 | 0-0 | 0-0 | 2 4 6 | 5 0 | 4 | 0 | 2 | 2 | 0 0 | 7 |
| 11 | Jayden Brewer | 14:45 | 1-3 | 0-1 | 1-2 | 0 0 0 | 3 1 | 3 | 1 | 1 | 0 | 0 0 | -6 |
| 31 | George Pridgett Jr. | 09:03 | 0-5 | 0-5 | 0-0 | 0 1 1 | 0 0 | 0 | 0 | 0 | 0 | 0 0 | 1 |
| 3 | Javaunte Hawkins | 13:37 | 1-5 | 1-5 | 0-0 | 1 1 2 | 2 0 | 3 | 1 | 1 | 1 | 0 1 | 3 |
| 12 | Dante Wilcox | 11:18 | 0-1 | 0-0 | 1-2 | 1 0 1 | 5 1 | 1 | 1 | 2 | 0 | 0 0 | 6 |
| 0 | Okechukwu Okeke | 01:27 | 1-2 | 0-1 | 0-0 | 0 0 0 | 0 0 | 2 | 0 | 0 | 0 | 0 0 | -3 |
| 5 | Jaidon Lipscomb | 09:10 | 3-4 | 2-3 | 0-0 | 0 0 0 | 0 0 | 8 | 0 | 0 | 2 | 0 0 | 3 |
| 10 | Travis Gray | 00:00 | 0-0 | 0-0 | 0-0 | 0 0 0 | 0 0 | 0 | 0 | 0 | 0 | 0 0 | 0 |
| Team | | | | | | 3 1 4 | | 0 | | 0 | | | |
| Totals | | | 30-64 | 12-31 | 11-18 | 16 17 33 | 26 16 | 83 | 20 | 19 | 15 | 1 5 | 9 |

Technical Fouls: Sanogo 1st8:08 Aybar 1st0:03 Okeke 2nd17:19

| Shooting By Period | | | |
|---------------------|-------|-------|--|
| 1 st FG% | 13-29 | 44.8% | |
| 3PT% | 5-15 | 33.3% | |
| FT% | 9-15 | 60% | |
| 2 nd FG% | 17-35 | 48.6% | |
| 3PT% | 7-16 | 43.8% | |
| FT% | 2-3 | 66.7% | |
| GM FG% | 30-64 | 46.9% | |
| 3PT% | 12-31 | 38.7% | |
| FT% | 11-18 | 61.1% | |

Dead Ball Rebounds: 3, 0

Houston Christian - 74

Record: 0-2

| NO. | Name | Min | FG M-A | 3P M-A | FT M-A | Rebounds OR DR TOT | Fouls PF FD | TP | AS | TO | ST | Blocks BS BA | +/- |
|---------------|-------------------|---------|-----------|-----------|-----------|-----------------------|----------------|----|----|----|----|-----------------|-----|
| 4 | Bonke Maring | F 31:33 | 3-4 | 0-0 | 0-0 | 2 9 11 | 2 3 | 6 | 4 | 3 | 1 | 0 0 | -9 |
| 11 | Tristan Moore | F 18:56 | 2-4 | 1-2 | 3-3 | 0 2 2 | 0 2 | 8 | 1 | 2 | 0 | 0 0 | -7 |
| 33 | Michael Imariagbe | F 33:40 | 6-7 | 0-0 | 2-6 | 1 4 5 | 1 4 | 14 | 1 | 6 | 0 | 4 0 | -14 |
| 2 | Pierce Bazil | G 38:11 | 6-15 | 0-5 | 4-8 | 3 1 4 | 2 5 | 16 | 3 | 7 | 2 | 0 0 | -9 |
| 10 | Marcus Greene | G 29:40 | 4-6 | 1-1 | 0-0 | 0 3 3 | 3 3 | 9 | 2 | 2 | 0 | 0 0 | -1 |
| 8 | Bruce Carpenter | 24:40 | 4-8 | 0-2 | 7-9 | 2 1 3 | 3 5 | 15 | 3 | 2 | 0 | 1 0 | 2 |
| 20 | Chigozie Achara | 10:44 | 2-2 | 0-0 | 2-2 | 1 1 2 | 3 2 | 6 | 0 | 1 | 0 | 0 0 | 4 |
| 24 | Jake Arnold | 02:30 | 0-0 | 0-0 | 0-2 | 0 0 0 | 1 1 | 0 | 0 | 1 | 0 | 0 0 | -5 |
| 7 | Dominic Capriotti | 06:13 | 0-3 | 0-3 | 0-0 | 0 0 0 | 0 0 | 0 | 0 | 1 | 0 | 0 1 | -6 |
| 5 | Porter Bazil | 03:53 | 0-1 | 0-1 | 0-0 | 1 0 1 | 2 0 | 0 | 0 | 1 | 0 | 0 0 | 0 |
| Team | | | | | | 2 0 2 | | 0 | | 0 | | | |
| Totals | | | 27-50 | 2-14 | 18-30 | 12 21 33 | 17 25 | 74 | 14 | 26 | 3 | 5 1 | -9 |

Technical Fouls: Achara 1st8:08

| Shooting By Period | | | |
|---------------------|-------|-------|--|
| 1 st FG% | 10-23 | 43.5% | |
| 3PT% | 1-9 | 11.1% | |
| FT% | 9-15 | 60% | |
| 2 nd FG% | 17-27 | 63.0% | |
| 3PT% | 1-5 | 20.0% | |
| FT% | 9-15 | 60% | |
| GM FG% | 27-50 | 54.0% | |
| 3PT% | 2-14 | 14.3% | |
| FT% | 18-30 | 60.0% | |

Dead Ball Rebounds: 6, 1

| | FIU | HCU |
|------------------|----------------------------|---------------------------|
| Biggest lead | 18 (2 nd 18:31) | 6 (1 st 11:50) |
| Best Scoring Run | 9 (1 st 4:34) | 6 (1 st 11:50) |
| Lead Changes | 5 | |
| Times Tied | 5 | |
| Time with Lead | 28:13 | 08:12 |

| Points from | FIU | HCU |
|---------------|-----|-----|
| Turnovers | 33 | 16 |
| Paint | 32 | 46 |
| Second Chance | 13 | 14 |
| Fast Breaks | 13 | 8 |
| Bench | 21 | 21 |

| Period by Period Scoring | | | |
|--------------------------|-----|-----|-----|
| | 1st | 2nd | TOT |
| FIU | 40 | 43 | 83 |
| HCU | 30 | 44 | 74 |





Official Basketball Box Score - Final

FIU at Akron

11/19/23 John Gray Gymnasium, George Town, Cayman Islands
2023-24 Men's Basketball

Game Time: 7:30 PM

Game Duration: 2:08

Attendance: 1,100

Officials: Jeff Anderson, Tony Chiazza, Matt Potter

FIU - 71

Record: 1-4

| NO. | Name | | Min | FG M-A | 3P M-A | FT M-A | Rebounds | | | Fouls | | TP | AS | TO | ST | Blocks | | +/- |
|---------------|---------------------|---|-------|-----------|-----------|-----------|----------|----|-----|-------|----|----|----|----|----|--------|----|-----|
| | | | | | | | OR | DR | TOT | PF | FD | | | | | BS | BA | |
| 21 | Jonathan Aybar | F | 15:04 | 2-3 | 0-0 | 3-3 | 0 | 2 | 2 | 5 | 3 | 7 | 0 | 2 | 2 | 0 | 0 | 14 |
| 4 | Seth Pinkney | C | 12:26 | 0-1 | 0-0 | 0-0 | 0 | 0 | 0 | 4 | 0 | 0 | 0 | 0 | 0 | 2 | 0 | 7 |
| 1 | Dashon Gittens | G | 29:28 | 1-5 | 0-3 | 5-5 | 1 | 1 | 2 | 4 | 3 | 7 | 4 | 2 | 4 | 1 | 0 | 3 |
| 2 | Arturo Dean | G | 35:10 | 5-11 | 2-3 | 2-5 | 0 | 5 | 5 | 2 | 4 | 14 | 9 | 6 | 4 | 0 | 0 | 3 |
| 23 | Petar Krivokapic | G | 31:16 | 9-10 | 5-6 | 3-3 | 1 | 1 | 2 | 0 | 5 | 26 | 1 | 0 | 2 | 0 | 0 | -8 |
| 33 | Mohamed Sanogo | | 19:17 | 3-7 | 0-0 | 1-3 | 1 | 2 | 3 | 3 | 2 | 7 | 1 | 4 | 0 | 0 | 0 | -17 |
| 3 | Javaunte Hawkins | | 24:13 | 1-5 | 1-3 | 3-4 | 0 | 4 | 4 | 3 | 3 | 6 | 0 | 1 | 1 | 0 | 1 | -14 |
| 11 | Jayden Brewer | | 11:45 | 0-5 | 0-3 | 0-0 | 0 | 0 | 0 | 3 | 1 | 0 | 0 | 1 | 0 | 0 | 1 | -3 |
| 12 | Dante Wilcox | | 09:51 | 1-2 | 0-0 | 0-0 | 1 | 0 | 1 | 0 | 0 | 2 | 0 | 0 | 0 | 1 | 0 | -9 |
| 31 | George Pridgett Jr. | | 07:33 | 1-3 | 0-1 | 0-0 | 0 | 1 | 1 | 0 | 0 | 2 | 0 | 0 | 1 | 0 | 0 | 0 |
| 24 | Jaden Grant | | 00:55 | 0-0 | 0-0 | 0-0 | 0 | 0 | 0 | 0 | 0 | 0 | 0 | 1 | 0 | 0 | 0 | -4 |
| 5 | Jaidon Lipscomb | | 03:02 | 0-1 | 0-1 | 0-0 | 0 | 0 | 0 | 0 | 0 | 0 | 0 | 0 | 0 | 0 | 0 | -2 |
| Team | | | | | | | 2 | 1 | 3 | | | 0 | | | 2 | | | |
| Totals | | | | 23-53 | 8-20 | 17-23 | 6 | 17 | 23 | 24 | 21 | 71 | 15 | 19 | 14 | 4 | 2 | -6 |

Technical Fouls::NONE

| Shooting By Period | | | |
|--------------------|------|-------|-------|
| 1 st | FG% | 11-23 | 47.8% |
| | 3PT% | 2-7 | 28.6% |
| | FT% | 4-7 | 57.1% |
| 2 nd | FG% | 12-30 | 40.0% |
| | 3PT% | 6-13 | 46.2% |
| | FT% | 13-16 | 81.3% |
| GM | FG% | 23-53 | 43.4% |
| | 3PT% | 8-20 | 40.0% |
| | FT% | 17-23 | 73.9% |

Dead Ball Rebounds: 4, 1

Akron - 77

Record: 4-0

| NO. | Name | | Min | FG M-A | 3P M-A | FT M-A | Rebounds | | | Fouls | | TP | AS | TO | ST | Blocks | | +/- |
|---------------|-----------------|---|-------|-----------|-----------|-----------|----------|----|-----|-------|----|----|----|----|----|--------|----|-----|
| | | | | | | | OR | DR | TOT | PF | FD | | | | | BS | BA | |
| 11 | Sammy Hunter | F | 14:31 | 3-7 | 1-4 | 2-2 | 1 | 0 | 1 | 4 | 2 | 9 | 1 | 2 | 0 | 0 | 0 | -17 |
| 25 | Enrique Freeman | F | 33:40 | 8-14 | 2-2 | 9-13 | 4 | 10 | 14 | 4 | 12 | 27 | 0 | 5 | 2 | 1 | 2 | 4 |
| 2 | Greg Tribble | G | 30:27 | 0-3 | 0-1 | 3-4 | 1 | 1 | 2 | 2 | 3 | 3 | 3 | 3 | 0 | 1 | 1 | 9 |
| 5 | Tavari Johnson | G | 18:59 | 2-4 | 1-2 | 0-0 | 0 | 1 | 1 | 2 | 0 | 5 | 2 | 1 | 0 | 0 | 1 | -10 |
| 34 | Nate Johnson | G | 26:02 | 4-7 | 1-2 | 1-3 | 1 | 3 | 4 | 3 | 3 | 10 | 2 | 1 | 2 | 0 | 0 | -7 |
| 22 | Mikal Dawson | | 31:52 | 3-8 | 3-8 | 0-1 | 0 | 4 | 4 | 1 | 2 | 9 | 3 | 4 | 0 | 0 | 0 | 15 |
| 1 | Shammah Scott | | 23:45 | 3-6 | 0-3 | 0-0 | 1 | 1 | 2 | 4 | 1 | 6 | 2 | 2 | 1 | 0 | 0 | 16 |
| 3 | Kaleb Thornton | | 20:44 | 3-5 | 2-3 | 0-2 | 0 | 2 | 2 | 1 | 1 | 8 | 3 | 1 | 1 | 0 | 0 | 20 |
| Team | | | | | | | 7 | 4 | 11 | | | 0 | | | 0 | | | |
| Totals | | | | 26-54 | 10-25 | 15-25 | 15 | 26 | 41 | 21 | 24 | 77 | 16 | 19 | 6 | 2 | 4 | 6 |

Technical Fouls::NONE

| Shooting By Period | | | |
|--------------------|------|-------|-------|
| 1 st | FG% | 13-27 | 48.1% |
| | 3PT% | 4-13 | 30.8% |
| | FT% | 5-9 | 55.6% |
| 2 nd | FG% | 13-27 | 48.1% |
| | 3PT% | 6-12 | 50.0% |
| | FT% | 10-16 | 62.5% |
| GM | FG% | 26-54 | 48.1% |
| | 3PT% | 10-25 | 40.0% |
| | FT% | 15-25 | 60.0% |

Dead Ball Rebounds: 5, 0

| | FIU | AKRON | | | | | | | |
|------------------|---------------------------|--------------------------|---------------|-----|-------|--------------------------|-----|-----|-----|
| Biggest lead | 5 (1 st 16:05) | 9 (2 nd 0:23) | Points from | FIU | AKRON | Period by Period Scoring | | | |
| Best Scoring Run | 8(2 nd 7:23) | 10(1 st 2:06) | Turnovers | 22 | 18 | | 1st | 2nd | TOT |
| Lead Changes | 7 | | Paint | 26 | 32 | FIU | 28 | 43 | 71 |
| Times Tied | 11 | | Second Chance | 5 | 9 | | | | |
| Time with Lead | 10:38 | 22:16 | Fast Breaks | 22 | 14 | AKRON | 35 | 42 | 77 |
| | | | Bench | 17 | 23 | | | | |





Official Basketball Box Score - Final

Marshall at FIU11/20/23 John Gray Gymnasium, George Town, Cayman Islands
2023-24 Men's Basketball

Game Time: 5:00 PM

Game Duration: 1:52

Officials: Mike Reed, John Gafney, Tony Henderson

Marshall - 80**Record: 2-2**

| NO. | Name | Min | FG M-A | 3P M-A | FT M-A | Rebounds | | | Fouls | | TP | AS | TO | ST | Blocks | | +/- |
|---------------|-------------------|---------|-----------|-----------|-----------|----------|----|-----|-------|----|----|----|----|----|--------|----|-----|
| | | | | | | OR | DR | TOT | PF | FD | | | | | BS | BA | |
| 2 | Wyatt Fricks | F 29:12 | 6-8 | 1-1 | 2-2 | 0 | 4 | 4 | 1 | 1 | 15 | 0 | 2 | 0 | 1 | 0 | 5 |
| 4 | Jacob Conner | F 24:42 | 6-9 | 3-5 | 0-0 | 0 | 1 | 1 | 2 | 1 | 15 | 4 | 3 | 0 | 1 | 0 | 5 |
| 41 | Nate Martin | F 35:16 | 4-6 | 0-0 | 4-4 | 3 | 8 | 11 | 3 | 5 | 12 | 3 | 1 | 0 | 2 | 0 | 4 |
| 0 | Kevon Voyles | G 20:44 | 3-7 | 1-5 | 11-12 | 1 | 3 | 4 | 2 | 6 | 18 | 0 | 4 | 3 | 0 | 0 | 5 |
| 11 | Kamdyn Curfman | G 29:40 | 2-9 | 1-8 | 0-0 | 0 | 1 | 1 | 1 | 2 | 5 | 4 | 4 | 2 | 0 | 0 | 2 |
| 5 | Cameron Crawford | 18:13 | 3-9 | 1-3 | 0-0 | 0 | 0 | 0 | 0 | 1 | 7 | 2 | 1 | 0 | 0 | 1 | 13 |
| 14 | Ryan Nutter | 24:45 | 0-2 | 0-2 | 2-2 | 1 | 2 | 3 | 1 | 3 | 2 | 3 | 2 | 0 | 0 | 0 | 10 |
| 21 | Goran Miladinovic | 17:28 | 2-2 | 0-0 | 2-2 | 1 | 6 | 7 | 3 | 2 | 6 | 3 | 2 | 1 | 0 | 0 | 11 |
| Team | | | | | | 2 | 3 | 5 | | | 0 | | | 0 | | | |
| Totals | | | 26-52 | 7-24 | 21-22 | 8 | 28 | 36 | 13 | 21 | 80 | 19 | 19 | 6 | 4 | 1 | 11 |

Technical Fouls::NONE

| Shooting By Period | | | |
|---------------------|-------|-------|--|
| 1 st FG% | 17-33 | 51.5% | |
| 3PT% | 6-15 | 40.0% | |
| FT% | 4-4 | 100% | |
| 2 nd FG% | 9-19 | 47.4% | |
| 3PT% | 1-9 | 11.1% | |
| FT% | 17-18 | 94.4% | |
| GM FG% | 26-52 | 50.0% | |
| 3PT% | 7-24 | 29.2% | |
| FT% | 21-22 | 95.5% | |

Dead Ball Rebounds: 0, 0

FIU - 69**Record: 1-5**

| NO. | Name | Min | FG M-A | 3P M-A | FT M-A | Rebounds | | | Fouls | | TP | AS | TO | ST | Blocks | | +/- |
|---------------|---------------------|---------|-----------|-----------|-----------|----------|----|-----|-------|----|----|----|----|----|--------|----|-----|
| | | | | | | OR | DR | TOT | PF | FD | | | | | BS | BA | |
| 21 | Jonathan Aybar | F 32:41 | 6-9 | 0-1 | 1-2 | 3 | 2 | 5 | 3 | 5 | 13 | 1 | 2 | 2 | 0 | 0 | -4 |
| 4 | Seth Pinkney | C 15:34 | 2-3 | 0-0 | 1-2 | 1 | 2 | 3 | 1 | 3 | 5 | 2 | 0 | 1 | 0 | 0 | 7 |
| 1 | Dashon Gittens | G 27:18 | 3-9 | 1-6 | 0-0 | 0 | 2 | 2 | 4 | 0 | 7 | 3 | 2 | 3 | 0 | 1 | -8 |
| 2 | Arturo Dean | G 29:48 | 5-14 | 1-3 | 0-0 | 2 | 4 | 6 | 5 | 0 | 11 | 4 | 6 | 2 | 0 | 1 | -13 |
| 23 | Petar Krivokapic | G 31:45 | 4-14 | 2-10 | 2-2 | 1 | 3 | 4 | 2 | 2 | 12 | 2 | 1 | 4 | 0 | 1 | -1 |
| 33 | Mohamed Sanogo | 08:05 | 1-2 | 0-0 | 0-0 | 2 | 3 | 5 | 0 | 0 | 2 | 0 | 1 | 0 | 1 | 0 | -14 |
| 3 | Javaunte Hawkins | 21:28 | 3-8 | 3-7 | 1-2 | 0 | 0 | 0 | 2 | 1 | 10 | 0 | 1 | 1 | 0 | 0 | -1 |
| 11 | Jayden Brewer | 16:00 | 4-9 | 0-1 | 1-4 | 4 | 0 | 4 | 1 | 2 | 9 | 0 | 1 | 1 | 0 | 1 | -5 |
| 12 | Dante Wilcox | 11:20 | 0-0 | 0-0 | 0-0 | 1 | 1 | 2 | 3 | 0 | 0 | 0 | 1 | 0 | 0 | 0 | -11 |
| 31 | George Pridgett Jr. | 06:01 | 0-1 | 0-1 | 0-0 | 0 | 0 | 0 | 0 | 0 | 0 | 1 | 0 | 1 | 0 | 0 | -5 |
| Team | | | | | | 1 | 2 | 3 | | | 0 | | | 1 | | | |
| Totals | | | 28-69 | 7-29 | 6-12 | 15 | 19 | 34 | 21 | 13 | 69 | 13 | 16 | 15 | 1 | 4 | -11 |

Technical Fouls::NONE

| Shooting By Period | | | |
|---------------------|-------|-------|--|
| 1 st FG% | 11-31 | 35.5% | |
| 3PT% | 2-12 | 16.7% | |
| FT% | 1-2 | 50% | |
| 2 nd FG% | 17-38 | 44.7% | |
| 3PT% | 5-17 | 29.4% | |
| FT% | 5-10 | 50% | |
| GM FG% | 28-69 | 40.6% | |
| 3PT% | 7-29 | 24.1% | |
| FT% | 6-12 | 50.0% | |

Dead Ball Rebounds: 4, 0

| | MSH | FIU |
|------------------|---------------------------|---------------------------|
| Biggest lead | 19 (1 st 0:48) | 2 (1 st 17:44) |
| Best Scoring Run | 7 (1 st 6:20) | 8 (2 nd 10:52) |
| Lead Changes | 6 | |
| Times Tied | 2 | |
| Time with Lead | 38:03 | 01:11 |

| Points from | MSH | FIU |
|---------------|-----|-----|
| Turnovers | 16 | 16 |
| Paint | 30 | 38 |
| Second Chance | 17 | 12 |
| Fast Breaks | 10 | 9 |
| Bench | 15 | 21 |

| Period by Period Scoring | | | |
|--------------------------|-----|-----|-----|
| | 1st | 2nd | TOT |
| MSH | 44 | 36 | 80 |
| FIU | 25 | 44 | 69 |





Official Basketball Box Score - Final

LMU (CA) at FIU

11/21/23 John Gray Gymnasium, George Town, Cayman Islands
2023-24 Men's Basketball

Game Time: 11:00 AM

Game Duration: 2:00

Officials: Paul Szelc, Tony Chiazza, Mark Riggs

LMU (CA) - 61

Record: 3-3

| NO. | Name | Min | FG M-A | 3P M-A | FT M-A | Rebounds | | | Fouls | | TP | AS | TO | ST | Blocks | | +/- |
|--------|------------------|---------|-----------|-----------|-----------|----------|----|-----|-------|----|----|----|----|----|--------|----|-----|
| | | | | | | OR | DR | TOT | PF | FD | | | | | BS | BA | |
| 23 | Alex Merkviladze | F 21:23 | 3-8 | 1-3 | 2-3 | 1 | 3 | 4 | 1 | 2 | 9 | 0 | 1 | 2 | 0 | 1 | 8 |
| 34 | Keli Leaupepe | F 21:15 | 2-4 | 1-1 | 2-2 | 0 | 0 | 0 | 4 | 2 | 7 | 1 | 1 | 1 | 0 | 0 | 3 |
| 15 | Lars Thiemann | C 27:17 | 1-1 | 0-0 | 4-4 | 1 | 3 | 4 | 3 | 2 | 6 | 0 | 1 | 0 | 2 | 0 | -5 |
| 3 | Justice Hill | G 27:54 | 3-9 | 1-5 | 0-0 | 1 | 1 | 2 | 0 | 2 | 7 | 2 | 6 | 1 | 1 | 0 | 4 |
| 5 | Justin Wright | G 30:03 | 4-10 | 0-3 | 7-7 | 0 | 8 | 8 | 3 | 5 | 15 | 0 | 2 | 0 | 0 | 1 | -2 |
| 4 | Will Johnston | 19:43 | 1-5 | 0-3 | 2-2 | 0 | 0 | 0 | 1 | 1 | 4 | 2 | 4 | 1 | 0 | 0 | -2 |
| 21 | Michael Graham | 12:43 | 1-2 | 0-0 | 0-0 | 2 | 3 | 5 | 0 | 0 | 2 | 0 | 1 | 0 | 1 | 0 | 6 |
| 55 | Dominick Harris | 24:09 | 2-7 | 1-4 | 2-4 | 1 | 3 | 4 | 0 | 4 | 7 | 1 | 3 | 0 | 0 | 0 | -8 |
| 16 | Aaron McBride | 15:33 | 2-2 | 0-0 | 0-0 | 4 | 1 | 5 | 0 | 0 | 4 | 1 | 0 | 0 | 0 | 0 | 1 |
| Team | | | | | | 2 | 3 | 5 | | | 0 | | | 0 | | | |
| Totals | | | 19-48 | 4-19 | 19-22 | 12 | 25 | 37 | 12 | 18 | 61 | 7 | 19 | 5 | 4 | 2 | 1 |

Technical Fouls::NONE

| Shooting By Period | | | |
|---------------------|-------|-------|--|
| 1 st FG% | 13-25 | 52.0% | |
| 3PT% | 4-10 | 40.0% | |
| FT% | 11-12 | 91.7% | |
| 2 nd FG% | 6-23 | 26.1% | |
| 3PT% | 0-9 | 0.0% | |
| FT% | 8-10 | 80% | |
| GM FG% | 19-48 | 39.6% | |
| 3PT% | 4-19 | 21.1% | |
| FT% | 19-22 | 86.4% | |

Dead Ball Rebounds: 2, 0

FIU - 60

Record: 1-6

| NO. | Name | Min | FG M-A | 3P M-A | FT M-A | Rebounds | | | Fouls | | TP | AS | TO | ST | Blocks | | +/- |
|--------|---------------------|---------|-----------|-----------|-----------|----------|----|-----|-------|----|----|----|----|----|--------|----|-----|
| | | | | | | OR | DR | TOT | PF | FD | | | | | BS | BA | |
| 21 | Jonathan Aybar | F 28:34 | 5-8 | 0-1 | 1-2 | 1 | 3 | 4 | 3 | 6 | 11 | 0 | 2 | 0 | 1 | 1 | 4 |
| 4 | Seth Pinkney | C 14:55 | 3-4 | 0-1 | 1-2 | 2 | 3 | 5 | 4 | 2 | 7 | 3 | 1 | 0 | 1 | 0 | 4 |
| 1 | Dashon Gittens | G 32:09 | 9-15 | 1-3 | 0-0 | 1 | 2 | 3 | 2 | 1 | 19 | 2 | 2 | 1 | 0 | 0 | -1 |
| 2 | Arturo Dean | G 30:05 | 4-15 | 1-1 | 1-2 | 0 | 0 | 0 | 2 | 1 | 10 | 4 | 3 | 4 | 0 | 1 | 10 |
| 23 | Petar Krivokapic | G 23:33 | 2-3 | 0-1 | 0-0 | 0 | 0 | 0 | 1 | 2 | 4 | 0 | 0 | 0 | 0 | 0 | -2 |
| 3 | Javaunte Hawkins | 12:15 | 1-6 | 1-5 | 0-0 | 1 | 2 | 3 | 0 | 0 | 3 | 1 | 1 | 0 | 0 | 0 | -4 |
| 11 | Jayden Brewer | 03:40 | 0-1 | 0-1 | 0-0 | 0 | 0 | 0 | 0 | 0 | 0 | 0 | 0 | 0 | 0 | 0 | -2 |
| 33 | Mohamed Sanogo | 18:13 | 3-7 | 0-0 | 0-0 | 2 | 2 | 4 | 4 | 0 | 6 | 1 | 1 | 0 | 0 | 2 | -4 |
| 12 | Dante Wilcox | 05:53 | 0-0 | 0-0 | 0-0 | 0 | 0 | 0 | 1 | 0 | 0 | 0 | 1 | 0 | 0 | 0 | -5 |
| 31 | George Pridgett Jr. | 09:34 | 0-3 | 0-2 | 0-0 | 1 | 1 | 2 | 0 | 0 | 0 | 1 | 0 | 1 | 0 | 0 | -9 |
| 5 | Jaidon Lipscomb | 01:21 | 0-1 | 0-1 | 0-0 | 0 | 0 | 0 | 0 | 0 | 0 | 0 | 0 | 0 | 0 | 0 | -4 |
| 24 | Jaden Grant | 19:48 | 0-1 | 0-0 | 0-0 | 1 | 2 | 3 | 1 | 0 | 0 | 0 | 0 | 5 | 0 | 0 | 8 |
| Team | | | | | | 4 | 3 | 7 | | | 0 | | | 0 | | | |
| Totals | | | 27-64 | 3-16 | 3-6 | 13 | 18 | 31 | 18 | 12 | 60 | 12 | 11 | 11 | 2 | 4 | -1 |

Technical Fouls::NONE

| Shooting By Period | | | |
|---------------------|-------|-------|--|
| 1 st FG% | 13-30 | 43.3% | |
| 3PT% | 2-10 | 20.0% | |
| FT% | 2-4 | 50% | |
| 2 nd FG% | 14-34 | 41.2% | |
| 3PT% | 1-6 | 16.7% | |
| FT% | 1-2 | 50% | |
| GM FG% | 27-64 | 42.2% | |
| 3PT% | 3-16 | 18.8% | |
| FT% | 3-6 | 50.0% | |

Dead Ball Rebounds: 2, 0

| | LMU | FIU |
|------------------|----------------------------|---------------------------|
| Biggest lead | 13 (2 nd 19:31) | 5 (1 st 14:58) |
| Best Scoring Run | 9 (1 st 12:52) | 8 (2 nd 9:36) |
| Lead Changes | 8 | |
| Times Tied | 3 | |
| Time with Lead | 30:12 | 06:46 |

| Points from | LMU | FIU |
|---------------|-----|-----|
| Turnovers | 11 | 18 |
| Paint | 26 | 42 |
| Second Chance | 12 | 14 |
| Fast Breaks | 0 | 7 |
| Bench | 17 | 9 |

| Period by Period Scoring | | | |
|--------------------------|-----|-----|-----|
| | 1st | 2nd | TOT |
| LMU | 41 | 20 | 61 |
| FIU | 30 | 30 | 60 |





Official Basketball Box Score - Final
Kennesaw St. at FIU
 11/26/23 Ocean Bank Convocation Center, Miami
 2023-24 Men's Basketball

Game Time: 6:00 PM
 Game Duration: 2:01
 Attendance: 755

Officials: Marques Pettigrew, Brent Hampton, Shane Land

Kennesaw St. - 84

Record: 4-3

| NO. | Name | | Min | FG M-A | 3P M-A | FT M-A | Rebounds | | | Fouls | | TP | AS | TO | ST | Blocks | | +/- |
|---------------|-------------------|---|-------|-----------|-----------|-----------|----------|----|-----|-------|----|----|----|----|----|--------|----|-----|
| | | | | | | | OR | DR | TOT | PF | FD | | | | | BS | BA | |
| 0 | Demond Robinson | F | 34:09 | 5-9 | 1-3 | 4-9 | 7 | 5 | 12 | 2 | 5 | 15 | 0 | 0 | 2 | 1 | 0 | -3 |
| 3 | Jamel King | F | 18:58 | 2-9 | 2-8 | 2-2 | 1 | 0 | 1 | 3 | 1 | 8 | 0 | 1 | 0 | 2 | 0 | -15 |
| 1 | Terrell Burden | G | 35:32 | 3-16 | 1-4 | 6-7 | 1 | 2 | 3 | 3 | 8 | 13 | 10 | 3 | 3 | 0 | 4 | -3 |
| 2 | RJ Johnson | G | 18:19 | 1-3 | 1-2 | 1-2 | 3 | 3 | 6 | 3 | 1 | 4 | 2 | 3 | 0 | 0 | 0 | -4 |
| 5 | Simeon Cottle | G | 33:33 | 7-13 | 4-8 | 2-3 | 0 | 1 | 1 | 2 | 4 | 20 | 0 | 2 | 3 | 1 | 1 | -5 |
| 23 | Quincy Ademokoya | | 24:37 | 5-13 | 0-6 | 3-5 | 2 | 3 | 5 | 1 | 3 | 13 | 1 | 1 | 2 | 0 | 1 | -8 |
| 10 | Frankquon Sherman | | 07:08 | 0-1 | 0-1 | 0-0 | 0 | 1 | 1 | 1 | 0 | 0 | 0 | 0 | 0 | 0 | 0 | -3 |
| 25 | Rongie Gordon | | 27:44 | 5-7 | 1-3 | 0-0 | 1 | 6 | 7 | 5 | 0 | 11 | 1 | 1 | 2 | 1 | 0 | 6 |
| Team | | | | | | | 3 | 1 | 4 | | | 0 | | | 0 | | | |
| Totals | | | | 28-71 | 10-35 | 18-28 | 18 | 22 | 40 | 20 | 22 | 84 | 14 | 11 | 12 | 5 | 6 | -7 |

| Shooting By Period | | | |
|--------------------|------|-------|-------|
| 1 st | FG% | 14-37 | 37.8% |
| | 3PT% | 6-21 | 28.6% |
| | FT% | 6-9 | 66.7% |
| 2 nd | FG% | 14-34 | 41.2% |
| | 3PT% | 4-14 | 28.6% |
| | FT% | 12-19 | 63.2% |
| GM | FG% | 28-71 | 39.4% |
| | 3PT% | 10-35 | 28.6% |
| | FT% | 18-28 | 64.3% |

Dead Ball Rebounds: 4, 0

Technical Fouls: Cottle 1st10:17 Ademokoya 2nd15:07

FIU - 91

Record: 2-6

| NO. | Name | | Min | FG M-A | 3P M-A | FT M-A | Rebounds | | | Fouls | | TP | AS | TO | ST | Blocks | | +/- |
|---------------|---------------------|---|-------|-----------|-----------|-----------|----------|----|-----|-------|----|----|----|----|----|--------|----|-----|
| | | | | | | | OR | DR | TOT | PF | FD | | | | | BS | BA | |
| 21 | Jonathan Aybar | F | 22:38 | 4-4 | 1-1 | 3-5 | 1 | 3 | 4 | 4 | 5 | 12 | 2 | 3 | 1 | 0 | 0 | 9 |
| 4 | Seth Pinkney | C | 21:30 | 1-1 | 0-0 | 2-2 | 1 | 3 | 4 | 4 | 2 | 4 | 2 | 1 | 0 | 4 | 0 | 6 |
| 1 | Dashon Gittens | G | 34:12 | 4-10 | 0-2 | 5-7 | 0 | 6 | 6 | 4 | 3 | 13 | 3 | 4 | 1 | 2 | 0 | -1 |
| 3 | Javaunte Hawkins | G | 25:47 | 7-12 | 4-8 | 4-5 | 0 | 1 | 1 | 2 | 1 | 22 | 1 | 1 | 1 | 0 | 0 | -2 |
| 23 | Petar Krivokapic | G | 23:10 | 3-11 | 1-6 | 2-2 | 0 | 0 | 0 | 0 | 1 | 9 | 1 | 1 | 1 | 0 | 2 | -4 |
| 2 | Arturo Dean | | 23:34 | 6-9 | 0-1 | 1-2 | 1 | 6 | 7 | 3 | 4 | 13 | 5 | 7 | 4 | 0 | 1 | 10 |
| 33 | Mohamed Sanogo | | 07:38 | 2-3 | 0-0 | 1-2 | 2 | 0 | 2 | 1 | 1 | 5 | 0 | 1 | 0 | 0 | 1 | 3 |
| 12 | Dante Wilcox | | 07:52 | 1-2 | 0-0 | 0-0 | 1 | 0 | 1 | 1 | 0 | 2 | 0 | 0 | 0 | 0 | 1 | 10 |
| 24 | Jaden Grant | | 18:11 | 1-2 | 1-1 | 1-2 | 0 | 3 | 3 | 2 | 1 | 4 | 1 | 0 | 0 | 0 | 0 | 13 |
| 11 | Jayden Brewer | | 13:19 | 3-3 | 0-0 | 1-1 | 1 | 3 | 4 | 0 | 1 | 7 | 0 | 0 | 0 | 0 | 0 | -4 |
| 31 | George Pridgett Jr. | | 02:09 | 0-0 | 0-0 | 0-0 | 0 | 1 | 1 | 1 | 0 | 0 | 0 | 0 | 0 | 0 | 0 | -5 |
| Team | | | | | | | 1 | 5 | 6 | | | 0 | | | 0 | | | |
| Totals | | | | 32-57 | 7-19 | 20-28 | 8 | 31 | 39 | 22 | 19 | 91 | 15 | 18 | 8 | 6 | 5 | 7 |

| Shooting By Period | | | |
|--------------------|------|-------|-------|
| 1 st | FG% | 16-28 | 57.1% |
| | 3PT% | 3-9 | 33.3% |
| | FT% | 10-11 | 90.9% |
| 2 nd | FG% | 16-29 | 55.2% |
| | 3PT% | 4-10 | 40.0% |
| | FT% | 10-17 | 58.8% |
| GM | FG% | 32-57 | 56.1% |
| | 3PT% | 7-19 | 36.8% |
| | FT% | 20-28 | 71.4% |

Dead Ball Rebounds: 3, 0

Technical Fouls: NONE

| | KSU | FIU |
|------------------|---------------------------|----------------------------|
| Biggest lead | 0 (1 st 20:00) | 17 (2 nd 13:56) |
| Best Scoring Run | 7 (1 st 1:06) | 9 (2 nd 13:56) |
| Lead Changes | 0 | |
| Times Tied | 0 | |
| Time with Lead | 00:00 | 39:26 |

| Points from | KSU | FIU |
|---------------|-----|-----|
| Turnovers | 18 | 8 |
| Paint | 34 | 40 |
| Second Chance | 16 | 7 |
| Fast Breaks | 14 | 4 |
| Bench | 24 | 31 |

| Period by Period Scoring | | | |
|--------------------------|-----|-----|-----|
| | 1st | 2nd | TOT |
| KSU | 40 | 44 | 84 |
| FIU | 45 | 46 | 91 |





Official Basketball Box Score - Final
FGCU at FIU
 11/29/23 Ocean Bank Convocation Center, Miami
 2023-24 Men's Basketball

Game Time: 7:00 PM
 Game Duration: 2:01
 Attendance: 1,365

Officials: Ramie Styons, Darron George, Mick Fieldbinder

FGCU - 68

Record: 2-6

| NO. | Name | | Min | FG M-A | 3P M-A | FT M-A | Rebounds | | | Fouls | | TP | AS | TO | ST | Blocks | | +/- |
|---------------|-------------------|---|-------|-----------|-----------|-----------|----------|----|-----|-------|----|----|----|----|----|--------|----|-----|
| | | | | | | | OR | DR | TOT | PF | FD | | | | | BS | BA | |
| 10 | Zach Anderson | F | 25:02 | 1-2 | 0-1 | 1-2 | 0 | 2 | 2 | 0 | 1 | 3 | 1 | 4 | 0 | 1 | 0 | 4 |
| 32 | Keeshawn Kellman | F | 24:09 | 2-3 | 0-0 | 5-6 | 5 | 5 | 10 | 4 | 3 | 9 | 2 | 2 | 1 | 1 | 0 | 6 |
| 11 | Isaiah Thompson | G | 32:12 | 4-10 | 2-5 | 11-13 | 0 | 1 | 1 | 1 | 11 | 21 | 3 | 6 | 1 | 0 | 1 | 1 |
| 12 | Franco Miller Jr. | G | 25:59 | 2-4 | 1-2 | 1-2 | 0 | 5 | 5 | 3 | 2 | 6 | 3 | 1 | 2 | 1 | 0 | 7 |
| 23 | Dallion Johnson | G | 35:53 | 7-14 | 5-11 | 0-0 | 0 | 6 | 6 | 0 | 2 | 19 | 1 | 0 | 0 | 0 | 0 | 9 |
| 0 | Dakota Rivers | | 15:51 | 3-5 | 0-2 | 0-2 | 0 | 2 | 2 | 1 | 2 | 6 | 0 | 1 | 0 | 4 | 0 | -3 |
| 1 | Rahmir Barno | | 22:52 | 0-2 | 0-0 | 2-2 | 0 | 2 | 2 | 2 | 1 | 2 | 3 | 4 | 1 | 1 | 0 | -5 |
| 4 | Cyrus Largie | | 18:02 | 1-3 | 0-0 | 0-0 | 1 | 1 | 2 | 1 | 0 | 2 | 0 | 2 | 0 | 0 | 0 | -4 |
| Team | | | | | | | 2 | 2 | 4 | | | 0 | | 0 | | | | |
| Totals | | | | 20-43 | 8-21 | 20-27 | 8 | 26 | 34 | 12 | 22 | 68 | 13 | 20 | 5 | 8 | 1 | 3 |

| Shooting By Period | | | |
|--------------------|------|-------|-------|
| 1 st | FG% | 8-20 | 40.0% |
| | 3PT% | 2-10 | 20.0% |
| | FT% | 11-14 | 78.6% |
| 2 nd | FG% | 12-23 | 52.2% |
| | 3PT% | 6-11 | 54.5% |
| | FT% | 9-13 | 69.2% |
| GM | FG% | 20-43 | 46.5% |
| | 3PT% | 8-21 | 38.1% |
| | FT% | 20-27 | 74.1% |

Dead Ball Rebounds: 2, 0

Technical Fouls::NONE

FIU - 65

Record: 2-7

| NO. | Name | | Min | FG M-A | 3P M-A | FT M-A | Rebounds | | | Fouls | | TP | AS | TO | ST | Blocks | | +/- |
|---------------|------------------|---|-------|-----------|-----------|-----------|----------|----|-----|-------|----|----|----|----|----|--------|----|-----|
| | | | | | | | OR | DR | TOT | PF | FD | | | | | BS | BA | |
| 21 | Jonathan Aybar | F | 22:26 | 3-5 | 2-3 | 2-2 | 2 | 2 | 4 | 3 | 3 | 10 | 2 | 1 | 0 | 0 | 0 | -10 |
| 4 | Seth Pinkney | C | 18:18 | 1-1 | 0-0 | 0-4 | 0 | 3 | 3 | 4 | 2 | 2 | 0 | 0 | 0 | 0 | 0 | 15 |
| 1 | Dashon Gittens | G | 30:21 | 1-7 | 1-5 | 0-0 | 0 | 0 | 0 | 1 | 0 | 3 | 4 | 2 | 0 | 0 | 3 | 13 |
| 2 | Arturo Dean | G | 33:49 | 6-14 | 0-3 | 1-1 | 1 | 6 | 7 | 2 | 2 | 13 | 4 | 2 | 10 | 1 | 1 | 5 |
| 23 | Petar Krivokapic | G | 17:11 | 2-4 | 1-2 | 0-0 | 0 | 0 | 0 | 1 | 0 | 5 | 1 | 2 | 1 | 0 | 1 | 4 |
| 3 | Javaunte Hawkins | | 22:51 | 5-13 | 4-10 | 0-0 | 0 | 4 | 4 | 3 | 0 | 14 | 2 | 1 | 0 | 0 | 1 | -7 |
| 11 | Jayden Brewer | | 23:28 | 8-11 | 0-0 | 2-5 | 1 | 2 | 3 | 2 | 4 | 18 | 1 | 2 | 3 | 0 | 2 | -5 |
| 33 | Mohamed Sanogo | | 14:02 | 0-1 | 0-0 | 0-0 | 0 | 0 | 0 | 2 | 1 | 0 | 0 | 3 | 1 | 0 | 0 | -17 |
| 12 | Dante Wilcox | | 02:16 | 0-0 | 0-0 | 0-0 | 0 | 0 | 0 | 0 | 0 | 0 | 0 | 1 | 0 | 0 | 0 | -1 |
| 24 | Jaden Grant | | 11:31 | 0-0 | 0-0 | 0-0 | 0 | 1 | 1 | 2 | 0 | 0 | 0 | 0 | 0 | 0 | 0 | -11 |
| 0 | Okechukwu Okeke | | 03:47 | 0-0 | 0-0 | 0-0 | 0 | 0 | 0 | 2 | 0 | 0 | 0 | 0 | 0 | 0 | 0 | -1 |
| Team | | | | | | | 4 | 2 | 6 | | | 0 | | 2 | | | | |
| Totals | | | | 26-56 | 8-23 | 5-12 | 8 | 20 | 28 | 22 | 12 | 65 | 14 | 16 | 15 | 1 | 8 | -3 |

| Shooting By Period | | | |
|--------------------|------|-------|-------|
| 1 st | FG% | 18-31 | 58.1% |
| | 3PT% | 5-11 | 45.5% |
| | FT% | 3-5 | 60% |
| 2 nd | FG% | 8-25 | 32.0% |
| | 3PT% | 3-12 | 25.0% |
| | FT% | 2-7 | 28.6% |
| GM | FG% | 26-56 | 46.4% |
| | 3PT% | 8-23 | 34.8% |
| | FT% | 5-12 | 41.7% |

Dead Ball Rebounds: 3, 0

Technical Fouls::NONE

| | FGCU | FIU |
|------------------|----------------------------|---------------------------|
| Biggest lead | 7 (2 nd 6:58) | 15 (1 st 0:27) |
| Best Scoring Run | 11 (2 nd 11:14) | 7 (1 st 14:41) |
| Lead Changes | 1 | |
| Times Tied | 2 | |
| Time with Lead | 09:55 | 28:04 |

| Points from | FGCU | FIU |
|---------------|------|-----|
| Turnovers | 14 | 15 |
| Paint | 22 | 36 |
| Second Chance | 11 | 2 |
| Fast Breaks | 12 | 4 |
| Bench | 10 | 32 |

| Period by Period Scoring | | | |
|--------------------------|-----|-----|-----|
| | 1st | 2nd | TOT |
| FGCU | 29 | 39 | 68 |
| FIU | 44 | 21 | 65 |





Official Basketball Box Score - Final
LIU at FIU
 12/02/23 Ocean Bank Convocation Center, Miami
 2023-24 Men's Basketball

Game Time: 6:00 PM
 Game Duration: 1:54
 Attendance: 681

Officials: Kevin Mathis, Barry Mathis, Klyde Mulla

LIU - 59

Record: 1-6

| NO. | Name | Min | FG M-A | 3P M-A | FT M-A | Rebounds OR DR TOT | Fouls PF FD | TP | AS | TO | ST | Blocks BS BA | +/- |
|---------------|-------------------|---------|-----------|-----------|-----------|-----------------------|----------------|----|----|----|----|-----------------|-----|
| 23 | Nikola Djapa | F 26:54 | 3-4 | 0-1 | 0-0 | 4 6 10 | 4 0 | 6 | 1 | 2 | 0 | 0 0 | -2 |
| 2 | Eric Acker | G 32:53 | 4-10 | 2-3 | 2-2 | 0 2 2 | 0 2 | 12 | 1 | 9 | 1 | 0 1 | -18 |
| 10 | RJ Greene | G 40:00 | 4-6 | 0-0 | 5-8 | 0 7 7 | 4 5 | 13 | 1 | 3 | 1 | 1 0 | -15 |
| 11 | Terell Strickland | G 31:01 | 5-12 | 1-4 | 1-3 | 0 7 7 | 3 4 | 12 | 1 | 5 | 1 | 0 2 | -10 |
| 13 | Tai Strickland | G 35:00 | 4-10 | 0-3 | 3-4 | 1 4 5 | 2 3 | 11 | 0 | 6 | 0 | 0 2 | -10 |
| 21 | Ahmed Essahaty | 04:40 | 0-0 | 0-0 | 0-0 | 0 0 0 | 0 0 | 0 | 0 | 0 | 0 | 0 0 | 2 |
| 6 | Tana Kopa | 20:21 | 2-5 | 1-4 | 0-2 | 0 3 3 | 2 1 | 5 | 0 | 1 | 1 | 1 0 | -11 |
| 15 | CJ Delancy | 09:11 | 0-2 | 0-0 | 0-0 | 1 1 2 | 1 1 | 0 | 0 | 1 | 0 | 1 0 | -11 |
| Team | | | | | | 4 1 5 | | 0 | | 0 | | | |
| Totals | | | 22-49 | 4-15 | 11-19 | 10 31 41 | 16 16 | 59 | 4 | 27 | 4 | 3 5 | -15 |

Technical Fouls::NONE

| Shooting By Period | | | |
|---------------------|-------|-------|--|
| 1 st FG% | 10-25 | 40.0% | |
| 3PT% | 1-7 | 14.3% | |
| FT% | 3-6 | 50% | |
| 2 nd FG% | 12-24 | 50.0% | |
| 3PT% | 3-8 | 37.5% | |
| FT% | 8-13 | 61.5% | |
| GM FG% | 22-49 | 44.9% | |
| 3PT% | 4-15 | 26.7% | |
| FT% | 11-19 | 57.9% | |

Dead Ball Rebounds: 3, 1

FIU - 74

Record: 3-7

| NO. | Name | Min | FG M-A | 3P M-A | FT M-A | Rebounds OR DR TOT | Fouls PF FD | TP | AS | TO | ST | Blocks BS BA | +/- |
|---------------|---------------------|---------|-----------|-----------|-----------|-----------------------|----------------|----|----|----|----|-----------------|-----|
| 4 | Seth Pinkney | C 19:14 | 3-3 | 0-0 | 0-0 | 1 1 2 | 5 0 | 6 | 0 | 0 | 1 | 0 0 | 8 |
| 1 | Dashon Gittens | G 26:05 | 1-6 | 0-3 | 0-0 | 0 5 5 | 2 0 | 2 | 1 | 2 | 1 | 0 0 | 11 |
| 2 | Arturo Dean | G 30:24 | 11-22 | 2-5 | 3-4 | 1 5 6 | 2 2 | 27 | 4 | 3 | 7 | 1 1 | 18 |
| 12 | Dante Wilcox | G 11:42 | 0-1 | 0-0 | 2-2 | 1 1 2 | 0 1 | 2 | 1 | 0 | 1 | 1 0 | -4 |
| 23 | Petar Krivokapic | G 17:07 | 0-5 | 0-4 | 2-4 | 0 0 0 | 2 2 | 2 | 2 | 0 | 1 | 0 0 | 6 |
| 0 | Okechukwu Okeke | 20:46 | 4-8 | 1-1 | 4-7 | 2 1 3 | 1 6 | 13 | 0 | 1 | 3 | 2 1 | 7 |
| 3 | Javaunte Hawkins | 24:44 | 2-7 | 0-4 | 0-0 | 0 3 3 | 0 1 | 4 | 5 | 1 | 2 | 0 0 | 9 |
| 11 | Jayden Brewer | 23:46 | 5-10 | 1-2 | 3-5 | 3 2 5 | 3 4 | 14 | 1 | 1 | 1 | 1 1 | 18 |
| 24 | Jaden Grant | 15:05 | 1-1 | 0-0 | 0-0 | 1 1 2 | 0 0 | 2 | 0 | 0 | 1 | 0 0 | 3 |
| 31 | George Pridgett Jr. | 01:09 | 0-1 | 0-1 | 0-0 | 0 0 0 | 0 0 | 0 | 0 | 0 | 0 | 0 0 | -2 |
| 5 | Jaidon Lipscomb | 09:58 | 1-1 | 0-0 | 0-0 | 0 1 1 | 1 0 | 2 | 1 | 1 | 1 | 0 0 | 1 |
| Team | | | | | | 1 2 3 | | 0 | | 0 | | | |
| Totals | | | 28-65 | 4-20 | 14-22 | 10 22 32 | 16 16 | 74 | 15 | 9 | 19 | 5 3 | 15 |

Technical Fouls::NONE

| Shooting By Period | | | |
|---------------------|-------|-------|--|
| 1 st FG% | 12-34 | 35.3% | |
| 3PT% | 3-14 | 21.4% | |
| FT% | 4-6 | 66.7% | |
| 2 nd FG% | 16-31 | 51.6% | |
| 3PT% | 1-6 | 16.7% | |
| FT% | 10-16 | 62.5% | |
| GM FG% | 28-65 | 43.1% | |
| 3PT% | 4-20 | 20.0% | |
| FT% | 14-22 | 63.6% | |

Dead Ball Rebounds: 3, 0

| | LIU | FIU |
|------------------|---------------------------|---------------------------|
| Biggest lead | 3 (1 st 18:40) | 15 (2 nd 0:24) |
| Best Scoring Run | 6 (2 nd 7:06) | 9 (1 st 8:07) |
| Lead Changes | 1 | |
| Times Tied | 1 | |
| Time with Lead | 00:58 | 37:16 |

| Points from | LIU | FIU |
|---------------|-----|-----|
| Turnovers | 4 | 28 |
| Paint | 22 | 48 |
| Second Chance | 13 | 8 |
| Fast Breaks | 5 | 10 |
| Bench | 5 | 35 |

| Period by Period Scoring | | | |
|--------------------------|-----|-----|-----|
| | 1st | 2nd | TOT |
| LIU | 24 | 35 | 59 |
| FIU | 31 | 43 | 74 |





Official Basketball Box Score - Final
FIU at #15 Fla. Atlantic
 12/13/23 Eleanor R. Baldwin Arena, Boca Raton
 2023-24 Men's Basketball

Game Time: 7:00 PM
 Game Duration: 2:00
 Attendance: 3,161

Officials: Pat Adams, Todd Austin, Tony Chiazza

FIU - 60

Record: 3-8

| NO. | Name | Min | FG M-A | 3P M-A | FT M-A | Rebounds OR DR TOT | Fouls PF FD | TP | AS | TO | ST | Blocks BS BA | +/- |
|---------------|---------------------|---------|-----------|-----------|-----------|-----------------------|----------------|----|----|----|----|-----------------|-----|
| 21 | Jonathan Aybar | F 09:39 | 0-2 | 0-0 | 0-0 | 0 0 0 | 0 2 | 0 | 0 | 1 | 0 | 0 0 | -20 |
| 4 | Seth Pinkney | C 22:05 | 2-2 | 0-0 | 2-2 | 1 4 5 | 3 2 | 6 | 0 | 1 | 1 | 2 0 | -9 |
| 1 | Dashon Gittens | G 29:21 | 3-7 | 0-3 | 0-0 | 3 2 5 | 2 3 | 6 | 2 | 0 | 1 | 0 0 | -24 |
| 2 | Arturo Dean | G 28:10 | 2-12 | 0-4 | 0-0 | 0 2 2 | 1 1 | 4 | 4 | 6 | 3 | 0 0 | -24 |
| 23 | Petar Krivokapic | G 10:36 | 0-5 | 0-2 | 0-0 | 0 0 0 | 1 0 | 0 | 0 | 0 | 0 | 0 1 | -15 |
| 0 | Okechukwu Okeke | 04:55 | 0-3 | 0-1 | 0-0 | 1 0 1 | 2 0 | 0 | 0 | 1 | 0 | 0 1 | -10 |
| 3 | Javaunte Hawkins | 24:45 | 4-10 | 4-8 | 0-0 | 1 1 2 | 3 1 | 12 | 1 | 1 | 0 | 0 0 | -19 |
| 11 | Jayden Brewer | 10:58 | 1-3 | 0-0 | 0-0 | 0 2 2 | 0 0 | 2 | 0 | 3 | 1 | 0 0 | -22 |
| 24 | Jaden Grant | 18:44 | 0-2 | 0-1 | 0-1 | 1 2 3 | 2 1 | 0 | 3 | 0 | 0 | 0 0 | -12 |
| 33 | Mohamed Sanogo | 01:29 | 0-0 | 0-0 | 0-0 | 0 0 0 | 0 0 | 0 | 0 | 1 | 0 | 0 0 | -5 |
| 12 | Dante Wilcox | 09:40 | 2-3 | 0-0 | 1-2 | 0 0 0 | 2 4 | 5 | 0 | 2 | 1 | 0 1 | -8 |
| 5 | Jaidon Lipscomb | 18:31 | 6-9 | 5-7 | 0-0 | 1 0 1 | 1 0 | 17 | 0 | 0 | 0 | 0 1 | -2 |
| 31 | George Pridgett Jr. | 11:07 | 3-7 | 2-5 | 0-0 | 0 0 0 | 0 0 | 8 | 1 | 0 | 0 | 0 0 | 0 |
| Team | | | | | | 4 2 6 | | 0 | | 1 | | | |
| Totals | | | 23-65 | 11-31 | 3-5 | 12 15 27 | 17 14 | 60 | 11 | 17 | 7 | 2 4 | -34 |

Technical Fouls: Wilcox 1st 0:27

| Shooting By Period | | |
|---------------------|-------|-------|
| 1 st FG% | 8-30 | 26.7% |
| 3PT% | 3-14 | 21.4% |
| FT% | 1-2 | 50% |
| 2 nd FG% | 15-35 | 42.9% |
| 3PT% | 8-17 | 47.1% |
| FT% | 2-3 | 66.7% |
| GM FG% | 23-65 | 35.4% |
| 3PT% | 11-31 | 35.5% |
| FT% | 3-5 | 60.0% |

Dead Ball Rebounds: 0, 0

#15 Fla. Atlantic - 94

Record: 8-2

| NO. | Name | Min | FG M-A | 3P M-A | FT M-A | Rebounds OR DR TOT | Fouls PF FD | TP | AS | TO | ST | Blocks BS BA | +/- |
|---------------|----------------------|---------|-----------|-----------|-----------|-----------------------|----------------|----|----|----|----|-----------------|-----|
| 50 | Vladislav Goldin | F 20:24 | 3-3 | 0-0 | 3-7 | 0 9 9 | 1 5 | 9 | 1 | 2 | 0 | 1 0 | 10 |
| 1 | Johnell Davis | G 26:19 | 6-9 | 2-3 | 2-2 | 2 2 4 | 1 1 | 16 | 3 | 2 | 4 | 0 0 | 34 |
| 12 | Jalen Gaffney | G 28:02 | 3-3 | 1-1 | 0-0 | 0 5 5 | 2 0 | 7 | 6 | 2 | 2 | 0 0 | 34 |
| 15 | Alijah Martin | G 24:01 | 4-9 | 3-6 | 3-4 | 2 3 5 | 3 2 | 14 | 1 | 4 | 3 | 1 2 | 18 |
| 23 | Brandon Weatherspoon | G 22:37 | 4-8 | 3-6 | 1-2 | 0 1 1 | 1 1 | 12 | 2 | 0 | 0 | 0 0 | 12 |
| 0 | Brenen Lorient | 17:06 | 1-3 | 0-2 | 2-4 | 1 1 2 | 1 3 | 4 | 3 | 1 | 0 | 1 0 | 9 |
| 3 | Giancarlo Rosado | 14:24 | 3-3 | 0-0 | 0-4 | 0 4 4 | 2 3 | 6 | 3 | 3 | 0 | 0 0 | 23 |
| 4 | Bryan Greenlee | 25:36 | 5-8 | 2-2 | 0-0 | 0 4 4 | 3 1 | 12 | 3 | 1 | 1 | 0 0 | 22 |
| 25 | Tre Carroll | 08:21 | 2-4 | 0-1 | 0-0 | 3 0 3 | 1 0 | 4 | 0 | 2 | 0 | 0 0 | 4 |
| 5 | Isaiah Gaines | 05:12 | 2-2 | 0-0 | 0-0 | 0 1 1 | 0 0 | 4 | 1 | 0 | 0 | 1 0 | 1 |
| 21 | Alejandro Ralat | 05:12 | 1-2 | 0-1 | 0-0 | 0 0 0 | 0 0 | 2 | 1 | 0 | 0 | 0 0 | 1 |
| 13 | Jack Johnson | 01:23 | 0-0 | 0-0 | 0-0 | 0 0 0 | 0 0 | 0 | 0 | 0 | 0 | 0 0 | 1 |
| 30 | Leo Beath | 01:23 | 2-2 | 0-0 | 0-0 | 0 0 0 | 0 0 | 4 | 0 | 0 | 0 | 0 0 | 1 |
| Team | | | | | | 4 1 5 | | 0 | | 0 | | | |
| Totals | | | 36-56 | 11-22 | 11-23 | 12 31 43 | 15 16 | 94 | 24 | 17 | 10 | 4 2 | 34 |

Technical Fouls: Rosado 1st 0:27

| Shooting By Period | | |
|---------------------|-------|-------|
| 1 st FG% | 16-26 | 61.5% |
| 3PT% | 5-10 | 50.0% |
| FT% | 6-16 | 37.5% |
| 2 nd FG% | 20-30 | 66.7% |
| 3PT% | 6-12 | 50.0% |
| FT% | 5-7 | 71.4% |
| GM FG% | 36-56 | 64.3% |
| 3PT% | 11-22 | 50.0% |
| FT% | 11-23 | 47.8% |

Dead Ball Rebounds: 5, 1

| | FIU | FAU |
|------------------|---------------------------|----------------------------|
| Biggest lead | 0 (1 st 20:00) | 37 (2 nd 9:14) |
| Best Scoring Run | 8 (2 nd 7:20) | 11 (2 nd 18:35) |
| Lead Changes | 0 | |
| Times Tied | 0 | |
| Time with Lead | 00:00 | 39:33 |

| Points from | FIU | FAU |
|---------------|-----|-----|
| Turnovers | 18 | 23 |
| Paint | 20 | 48 |
| Second Chance | 10 | 12 |
| Fast Breaks | 5 | 14 |
| Bench | 44 | 36 |

| Period by Period Scoring | | | |
|--------------------------|-----|-----|-----|
| | 1st | 2nd | TOT |
| FIU | 20 | 40 | 60 |
| FAU | 43 | 51 | 94 |





Official Basketball Box Score - Final
Trinity (FL) at FIU
 12/16/23 Ocean Bank Convocation Center, Miami
 2023-24 Men's Basketball

Game Time: 6:00 PM
 Game Duration: 1:53
 Attendance: 586

Officials: Steve Divine, Mike O'Neil, Klyde Mulla

Trinity (FL) - 55

Record: 0-3

| NO. | Name | Min | FG M-A | 3P M-A | FT M-A | Rebounds OR DR TOT | Fouls PF FD | TP | AS | TO | ST | Blocks BS BA | +/- |
|---------------|----------------|---------|-----------|-----------|-----------|-----------------------|----------------|----|----|----|----|-----------------|-----|
| 2 | DJ Nunnery | G 33:59 | 3-12 | 0-4 | 0-0 | 0 1 1 | 1 0 | 6 | 1 | 4 | 1 | 0 1 | -78 |
| 3 | Jadon Jenkins | G 22:57 | 5-14 | 0-5 | 0-0 | 2 2 4 | 2 4 | 10 | 0 | 6 | 0 | 0 0 | -61 |
| 4 | Jaylin Bain | G 30:41 | 3-14 | 1-3 | 13-19 | 0 2 2 | 0 10 | 20 | 3 | 4 | 3 | 0 4 | -73 |
| 11 | Malik Gordon | G 32:37 | 1-6 | 0-3 | 8-12 | 0 2 2 | 3 6 | 10 | 2 | 1 | 1 | 0 1 | -78 |
| 23 | Ikareem Lamar | G 23:45 | 0-5 | 0-0 | 0-0 | 1 2 3 | 2 0 | 0 | 0 | 1 | 1 | 0 1 | -54 |
| 5 | Jason McCoy | 19:45 | 2-5 | 2-5 | 0-0 | 0 3 3 | 2 3 | 6 | 0 | 0 | 0 | 0 0 | -29 |
| 0 | Jason Brown | 14:22 | 1-5 | 1-2 | 0-0 | 0 0 0 | 4 0 | 3 | 0 | 0 | 1 | 0 0 | -30 |
| 14 | Joshua Berrios | 18:54 | 0-3 | 0-1 | 0-0 | 1 0 1 | 2 0 | 0 | 0 | 1 | 0 | 0 1 | -45 |
| 10 | Brandon Behar | 03:00 | 0-1 | 0-1 | 0-0 | 0 0 0 | 0 0 | 0 | 0 | 0 | 0 | 0 0 | -7 |
| Team | | | | | | 2 1 3 | | 0 | | 0 | | | |
| Totals | | | 15-65 | 4-24 | 21-31 | 6 13 19 | 16 23 | 55 | 6 | 17 | 7 | 0 8 | -91 |

Technical Fouls::NONE

| Shooting By Period | | | |
|---------------------|-------|-------|--|
| 1 st FG% | 8-32 | 25.0% | |
| 3PT% | 3-13 | 23.1% | |
| FT% | 12-17 | 70.6% | |
| 2 nd FG% | 7-33 | 21.2% | |
| 3PT% | 1-11 | 9.1% | |
| FT% | 9-14 | 64.3% | |
| GM FG% | 15-65 | 23.1% | |
| 3PT% | 4-24 | 16.7% | |
| FT% | 21-31 | 67.7% | |

Dead Ball Rebounds: 4, 0

FIU - 146

Record: 4-8

| NO. | Name | Min | FG M-A | 3P M-A | FT M-A | Rebounds OR DR TOT | Fouls PF FD | TP | AS | TO | ST | Blocks BS BA | +/- |
|---------------|---------------------|---------|-----------|-----------|-----------|-----------------------|----------------|-----|----|----|----|-----------------|-----|
| 4 | Seth Pinkney | C 14:59 | 5-7 | 0-0 | 2-2 | 4 2 6 | 2 1 | 12 | 0 | 0 | 0 | 3 0 | 37 |
| 1 | Dashon Gittens | G 15:16 | 0-1 | 0-0 | 2-2 | 1 4 5 | 0 1 | 2 | 3 | 2 | 1 | 0 0 | 47 |
| 2 | Arturo Dean | G 14:40 | 4-8 | 0-2 | 2-2 | 1 4 5 | 3 1 | 10 | 7 | 2 | 3 | 0 0 | 47 |
| 3 | Javaunte Hawkins | G 08:56 | 4-5 | 4-5 | 2-2 | 0 2 2 | 2 1 | 14 | 1 | 1 | 2 | 0 0 | 32 |
| 23 | Petar Krivokapic | G 14:59 | 4-8 | 1-4 | 2-2 | 1 3 4 | 1 1 | 11 | 2 | 1 | 2 | 0 0 | 38 |
| 24 | Jaden Grant | 17:08 | 2-4 | 2-3 | 0-0 | 1 6 7 | 3 0 | 6 | 5 | 2 | 1 | 0 0 | 26 |
| 5 | Jaidon Lipscomb | 16:29 | 9-11 | 5-7 | 0-0 | 3 1 4 | 2 0 | 23 | 1 | 2 | 0 | 1 0 | 41 |
| 11 | Jayden Brewer | 15:01 | 7-8 | 1-1 | 3-4 | 0 4 4 | 3 3 | 18 | 2 | 1 | 1 | 1 0 | 22 |
| 0 | Okechukwu Okeke | 18:55 | 5-7 | 0-0 | 1-1 | 3 7 10 | 1 4 | 11 | 3 | 0 | 0 | 1 0 | 36 |
| 31 | George Pridgett Jr. | 18:23 | 2-9 | 2-8 | 0-0 | 0 4 4 | 1 0 | 6 | 2 | 0 | 1 | 0 0 | 26 |
| 12 | Dante Wilcox | 14:24 | 3-4 | 0-0 | 1-4 | 4 1 5 | 2 3 | 7 | 2 | 0 | 0 | 0 0 | 32 |
| 33 | Mohamed Sanogo | 14:19 | 5-6 | 0-0 | 2-2 | 1 5 6 | 1 1 | 12 | 2 | 3 | 2 | 1 0 | 29 |
| 22 | Onyx Pastoriza | 08:38 | 4-7 | 3-4 | 0-0 | 0 3 3 | 1 0 | 11 | 1 | 2 | 0 | 0 0 | 21 |
| 15 | Renato Ruiz | 07:53 | 1-1 | 1-1 | 0-0 | 1 1 2 | 1 0 | 3 | 4 | 1 | 0 | 1 0 | 21 |
| Team | | | | | | 0 3 3 | | 0 | | 1 | | | |
| Totals | | | 55-86 | 19-35 | 17-21 | 20 50 70 | 23 16 | 146 | 35 | 18 | 13 | 8 0 | 91 |

Technical Fouls::NONE

| Shooting By Period | | | |
|---------------------|-------|-------|--|
| 1 st FG% | 23-44 | 52.3% | |
| 3PT% | 11-22 | 50.0% | |
| FT% | 16-18 | 88.9% | |
| 2 nd FG% | 32-42 | 76.2% | |
| 3PT% | 8-13 | 61.5% | |
| FT% | 1-3 | 33.3% | |
| GM FG% | 55-86 | 64.0% | |
| 3PT% | 19-35 | 54.3% | |
| FT% | 17-21 | 81.0% | |

Dead Ball Rebounds: 2, 0

| | TCF | FIU |
|------------------|---------------------------|----------------------------|
| Biggest lead | 0 (1 st 20:00) | 94 (2 nd 1:16) |
| Best Scoring Run | 4 (1 st 5:24) | 12 (2 nd 14:44) |
| Lead Changes | 0 | |
| Times Tied | 0 | |
| Time with Lead | 00:00 | 39:15 |

| Points from | TCF | FIU |
|---------------|-----|-----|
| Turnovers | 12 | 27 |
| Paint | 12 | 70 |
| Second Chance | 3 | 20 |
| Fast Breaks | 4 | 18 |
| Bench | 9 | 97 |

| Period by Period Scoring | | | |
|--------------------------|-----|-----|-----|
| | 1st | 2nd | TOT |
| TCF | 31 | 24 | 55 |
| FIU | 73 | 73 | 146 |





Official Basketball Box Score - Final
Stetson at FIU
 12/19/23 Ocean Bank Convocation Center, Miami
 2023-24 Men's Basketball

Game Time: 7:00 PM
 Game Duration: 1:52
 Attendance: 709

Officials: Raymie Styons, Clarence Armstrong, Tyler Kumpf

Stetson - 80

Record: 7-5

| NO. | Name | Min | FG M-A | 3P M-A | FT M-A | Rebounds OR DR TOT | Fouls PF FD | TP | AS | TO | ST | Blocks BS BA | +/- |
|---------------|------------------|---------|-----------|-----------|-----------|-----------------------|----------------|----|----|----|----|-----------------|-----|
| 0 | Alec Oglesby | G 36:11 | 7-12 | 6-9 | 2-2 | 1 7 8 | 2 2 | 22 | 2 | 1 | 1 | 0 1 | 15 |
| 1 | Tristan Gross | G 26:30 | 1-5 | 1-4 | 0-0 | 2 1 3 | 2 1 | 3 | 1 | 0 | 0 | 0 0 | 8 |
| 5 | Jalen Blackmon | G 37:28 | 10-22 | 6-13 | 2-2 | 1 5 6 | 1 2 | 28 | 1 | 1 | 1 | 1 0 | 15 |
| 21 | Aubin Gateretse | G 30:41 | 7-10 | 0-0 | 2-4 | 4 8 12 | 4 5 | 16 | 0 | 1 | 0 | 4 0 | 12 |
| 30 | Stephan Swenson | G 31:16 | 3-9 | 1-4 | 2-2 | 0 9 9 | 4 4 | 9 | 14 | 4 | 0 | 0 1 | 26 |
| 2 | Bruce Kanno | 15:38 | 0-1 | 0-0 | 0-0 | 1 2 3 | 2 1 | 0 | 0 | 1 | 0 | 0 0 | 9 |
| 42 | Treyton Thompson | 09:19 | 0-1 | 0-1 | 0-0 | 0 2 2 | 0 0 | 0 | 0 | 1 | 0 | 0 0 | 0 |
| 23 | Cyncier Harrison | 12:03 | 1-4 | 0-1 | 0-0 | 0 0 0 | 3 2 | 2 | 0 | 2 | 0 | 0 1 | -20 |
| 3 | GianCarlo Valdez | 00:54 | 0-0 | 0-0 | 0-0 | 0 0 0 | 0 0 | 0 | 0 | 0 | 0 | 0 0 | -5 |
| Team | | | | | | 3 3 6 | | 0 | | 1 | | | |
| Totals | | | 29-64 | 14-32 | 8-10 | 12 37 49 | 18 17 | 80 | 18 | 12 | 2 | 5 3 | 12 |

| Shooting By Period | | | |
|--------------------|------|-------|-------|
| 1 st | FG% | 14-34 | 41.2% |
| | 3PT% | 4-15 | 26.7% |
| | FT% | 4-6 | 66.7% |
| 2 nd | FG% | 15-30 | 50.0% |
| | 3PT% | 10-17 | 58.8% |
| | FT% | 4-4 | 100% |
| GM | FG% | 29-64 | 45.3% |
| | 3PT% | 14-32 | 43.8% |
| | FT% | 8-10 | 80.0% |

Dead Ball Rebounds: 1, 0

Technical Fouls::NONE

FIU - 68

Record: 4-9

| NO. | Name | Min | FG M-A | 3P M-A | FT M-A | Rebounds OR DR TOT | Fouls PF FD | TP | AS | TO | ST | Blocks BS BA | +/- |
|---------------|------------------|---------|-----------|-----------|-----------|-----------------------|----------------|----|----|----|----|-----------------|-----|
| 21 | Jonathan Aybar | F 13:20 | 1-2 | 0-1 | 0-0 | 0 2 2 | 3 1 | 2 | 2 | 0 | 0 | 0 0 | -8 |
| 4 | Seth Pinkney | C 25:20 | 2-3 | 0-0 | 4-6 | 1 1 2 | 1 5 | 8 | 0 | 0 | 1 | 1 0 | -2 |
| 1 | Dashon Gittens | G 26:17 | 6-11 | 1-2 | 0-0 | 2 4 6 | 2 0 | 13 | 2 | 3 | 1 | 0 1 | 1 |
| 2 | Arturo Dean | G 24:11 | 1-11 | 0-2 | 0-0 | 1 5 6 | 2 1 | 2 | 5 | 2 | 1 | 0 1 | -25 |
| 23 | Petar Krivokapic | G 12:41 | 1-7 | 1-5 | 0-0 | 0 0 0 | 1 2 | 3 | 1 | 0 | 0 | 0 0 | -7 |
| 3 | Javaunte Hawkins | 26:04 | 5-13 | 4-8 | 3-3 | 1 2 3 | 2 2 | 17 | 2 | 0 | 0 | 0 2 | 3 |
| 0 | Okechukwu Okeke | 03:07 | 0-0 | 0-0 | 0-0 | 0 1 1 | 1 0 | 0 | 0 | 0 | 0 | 0 0 | 0 |
| 5 | Jaidon Lipscomb | 26:14 | 3-8 | 3-7 | 2-5 | 0 4 4 | 3 2 | 11 | 3 | 0 | 1 | 0 0 | -2 |
| 11 | Jayden Brewer | 15:07 | 3-8 | 0-1 | 2-3 | 1 0 1 | 0 3 | 8 | 1 | 0 | 0 | 1 1 | -15 |
| 24 | Jaden Grant | 13:21 | 1-3 | 0-2 | 0-0 | 1 1 2 | 1 1 | 2 | 0 | 0 | 0 | 0 0 | -4 |
| 12 | Dante Wilcox | 06:09 | 0-2 | 0-0 | 2-2 | 1 0 1 | 1 1 | 2 | 2 | 0 | 1 | 1 0 | 5 |
| 33 | Mohamed Sanogo | 08:09 | 0-0 | 0-0 | 0-0 | 0 0 0 | 0 0 | 0 | 0 | 0 | 0 | 0 0 | -6 |
| Team | | | | | | 3 4 7 | | 0 | | 0 | | | |
| Totals | | | 23-68 | 9-28 | 13-19 | 11 24 35 | 17 18 | 68 | 18 | 5 | 5 | 3 5 | -12 |

| Shooting By Period | | | |
|--------------------|------|-------|-------|
| 1 st | FG% | 13-33 | 39.4% |
| | 3PT% | 4-13 | 30.8% |
| | FT% | 6-7 | 85.7% |
| 2 nd | FG% | 10-35 | 28.6% |
| | 3PT% | 5-15 | 33.3% |
| | FT% | 7-12 | 58.3% |
| GM | FG% | 23-68 | 33.8% |
| | 3PT% | 9-28 | 32.1% |
| | FT% | 13-19 | 68.4% |

Dead Ball Rebounds: 3, 0

Technical Fouls::NONE

| | STE | FIU |
|------------------|---------------------------|---------------------------|
| Biggest lead | 13 (2 nd 1:14) | 12 (1 st 9:14) |
| Best Scoring Run | 13(2 nd 14:46) | 11(1 st 9:14) |
| Lead Changes | 5 | |
| Times Tied | 3 | |
| Time with Lead | 18:27 | 18:55 |

| Points from | STE | FIU |
|---------------|-----|-----|
| Turnovers | 3 | 12 |
| Paint | 24 | 28 |
| Second Chance | 6 | 6 |
| Fast Breaks | 18 | 13 |
| Bench | 2 | 40 |

| Period by Period Scoring | | | |
|--------------------------|-----|-----|-----|
| | 1st | 2nd | TOT |
| STE | 36 | 44 | 80 |
| FIU | 36 | 32 | 68 |





Official Basketball Box Score - Final
Maine at FIU
 12/21/23 Ocean Bank Convocation Center, Miami
 2023-24 Men's Basketball

Game Time: 7:00 PM
 Game Duration: 1:51
 Attendance: 602

Officials: Barry Mathis, Allen Sutton, Randal Anders

Maine - 74

Record: 8-6

| NO. | Name | | Min | FG M-A | 3P M-A | FT M-A | Rebounds | | | Fouls | | TP | AS | TO | ST | Blocks | | +/- |
|---------------|--------------------------|---|-------|-----------|-----------|-----------|----------|----|-----|-------|----|----|----|----|----|--------|----|-----|
| | | | | | | | OR | DR | TOT | PF | FD | | | | | BS | BA | |
| 4 | Adam Cisse | F | 12:46 | 4-6 | 0-0 | 0-0 | 1 | 1 | 2 | 2 | 1 | 8 | 0 | 0 | 0 | 1 | 1 | -3 |
| 44 | Peter Filipovity | F | 35:07 | 6-13 | 0-2 | 4-6 | 3 | 4 | 7 | 0 | 4 | 16 | 3 | 0 | 2 | 1 | 3 | -2 |
| 2 | Ja'Shonte Wright-Mcleish | G | 35:07 | 4-9 | 3-5 | 2-2 | 1 | 0 | 1 | 3 | 3 | 13 | 3 | 0 | 5 | 0 | 0 | -5 |
| 3 | Jaden Clayton | G | 35:38 | 2-6 | 0-1 | 6-8 | 0 | 3 | 3 | 4 | 6 | 10 | 9 | 4 | 1 | 0 | 0 | -16 |
| 14 | A.J. Lopez | G | 29:32 | 6-11 | 1-5 | 0-1 | 0 | 3 | 3 | 2 | 2 | 13 | 0 | 2 | 0 | 1 | 0 | 5 |
| 11 | Kristians Feierbergs | | 26:19 | 4-6 | 1-2 | 0-0 | 0 | 6 | 6 | 3 | 0 | 9 | 1 | 3 | 3 | 1 | 1 | -2 |
| 22 | Quion Burns | | 16:02 | 1-4 | 0-2 | 3-3 | 1 | 2 | 3 | 2 | 0 | 5 | 1 | 0 | 1 | 0 | 0 | -10 |
| 0 | Logan Carey | | 08:34 | 0-2 | 0-1 | 0-0 | 0 | 0 | 0 | 2 | 0 | 0 | 0 | 2 | 0 | 0 | 0 | -4 |
| 12 | Milos Nenadic | | 00:55 | 0-0 | 0-0 | 0-0 | 0 | 0 | 0 | 0 | 0 | 0 | 0 | 0 | 0 | 0 | 0 | -3 |
| Team | | | | | | | 0 | 1 | 1 | | | 0 | | 0 | | | | |
| Totals | | | | 27-57 | 5-18 | 15-20 | 6 | 20 | 26 | 18 | 16 | 74 | 17 | 11 | 12 | 4 | 5 | -8 |

Technical Fouls::NONE

| Shooting By Period | | | |
|---------------------|-------|-------|--|
| 1 st FG% | 12-26 | 46.2% | |
| 3PT% | 2-9 | 22.2% | |
| FT% | 10-12 | 83.3% | |
| 2 nd FG% | 15-31 | 48.4% | |
| 3PT% | 3-9 | 33.3% | |
| FT% | 5-8 | 62.5% | |
| GM FG% | 27-57 | 47.4% | |
| 3PT% | 5-18 | 27.8% | |
| FT% | 15-20 | 75.0% | |

Dead Ball Rebounds: 2, 0

FIU - 82

Record: 5-9

| NO. | Name | | Min | FG M-A | 3P M-A | FT M-A | Rebounds | | | Fouls | | TP | AS | TO | ST | Blocks | | +/- |
|---------------|---------------------|---|-------|-----------|-----------|-----------|----------|----|-----|-------|----|----|----|----|----|--------|----|-----|
| | | | | | | | OR | DR | TOT | PF | FD | | | | | BS | BA | |
| 21 | Jonathan Aybar | F | 20:21 | 2-4 | 0-1 | 0-0 | 1 | 3 | 4 | 3 | 1 | 4 | 0 | 2 | 1 | 0 | 1 | 1 |
| 4 | Seth Pinkney | C | 20:59 | 1-2 | 0-0 | 1-2 | 1 | 5 | 6 | 2 | 1 | 3 | 1 | 0 | 0 | 3 | 1 | 10 |
| 1 | Dashon Gittens | G | 29:18 | 2-4 | 0-1 | 2-4 | 1 | 1 | 2 | 1 | 3 | 6 | 7 | 2 | 1 | 1 | 0 | 8 |
| 2 | Arturo Dean | G | 24:23 | 6-11 | 0-1 | 2-2 | 3 | 3 | 6 | 4 | 3 | 14 | 0 | 5 | 3 | 0 | 0 | 15 |
| 3 | Javaunte Hawkins | G | 30:54 | 7-14 | 2-5 | 4-5 | 1 | 4 | 5 | 2 | 4 | 20 | 3 | 1 | 0 | 0 | 2 | 5 |
| 0 | Okechukwu Okeke | | 02:05 | 0-0 | 0-0 | 0-0 | 0 | 2 | 2 | 0 | 0 | 0 | 0 | 1 | 0 | 0 | 0 | -2 |
| 5 | Jaidon Lipscomb | | 16:40 | 4-8 | 3-6 | 0-0 | 1 | 0 | 1 | 0 | 0 | 11 | 1 | 2 | 0 | 0 | 0 | 0 |
| 11 | Jayden Brewer | | 15:59 | 3-4 | 0-0 | 3-4 | 2 | 6 | 8 | 1 | 2 | 9 | 1 | 2 | 0 | 1 | 0 | 3 |
| 12 | Dante Wilcox | | 02:05 | 0-1 | 0-0 | 0-0 | 0 | 0 | 0 | 0 | 0 | 0 | 0 | 1 | 0 | 0 | 0 | -2 |
| 24 | Jaden Grant | | 05:06 | 0-0 | 0-0 | 1-2 | 0 | 2 | 2 | 0 | 1 | 1 | 0 | 0 | 0 | 0 | 0 | -6 |
| 23 | Petar Krivokapic | | 06:28 | 0-2 | 0-2 | 0-0 | 0 | 0 | 0 | 0 | 0 | 0 | 0 | 0 | 0 | 0 | 0 | -4 |
| 33 | Mohamed Sanogo | | 09:27 | 1-1 | 0-0 | 0-1 | 3 | 0 | 3 | 2 | 2 | 2 | 1 | 1 | 0 | 0 | 0 | 2 |
| 31 | George Pridgett Jr. | | 16:14 | 4-8 | 3-7 | 1-1 | 0 | 0 | 0 | 1 | 1 | 12 | 0 | 0 | 0 | 0 | 0 | 10 |
| Team | | | | | | | 2 | 1 | 3 | | | 0 | | 0 | | | | |
| Totals | | | | 30-59 | 8-23 | 14-21 | 15 | 27 | 42 | 16 | 18 | 82 | 14 | 17 | 5 | 5 | 4 | 8 |

Technical Fouls::NONE

| Shooting By Period | | | |
|---------------------|-------|-------|--|
| 1 st FG% | 13-29 | 44.8% | |
| 3PT% | 3-12 | 25.0% | |
| FT% | 6-8 | 75% | |
| 2 nd FG% | 17-30 | 56.7% | |
| 3PT% | 5-11 | 45.5% | |
| FT% | 8-13 | 61.5% | |
| GM FG% | 30-59 | 50.8% | |
| 3PT% | 8-23 | 34.8% | |
| FT% | 14-21 | 66.7% | |

Dead Ball Rebounds: 1, 0

| | MAI | FIU |
|-------------------------|---------------------------|----------------------------|
| Biggest lead | 7 (1 st 5:15) | 9 (2 nd 5:54) |
| Best Scoring Run | 7 (1 st 10:18) | 10 (2 nd 12:47) |
| Lead Changes | 6 | |
| Times Tied | 6 | |
| Time with Lead | 16:49 | 19:10 |

| | MAI | FIU |
|----------------------|-----|-----|
| Points from | | |
| Turnovers | 16 | 18 |
| Paint | 42 | 36 |
| Second Chance | 6 | 12 |
| Fast Breaks | 10 | 4 |
| Bench | 14 | 35 |

| Period by Period Scoring | | | |
|--------------------------|-----|-----|-----|
| | 1st | 2nd | TOT |
| MAI | 36 | 38 | 74 |
| FIU | 35 | 47 | 82 |





Official Basketball Box Score - Final

FIU at Utah Tech

12/30/23 Burns, St. George, Utah
2023-24 Men's Basketball

Game Time: 3:00 PM

Game Duration: 2:40

Attendance: 1,213

Officials: James Ford, Quinton Reece, Donn Berdahl

FIU - 92

Record: 5-10

| NO. | Name | | Min | FG M-A | 3P M-A | FT M-A | Rebounds | | | Fouls | | TP | AS | TO | ST | Blocks | | +/- |
|--------|---------------------|---|-------|-----------|-----------|-----------|----------|----|-----|-------|----|----|----|----|----|--------|----|-----|
| | | | | | | | OR | DR | TOT | PF | FD | | | | | BS | BA | |
| 4 | Seth Pinkney | C | 21:59 | 0-0 | 0-0 | 1-2 | 1 | 1 | 2 | 5 | 1 | 1 | 0 | 1 | 0 | 0 | 0 | -3 |
| 1 | Dashon Gittens | G | 26:55 | 1-7 | 0-2 | 1-2 | 0 | 4 | 4 | 4 | 2 | 3 | 2 | 1 | 0 | 0 | 1 | 0 |
| 2 | Arturo Dean | G | 29:33 | 8-17 | 1-4 | 4-7 | 1 | 4 | 5 | 5 | 6 | 21 | 3 | 1 | 6 | 0 | 1 | 3 |
| 3 | Javaunte Hawkins | G | 34:26 | 10-20 | 5-12 | 2-4 | 0 | 3 | 3 | 4 | 2 | 27 | 4 | 1 | 3 | 0 | 1 | 1 |
| 5 | Jaidon Lipscomb | G | 33:48 | 5-11 | 3-8 | 0-1 | 1 | 4 | 5 | 2 | 1 | 13 | 3 | 1 | 5 | 0 | 0 | 1 |
| 33 | Mohamed Sanogo | | 19:48 | 5-6 | 0-0 | 2-6 | 3 | 1 | 4 | 3 | 6 | 12 | 1 | 1 | 0 | 1 | 0 | 0 |
| 11 | Jayden Brewer | | 16:31 | 1-4 | 0-0 | 2-7 | 1 | 1 | 2 | 2 | 6 | 4 | 1 | 0 | 0 | 0 | 1 | -5 |
| 23 | Petar Krivokapic | | 09:46 | 1-4 | 1-4 | 0-1 | 0 | 1 | 1 | 2 | 1 | 3 | 0 | 0 | 1 | 0 | 0 | -5 |
| 31 | George Pridgett Jr. | | 13:26 | 1-4 | 1-4 | 0-0 | 0 | 2 | 2 | 2 | 0 | 3 | 1 | 0 | 0 | 0 | 0 | -6 |
| 12 | Dante Wilcox | | 10:26 | 1-1 | 1-1 | 0-0 | 1 | 1 | 2 | 2 | 1 | 3 | 1 | 2 | 0 | 0 | 0 | -1 |
| 24 | Jaden Grant | | 08:22 | 0-0 | 0-0 | 2-2 | 0 | 1 | 1 | 1 | 1 | 2 | 0 | 0 | 0 | 0 | 0 | -5 |
| Team | | | | | | | 2 | 1 | 3 | | | 0 | | 1 | | | | |
| Totals | | | | 33-74 | 12-35 | 14-32 | 10 | 24 | 34 | 32 | 27 | 92 | 16 | 9 | 15 | 1 | 4 | -4 |

| Shooting By Period | | | |
|--------------------|------|-------|-------|
| 1 st | FG% | 14-30 | 46.7% |
| | 3PT% | 7-18 | 38.9% |
| | FT% | 4-12 | 33.3% |
| 2 nd | FG% | 15-34 | 44.1% |
| | 3PT% | 4-12 | 33.3% |
| | FT% | 10-18 | 55.6% |
| OT | FG% | 4-10 | 40.0% |
| | 3PT% | 1-5 | 20.0% |
| | FT% | 0-2 | 0% |
| GM | FG% | 33-74 | 44.6% |
| | 3PT% | 12-35 | 34.3% |
| | FT% | 14-32 | 43.8% |

Dead Ball Rebounds: 6, 0

Technical Fouls::NONE

Utah Tech - 96

Record: 6-7

| NO. | Name | | Min | FG M-A | 3P M-A | FT M-A | Rebounds | | | Fouls | | TP | AS | TO | ST | Blocks | | +/- |
|--------|---------------------|---|-------|-----------|-----------|-----------|----------|----|-----|-------|----|----|----|----|----|--------|----|-----|
| | | | | | | | OR | DR | TOT | PF | FD | | | | | BS | BA | |
| 5 | Hamed Olayinka | F | 16:44 | 4-5 | 0-0 | 0-2 | 1 | 3 | 4 | 4 | 3 | 8 | 0 | 1 | 0 | 0 | 0 | 12 |
| 32 | Tanner Christensen | F | 34:02 | 6-9 | 0-1 | 3-4 | 5 | 5 | 10 | 4 | 4 | 15 | 5 | 2 | 0 | 4 | 0 | -5 |
| 0 | Beon Riley | G | 11:42 | 0-2 | 0-0 | 1-2 | 1 | 7 | 8 | 4 | 2 | 1 | 0 | 1 | 0 | 0 | 0 | -10 |
| 1 | Aric Demings | G | 30:33 | 4-7 | 1-1 | 10-16 | 1 | 6 | 7 | 0 | 9 | 19 | 3 | 4 | 0 | 0 | 0 | -3 |
| 11 | Noa Gonsalves | G | 39:25 | 7-12 | 7-11 | 0-0 | 0 | 3 | 3 | 3 | 1 | 21 | 1 | 3 | 1 | 0 | 0 | 0 |
| 10 | Tennessee Rainwater | | 09:45 | 0-4 | 0-1 | 1-2 | 1 | 2 | 3 | 0 | 1 | 1 | 0 | 2 | 0 | 0 | 0 | 6 |
| 30 | Unisa Turay | | 16:47 | 2-6 | 1-3 | 0-0 | 2 | 1 | 3 | 4 | 2 | 5 | 2 | 4 | 0 | 0 | 0 | 4 |
| 20 | Caleb Stearman | | 12:17 | 1-3 | 0-0 | 2-2 | 3 | 2 | 5 | 1 | 4 | 4 | 1 | 2 | 0 | 0 | 1 | 1 |
| 2 | Angelo Kambala | | 26:37 | 2-8 | 2-6 | 5-7 | 0 | 3 | 3 | 2 | 4 | 11 | 4 | 2 | 0 | 0 | 0 | 10 |
| 23 | Stone Hutchings | | 02:15 | 0-0 | 0-0 | 0-0 | 0 | 1 | 1 | 1 | 0 | 0 | 0 | 0 | 0 | 0 | 0 | 0 |
| 3 | Jaylen Searles | | 24:53 | 4-8 | 3-3 | 0-1 | 1 | 4 | 5 | 4 | 2 | 11 | 2 | 3 | 0 | 0 | 0 | 5 |
| Team | | | | | | | 3 | 3 | 6 | | | 0 | | 1 | | | | |
| Totals | | | | 30-64 | 14-26 | 22-36 | 18 | 40 | 58 | 27 | 32 | 96 | 18 | 25 | 1 | 4 | 1 | 4 |

| Shooting By Period | | | |
|--------------------|------|-------|--------|
| 1 st | FG% | 11-28 | 39.3% |
| | 3PT% | 7-15 | 46.7% |
| | FT% | 7-11 | 63.6% |
| 2 nd | FG% | 15-28 | 53.6% |
| | 3PT% | 6-10 | 60.0% |
| | FT% | 11-17 | 64.7% |
| OT | FG% | 4-8 | 50.0% |
| | 3PT% | 1-1 | 100.0% |
| | FT% | 4-8 | 50% |
| GM | FG% | 30-64 | 46.9% |
| | 3PT% | 14-26 | 53.8% |
| | FT% | 22-36 | 61.1% |

Dead Ball Rebounds: 6, 3

Technical Fouls::NONE

| | FIU | UTU |
|------------------|---------------------------|---------------------------|
| Biggest lead | 12 (1 st 4:59) | 10 (2 nd 4:41) |
| Best Scoring Run | 8 (1 st 4:59) | 13 (2 nd 6:11) |
| Lead Changes | 2 | |
| Times Tied | 4 | |
| Time with Lead | 29:21 | 12:49 |

| Points from | FIU | UTU |
|---------------|-----|-----|
| Turnovers | 34 | 3 |
| Paint | 32 | 30 |
| Second Chance | 10 | 20 |
| Fast Breaks | 13 | 13 |
| Bench | 27 | 32 |

| Period by Period Scoring | | | | |
|--------------------------|-----|-----|-----|-----|
| | 1st | 2nd | OT1 | TOT |
| FIU | 39 | 44 | 9 | 92 |
| UTU | 36 | 47 | 13 | 96 |





Official Basketball Box Score - Final
FIU at Jacksonville St.
 01/06/24 Pete Mathews Coliseum, Jacksonville
 2023-24 Men's Basketball

Game Time: 4:00 PM
 Game Duration: 2:05
 Attendance: 2,188

Officials: Kevin Mathis, Barry Mathis, Alexander Thompson

FIU - 63

Record: 5-11 (0-1)

| NO. | Name | Min | FG M-A | 3P M-A | FT M-A | Rebounds | | | Fouls | | TP | AS | TO | ST | Blocks | | +/- |
|---------------|---------------------|---------|-----------|-----------|-----------|----------|----|-----|-------|----|----|----|----|----|--------|----|-----|
| | | | | | | OR | DR | TOT | PF | FD | | | | | BS | BA | |
| 21 | Jonathan Aybar | F 15:30 | 1-4 | 0-1 | 0-0 | 0 | 1 | 1 | 3 | 1 | 2 | 0 | 0 | 0 | 0 | 1 | -1 |
| 4 | Seth Pinkney | C 11:18 | 0-0 | 0-0 | 3-4 | 1 | 1 | 2 | 2 | 3 | 3 | 0 | 0 | 0 | 1 | 0 | -9 |
| 1 | Dashon Gittens | G 17:45 | 0-2 | 0-1 | 4-6 | 0 | 0 | 0 | 4 | 3 | 4 | 0 | 0 | 1 | 0 | 0 | -1 |
| 2 | Arturo Dean | G 33:38 | 4-13 | 0-2 | 1-2 | 1 | 4 | 5 | 3 | 2 | 9 | 5 | 2 | 4 | 0 | 2 | 9 |
| 3 | Javaunte Hawkins | G 34:42 | 6-14 | 2-8 | 1-1 | 0 | 2 | 2 | 1 | 2 | 15 | 2 | 1 | 2 | 0 | 0 | -17 |
| 5 | Jaidon Lipscomb | 23:18 | 1-5 | 1-3 | 0-0 | 1 | 0 | 1 | 0 | 0 | 3 | 1 | 2 | 2 | 0 | 1 | 4 |
| 11 | Jayden Brewer | 22:26 | 5-9 | 0-0 | 3-5 | 3 | 2 | 5 | 1 | 4 | 13 | 1 | 1 | 1 | 1 | 1 | -1 |
| 33 | Mohamed Sanogo | 08:44 | 1-1 | 0-0 | 0-0 | 0 | 1 | 1 | 0 | 0 | 2 | 0 | 0 | 1 | 1 | 0 | -3 |
| 23 | Petar Krivokapic | 09:55 | 0-2 | 0-2 | 0-0 | 0 | 0 | 0 | 1 | 0 | 0 | 2 | 1 | 0 | 0 | 0 | -7 |
| 31 | George Pridgett Jr. | 03:56 | 0-0 | 0-0 | 0-0 | 0 | 0 | 0 | 0 | 1 | 0 | 0 | 0 | 0 | 0 | 0 | -12 |
| 24 | Jaden Grant | 02:39 | 0-0 | 0-0 | 0-0 | 0 | 0 | 0 | 1 | 0 | 0 | 0 | 0 | 0 | 0 | 0 | -2 |
| 12 | Dante Wilcox | 00:48 | 0-0 | 0-0 | 0-0 | 0 | 0 | 0 | 0 | 0 | 0 | 0 | 0 | 0 | 0 | 0 | -2 |
| 0 | Okechukwu Okeke | 15:21 | 6-10 | 0-0 | 0-0 | 1 | 2 | 3 | 2 | 0 | 12 | 0 | 0 | 0 | 1 | 0 | 7 |
| Team | | | | | | 3 | 4 | 7 | | | 0 | | | 1 | | | |
| Totals | | | 24-60 | 3-17 | 12-18 | 10 | 17 | 27 | 18 | 16 | 63 | 11 | 8 | 11 | 4 | 5 | -7 |

| Shooting By Period | | | |
|---------------------|-------|-------|--|
| 1 st FG% | 11-29 | 37.9% | |
| 3PT% | 1-8 | 12.5% | |
| FT% | 5-6 | 83.3% | |
| 2 nd FG% | 13-31 | 41.9% | |
| 3PT% | 2-9 | 22.2% | |
| FT% | 7-12 | 58.3% | |
| GM FG% | 24-60 | 40.0% | |
| 3PT% | 3-17 | 17.6% | |
| FT% | 12-18 | 66.7% | |

Dead Ball Rebounds: 2, 0

Technical Fouls::NONE

Jacksonville St. - 70

Record: 9-7 (1-0)

| NO. | Name | Min | FG M-A | 3P M-A | FT M-A | Rebounds | | | Fouls | | TP | AS | TO | ST | Blocks | | +/- |
|---------------|----------------------|---------|-----------|-----------|-----------|----------|----|-----|-------|----|----|----|----|----|--------|----|-----|
| | | | | | | OR | DR | TOT | PF | FD | | | | | BS | BA | |
| 0 | Caleb Johnson | F 27:41 | 1-5 | 0-1 | 1-2 | 0 | 4 | 4 | 1 | 1 | 3 | 1 | 1 | 0 | 0 | 2 | 1 |
| 2 | Juwan Perdue | F 16:27 | 1-6 | 0-2 | 1-3 | 3 | 8 | 11 | 3 | 2 | 3 | 0 | 3 | 1 | 1 | 0 | 3 |
| 23 | Andres Burney | F 17:21 | 2-4 | 0-0 | 0-0 | 1 | 2 | 3 | 4 | 1 | 4 | 0 | 2 | 0 | 1 | 1 | 8 |
| 5 | Ivan Reynolds | G 31:27 | 0-2 | 0-1 | 0-0 | 1 | 3 | 4 | 3 | 1 | 0 | 4 | 3 | 2 | 0 | 0 | 3 |
| 24 | KyKy Tandy | G 31:55 | 12-18 | 7-12 | 4-4 | 0 | 1 | 1 | 0 | 4 | 35 | 2 | 2 | 2 | 0 | 0 | 17 |
| 1 | Quincy Clark | 22:33 | 1-4 | 0-1 | 4-4 | 0 | 5 | 5 | 3 | 3 | 6 | 4 | 2 | 1 | 0 | 0 | -3 |
| 4 | Marcellus Brigham Jr | 24:32 | 2-6 | 0-1 | 0-0 | 0 | 2 | 2 | 0 | 0 | 4 | 2 | 0 | 0 | 0 | 1 | 8 |
| 50 | Mason Nicholson | 21:50 | 4-4 | 0-0 | 5-6 | 3 | 2 | 5 | 2 | 6 | 13 | 0 | 3 | 0 | 3 | 0 | -5 |
| 3 | Travis Roberts | 06:14 | 1-3 | 0-2 | 0-0 | 1 | 1 | 2 | 0 | 0 | 2 | 0 | 1 | 0 | 0 | 0 | 3 |
| Team | | | | | | 5 | 2 | 7 | | | 0 | | | 3 | | | |
| Totals | | | 24-52 | 7-20 | 15-19 | 14 | 30 | 44 | 16 | 18 | 70 | 13 | 20 | 6 | 5 | 4 | 7 |

| Shooting By Period | | | |
|---------------------|-------|-------|--|
| 1 st FG% | 15-30 | 50.0% | |
| 3PT% | 5-15 | 33.3% | |
| FT% | 5-7 | 71.4% | |
| 2 nd FG% | 9-22 | 40.9% | |
| 3PT% | 2-5 | 40.0% | |
| FT% | 10-12 | 83.3% | |
| GM FG% | 24-52 | 46.2% | |
| 3PT% | 7-20 | 35.0% | |
| FT% | 15-19 | 78.9% | |

Dead Ball Rebounds: 1, 0

Technical Fouls::NONE

| | FIU | JSU | | | | | | | |
|------------------|---------------------------|----------------------------|---------------|-----|-----|--------------------------|-----|-----|-----|
| Biggest lead | 2 (1 st 13:12) | 18 (2 nd 14:24) | Points from | FIU | JSU | Period by Period Scoring | | | |
| Best Scoring Run | 9 (2 nd 10:18) | 13 (1 st 1:35) | Turnovers | 21 | 12 | | 1st | 2nd | TOT |
| Lead Changes | 6 | | Paint | 38 | 30 | FIU | 28 | 35 | 63 |
| Times Tied | 3 | | Second Chance | 11 | 11 | | | | |
| Time with Lead | 03:08 | 34:41 | Fast Breaks | 12 | 11 | JSU | 40 | 30 | 70 |
| | | | Bench | 30 | 25 | | | | |





Official Basketball Box Score - Final
New Mexico St. at FIU
 01/11/24 Ocean Bank Convocation Center, Miami
 2023-24 Men's Basketball

Game Time: 7:00 PM
 Game Duration: 2:01
 Attendance: 1,294

Officials: Jamie Luckie, Clarence Armstrong, Anthony Eades

New Mexico St. - 67

Record: 7-10 (1-1)

| NO. | Name | | Min | FG M-A | 3P M-A | FT M-A | Rebounds | | | Fouls | | TP | AS | TO | ST | Blocks | | +/- |
|---------------|----------------------|---|-------|-----------|-----------|-----------|----------|----|-----|-------|----|----|----|----|----|--------|----|-----|
| | | | | | | | OR | DR | TOT | PF | FD | | | | | BS | BA | |
| 1 | Kaosi Ezeagu | F | 33:18 | 3-5 | 0-1 | 0-2 | 1 | 4 | 5 | 4 | 1 | 6 | 1 | 2 | 1 | 0 | 0 | -9 |
| 21 | Robert Carpenter | F | 08:46 | 1-3 | 0-0 | 0-0 | 1 | 1 | 2 | 2 | 0 | 2 | 0 | 0 | 0 | 0 | 1 | -1 |
| 0 | Jaylin Jackson-Posey | G | 22:59 | 1-4 | 1-3 | 0-0 | 0 | 2 | 2 | 4 | 0 | 3 | 2 | 1 | 0 | 0 | 0 | -4 |
| 2 | Jordan Rawls | G | 27:15 | 2-6 | 0-2 | 5-6 | 0 | 2 | 2 | 1 | 5 | 9 | 4 | 3 | 2 | 0 | 0 | -12 |
| 4 | Brandon Suggs | G | 18:48 | 2-7 | 0-3 | 5-5 | 1 | 3 | 4 | 3 | 3 | 9 | 3 | 2 | 0 | 0 | 0 | -14 |
| 11 | Femi Odukale | | 30:31 | 6-11 | 2-2 | 2-3 | 1 | 5 | 6 | 5 | 3 | 16 | 2 | 2 | 1 | 0 | 1 | -5 |
| 24 | Jonathan Kanyanga | | 06:42 | 0-0 | 0-0 | 0-0 | 0 | 1 | 1 | 1 | 0 | 0 | 0 | 1 | 0 | 0 | 0 | -1 |
| 3 | Christian Cook | | 26:48 | 2-6 | 1-4 | 0-0 | 0 | 2 | 2 | 3 | 0 | 5 | 1 | 1 | 2 | 0 | 0 | -9 |
| 13 | Jaden Harris | | 11:29 | 1-2 | 1-1 | 0-0 | 0 | 3 | 3 | 1 | 1 | 3 | 0 | 0 | 0 | 0 | 0 | 2 |
| 9 | Tanahj Pettway | | 13:24 | 4-10 | 2-6 | 4-4 | 1 | 2 | 3 | 2 | 2 | 14 | 0 | 0 | 1 | 0 | 0 | 3 |
| Team | | | | | | | 2 | 0 | 2 | | | 0 | | | 1 | | | |
| Totals | | | | 22-54 | 7-22 | 16-20 | 7 | 25 | 32 | 26 | 15 | 67 | 13 | 13 | 7 | 0 | 2 | -10 |

Technical Fouls::NONE

| Shooting By Period | | | |
|---------------------|-------|-------|--|
| 1 st FG% | 11-28 | 39.3% | |
| 3PT% | 4-11 | 36.4% | |
| FT% | 4-6 | 66.7% | |
| 2 nd FG% | 11-26 | 42.3% | |
| 3PT% | 3-11 | 27.3% | |
| FT% | 12-14 | 85.7% | |
| GM FG% | 22-54 | 40.7% | |
| 3PT% | 7-22 | 31.8% | |
| FT% | 16-20 | 80.0% | |

Dead Ball Rebounds: 2, 0

FIU - 77

Record: 6-11 (1-1)

| NO. | Name | | Min | FG M-A | 3P M-A | FT M-A | Rebounds | | | Fouls | | TP | AS | TO | ST | Blocks | | +/- |
|---------------|------------------|---|-------|-----------|-----------|-----------|----------|----|-----|-------|----|----|----|----|----|--------|----|-----|
| | | | | | | | OR | DR | TOT | PF | FD | | | | | BS | BA | |
| 4 | Seth Pinkney | C | 14:32 | 1-1 | 0-0 | 1-2 | 0 | 1 | 1 | 4 | 1 | 3 | 1 | 0 | 0 | 0 | 0 | 8 |
| 1 | Dashon Gittens | G | 28:56 | 2-3 | 2-3 | 11-12 | 1 | 2 | 3 | 2 | 11 | 17 | 3 | 0 | 1 | 0 | 0 | 16 |
| 2 | Arturo Dean | G | 34:34 | 3-11 | 1-3 | 4-4 | 0 | 6 | 6 | 3 | 4 | 11 | 5 | 3 | 1 | 0 | 0 | 7 |
| 3 | Javaunte Hawkins | G | 34:44 | 6-8 | 5-6 | 3-6 | 0 | 1 | 1 | 1 | 4 | 20 | 4 | 2 | 1 | 0 | 0 | 12 |
| 5 | Jaidon Lipscomb | G | 19:42 | 3-5 | 3-5 | 0-0 | 0 | 0 | 0 | 3 | 0 | 9 | 0 | 0 | 0 | 0 | 0 | 0 |
| 0 | Okechukwu Okeke | | 11:28 | 0-0 | 0-0 | 0-0 | 0 | 3 | 3 | 1 | 0 | 0 | 0 | 1 | 1 | 1 | 0 | 2 |
| 11 | Jayden Brewer | | 13:15 | 2-4 | 0-1 | 2-4 | 0 | 3 | 3 | 0 | 2 | 6 | 0 | 2 | 0 | 1 | 0 | 10 |
| 23 | Petar Krivokapic | | 10:42 | 1-4 | 1-4 | 1-1 | 0 | 0 | 0 | 1 | 1 | 4 | 0 | 1 | 0 | 0 | 0 | -2 |
| 24 | Jaden Grant | | 15:48 | 1-2 | 1-2 | 2-2 | 0 | 2 | 2 | 0 | 1 | 5 | 0 | 0 | 0 | 0 | 0 | 3 |
| 33 | Mohamed Sanogo | | 13:18 | 1-4 | 0-0 | 0-1 | 0 | 4 | 4 | 0 | 1 | 2 | 0 | 1 | 0 | 0 | 0 | -3 |
| 12 | Dante Wilcox | | 03:01 | 0-0 | 0-0 | 0-0 | 0 | 0 | 0 | 0 | 1 | 0 | 0 | 0 | 0 | 0 | 0 | -3 |
| Team | | | | | | | 0 | 4 | 4 | | | 0 | | | 1 | | | |
| Totals | | | | 20-42 | 13-24 | 24-32 | 1 | 26 | 27 | 15 | 26 | 77 | 13 | 11 | 4 | 2 | 0 | 10 |

Technical Fouls::NONE

| Shooting By Period | | | |
|---------------------|-------|-------|--|
| 1 st FG% | 13-26 | 50.0% | |
| 3PT% | 10-16 | 62.5% | |
| FT% | 2-4 | 50% | |
| 2 nd FG% | 7-16 | 43.8% | |
| 3PT% | 3-8 | 37.5% | |
| FT% | 22-28 | 78.6% | |
| GM FG% | 20-42 | 47.6% | |
| 3PT% | 13-24 | 54.2% | |
| FT% | 24-32 | 75.0% | |

Dead Ball Rebounds: 4, 1

| | NM | FIU |
|------------------|---------------------------|----------------------------|
| Biggest lead | 0 (1 st 20:00) | 17 (2 nd 12:10) |
| Best Scoring Run | 11 (2 nd 4:00) | 9 (1 st 8:07) |
| Lead Changes | 0 | |
| Times Tied | 2 | |
| Time with Lead | 00:00 | 38:24 |

| | NM | FIU |
|---------------|----|-----|
| Points from | | |
| Turnovers | 12 | 21 |
| Paint | 28 | 14 |
| Second Chance | 8 | 3 |
| Fast Breaks | 4 | 5 |
| Bench | 38 | 17 |

| Period by Period Scoring | | | |
|--------------------------|-----|-----|-----|
| | 1st | 2nd | TOT |
| NM | 30 | 37 | 67 |
| FIU | 38 | 39 | 77 |

Game Notes: 2 Point Basket at 10:03 reviewed. NO GOOD ♦ Review out of bounds New Mexico St - Call Stands ♦





Official Basketball Box Score - Final
UTEP at FIU
 01/13/24 Ocean Bank Convocation Center, Miami
 2023-24 Men's Basketball

Game Time: 6:00 PM
 Game Duration: 1:53
 Attendance: 1,021

Officials: John St. Clair, Chris Hudson, Randal Anders

UTEP - 68

Record: 9-8 (0-2)

| NO. | Name | | Min | FG M-A | 3P M-A | FT M-A | Rebounds | | | Fouls | | TP | AS | TO | ST | Blocks | | +/- |
|---------------|-------------------|---|-------|-----------|-----------|-----------|----------|----|-----|-------|----|----|----|----|----|--------|----|-----|
| | | | | | | | OR | DR | TOT | PF | FD | | | | | BS | BA | |
| 23 | Otis Frazier III | F | 30:29 | 4-5 | 1-2 | 0-0 | 0 | 6 | 6 | 0 | 0 | 9 | 2 | 3 | 3 | 0 | 0 | -5 |
| 34 | Kevin Kalu | F | 04:43 | 0-0 | 0-0 | 0-0 | 0 | 1 | 1 | 4 | 0 | 0 | 0 | 1 | 0 | 0 | 0 | -1 |
| 0 | Zid Powell | G | 15:43 | 2-4 | 0-0 | 3-3 | 0 | 3 | 3 | 3 | 3 | 7 | 3 | 4 | 0 | 0 | 0 | -14 |
| 2 | Tae Hardy | G | 33:25 | 7-13 | 1-4 | 0-0 | 1 | 1 | 2 | 2 | 4 | 15 | 3 | 5 | 3 | 1 | 0 | -5 |
| 4 | Corey Camper Jr. | G | 32:03 | 2-6 | 1-2 | 0-0 | 0 | 2 | 2 | 1 | 0 | 5 | 4 | 3 | 2 | 0 | 1 | -6 |
| 13 | Calvin Solomon | | 26:14 | 1-4 | 0-0 | 1-2 | 1 | 3 | 4 | 3 | 1 | 3 | 1 | 1 | 1 | 1 | 2 | -3 |
| 5 | David Terrell Jr. | | 26:50 | 4-5 | 0-1 | 2-2 | 0 | 1 | 1 | 2 | 3 | 10 | 3 | 5 | 4 | 0 | 0 | 9 |
| 11 | Trey Horton | | 16:39 | 5-6 | 4-4 | 0-2 | 0 | 0 | 0 | 0 | 1 | 14 | 0 | 0 | 2 | 0 | 0 | 3 |
| 33 | Elijah Jones | | 06:30 | 1-2 | 0-0 | 0-0 | 0 | 2 | 2 | 1 | 0 | 2 | 0 | 0 | 0 | 0 | 0 | 2 |
| 3 | Baylor Hebb | | 07:26 | 1-1 | 1-1 | 0-0 | 0 | 0 | 0 | 1 | 0 | 3 | 1 | 1 | 0 | 0 | 0 | 0 |
| Team | | | | | | | 1 | 2 | 3 | | | 0 | | 2 | | | | |
| Totals | | | | 27-46 | 8-14 | 6-9 | 3 | 21 | 24 | 17 | 12 | 68 | 17 | 25 | 15 | 2 | 3 | -4 |

Technical Fouls::NONE

| Shooting By Period | | | |
|---------------------|-------|-------|--|
| 1 st FG% | 14-24 | 58.3% | |
| 3PT% | 6-10 | 60.0% | |
| FT% | 2-3 | 66.7% | |
| 2 nd FG% | 13-22 | 59.1% | |
| 3PT% | 2-4 | 50.0% | |
| FT% | 4-6 | 66.7% | |
| GM FG% | 27-46 | 58.7% | |
| 3PT% | 8-14 | 57.1% | |
| FT% | 6-9 | 66.7% | |

Dead Ball Rebounds: 1, 1

FIU - 72

Record: 7-11 (2-1)

| NO. | Name | | Min | FG M-A | 3P M-A | FT M-A | Rebounds | | | Fouls | | TP | AS | TO | ST | Blocks | | +/- |
|---------------|---------------------|---|-------|-----------|-----------|-----------|----------|----|-----|-------|----|----|----|----|----|--------|----|-----|
| | | | | | | | OR | DR | TOT | PF | FD | | | | | BS | BA | |
| 4 | Seth Pinkney | C | 09:05 | 1-1 | 0-0 | 0-0 | 0 | 2 | 2 | 4 | 0 | 2 | 2 | 1 | 0 | 1 | 0 | 3 |
| 1 | Dashon Gittens | G | 23:59 | 6-8 | 1-1 | 6-7 | 3 | 1 | 4 | 3 | 5 | 19 | 0 | 3 | 4 | 0 | 1 | 6 |
| 2 | Arturo Dean | G | 31:55 | 4-8 | 0-1 | 1-2 | 1 | 4 | 5 | 1 | 5 | 9 | 1 | 8 | 5 | 0 | 0 | 15 |
| 3 | Javaunte Hawkins | G | 33:13 | 7-14 | 4-6 | 2-2 | 0 | 0 | 0 | 0 | 1 | 20 | 2 | 3 | 2 | 0 | 0 | 5 |
| 5 | Jaidon Lipscomb | G | 23:52 | 1-6 | 1-6 | 0-0 | 0 | 0 | 0 | 0 | 0 | 3 | 5 | 1 | 2 | 1 | 0 | 13 |
| 11 | Jayden Brewer | | 15:20 | 2-5 | 0-0 | 0-0 | 1 | 1 | 2 | 0 | 0 | 4 | 0 | 0 | 0 | 0 | 1 | -8 |
| 0 | Okechukwu Okeke | | 08:22 | 0-1 | 0-0 | 0-0 | 1 | 2 | 3 | 1 | 0 | 0 | 1 | 1 | 0 | 0 | 0 | -7 |
| 24 | Jaden Grant | | 16:18 | 0-1 | 0-1 | 0-0 | 0 | 1 | 1 | 0 | 0 | 0 | 0 | 2 | 0 | 0 | 0 | -16 |
| 23 | Petar Krivokapic | | 11:33 | 1-2 | 1-2 | 0-0 | 0 | 0 | 0 | 0 | 0 | 3 | 0 | 0 | 1 | 0 | 0 | 2 |
| 33 | Mohamed Sanogo | | 20:38 | 5-7 | 0-0 | 2-3 | 0 | 6 | 6 | 3 | 6 | 12 | 3 | 2 | 1 | 1 | 0 | 13 |
| 12 | Dante Wilcox | | 01:55 | 0-0 | 0-0 | 0-0 | 0 | 0 | 0 | 0 | 0 | 0 | 0 | 0 | 0 | 0 | 0 | -5 |
| 31 | George Pridgett Jr. | | 03:50 | 0-0 | 0-0 | 0-0 | 0 | 0 | 0 | 0 | 0 | 0 | 0 | 0 | 0 | 0 | 0 | -1 |
| Team | | | | | | | 1 | 1 | 2 | | | 0 | | 0 | | | | |
| Totals | | | | 27-53 | 7-17 | 11-14 | 7 | 18 | 25 | 12 | 17 | 72 | 14 | 21 | 15 | 3 | 2 | 4 |

Technical Fouls::NONE

| Shooting By Period | | | |
|---------------------|-------|-------|--|
| 1 st FG% | 11-28 | 39.3% | |
| 3PT% | 2-7 | 28.6% | |
| FT% | 4-6 | 66.7% | |
| 2 nd FG% | 16-25 | 64.0% | |
| 3PT% | 5-10 | 50.0% | |
| FT% | 7-8 | 87.5% | |
| GM FG% | 27-53 | 50.9% | |
| 3PT% | 7-17 | 41.2% | |
| FT% | 11-14 | 78.6% | |

Dead Ball Rebounds: 0, 0

| | UTEP | FIU |
|------------------|----------------------------|--------------------------|
| Biggest lead | 16 (2 nd 11:36) | 4 (2 nd 0:00) |
| Best Scoring Run | 9(2 nd 15:44) | 11(2 nd 0:00) |
| Lead Changes | 1 | |
| Times Tied | 2 | |
| Time with Lead | 37:49 | 00:27 |

| Points from | UTEP | FIU |
|---------------|------|-----|
| Turnovers | 18 | 28 |
| Paint | 32 | 34 |
| Second Chance | 5 | 6 |
| Fast Breaks | 12 | 0 |
| Bench | 32 | 19 |

| Period by Period Scoring | | | |
|--------------------------|-----|-----|-----|
| | 1st | 2nd | TOT |
| UTEP | 36 | 32 | 68 |
| FIU | 28 | 44 | 72 |





Official Basketball Box Score - Final
FIU at Liberty
 01/18/24 Liberty Arena, Lynchburg, Va.
 2023-24 Men's Basketball

Game Time: 7:00 PM
 Game Duration: 1:48
 Attendance: 3,247

Officials: Gary Maxwell, Roger Ayers, Olandis Poole

FIU - 69

Record: 7-12 (2-2)

| NO. | Name | | Min | FG M-A | 3P M-A | FT M-A | Rebounds | | | Fouls | | TP | AS | TO | ST | Blocks | | +/- |
|---------------|---------------------|---|-------|-----------|-----------|-----------|----------|----|-----|-------|----|----|----|----|----|--------|----|-----|
| | | | | | | | OR | DR | TOT | PF | FD | | | | | BS | BA | |
| 4 | Seth Pinkney | C | 11:55 | 4-6 | 0-0 | 0-0 | 4 | 0 | 4 | 5 | 0 | 8 | 1 | 2 | 0 | 1 | 1 | -5 |
| 1 | Dashon Gittens | G | 29:26 | 3-7 | 1-3 | 0-0 | 1 | 4 | 5 | 3 | 1 | 7 | 1 | 1 | 2 | 1 | 0 | -17 |
| 2 | Arturo Dean | G | 31:53 | 6-13 | 0-1 | 1-2 | 1 | 6 | 7 | 0 | 1 | 13 | 3 | 1 | 2 | 1 | 0 | -8 |
| 3 | Javaunte Hawkins | G | 34:07 | 9-17 | 6-13 | 0-0 | 0 | 3 | 3 | 0 | 1 | 24 | 2 | 0 | 1 | 0 | 0 | -8 |
| 5 | Jaidon Lipscomb | G | 22:00 | 1-7 | 1-6 | 0-0 | 0 | 1 | 1 | 0 | 1 | 3 | 2 | 0 | 1 | 0 | 0 | 1 |
| 33 | Mohamed Sanogo | | 20:58 | 3-4 | 0-0 | 0-0 | 0 | 2 | 2 | 2 | 0 | 6 | 1 | 1 | 1 | 0 | 0 | -8 |
| 11 | Jayden Brewer | | 09:11 | 0-1 | 0-0 | 0-0 | 0 | 2 | 2 | 0 | 0 | 0 | 1 | 1 | 0 | 0 | 0 | -3 |
| 0 | Okechukwu Okeke | | 02:41 | 0-0 | 0-0 | 0-0 | 1 | 0 | 1 | 1 | 0 | 0 | 0 | 0 | 0 | 0 | 0 | 2 |
| 23 | Petar Krivokapic | | 12:42 | 2-3 | 1-1 | 1-2 | 0 | 0 | 0 | 1 | 1 | 6 | 0 | 1 | 0 | 0 | 0 | 2 |
| 24 | Jaden Grant | | 13:54 | 0-1 | 0-1 | 0-0 | 0 | 1 | 1 | 0 | 0 | 0 | 1 | 0 | 0 | 0 | 0 | 1 |
| 12 | Dante Wilcox | | 04:27 | 1-1 | 0-0 | 0-0 | 0 | 1 | 1 | 1 | 0 | 2 | 0 | 2 | 0 | 0 | 0 | 2 |
| 31 | George Pridgett Jr. | | 06:47 | 0-1 | 0-1 | 0-0 | 0 | 1 | 1 | 0 | 0 | 0 | 0 | 0 | 1 | 0 | 0 | -4 |
| Team | | | | | | | 2 | 0 | 2 | | | 0 | | 0 | | | | |
| Totals | | | | 29-61 | 9-26 | 2-4 | 9 | 21 | 30 | 13 | 5 | 69 | 12 | 9 | 8 | 3 | 1 | -9 |

Technical Fouls::NONE

| Shooting By Period | | |
|---------------------|-------|-------|
| 1 st FG% | 12-25 | 48.0% |
| 3PT% | 4-12 | 33.3% |
| FT% | 1-2 | 50% |
| 2 nd FG% | 17-36 | 47.2% |
| 3PT% | 5-14 | 35.7% |
| FT% | 1-2 | 50% |
| GM FG% | 29-61 | 47.5% |
| 3PT% | 9-26 | 34.6% |
| FT% | 2-4 | 50.0% |

Dead Ball Rebounds: 2, 0

Liberty - 78

Record: 12-7 (1-3)

| NO. | Name | | Min | FG M-A | 3P M-A | FT M-A | Rebounds | | | Fouls | | TP | AS | TO | ST | Blocks | | +/- |
|---------------|-----------------|---|-------|-----------|-----------|-----------|----------|----|-----|-------|----|----|----|----|----|--------|----|-----|
| | | | | | | | OR | DR | TOT | PF | FD | | | | | BS | BA | |
| 22 | Kyle Rode | F | 37:08 | 6-12 | 5-10 | 2-2 | 3 | 5 | 8 | 0 | 1 | 19 | 5 | 0 | 1 | 0 | 0 | 12 |
| 25 | Zach Cleveland | F | 31:12 | 4-8 | 0-0 | 3-3 | 4 | 5 | 9 | 0 | 3 | 11 | 6 | 6 | 0 | 1 | 0 | 8 |
| 0 | Colin Porter | G | 37:32 | 3-7 | 3-4 | 0-0 | 0 | 4 | 4 | 2 | 0 | 9 | 6 | 1 | 1 | 0 | 2 | 9 |
| 3 | Kaden Metheny | G | 33:18 | 6-12 | 6-10 | 0-0 | 1 | 2 | 3 | 1 | 1 | 18 | 6 | 3 | 0 | 0 | 1 | 12 |
| 23 | Joseph Venzant | G | 29:45 | 4-7 | 0-0 | 1-3 | 6 | 1 | 7 | 2 | 4 | 9 | 3 | 1 | 0 | 0 | 0 | 10 |
| 1 | Brody Peebles | | 20:29 | 4-9 | 2-6 | 2-3 | 0 | 3 | 3 | 0 | 3 | 12 | 0 | 0 | 0 | 0 | 0 | 2 |
| 21 | Gabriel McKay | | 04:42 | 0-2 | 0-2 | 0-0 | 0 | 0 | 0 | 0 | 0 | 0 | 0 | 0 | 0 | 0 | 0 | -5 |
| 34 | Ben Southerland | | 03:24 | 0-0 | 0-0 | 0-2 | 0 | 0 | 0 | 0 | 1 | 0 | 0 | 0 | 0 | 0 | 0 | -3 |
| 33 | Shiloh Robinson | | 02:31 | 0-1 | 0-1 | 0-0 | 0 | 0 | 0 | 0 | 0 | 0 | 0 | 0 | 0 | 0 | 0 | 0 |
| Team | | | | | | | 0 | 3 | 3 | | | 0 | | 1 | | | | |
| Totals | | | | 27-58 | 16-33 | 8-13 | 14 | 23 | 37 | 5 | 13 | 78 | 26 | 12 | 2 | 1 | 3 | 9 |

Technical Fouls::NONE

| Shooting By Period | | |
|---------------------|-------|-------|
| 1 st FG% | 13-30 | 43.3% |
| 3PT% | 8-17 | 47.1% |
| FT% | 2-4 | 50% |
| 2 nd FG% | 14-28 | 50.0% |
| 3PT% | 8-16 | 50.0% |
| FT% | 6-9 | 66.7% |
| GM FG% | 27-58 | 46.6% |
| 3PT% | 16-33 | 48.5% |
| FT% | 8-13 | 61.5% |

Dead Ball Rebounds: 1, 0

| | FIU | LIB |
|------------------|---------------------------|---------------------------|
| Biggest lead | 2 (1 st 19:35) | 13 (2 nd 4:51) |
| Best Scoring Run | 9 (1 st 7:28) | 9 (1 st 11:11) |
| Lead Changes | 7 | |
| Times Tied | 2 | |
| Time with Lead | 05:02 | 33:43 |

| | FIU | LIB |
|---------------|-----|-----|
| Points from | | |
| Turnovers | 14 | 14 |
| Paint | 38 | 22 |
| Second Chance | 8 | 16 |
| Fast Breaks | 8 | 8 |
| Bench | 14 | 12 |

| Period by Period Scoring | | | |
|--------------------------|-----|-----|-----|
| | 1st | 2nd | TOT |
| FIU | 29 | 40 | 69 |
| LIB | 36 | 42 | 78 |





2022-23 FIU Men's Basketball Team Game-by-Game All games

Page 1/1
as of Nov 01, 2023

| Opponent | Date | Score | | Total | | 3-Pointers | | Free throws | | Rebounds | | | | | | | | | | |
|-------------------|------------|-------------|-----|-----------------|-------------|----------------|-------------|----------------|-------------|------------|------------|-------------|-------------|------------|------------|------------|------------|------------|-------------|-------------|
| | | | | FG-FGA | PCT | 3FG-3FGA | PCT | FT-FTA | PCT | OFF | DEF | TOT | AVG | PF | A | TO | BLK | STL | PTS | AVG |
| Houston Christian | 11/07/2022 | 77-66 | W | 33-66 | .500 | 3-16 | .188 | 8-12 | .667 | 12 | 25 | 37 | 37.0 | 8 | 12 | 14 | 8 | 12 | 77 | 77.0 |
| Fla. National | 11/10/2022 | 95-74 | W | 36-68 | .529 | 10-26 | .385 | 13-22 | .591 | 11 | 31 | 42 | 39.5 | 15 | 22 | 13 | 3 | 9 | 95 | 86.0 |
| at NC State | 11/15/2022 | 74-107 | L | 31-58 | .534 | 5-18 | .278 | 7-15 | .467 | 5 | 23 | 28 | 35.7 | 16 | 14 | 22 | 4 | 9 | 74 | 82.0 |
| Bryant | 11/19/2022 | 85-91 | L | 29-63 | .460 | 11-28 | .393 | 16-23 | .696 | 7 | 29 | 36 | 35.8 | 19 | 18 | 18 | 3 | 11 | 85 | 82.8 |
| Stony Brook | 11/23/2022 | 83-50 | W | 31-64 | .484 | 14-38 | .368 | 7-7 | 1.000 | 5 | 33 | 38 | 36.2 | 19 | 23 | 9 | 3 | 13 | 83 | 82.8 |
| Eastern Wash. | 11/27/2022 | 90-79 | W | 32-58 | .552 | 6-19 | .316 | 20-22 | .909 | 8 | 26 | 34 | 35.8 | 19 | 13 | 20 | 5 | 10 | 90 | 84.0 |
| Eastern Mich. | 11/30/2022 | 68-80 | L | 28-57 | .491 | 1-15 | .067 | 11-24 | .458 | 10 | 21 | 31 | 35.1 | 12 | 8 | 13 | 4 | 7 | 68 | 81.7 |
| at FGCU | 12/04/2022 | 65-74 | L | 26-63 | .413 | 4-22 | .182 | 9-15 | .600 | 13 | 23 | 36 | 35.3 | 17 | 9 | 13 | 3 | 8 | 65 | 79.6 |
| at Howard | 12/13/2022 | 59-71 | L | 23-65 | .354 | 7-25 | .280 | 6-10 | .600 | 13 | 24 | 37 | 35.4 | 16 | 11 | 19 | 3 | 9 | 59 | 77.3 |
| at Fla. Atlantic | 12/17/2022 | 53-79 | L | 21-50 | .420 | 1-9 | .111 | 10-14 | .714 | 4 | 22 | 26 | 34.5 | 14 | 4 | 23 | 2 | 11 | 53 | 74.9 |
| UIW | 12/21/2022 | 79-74 | W | 28-54 | .519 | 11-28 | .393 | 12-19 | .632 | 7 | 21 | 28 | 33.9 | 17 | 18 | 17 | 3 | 11 | 79 | 75.3 |
| Florida Col. | 12/29/2022 | 69-64 | W | 26-54 | .481 | 5-23 | .217 | 12-20 | .600 | 7 | 28 | 35 | 34.0 | 18 | 14 | 16 | 5 | 8 | 69 | 74.8 |
| at North Texas | 12/31/2022 | 57-72 | L | 22-49 | .449 | 6-14 | .429 | 7-13 | .538 | 12 | 13 | 25 | 33.3 | 21 | 9 | 16 | 4 | 3 | 57 | 73.4 |
| Charlotte | 01/05/2023 | 62-60 | W | 24-51 | .471 | 4-17 | .235 | 10-12 | .833 | 3 | 26 | 29 | 33.0 | 14 | 7 | 8 | 3 | 7 | 62 | 72.6 |
| UAB | 01/07/2023 | 90-87 | Wot | 31-65 | .477 | 10-27 | .370 | 18-23 | .783 | 13 | 24 | 37 | 33.3 | 13 | 18 | 22 | 4 | 13 | 90 | 73.7 |
| Fla. Atlantic | 01/11/2023 | 73-77 | Lot | 25-60 | .417 | 7-17 | .412 | 16-21 | .762 | 8 | 27 | 35 | 33.4 | 20 | 10 | 11 | 7 | 5 | 73 | 73.7 |
| at Western Ky. | 01/14/2023 | 59-70 | L | 22-62 | .355 | 6-23 | .261 | 9-13 | .692 | 14 | 19 | 33 | 33.4 | 17 | 11 | 13 | 6 | 13 | 59 | 72.8 |
| North Texas | 01/16/2023 | 57-64 | L | 19-40 | .475 | 4-15 | .267 | 15-21 | .714 | 6 | 22 | 28 | 33.1 | 15 | 7 | 16 | 6 | 3 | 57 | 71.9 |
| at UTEP | 01/19/2023 | 61-81 | L | 21-47 | .447 | 8-23 | .348 | 11-14 | .786 | 4 | 15 | 19 | 32.3 | 17 | 7 | 16 | 5 | 5 | 61 | 71.4 |
| at UTSA | 01/21/2023 | 77-72 | W | 28-65 | .431 | 11-33 | .333 | 10-11 | .909 | 9 | 23 | 32 | 32.3 | 20 | 14 | 6 | 7 | 8 | 77 | 71.7 |
| Western Ky. | 01/26/2023 | 78-69 | W | 32-61 | .525 | 10-25 | .400 | 4-5 | .800 | 7 | 18 | 25 | 32.0 | 14 | 15 | 11 | 3 | 11 | 78 | 72.0 |
| Middle Tenn. | 01/28/2023 | 82-74 | W | 28-57 | .491 | 12-23 | .522 | 14-17 | .824 | 11 | 26 | 37 | 32.2 | 18 | 13 | 19 | 2 | 10 | 82 | 72.4 |
| at Charlotte | 02/02/2023 | 57-54 | W | 23-47 | .489 | 4-15 | .267 | 7-10 | .700 | 6 | 23 | 29 | 32.0 | 17 | 10 | 11 | 0 | 6 | 57 | 71.7 |
| at UAB | 02/04/2023 | 72-76 | L | 28-64 | .438 | 6-22 | .273 | 10-17 | .588 | 7 | 21 | 28 | 31.9 | 17 | 14 | 13 | 3 | 14 | 72 | 71.8 |
| Louisiana Tech | 02/09/2023 | 66-62 | W | 22-49 | .449 | 4-18 | .222 | 18-28 | .643 | 8 | 25 | 33 | 31.9 | 19 | 8 | 18 | 4 | 10 | 66 | 71.5 |
| Rice | 02/11/2023 | 78-85 | L | 33-61 | .541 | 4-16 | .250 | 8-9 | .889 | 3 | 23 | 26 | 31.7 | 18 | 9 | 7 | 3 | 5 | 78 | 71.8 |
| at Middle Tenn. | 02/18/2023 | 58-69 | L | 22-57 | .386 | 8-21 | .381 | 6-6 | 1.000 | 11 | 24 | 35 | 31.8 | 21 | 9 | 17 | 3 | 7 | 58 | 71.3 |
| UTEP | 02/23/2023 | 82-87 | L | 32-68 | .471 | 2-12 | .167 | 16-20 | .800 | 16 | 15 | 31 | 31.8 | 23 | 17 | 14 | 6 | 14 | 82 | 71.6 |
| UTSA | 02/25/2023 | 91-95 | L | 29-56 | .518 | 11-18 | .611 | 22-27 | .815 | 8 | 21 | 29 | 31.7 | 23 | 13 | 20 | 4 | 9 | 91 | 72.3 |
| at Louisiana Tech | 03/02/2023 | 76-77 | Lot | 23-60 | .383 | 10-26 | .385 | 20-24 | .833 | 9 | 19 | 28 | 31.6 | 17 | 12 | 14 | 3 | 12 | 76 | 72.4 |
| at Rice | 03/04/2023 | 90-83 | W | 31-63 | .492 | 6-16 | .375 | 22-26 | .846 | 13 | 21 | 34 | 31.6 | 15 | 17 | 10 | 4 | 7 | 90 | 73.0 |
| vs Louisiana Tech | 03/08/2023 | 76-81 | Lot | 28-59 | .475 | 8-23 | .348 | 12-21 | .571 | 5 | 22 | 27 | 31.5 | 18 | 11 | 14 | 5 | 10 | 76 | 73.1 |
| Total | | 2339 | | 867-1861 | .466 | 219-671 | .326 | 386-541 | .713 | 275 | 733 | 1008 | 31.5 | 547 | 397 | 473 | 128 | 290 | 2339 | 73.1 |
| Opponents | | 2404 | | 848-1907 | .445 | 278-765 | .363 | 430-580 | .741 | 414 | 803 | 1217 | 38.0 | 499 | 452 | 528 | 108 | 264 | 2404 | 75.1 |

FIU Averages

| Games Played | Points/game | FG Pct | 3FG Pct | FT Pct | Rebounds/game | Assists/game | Turnovers/game | Assist/Turnover ratio | Steals/game | Blocks/game |
|--------------|-------------|--------|---------|--------|---------------|--------------|----------------|-----------------------|-------------|-------------|
| 32 | 73.1 | 46.6 | 32.6 | 71.3 | 31.5 | 12.4 | 14.8 | 0.8 | 9.1 | 4.0 |





2022-23 FIU Men's Basketball Combined Team Statistics All games

Page 1/1
as of Nov 01, 2023

Game Records

| Record | Overall | Home | Away | Neutral |
|----------------|---------|------|------|---------|
| ALL GAMES | 14-18 | 11-7 | 3-10 | 0-1 |
| CONFERENCE | 8-12 | 5-5 | 3-7 | 0-0 |
| NON-CONFERENCE | 6-6 | 6-2 | 0-3 | 0-1 |

Score by Periods

| Team | 1st | 2nd | OT | TOT |
|-----------|------|------|----|------|
| FIU | 1123 | 1182 | 34 | 2339 |
| Opponents | 1114 | 1249 | 41 | 2404 |

Team Box Score

| No. | Player | | | | Total | | 3-Point | | F-Throw | | Rebounds | | | | | | | | | | | | | |
|-----------|--------------------|-------|--------|------|----------|------|----------|------|---------|-------|----------|-----|------|------|-----|----|-----|-----|-----|-----|------|------|--|--|
| | | GP-GS | MIN | AVG | FG-FGA | FG% | 3FG-3FGA | 3FG% | FT-FTA | FT% | OFF | DEF | TOT | AVG | PF | DQ | A | TO | BLK | STL | PTS | AVG | | |
| 2 | JONES, Denver | 28-28 | 935:20 | 33.4 | 187-391 | .478 | 59-159 | .371 | 131-155 | .845 | 25 | 82 | 107 | 3.8 | 45 | 1 | 56 | 90 | 1 | 49 | 564 | 20.1 | | |
| 4 | DEAN, Arturo | 32-23 | 949:45 | 29.7 | 157-361 | .435 | 12-60 | .200 | 55-86 | .640 | 31 | 101 | 132 | 4.1 | 81 | 2 | 122 | 101 | 8 | 81 | 381 | 11.9 | | |
| 0 | GUADARRAMA, Nick | 24-24 | 615:44 | 25.7 | 65-166 | .392 | 32-92 | .348 | 14-22 | .636 | 24 | 76 | 100 | 4.2 | 55 | 0 | 45 | 44 | 10 | 23 | 176 | 7.3 | | |
| 1 | GITTENS, Dashon | 30-18 | 659:23 | 22.0 | 79-162 | .488 | 19-53 | .358 | 31-49 | .633 | 21 | 51 | 72 | 2.4 | 68 | 2 | 42 | 43 | 8 | 29 | 208 | 6.9 | | |
| 23 | KRIVOKAPIC, Petar | 32-18 | 708:36 | 22.1 | 68-159 | .428 | 51-126 | .405 | 33-44 | .750 | 15 | 81 | 96 | 3.0 | 36 | 0 | 17 | 27 | 4 | 15 | 220 | 6.9 | | |
| 33 | SANOGO, Mohamed | 30-19 | 639:52 | 21.3 | 86-129 | .667 | 0-1 | .000 | 31-61 | .508 | 36 | 84 | 120 | 4.0 | 62 | 0 | 22 | 43 | 37 | 15 | 203 | 6.8 | | |
| 3 | HAWKINS, Javaunte | 32-9 | 615:52 | 19.2 | 63-183 | .344 | 36-116 | .310 | 22-22 | 1.000 | 11 | 47 | 58 | 1.8 | 32 | 0 | 43 | 31 | 1 | 28 | 184 | 5.8 | | |
| 21 | WILLIAMS JR., John | 32-8 | 456:09 | 14.3 | 67-152 | .441 | 8-50 | .160 | 26-42 | .619 | 9 | 51 | 60 | 1.9 | 39 | 0 | 24 | 39 | 7 | 21 | 168 | 5.3 | | |
| 11 | BREWER, Jayden | 19-0 | 163:49 | 8.6 | 36-56 | .643 | 0-6 | .000 | 13-17 | .765 | 9 | 24 | 33 | 1.7 | 8 | 0 | 5 | 7 | 5 | 7 | 85 | 4.5 | | |
| 44 | PINKNEY, Seth | 31-13 | 475:19 | 15.3 | 47-65 | .723 | 0-0 | .000 | 21-33 | .636 | 22 | 56 | 78 | 2.5 | 82 | 3 | 7 | 13 | 41 | 9 | 115 | 3.7 | | |
| 12 | WILCOX, Dante | 17-0 | 126:10 | 7.4 | 7-17 | .412 | 0-2 | .000 | 6-6 | 1.000 | 12 | 10 | 22 | 1.3 | 26 | 1 | 6 | 12 | 5 | 3 | 20 | 1.2 | | |
| 24 | GRANT, Jaden | 23-0 | 140:56 | 6.1 | 5-18 | .278 | 2-5 | .400 | 3-4 | .750 | 3 | 15 | 18 | 0.8 | 12 | 0 | 7 | 6 | 1 | 9 | 15 | 0.7 | | |
| 25 | WILSON, Cameron | 4-0 | 13:04 | 3.3 | 0-2 | .000 | 0-1 | .000 | 0-0 | .000 | 0 | 1 | 1 | 0.3 | 1 | 0 | 1 | 0 | 0 | 1 | 0 | 0.0 | | |
| Team | | | | | | | | | | | 57 | 54 | 111 | | | | | 17 | | | | | | |
| Total | | 32 | 6500 | | 867-1861 | .466 | 219-671 | .326 | 386-541 | .713 | 275 | 733 | 1008 | 31.5 | 547 | 9 | 397 | 473 | 128 | 290 | 2339 | 73.1 | | |
| Opponents | | 32 | 6500 | | 848-1907 | .445 | 278-765 | .363 | 430-580 | .741 | 414 | 803 | 1217 | 38.0 | 499 | 9 | 452 | 528 | 108 | 264 | 2404 | 75.1 | | |

Team Statistics

| | FIU | OPP |
|------------------------|-----------------|-----------------|
| Scoring | 2339 | 2404 |
| Points per game | 73.1 | 75.1 |
| Scoring margin | -2.0 | - |
| Field goals-att | 867-1861 | 848-1907 |
| Field goal pct | .466 | .445 |
| 3 point fg-att | 219-671 | 278-765 |
| 3-point FG pct | .326 | .363 |
| 3-pt FG made per game | 6.8 | 8.7 |
| Free throws-att | 386-541 | 430-580 |
| Free throw pct | .713 | .741 |
| F-Throws made per game | 12.1 | 13.4 |
| Rebounds | 1008 | 1217 |
| Rebounds per game | 31.5 | 38.0 |
| Rebounding margin | -6.5 | - |
| Assists | 397 | 452 |
| Assists per game | 12.4 | 14.1 |
| Turnovers | 473 | 528 |
| Turnovers per game | 14.8 | 16.5 |
| Turnover margin | +1.7 | - |
| Assist/turnover ratio | 0.8 | 0.9 |
| Steals | 290 | 264 |
| Steals per game | 9.1 | 8.3 |
| Blocks | 128 | 108 |
| Blocks per game | 4.0 | 3.4 |
| Winning streak | 0 | - |
| Home win streak | 0 | - |
| Attendance | 19094 | 43990 |
| Home games-Avg/Game | 18-1061 | 13-3384 |
| Neutral site-Avg/Game | - | 1-1232 |

Team Results

| Date | Opponent | | Score | Att. |
|------------|-------------------|-----|--------|------|
| 11/07/2022 | Houston Christian | W | 77-66 | 1104 |
| 11/10/2022 | Fla. National | W | 95-74 | 643 |
| 11/15/2022 | at NC State | L | 74-107 | 9543 |
| 11/19/2022 | Bryant | L | 85-91 | 573 |
| 11/23/2022 | Stony Brook | W | 83-50 | 676 |
| 11/27/2022 | Eastern Wash. | W | 90-79 | 456 |
| 11/30/2022 | Eastern Mich. | L | 68-80 | 1150 |
| 12/04/2022 | at FGCU | L | 65-74 | 2033 |
| 12/13/2022 | at Howard | L | 59-71 | 654 |
| 12/17/2022 | at Fla. Atlantic | L | 53-79 | 1797 |
| 12/21/2022 | UIW | W | 79-74 | 718 |
| 12/29/2022 | Florida Col. | W | 69-64 | 848 |
| 12/31/2022 | at North Texas | L | 57-72 | 2934 |
| 01/05/2023 | Charlotte | W | 62-60 | 819 |
| 01/07/2023 | UAB | Wot | 90-87 | 1152 |
| 01/11/2023 | Fla. Atlantic | Lot | 73-77 | 2244 |
| 01/14/2023 | at Western Ky. | L | 59-70 | 4743 |
| 01/16/2023 | North Texas | L | 57-64 | 1183 |
| 01/19/2023 | at UTEP | L | 61-81 | 3648 |
| 01/21/2023 | at UTSA | W | 77-72 | 1414 |
| 01/26/2023 | Western Ky. | W | 78-69 | 1417 |
| 01/28/2023 | Middle Tenn. | W | 82-74 | 1311 |
| 02/02/2023 | at Charlotte | W | 57-54 | 3073 |
| 02/04/2023 | at UAB | L | 72-76 | 5318 |
| 02/09/2023 | Louisiana Tech | W | 66-62 | 1170 |
| 02/11/2023 | Rice | L | 78-85 | 1292 |
| 02/18/2023 | at Middle Tenn. | L | 58-69 | 3911 |
| 02/23/2023 | UTEP | L | 82-87 | 1219 |
| 02/25/2023 | UTSA | L | 91-95 | 1119 |
| 03/02/2023 | at Louisiana Tech | Lot | 76-77 | 2162 |
| 03/04/2023 | at Rice | W | 90-83 | 2760 |
| 03/08/2023 | vs Louisiana Tech | Lot | 76-81 | 1232 |

