



FIU PANTHERS

2022-23 MEN'S BASKETBALL GAME NOTES

SID: Carroll Rich, Director of Athletic Communications • crich@fiu.edu • (973) 349-0124

BROADCAST INFO

TV: CUSA.tv
PxP: Ron Thulin
Analyst: Colin Boddicker

RADIO: FIU Radio
PxP: AJ Ricketts



THE MATCHUP: GAME 32



FIU PANTHERS
(14-17, 8-12 C-USA)

VS.



LOUISIANA TECH BULLDOGS
(14-17, 7-13 C-USA)

Mar. 8, 2023 • 9:00 p.m. ET • Frisco, Texas • Ford Center at The Star

HEAD COACH INFO

FIU
Head Coach: Jeremy Ballard (Colgate '03)
Overall Record: 77-78 (5th Season)
Record at FIU: Same

LOUISIANA TECH
Head Coach: Talvin Hester
Overall Record: 14-17 (1st Season)
Record at LA Tech: Same

2022-23 FIU SCHEDULE (14-17, 8-12 C-USA)

Date	Opponent	TV/Stream	Time/Result
Nov. 7	Houston Christian	CUSA.tv	W, 77-66
Nov. 10	Florida National	CUSA.tv	W, 95-74
Nov. 15	at NC State	Bally Sports Sun	L, 74-107
Nov. 19	Bryant	ESPN+	L, 85-91
Nov. 23	Stony Brook^	CUSA.tv	W, 83-50
Nov. 27	Eastern Washington^	CUSA.tv	W, 90-79
Nov. 30	Eastern Michigan	ESPN+	L, 68-80
Dec. 4	at FGCU	ESPN+	L, 65-74
Dec. 13	at Howard	HBCU Go	L, 59-71
Dec. 17	at FAU*	CUSA.tv	L, 53-79
Dec. 21	Incarnate Word	CUSA.tv	W, 79-74
Dec. 29	Florida College	CUSA.tv	W, 69-64
Dec. 31	at North Texas*	ESPN+	L, 57-72
Jan. 5	Charlotte*	ESPN+	W, 62-60
Jan. 7	UAB*	ESPN+	W, 90-87 (OT)
Jan. 11	FAU*	ESPN+	L, 73-77 (OT)
Jan. 14	at Western Kentucky*	ESPN+	L, 59-70
Jan. 16	North Texas*	ESPN+	L, 57-64
Jan. 19	at UTEP*	ESPN+	L, 61-81
Jan. 21	at UTSA*	ESPN+	W, 77-72
Jan. 26	Western Kentucky*	ESPN+	W, 78-69
Jan. 28	Middle Tennessee*	ESPN+	W, 84-72
Feb. 2	at Charlotte*	ESPN+	W, 57-54
Feb. 4	at UAB*	ESPN+	L, 72-76
Feb. 9	Louisiana Tech*	ESPN+	W, 66-62
Feb. 11	Rice*	ESPN+	L, 78-85
Feb. 18	at Middle Tennessee*	ESPN+	L, 58-69
Feb. 23	UTEP*	ESPN+	L, 82-87
Feb. 25	UTSA*	ESPN+	L, 91-95
Mar. 2	at Louisiana Tech*	ESPN+	L, 76-77 (OT)
Mar. 4	at Rice*	CUSA.tv	W, 90-83
Conference USA Tournament			
First Round			
Mar. 8	No. 10 Louisiana Tech*	ESPN+	9:00 PM

NUMBERS / NOTES TO KNOW

7 FIU is slated the No. 7 seed in this week's C-USA Tournament, as the winner of Wednesday's contest faces No. 2 seed North Texas in Thursday's Quarterfinals.

CONFERENCE USA POSTSEASON AWARDS:

- Arturo Dean was named the C-USA Freshman of the Year - FIU's first-ever since joining the league in 2013 and first Freshman of the Year since 2009.
- Denver Jones was named First Team All-Conference - marking the first Panther to do so.
- Dashon Gittens and Arturo Dean were named to the All-Freshman Team - marking the first all-freshman honorees in program history.
- Dean was also named All-Conference Honorable Mention, while also being named to the All-Defensive Team.

5 Arturo Dean leads the C-USA and ranks fifth in the NCAA in total steals (76) and eighth in steals per game (2.5).

STAT BREAKDOWN

FIU		LA TECH
73.0	PTS/GM	72.8
74.9	PTS ALLOWED/GM	70.0
31.7	REBBOUNDS/GM	34.7
12.4	ASSIST/GM	12.7
3.9	BLOCKS/GM	2.7
9.0	STEALS/GM	7.8
14.8	TO/GM	13.6
.465	FG%	.445
.326	3FG%	.347
.719	FT%	.736

PROJECTED STARTERS (BASED ON LAST TIME OUT)



Arturo Dean
G | 5-11 | 163 | Fr.
PPG.....11.6
RPG.....4.1
APG.....3.7
SPG.....2.5
BPG.....0.3
FG%.....42.9%
3FG%.....19.3%
FT%.....63.9%



Petar Krivokapic
G | 6-4 | 214 | So.
PPG.....7.0
RPG.....3.0
APG.....0.5
SPG.....0.5
BPG.....0.1
FG%.....43.8%
3FG%.....41.7%
FT%.....76.2%



Denver Jones
G | 6-4 | 190 | So.
PPG.....20.0
RPG.....3.8
APG.....2.0
SPG.....1.8
BPG.....N/A
FG%.....48.1%
3FG%.....36.2%
FT%.....85.5%



John Williams Jr.
G | 6-4 | 190 | Gr.
PPG.....5.0
RPG.....1.8
APG.....0.7
SPG.....0.6
BPG.....0.2
FG%.....43.2%
3FG%.....14.6%
FT%.....60.0%



Seth Pinkney
F | 7-1 | 200 | Jr.
PPG.....3.8
RPG.....2.5
APG.....0.2
SPG.....0.3
BPG.....1.2
FG%.....70.8%
3FG%.....N/A
FT%.....63.6%

SOCIAL MEDIA

Conference USA Game*
FIU MTE^

Home Games

Conference USA Tournament - Frisco, Texas%

All Times Eastern and Subject to Change



@FIUHoops
@FIUAthletics



@FIUHoops
@FIUAthletics



@FIUHoops
@FIUAthletics



QUICK FACTS

UNIVERSITY INFO

Location.....Miami, Florida
 Founded/Opened.....1965/1972
 Enrollment.....54,000
 Nickname.....Panthers
 Mascot Name.....Roary
 Fight Song.....FIU Fight Song
 Colors.....Blue (PMS 282) & Gold (PMS 871)
 Affiliation.....NCAA Division I
 Conference.....Conference USA
 School President.....Dr. Kenneth Jessell
 Athletic Director.....Scott Carr
 SWA.....Julie Berg
 Team Twitter.....@FIUHoops
 Athletics Twitter.....@FIUAthletics
 Website.....FIUSports.com
 Conference Website.....ConferenceUSA.com

FIU BASKETBALL HISTORY

First Year of Men's Basketball.....1981-82
 All-Time Record*.....485-711 (41st year)
 Actual On-Court Record.....502-691
 All-Time C-USA Record.....67-110 (Ninth season)
 All-Time Sun Belt Record**.....71-162 / 307 (98-99-'12-'13)
 Actual On-Court Sun Belt.....80-160 / .333
 All-Time TAAC Record.....58-48 / 547 (91-'92-'97-'98)
 All-Time Post-Season.....18-23 (14-21)***
 C-USA Tournament.....2-5
 Sun Belt Tournament.....9-14 (6-14)***
 TAAC Tournament.....8-5
 TAAC Champions.....1995
 NCAA Tournament.....0-1
 Years in NCAA Tour / Last.....1/1995, NCAA First Round
 CollegeInsider.com Tournament (CIT).....1-1
 Post-Season NIT.....N/A
 All-Time Division I Record.....389-602 / 393 (371-585/381)*
 All-Time Division II Record.....84-77 / 522 (81-82-'86-'87)

* Vacated 32 wins from 2002-03 to 2005-06 due to NCAA sanctions.

** Vacated nine conference wins from 2003-04 to 2005-06 due to NCAA sanctions.

*** Vacated three conference tourney wins due to NCAA sanctions.

THE PANTHERS IN 2021-22

2021-22 Record.....15-17
 Home.....11-5
 Away.....1-11
 Neutral.....3-1
 C-USA Record / Finish.....5-13 / 6th East
 Starters Returning / Lost.....1 / 4
 Letterwinners / Returning Lost.....6



2022-23 ROSTER

NUMERICAL ROSTER

#	NAME	POS.	HT.	WT.	YR.	HOMETOWN/HIGH SCHOOL/PREVIOUS SCHOOL
0	Nick Guadarrama	F	6-5	250	Gr.	Newington, Conn. / Perkiomen School / New Hampshire
1	Dashon Gittens	G	6-3	178	Fr.	Hartford, Conn. / Putnam Science Academy
2	Denver Jones	G	6-4	190	So.	New Market, Ala. / Memphis Day HS / Garden City CC
3	Javaunte Hawkins	G	5-11	160	Jr.	Lee's Summit, Mo. / Lee's Summit North / Butler CC
4	Arturo Dean	G	5-11	163	Fr.	Miami, Fla. / Putnam Science Academy
11	Jayden Brewer	G	6-6	155	Fr.	Indianapolis, Ind. / Ben Davis / Combine Prep
12	Dante Wilcox	G/F	6-6	220	Sr.	West Palm Beach, Fla. / Oxbridge Academy /
15	Darryon Prescott	C	7-0	216	Fr.	Philadelphia, Pa. / Math Civics and Sciences
20	Austin Williams	G	6-4	200	Gr.	Roseland, N.J. / Seton Hall Prep / Hartford
21	John Williams Jr.	G	6-4	190	Gr.	Augusta, Ga. / T.W. Josey / Glenville State
23	Petar Krivokapic	G	6-4	214	So.	Budva, Montenegro / Miami Prep School /
24	Jaden Grant	G	5-11	161	So.	Davie, Fla. / NSU University School
25	Cameron Wilson	G	6-0	160	So.	Conyers, Ga. / Rockdale County / Scotland Campus Prep
33	Mohamed Sanogo	F	6-9	200	So.	Pittsfield, Ma. / Putnam Science Academy /
44	Seth Pinkney	C	7-1	200	Jr.	Philadelphia, Pa. / Archbishop Wood Catholic / Quinnipiac

ALPHABETICAL ROSTER

#	NAME	POS.	HT.	WT.	YR.	HOMETOWN/HIGH SCHOOL/PREVIOUS SCHOOL
11	Jayden Brewer	G	6-6	155	Fr.	Indianapolis, Ind. / Ben Davis / Combine Prep
4	Arturo Dean	G	5-11	163	Fr.	Miami, Fla. / Putnam Science Academy
1	Dashon Gittens	G	6-3	178	Fr.	Hartford, Conn. / Putnam Science Academy
24	Jaden Grant	G	5-11	161	So.	Davie, Fla. / NSU University School
0	Nick Guadarrama	F	6-5	250	Gr.	Newington, Conn. / Newington / Perkiomen School / New Hampshire
3	Javaunte Hawkins	G	5-11	160	Jr.	Lee's Summit, Mo. / Lee's Summit North / Butler CC
2	Denver Jones	G	6-4	190	So.	New Market, Ala. / Memphis Day HS / Garden City CC
23	Petar Krivokapic	G	6-4	214	So.	Budva, Montenegro / Miami Prep School /
44	Seth Pinkney	C	7-1	200	Jr.	Philadelphia, Pa. / Archbishop Wood Catholic / Quinnipiac
15	Darryon Prescott	C	7-0	216	Fr.	Philadelphia, Pa. / Math Civics and Sciences
33	Mohamed Sanogo	F	6-9	200	So.	Pittsfield, Ma. / Putnam Science Academy /
12	Dante Wilcox	G/F	6-6	220	Sr.	West Palm Beach, Fla. / Oxbridge Academy /
21	John Williams Jr.	G	6-4	190	Gr.	Augusta, Ga. / T.W. Josey / Glenville State
20	Austin Williams	G	6-4	200	Gr.	Roseland, N.J. / Seton Hall Prep / Hartford
25	Cameron Wilson	G	6-0	160	So.	Conyers, Ga. / Rockdale County / Scotland Campus Prep

COACHING STAFF

Name (Title)	Year at FIU	Alma Mater
Jeremy Ballard (Head Coach)	5th	Colgate '03
Jesse Bopp (Assoc. Head Coach/Recruiting)	5th	VCU '07
Joey Rodriguez (Assistant Head Coach)	5th	VCU '11
Zavier Anderson (Assistant Coach)	5th	Clemson '11
Colin Campbell (Dir. of Operations)	2nd	Manhattanville College '15

PRONUNCIATION GUIDE

PRONUNCIATION GUIDE

Javaunte Hawkins Juh-Von-Tay
 Petar Krivokapic Pay-tar Cruh-Vah-Coh-Pich



0 NICK
GUADARRAMA



1 DASHON
GITTENS



2 DENVER
JONES



3 JAVAUNTE
HAWKINS



4 ARTURO
DEAN



11 JAYDEN
BREWER



12 DANTE
WILCOX



15 DARRYON
PRESCOTT



20 AUSTIN
WILLIAMS



21 JOHN
WILLIAMS JR.



23 PETAR
KRIVOKAPIC



24 JADEN
GRANT



25 CAMERON
WILSON



33 MOHAMED
SANOGO



44 SETH
PINKNEY




JEREMY
BALLARD



JESSE
BOPP



JOEY
RODRIGUEZ



ZAVIER
ANDERSON



COLIN
CAMPBELL



JEREMY BALLARD

COLGATE '03 • 5TH SEASON AT FIU (77-78)

FIU NOTABLES ON COACH BALLARD

- FIU won its first-ever postseason game under Coach Ballard in 2018-19
- The Panthers won 20 or more games for just the third time in program history
- The 10 C-USA wins in 2018-19 were the most for FIU since joining the league
- Finalist for both the Joe B. Hall National Coach of the Year Award and Ben Jobe Award
- FIU ranked first in the nation for total blocks (210) and blocked shots per game (6.6) in 2019-20

Jeremy Ballard was officially introduced as the ninth head coach in the history of the FIU men's basketball program on April 23, 2018, at a press conference in the Ocean Bank Convocation Center, and in his three seasons at the helm of the Panthers, Ballard has established a new culture of winning while also starting to re-write the program's record books.

During his first year on the sidelines at FIU, Ballard guided the Panthers to a 20-14 record and a 10-8 mark in Conference USA (C-USA) play. The team's 20 wins marked just the third time in school history that FIU logged 20-or-more victories and were tied for the second most in a single season, while the 10 C-USA wins was the most since joining the conference. In addition, the Panthers advanced to only their second postseason tournament in program history taking part in the Collegeinsider.com Tournament (CIT) and advancing to the second round. During the first round of the CIT, the Blue and Gold won their first-ever postseason tournament game with an 87-81 victory at Texas State.

Under Ballard's tutelage, several student-athletes had breakout seasons, including Brian Beard, Jr. and Osasumwen Osaghae who found themselves among the nation's elite statistically. Beard, Jr. finished his senior season setting new single-season school records for assists (203) and steals (100), while also leading C-USA in steals-per-game (3.0) and finishing second in assists-per-contest (6.0). Beard, Jr. was also ranked second nationally in steals-per-game and 21st in assists-per-outing. Osaghae proved to be one of the top shot blockers in the country, rejecting a C-USA best 3.1 shots-per-contest, an average that was fourth in the nation. Both Beard, Jr. and Osaghae were named to the C-USA All-Defensive Team while Beard, Jr. earned Second Team All-C-USA honors.

As a team, the Panthers set several single-season school records, including points (2,798), rebounds (1,218), assists (491) and steals (359), led the nation in steals-per-game (10.6), turnover margin (5.6) and turnovers forced (19.6), and was second in total steals.

Because of the Panthers' efforts, Ballard was named a finalist for the Joe B. Hall National Coach of the Year Award, given to America's top first year head coach in Division I, and the Ben Jobe Award, presented to the top minority coach in Division I.



Ballard's winning ways continued during the 2019-20 season when the Panthers went 19-13 before the remainder of the season was cancelled to the COVID-19 outbreak.

During his second season at FIU, Ballard's squad finished with a 9-9 league record, earning the fifth seed for the program's highest ever seeding for the C-USA Tournament. During the conference tournament, the Panthers Took down Rice 85-76 for the programs second ever win during the conference tournament.

The FIU squad led the nation in blocked shots (210) and swats per contest (6.6) during the 2019-20 campaign. The team also ranked 11th in three-point defense (28.8) and total steals (280). The Panthers 8.8 steals per game ranked 13th nationally.

A pair of FIU players earned Conference USA Second Team Honors with Osasumwen Osaghae and Devon Andrews taking home the honors during Ballard's second season. Along with the award, Osaghae was named to the all-defensive team and earned FIU's first ever Conference USA superlative after being named the Defensive Player of the Year.

Osaghae paced the country with 122 blocks for a nation's best 3.8 swats per outing average. The senior was also third in the NCAA with a 67.1 field-goal percentage.

HEAD COACH JEREMY BALLARD BIO

Osaghae also averaged 8.1 rebounds, 0.5 assists and 0.8 steals per contest. The Miami native also received C-USA Player of the Week honors once (11/25) during his final season in the Navy and Gold.

Andrews was named to the Conference USA Preseason Team prior to the 2019-20 season. Th senior was the Panthers' first preseason team honoree since Adrian Diaz in 2015-16. The Ohio native was named the C-USA Player of the week once (1/6) during his final season at FIU. He led the Panther squad with 15.4 points per outing while placing second on the squad with 28.2 minutes per contest. In league play only, Andrews logged 14.7 points per game while shooting 40.3% from the field and 37.8% from three.

During the 2020-21 season, FIU went 9-17 overall and 2-15 against C-USA opponents. Ballard mentored a team that broke a pair of program records during the squad's dominant 111-34 victory over Carver. The Panthers' 34 assists and 20 made three-pointers were the new program records set. The previous mark for assists was set in 1990, while the last record from three was set at Cleveland State in 2019.

Ballard arrived at FIU after serving as associate head



coach at VCU in 2017-18. He has spent 14 seasons as an assistant coach at the Division I level with coaching stints at Pitt, Illinois State, VCU, Tulsa and his alma mater Colgate.

As associate head coach at VCU, Ballard was reunited with current VCU head coach Mike Rhoades, who he coached with prior on the staff of former VCU head coach and current Texas head coach Shaka Smart. Ballard's main focus was VCU's defense. The Rams finished 18-15 this past season and advanced to the Atlantic 10 Conference Quarterfinals. Forward Justin Tillman was named All-Atlantic 10 Conference First Team, as well as to the All-Defensive Team.

His most successful stretch came with the Rams from 2012-15. Ballard helped lead VCU to a 79-28 mark and three straight NCAA Tournament appearances during his initial tenure in Richmond from 2012-15. During that time, VCU won at least 26 games each season and finished each season ranked in the Associated Press Top-25. In all, Ballard coached three eventual NBA players at VCU, including Troy Daniels, Briante Weber and Treveon Graham.

At the time of his hiring at FIU, Ballard was the sixth former Smart assistant to become a head coach. Rhoades, Will Wade (LSU), Mike Jones (Radford), Jamion Christian (Mount St. Mary's) and Mike Morrell (UNC Asheville) are the others.

Ballard served as an assistant on Kevin Stallings' Pitt staff during the 2016-17 season, where he coached All-ACC Third Team and USBWA All-District II forward Michael Young and All-ACC Honorable Mention selection Jamel Artis. Young led the ACC in scoring averaging 19.6 points per game. Young went on to sign with the Washington Wizards while Artis signed with the Orlando Magic. In 2015-16, Ballard helped guide Illinois State to an 18-14 overall record and a 12-6 Missouri Valley Conference mark, which tied for second place and signified ISU's highest league finish and most conference wins since 2007-08. Working primarily with Illinois State's forwards, Ballard helped MiKyle McIntosh earn MVC Most-Improved Team accolades. McIntosh was also a 2016 All-MVC Honorable Mention Team selection.

In 2014-15, Ballard helped VCU to its first Atlantic 10 Conference Tournament title. VCU was ranked as high as No. 10 in the Associated Press Top-25 Poll during that period, and on his watch, the Rams earned five all-conference accolades, including two first-team honors.

During his first year as an assistant with the Rams, Ballard worked closely with shooting guard Troy Daniels, who would set a VCU single-season school record with 124 3-pointers. Daniels has since played for four NBA franchises. He signed a multi-year contract extension with the Memphis Grizzlies in 2016 and currently is with the Phoenix Suns.

HEAD COACH JEREMY BALLARD BIO



Ballard's three seasons on Smart's staff at VCU (2012-15) were preceded by five seasons at Tulsa (2007-12) where he helped guide the Golden Hurricane to 109 victories, including three 20-plus win seasons. Tulsa had nine all-conference honorees, including a first-team selection in each of his final four seasons with the Golden Hurricane. Ballard either recruited or coached three NBA players – Jordan Clarkson, Jerome Jordan and Ben Uzoh – during his time at Tulsa.

In his first season, Tulsa piled up 25 wins and a berth in the Conference USA championship game. The Golden Hurricane eventually won the inaugural College Basketball Invitational Championship and that postseason appearance was followed by back-to-back National Invitation Tournament showings.

Prior to his time with the Golden Hurricane, Ballard was an assistant at his alma mater Colgate University (2004-07). During his time as a student-athlete at Colgate,

Ballard won the prestigious ECAC Merit Medal Award twice, becoming only the third player in Colgate history to do so. He twice earned Patriot League Academic Honor Roll recognition and was given the title of the team's best defensive player by the coaching staff during his senior season. Ballard also served as a captain during his senior season.

An Atlanta native, Ballard graduated from Colgate in 2003 with a bachelor's degree in English and a minor in religion. He has a son, Khalif Jamal

COLLEGIATE COACHING HISTORY

YEAR	TEAM	TITLE	HC RECORD	POSTSEASON NOTES
2004-2007	Colgate	Assistant		
2008-12	Tulsa	Assistant		Three postseason berths (CBI Finals, NIT 2nd Round)
2012-15	VCU	Assistant		Three NCAA Tournament berths/Advanced to 2nd round in 2013
2015-16	Illinois State	Assistant		N/A
2016-17	Pittsburgh	Assistant		N/A
2017-18	VCU	Assistant		N/A
2018-19	FIU	Head Coach	20-14 (10-8 C-USA)	CIT Tournament Second Round
2019-20* (COVID)	FIU	Head Coach	19-13 (9-9 C-USA)	Final remaining games were cancelled due to COVID-19*
2020-21	FIU	Head Coach	9-17 (2-15 C-USA)	N/A
2021-22	FIU	Head Coach	15-17 (5-13 C-USA)	C-USA First Round
2022-23	FIU	Head Coach	14-17 (8-12 C-USA)	TBD
Total			77-78 (34-57 C-USA)	

0

NICK GUADARRAMA



1

DASHON GITTENS



Gr. | Forward • 6-5, 250
Newington, Conn.
Perkiomen School
New Hampshire

OTHER NOTABLES

2022-23

10+ Points 6x
5+ Assists 2x
2+ 3PF 7x
5+ Rebounds 7x

(Career/Season Highs)

Points

Career 34 vs. UMBC (1/10/21)
Season 19 vs. UAB (1/7/23)

Field Goals

Career 11 (3x), vs. Albany (1/8/22)
Season 7 vs. UAB (1/7/23)

Field Goal Attempts

Career 20 vs. UMBC (1/10/21)
Season 11 vs. UAB (1/7/23)

3-Point Field Goals

Career 5 (4x), last vs. UAB (1/7/23)
Season 5 vs. UAB (1/7/23)

3-Point Field Goal Attempts

Career 9 vs. Binghamton (3/6/22)
Season 8 vs. UAB (1/7/23)

Free Throws Made

Career 8 (2x), vs. Stony Brook (1/17/21)
Season 1 vs. Bryant (11/19/22)

Rebounds

Career 18 vs. Curry (11/5/19)
Season 9 vs. Stony Brook (11/23/22)

Assists

Career 6 (3x), vs. Stony Brook (1/16/21)
Season 5 (2x), vs. Stony Brook (11/23/22)

Blocks

Career 3 at UMass Lowell (2/20/21)
Season 2 (3x), at UTEP (1/19/23)

Steals

Career 4 at UMass Lowell (2/20/21)
Season 3 (3x), vs. Charlotte (1/5/23)



Fr. | Guard • 6-3
Hartford, Conn.
Putnam Science Academy

OTHER NOTABLES

2022-23

10+ Points 10x
5+ Assists -
2+ 3PF 4x
5+ Rebounds 3x

(Career/Season Highs)

Points

Career 17 vs. UTEP (2/23/23)
Season 17 vs. UTEP (2/23/23)

Field Goals

Career 6 (3x), vs. UTEP (2/23/23)
Season 6 (3x), vs. UTEP (2/23/23)

Field Goal Attempts

Career 11 vs. Eastern Mich. (11/30/22)
Season 11 vs. Eastern Mich. (11/30/22)

3-Point Field Goals

Career 3 vs. Incarnate Word (12/21/22)
Season 3 vs. Incarnate Word (12/21/22)

3-Point Field Goal Attempts

Career 7 at FGCU (12/4/22)
Season 7 at FGCU (12/4/22)

Free Throws Made

Career 4 (2x), last vs. UAB (1/7/23)
Season 4 (2x), last vs. UAB (1/7/23)

Rebounds

Career 6 vs. UAB (1/7/23)
Season 6 vs. UAB (1/7/23)

Assists

Career 3 (3x), at North Texas (12/31/22)
Season 3 (3x), at North Texas (12/31/22)

Blocks

Career 1 (3x), vs. Eastern Mich. (11/30/22)
Season 1 (3x), vs. Eastern Mich. (11/30/22)

Steals

Career 5 vs. UTEP (2/23/23)
Season 5 vs. UTEP (2/23/23)

Opponent	Date	GS	MIN	Total		3-Pointers		Free throws		Rebounds			PF	A	TO	BLK	STL	PTS	AVG		
				FG-FGA	PCT	3FG-3FGA	PCT	FT-FTA	PCT	OFF	DEF	TOT								AVG	
Houston Christian	11/07/2022	*	24:00	1-8	.125	0-3	.000	0-0	.000	4	0	4	4.0	0	2	1	0	0	2.0		
Fla. National	11/10/2022	*	17:22	3-6	.500	0-3	.000	0-0	.000	1	6	7	5.5	2	4	1	0	2	6.4		
at NC State	11/15/2022	*	22:39	2-4	.500	1-2	.500	0-0	.000	0	1	1	4.0	3	2	2	0	2	5.4		
Bryant	11/19/2022	*	23:22	1-3	.333	1-2	.500	1-3	.333	1	2	3	3.8	4	5	3	0	1	4.4		
Stony Brook	11/23/2022	*	25:58	3-8	.375	3-7	.429	0-0	.000	0	9	9	4.8	2	5	0	0	2	9.2		
Eastern Mich.	11/30/2022	*	26:25	3-7	.429	0-2	.000	0-0	.000	1	5	6	5.0	0	2	3	0	2	6.5		
at FGCU	12/04/2022	*	12:44	1-5	.200	1-3	.333	0-0	.000	0	4	4	4.9	2	1	2	0	0	3.0		
at Howard	12/13/2022	*	20:12	1-6	.167	0-3	.000	1-3	.333	1	1	2	4.5	2	2	1	0	3	3.4		
at Fla. Atlantic	12/17/2022	*	24:53	3-7	.429	1-2	.500	1-2	.500	1	3	4	4.4	2	1	4	0	3	8.5		
UW	12/21/2022	*	20:34	2-5	.400	1-4	.250	0-0	.000	1	2	3	4.3	2	0	4	1	0	5.1		
Florida Col.	12/29/2022	*	21:59	1-5	.200	0-2	.000	2-2	1.000	2	5	7	4.5	4	2	1	1	0	4.0		
at North Texas	12/31/2022	*	31:04	2-5	.400	1-2	.500	1-2	.500	1	4	5	4.6	2	1	0	2	0	6.1		
Charlotte	01/05/2023	*	24:59	3-9	.333	0-5	.000	0-0	.000	2	2	4	4.5	2	1	0	0	3	6.2		
UAB	01/07/2023	*	36:21	7-11	.636	5-8	.625	0-0	.000	1	4	5	4.6	3	2	2	0	1	19.6		
Fla. Atlantic	01/11/2023	*	41:40	5-10	.500	2-3	.667	2-2	1.000	1	1	2	4.4	3	3	4	0	0	14.7		
at Western Ky.	01/14/2023	*	33:32	4-12	.333	1-6	.167	1-2	.500	1	3	4	4.4	4	3	1	0	2	10.6		
North Texas	01/16/2023	*	27:24	5-7	.714	2-3	.667	3-3	1.000	0	2	2	4.2	1	0	3	2	0	15.9		
at UTEP	01/19/2023	*	32:14	4-9	.444	2-5	.400	2-2	1.000	1	1	2	4.1	2	1	3	2	0	12.6		
at UTSA	01/21/2023	*	22:54	1-8	.125	0-4	.000	0-0	.000	0	2	2	4.0	4	3	0	1	0	2.3		
Western Ky.	01/26/2023	*	21:13	2-5	.400	1-3	.333	0-0	.000	1	1	2	3.9	2	2	1	0	0	5.7		
Middle Tenn.	01/28/2023	*	29:04	4-7	.571	4-7	.571	0-0	.000	1	5	6	4.0	3	0	2	0	1	12.7		
at Charlotte	02/02/2023	*	23:28	2-5	.400	2-4	.500	0-0	.000	2	3	5	4.0	2	0	1	0	0	6.7		
at UAB	02/04/2023	*	26:44	2-9	.222	2-6	.333	0-1	.000	0	3	3	4.0	2	3	1	0	1	6.7		
Louisiana Tech	02/09/2023	*	25:00	3-5	.600	2-3	.667	0-0	.000	1	7	8	4.2	2	0	4	1	0	8.7		
Totals			24	615:44	65-166	.392	32-92	.348	14-22	.636	24	76	100	4.2	55	45	44	10	23	176	7.3

Player Averages

Games Played	Minutes/ game	Points/ game	FG Pct	3FG Pct	FT Pct	Rebounds/ game	Assists/ game	Turnovers/ game	Assist/Turnover ratio	Steals/ game	Blocks/ game
24	25.7	7.3	39.2	34.8	63.6	4.2	1.9	1.8	1.0	1.0	0.4

Opponent	Date	GS	Total			3-Pointers		Free throws		Rebounds			PF	A	TO	BLK	STL	PTS	AVG	
			FG-FGA	PCT	3FG-3FGA	PCT	FT-FTA	PCT	OFF	DEF	TOT	AVG								
Houston Christian	11/07/2022	*	10:16	1-3	.333	0-0	.000	0-0	.000	1	1	2	2.0	0	0	3	0	1	2	2.0
Fla. National	11/10/2022	*	21:58	2-3	.667	1-1	1.000	0-0	.000	0	1	1	1.5	1	3	2	0	0	5	3.5
at NC State	11/15/2022	*	21:51	3-6	.500	1-2	.500	0-0	.000	0	3	3	2.0	2	1	1	1	0	7	4.7
Bryant	11/19/2022	*	26:58	5-10	.500	2-5	.400	4-5	.800	2	2	4	2.5	1	1	1	1	2	16	7.5
Stony Brook	11/23/2022	*	15:04	2-3	.667	1-2	.500	0-0	.000	0	2	2	2.4	4	2	1	0	0	5	7.0
Eastern Wash.	11/27/2022	*	21:50	4-7	.571	1-2	.500	2-3	.667	0	0	0	2.0	4	2	2	0	2	11	7.7
Eastern Mich.	11/30/2022	*	27:13	6-11	.545	0-2	.000	2-6	.333	2	3	5	2.4	3	0	1	1	2	14	8.6
at FGCU	12/04/2022	*	27:45	5-10	.500	2-7	.286	0-2	.000	1	1	2	2.4	3	0	5	0	0	12	9.0
at Howard	12/13/2022	*	17:40	1-5	.200	0-1	.000	0-0	.000	0	2	2	2.3	2	3	1	0	0	2	8.2
at Fla. Atlantic	12/17/2022	*	20:54	1-6	.167	0-1	.000	1-2	.500	0	3	3	2.4	0	1	1	0	0	3	7.7
UIW	12/21/2022	*	26:31	6-8	.750	3-5	.600	0-0	.000	0	2	2	2.4	4	3	2	0	2	15	8.4
Florida Col.	12/29/2022	*	27:33	6-12	.500	0-1	.000	3-3	1.000	1	1	2	2.3	1	2	1	1	1	15	8.9
at North Texas	12/31/2022	*	18:07	1-2	.500	0-0	.000	0-1	.000	0	2	2	2.3	3	3	2	0	2	2	8.4
Charlotte	01/05/2023	*	15:15	1-2	.500	0-1	.000	0-0	.000	0	2	2	2.3	1	0	1	0	1	2	7.9
UAB	01/07/2023	*	32:54	1-4	.250	0-3	.000	4-5	.800	3	3	6	2.5	4	2	2	0	1	6	7.8
North Texas	01/16/2023	*	11:32	0-1	.000	0-0	.000	0-0	.000	0	0	0	2.4	4	1	1	0	0	0	7.3
at UTEP	01/19/2023	*	23:58	4-5	.800	0-0	.000	3-3	1.000	1	1	2	2.4	1	1	0	0	0	11	7.5
at UTSA	01/21/2023	*	20:29	5-9	.556	2-4	.500	0-0	.000	1	1	2	2.3	2	2	0	0	1	12	7.8
Western Ky.	01/26/2023	*	19:26	4-6	.667	1-2	.500	0-0	.000	0	0	0	2.2	0	1	0	1	0	9	7.8
Middle Tenn.	01/28/2023	*	26:06	5-9	.556	1-3	.333	1-2	.500	3	2	5	2.4	0	1	3	0	0	12	8.1
at Charlotte	02/02/2023	*	25:06	1-2	.500	0-0	.000	0-0	.000	0	3	3	2.4	5	1	1	0	2	2	7.8
at UAB	02/04/2023	*	17:59	1-4	.250	0-3	.000	0-0	.000	0	3	3	2.4	2	2	1	1	2	2	7.5
Louisiana Tech	02/09/2023	*	22:09	0-4	.000	0-0	.000	2-2	1.000	1	2	3	2.4	4	2	1	0	0	2	7.3
Rice	02/11/2023	*	12:25	1-3	.333	0-1	.000	0-0	.000	0	1	1	2.4	5	0	1	0	1	2	7.0
at Middle Tenn.	02/18/2023	*	22:50	1-4	.250	0-1	.000	0-0	.000	0	1	1	2.3	1	2	4	0	0	2	6.8
UTEP	02/23/2023	*	31:01	6-8	.750	2-2	1.000	3-5	.600	1	3	4	2.4	2	2	2	0	5	17	7.2
UTSA	02/25/2023	*	17:47	2-6	.333	0-1	.000	0-1	.000	0	1	1	2.3	3	0	1	1	0	4	7.1
at Louisiana Tech	03/02/2023	*	27:58	2-3	.667	1-1	1.000	2-2	1.000	2	2	4	2.4	1	1	1	0	4	7	7.1
at Rice	03/04/2023	*	22:21	1-4	.250	0-0	.000	1-2	.500	2	1	3	2.4	2	2	0	0	1	3	7.0
Totals			18	632:56	78-160 .488	18-51 .353	28-44 .636	21	49	70	2.4	65	41	42	7	29	202	7.0		

Player Averages

Games Played	Minutes/ game	Points/ game	FG Pct	3FG Pct	FT Pct	Rebounds/ game	Assists/ game	Turnovers/ game	Assist/Turnover ratio	Steals/ game	Blocks/ game
29	21.8	7.0	48.8	35.3	63.6	2.4	1.4	1.4	1.0	1.0	0.2

CAREER STATISTICS

SEASON	TEAM	GP-GS	MIN/AVG	FG-FGA	FG%	3FG-3FGA	3FG%	FT-FTA	FT%	OFF	DEF	TOT	AVG	PF-FO	A	TO	BLK	STL	PTS	AVG
2018-19	UNH	26-11	638/24.5	73-161	.453	28-69	.406	29-60	.483	34	105	139	5.3	61-1	40	42	9	24	203	7.8
2019-20	UNH	29-26	914/31.5	135-281	.480	42-113	.372	62-92	.674	69	137	206	7.1	84-2	71	64	10	19	374	12.9
2020-21	UNH	16-16	516/32.3	72-162	.444	23-68	.338	57-68	.838	21	81	102	6.4	37-0	33	35	10	18	224	14.0
2021-22	UNH	25-25	856/34.2	119-276	.431	36-119	.303	43-63	.683	27	103	130	5.2	53-1	68	50	14	25	317	12.7
2022-23	FIU	24-24	616/25.7	65-166	.392	32-92	.348	14-22	.636	24	76	100	4.2	55-0	45	44	10	23	176	7.3
TOTAL FOR FIU		24-24	616/25.7	65-166	.392	32-92	.348	14-22	.636	24	76	100	4.2	55-0	45	44	10	23	176	7.3
TOTAL		120-102	3540/29.5	464-1046	.444	161-461	.349	205-305	.672	175	502	677	5.6	290-4	257	235	53	109	1294	10.8

2

DENVER JONES



So. | Guard • 6-4, 195
New Market, Ala.
Memphis Day HS
Garden City CC

OTHER NOTABLES

2022-23

10+ Points 25x
5+ Assists 1x
2+ 3PGF 17x
5+ Rebounds 10x

(Career/Season Highs)

Points

Career 30 at Rice (3/4/23)

Season 30 at Rice (3/4/23)

Field Goals

Career 10 (2x), vs. Rice (2/11/23)

Season 10 (2x), vs. Rice (2/11/23)

Field Goal Attempts

Career 18 (4x), at Rice (3/4/23)

Season 18 (4x), at Rice (3/4/23)

3-Point Field Goals

Career 7 vs. Southern Miss. (2/3/22)

Season 4 (3x), at Rice (3/4/23)

3-Point Field Goal Attempts

Career 9 at La. Tech (3/2/23)

Season 9 at La. Tech (3/2/23)

Free Throws Made

Career 11 vs. UAB (1/7/23)

Season 11 vs. UAB (1/7/23)

Rebounds

Career 13 at Eastern Mich. (12/11/21)

Season 8 vs. Charlotte (1/5/23)

Assists

Career 6 (2x), vs. Eastern Wash. (11/27/22)

Season 6 (2x), vs. Eastern Wash. (11/27/22)

Blocks

Career 1 (3x), at FGCU (12/4/22)

Season 1 at FGCU (12/4/22)

Steals

Career 4 (6x), vs. La. Tech (2/9/23)

Season 4 (5x), vs. La. Tech (2/9/23)

3

JAVAUNTE HAWKINS



Jr. | Guard • 5-11, 165
Lee's Summit, Mo.
Lee's Summit North
Butler CC

(Career/Season Highs)

Points

Career 22 at Eastern Mich. (12/11/21)

Season 15 vs. Fla. National (11/10/22)

Field Goals

Career 9 at Eastern Mich. (12/11/21)

Season 6 vs. Western Kentucky (1/27/23)

Field Goal Attempts

Career 20 at Eastern Mich. (12/11/21)

Season 12 vs. Fla. National (11/10/22)

3-Point Field Goals

Career 6 (2x), vs. Fla. Memorial (2/1/21)

Season 5 vs. Fla. National (11/10/22)

3-Point Field Goal Attempts

Career 13 vs. Fla. Memorial (2/1/21)

Season 10 vs. Fla. National (11/10/22)

Free Throws Made

Career 3 vs. Bryant (11/19/22)

Season 3 vs. Bryant (11/19/22)

Rebounds

Career 5 at Middle Tenn. (2/18/23)

Season 5 at Middle Tenn. (2/18/23)

Assists

Career 8 vs. Carver (12/21/20)

Season 4 at NC State (11/15/22)

Blocks

Career 1 (4x), vs. Eastern Wash. (11/27/22)

Season 1 vs. Eastern Wash. (11/27/22)

Steals

Career 3 vs. Fla. College (12/29/22)

Season 3 vs. Fla. College (12/29/22)

OTHER NOTABLES

2022-23

10+ Points 8x
5+ Assists -
3+ 3PGF 5x
5+ Rebounds 1x

Opponent	Date	GS	MIN	Total		3-Pointers		Free throws		Rebounds			PF	A	TO	BLK	STL	PTS	AVG		
				FG-FGA	PCT	3FG-3FGA	PCT	FT-FTA	PCT	OFF	DEF	TOT								AVG	
Houston Christian	11/07/2022	*	27:57	7-8	.875	1-1	1.000	8-8	1.000	0	5	5	5.0	0	0	3	0	23	23.0		
Fla. National	11/10/2022	*	19:46	4-8	.500	1-2	.500	3-4	.750	0	2	2	3.5	1	3	1	0	12	17.5		
at NC State	11/15/2022	*	28:07	7-12	.583	2-7	.286	3-5	.600	0	1	1	2.7	0	1	5	0	19	18.0		
Bryant	11/19/2022	*	35:11	9-17	.529	3-7	.429	1-1	1.000	0	6	6	3.5	1	2	2	0	4	22	19.0	
Stony Brook	11/23/2022	*	27:44	10-14	.714	4-7	.571	2-2	1.000	0	3	3	3.4	1	2	1	0	2	26	20.4	
Eastern Wash.	11/27/2022	*	34:16	4-8	.500	1-4	.250	7-7	1.000	1	5	6	3.8	3	6	3	0	1	16	19.7	
at FGCU	12/04/2022	*	29:11	2-8	.250	1-3	.333	1-2	.500	2	3	5	4.0	3	3	3	1	3	6	17.7	
at Howard	12/13/2022	*	35:36	9-16	.563	3-5	.600	0-0	.000	1	1	2	3.8	0	0	4	0	3	21	18.1	
at Fla. Atlantic	12/17/2022	*	31:50	3-9	.333	0-2	.000	6-7	.857	1	2	3	3.7	0	0	6	0	4	12	17.4	
UIW	12/21/2022	*	30:40	5-10	.500	3-6	.500	7-7	1.000	1	3	4	3.7	1	3	2	0	2	20	18.7	
at North Texas	12/31/2022	*	33:17	9-16	.563	3-5	.600	3-4	.750	1	1	2	3.5	3	0	4	0	1	24	18.4	
Charlotte	01/05/2023	*	37:09	7-13	.538	2-6	.333	4-5	.800	0	8	8	3.9	2	3	0	0	0	20	18.2	
UAB	01/07/2023	*	40:37	8-18	.444	2-7	.286	11-11	1.000	3	2	5	4.0	2	4	6	0	3	29	19.2	
Fla. Atlantic	01/11/2023	*	41:59	8-18	.444	2-4	.500	7-8	.875	1	3	4	4.0	1	2	2	0	0	25	19.6	
at Western Ky.	01/14/2023	*	34:20	3-10	.300	2-4	.500	1-2	.500	0	2	2	3.9	4	2	4	0	1	9	18.9	
North Texas	01/16/2023	*	35:29	7-18	.389	1-6	.167	4-7	.571	2	1	3	3.8	0	1	5	0	0	19	18.9	
at UTEP	01/19/2023	*	33:54	5-10	.500	4-8	.500	4-4	1.000	0	2	2	3.7	2	1	4	0	2	18	18.9	
at UTSA	01/21/2023	*	32:25	8-18	.444	2-11	.182	9-9	1.000	2	3	5	3.8	4	1	0	0	1	27	19.3	
Western Ky.	01/26/2023	*	31:47	6-14	.429	3-7	.429	2-2	1.000	1	2	3	3.7	0	3	4	0	2	17	19.2	
Middle Tenn.	01/28/2023	*	31:02	6-15	.400	3-7	.429	6-6	1.000	1	6	7	3.9	1	3	2	0	1	21	19.3	
at Charlotte	02/02/2023	*	35:44	9-16	.563	1-6	.167	3-5	.600	1	3	4	3.9	1	2	3	0	4	22	19.4	
at UAB	02/04/2023	*	37:46	7-13	.538	3-6	.500	5-7	.714	0	4	4	3.9	4	2	4	0	4	22	19.5	
Louisiana Tech	02/09/2023	*	35:03	7-16	.438	0-6	.000	7-11	.636	1	1	2	3.8	2	3	4	0	4	21	19.6	
Rice	02/11/2023	*	32:46	10-14	.714	1-4	.250	6-6	1.000	1	0	1	3.7	5	2	4	0	0	27	19.9	
UTSA	02/25/2023	*	28:18	2-10	.200	1-4	.250	7-7	1.000	1	0	1	3.6	0	2	4	0	2	12	19.6	
at Louisiana Tech	03/02/2023	*	38:15	6-21	.286	2-9	.222	5-6	.833	0	6	6	3.7	2	4	4	0	1	19	19.6	
at Rice	03/04/2023	*	33:22	9-18	.500	4-8	.500	8-9	.889	1	5	6	3.8	0	0	3	0	0	30	20.0	
Totals			27	893:32	177-368	.481	55-152	.362	130-152	.855	22	80	102	3.8	43	55	87	1	49	539	20.0

Player Averages

Games Played	Minutes/ game	Points/ game	FG Pct	3FG Pct	FT Pct	Rebounds/ game	Assists/ game	Turnovers/ game	Assist/Turnover ratio	Steals/ game	Blocks/ game
27	33.1	20.0	48.1	36.2	85.5	3.8	2.0	3.2	0.6	1.8	0.0

CAREER STATISTICS

			Field Goals		3-Point		F-Throws		Rebounds						Scoring				
SEASON TEAM	GP-GS	MIN/AVG	FG-FGA	FG%	3FG-3FGA	3FG%	FT-FTA	FT%	OFF	DEF	TOT	AVG	PF-FO	A	TO	BLK	STL	PTS	AVG
2021-22 FIU	31-7	832/26.8	114-294	.388	49-142	.345	112-125	.896	22	93	115	3.7	45-0	71	52	2	28	389	12.5
2022-23 FIU	27-27	894/33.1	177-368	.481	55-152	.362	130-152	.855	22	80	102	3.8	43-1	55	87	1	49	539	20.0
TOTAL	58-34	1725/29.7	291-662	.440	104-294	.354	242-277	.874	44	173	217	3.7	88-1	126	139	3	77	928	16.0

Opponent	Date	GS	MIN	Total		3-Pointers		Free throws		Rebounds			PF	A	TO	BLK	STL	PTS	AVG	
				FG-FGA	PCT	3FG-3FGA	PCT	FT-FTA	PCT	OFF	DEF	TOT								AVG
Houston Christian	11/07/2022	*	27:03	5-11	.455	1-4	.250	0-0	.000	0	1	1	1.0	1	2	2	0	2	11	11.0
Fla. National	11/10/2022	*	17:20	5-12	.417	5-10	.500	0-0	.000	0	1	1	1.0	0	3	0	0	1	15	13.0
at NC State	11/15/2022	*	21:29	0-2	.000	0-2	.000	0-0	.000	0	1	1	1.0	0	4	2	0	0	0	8.7
Bryant	11/19/2022	*	29:38	4-11	.364	3-7	.429	3-3	1.000	0	2	2	1.3	1	3	2	0	2	14	10.0
Stony Brook	11/23/2022	*	17:28	3-9	.333	3-8	.375	0-0	.000	0	3	3	1.6	0	1	0	0	2	9	9.8
Eastern Wash.	11/27/2022	*	29:07	4-7	.571	3-5	.600	0-0	.000	1	1	2	1.7	1	0	3	1	1	11	10.0
Eastern Mich.	11/30/2022	*	31:17	4-11	.364	1-5	.200	0-0	.000	0	2	2	1.7	0	2	0	0	2	9	9.9
at FGCU	12/04/2022	*	22:56	1-6	.167	0-4	.000	0-0	.000	0	3	3	1.9	1	1	1	0	0	2	8.9
at Howard	12/13/2022	*	23:37	1-6	.167	1-5	.200	2-2	1.000	2	2	4	2.1	2	1	1	0	1	5	8.4
at Fla. Atlantic	12/17/2022	*	13:54	2-4	.500	0-2	.000	0-0	.000	0	1	1	2.0	0	1	0	0	0	4	8.0
UIW	12/21/2022	*	09:46	0-3	.000	0-3	.000	0-0	.000	1	1	2	2.0	2	1	2	0	0	0	7.3
Florida Col.	12/29/2022	*	24:02	3-9	.333	2-7	.286	2-2	1.000	0	3	3	2.1	2	3	1	0	3	10	7.5
at North Texas	12/31/2022	*	11:01	0-3	.000	0-1	.000	0-0	.000	0	0	0	1.9	0	0	0	0	0	0	6.9
Charlotte	01/05/2023	*	15:01	1-2	.500	1-2	.500	0-0	.000	0	0	0	1.8	0	2	0	0	0	3	6.6
UAB	01/07/2023	*	15:20	2-6	.333	2-4	.500	0-0	.000	0	1	1	1.7	1	1	0	0	1	6	6.6
Fla. Atlantic	01/11/2023	*	18:07	2-5	.400	0-2	.000	1-1	1.000	0	3	3	1.8	1	0	0	0	0	5	6.5
at Western Ky.	01/14/2023	*	20:00	0-3	.000	0-2	.000	0-0	.000	1	1	2	1.8	2	0	0	0	1	0	6.1
North Texas	01/16/2023	*	18:28	0-2	.000	0-1	.000	2-2	1.000	0	2	2	1.8	0	2	0	0	0	2	5.9
at UTEP	01/19/2023	*	22:42	2-6	.333	1-4	.250	0-0	.000	0	1	1	1.8	1	2	1	0	1	5	5.8
at UTSA	01/21/2023	*	13:18	2-4	.500	2-3	.667	0-0	.000	0	0	0	1.7	3	0	1	0	1	6	5.9
Western Ky.	01/26/2023	*	17:54	6-8	.750	2-3	.667	0-0	.000	0	2	2	1.7	3	1	0	0	0	14	6.2
Middle Tenn.	01/28/2023	*	19:38	4-6	.667	2-3	.667	2-2	1.000	1	0	1	1.7	1	2	3	0	1	12	6.5
at Charlotte	02/02/2023	*	18:50	0-2	.000	0-1	.000	2-2	1.000	0	3	3	1.7	0	0	2	0	0	2	6.3
at UAB	02/04/2023	*	15:44	0-4	.000	0-3	.000	0-0	.000	1	0	1	1.7	1	1	0	0	3	0	6.0
Louisiana Tech	02/09/2023	*	14:40	1-5	.200	0-4	.000	0-0	.000	2	1	3	1.8	2	1	1	0	0	2	5.9
Rice	02/11/2023	*	20:09	3-7	.429	1-3	.333	0-0	.000	0	2	2	1.8	1	3	0	0	0	7	5.9
at Middle Tenn.	02/18/2023	*	24:47	4-8	.500	3-5	.600	0-0	.000	1	4	5	1.9	2	1	4	0	3	11	6.1
UTEP	02/23/2023	*	23:27	0-6	.000	0-4	.000	4-4	1.000	0	2	2	1.9	2	4	1	0	2	4	6.0
UTSA	02/25/2023	*	14:31	2-3	.667	2-3	.667	2-2	1.000	1	0	1	1.9	2	1	1	0	1	8	6.1
at Louisiana Tech	03/02/2023	*	15:31	0-4	.000	0-0	.000	0-0	.000	0	0	0	1.8	0	1	0	0	0	0	5.9
at Rice	03/04/2023	*	13:58	2-5	.400	1-3	.333	2-2	1.000	0	3	3	1.8	0	1	0	0	0	7	5.9
Totals			9 602:36	63-180	.350	36-113	.319	22-22	1.000	11	46	57	1.8	32	43	30	1	28	184	5.5

4

ARTURO DEAN



11

JAYDEN BREWER



Fr. | Guard • 5-11

Miami, Fla.

Putnam Science Academy

OTHER NOTABLES

2022-23

10+ Points	22x
3+ Steals	13x
2+ 3PF	1x
5+ Rebounds	12x

(Career/Season Highs)

Points

Career 19 vs. Houston Christian (11/7/22)

Season 19 vs. Houston Christian (11/7/22)

Field Goals

Career 9 vs. Houston Christian (11/7/22)

Season 9 vs. Houston Christian (11/7/22)

Field Goal Attempts

Career 19 at Middle Tenn. (2/18/23)

Season 19 at Middle Tenn. (2/18/23)

3-Point Field Goals

Career 2 (2x), at Western Kentucky (1/14/23)

Season 2 (2x), at Western Kentucky (1/14/23)

3-Point Field Goal Attempts

Career 4 vs. Stony Brook (11/23/22)

Season 4 vs. Stony Brook (11/23/22)

Free Throws Made

Career 5 at La. Tech (3/2/23)

Season 5 at La. Tech (3/2/23)

Rebounds

Career 9 at Western Kentucky (1/14/23)

Season 9 at Western Kentucky (1/14/23)

Assists

Career 10 at Rice (3/4/23)

Season 10 at Rice (3/4/23)

Blocks

Career 2 at UTEP (1/19/23)

Season 2 at UTEP (1/19/23)

Steals

Career 5 (3x), vs. La. Tech (2/9/23)

Season 5 (3x), vs. La. Tech (2/9/23)



Fr. | Guard • 6-6

Indianapolis, Ind.

Combine Prep

OTHER NOTABLES

2022-23

10+ Points	3x
5+ Assists	-
3+ 3PF	-
5+ Rebounds	1x

(Career/Season Highs)

Points

Career 22 vs. UTEP (2/23/23)

Season 22 vs. UTEP (2/23/23)

Field Goals

Career 10 vs. UTEP (2/23/23)

Season 10 vs. UTEP (2/23/23)

Field Goal Attempts

Career 13 vs. UTEP (2/23/23)

Season 13 vs. UTEP (2/23/23)

3-Point Field Goals

Career --

Season --

3-Point Field Goal Attempts

Career 1 (3x), vs. UTEP (2/23/23)

Season 1 (3x), vs. UTEP (2/23/23)

Free Throws Made

Career 4 at Rice (3/4/23)

Season 4 at Rice (3/4/23)

Rebounds

Career 4 vs. UTEP (2/23/23)

Season 4 vs. UTEP (2/23/23)

Assists

Career 1 (2x), vs. Stony Brook (11/23/22)

Season 1 (2x), vs. Stony Brook (11/23/22)

Blocks

Career 2 vs. UTEP (2/23/23)

Season 2 vs. UTEP (2/23/23)

Steals

Career 2 vs. Fla. National (11/10/22)

Season 2 vs. Fla. National (11/10/22)

Opponent	Date	GS	MIN	Total		3-Pointers		Free throws		Rebounds		PF	A	TO	BLK	STL	PTS	AVG			
				FG-FA	PCT	3FG-3FA	PCT	FT-FTA	PCT	OFF	DEF								TOT	AVG	
Houston Christian	11/07/2022		28:10	9-15	.600	1-3	.333	0-0	.000	0	6	6	6	0	2	3	1	5	19	19.0	
Fla. National	11/10/2022		22:09	5-8	.625	2-2	1.000	2-4	.500	1	3	4	5	0	2	4	0	2	14	16.5	
at NC State	11/15/2022		17:45	3-10	.300	0-0	.000	0-0	.000	2	2	4	4	7	3	2	4	0	6	13.0	
Bryant	11/19/2022		25:59	5-10	.500	1-3	.333	3-5	.600	0	4	4	4	5	4	0	2	14	13.3		
Stony Brook	11/23/2022		23:51	4-8	.500	0-4	.000	4-4	1.000	0	4	5	4	6	2	5	3	0	2	12	13.0
Eastern Wash.	11/27/2022		24:57	7-10	.700	0-1	.000	3-3	1.000	0	3	3	4	3	2	6	0	3	17	13.7	
Eastern Mich.	11/30/2022		28:15	7-14	.500	0-3	.000	0-0	.000	1	0	1	3	9	2	2	4	0	1	14	13.7
at FGCU	12/04/2022		28:41	4-13	.308	0-1	.000	0-0	.000	1	2	3	3	8	3	1	1	0	2	8	13.0
at Howard	12/13/2022		21:58	4-10	.400	0-2	.000	0-0	.000	2	4	6	4	0	1	1	4	0	2	8	12.4
at Fla. Atlantic	12/17/2022	*	31:16	4-9	.444	0-1	.000	0-1	.000	1	2	3	3	9	1	2	3	0	3	8	12.0
UIW	12/21/2022	*	26:22	6-14	.429	0-2	.000	0-1	.000	1	1	2	3	7	0	4	3	0	2	12	12.0
Florida Col.	12/29/2022	*	31:59	6-11	.545	0-3	.000	1-4	.250	1	5	6	3	9	4	4	4	0	0	13	12.1
at North Texas	12/31/2022	*	30:00	4-8	.500	0-0	.000	1-2	.500	2	3	5	4	0	4	3	1	0	0	9	11.8
Charlotte	01/05/2023	*	30:36	7-13	.538	0-1	.000	1-2	.500	1	0	1	3	8	0	0	3	1	2	15	12.1
UAB	01/07/2023	*	35:42	6-14	.429	1-3	.333	3-6	.500	2	2	4	3	8	0	4	5	0	4	16	12.3
Fla. Atlantic	01/11/2023	*	37:53	4-16	.250	1-3	.333	1-1	1.000	0	4	4	3	8	3	4	1	1	4	10	12.2
at Western Ky.	01/14/2023	*	34:58	7-14	.500	2-5	.400	2-4	.500	3	6	9	4	1	1	3	2	1	5	18	12.5
North Texas	01/16/2023	*	23:53	3-7	1.000	0-0	.000	1-4	.250	2	4	6	4	2	5	3	5	0	2	7	12.2
at UTEP	01/19/2023	*	26:55	3-7	.429	0-1	.000	1-2	.500	1	2	3	4	2	1	2	2	1	7	11.9	
at UTSA	01/21/2023	*	34:17	3-8	.375	1-3	.333	1-2	.500	1	3	4	4	2	3	6	3	1	4	8	11.8
Western Ky.	01/26/2023	*	31:08	6-11	.545	1-3	.333	2-3	.667	2	4	6	4	2	3	6	2	0	3	15	11.9
Middle Tenn.	01/28/2023	*	33:00	2-6	.333	0-0	.000	2-3	.667	2	4	6	4	3	4	7	7	0	4	6	11.6
at Charlotte	02/02/2023	*	30:16	5-10	.500	0-0	.000	2-3	.667	0	3	3	4	3	4	2	0	0	12	11.7	
at UAB	02/04/2023	*	33:28	6-15	.400	0-0	.000	3-6	.500	1	2	3	4	2	4	6	4	0	4	15	11.8
Louisiana Tech	02/09/2023	*	30:22	4-9	.444	0-1	.000	2-2	1.000	1	4	5	4	2	4	2	4	0	5	10	11.7
Rice	02/11/2023	*	33:32	5-15	.333	0-2	.000	0-0	.000	0	2	2	4	2	1	2	1	0	2	10	11.7
at Middle Tenn.	02/18/2023	*	33:18	5-19	.263	1-4	.250	4-4	1.000	1	4	5	4	2	3	3	1	1	1	15	11.8
UTEP	02/23/2023	*	23:32	5-13	.385	0-2	.000	2-2	1.000	1	2	3	4	1	5	6	3	0	3	12	11.8
UTSA	02/25/2023	*	30:51	4-10	.400	0-0	.000	3-5	.600	0	5	5	4	2	3	7	6	0	1	11	11.8
at Louisiana Tech	03/02/2023	*	34:09	2-10	.200	0-3	.000	5-6	.833	0	2	2	4	1	3	4	3	0	2	9	11.7
at Rice	03/04/2023	*	33:26	3-12	.250	0-1	.000	4-4	1.000	0	3	3	4	1	2	10	1	0	3	10	11.6
Totals			22	912:38	148-345	.429	11-57	.193	53-83	.639	31	95	126	4.1	79	115	97	8	76	360	11.6

Player Averages

Games Played	Minutes/game	Points/game	FG Pct	3FG Pct	FT Pct	Rebounds/game	Assists/game	Turnovers/game	Assist/Turnover ratio	Steals/game	Blocks/game
31	29.4	11.6	42.9	19.3	63.9	4.1	3.7	3.1	1.2	2.5	0.3

CAREER STATISTICS

Field Goals													3-Point		F-Throws		Rebounds		Scoring				
SEASON TEAM	GP-GS	MIN/AVG	FG-FGA	FG%	3FG-3FGA	3FG%	FT-FTA	FT%	OFF DEF	TOT	AVG	PF-FO	A	TO	BLK	STL	PTS	AVG					
2022-23 FIU	31-22	913/29.4	148-345	.429	11-57	.193	53-83	.639	31	95	126	4.1	79-126	115	97	8	76	360	11.6				
TOTAL	31-22	913/29.4	148-345	.429	11-57	.193	53-83	.639	31	95	126	4.1	79-126	115	97	8	76	360	11.6				

CAREER STATISTICS

			Field Goals		3-Point		F-Throws		Rebounds						Scoring				
SEASON TEAM	GP-GS	MIN/AVG	FG-FGA	FG%	3FG-3FGA	3FG%	FT-FTA	FT%	OFF DEF	TOT	AVG	PF-FO	A TO	BLK	STL	PTS	AVG		
2022-23 FIU	18-0	146/8.1	33-53	.623	0-6	.000	13-16	.813	9	22	31	1.7	8-0	5	7	4	6	79	4.4
TOTAL	18-0	146/8.1	33-53	.623	0-6	.000	13-16	.813	9	22	31	1.7	8-0	5	7	4	6	79	4.4



12

DANTE WILCOX



Sr. | Forward • 6-6, 220
West Palm Beach, Fla.
Oxbridge Academy

OTHER NOTABLES

2022-23

10+ Points	-
5+ Assists	-
2+ 3PFG	-
5+ Rebounds	-

(Career/Season Highs)

Points	
Career	10 vs. Central Mich. (12/1/20)
Season	6 vs. Fla. College (12/29/22)
Field Goals	
Career	4 vs. Marshall (1/23/21)
Season	2 vs. Fla. College (12/29/22)
Field Goal Attempts	
Career	6 (3x), at UAB (1/13/22)
Season	3 (2x), vs. Fla. National (11/10/22)
3-Point Field Goals	
Career	--
Season	--
3-Point Field Goal Attempts	
Career	1 (6x)
Season	--
Free Throws Made	
Career	4 (2x), last at La. Tech (3/2/23)
Season	4 at La. Tech (3/2/23)
Rebounds	
Career	8 at Western Ky. (2/28/21)
Season	6 vs. Fla. National (11/10/22)
Assists	
Career	2 (6x)
Season	2 at North Texas (12/31/22)
Blocks	
Career	3 at UAB (1/13/22)
Season	1 (4x), last at La. Tech (3/2/23)
Steals	
Career	2 (4x)
Season	1 vs. Fla. College (12/29/22)

15

DARRYON PRESCOTT



Fr. | Center • 7-0
Philadelphia, Pa.
Math Civics & Sciences

OTHER NOTABLES

2022-23

10+ Points	-
5+ Assists	-
3+ 3PFG	-
5+ Rebounds	-

(Career/Season Highs)

Points	
Career	--
Season	--
Field Goals	
Career	--
Season	--
Field Goal Attempts	
Career	--
Season	--
3-Point Field Goals	
Career	--
Season	--
3-Point Field Goal Attempts	
Career	--
Season	--
Free Throws Made	
Career	--
Season	--
Rebounds	
Career	--
Season	--
Assists	
Career	--
Season	--
Blocks	
Career	--
Season	--
Steals	
Career	--
Season	--

Opponent	Date	GS	MIN	Total FG-FGA	PCT	3-Pointers 3FG-3FGA	PCT	Free throws FT-FTA	PCT	Rebounds OFF DEF TOT AVG	PF	A	TO	BLK	STL	PTS	AVG
Houston Christian	11/07/2022		10:05	0-3	.000	0-0	.000	0-0	.000	2 0 2 2.0	0	1	0	1	0	0	0.0
Fla. National	11/10/2022		10:40	1-3	.333	0-0	.000	0-0	.000	3 3 6 4.0	1	0	0	0	0	2	1.0
at NC State	11/15/2022		07:51	0-0	.000	0-0	.000	0-0	.000	0 0 0 2.7	1	0	1	0	0	0	0.7
Stony Brook	11/23/2022		05:42	0-0	.000	0-0	.000	0-0	.000	0 0 0 2.0	1	0	0	0	0	0	0.5
Eastern Wash.	11/27/2022		01:57	0-2	.000	0-2	.000	0-0	.000	0 0 0 1.6	0	0	0	0	0	0	0.4
at Howard	12/13/2022		02:12	0-1	.000	0-0	.000	0-0	.000	1 0 1 1.5	0	0	1	0	0	0	0.3
UIW	12/21/2022		02:09	0-0	.000	0-0	.000	0-0	.000	0 1 1 1.4	2	0	0	0	0	0	0.3
Florida Col.	12/29/2022		10:32	2-2	1.000	0-0	.000	2-2	1.000	1 1 2 1.5	1	0	1	0	1	6	1.0
at North Texas	12/31/2022		13:43	1-2	.500	0-0	.000	0-0	.000	1 1 2 1.6	4	2	3	0	0	2	1.1
Charlotte	01/05/2023		02:13	0-0	.000	0-0	.000	0-0	.000	0 0 0 1.4	2	0	0	0	0	0	1.0
at UTSA	01/21/2023		01:53	0-0	.000	0-0	.000	0-0	.000	0 0 0 1.3	0	0	0	1	0	0	0.9
at Middle Tenn.	02/18/2023		07:00	0-0	.000	0-0	.000	0-0	.000	0 0 0 1.2	2	0	1	0	0	0	0.8
UTEP	02/23/2023		10:04	1-1	1.000	0-0	.000	0-0	.000	1 0 1 1.2	5	0	2	1	0	2	0.9
UTSA	02/25/2023		04:24	0-0	.000	0-0	.000	0-0	.000	0 0 0 1.1	2	0	0	0	0	0	0.9
at Louisiana Tech	03/02/2023		11:53	0-0	.000	0-0	.000	4-4	1.000	1 2 3 1.2	1	1	2	1	0	4	1.1
at Rice	03/04/2023		16:32	2-3	.667	0-0	.000	0-0	.000	2 1 3 1.3	2	2	1	1	1	4	1.3
Totals		0	118:50	7-17	.412	0-2	.000	6-6	1.000	12 9 21 1.3	24	6	12	5	2	20	1.3

Player Averages

Games Played	Minutes/ game	Points/ game	FG Pct	3FG Pct	FT Pct	Rebounds/ game	Assists/ game	Turnovers/ game	Assist/Turnover ratio	Steals/ game	Blocks/ game
16	7.4	1.3	41.2	0.0	100.0	1.3	0.4	0.8	0.5	0.1	0.3

CAREER STATISTICS

SEASON TEAM															GP-GS		MIN/AVG	Field Goals		FG%	3FG-3FGA		3FG%	F-Throws		FT%	Rebounds		PF-FO	A	TO	BLK	STL	Scoring	
2019-20		FIU		6-0	3-0	37/6.1	3-4	750	0-0	.000	1-3	333	3	5	8	1.3	11-0	0	4	1	0	7	1.2												
2020-21		FIU		25-3	350/14.0	42-71	.592	0-0	.000	15-26	.577	32	56	88	3.5	62-2	10	29	9	6	99	4.0													
2021-22		FIU		32-0	340/10.6	28-53	.528	0-6	.000	4-15	.267	31	47	78	2.4	42-0	20	22	7	12	60	1.9													
2022-23		FIU		16-0	119/7.4	7-17	.412	0-2	.000	6-6	1.000	12	9	21	1.3	24-1	6	12	5	2	20	1.3													
TOTAL		79-3		845/10.7	80-145	.552	0-8	.000	26-50	.520	78	117	195	2.5	139-3	36	67	22	20	186	2.4														

CAREER STATISTICS



20

AUSTIN WILLIAMS



Gr. | Guard • 6-4, 200

Roseland, N.J.

Seton Hall Prep

Hartford

OTHER NOTABLES

2022-23

10+ Points	-
5+ Assists	-
2+ 3PF	-
5+ Rebounds	-

(Career/Season Highs)

Points

Career 34 vs. Vermont (2/14/22)

Season --

Field Goals

Career 13 vs. Vermont (2/14/22)

Season --

Field Goal Attempts

Career 23 at Stony Brook (2/19/22)

Season --

3-Point Field Goals

Career 4 (3x), vs. Vermont (2/14/22)

Season --

3-Point Field Goal Attempts

Career 8 at Stony Brook (2/19/22)

Season --

Free Throws Made

Career 9 vs. UMass Lowell (3/13/21)

Season --

Rebounds

Career 15 vs. Binghamton (2/27/21)

Season --

Assists

Career 7 (4x)

Season --

Blocks

Career 2 (3x), vs. Vermont (2/14/22)

Season --

Steals

Career 5 at UMBC (2/9/22)

Season --

21

JOHN WILLIAMS JR.



Gr. | Guard • 6-4, 190

Augusta, Ga.

T.W. Josey

Glenville State

OTHER NOTABLES

2022-23

10+ Points	9x
5+ Assists	-
3+ 3PF	-
5+ Rebounds	-

(Career/Season Highs)

Points

Career 52 at Frostburg St. (2/8/21)

Season 18 vs. UTSA (2/25/23)

Field Goals

Career 19 at Frostburg St. (2/8/21)

Season 8 vs. Rice (2/11/23)

Field Goal Attempts

Career 28 vs. Salem (WV) (2/21/22)

Season 11 vs. Rice (2/11/23)

3-Point Field Goals

Career 9 at Frostburg St. (2/8/21)

Season 4 vs. UTSA (2/25/23)

3-Point Field Goal Attempts

Career 16 at Wheeling (1/5/22)

Season 5 vs. UTSA (2/25/23)

Free Throws Made

Career 12 vs. Notre Dame (OH) (12/1/21)

Season 4 (2x), vs. Incarnate Word (12/21/22)

Rebounds

Career 14 at Fairmont St. (2/2/22)

Season 4 (5x), vs. UTSA (2/25/23)

Assists

Career 14 vs. Davis & Elkins (1/12/22)

Season 3 vs. Stony Brook (11/23/22)

Blocks

Career 3 (4x)

Season 1 (7x), vs. UTSA (2/25/23)

Steals

Career 4 (2x), at Charleston (WV) (2/23/22)

Season 2 (3x), vs. Eastern Wash. (11/27/22)

Opponent	Date	GS	MIN	FG-FGA	PCT	3FG-3FGA	PCT	Free throws	PCT	Rebounds	PF	A	TO	BLK	STL	PTS	AVG					
Houston Christian	11/07/2022		24:37	5-9	.556	0-2	.000	0-0	.000	0	4	4	4	1	1	1	10	10.0				
Fla. National	11/10/2022		15:14	5-8	.625	0-3	.000	0-2	.000	1	1	2	3	0	2	0	2	10.0				
at NC State	11/15/2022		20:27	6-8	.750	0-1	.000	2-2	1.000	1	3	4	3	2	2	1	14	11.3				
Bryant	11/19/2022		12:47	1-7	.143	1-4	.250	1-2	.500	0	1	1	2	8	1	1	2	9.5				
Stony Brook	11/23/2022		18:25	1-4	.250	0-2	.000	0-0	.000	1	2	3	2	8	2	3	1	2	8.0			
Eastern Wash.	11/27/2022	*	27:22	4-9	.444	1-2	.500	4-4	1.000	1	3	4	3	0	2	2	1	2	13	8.8		
Eastern Mich.	11/30/2022	*	31:03	5-8	.625	0-0	.000	3-6	.500	0	4	4	3	1	0	2	2	1	0	13	9.4	
at FGCU	12/04/2022		15:57	1-7	.143	0-3	.000	0-0	.000	0	2	2	3	0	1	2	0	0	2	8.5		
at Howard	12/13/2022		08:24	0-3	.000	0-1	.000	0-0	.000	0	1	1	2	8	1	0	1	0	0	7.6		
at Fla. Atlantic	12/17/2022		12:54	1-4	.250	0-0	.000	0-0	.000	0	0	0	2	5	1	0	1	0	0	2	7.0	
UIW	12/21/2022		15:08	2-3	.667	0-1	.000	4-8	.500	0	2	2	2	5	1	2	1	0	3	8	7.1	
Florida Col.	12/29/2022		16:21	1-4	.250	0-3	.000	2-4	.500	0	1	1	2	3	0	2	1	0	0	4	6.8	
at North Texas	12/31/2022		10:52	0-3	.000	0-2	.000	1-2	.500	2	0	2	2	3	1	0	2	0	0	1	6.4	
Charlotte	01/05/2023		08:09	0-2	.000	0-1	.000	0-0	.000	0	1	1	2	2	1	0	0	0	1	0	5.9	
UAB	01/07/2023		02:40	0-1	.000	0-0	.000	0-0	.000	1	1	2	2	2	0	0	3	0	0	0	5.5	
Fla. Atlantic	01/11/2023		04:13	0-0	.000	0-0	.000	0-0	.000	0	0	0	2	1	3	0	1	1	0	0	5.2	
at Western Ky.	01/14/2023		09:15	1-5	.200	0-1	.000	0-0	.000	1	2	3	2	1	1	3	1	1	2	5.0		
North Texas	01/16/2023		05:17	0-1	.000	0-1	.000	0-0	.000	0	2	2	2	1	0	0	0	0	0	0	4.7	
at UTEP	01/19/2023		15:27	1-3	.333	1-2	.500	0-0	.000	0	2	2	2	1	2	0	0	0	0	3	4.6	
at UTSA	01/21/2023		04:00	0-1	.000	0-1	.000	0-0	.000	0	0	0	0	2	0	1	0	0	0	0	4.4	
Western Ky.	01/26/2023		05:22	0-1	.000	0-1	.000	0-0	.000	0	0	0	1	9	0	0	0	0	0	0	4.2	
Middle Tenn.	01/28/2023		08:01	1-3	.333	0-1	.000	0-0	.000	0	0	0	1	8	1	0	0	0	1	2	4.1	
at Charlotte	02/02/2023		09:38	0-2	.000	0-1	.000	0-0	.000	0	0	0	1	7	1	0	1	0	0	0	3.9	
at UAB	02/04/2023		02:42	0-1	.000	0-0	.000	0-0	.000	0	0	0	1	7	0	0	1	0	0	0	3.8	
Louisiana Tech	02/09/2023		03:57	0-1	.000	0-1	.000	0-0	.000	0	0	0	1	6	0	0	0	0	0	0	3.6	
Rice	02/11/2023		22:36	8-11	.727	0-2	.000	0-0	.000	0	3	3	1	7	2	1	0	0	0	16	4.1	
at Middle Tenn.	02/18/2023	*	24:48	5-9	.556	0-2	.000	2-2	1.000	0	2	2	1	7	1	1	3	0	1	12	4.4	
UTEP	02/23/2023	*	28:31	5-12	.417	0-2	.000	2-3	.667	0	3	3	1	7	3	1	3	0	1	12	4.6	
UTSA	02/25/2023	*	19:14	7-9	.778	4-5	.800	0-0	.000	0	4	4	1	8	4	0	2	1	0	18	5.1	
at Louisiana Tech	03/02/2023	*	13:52	2-6	.333	0-3	.000	0-0	.000	0	2	2	1	8	0	0	1	0	1	4	5.1	
at Rice	03/04/2023	*	12:08	2-3	.667	0-0	.000	0-0	.000	0	1	1	1	8	2	0	3	0	2	4	5.0	
Totals			7	429	20	64-148	.432	7-48	.146	21-35	.600	8	47	55	1.8	35	23	37	7	19	156	5.0

Player Averages

Games Played	Minutes/ game	Points/ game	FG Pct	3FG Pct	FT Pct	Rebounds/ game	Assists/ game	Turnovers/ game	Assist/Turnover ratio	Steals/ game	Blocks/ game
31	13.8	5.0	43.2	14.6	60.0	1.8	0.7	1.2	0.6	0.6	0.2

CAREER STATISTICS


Field Goals													3-Point			F-Throws			Rebounds			Scoring		
SEASON	TEAM	GP-GS	MIN/AVG	FG-FGA	FG%	3FG-3FGA	3FG%	FT-FTA	FT%	OFF	DEF	TOT	AVG	PF-FO	A	TO	BLK	STL	PTS	AVG				
2017-18	Marist	29-2	483/16.7	68-143	.476	5-31	.161	33-58	.569	11	71	82	2.8	69-1	35	63	4	20	174	6.0				
2018-19	Marist	31-1	508/16.4	55-105	.524	2-5	.400	26-53	.491	21	54	75	2.4	69-1	35	47	4	22	138	4.5				
2020-21	Hart	24-24	768/32.0	125-246	.508	24-73	.329	64-93	.688	27	122	149	6.2	67-1	39	55	9	27	338	14.1				
2021-22	Hart	27-27	883/32.7	163-326	.500	24-78	.308	86-139	.619	20	121	141	5.2	73-6	91	11	34	436	16.1					
TOTAL FOR FIU		0-0	0/0.0	0-0	.000	0-0	.000	0-0	.000	0	0	0	0.0	0-0	0	0	0	0	0	0.0				
TOTAL		111-54	2643/23.8	411-820	.501	55-187	.294	209-343	.609	79	368	447	4.0	278-9	200	256	28	103	1086	9.8				

CAREER STATISTICS

			Field Goals		3-Point		F-Throws		Rebounds						Scoring					
SEASON	TEAM	GP-GS	MIN/AVG	FG-FGA	FG%	3FG-3FGA	3FG%	FT-FTA	FT%	OFF	DEF	TOT	AVG	PF-FO	A	TO	BLK	STL	PTS	AVG
2020-21	Glen	13-13	431/33.1	135-245	.551	42-105	.400	49-66	.742	36	62	98	7.5	30-0	31	36	6	10	361	27.8
2021-22	Glen	28-28	1037/37.0	248-556	.446	66-219	.301	120-168	.714	46	196	242	8.6	73-2	110	107	29	33	682	24.4
2022-23	FIU	31-7	429/13.8	64-148	.432	7-48	.146	21-35	.600	8	47	55	1.8	35-0	23	37	7	19	156	5.0
TOTAL FOR FIU		31-7	429/13.8	64-148	.432	7-48	.146	21-35	.600	8	47	55	1.8	35-0	23	37	7	19	156	5.0
TOTAL		72-48	1897/26.4	447-949	.471	115-372	.309	190-269	.706	90	305	395	5.5	138-2	164	180	42	62	1199	16.7

23

PETAR KRIVOKAPIC



So. | Guard • 6-4, 200
Budva, Montenegro
Miami Prep School

OTHER NOTABLES

2022-23

10+ Points 7x
5+ Assists -
2+ 3PGF 12x
5+ Rebounds 7x

(Career/Season Highs)

Points

Career 25 at La. Tech (3/2/23)
Season 25 at La. Tech (3/2/23)

Field Goals

Career 8 at La. Tech (3/2/23)
Season 8 at La. Tech (3/2/23)

Field Goal Attempts

Career 12 vs. Carver (12/21/20)
Season 10 (2x), last at La. Tech (3/2/23)

3-Point Field Goals

Career 7 at La. Tech (3/2/23)
Season 7 at La. Tech (3/2/23)

3-Point Field Goal Attempts

Career 9 (2x), last at La. Tech (3/2/23)
Season 97 at La. Tech (3/2/23)

Free Throws Made

Career 5 vs. Fla. Memorial (2/1/21)
Season 3 vs. UTSA (2/25/23)

Rebounds

Career 9 vs. FAU (1/11/23)
Season 9 vs. FAU (1/11/23)

Assists

Career 4 vs. St. Thomas (FL) (1/1/22)
Season 2 (2x), at Howard (12/13/22)

Blocks

Career 1 (5x)
Season 1 vs. Fla. College (12/29/22)

Steals

Career 2 (8x), last vs. UTSA (2/25/23)
Season 2 (2x), vs. UTSA (2/25/23)

24

JADEN GRANT



So. | Guard • 5-11
Davie, Fla.
NSU University School

(Career/Season Highs)

Points

Career 6 at Middle Tenn. (2/18/23)
Season 6 at Middle Tenn. (2/18/23)

Field Goals

Career 2 at Middle Tenn. (2/18/23)
Season 2 at Middle Tenn. (2/18/23)

Field Goal Attempts

Career 3 at Middle Tenn. (2/18/23)
Season 3 at Middle Tenn. (2/18/23)

3-Point Field Goals

Career 2 at Middle Tenn. (2/18/23)
Season 2 at Middle Tenn. (2/18/23)

3-Point Field Goal Attempts

Career 3 at Middle Tenn. (2/18/23)
Season 3 at Middle Tenn. (2/18/23)

Free Throws Made

Career 2 vs. Fla. National (11/10/22)
Season 2 vs. Fla. National (11/10/22)

Rebounds

Career 3 vs. Charlotte (1/5/23)
Season 3 vs. Charlotte (1/5/23)

Assists

Career 1 (3x), vs. Western Kentucky (1/27/23)
Season 1 (3x), vs. Western Kentucky (1/27/23)

Blocks

Career 1 vs. Eastern Wash. (11/27/22)
Season 1 vs. Eastern Wash. (11/27/22)

Steals

Career 2 at Middle Tenn. (2/18/23)
Season 2 at Middle Tenn. (2/18/23)

OTHER NOTABLES

2022-23

10+ Points -
5+ Assists -
2+ 3PGF 1x
5+ Rebounds -

Opponent	Date	GS	Total			3-Pointers		Free throws		Rebounds				PF	A	TO	BLK	STL	PTS	AVG	
			FG-FGA	PCT	3FG-3FGA	PCT	FT-FTA	PCT	OFF	DEF	TOT	AVG									
Houston Christian	11/07/2022		14:11	1-3	.333	0-2	.000	0-0	.000	1	3	4	4.0	1	0	1	0	0	2	2.0	
Fla. National	11/10/2022		18:18	3-7	.429	1-5	.200	0-0	.000	0	4	4	4.0	1	2	0	0	0	7	4.5	
at NC State	11/15/2022		15:10	1-3	.333	1-3	.333	0-1	.000	1	0	1	3.0	1	1	3	0	0	3	4.0	
Bryant	11/19/2022		05:01	0-0	.000	0-0	.000	0-0	.000	1	1	2	2.8	2	0	0	0	0	0	3.0	
Stony Brook	11/23/2022		17:44	3-7	.429	3-6	.500	0-0	.000	0	2	2	2.6	2	1	0	0	0	9	4.2	
Eastern Wash.	11/27/2022		15:39	0-1	.000	0-1	.000	0-0	.000	0	4	4	2.8	2	1	0	0	0	0	3.5	
Eastern Mich.	11/30/2022		11:48	0-3	.000	0-3	.000	0-0	.000	0	1	1	2.6	2	0	1	1	0	0	3.0	
at FGCU	12/04/2022		13:11	0-1	.000	0-1	.000	2-2	1.000	0	1	1	2.4	0	0	0	0	0	2	2.9	
at Howard	12/13/2022		24:25	4-9	.444	3-7	.429	2-3	.667	2	3	5	2.7	0	2	1	0	0	13	4.0	
at Fla. Atlantic	12/17/2022		16:36	1-2	.500	0-1	.000	0-0	.000	0	3	3	2.7	1	0	2	0	0	2	3.8	
UIW	12/21/2022		29:50	5-8	.625	4-7	.571	0-0	.000	0	2	2	2.6	1	1	2	0	1	14	4.7	
Florida Col.	12/29/2022	*	29:40	6-10	.600	3-7	.429	0-1	.000	1	5	6	2.9	0	1	0	1	1	15	5.6	
at North Texas	12/31/2022		25:25	3-7	.429	2-4	.500	0-0	.000	0	1	1	2.8	0	0	0	0	0	8	5.8	
Charlotte	01/05/2023		20:35	1-3	.333	1-1	1.000	2-2	1.000	0	4	4	2.9	1	0	2	1	0	5	5.7	
UAB	01/07/2023		16:26	0-3	.000	0-2	.000	0-0	.000	0	3	3	2.9	0	1	1	0	2	0	5.3	
Fla. Atlantic	01/11/2023	*	33:21	2-6	.333	2-5	.400	2-3	.667	2	7	9	3.3	2	0	1	1	0	8	5.5	
at Western Ky.	01/14/2023	*	24:30	1-7	.143	1-5	.200	5-5	1.000	1	3	4	3.3	2	1	1	0	1	8	5.6	
North Texas	01/16/2023	*	33:06	2-5	.400	1-4	.250	3-3	1.000	1	5	6	3.4	1	0	1	0	1	8	5.8	
at UTEP	01/19/2023	*	13:59	1-4	.250	0-3	.000	1-1	1.000	1	2	3	3.4	3	0	1	0	0	3	5.6	
at UTSA	01/21/2023	*	33:29	5-9	.556	4-7	.571	0-0	.000	1	4	5	3.5	0	1	1	0	1	14	6.1	
Western Ky.	01/26/2023	*	25:42	3-8	.375	2-6	.333	0-0	.000	0	1	1	3.4	1	0	2	0	3	8	6.1	
Middle Tenn.	01/28/2023	*	19:28	2-5	.400	2-2	1.000	0-0	.000	0	1	1	3.3	1	0	0	0	0	6	6.1	
at Charlotte	02/02/2023	*	18:15	1-3	.333	1-3	.333	0-0	.000	0	2	2	3.2	3	0	0	0	0	3	6.0	
at UAB	02/04/2023	*	23:27	2-6	.333	1-4	.250	0-0	.000	1	2	3	3.2	1	0	1	0	0	5	6.0	
Louisiana Tech	02/09/2023	*	23:59	2-3	.667	2-3	.667	6-9	.667	0	2	2	3.2	2	0	0	0	1	12	6.2	
Rice	02/11/2023	*	30:28	2-4	.500	2-4	.500	2-3	.667	0	2	2	3.1	1	0	0	0	1	8	6.3	
at Middle Tenn.	02/18/2023	*	26:20	2-6	.333	2-6	.333	0-0	.000	1	5	6	3.2	2	1	1	0	0	6	6.3	
UTEP	02/23/2023	*	11:42	0-1	.000	0-1	.000	2-2	1.000	0	1	1	3.1	2	0	0	0	0	2	6.1	
UTSA	02/25/2023	*	25:53	5-6	.833	4-5	.800	3-3	1.000	1	4	5	3.2	1	1	2	0	2	17	6.5	
at Louisiana Tech	03/02/2023	*	39:08	8-10	.800	7-9	.778	2-4	.500	0	1	1	3.1	0	0	1	0	0	25	7.1	
at Rice	03/04/2023	*	22:05	1-3	.333	1-3	.333	0-0	.000	0	0	0	3.0	0	2	1	0	0	3	7.0	
Totals			17	678:51	67-153	.438	50-120	.417	32-42	.762	15	79	94	3.0	36	16	26	4	14	216	7.0

Player Averages

Games Played	Minutes/ game	Points/ game	FG Pct	3FG Pct	FT Pct	Rebounds/ game	Assists/ game	Turnovers/ game	Assist/Turnover ratio	Steals/ game	Blocks/ game
31	21.9	7.0	43.8	41.7	76.2	3.0	0.5	0.8	0.6	0.5	0.1

CAREER STATISTICS

			Field Goals		3-Point		F-Throws		Rebounds						Scoring				
SEASON TEAM	GP-GS	MIN/AVG	FG-FGA	FG%	3FG-3FGA	3FG%	FT-FTA	FT%	OFF	DEF	TOT	AVG	PF-FO	A	TO	BLK	STL	PTS	AVG
2020-21 FIU	26-1	329/12.6	32-82	.390	22-59	.373	16-22	.727	8	44	52	2.0	27-0	12	26	1	6	102	3.9
2021-22 FIU	32-0	461/14.4	45-116	.388	37-87	.425	22-24	.917	10	54	64	2.0	24-0	25	23	3	16	149	4.7
2022-23 FIU	31-17	679/21.9	67-153	.438	50-120	.417	32-42	.762	15	79	94	3.0	36-0	16	26	4	14	216	7.0
TOTAL	89-18	1469/16.5	144-351	.410	109-266	.410	70-88	.795	33	177	210	2.4	87-0	53	75	8	36	467	5.2

CAREER STATISTICS

Opponent	Date	GS	MIN	Total		3-Pointers		Free throws		Rebounds			PF	A	TO	BLK	STL	PTS	AVG		
				FG-FGA	PCT	3FG-3FGA	PCT	FT-FTA	PCT	OFF	DEF	TOT								AVG	
Fla. National	11/10/2022		08:22	1-2	.500	0-0	.000	2-2	1.000	0	0	0	0	1	0	0	0	4	4.0		
at NC State	11/15/2022		03:25	0-0	.000	0-0	.000	0-0	.000	0	2	2	1.0	0	0	1	0	0	2.0		
Stony Brook	11/23/2022		03:45	0-0	.000	0-0	.000	0-0	.000	0	2	2	1.3	0	1	0	0	0	1.3		
Eastern Wash.	11/27/2022		01:31	1-2	.500	0-1	.000	0-0	.000	0	0	0	1.0	0	0	1	1	1	2.5		
Eastern Mich.	11/30/2022		04:47	0-0	.000	0-0	.000	0-0	.000	0	1	1	1.0	1	0	0	0	0	1.2		
at FGCU	12/04/2022		05:23	0-0	.000	0-0	.000	0-0	.000	0	0	0	0.8	1	0	0	0	1	1.0		
at Howard	12/13/2022		06:56	0-1	.000	0-1	.000	1-2	.500	0	1	1	0.9	1	0	0	0	0	1.0		
at Fla. Atlantic	12/17/2022		13:55	0-0	.000	0-0	.000	0-0	.000	0	0	0	0.8	0	0	1	0	1	0.9		
UIW	12/21/2022		08:24	0-1	.000	0-0	.000	0-0	.000	1	1	2	0.9	1	1	0	0	0	0.8		
Florida Col.	12/29/2022		08:24	0-0	.000	0-0	.000	0-0	.000	0	0	0	0.8	1	0	0	0	0	0.7		
Charlotte	01/05/2023		12:19	0-2	.000	0-0	.000	0-0	.000	0	3	3	1.0	0	1	0	0	1	0.6		
Fla. Atlantic	01/11/2023		00:53	0-0	.000	0-0	.000	0-0	.000	0	0	0	0.9	0	0	0	0	0	0.6		
at Western Ky.	01/14/2023		03:45	0-0	.000	0-0	.000	0-0	.000	0	0	0	0.8	0	0	1	0	1	0.5		
North Texas	01/16/2023		03:25	0-0	.000	0-0	.000	0-0	.000	0	1	1	0.9	1	0	0	0	0	0.5		
at UTEP	01/19/2023		05:17	0-1	.000	0-0	.000	0-0	.000	0	1	1	0.9	0	0	0	0	0	0.5		
Western Ky.	01/26/2023		07:21	0-0	.000	0-0	.000	0-0	.000	0	0	0	0.8	1	1	1	0	1	0.4		
Louisiana Tech	02/09/2023		03:07	0-1	.000	0-0	.000	0-0	.000	0	0	0	0.8	0	0	0	0	0	0.4		
Rice	02/11/2023		06:37	0-2	.000	0-0	.000	0-0	.000	0	3	3	0.9	0	0	0	0	0	0.4		
at Middle Tenn.	02/18/2023		16:05	2-3	.667	2-3	.667	0-0	.000	0	0	0	0.8	2	0	0	2	6	0.7		
UTEP	02/23/2023		12:44	1-2	.500	0-0	.000	0-0	.000	2	0	2	0.9	0	2	0	0	1	2	0.8	
UTSA	02/25/2023		02:40	0-0	.000	0-0	.000	0-0	.000	0	0	0	0.9	0	0	1	0	0	0.7		
at Rice	03/04/2023		01:05	0-0	.000	0-0	.000	0-0	.000	0	0	0	0.8	2	1	0	0	0	0.7		
Totals			0	140:10	5-17	.294	2-5	.400	3-4	.750	3	15	18	0.8	12	7	6	1	9	15	0.7



25

CAMERON WILSON



So. | Guard • 6-0

Conyers, Ga.

Rockdale County

Scotland Campus Prep

OTHER NOTABLES

2022-23

10+ Points	-
5+ Assists	-
2+ 3PGF	-
5+ Rebounds	-

(Career/Season Highs)

Points	
Career	--
Season	--
Field Goals	
Career	--
Season	--
Field Goal Attempts	
Career	1 (2x), vs. Stony Brook (11/23/22)
Season	1 (2x), vs. Stony Brook (11/23/22)
3-Point Field Goals	
Career	--
Season	--
3-Point Field Goal Attempts	
Career	--
Season	--
Free Throws Made	
Career	--
Season	--
Rebounds	
Career	1 at NC State (11/15/22)
Season	1 at NC State (11/15/22)
Assists	
Career	1 vs. Fla. National (11/10/22)
Season	1 vs. Fla. National (11/10/22)
Blocks	
Career	--
Season	--
Steals	
Career	1 vs. Stony Brook (11/23/22)
Season	1 vs. Stony Brook (11/23/22)

33

MOHAMED SANOGO



So. | Forward • 6-9, 200

Pittsfield, Mass.

Putnam Science Academy

OTHER NOTABLES

2022-23

10+ Points	6x
5+ Assists	-
2+ Blocks	9x
5+ Rebounds	10x

(Career/Season Highs)

Points	
Career	23 at FGCU (12/4/22)
Season	23 at FGCU (12/4/22)
Field Goals	
Career	9 (2x), at UAB (2/4/23)
Season	9 (2x), at UAB (2/4/23)
Field Goal Attempts	
Career	11 at UAB (2/4/23)
Season	11 at UAB (2/4/23)
3-Point Field Goals	
Career	--
Season	--
3-Point Field Goal Attempts	
Career	1 vs. Eastern Wash. (11/27/22)
Season	1 vs. Eastern Wash. (11/27/22)
Free Throws Made	
Career	5 (2x), at FGCU (12/4/22)
Season	5 (2x), at FGCU (12/4/22)
Rebounds	
Career	8 at FGCU (12/4/22)
Season	8 at FGCU (12/4/22)
Assists	
Career	3 (2x), vs. UAB (1/7/23)
Season	3 (2x), vs. UAB (1/7/23)
Blocks	
Career	3 vs. UTEP (2/23/23)
Season	3 vs. UTEP (2/23/23)
Steals	
Career	3 at La. Tech (3/2/23)
Season	3 at La. Tech (3/2/23)

Opponent	Date	GS	MIN	Total		3-Pointers		Free throws		Rebounds			PF	A	TO	BLK	STL	PTS	AVG
				FG-FGA	PCT	3FG-3FGA	PCT	FT-FTA	PCT	OFF	DEF	TOT							
Fla. National	11/10/2022		05:16	0-1	.000	0-0	.000	0-0	.000	0	0	0	0	0	1	0	0	0	0.0
at NC State	11/15/2022		03:02	0-0	.000	0-0	.000	0-0	.000	0	1	1	0.5	0	0	0	0	0	0.0
Stony Brook	11/23/2022		03:45	0-1	.000	0-1	.000	0-0	.000	0	0	0	0.3	1	0	0	1	0	0.0
at Fla. Atlantic	12/17/2022		01:01	0-0	.000	0-0	.000	0-0	.000	0	0	0	0.3	0	0	0	0	0	0.0
Totals		0	13:04	0-2	.000	0-1	.000	0-0	.000	0	1	1	0.3	1	1	0	0	1	0.0

Player Averages

Games Played	Minutes/ game	Points/ game	FG Pct	3FG Pct	FT Pct	Rebounds/ game	Assists/ game	Turnovers/ game	Assist/Turnover ratio	Steals/ game	Blocks/ game
4	3.3	0.0	0.0	0.0	0.0	0.3	0.3	0.0	1.0	0.3	0.0

Opponent	Date	GS	MIN	Total		3-Pointers		Free throws		Rebounds			PF	A	TO	BLK	STL	PTS	AVG	
				FG-FGA	PCT	3FG-3FGA	PCT	FT-FTA	PCT	OFF	DEF	TOT								AVG
Houston Christian	11/07/2022		11:52	2-2	1.000	0-0	.000	0-2	.000	1	0	1	1.0	3	2	1	2	1	4.0	
Fla. National	11/10/2022		13:56	3-4	.750	0-0	.000	2-4	.500	1	3	4	2.5	2	1	2	2	0	8.6	
at NC State	11/15/2022		18:12	4-5	.800	0-0	.000	1-5	.200	0	4	4	3.0	3	0	1	0	1	9.7	
Bryant	11/19/2022		14:33	0-0	.000	0-0	.000	1-2	.500	1	2	3	3.0	4	1	3	0	1	5.5	
Stony Brook	11/23/2022		15:05	0-3	.000	0-0	.000	0-0	.000	0	1	1	2.6	4	1	3	2	0	0.4	
Eastern Wash.	11/27/2022		22:21	4-6	.667	0-1	.000	3-4	.750	0	3	3	2.7	0	0	1	0	0	11.5	
Eastern Mich.	11/30/2022		19:33	2-2	1.000	0-0	.000	5-10	.500	2	2	4	2.9	1	0	1	1	0	9.6	
at FGCU	12/04/2022		30:00	9-10	.900	0-0	.000	5-6	.833	5	3	8	3.5	2	1	0	2	1	23.8	
at Howard	12/13/2022		15:39	2-4	.500	0-0	.000	0-0	.000	1	3	4	3.6	2	1	1	0	0	4.7	
at Fla. Atlantic	12/17/2022		14:27	5-7	.714	0-0	.000	1-1	1.000	0	4	4	3.6	4	0	1	0	0	11.8	
UIW	12/21/2022	*	27:20	2-2	1.000	0-0	.000	1-3	.333	1	2	3	3.5	3	3	0	2	1	5.7	
Florida Col.	12/29/2022	*	21:05	0-0	.000	0-0	.000	0-2	.000	0	3	3	3.5	1	0	5	2	1	0.7	
at North Texas	12/31/2022	*	12:08	1-1	1.000	0-0	.000	0-0	.000	1	1	2	3.4	1	0	3	1	0	2.6	
Charlotte	01/05/2023	*	25:59	3-3	1.000	0-0	.000	3-3	1.000	0	5	5	3.5	1	0	1	0	0	9.6	
UAB	01/07/2023	*	29:09	5-6	.833	0-0	.000	0-1	.000	1	4	5	3.6	2	3	0	2	0	10.7	
Fla. Atlantic	01/11/2023	*	29:52	3-3	1.000	0-0	.000	0-0	.000	0	4	4	3.6	3	1	1	2	1	6.7	
at Western Ky.	01/14/2023	*	26:41	5-8	.625	0-0	.000	0-0	.000	1	2	3	3.6	0	1	1	2	1	10.2	
North Texas	01/16/2023	*	20:48	1-2	.500	0-0	.000	2-2	1.000	0	0	0	3.4	2	0	1	1	0	4.7	
at UTEP	01/19/2023	*	18:36	1-1	1.000	0-0	.000	0-2	.000	0	2	2	3.3	1	0	5	1	1	2.6	
at UTSA	01/21/2023	*	20:16	3-5	.600	0-0	.000	0-0	.000	1	6	7	3.5	2	0	0	2	0	6.7	
Western Ky.	01/26/2023	*	21:51	4-7	.571	0-0	.000	0-0	.000	2	5	7	3.7	1	1	0	1	1	8.6	
Middle Tenn.	01/28/2023	*	19:44	3-5	.600	0-0	.000	1-2	.500	3	3	6	3.8	4	0	1	2	2	7.6	
at Charlotte	02/02/2023	*	18:14	2-4	.500	0-0	.000	0-0	.000	3	2	5	3.8	1	1	1	0	0	4.7	
at UAB	02/04/2023	*	28:28	9-11	.818	0-0	.000	2-3	.667	3	4	7	4.0	1	0	1	0	0	20.2	
Louisiana Tech	02/09/2023	*	23:30	5-5	1.000	0-0	.000	1-3	.333	1	3	4	4.0	1	0	3	1	0	11.4	
Rice	02/11/2023	*	27:05	3-4	.750	0-0	.000	0-0	.000	0	7	7	4.1	1	1	0	2	1	6.7	
at Middle Tenn.	02/18/2023	*	18:51	1-3	.333	0-0	.000	0-0	.000	3	2	5	4.1	4	1	1	1	0	2.7	
UTEP	02/23/2023	*	29:02	3-10	.300	0-0	.000	1-2	.500	2	1	3	4.1	2	2	1	3	0	7.7	
UTSA	02/25/2023	*	20:35	0-4	.000	0-0	.000	2-4	.500	1	3	4	4.1	3	1	2	1	0	2.6	
at Louisiana Tech	03/02/2023	*	24:60	1-2	.500	0-0	.000	0-0	.000	2	0	2	4.0	3	0	2	2	3	2.8	
Totals			19 639:52	86-129	.667	0-1	.000	31-61	.508	36	84	120	4.0	62	22	43	37	15	203	6.8

Player Averages

Games Played	Minutes/ game	Points/ game	FG Pct	3FG Pct	FT Pct	Rebounds/ game	Assists/ game	Turnovers/ game	Assist/Turnover ratio	Steals/ game	Blocks/ game
30	21.3	6.8	66.7	0.0	50.8	4.0	0.7	1.4	0.5	0.5	1.2

CAREER STATISTICS

SEASON	TEAM	GP	GS	MIN	AVG	Field Goals FG-FGA	FG%	3-Point 3FG-3FGA	3FG%	F-Throws FT-FTA	FT%	Rebounds OFF DEF TOT	AVG	PF-FO	A	TO	BLK	STL	PTS	AVG
2022-23	FIU	4-0		13/3.3		0-2	.000	0-1	.000	0-0	.000	0 1 1	0.3	1-0	1	0	0	1	0	0.0
TOTAL	4-0			13/3.3		0-2	.000	0-1	.000	0-0	.000	0 1 1	0.3	1-0	1	0	0	1	0	0.0

CAREER STATISTICS

				Field Goals		3-Point		F-Throws		Rebounds							Scoring			
SEASON/TEAM	GP-GS	MIN	AVG	FG-FGA	FG%	3FG-3FGA	3FG%	FT-FTA	FT%	OFF	DEF	TOT	AVG	PF-FO	A	TO	BLK	STL	PTS	AVG
2021-22	FIU	24-0	161/6.7	14-21	.667	0-0	.000	1-10	.100	8	24	32	1.3	20-1	3	11	5	5	29	1.2
2022-23	FIU	30-19	640/21.3	86-129	.667	0-1	.000	31-61	.508	36	84	120	4.0	62-0	22	43	37	15	203	6.8
TOTAL		54-19	800/14.8	100-150	.667	0-1	.000	32-71	.451	44	108	152	2.8	82-1	25	54	42	20	232	4.3



44

SETH PINKNEY



Jr. | Center • 7-1, 200
Philadelphia, Pa.
Archbishop Wood Catholic
Quinnipiac

OTHER NOTABLES

2022-23

10+ Points	2x
5+ Assists	-
2+ Blocks	13x
5+ Rebounds	3x

(Career/Season Highs)

Points	
Career	16 vs. Manhattan (1/8/21)
Season	15 at Rice (3/4/23)
Field Goals	
Career	7 vs. Manhattan (1/8/21)
Season	6 at Rice (3/4/23)
Field Goal Attempts	
Career	8 vs. Manhattan (1/8/21)
Season	7 at Rice (3/4/23)
3-Point Field Goals	
Career	1 vs. Canisius (2/13/21)
Season	--
3-Point Field Goal Attempts	
Career	1 (3x), vs. Western Ky. (1/22/22)
Season	--
Free Throws Made	
Career	6 at Monmouth (1/16/21)
Season	3 vs. FAU (1/11/23)
Rebounds	
Career	10 vs. Canisius (2/12/21)
Season	6 vs. Fla. National (11/10/22)
Assists	
Career	3 vs. Niagara (1/23/21)
Season	1 (2x), vs. Fla. National (11/10/22)
Blocks	
Career	7 vs. Saint Peter's (3/4/21)
Season	3 at Rice (3/4/23)
Steals	
Career	2 vs. Saint Peter's (3/4/21)
Season	1 (5x), vs. Western Ky. (1/27/23)

Opponent	Date	GS	MIN	Total		3-Pointers		Free throws		Rebounds		PF	A	TO	BLK	STL	PTS	AVG			
				FG-FGA	PCT	3FG-3FGA	PCT	FT-FTA	PCT	OFF	DEF								TOT	AVG	
Houston Christian	11/07/2022	*	18:13	1-2	.500	0-0	.000	0-2	.000	1	2	3	3.0	0	0	3	0	2	2.0		
Fla. National	11/10/2022	*	15:30	1-1	1.000	0-0	.000	2-3	.667	2	4	6	4.5	2	1	0	0	4	3.0		
at NC State	11/15/2022	*	13:52	2-2	1.000	0-0	.000	1-2	.500	0	4	4	4.3	1	1	0	2	1	5.3		
Bryant	11/19/2022	*	24:15	4-4	1.000	0-0	.000	2-2	1.000	0	5	5	4.5	1	0	1	2	0	10	5.3	
Stony Brook	11/23/2022	*	19:13	4-5	.800	0-0	.000	1-1	1.000	2	3	5	4.6	0	1	0	1	1	9	6.0	
Eastern Wash.	11/27/2022	*	18:57	4-5	.800	0-0	.000	1-1	1.000	1	3	4	4.5	4	0	2	0	9	6.5		
Eastern Mich.	11/30/2022	*	17:45	1-1	1.000	0-0	.000	1-2	.500	1	1	2	4.1	3	0	0	0	3	6.0		
at FGCU	12/04/2022	*	07:22	1-1	1.000	0-0	.000	0-0	.000	2	1	3	4.0	1	0	0	0	2	5.5		
at Howard	12/13/2022	*	16:16	1-4	.250	0-0	.000	0-0	.000	0	3	3	3.9	4	0	2	3	0	2	5.1	
at Fla. Atlantic	12/17/2022	*	13:27	0-0	.000	0-0	.000	0-0	.000	0	3	3	3.8	4	0	2	2	0	0	4.6	
Florida Col.	12/29/2022		08:25	1-1	1.000	0-0	.000	0-0	.000	0	2	2	3.6	4	0	1	0	1	2	4.4	
at North Texas	12/31/2022		14:23	1-2	.500	0-0	.000	1-2	.500	2	0	2	3.5	3	0	1	1	0	3	4.3	
Charlotte	01/05/2023		07:45	1-2	.500	0-0	.000	0-0	.000	0	1	1	3.3	4	0	0	1	0	2	4.1	
UAB	01/07/2023		15:51	2-2	1.000	0-0	.000	0-0	.000	0	0	0	3.1	1	1	1	2	1	4	4.1	
Fla. Atlantic	01/11/2023		17:02	1-2	.500	0-0	.000	3-6	.500	1	3	4	3.1	4	0	1	2	0	5	4.1	
at Western Ky.	01/14/2023		12:59	1-3	.333	0-0	.000	0-0	.000	0	0	0	2.9	3	0	0	2	0	2	4.0	
North Texas	01/16/2023		17:28	1-1	1.000	0-0	.000	0-0	.000	0	2	2	2.9	1	0	0	3	0	2	3.9	
at UTEP	01/19/2023		05:40	0-1	.000	0-0	.000	0-0	.000	0	0	0	2.7	4	0	0	0	0	0	3.7	
at UTSA	01/21/2023		16:59	1-3	.333	0-0	.000	0-0	.000	2	1	3	2.7	1	1	0	2	0	2	3.6	
Western Ky.	01/26/2023		18:16	1-1	1.000	0-0	.000	0-0	.000	1	1	2	2.7	3	0	1	1	1	2	3.5	
Middle Tenn.	01/28/2023		13:57	1-1	1.000	0-0	.000	2-2	1.000	0	2	2	2.7	3	0	0	0	0	4	3.5	
at Charlotte	02/02/2023		20:29	3-3	1.000	0-0	.000	0-0	.000	0	4	4	2.7	1	2	0	0	0	6	3.6	
at UAB	02/04/2023		13:43	1-1	1.000	0-0	.000	0-0	.000	0	2	2	2.7	2	0	0	2	0	2	3.6	
Louisiana Tech	02/09/2023		18:13	0-0	.000	0-0	.000	0-1	.000	0	2	2	2.7	2	0	0	2	0	0	3.4	
Rice	02/11/2023		11:29	1-1	1.000	0-0	.000	0-0	.000	2	0	2	2.6	2	0	1	1	0	2	3.4	
at Middle Tenn.	02/18/2023		21:42	2-4	.500	0-0	.000	0-0	.000	0	2	2	2.6	4	0	0	1	0	4	3.4	
UTEP	02/23/2023		05:03	1-2	.500	0-0	.000	0-0	.000	0	0	0	2.5	1	0	0	0	1	2	3.3	
UTSA	02/25/2023	*	15:01	1-1	1.000	0-0	.000	2-2	1.000	1	1	2	2.5	5	0	0	0	2	4	3.4	
at Louisiana Tech	03/02/2023		09:17	1-1	1.000	0-0	.000	2-2	1.000	0	2	2	2.5	5	0	0	0	1	4	3.4	
at Rice	03/04/2023	*	23:18	6-7	.857	0-0	.000	3-5	.600	3	0	3	2.5	4	0	0	3	0	15	3.8	
Totals			12	451:48	46-64	.719	0-0	.000	21-33	.636	21	54	75	2.5	77	7	11	38	9	113	3.8

Player Averages

Games Played	Minutes/game	Points/game	FG Pct	3FG Pct	FT Pct	Rebounds/game	Assists/game	Turnovers/game	Assist/Turnover ratio	Steals/game	Blocks/game
30	15.1	3.8	71.9	0.0	63.6	2.5	0.2	0.4	0.6	0.3	1.3

CAREER STATISTICS

		Field Goals				3-Point		F-Throws		Rebounds				Scoring						
SEASON	TEAM	GP-GS	MIN/AVG	FG-FGA	FG%	3FG-3FGA	3FG%	FT-FTA	FT%	OFF	DEF	TOT	AVG	PF-FO	A	TO	BLK	STL	PTS	AVG
2019-20	QU	30-1	334/11.1	37-50	.740	0-0	.000	17-32	.531	27	61	88	2.9	42-0	3	15	43	2	91	3.0
2020-21	QU	22-21	508/23.1	63-80	.788	1-1	1.000	48-74	.649	30	76	106	4.8	58-3	10	15	51	12	175	8.0
2021-22	FIU	32-32	549/17.1	57-90	.633	0-2	.000	13-30	.433	39	95	134	4.2	63-1	7	22	38	9	127	4.0
2022-23	FIU	30-12	452/15.1	46-64	.719	0-0	.000	21-33	.636	21	54	75	2.5	77-2	7	11	38	9	113	3.8
TOTAL FOR FIU		62-44	1000/16.1	103-154	.669	0-2	.000	34-63	.540	60	149	209	3.4	140-3	14	33	76	18	240	3.9
TOTAL		114-66	1842/16.2	203-284	.715	1-3	.333	99-169	.586	117	286	403	3.5	240-6	27	63	170	32	506	4.4

2022-23 COMBINED STATS



2022-23 FIU Men's Basketball Combined Team Statistics All games

Page 1/1
as of Mar 06, 2023

Game Records

Record	Overall	Home	Away	Neutral
ALL GAMES	14-17	11-7	3-10	0-0
CONFERENCE	8-12	5-5	3-7	0-0
NON-CONFERENCE	6-5	6-2	0-3	0-0

Score by Periods

Team	1st	2nd	OT	TOT
FIU	1099	1137	27	2263
Opponents	1078	1216	29	2323

Team Box Score

No. Player					Total		3-Point		F-Throw		Rebounds												
		GP-GS	MIN	AVG	FG-FGA	FG%	3FG-3FGA	3FG%	FT-FTA	FT%	OFF	DEF	TOT	AVG	PF	DQ	A	TO	BLK	STL	PTS	AVG	
2	JONES, Denver	27-27	893:32	33.1	177-368	.481	55-152	.362	130-152	.855	22	80	102	3.8	43	1	55	87	1	49	539	20.0	
4	DEAN, Arturo	31-22	912:38	29.4	148-345	.429	11-57	.193	53-83	.639	31	95	126	4.1	79	2	115	97	8	76	360	11.6	
0	GUADARRAMA, Nick	24-24	615:44	25.7	65-166	.392	32-92	.348	14-22	.636	24	76	100	4.2	55	0	45	44	10	23	176	7.3	
23	KRIVOKAPIC, Petar	31-17	678:51	21.9	67-153	.438	50-120	.417	32-42	.762	15	79	94	3.0	36	0	16	26	4	14	216	7.0	
1	GITTENS, Dashon	29-18	632:56	21.8	78-160	.488	18-51	.353	28-44	.636	21	49	70	2.4	65	2	41	42	7	29	202	7.0	
33	SANOGO, Mohamed	30-19	639:52	21.3	86-129	.667	0-1	.000	31-61	.508	36	84	120	4.0	62	0	22	43	37	15	203	6.8	
3	HAWKINS, Javaunte	31-9	602:36	19.4	63-180	.350	36-113	.319	22-22	1.000	11	46	57	1.8	32	0	43	30	1	28	184	5.9	
21	WILLIAMS JR., John	31-7	429:20	13.8	64-148	.432	7-48	.146	21-35	.600	8	47	55	1.8	35	0	23	37	7	19	156	5.0	
11	BREWER, Jayden	18-0	145:38	8.1	33-53	.623	0-6	.000	13-16	.813	9	22	31	1.7	8	0	5	7	4	6	79	4.4	
44	PINKNEY, Seth	30-12	451:48	15.1	46-64	.719	0-0	.000	21-33	.636	21	54	75	2.5	77	2	7	11	38	9	113	3.8	
12	WILCOX, Dante	16-0	118:50	7.4	7-17	.412	0-2	.000	6-6	1.000	12	9	21	1.3	24	1	6	12	5	2	20	1.3	
24	GRANT, Jaden	22-0	140:10	6.4	5-17	.294	2-5	.400	3-4	.750	3	15	18	0.8	12	0	7	6	1	9	15	0.7	
25	WILSON, Cameron	4-0	13:04	3.3	0-2	.000	0-1	.000	0-0	.000	0	1	1	0.3	1	0	1	0	0	1	0	0.0	
Team											57	54	111					17					
Total		31	6275		839-1802	.466	211-648	.326	374-520	.719	270	711	981	31.6	529	8	386	459	123	280	2263	73.0	
Opponents		31	6275		818-1843	.444	269-746	.361	418-560	.746	398	771	1169	37.7	480	7	440	511	106	257	2323	74.9	

Team Statistics

	FIU	OPP
Scoring	2263	2323
Points per game	73.0	74.9
Scoring margin	-1.9	-
Field goals-att	839-1802	818-1843
Field goal pct	.466	.444
3 point fg-att	211-648	269-746
3-point FG pct	.326	.361
3-pt FG made per game	6.8	8.7
Free throws-att	374-520	418-560
Free throw pct	.719	.746
F-Throws made per game	12.1	13.5
Rebounds	981	1169
Rebounds per game	31.6	37.7
Rebounding margin	-6.1	-
Assists	386	440
Assists per game	12.5	14.2
Turnovers	459	511
Turnovers per game	14.8	16.5
Turnover margin	+1.7	-
Assist/turnover ratio	0.8	0.9
Steals	280	257
Steals per game	9.0	8.3
Blocks	123	106
Blocks per game	4.0	3.4
Winning streak	1	-
Home win streak	0	-
Attendance	19094	43695
Home games-Avg/Game	18-1061	13-3361
Neutral site-Avg/Game	-	0-0

Team Results

Date	Opponent		Score	Att.
11/07/2022	Houston Christian	W	77-66	1104
11/10/2022	Fla. National	W	95-74	643
11/15/2022	at NC State	L	74-107	9543
11/19/2022	Bryant	L	85-91	573
11/23/2022	Stony Brook	W	83-50	676
11/27/2022	Eastern Wash.	W	90-79	456
11/30/2022	Eastern Mich.	L	68-80	1150
12/04/2022	at FGCU	L	65-74	2033
12/13/2022	at Howard	L	59-71	654
12/17/2022	at Fla. Atlantic	L	53-79	1797
12/21/2022	UIW	W	79-74	718
12/29/2022	Florida Col.	W	69-64	848
12/31/2022	at North Texas	L	57-72	2934
01/05/2023	Charlotte	W	62-60	819
01/07/2023	UAB	Wot	90-87	1152
01/11/2023	Fla. Atlantic	Lot	73-77	2244
01/14/2023	at Western Ky.	L	59-70	4743
01/16/2023	North Texas	L	57-64	1183
01/19/2023	at UTEP	L	61-81	3648
01/21/2023	at UTSA	W	77-72	1414
01/26/2023	Western Ky.	W	78-69	1417
01/28/2023	Middle Tenn.	W	82-74	1311
02/02/2023	at Charlotte	W	57-54	3073
02/04/2023	at UAB	L	72-76	5318
02/09/2023	Louisiana Tech	W	66-62	1170
02/11/2023	Rice	L	78-85	1292
02/18/2023	at Middle Tenn.	L	58-69	3911
02/23/2023	UTEP	L	82-87	1219
02/25/2023	UTSA	L	91-95	1119
03/02/2023	at Louisiana Tech	Lot	76-77	1867
03/04/2023	at Rice	W	90-83	2760

2022-23 SEASON/CAREER STATS



2022-23 FIU Men's Basketball Season/Career Statistics All games

Page 1/1
as of Mar 06, 2023

Summary

Player	Season Statistics										Career Statistics									
	GP-GS	MIN/G	FG%	3FG%	FT%	R/G	A/G	STL	BLK	PTS/G	GP-GS	MIN/G	FG%	3FG%	FT%	R/G	A/G	STL	BLK	PTS/G
BREWER, Jayden	18-0	8.1	.623	.000	.813	1.7	0.3	6	4	4.4	18-0	8.1	.623	.000	.813	1.7	0.3	6	4	4.4
DEAN, Arturo	31-22	29.4	.429	.193	.639	4.1	3.7	76	8	11.6	31-22	29.4	.429	.193	.639	4.1	3.7	76	8	11.6
GITTENS, Dashon	29-18	21.8	.488	.353	.636	2.4	1.4	29	7	7.0	29-18	21.8	.488	.353	.636	2.4	1.4	29	7	7.0
GRANT, Jaden	22-0	6.4	.294	.400	.750	0.8	0.3	9	1	0.7	22-0	6.4	.294	.400	.750	0.8	0.3	9	1	0.7
GUADARRAMA, Nick	24-24	25.7	.392	.348	.636	4.2	1.9	23	10	7.3	120-102	29.5	.444	.349	.672	5.6	2.1	109	53	10.8
HAWKINS, Javaunte	31-9	19.4	.350	.319	1.000	1.8	1.4	28	1	5.9	89-12	17.7	.362	.339	.838	1.3	1.3	66	4	5.8
JONES, Denver	27-27	33.1	.481	.362	.855	3.8	2.0	49	1	20.0	58-34	29.7	.440	.354	.874	3.7	2.2	77	3	16.0
KRIVOKAPIC, Petar	31-17	21.9	.438	.417	.762	3.0	0.5	14	4	7.0	89-18	16.5	.410	.410	.795	2.4	0.6	36	8	5.2
PINKNEY, Seth	30-12	15.1	.719	.000	.636	2.5	0.2	9	38	3.8	114-66	16.2	.715	.333	.586	3.5	0.2	32	170	4.4
SANOGO, Mohamed	30-19	21.3	.667	.000	.508	4.0	0.7	15	37	6.8	54-19	14.8	.667	.000	.451	2.8	0.5	20	42	4.3
WILCOX, Dante	16-0	7.4	.412	.000	1.000	1.3	0.4	2	5	1.3	79-3	10.7	.552	.000	.520	2.5	0.5	20	22	2.4
WILLIAMS JR., John	31-7	13.8	.432	.146	.600	1.8	0.7	19	7	5.0	72-48	26.4	.471	.309	.706	5.5	2.3	62	42	16.7
WILSON, Cameron	4-0	3.3	.000	.000	.000	0.3	0.3	1	0	0.0	4-0	3.3	.000	.000	.000	0.3	0.3	1	0	0.0

Scoring

Player	Season Statistics								Career Statistics							
	FG-FGA	FG%	3FG-3FGA	3FG%	FT-FTA	FT%	PTS	PTS/G	FG-FGA	FG%	3FG-3FGA	3FG%	FT-FTA	FT%	PTS	PTS/G
BREWER, Jayden	33-53	.623	0-6	.000	13-16	.813	79	4.4	33-53	.623	0-6	.000	13-16	.813	79	4.4
DEAN, Arturo	148-345	.429	11-57	.193	53-83	.639	360	11.6	148-345	.429	11-57	.193	53-83	.639	360	11.6
GITTENS, Dashon	78-160	.488	18-51	.353	28-44	.636	202	7.0	78-160	.488	18-51	.353	28-44	.636	202	7.0
GRANT, Jaden	5-17	.294	2-5	.400	3-4	.750	15	0.7	5-17	.294	2-5	.400	3-4	.750	15	0.7
GUADARRAMA, Nick	65-166	.392	32-92	.348	14-22	.636	176	7.3	464-1046	.444	161-461	.349	205-305	.672	1294	10.8
HAWKINS, Javaunte	63-180	.350	36-113	.319	22-22	1.000	184	5.9	180-497	.362	122-360	.339	31-37	.838	513	5.8
JONES, Denver	177-368	.481	55-152	.362	130-152	.855	539	20.0	291-662	.440	104-294	.354	242-277	.874	928	16.0
KRIVOKAPIC, Petar	67-153	.438	50-120	.417	32-42	.762	216	7.0	144-351	.410	109-266	.410	70-88	.795	467	5.2
PINKNEY, Seth	46-64	.719	0-0	.000	21-33	.636	113	3.8	203-284	.715	1-3	.333	99-169	.586	506	4.4
SANOGO, Mohamed	86-129	.667	0-1	.000	31-61	.508	203	6.8	100-150	.667	0-1	.000	32-71	.451	232	4.3
WILCOX, Dante	7-17	.412	0-2	.000	6-6	1.000	20	1.3	80-145	.552	0-8	.000	26-50	.520	186	2.4
WILLIAMS JR., John	64-148	.432	7-48	.146	21-35	.600	156	5.0	447-949	.471	115-372	.309	190-269	.706	1199	16.7
WILSON, Cameron	0-2	.000	0-1	.000	0-0	.000	0	0.0	0-2	.000	0-1	.000	0-0	.000	0	0.0

Totals

Player	Season Statistics								Career Statistics							
	O-REB	D-REB	TOTAL	PF	FO	A	TO	A/TO	O-REB	D-REB	TOTAL	PF	FO	A	TO	A/TO
BREWER, Jayden	9	22	31	8	0	5	7	0.7	9	22	31	8	0	5	7	0.7
DEAN, Arturo	31	95	126	79	2	115	97	1.2	31	95	126	79	2	115	97	1.2
GITTENS, Dashon	21	49	70	65	2	41	42	1.0	21	49	70	65	2	41	42	1.0
GRANT, Jaden	3	15	18	12	0	7	6	1.2	3	15	18	12	0	7	6	1.2
GUADARRAMA, Nick	24	76	100	55	0	45	44	1.0	175	502	677	290	4	257	235	1.1
HAWKINS, Javaunte	11	46	57	32	0	43	30	1.4	19	97	116	81	0	112	85	1.3
JONES, Denver	22	80	102	43	1	55	87	0.6	44	173	217	88	1	126	139	0.9
KRIVOKAPIC, Petar	15	79	94	36	0	16	26	0.6	33	177	210	87	0	53	75	0.7
PINKNEY, Seth	21	54	75	77	2	7	11	0.6	117	286	403	240	6	27	63	0.4
SANOGO, Mohamed	36	84	120	62	0	22	43	0.5	44	108	152	82	1	25	54	0.5
WILCOX, Dante	12	9	21	24	1	6	12	0.5	78	117	195	139	3	36	67	0.5
WILLIAMS JR., John	8	47	55	35	0	23	37	0.6	90	305	395	138	2	164	180	0.9
WILSON, Cameron	0	1	1	1	0	1	0	0.0	0	1	1	1	0	1	0	0.0

FIU GAME HIGHS

POINTS	95	Fla. National (11/10/2022)
	91	UTSA (02/25/2023)
	90	at Rice (03/04/2023)
	90	UAB (01/07/2023)
	90	Eastern Wash. (11/27/2022)
FIELD GOALS MADE	36	Fla. National (11/10/2022)
	33	Rice (02/11/2023)
	33	Houston Christian (11/07/2022)
FIELD GOAL ATTEMPTS	68	UTEP (02/23/2023)
	68	Fla. National (11/10/2022)
FIELD GOAL PERCENTAGE	.552 (32-58)	Eastern Wash. (11/27/2022)
	.541 (33-61)	Rice (02/11/2023)
3 PT FG MADE	14	Stony Brook (11/23/2022)
	12	Middle Tenn. (01/28/2023)
3 PT FG ATTEMPTS	38	Stony Brook (11/23/2022)
	33	at UTSA (01/21/2023)
3 PT FG PERCENTAGE	.611 (11-18)	UTSA (02/25/2023)
	.522 (12-23)	Middle Tenn. (01/28/2023)
FREE THROWS MADE	22	at Rice (03/04/2023)
	22	UTSA (02/25/2023)
FREE THROW ATTEMPTS	28	Louisiana Tech (02/09/2023)
	27	UTSA (02/25/2023)
FREE THROW PERCENTAGE	1.000 (7-7)	Stony Brook (11/23/2022)
	1.000 (6-6)	at Middle Tenn. (02/18/2023)
REBOUNDS	42	Fla. National (11/10/2022)
	38	Stony Brook (11/23/2022)
ASSISTS	23	Stony Brook (11/23/2022)
	22	Fla. National (11/10/2022)
STEALS	14	UTEP (02/23/2023)
	14	at UAB (02/04/2023)
BLOCKED SHOTS	8	Houston Christian (11/07/2022)
	7	at UTSA (01/21/2023)
	7	Fla. Atlantic (01/11/2023)
TURNOVERS	23	at Fla. Atlantic (12/17/2022)
	22	UAB (01/07/2023)
	22	at NC State (11/15/2022)
FOULS	23	UTSA (02/25/2023)
	23	UTEP (02/23/2023)

FIU GAME LOWS

POINTS	53	at Fla. Atlantic (12/17/2022)
	57	at Charlotte (02/02/2023)
	57	North Texas (01/16/2023)
	57	at North Texas (12/31/2022)
	58	at Middle Tenn. (02/18/2023)
FIELD GOALS MADE	19	North Texas (01/16/2023)
	21	at UTEP (01/19/2023)
	21	at Fla. Atlantic (12/17/2022)
FIELD GOAL ATTEMPTS	40	North Texas (01/16/2023)
	47	at Charlotte (02/02/2023)
	47	at UTEP (01/19/2023)
FIELD GOAL PERCENTAGE	.354 (23-65)	at Howard (12/13/2022)
	.355 (22-62)	at Western Ky. (01/14/2023)
3 PT FG MADE	1	at Fla. Atlantic (12/17/2022)
	1	Eastern Mich. (11/30/2022)
3 PT FG ATTEMPTS	9	at Fla. Atlantic (12/17/2022)
	12	UTEP (02/23/2023)
3 PT FG PERCENTAGE	.067 (1-15)	Eastern Mich. (11/30/2022)
	.111 (1-9)	at Fla. Atlantic (12/17/2022)
FREE THROWS MADE	4	Western Ky. (01/26/2023)
	6	at Middle Tenn. (02/18/2023)
	6	at Howard (12/13/2022)
FREE THROW ATTEMPTS	5	Western Ky. (01/26/2023)
	6	at Middle Tenn. (02/18/2023)
FREE THROW PERCENTAGE	.458 (11-24)	Eastern Mich. (11/30/2022)
	.467 (7-15)	at NC State (11/15/2022)
REBOUNDS	19	at UTEP (01/19/2023)
	25	Western Ky. (01/26/2023)
	25	at North Texas (12/31/2022)
ASSISTS	4	at Fla. Atlantic (12/17/2022)
	7	at UTEP (01/19/2023)
	7	North Texas (01/16/2023)
	7	Charlotte (01/05/2023)
STEALS	3	North Texas (01/16/2023)
	3	at North Texas (12/31/2022)
BLOCKED SHOTS	0	at Charlotte (02/02/2023)
	2	Middle Tenn. (01/28/2023)
	2	at Fla. Atlantic (12/17/2022)
TURNOVERS	6	at UTSA (01/21/2023)
	7	Rice (02/11/2023)
FOULS	8	Houston Christian (11/07/2022)
	12	Eastern Mich. (11/30/2022)

OPPONENT GAME HIGHS

POINTS	107	at NC State (11/15/2022)
	95	UTSA (02/25/2023)
	91	Bryant (11/19/2022)
	87	UTEP (02/23/2023)
	87	UAB (01/07/2023)
FIELD GOALS MADE	39	at NC State (11/15/2022)
	35	UAB (01/07/2023)
FIELD GOAL ATTEMPTS	76	at NC State (11/15/2022)
	70	UAB (01/07/2023)
	70	Bryant (11/19/2022)
FIELD GOAL PERCENTAGE	.587 (27-46)	UTEP (02/23/2023)
	.571 (32-56)	at UTEP (01/19/2023)
3 PT FG MADE	15	at NC State (11/15/2022)
	14	Rice (02/11/2023)
3 PT FG ATTEMPTS	33	Fla. Atlantic (01/11/2023)
	33	at NC State (11/15/2022)
3 PT FG PERCENTAGE	.667 (8-12)	UTEP (02/23/2023)
	.524 (11-21)	at North Texas (12/31/2022)
FREE THROWS MADE	25	UTSA (02/25/2023)
	25	UTEP (02/23/2023)
FREE THROW ATTEMPTS	35	UTEP (02/23/2023)
	31	UTSA (02/25/2023)
FREE THROW PERCENTAGE	.889 (16-18)	Bryant (11/19/2022)
	.875 (14-16)	at Fla. Atlantic (12/17/2022)
REBOUNDS	52	at UTSA (01/21/2023)
	46	Louisiana Tech (02/09/2023)
	46	at UAB (02/04/2023)
ASSISTS	21	UAB (01/07/2023)
	21	at NC State (11/15/2022)
STEALS	17	at NC State (11/15/2022)
	13	UTSA (02/25/2023)
	13	Middle Tenn. (01/28/2023)
BLOCKED SHOTS	9	at Western Ky. (01/14/2023)
	7	at Middle Tenn. (02/18/2023)
TURNOVERS	24	UTEP (02/23/2023)
	23	Louisiana Tech (02/09/2023)
FOULS	22	Louisiana Tech (02/09/2023)
	20	Middle Tenn. (01/28/2023)
	20	UAB (01/07/2023)
	20	Eastern Wash. (11/27/2022)

OPPONENT GAME LOWS

POINTS	50	Stony Brook (11/23/2022)
	54	at Charlotte (02/02/2023)
	60	Charlotte (01/05/2023)
	62	Louisiana Tech (02/09/2023)
	64	North Texas (01/16/2023)
	64	Florida Col. (12/29/2022)
FIELD GOALS MADE	15	Stony Brook (11/23/2022)
	17	at Charlotte (02/02/2023)
FIELD GOAL ATTEMPTS	46	UTEP (02/23/2023)
	46	at North Texas (12/31/2022)
FIELD GOAL PERCENTAGE	.300 (15-50)	Stony Brook (11/23/2022)
	.347 (17-49)	at Charlotte (02/02/2023)
3 PT FG MADE	4	at Middle Tenn. (02/18/2023)
	4	at Charlotte (02/02/2023)
	4	UAB (01/07/2023)
3 PT FG ATTEMPTS	12	UTEP (02/23/2023)
	16	at UAB (02/04/2023)
	16	UAB (01/07/2023)
3 PT FG PERCENTAGE	.174 (4-23)	at Charlotte (02/02/2023)
	.235 (4-17)	at Middle Tenn. (02/18/2023)
FREE THROWS MADE	4	Houston Christian (11/07/2022)
	7	Louisiana Tech (02/09/2023)
FREE THROW ATTEMPTS	5	Houston Christian (11/07/2022)
	13	Louisiana Tech (02/09/2023)
FREE THROW PERCENTAGE	.538 (7-13)	Louisiana Tech (02/09/2023)
	.556 (10-18)	Eastern Wash. (11/27/2022)
REBOUNDS	28	at Charlotte (02/02/2023)
	29	Middle Tenn. (01/28/2023)
ASSISTS	7	at Charlotte (02/02/2023)
	10	at Louisiana Tech (03/02/2023)
	10	at Middle Tenn. (02/18/2023)
	10	Charlotte (01/05/2023)
	10	Florida Col. (12/29/2022)
	10	Stony Brook (11/23/2022)
STEALS	1	Charlotte (01/05/2023)
	3	Stony Brook (11/23/2022)
BLOCKED SHOTS	0	at UTEP (01/19/2023)
	0	Florida Col. (12/29/2022)
TURNOVERS	9	at Charlotte (02/02/2023)
	10	Rice (02/11/2023)
	10	North Texas (01/16/2023)
FOULS	8	Stony Brook (11/23/2022)
	10	at Middle Tenn. (02/18/2023)
	10	at Howard (12/13/2022)

INDIVIDUAL GAME HIGHS

POINTS		30	Denver Jones at Rice (03/04/2023)
		29	Denver Jones vs UAB (01/07/2023)
		27	Denver Jones vs Rice (02/11/2023)
		27	Denver Jones at UTSA (01/21/2023)
		26	Denver Jones vs Stony Brook (11/23/2022)
FIELD GOALS MADE		10	Jayden Brewer vs UTEP (02/23/2023)
		10	Denver Jones vs Rice (02/11/2023)
		10	Denver Jones vs Stony Brook (11/23/2022)
FIELD GOAL ATTEMPTS		21	Denver Jones at Louisiana Tech (03/02/2023)
		19	Arturo Dean at Middle Tenn. (02/18/2023)
FIELD GOAL PERCENTAGE (min 5 made)	1.000	(5-5)	Mohamed Sanogo vs Louisiana Tech (02/09/2023)
	.900	(9-10)	Mohamed Sanogo at FGCU (12/04/2022)
3 PT FG MADE		7	Petar Krivokapic at Louisiana Tech (03/02/2023)
		5	Nick Guadarrama vs UAB (01/07/2023)
		5	Javaunte Hawkins vs Fla. National (11/10/2022)
3 PT FG ATTEMPTS		11	Denver Jones at UTSA (01/21/2023)
		10	Javaunte Hawkins vs Fla. National (11/10/2022)
3 PT FG PERCENTAGE (min 2 made)	1.000	(2-2)	Dashon Gittens vs UTEP (02/23/2023)
	1.000	(2-2)	Petar Krivokapic vs Middle Tenn. (01/28/2023)
	1.000	(2-2)	Arturo Dean vs Fla. National (11/10/2022)
FREE THROWS MADE		11	Denver Jones vs UAB (01/07/2023)
		9	Denver Jones at UTSA (01/21/2023)
FREE THROW ATTEMPTS		11	Denver Jones vs Louisiana Tech (02/09/2023)
		11	Denver Jones vs UAB (01/07/2023)
FREE THROW PERCENTAGE (min 3 made)	1.000	(11-11)	Denver Jones vs UAB (01/07/2023)
	1.000	(9-9)	Denver Jones at UTSA (01/21/2023)
	1.000	(8-8)	Denver Jones vs Houston Christian (11/07/2022)
	1.000	(7-7)	Denver Jones vs UTSA (02/25/2023)
	1.000	(7-7)	Denver Jones vs UIW (12/21/2022)
	1.000	(7-7)	Denver Jones vs Eastern Wash. (11/27/2022)
	1.000	(6-6)	Denver Jones vs Rice (02/11/2023)
	1.000	(6-6)	Denver Jones vs Middle Tenn. (01/28/2023)
	1.000	(5-5)	Petar Krivokapic at Western Ky. (01/14/2023)
	1.000	(4-4)	Arturo Dean at Rice (03/04/2023)
	1.000	(4-4)	Jayden Brewer at Rice (03/04/2023)
	1.000	(4-4)	Dante Wilcox at Louisiana Tech (03/02/2023)
	1.000	(4-4)	Javaunte Hawkins vs UTEP (02/23/2023)
	1.000	(4-4)	Arturo Dean at Middle Tenn. (02/18/2023)
	1.000	(4-4)	Denver Jones at UTEP (01/19/2023)
	1.000	(4-4)	John Williams Jr. vs Eastern Wash. (11/27/2022)
	1.000	(4-4)	Arturo Dean vs Stony Brook (11/23/2022)
	1.000	(3-3)	Petar Krivokapic vs UTSA (02/25/2023)
	1.000	(3-3)	Jayden Brewer vs UTSA (02/25/2023)
	1.000	(3-3)	Dashon Gittens at UTEP (01/19/2023)
REBOUNDS		9	Jayden Brewer at Rice (03/04/2023)
		9	Arturo Dean at Western Ky. (01/14/2023)
		9	Petar Krivokapic vs Fla. Atlantic (01/11/2023)
		9	Nick Guadarrama vs Stony Brook (11/23/2022)
ASSISTS		10	Arturo Dean at Rice (03/04/2023)
		7	Denver Jones vs UTSA (02/23/2023)
		7	Arturo Dean vs Middle Tenn. (01/28/2023)
STEALS		5	Dashon Gittens vs UTEP (02/23/2023)
		5	Arturo Dean vs Louisiana Tech (02/09/2023)
		5	Arturo Dean at Western Ky. (01/14/2023)
		5	Arturo Dean vs Houston Christian (11/07/2022)

INDIVIDUAL OPPONENT GAME HIGHS

POINTS	34	Gabriel Casillas vs Fla. National (11/10/2022)
	34	Quincy Olivari vs Rice (02/11/2023)
	28	Brycen Long vs Houston Christian (11/07/2022)
	27	Brice Williams at Charlotte (02/02/2023)
	26	Emori Bates vs Eastern Mich. (11/30/2022)
	26	Jarkiel Joiner at NC State (11/15/2022)
	26	Casey Morsell at NC State (11/15/2022)
FIELD GOALS MADE	11	Noah Farrakhan vs Eastern Mich. (11/30/2022)
	11	Gabriel Casillas vs Fla. National (11/10/2022)
FIELD GOAL ATTEMPTS	23	Gabriel Casillas vs Fla. National (11/10/2022)
	21	Quincy Olivari at Rice (03/04/2023)
FIELD GOAL PERCENTAGE (min 5 made)	1.000 (6-6)	Otis Frazier III at UTEP (01/19/2023)
	.857 (6-7)	Jamaron Sharp vs Western Ky. (01/26/2023)
3 PT FG MADE	8	Brycen Long vs Houston Christian (11/07/2022)
	6	Quincy Olivari vs Rice (02/11/2023)
	6	Jarkiel Joiner at NC State (11/15/2022)
	6	Casey Morsell at NC State (11/15/2022)
3 PT FG ATTEMPTS	14	Gabriel Casillas vs Fla. National (11/10/2022)
	13	Kaleb Stewart vs Louisiana Tech (02/09/2023)
3 PT FG PERCENTAGE (min 2 made)	1.000 (3-3)	Ledarius Brewer at UAB (02/04/2023)
	1.000 (2-2)	Jon Dos Anjos at UTEP (01/19/2023)
	1.000 (2-2)	Dayvion McKnight at Western Ky. (01/14/2023)
	1.000 (2-2)	Dylan Hayman vs UIW (12/21/2022)
	1.000 (2-2)	J Thomas at NC State (11/15/2022)
FREE THROWS MADE	11	Shamar Givance vs UTEP (02/23/2023)
	8	Zach Anderson at FGCU (12/04/2022)
FREE THROW ATTEMPTS	12	Shamar Givance vs UTEP (02/23/2023)
	9	Camryn Weston at Middle Tenn. (02/18/2023)
	9	Eric Gaines vs UAB (01/07/2023)
	9	Zach Anderson at FGCU (12/04/2022)
FREE THROW PERCENTAGE (min 3 made)	1.000 (7-7)	Brice Williams at Charlotte (02/02/2023)
	1.000 (7-7)	Rubin Jones at North Texas (12/31/2022)
	1.000 (6-6)	Jacob Germany vs UTSA (02/25/2023)
	1.000 (6-6)	Christian Tucker vs UTSA (02/25/2023)
	1.000 (6-6)	El Lawrence vs Middle Tenn. (01/28/2023)
	1.000 (4-4)	Jordan Crawford at Louisiana Tech (03/02/2023)
	1.000 (4-4)	Isaiah Addo-Ankrah vs UTSA (02/25/2023)
	1.000 (4-4)	El Lawrence at Middle Tenn. (02/18/2023)
	1.000 (4-4)	KJ Buffen at UAB (02/04/2023)
	1.000 (4-4)	Shamar Givance at UTEP (01/19/2023)
	1.000 (4-4)	Kai Huntsberry vs North Texas (01/16/2023)
	1.000 (4-4)	Luke Frampton at Western Ky. (01/14/2023)
	1.000 (4-4)	Michael Forrest vs Fla. Atlantic (01/11/2023)
	1.000 (4-4)	Jonathan Cisse vs UIW (12/21/2022)
	1.000 (4-4)	Giancarlo Rosado at Fla. Atlantic (12/17/2022)
	1.000 (4-4)	Shy Odom at Howard (12/13/2022)
	1.000 (4-4)	Isaiah Thompson at FGCU (12/04/2022)
	1.000 (4-4)	Sheriff Gross-Bullock vs Bryant (11/19/2022)
	1.000 (3-3)	Javian Davis at UAB (02/04/2023)
	1.000 (3-3)	Dayvion McKnight vs Western Ky. (01/26/2023)
REBOUNDS	18	Jacob Germany vs UTSA (02/25/2023)
	16	Gabriel Casillas vs Fla. National (11/10/2022)
ASSISTS	10	Shamar Givance vs UTEP (02/23/2023)
	10	Shamar Givance at UTEP (01/19/2023)

EXTENDED SEASON BOX SCORE



2022-23 FIU Men's Basketball Extended Season Box Score All games

Page 1/1
as of Mar 06, 2023

Game Records

Record	Overall	Home	Away	Neutral
ALL GAMES	14-17	11-7	3-10	0-0
CONFERENCE	8-12	5-5	3-7	0-0
NON-CONFERENCE	6-5	6-2	0-3	0-0

Team Box Score Extended

No.	Player	Total					3-Point			F-Throw			Rebounds														
		GP-GS	MIN	AVG	FG-FGA	FG%	3FG-3FGA	3FG%	FT-FTA	FT%	OFF	DEF	TOT	AVG	PF	FA	A	A/TG	TO	TO/G	A/TO	BLK	BLK/G	STL	STL/G	PTS	AVG
2	JONES, Denver	27-27	89:32	33.1	177-368	.481	55-152	.362	130-152	.855	22	80	102	3.8	43	1	55	2.04	87	3.22	0.63	1	0.04	49	1.81	539	20.0
4	DEAN, Arturo	31-22	91:28	29.4	148-345	.429	11-57	.193	53-83	.639	31	95	126	4.1	79	2	115	3.71	97	3.13	1.19	8	0.26	76	2.45	360	11.6
0	GUADARRAMA, Nick	24-24	61:34	25.7	65-166	.392	32-92	.348	14-22	.636	24	76	100	4.2	55	0	45	1.88	44	1.83	1.02	10	0.42	23	0.96	176	7.3
23	KRIVOKAPIC, Petar	31-17	67:51	21.9	67-153	.438	50-120	.417	32-42	.762	15	79	94	3.0	36	0	16	0.52	26	0.84	0.62	4	0.13	14	0.45	216	7.0
1	SITTENS, Dashon	29-18	63:56	21.8	78-160	.488	18-51	.353	28-44	.636	21	49	70	2.4	65	2	41	1.41	42	1.45	0.98	7	0.24	29	1.00	202	7.0
33	SANAGO, Mohamed	30-19	63:59	21.3	86-129	.667	0-1	.000	31-61	.508	36	84	120	4.0	62	0	22	0.73	43	1.43	0.51	37	1.23	15	0.50	203	6.8
3	HAWKINS, Jaunte	31-9	60:32	19.4	63-180	.350	36-113	.319	22-22	1.000	11	46	57	1.8	32	0	43	1.39	30	0.97	1.43	1	0.03	28	0.90	184	5.9
21	WILLIAMS JR., John	31-7	42:59	13.8	64-148	.432	7-48	.146	21-35	.600	8	47	55	1.8	35	0	23	0.74	37	1.19	0.62	7	0.23	19	0.61	156	5.0
11	BREWER, Jayden	18-0	14:58	8.1	33-53	.623	0-6	.000	13-16	.813	9	22	31	1.7	8	0	5	0.28	7	0.39	0.71	4	0.22	6	0.33	79	4.4
4	PINKNEY, Seth	30-12	45:48	15.1	46-64	.719	0-0	.000	21-33	.636	21	54	75	2.5	77	2	7	0.23	11	0.37	0.64	38	1.27	9	0.30	113	3.8
12	WILCOX, Dante	16-0	11:50	7.4	7-17	.412	0-2	.000	6-6	1.000	12	9	21	1.3	24	1	6	0.38	12	0.75	0.50	5	0.31	2	0.13	20	1.3
24	GRANT, Jaden	22-0	14:10	6.4	5-17	.294	2-5	.400	3-4	.750	3	15	18	0.8	12	0	7	0.32	6	0.27	1.17	1	0.05	9	0.41	15	0.7
25	WILSON, Cameron	4-0	13:04	3.3	0-2	.000	0-1	.000	0-0	.000	0	1	1	0.3	1	0	1	0.25	0	0.00	1.00	0	0.00	1	0.25	0	0.0
Total		31	6275		839-1802	.466	211-648	.326	374-520	.719	270	711	981	31.6	529	8	386	12.45	459	14.81	0.84	123	3.97	280	9.03	2263	73.0
Opponents		31	6275		818-1843	.444	269-746	.361	418-560	.746	398	771	1169	37.7	480	7	440	14.19	511	16.48	0.86	106	3.42	257	8.29	2323	74.9

Score by Periods

Team	1st	2nd	OT	TOT
FIU	1099	1137	27	2263
Opponents	1078	1216	29	2323

CATEGORY LEADERS


3-Point FG Made				
##	Player	G	Made	Made/G
2	Jones, Denver	27	55	2.0
23	Krivokapic, Petar	31	50	1.6
3	Hawkins, Javaunte	31	36	1.2
0	Guadarrama, Nick	24	32	1.3
1	Gittens, Dashon	29	18	0.6

##	Player	G	DReb	DReb/G
4	Dean, Arturo	31	95	3.1
33	Sanogo, Mohamed	30	84	2.8
2	Jones, Denver	27	80	3.0
23	Krivokapic, Petar	31	79	2.5
0	Guadarrama, Nick	24	76	3.2

##	Player	G	Blk	Blk/G
44	Pinkney, Seth	30	38	1.3
33	Sanogo, Mohamed	30	37	1.2
0	Guadarrama, Nick	24	10	0.4
4	Dean, Arturo	31	8	0.3
1	Gittens, Dashon	29	7	0.2

#	Player	G	Min	Min/G
4	Dean, Arturo	31	913	29:26
2	Jones, Denver	27	894	33:06
23	Krivokapic, Petar	31	679	21:54
33	Sanogo, Mohamed	30	640	21:20
1	Gittens, Dashon	29	633	21:50

C-USA SEASON / CAREER STATS



2022-23 FIU Men's Basketball

Combined Team Statistics

In Conference games

Page 1/1

as of Mar 06, 2023

Game Records

Record

Overall

Home

Away

Neutral

Team

1st

2nd

OT

TOT

W

8-12

5-5

3-7

0-0

All Games

CONFERENCE

8-12

5-5

3-7

0-0

Team

676

716

27

1419

NON-CONFERENCE

0-0

0-0

0-0

0-0

Opponents

712

752

29

1463

Team Box Score

No. Player

GP-GS

Min

AVG

Total

F-G FG%

3FG-3FG%

F-TW FT%

Rebouts

AST

PF

DO

A

T

O

BK

STL

PTS

AVG

2 JONES, Denver

18-18

62:04

34.7

120-267

49-31.6

32-11.0

32-17.6

8.5%

17

51

68

3.8

33

1

35

63

0

30

274

20.8

4 DEAN, Arturo

20-20

63:32

31.6

88-222

39.6

73-23.1

212

40-62

64.5

21

61

54

3.1

53

2

84

59

7

323

11.2

0 GUADARRAMA, Nick

10-14

40:29

28.6

47-109

43.1

25-61

41.0

71.4

13

41

82

34

9

20

26

8

111

12.9

9.2

3 PERDUE, Peter

20-16

48:54

24.2

44-103

43.7

35-78

28-35

30.0

9

53

62

31.1

24

0

7

18

2

121

15.1

9.6

3 MANOGO, Mohamed

19-17

43:01

22.6

58-91

63.7

0-0

0-0

13-23

56.5

24

58

42

4.3

37

0

12

25

24

110

6.8

11 BREWER, Jayden

9-0

9:57

10.4

23-34

67.6

0-3

0-0

10-10

100.0

74

14

21

2.3

5

0

2

2

3

56

6.2

1 GITTENS, Dashon

18-18

38:17

21.6

37-82

45.1

7-23

30.4

17-25

68.0

14

31

45

2.5

40

0

24

22

3

19

9.8

5.4

3 HAWKINS, Jayvante

20-20

34:58

17.3

33-93

35.5

17-33

32.1

15-15

100.0

7

26

33

1.7

22

0

22

16

4

18

9.8

4.9

2 WILLIAMS, Jr., John

20-20

22:33

11.2

33-78

42.3

5-26

19.2

5.7

71.4

4

23

27

1.4

24

0

4

24

3

8

7.6

3.8

10 PERRY, Seth

20-3

29:02

14.6

36-38

68.4

0-0

0-0

2-2

100.0

32

26

38

1.9

57

2

4

7

25

6

65

3.3

21 COLLINS, Dante

8-0

67:42

8.5

46

66.7

0-0

0-0

4-4

100.0

5

4

9

1.1

18

1

5

9

4

1

12

1.5

24 GRANT, Jaden

13-0

89:13

6.9

3-11

27.3

2-3

66.7

0-0

0-0

2

8

10

0.8

6

0

5

4

0

7

8

0.6

25 WILSON, Cameron

1-0

01:01

1.0

0-0

0-0

0-0

0-0

0-0

0-0

0

0

0

0.0

0

0

0

0

0

0

0.0

Total

37

31

68

10

Team Opponents

20

40:75

516-1132

45.6

134-390

34.4

253-331

76.4

172

427

599

30.0

353

8

224

485

79

173

1419

71.0

Opponents

20

40:75

523-1167

44.8

159-461

34.5

288-382

75.4

273

489

762

38.1

313

6

287

316

72

159

1493

74.7

Team Statistics

Scoring

Points per game

Scoring margin

Field goals-att

Field goal pct

3 point fgt-att

3-point fgt pct

3-pt fgt per game

Free throws-att

Free throw pct

F-Throws made per game

Rebounds

Rebounding margin

Assists

Assists per game

Turnovers

Turnovers per game

Turnaround

Assist/Turnover ratio

Steals

Steals per game

Blocks

Blocks per game

Winning streak

Home win streak

Attendance

Home games-Avg/Game

Neutral site-Avg/Game

1419

71.0

-3.7

516-1132

45.6

134-390

34.4

0-0

0-0

253-331

76.4

172

427

599

30.0

353

8

224

485

79

173

1419

71.0

523-1167

44.8

159-461

34.5

288-382

75.4

273

489

762

38.1

313

6

287

316

72

159

1493

74.7

Team Results

Date

Opponent

Score

Att

12/17/2022

At Fla. Atlantic

L

53-79

1797

12/21/2022

At North Texas

L

57-72

2834

01/05/2023

Charlotte

W

62-80

819

01/07/2023

UAB

Wet

90-89

1352

01/10/2023

Fla. Atlantic

Lot

73-77

2244

01/14/2023

At Western Ky.

L

59-70

1743

01/16/2023

North Texas

L

57-64

4783

01/19/2023

At UTPE

L

63-81

3648

01/21/2023

at UTSA

W

77-72

1414

02/06/2023

Western Ky.

W

78-69

1457

02/10/2023

North Texas

W

82-74

1213

02/26/2023

at Charlotte

L

57-54

3073

02/04/2023

at UAB

L

72-76

3318

02/09/2023

Louisiana Tech

W

66-62

1170

02/10/2023

UTSA

L

78-85

1292

02/18/2023

at Middle Tenn.

L

58-69

3931

02/23/2023

UTPE

L

62-87

1219

02/26/2023

UTSA

W

81-96

1139

03/02/2023

at Louisiana Tech

Lot

76-77

1857

03/04/2023

at Rice

W


90-83

2766



Box Scores - GAME 1 (HOUSTON CHRISTIAN, 77-66)

GAME 2 (FLORIDA NATIONAL, 95-74)



Official Basketball Box Score - Final

Houston Christian at FIU

11/07/22 Ocean Bank Convocation Center, Miami, Fla.

2022-23 Men's Basketball

Game Time: 7:00 PM

Game Duration: 2:09

Attendance: 1,04

Houston Christian - 66

Record: 0-1

Officials: Kenneth Moreland, Jeffery Johnson, Davis Maxwell

NO. Name	Min	FG M-A	3P M-A	FT M-A	Rebounds OR DR TOT	Fouls PF FD	TP	AS	TO	ST	Blocks BS BA	+/-	Shooting By Period			
4 Bonke Marling	F 27:17	4-12	0-1	0-0	5 3 8	2 0 0	8	0	3	1	1 4	-7	1 st FG% 15-32 46.9%	3PT% 9-14 64.3%	FT% 2-3 66.7%	2 nd FG% 10-32 31.3%
33 Sam Hofman	F 21:34	2-5	1-1	2-2	2 8 10	2 1 7	4	2	1	0	0	-1	3PT% 3-9 33.3%	FT% 2-2 100%	GM FG% 25-64 39.1%	
2 Pierce Bazil	G 36:20	3-11	1-5	0-0	0 1 1	2 1 7	4	1	0	0	0	-11	3PT% 3-9 33.3%	FT% 2-2 100%	GM FG% 25-64 39.1%	
3 Brycen Long	G 35:36	10-13	8-11	0-0	1 2 3	0 1 28	1	3	2	0	0	-13	3PT% 3-9 33.3%	FT% 2-2 100%	GM FG% 25-64 39.1%	
13 Maks Klanscek	G 37:12	4-12	2-5	1-1	2 2 4	1 3 11	3	8	1	0	2	-7	3PT% 3-9 33.3%	FT% 2-2 100%	GM FG% 25-64 39.1%	
5 Jason Thompson	19:25	1-1	0-0	1-2	0 3 3	1 0 3	0	1	0	0	0	-15	3PT% 3-9 33.3%	FT% 2-2 100%	GM FG% 25-64 39.1%	
0 Zach Iyemmi	11:44	1-5	0-0	0-0	3 2 5	1 2 2	0	1	0	0	1	-1	3PT% 3-9 33.3%	FT% 2-2 100%	GM FG% 25-64 39.1%	
10 Andrew King	10:52	0-5	0-0	0-0	1 1 2	2 0 0	1	3	0	0	1	-2	3PT% 3-9 33.3%	FT% 2-2 100%	GM FG% 25-64 39.1%	
Team					0 1 1	0 0 0							3PT% 3-9 33.3%	FT% 2-2 100%	GM FG% 25-64 39.1%	
Totals		25-64	12-23	4-5	14 23 37	11 8 66	13	22	5	1	8	-11	3PT% 3-9 33.3%	FT% 2-2 100%	GM FG% 25-64 39.1%	

Dead Ball Rebounds: 1

Technical Fouls: Long 1st 16:50

FIU - 77

Record: 1-0

Technical Fouls: NONE

NO. Name	Min	FG M-A	3P M-A	FT M-A	Rebounds OR DR TOT	Fouls PF FD	TP	AS	TO	ST	Blocks BS BA	+/-	Shooting By Period			
0 Nick Guadarrama	F 24:00	1-8	0-3	0-0	4 0 4	0 0 2	2	2	1	0	0 1 3	3	1 st FG% 14-34 41.2%	3PT% 3-11 27.3%	FT% 1-3 33.3%	2 nd FG% 19-32 59.4%
44 Seth Pinkney	C 18:13	1-2	0-0	0-2	1 2 3	0 2 2	2	0	0	0	3	-5	3PT% 3-11 27.3%	FT% 1-3 33.3%	GM FG% 33-66 50.0%	
1 Dashon Gittens	G 10:16	1-3	0-0	0-0	1 1 2	0 1 2	0	0	3	1	0	-10	3PT% 3-11 27.3%	FT% 1-3 33.3%	GM FG% 33-66 50.0%	
2 Denver Jones	G 27:57	7-8	1-1	8-8	0 5 5	0 5 23	0	3	2	0	0	7	3PT% 3-11 27.3%	FT% 1-3 33.3%	GM FG% 33-66 50.0%	
3 Javanaugh Hawkins	G 27:03	5-11	1-4	0-0	0 1 1	1 1 11	2	2	2	0	0	9	3PT% 3-11 27.3%	FT% 1-3 33.3%	GM FG% 33-66 50.0%	
4 Arturo Dean	28:10	9-15	1-3	0-0	0 6 6	2 1 19	3	1	5	1	0	24	3PT% 3-11 27.3%	FT% 1-3 33.3%	GM FG% 33-66 50.0%	
21 John Williams	24:37	5-9	0-2	0-0	0 4 4	1 0 10	1	1	1	1	0	11	3PT% 3-11 27.3%	FT% 1-3 33.3%	GM FG% 33-66 50.0%	
12 Dante Wilcox	10:05	0-3	0-0	0-0	2 0 2	0 0 0	0	1	0	0	0	7	3PT% 3-11 27.3%	FT% 1-3 33.3%	GM FG% 33-66 50.0%	
23 Peter Krivokapic	14:11	1-3	0-2	0-0	1 3 4	1 0 2	0	1	0	0	0	7	3PT% 3-11 27.3%	FT% 1-3 33.3%	GM FG% 33-66 50.0%	
33 Mohamed Sanogo	11:52	2-2	0-0	0-2	1 0 1	3 1 4	2	1	1	2	0	7	3PT% 3-11 27.3%	FT% 1-3 33.3%	GM FG% 33-66 50.0%	
11 Jayden Brewer	03:36	1-2	0-1	0-0	0 0 0	0 0 0	2	1	0	0	0	-1	3PT% 3-11 27.3%	FT% 1-3 33.3%	GM FG% 33-66 50.0%	
Team					2 3 5	0 0 0		0	1				3PT% 3-11 27.3%	FT% 1-3 33.3%	GM FG% 33-66 50.0%	
Totals		33-66	3-16	8-12	12 25 37	8 11 77	12	14	12	8	1	11	3PT% 3-11 27.3%	FT% 1-3 33.3%	GM FG% 33-66 50.0%	

Dead Ball Rebounds: 2

Technical Fouls: NONE

Biggest lead

Best Shooting Run

Lead Changes

Times Tied

Time with Lead

HCU	FIU
17 (1 st 6:23)	13 (2 nd 2:01)
9 (1 st 6:23)	12 (2 nd 10:18)
2	2
26:29	11:10

Points from Turnovers

Paint

Second Chance

Fast Breaks

Bench

HCU	FIU
13	22
26	58
11	15
0	18
5	37

Period by Period Scoring


HCU

FIU

1st	2nd	TOT
41	25	66
32	45	77

BOX SCORES - GAME 5 (STONY BROOK, 83-50)

GAME 6 (EASTERN WASHINGTON, 90-79)



Official Basketball Box Score - Final

Stony Brook at FIU

11/23/22 Ocean Bank Convocation Center, Miami, Fla.

2022-23 Men's Basketball

Game Time: 7:00 PM

Game Duration: 1:42

Attendance: 676

Officials: Ray Nail, Bill Jacobson, Kenneth Moreland

Stony Brook - 50

Record: 1-4

NO. Name	Min	FG M-A	3P M-A	FT M-A	Rebounds OR DR TOT	Fouls PF FD	TP	AS	TO	ST	Blocks BS BA	+
2 Frankie Policelli	F 27:28	1-5	0-3	0-0	1 10 11	1 0	2	0	3	0	0	-23
22 Kenan Sarvan	F 30:36	4-10	4-9	3-4	0 5 5	2-2	15	0	2	0	0	-25
32 Keenan Fitzmorris	C 24:53	3-4	0-0	6-8	2 1 3	0 5	12	1	0	0	0	-21
3 Toby Onyekwuru	G 28:22	4-12	3-6	2-4	1 0 1	1 3	13	4	7	0	0	-14
14 Tyler Stephenson-Moore	G 33:59	2-11	1-7	1-2	0 4 4	1 4	6	2	0	0	0	-26
10 Kaine Roberts	19:29	0-1	0-1	0-0	1 3 4	2 1	0	2	3	0	0	-14
34 Rocco Muratori	15:07	1-4	0-0	0-1	2 2 4	1 2	2	1	1	1	1	-12
11 Tanahj Pettway	17:22	0-3	0-1	0-0	0 1 1	0 2	0	0	2	2	0	-22
15 Andrew Heiden	02:44	0-0	0-0	0-0	0 1 1	0 0	0	0	0	0	0	-8
Team												
Totals												

1st FG% 7-28 25.0%

3PT% 4-15 26.7%

FT% 3-4 75%

2nd FG% 8-22 36.4%

3PT% 4-12 33.3%

FT% 9-15 60%

GM FG% 15-50 30.0%

3PT% 8-27 29.6%

FT% 12-19 63.2%

Dead Ball Rebounds: 2, 0

FIU - 83

Record: 3-2

NO. Name	Min	FG M-A	3P M-A	FT M-A	Rebounds OR DR TOT	Fouls PF FD	TP	AS	TO	ST	Blocks BS BA	+
0 Nick Guadarrama	F 25:58	3-8	3-7	0-0	0 9 9	2 0	9	5	0	2	0	24
44 Seth Pinkney	C 19:13	4-5	0-0	1-1	2 3 5	0 1	9	1	0	1	1	9
1 Dashon Gittens	G 15:04	2-3	1-2	0-0	0 2 2	4 0	5	2	1	0	0	17
2 Denver Jones	G 27:44	10-14	4-7	2-2	0 3 3	1 3	26	2	1	2	0	33
3 Jawaunte Hawkins	G 17:28	3-9	3-8	0-0	0 3 3	0 1	9	1	0	2	0	9
33 Mohamed Sanogo	15:05	0-3	0-0	0-0	0 1 1	4 0	0	1	3	0	2	20
4 Arturo Dean	23:51	4-6	0-4	4-4	1 4 5	2 2	12	5	3	2	0	11
21 John Williams Jr.	18:25	1-4	0-2	0-0	1 2 3	2 1	2	3	1	2	0	10
23 Petar Krivokapic	17:44	3-7	3-6	0-0	0 2 2	2 0	9	1	0	0	0	11
11 Jayden Brewer	06:16	1-2	0-1	0-0	0 0 0	0 0	2	1	0	1	0	3
12 Dante Wilcox	05:42	0-0	0-0	0-0	0 0 0	0 0	0	0	0	0	0	4
24 Jaden Grant	03:45	0-0	0-0	0-0	0 2 2	0 0	0	1	0	0	0	7
25 Cameron Wilson	03:45	0-1	0-1	0-0	0 0 0	1 0	0	0	0	1	0	7
Team												
Totals												

1st FG% 13-34 38.2%

3PT% 6-23 26.1%

FT% 6-6 100%

2nd FG% 18-30 60.0%

3PT% 8-15 53.3%

FT% 1-1 100%

GM FG% 31-64 48.4%

3PT% 14-38 36.8%

FT% 7-7 100.0%

Dead Ball Rebounds: 1, 0

Technical Fouls: NONE

SBU	FIU
Biggest lead	0 (1 st 20:00)
Best Scoring Run	6 (1 st 1:18)
Lead Changes	11 (1 st 3:59)
Times Tied	0
Time with Lead	00:00

Points from Turnovers	SBU	FIU
Paint	14	28
Second Chance	4	7
Fast Breaks	0	20
Bench	2	25


Period by Period Scoring	1st	2nd	TOT
SBU	21	29	50
FIU	38	45	83



Box Scores - GAME 9 (AT HOWARD, 59-71)

GAME 10 (AT FAU, 53-79)*

Official Basketball Box Score - Final															Game Time: 4:00 PM Game Duration: 1:58 Attendance: 654				
FIU at Howard															12/13/22 Burr Gymnasium, Washington Howard vs. FIU				
Record: 4-5															Officials: Quez Crawford, Leon Sanford, Ashad Duncan				
FIU - 59																			
NO. Name	Min	FG	3P	FT	Rebounds	Fouls	TP	AS	TO	ST	Blocks	BS	BA	+/	Shooting By Period				
		M-A	M-A	M-A	OR DR TOT	PF									1st FG%	2nd FG%	3rd FG%	FT%	Dead Ball Rebounds: 3.0
0 Nick Guadarrama	20:12	1-6	0-3	1-3	1 1 2	2 3	3	2	1	3	0	0	0	5	1st FG% 9-30 30.0%				
44 Seth Pinkney	16:16	1-4	0-0	0-0	0 3 3	4 0	2	0	2	0	3	1	-9		3PT% 5-15 33.3%				
1 Dashon Gittens	17:40	1-5	0-1	0-0	0 2 2	2 2	2	3	1	0	0	0	-5		FT% 3-4 75%				
2 Denver Jones	35:36	9-16	3-5	0-0	1 1 2	0 1	21	0	4	3	0	1	-13		2nd FG% 14-35 40.0%				
3 Javante Hawkins	23:37	1-6	1-5	2-2	2 2 4	2 1	5	1	1	1	0	1	-4		3PT% 2-10 20.0%				
4 Arturo Dean	21:58	4-10	0-2	0-0	2 4 6	1 0	8	1	4	2	0	3	-11		FT% 3-6 50%				
33 Mohamed Sanogo	15:39	2-4	0-0	0-0	1 3 4	2 0	4	1	1	0	0	0	-2		GM FG% 23-65 35.4%				
21 John Williams Jr.	08:24	0-3	0-1	0-0	0 1 1	1 0	0	0	1	0	0	0	0	-1	3PT% 7-25 28.0%				
23 Petar Krivokapic	24:25	4-9	3-7	2-3	2 3 5	0 2	13	2	1	0	0	0	-9		FT% 6-10 60.0%				
11 Jayden Brewer	07:05	0-0	0-0	0-0	1 1 2	1 0	0	0	1	1	0	0	0	1	Dead Ball Rebounds: 3.0				
12 Dante Wilcox	02:12	0-1	0-0	0-0	1 0 1	1 0	0	0	0	1	0	0	0	1					
24 Jaden Grant	06:56	0-1	0-1	1-2	0 1 1	1 1	1	0	0	0	0	0	0	0					
Team					2 2 4	10	3	0	1										
Totals		23-65	7-25	6-10	13 24 37	16 10	59	11	19	9	3	6	-12						
Technical Fouls: NONE																			
Howard - 71																			
Record: 5-8																			
NO. Name	Min	FG	3P	FT	Rebounds	Fouls	TP	AS	TO	ST	Blocks	BS	BA	+/	Shooting By Period				
		M-A	M-A	M-A	OR DR TOT	PF									1st FG%	2nd FG%	3rd FG%	FT%	Dead Ball Rebounds: 1.0
2 Steve Settle	33:14	5-14	1-5	3-4	1 11 12	0 3	14	2	4	2	0	0	5		1st FG% 11-34 32.4%				
22 Shy Odom	17:07	5-6	0-0	4-4	1 1 2	3 2	14	1	1	0	0	1	0	5	3PT% 4-13 30.8%				
24 Jordan Wood	35:26	6-13	3-5	0-0	3 5 8	1 1	15	3	3	2	1	0	9		FT% 4-6 66.7%				
5 Jelani Williams	23:23	0-5	0-2	0-0	1 1 2	2 0	0	1	3	2	0	1	-8		2nd FG% 15-24 62.5%				
34 Bryce Harris	09:10	0-2	0-0	0-0	2 0 2	0 0	0	0	0	0	1	0	-1		3PT% 4-7 57.1%				
0 Marcus Dockery	14:47	2-6	2-5	3-4	1 3 4	0 2	9	1	2	0	0	0	19		FT% 7-9 77.8%				
3 Elijah Hawkins	33:13	5-8	2-3	1-2	0 6 6	2 4	13	4	3	2	0	1	9		GM FG% 26-58 44.8%				
12 Kobe Dickson	18:20	2-2	0-0	0-0	1 1 2	1 1	4	0	2	0	1	0	9		3PT% 8-20 40.0%				
11 Ose Okojie	04:44	1-2	0-0	0-0	0 0 0	1 1	2	0	0	1	0	0	5		FT% 11-15 73.3%				
4 Miles Stewart	03:59	0-0	0-0	0-1	0 1 1	0 2	0	0	0	0	1	0	1	0	Dead Ball Rebounds: 1.0				
1 Khalil Robinson	06:37	0-0	0-0	0-0	0 0 0	0 0	0	1	0	1	0	0	12						
Team					1 1 2	0	0	1											
Totals		26-58	8-20	11-15	11 30 41	10 16	71	13	19	10	6	3	12						
Technical Fouls: NONE																			
FIU															Points from				
HOW															Turnovers				
Biggest lead															1st 2nd TOT				
Best Scoring Run															Paint				
Lead Changes															FIU 26 33 59				
Times Tied															Second Chance				
Time with Lead															FIU 30 41 71				
Fast Breaks															HOW 30 41 71				
Bench																			



Official Basketball Box Score - Final

FIU at Fla. Atlantic

12/17/22 Abovino Court at Eleanor R. Baldwin Arena, Boca Raton, Fla.

2022-23 Men's Basketball

Game Time: 2:00 PM

Game Duration: 1:49

Attendance: 1,797

FIU - 53

Record: 4-6 (0-1)

Officials: Craig Murlay, John St. Clair, Kenneth Moreland

NO. Name	Min	FG	3P	FT	Rebounds	Fouls	TP	AS	TO	ST	Blocks	BS	BA	+/	Shooting By Period				
		M-A	M-A	M-A	OR DR TOT	PF									1st FG%	2nd FG%	3rd FG%	FT%	Dead Ball Rebounds: 2.0
0 Nick Guadarrama	F 24:53	3-7	1-2	1-2	1 3 4	2 2	8	1	4	3	0	0	-6		1st FG% 9-22 40.9%				
44 Seth Pinkney	C 13:27	0-0	0-0	0-0	0 3 3	4 0	0	0	2	0	2	0	-15		3PT% 1-7 14.3%				
1 Dashon Gittens	G 20:54	1-6	0-1	1-2	0 3 3	0 1	3	1	1	0	0	0	-3		FT% 6-7 85.7%				
2 Denver Jones	G 31:50	3-9	0-2	6-7	1 2 3	0 8	12	0	6	4	0	0	-24		2nd FG% 12-28 42.9%				
4 Arturo Dean	G 31:16	4-9	0-1	0-1	1 2 3	0 1	2	8	2	3	0	0	-17		3PT% 0-2 0.0%				
21 John Williams Jr.	T 12:54	1-4	0-0	0-0	0 0 0	1 0	2	0	3	0	0	0	-15		FT% 4-7 57.1%				
23 Petar Krivokapic	F 16:36	1-2	0-1	0-0	0 3 3	1 0	2	0	2	0	0	0	-28		GM FG% 21-50 42.0%				
24 Jaden Grant	T 13:55	0-0	0-0	0-0	0 0 0	0 0	0	0	1	1	0	0	-16		3PT% 1-9 11.1%				
33 Mohamed Sanogo	T 14:26	5-7	0-0	1-1	0 4 4	4 1	11	0	1	0	0	0	-4		FT% 10-14 71.4%				
3 Javante Hawkins	T 13:54	2-4	0-2	0-0	0 1 1	0 0	4	0	1	0	0	0	-6		Dead Ball Rebounds: 2.0				
11 Jayden Brewer	04:54	1-2	0-0	1-1	0 0 0	0 0	0	0	1	0	0	0	0	-1					
25 Cameron Wilson	01:01	0-0	0-0	0-0	0 0 0	0 0	0	0	0	0	0	0	0	3					
Team					1 1 2	0	0												
Totals		21-50	1-9	10-14	4 22 26	14 15	53	4	23	11	2	2	-26						

Technical Fouls: NONE

Fla. Atlantic - 79

Record: 10-1 (1-0)

Officials: Craig Murlay, John St. Clair, Kenneth Moreland

NO. Name	Min	FG	3P	FT	Rebounds	Fouls	TP	AS	TO	ST	Blocks	BS	BA	+/	Shooting By Period				
		M-A	M-A	M-A	OR DR TOT	PF									1st FG%	2nd FG%	3rd FG%	FT%	Dead Ball Rebounds: 1.0
50 Vladislav Goldin	F 17:57	5-6	0-0	2-4	2 6 8	4 3	12	1	1	0	0	0	13		1st FG% 16-33 48.5%				
2 Nick Boyd	G 19:07	3-9	0-4	0-0	1 1 2	0 1	6	3	0	3	0	0	8		3PT% 4-13 30.8%				
4 Bryan Greenlee	G 21:54	1-4	0-2	2-2	1 1 2	1 1	4	3	1	0	1	0	9		FT% 8-9 88.9%				
12 Jalen Gaffney	G 22:00	1-4	0-2	0-0	0 3 3	3 0	2	3	1	0	0	0	-1		2nd FG% 13-32 40.6%				
23 Brandon Weatherspoon	G 15:27	1-2	0-1	0-0	2 0 2	0 0	2	1	0	0	0	0	12		3PT% 3-16 18.8%				
1 Johnell Davis	T 25:45	5-11	2-5	1-1	2 8 10	0 2	13	3	0	0	0	0	31		FT% 6-7 85.7%				
3 Giancarlo Rosado	T 16:48	2-2	0-0	4-4	2 2 4	0 3	8	1	1	1	0	0	14		GM FG% 29-65 44.6%				
11 Michael Forrest	T 23:57	4-9	2-6	0-0	0 0 0	2 1	10	1	4	3	0	0	34		3PT% 7-29 24.1%				
15 Alijah Martin	T 23:22	6-14	3-8	3-3	3 0 3	3 2	18	1	4	1	0	1	26		FT% 14-15 93.5%				
5 Isaiah Gaines	05:15	0-1	0-0	2-2	1 2 3	0 0	1	2	0	1	0	0	-1		Dead Ball Rebounds: 1.0				
0 Brenen Loriet	03:50	0-1	0-0	0-0	0 0 0	0 0	0	0	0	0	0	0	-5						
21 Alejandro Ralat	02:19	0-0	0-0	0-0	0 0 0	0 0	0	0	0	1	0	0	-5						
25 Tre Carroll	02:19	1-2	0-1	0-0	0 0 0	0 0	0	2	0	1	0	0	-5						
Team					1 4 5	0	0												
Totals		29-65	7-29	14-16	15 27 42	15 14	79	17	17	10	2	2	26						

Technical Fouls: NONE

FIU

FAU

Biggest Lead

3 (1st 16:26)

33 (2nd 3:14)

Best Scoring Period

8 (1st 6:08)

18 (2nd 19:43)

Lead Changes

5

Time Tied

0

Time with Lead

02:39

36:57

Points from

Turnovers

Paint

Second Chance

Fast Breaks

Bench

FIU

16

32

6

10

22

FAU

27

44

17

11

53

Period by Period Scoring

by 1st 2nd TOT

FIU

25

28

53

FAU


44

35

79

BOX SCORES - GAME 13 (AT NORTH TEXAS, 57-72)*

GAME 14 (CHARLOTTE, 62-60)*



Official Basketball Box Score - Final

FIU at North Texas

12/31/22 Super Plt, Denton

2022-23 Men's Basketball

Game Time: 3:00 PM

Game Duration: 2:05

Attendance: 2,934

Officials: Kevin Mathis, Rodrick Dixon, Alexander Thompson

FIU - 57

Record: 6-7 (0-2)

NO. Name	Min	FG M-A	3P M-A	FT M-A	Rebounds OR DR TOT	Fouls PF FD	TP	AS	TO	ST	Blocks BS BA	+/-	Shooting By Period	
0 Nick Guadarrama	31:04	2-5	1-2	1-2	1 4 5	2 3 6	1	0	0	2	0 1	-1	1st FG%	9-21 42.9%
33 Mohamed Sanogo	12:08	1-1	0-0	0-0	1 1 2	1 0 2	0	3	0	1	0 -9	-9	3PT%	1-6 16.7%
1 Dashon Gittens	18:07	1-2	0-0	0-1	0 2 2	3 3 2	3	2	2	2	0 0	2	FT%	1-2 50%
2 Denver Jones	G 33:17	9-16	3-5	3-4	1 1 2	3 4 24	0	4	1	0 0	-6	-6	2nd FG%	13-28 46.4%
4 Arturo Dean	G 30:00	4-8	0-0	1-2	2 3 5	4 1 9	3	1	0	0 1	-6	-6	3PT%	5-8 62.5%
23 Petar Krivokapic	25:25	3-7	2-4	0-0	0 1 1	0 0 8	0	0	0	0 0	-19	-19	FT%	6-11 54.5%
44 Seth Pinkney	14:23	1-2	0-0	1-2	2 0 2	3 1 3	0	1	0	1 0	3	3	GM FG%	22-49 44.9%
3 Javante Hawkins	11:01	0-3	0-1	0-0	0 0 0	0 0 0	0	0	0	0 0	-19	-19	3PT%	6-14 42.9%
21 John Williams Jr.	10:52	0-3	0-2	1-2	2 0 2	1 1 1	0	2	0	0 0	-11	-11	FT%	7-13 53.8%
12 Dante Wilcox	13:43	1-2	0-0	0-0	1 1 2	4 2 2	2	3	0	0 0	-11	-11	Dead Ball Rebounds: 0, 0	
Team					2 0 2	0 0	0	0						
Totals		22-49	6-14	7-13	12 13 25	21 15 57	9	16	3	4	1	-15		

North Texas - 72

Record: 11-3 (2-1)

Technical Fouls: Krivokapic 2nd 13:14


NO. Name	Min	FG M-A	3P M-A	FT M-A	Rebounds OR DR TOT	Fouls PF FD	TP	AS	TO	ST	Blocks BS BA	+/-	Shooting By Period	
1 Aaron Scott	F 28:40	1-1	0-0	0-0	2 6 8	4 0 2	3	2	2	2	0 0	5	1st FG%	11-23 47.8%
33 Abou Ousmane	F 18:20	0-1	0-0	0-0	0 3 3	5 2 0	0	3	0	1	0 0	0	3PT%	7-16 43.8%
4 Tyree Eady	G 25:44	5-9	1-2	0-0	4 2 6	0 1 11	2	1	0	0 0	18	18	FT%	6-8 75%
5 Tylor Perry	G 30:49	6-10	5-9	3-3	0 4 4	1 5 20	1	1	4	0 1	14	14	2nd FG%	12-23 52.2%
10 Kai Huntsberry	G 31:02	6-12	3-5	3-6	1 1 2	1 4 18	3	3	1	0 1	20	20	3PT%	4-5 80.0%
15 Rubin Jones	27:49	2-7	1-2	7-7	0 2 2	1 5 12	3	1	2	0 1	6	6	FT%	9-10 90%
24 Jayden Martinez	14:08	1-2	0-0	0-0	2 0 2	1 2 2	0	1	0	0 1	3	3	GM FG%	23-46 50.0%
23 Matthew Stone	17:56	2-4	1-3	2-2	3 3 6	2 7 1	1	1	0	0 0	-4	-4	3PT%	11-21 52.4%
14 Moulaye Sissoko	05:32	0-0	0-0	0-0	0 0 0	0 0 0	0	0	0	0 0	13	13	FT%	15-18 83.3%
Team					0 0 0	0 0	0	3					Dead Ball Rebounds: 1, 0	
Totals		23-46	11-21	15-18	12 21 33	15 21 72	13	16	9	1	4	15		

Technical Fouls: NONE

	FIU	UNT
Biggest lead	0 (1st 20:00)	23 (2nd 5:27)
Best Scoring Run	13 (2nd 2:02)	11 (1st 10:09)
Lead Changes	0	0
Times Tied	0	0
Time with Lead	00:00	39:43

Points from	FIU	UNT
Turnovers	16	25
Paint	22	18
Second Chance	4	13
Fast Breaks	11	11
Bench	14	21

Period by Period Scoring			
	1st	2nd	TOT
FIU	20	37	57
UNT	35	37	72



Official Basketball Box Score - Final

Charlotte at FIU

01/05/23 Ocean Bank Convocation Center, Miami, Fla.

2022-23 Men's Basketball

Game Time: 7:00 PM

Game Duration: 1:50

Attendance: 919

Officials: Gerry Pollard, Marques Pettigrew, Anthony Eades

Record: 11-4 (2-2)

NO. Name	Min	FG M-A	3P M-A	FT M-A	Rebounds OR DR TOT	Fouls PF FD	TP	AS	TO	ST	Blocks BS BA	+/-	Shooting By Period	
24 Igor Milicic Jr.	F 25:23	2-8	0-4	1-1	2 3 5	2 2 5	1	1	0	1	0	1	1st FG%	10-27 37.0%
15 Aly Khalifa	C 29:30	6-8	1-2	2-2	2 2 4	2 2 15	3	3	0	0	0	6	3PT%	6-13 46.2%
1 Montre Gipson	G 29:55	5-8	3-4	1-2	0 3 3	0 2 14	0	0	0	0	0	1	FT%	7-9 77.8%
12 Jackson Threadgill	G 23:52	2-5	1-2	0-0	0 4 4	2 1 5	2	0	0	0	0	0	2nd FG%	11-28 39.3%
25 Lu'cye Patterson	G 26:46	2-6	0-1	4-5	0 3 3	3 3 8	3	5	0	1	1	4	3PT%	1-9 11.1%
5 Isaiah Folkes	11:20	0-2	0-1	0-0	1 0 1	1 0 0	1	0	1	0	0	-6	FT%	4-5 80%
3 Brice Williams	29:00	4-15	2-7	0-0	2 5 7	1 2 10	0	1	0	0	0	-7	GM FG%	21-55 38.2%
11 Daylen Berry	13:44	0-3	0-1	3-4	0 1 1	1 2 3	0	0	0	0	0	1	3PT%	7-22 31.8%
22 Josh Aldrich	10:30	0-0	0-0	0-0	1 0 1	1 0 0	0	0	0	0	0	-5	FT%	11-14 78.6%
Team					2 0 2	0 0	0	1					Dead Ball Rebounds: 1, 3	
Totals		21-55	7-22	11-14	10 21 31	13 14 60	10	11	1	2	3	-2		

Technical Fouls: NONE

Record: 7-7 (1-2)

NO. Name	Min	FG M-A	3P M-A	FT M-A	Rebounds OR DR TOT	Fouls PF FD	TP	AS	TO	ST	Blocks BS BA	+/-	Shooting By Period	
0 Nick Guadarrama	F 17:46	3-9	0-5	0-0	2 2 4	2 2 6	1	0	3	0	0	11	1st FG%	12-25 48.0%
33 Mohamed Sanogo	F 25:59	3-3	0-0	3-3	0 5 5	1 2 9	0	1	0	0	0	0	3PT%	2-8 25.0%
1 Dashon Gittens	G 13:01	1-2	0-1	0-0	0 2 2	1 0 2	0	1	0	0	0	0	FT%	7-8 87.5%
2 Denver Jones	G 37:09	7-13	2-6	4-5	0 8 8	2 4 20	3	0	0	0	1	8	2nd FG%	12-26 46.2%
4 Arturo Dean	G 30:36	7-13	0-1	1-2	1 0 1	0 2 15	0	3	2	1	0	-9	3PT%	2-9 22.2%
23 Petar Krivokapic	22:49	1-3	1-1	2-2	0 4 4	1 1 5	0	2	0	0	1	0	FT%	3-4 75%
3 Javante Hawkins	15:01	1-2	1-2	0-0	0 0 0	0 0 0	3	2	0	0	0	3	GM FG%	24-51 47.1%
21 John Williams Jr.	08:09	0-2	0-1	0-0	0 1 1	1 2 0	0	0	0	0	1	-6	3PT%	4-17 23.5%
44 Seth Pinkney	07:45	1-2	0-0	0-0	0 1 1	4 0 2	0	0	0	0	1	0	FT%	10-12 83.3%
12 Dante Wilcox	02:13	0-0	0-0	0-0	0 0 0	2 0 0	0	0	0	0	0	-7	Dead Ball Rebounds: 2, 0	
24 Jaden Grant	12:19	0-2	0-0	0-0	0 3 3	0 0 1	0	1	0	0	0	1		
Team					0 0 0	0 0	0	1						
Totals		24-51	4-17	10-12	3 26 29	14 13 62	7	8	7	3	2	2		

Technical Fouls: NONE

	CLT	FIU
Biggest lead	9 (1st 10:35)	6 (2nd 10:13)
Best Scoring Run	9 (2nd 17:22)	11 (1st 3:22)
Lead Changes	5	5
Times Tied	13	13
Time with Lead	20:07	13:01

Points from	CLT	FIU
Turnovers	11	14
Paint	20	36
Second Chance	8	2
Fast Breaks	0	6
Bench	13	10

Period by Period Scoring			
	1st	2nd	TOT
CLT	33	27	60
FIU	33	29	62

BOX SCORES - GAME 21 (WESTERN KENTUCKY, 78-69)*

GAME 22 (MIDDLE TENNESSEE, 82-74)*

Official Basketball Box Score - Final

Game Time: 7:00 PM

Western Ky. at FIU

Game Duration: 1:41

01/26/23 Ocean Bank Convocation Center, Miami, Fla.

Attendance: 1,417

2022-23 Men's Basketball

Officials: Gary Maxwell, Bret Smith, Brent Hampton

Western Ky. - 69

Record: 11-10 (3-7)

NO. Name	Min	FG M-A	3P M-A	FT M-A	Rebounds OR DR TOT	Fouls PF FD	TP	AS	TO	ST	Blocks BS BA	+/-
3 Jaius Hamilton	F 29:44	3-6	2-4	3-4	3 4 7	3 4	11	1	3	0	0 1	-3
33 Jamarian Sharp	C 29:47	6-7	0-0	3-4	3 3 6	3 15	1	0	0	3	0 -12	
2 Jordan Rawls	G 35:03	3-9	0-2	1-1	0 0 0	1 2 7	7	7	3	3	0 0	-5
13 Emmanuel Akot	G 21:52	0-2	0-1	0-0	1 1 2	1 0	0	3	3	0	0 0	-1
20 Dayvion McKnight	G 36:20	9-17	2-3	3-3	0 4 4	1 2 23	1	3	3	0 1	-8	
11 Dontale Allen	19:57	3-14	3-11	0-0	1 2 3	0 9	0	2	1	0 0	-3	
24 Tyronne Marshall	16:56	1-3	0-1	2-2	5 2 7	1 1 4	0	2	0	0 0	-4	
4 Khristian Lander	06:48	0-1	0-0	0-0	0 1 1	0 2 0	0	0	1	0 0	-10	
1 Fallou Diagne	03:33	0-0	0-0	0-0	0 2 2	0 0	0	0	0	0 0	0	
Team					1 4 5	0	0	0	0	0	0	
Totals	25:59	7:22	12:14	14	22	36	11	14	69	13	17	3 3 -9

Technical Fouls:NONE

FIU - 78

Record: 10-11 (4-6)


NO. Name	Min	FG M-A	3P M-A	FT M-A	Rebounds OR DR TOT	Fouls PF FD	TP	AS	TO	ST	Blocks BS BA	+/-
0 Nick Guadarrama	F 21:13	2-5	1-3	0-0	1 1 2	2 1 5	2	1	0	0	0 0	9
33 Mohamed Sanogo	F 21:51	4-7	0-0	0 2 5	7 1 0	8	1	0	1	1 1	5	
2 Denver Jones	G 31:47	6-14	3-7	2-2	1 2 3	0 3 17	3	4	2	0 0	8	
4 Arturo Dean	G 31:08	6-11	1-3	2-3	2 4 6	3 4 15	6	2	3	0 1	7	
23 Petar Krivokapic	G 25:42	3-8	2-6	0-0	0 1 1	1 0 8	0	2	3	0 1	0	
1 Dashon Gittens	19:26	4-6	1-2	0-0	0 0 0	0 1 9	1	0	0	1 0	9	
44 Seth Pinkney	18:16	1-1	0-0	0-0	1 1 2	3 1 2	0	1	1	1 0	7	
3 Javante Hawkins	17:54	6-8	2-3	0-0	0 2 2	3 1 14	1	0	0	0 0	3	
21 John Williams Jr.	05:22	0-1	0-1	0-0	0 0 0	0 0 0	0	0	0	0 0	-6	
24 Jaden Grant	07:21	0-0	0-0	0-0	0 0 0	1 0 0	1	1	1	0 0	3	
Team					0 2 2	0	0	0	0	0	0	
Totals	32:61	10:25	4:5	7	18	25	14	11	78	15	11	1 3 3 9

Technical Fouls:Sanogo 2nd:34

	WKU	FIU
Biggest lead	10 (1 st 8:00)	18 (2 nd 3:55)
Best Scoring Run	8 (1 st 8:00)	10 (1 st 5:41)
Lead Changes	3	
Times Tied	5	
Time with Lead	22:17	14:36

Points from Turnovers	WKU	FIU
Paint	32	40
Second Chance	12	7
Fast Breaks	10	14
Bench	13	25

Period by Period Scoring	1st	2nd	TOT
WKU	36	33	69
FIU	34	44	78



Official Basketball Box Score - Final

Middle Tenn. at FIU

01/28/23 Ocean Bank Convocation Center, Miami, Fla.

2022-23 Men's Basketball

Game Time: 7:00 PM

Game Duration: 2:04

Attendance: 1,311

Officials: John St. Clair, James Duke, Andrew Walton

Middle Tenn. - 74

Record: 13-9 (6-5)

NO. Name	Min	FG M-A	3P M-A	FT M-A	Rebounds OR DR TOT	Fouls PF FD	TP	AS	TO	ST	Blocks BS BA	+/-	Shooting By Period 1st FG% 14-23 53.8% 3PT% 5-13 38.5% FT% 6-11 54.5% 2nd FG% 12-28 42.9% 3PT% 3-11 27.3% FT% 8-10 80% GM FG% 26-54 48.1% 3PT% 8-24 33.3% FT% 14-21 66.7% Dead Ball Rebounds: 1, 0	
2 DeAndre Dishman	F 25:21	2-2	0-0	2-4	1 3 4	2 4	6	3	1	1	0 0	-6		
4 Justin Bufford	G 34:10	3-9	1-4	2-2	0 3 3	2 1	9	1	0	2	0 0	-7		
5 Eli Lawrence	G 25:33	4-7	2-5	6-6	1 1 2	4 3	16	0	0	3	0 0	-8		
12 Teafale Lenard	G 29:04	3-8	1-3	0-0	0 4 4	1 1	7	1	5	4	2 1	0		
24 Camryn Weston	G 28:29	5-9	1-4	2-2	2 3 5	3 4	13	3	6	3	0 0	-1		
10 Elias King	13:33	4-7	2-4	1-2	1 1 2	1 1	11	0	1	0	0 1	-6		
13 Trevor Smith	03:15	0-0	0-0	0-0	0 1 1	2 0	0	1	0	0	0 0	0		
31 Jared Coleman-Jones	14:39	4-6	0-0	0-0	2 2 4	4 0	8	1	1	0	0 0	-2		
3 Justin Porter	12:40	0-4	0-2	0-1	2 0 2	1 1	0	1	2	0	0 0	-8		
1 Tyler Millin	13:16	1-2	1-2	1-4	1 1 2	0 3 4	0	0	0	0	0 0	-2		
Team					0 2 2	0	0	0	0	0	0 0			
Totals	26:54	8:24	14:21	8	21	29	20	18	74	11	16	13	2	8

Technical Fouls:NONE

FIU - 82

Record: 11-11 (5-6)

NO. Name	Min	FG M-A	3P M-A	FT M-A	Rebounds OR DR TOT	Fouls PF FD	TP	AS	TO	ST	Blocks BS BA	+/-	Shooting By Period 1st FG% 16-29 55.2% 3PT% 6-11 54.5% FT% 6-8 75% 2nd FG% 12-28 42.9% 3PT% 6-12 50.0% FT% 8-9 88.9% GM FG% 28-57 49.1% 3PT% 12-23 52.2% FT% 14-17 82.4% Dead Ball Rebounds: 0, 0	
0 Nick Guadarrama	F 29:04	4-7	4-7	0-0	1 5 6	3 0	12	0	2	1	0 1	0		
33 Mohamed Sanogo	F 19:38	3-5	0-0	1-2	3 3 6	4 2	7	0	1	2	2 0	1		
2 Denver Jones	G 31:02	6-15	3-7	6-6	1 6 7	1 6	21	3	2	1	0 1	-1		
4 Arturo Dean	G 33:00	2-6	0-0	2-3	2 4 6	4 2	6	7	7	4	0 0	16		
23 Petar Krivokapic	G 19:28	2-5	2-2	0-0	0 1 1	1 0	6	0	0	0	0 0	2		
1 Dashon Gittens	26:06	5-9	1-3	1-2	3 2 5	0 4	12	1	3	0	0 0	3		
44 Seth Pinkney	13:57	1-1	0-0	2-2	0 2 2	3 3	4	0	0	0	0 0	11		
3 Javante Hawkins	19:44	4-6	2-3	2-2	1 0 1	1 2	12	2	3	1	0 0	3		
21 John Williams Jr.	08:01	1-3	0-1	0-0	0 0 0	1 1	2	0	0	1	0 0	7		
Team					0 3 3	0	0	1	0	0	0 0			
Totals	28:57	12:23	14:17	11	26	37	18	20	82	13	19	10	2	8

Technical Fouls:NONE

Period by Period Scoring

	1st	2nd	TOT
MTSU	39	35	74
FIU	44	38	82

MTSU

FIU

Biggest lead	4 (1 st 16:27)	13 (2 nd 17:12)
Best Scoring Run	8 (2 nd 12:39)	10 (2 nd 1:56)
Lead Changes	3	10
Times Tied	2	1
Time with Lead	03:21	35:02

Points from

Turnovers	MTSU	FIU
Paint	36	30
Second Chance	9	11
Fast Breaks	12	8
Benches	23	30

Box Scores - Game 25 (Louisiana Tech, 66-62)*

GAME 26 (RICE, 78-85)*

NCAA

Official Basketball Box Score - Final

Louisiana Tech at FIU

02/09/23 Ocean Bank Convocation Center, Miami, Fla.

2022-23 Men's Basketball

Game Time: 2:09

Game Duration: 2:09

Attendance: 1,170

Louisiana Tech - 62

Record: 13-11 (6-7)

Officials: Antonio Pettit, Orlando Poole, Darron George

NO.	Name	Min	FG M-A	3P M-A	FT M-A	Rebounds OR DR TOT	Fouls PF FO	TP	AS	TO	ST	Blocks BS BA	+/-					
1	Kenny Hunter	F 20:09	4-5	0-0	0-0	2 2 4	1 0	8	0	2	0	1 0 0	0					
2	Dravon Mangum	F 19:51	0-4	0-2	0-0	2 2 4	5 4	0	0	0	1	0 1 -7	0					
22	Isaiah Crawford	F 30:33	4-9	2-3	1-3	2 4 6	3 3	11	4	6	4	1 0 -7	0					
20	Jordan Crawford	G 22:20	1-6	0-3	0-0	0 3 3	4 2	2	3	3	2	0 1 0	-7					
24	Cobe Williams	G 33:17	5-15	2-7	4-6	2 3 5	5 4	16	2	9	2	0 1 -5	0					
4	Kaleb Stewart	30:30	4-13	4-13	1-2	0 4 4	2 2	13	2	0	1	1 0 -2	0					
3	Quandre Bullock	19:23	3-6	0-0	1-2	0 3 3	1 3	7	0	0	0	1 1 -1	0					
5	Terran Williams	05:23	1-2	1-2	0-0	0 1 1	0 0	3	0	1	0	0 0 -1	0					
14	Will Allen	11:04	1-2	0-0	0-0	0 3 0	0 1	2	0	0	0	0 0 -0	0					
0	Keaston Willis	07:30	0-1	0-1	0-0	0 2 2	1 0	0	0	1	0	0 0 -2	0					
Team						8	3 11	0	0	1								
Totals						23-63	9-31	7-13	19	27	46	22	19	23	10	4	4	-4

Shooting By Period

1st FG% 12-33 36.4%

3PT% 5-17 29.4%

FT% 1-3 33.3%

2nd FG% 11-30 36.7%

3PT% 4-14 28.6%

FT% 6-10 60%

GM FG% 23-63 36.5%

3PT% 9-31 29.0%

FT% 7-13 53.8%

Dead Ball Rebounds: 2 0

Technical Fouls: NONE

FIU - 66

Record: 13-12 (7-7)

Officials: NONE

NO.	Name	Min	FG M-A	3P M-A	FT M-A	Rebounds OR DR TOT	Fouls PF FO	TP	AS	TO	ST	Blocks BS BA	+/-							
0	Nick Guadarrama	F 25:00	3-5	2-3	0-0	1 7 8	2 1	8	0	4	0	1 0 11	1							
33	Mohamed Sanogo	F 23:30	5-5	0-0	1-3	1 3 4	1 2	11	0	3	0	1 0 2	2							
2	Denver Jones	G 35:03	7-16	0-6	7-11	1 1 2	2 8	21	3	4	4	0 1 13	0							
4	Arturo Dean	G 30:22	4-9	0-1	2-2	1 4 5	4 3	10	2	4	5	0 1 4	4							
23	Petar Krivokapic	G 23:59	2-3	2-3	6-9	0 2 2	4 2	12	0	0	1	0 0 4	0							
1	Dashon Gittens	22:09	0-4	0-0	2-2	1 2 3	4 1	2	2	2	1	0 0 2	7							
3	Javaunte Hawkins	14:40	1-5	0-4	0-0	2 1 3	2 0	2	1	1	0	0 0 -8	0							
44	Seth Pinkney	18:13	0-0	0-0	0-1	0 2 2	2 2	0	0	0	0	2 0 0	0							
21	John Williams Jr.	03:57	0-1	0-1	0-0	0 0 0	0 0	0	0	0	0	0 0 -9	0							
24	Jaden Grant	03:07	0-1	0-0	0-0	0 0 0	0 1	0	0	0	0	0 0 -4	0							
Team						1	3 4	0	0	1										
Totals						22-49	4-18	18-28	8	25	33	19	22	66	8	18	10	4	4	4

Shooting By Period

1st FG% 10-26 38.5%

3PT% 2-11 18.2%

FT% 6-11 54.5%

2nd FG% 12-23 52.2%

3PT% 2-7 28.6%

FT% 12-17 70.6%

GM FG% 22-49 44.9%

3PT% 4-18 22.2%

FT% 18-28 64.3%

Dead Ball Rebounds: 2 0

Technical Fouls: NONE

	LATECH	FIU
Biggest lead	11 (1 st 8:03)	9 (2 nd 10:18)
Best Scoring Run	9 (1 st 10:04)	17 (2 nd 17:07)
Lead Changes	8	
Times Tied	2	
Time with Lead	15:34	21:31

Points from	LATECH	FIU
Turnovers	17	24
Paint	26	30
Second Chance	12	13
Fast Breaks	4	8
Bench	25	4

Period by Period Scoring			
	1st	2nd	TOT
LATECH	30	32	62
FIU	28	38	66

[illegible]

BOX SCORES - GAME 27 (AT MTSU, 58-69)*

GAME 28 (UTEP, 82-87)*

Official Basketball Box Score - Final
FIU at Middle Tenn.
02/18/23 Murphy Center, Murfreesboro
2022-23 Men's Basketball

Game Time: 5:50 PM
Game Duration: 1:54
Attendance: 3,911

Officials: Barry Mathis, Tyler Kumpf, Kenneth Moreland

FIU - 58		Record: 13-14 (7-9)											
NO.	Name	Min	FG M-A	3P M-A	FT M-A	Rebounds OR DR TOT	Fouls PF FO	TP	AS	TO	ST	Blocks BS BA	+/-
33	Mohamed Sanogo	F 18:52	1-3	0-0	0-0	3 2 5	1 4	2	1	1	0	0	-6
1	Dashon Gittens	G 22:50	1-4	0-1	0-0	0 1 1	1 0	2	2	4	0	0	10
4	Arturo Dean	G 33:18	1-9	1-4	4-4	1 4 5	3 3	15	3	1	1	2	-13
21	John Williams Jr.	G 24:48	5-9	0-2	2-2	0 2 2	1 3	12	1	3	1	0	-11
23	Petar Krivokapic	G 26:20	2-6	2-6	0-0	1 5 6	2 1	6	1	1	0	0	-17
3	Javaunte Hawkins	24:47	4-8	3-5	0-0	1 4 5	2 1	11	1	4	3	0	-17
11	Jayden Brewer	04:19	0-1	0-0	0-0	0 0 0	0 0	0	0	0	0	0	5
44	Seth Pinkney	21:41	2-4	0-0	0-0	0 2 2	4 1	4	0	0	0	1	-16
24	Jaden Grant	16:05	2-3	2-3	0-0	0 0 0	2 0	6	0	0	2	0	1
12	Dante Wilcox	07:00	0-0	0-0	0-0	0 0 0	2 0	0	0	1	0	0	9
Team						5	4	9	0	2			
Totals			22-57	8-21	6-6	11 24 35	21 10	58	9	17	7	3	-11

Shooting By Period			
1 st	FG%	15-31	48.4%
	3PT%	7-14	50.0%
	FT%	4-4	100%
2 nd	FG%	7-25	28.0%
	3PT%	1-7	14.3%
	FT%	2-2	100%
GM	FG%	22-57	38.6%
	3PT%	8-21	38.1%
	FT%	6-6	100.0%

Dead Ball Rebounds: 0-0

Technical Fouls: NONE

Middle Tenn. - 69		Record: 17-11 (10-7)											
NO.	Name	Min	FG M-A	3P M-A	FT M-A	Rebounds OR DR TOT	Fouls PF FO	TP	AS	TO	ST	Blocks BS BA	+/-
2	DeAndre Dishman	F 20:46	4-10	0-0	3-4	3 2 5	1 2	11	1	0	3	0	-4
4	Justin Bufford	G 24:31	1-6	0-2	2-2	2 1 3	1 2	4	2	1	1	2	15
5	Eli Lawrence	G 27:52	2-8	1-3	4-4	1 7 8	4 2	9	2	0	1	0	8
12	Tesfale Lenard	G 28:40	4-9	0-1	0-1	2 3 5	1 1	8	2	3	2	2	0
24	Camryn Weston	G 35:30	3-11	1-4	7-9	1 2 3	2 8	14	1	3	1	0	12
10	Elias King	28:51	3-8	2-6	2-2	3 1 4	0 3	10	0	2	1	2	3
31	Jared Coleman-Jones	19:14	4-5	0-0	1-2	2 7 9	1 2	9	0	1	0	0	15
3	Jestin Porter	14:36	1-4	0-1	2-2	1 2 0	0 1	4	2	1	0	1	6
Team						4	0	4	0	0			
Totals			22-61	4-17	21-26	19 24 43	10 21	69	10	11	9	7	3

Technical Fouls: NONE

FIU		MTS		Points from		FIU		MTS		Period by Period Scoring			
Biggest lead		24 (1 st 8:40)	11 (2 nd 0:31)	Turnovers		11	22						
Best Scoring Run		12 (1 st 8:40)	13 (2 nd 0:31)	Paint		24	32						
Lead Changes		8		Second Chance		11	20						
Times Tied		4		Fast Breaks		9	8						
Time with Lead		31:34	06:48	Bench		21	23						
								FIU		41	17	58	
								MTS		27	42	69	

NCAA

UTEP at FIU

02/23/23 Ocean Bank Convocation Center, Miami, Fla.

2022-23 Men's Basketball

Game Time: 7:00 PM

Game Duration: 2:03

Attendance: 2,319

UTEP - 87

Record: 13-15 (6-11)

Officials: Jeb Harness, Craig Murley, Chance Moore

NO. Name	Min	FG M-A	3P M-A	FT M-A	Rebounds OR DR TOT	Fouls PF FO	TP	AS	TO	ST	Blocks BS BA	+/-		
13 Calvin Solomon	F 3:50	5-7	0-0	3-7	1	3	4	3	5	13	4	1	1	9
21 Ze'rik Onyema	F 31:00	8-10	0-0	3-4	4	2	6	2	3	19	2	0	1	0
23 Otis Frazier III	F 29:39	5-9	2-3	3-4	3	4	7	2	2	15	1	1	1	11
2 Tae Hardy	G 31:50	2-5	1-3	4-6	0	0	0	4	4	9	2	5	3	1
5 Shamar Givance	G 40:00	4-7	3-4	11-12	0	0	8	2	7	22	10	6	4	0
11 Carlos Lemus	21:20	2-3	1-1	1-2	0	2	2	3	1	6	1	3	1	0
34 Kevin Kalu	08:38	0-2	0-0	0-0	2	1	3	1	1	0	0	1	0	2
12 Jamari Sibley	06:40	1-3	1-1	0-0	1	1	2	0	0	3	0	1	0	0
Team					1	1	2	0	0	1				
Totals		27-46	8-12	25-35	12	22	34	17	23	87	20	24	10	5

Shooting By Period

1 st FG%	14-23	60.9%
3PT%	6-8	75.0%
FT%	6-10	60%

2nd FG%

13-23	56.5%	
3PT%	2-4	50.0%
FT%	19-25	76%

GM FG%

27-46	58.7%	
3PT%	8-12	66.7%
FT%	25-35	71.4%

Dead Ball Rebounds: 2-0

FIU - 82

Record: 13-15 (7-10)

Technical Fouls: NONE

NO. Name	Min	FG M-A	3P M-A	FT M-A	Rebounds OR DR TOT	Fouls PF FO	TP	AS	TO	ST	Blocks BS BA	+/-		
33 Mohamed Sanogo	F 23:02	3-10	0-0	1-2	1	3	4	2	3	7	2	1	0	3
1 Dashon Gittens	G 31:01	6-8	2-2	3-5	1	3	4	2	3	17	2	2	5	0
4 Arturo Dean	G 23:32	5-13	0-2	2-2	1	2	3	5	4	12	6	3	3	0
21 John Williams Jr.	G 28:31	5-12	0-2	2-3	0	3	3	3	5	2	12	1	3	1
23 Petar Krivokapic	G 11:42	0-1	0-0	1-2	0	1	1	2	1	2	0	0	0	0
44 Seth Pinkney	05:03	1-2	0-0	0-0	0	0	0	1	0	2	0	0	1	0
3 Javante Hawkins	23:27	0-6	0-4	4-4	0	2	2	3	4	4	1	2	0	0
12 Dante Wilcox	10:04	1-1	0-0	0-0	1	0	1	5	0	2	0	2	0	1
24 Jaden Grant	12:44	1-2	0-0	0-0	2	0	2	0	1	2	2	0	1	0
11 Jayden Brewer	24:54	10-13	0-1	2-2	2	2	4	1	1	22	0	1	2	1
Team					7	1	8	0	0	2				
Totals		32-68	2-12	16-20	16	15	31	23	17	82	17	14	14	6

Shooting By Period

1 st FG%	14-33	42.4%
3PT%	1-8	11.1%
FT%	3-4	75%

2nd FG%

18-35	51.4%	
3PT%	1-3	33.3%
FT%	13-16	81.3%

GM FG%

32-68	47.1%	
3PT%	2-12	16.7%
FT%	16-20	80.0%

Dead Ball Rebounds: 2-0

UTEP

FIU

Points from

UTEP

FIU

Turnovers

15

28

Paint

38

54

Second Chance

12

10

Fast Breaks

24

24

Bench

9

32

Period by Period Scoring

	1st	2nd	TOT
UTEP	40	47	87
FIU	32	50	82

