



FIU PANTHERS

2022-23 MEN'S BASKETBALL GAME NOTES

SID: Carroll Rich, Director of Athletic Communications • crich@fiu.edu • (973) 349-0124

BROADCAST INFO

TV: ESPN+
PXP: AJ Ricketts
Analyst: Patrick Murray

RADIO: FIU3932 Sports
PXP: Jonathan Mayer

HEAD COACH INFO

FIU
Head Coach: Jeremy Ballard (Colgate '03)
Overall Record: 75-73 (5th Season)
Record at FIU: Same

LOUISIANA TECH
Head Coach: Talvin Hester (Texas Wesleyan '03)
Overall Record: 13-10 (1st Season)
Record at La. Tech: Same

2022-23 FIU SCHEDULE (12-12, 6-7 C-USA)

Date	Opponent	TV/Stream	Time/Result
Nov. 7	Houston Christian	CUSA.tv	W, 77-66
Nov. 10	Florida National	CUSA.tv	W, 95-74
Nov. 15	at NC State	Bally Sports Sun	L, 74-107
Nov. 19	Bryant	ESPN+	L, 85-91
Nov. 23	Stony Brook^	CUSA.tv	W, 83-50
Nov. 27	Eastern Washington^	CUSA.tv	W, 90-79
Nov. 30	Eastern Michigan	ESPN+	L, 68-80
Dec. 4	at FGCU	ESPN+	L, 65-74
Dec. 13	at Howard	HBCU Go	L, 59-71
Dec. 17	at FAU*	CUSA.tv	L, 53-79
Dec. 21	Incarinate Word	CUSA.tv	W, 79-74
Dec. 29	Florida College	CUSA.tv	W, 69-64
Dec. 31	at North Texas*	ESPN+	L, 57-72
Jan. 5	Charlotte*	ESPN+	W, 62-60
Jan. 7	UAB*	ESPN+	W, 90-87 (OT)
Jan. 11	FAU*	ESPN+	L, 73-77 (OT)
Jan. 14	at Western Kentucky*	ESPN+	L, 59-70
Jan. 16	North Texas*	ESPN+	L, 57-64
Jan. 19	at UTEP*	ESPN+	L, 61-81
Jan. 21	at UTSA*	ESPN+	W, 77-72
Jan. 26	Western Kentucky*	ESPN+	W, 78-69
Jan. 28	Middle Tennessee*	ESPN+	W, 84-72
Feb. 2	at Charlotte*	ESPN+	W, 57-54
Feb. 4	at UAB*	ESPN+	L, 72-76
Feb. 9	Louisiana Tech*	ESPN+	7:00 PM
Feb. 11	Rice*	CUSA.tv	7:00 PM
Feb. 18	at Middle Tennessee*	TBD	6:00 PM
Feb. 23	UTEP*	ESPN+	7:00 PM
Feb. 25	UTSA*	CUSA.tv	7:00 PM
Mar. 2	at Louisiana Tech*	ESPN+	TBA
Mar. 4	at Rice*	TBD	3:00 PM

Mar. 8-11 Conference USA Tournament
Conference USA Game*

FIU MTE^

Home Games

Conference USA Tournament - Frisco, Texas
All Times Eastern and Subject to Change

THE MATCHUP: GAME 25



FIU PANTHERS
(12-12, 6-7 C-USA)

AT

LOUISIANA TECH BULLDOGS
(13-10, 6-6 C-USA)



Feb. 9, 2023 • 7:00 p.m. • Miami, Fla. • Ocean Bank Convocation Center

NUMBERS TO KNOW

4

Arturo Dean ranks fourth in the nation in steals (59) and seventh in the nation in steals per game (2.5), which also leads the Conference USA.

20

Denver Jones has reached double figures in 20 games this season, averaging 19.5 ppg while his 20.4 ppg in league games leads the Conference USA.

75

Head coach Jeremy Ballard recently moved into second all-time at FIU in DI wins (75), passing Anthony Evans (2013-18, 65 wins).

22

FIU sits second in the C-USA for turnovers per game (16.3), which ranks the Panthers 22nd amongst the NCAA for the category.

STAT BREAKDOWN

FIU		LA TECH
71.8	PTS/GM	74.6
73.5	PTS ALLOWED/GM	68.6
31.9	REBBOUNDS/GM	34.4
12.5	ASSIST/GM	13.6
4.0	BLOCKS/GM	2.5
9.0	STEALS/GM	8.1
15.0	TO/GM	13.5
.466	FG%	.455
.319	3FG%	.354
.689	FT%	.734

PROJECTED STARTERS (BASED ON LAST TIME OUT)



Arturo Dean
G | 5-11 | 163 | Fr.
PPG.....11.8
RPG.....4.2
APG.....3.4
SPG.....2.5
BPG.....0.3
FG%.....46.7%
3FG%.....22.7%
FT%.....55.0%



Petar Krivokapic
G | 6-4 | 214 | So.
PPG.....6.0
RPG.....3.2
APG.....0.5
SPG.....0.4
BPG.....0.2
FG%.....39.2%
3FG%.....36.0%
FT%.....81.0%



Denver Jones
G | 6-4 | 190 | So.
PPG.....19.5
RPG.....3.9
APG.....2.0
SPG.....1.9
BPG.....N/A
FG%.....49.5%
3FG%.....38.8%
FT%.....85.8%



Nick Guadarrama
F | 6-5 | 250 | Gr.
PPG.....7.3
RPG.....4.0
APG.....2.0
SPG.....1.0
BPG.....0.4
FG%.....38.5%
3FG%.....33.7%
FT%.....63.6%



Mohamed Sanogo
F | 6-9 | 200 | So.
PPG.....7.2
RPG.....3.9
APG.....0.7
SPG.....0.5
BPG.....1.1
FG%.....72.3%
3FG%.....N/A
FT%.....51.9%

SOCIAL MEDIA



@FIUHoops
@FIUAthletics



@FIUHoops
@FIUAthletics



@FIUHoops
@FIUAthletics



QUICK FACTS

UNIVERSITY INFO

Location.....Miami, Florida
 Founded/Opened.....1965/1972
 Enrollment.....54,000
 Nickname.....Panthers
 Mascot Name.....Roary
 Fight Song.....FIU Fight Song
 Colors.....Blue (PMS 282) & Gold (PMS 871)
 Affiliation.....NCAA Division I
 Conference.....Conference USA
 School President.....Dr. Kenneth Jessell
 Athletic Director.....Scott Carr
 SWA.....Julie Berg
 Team Twitter.....@FIUHoops
 Athletics Twitter.....@FIUAthletics
 Website.....FIUSports.com
 Conference Website.....ConferenceUSA.com

FIU BASKETBALL HISTORY

First Year of Men's Basketball.....1981-82
 All-Time Record*.....483-708 (41st year)
 Actual On-Court Record.....500-688
 All-Time C-USA Record.....65-107 (Ninth season)
 All-Time Sun Belt Record**.....71-162 / 307 (98-99-'12-'13)
 Actual On-Court Sun Belt.....80-160 / .333
 All-Time TAAC Record.....58-48 / 547 (91-'92-'97-'98)
 All-Time Post-Season.....18-23 (14-21)***
 C-USA Tournament.....2-5
 Sun Belt Tournament.....9-14 (6-14)***
 TAAC Tournament.....8-5
 TAAC Champions.....1995
 NCAA Tournament.....0-1
 Years in NCAA Tour / Last.....1/1995, NCAA First Round
 CollegeInsider.com Tournament (CIT).....1-1
 Post-Season NIT.....N/A
 All-Time Division I Record.....389-602 / 393 (371-585/381)*
 All-Time Division II Record.....84-77 / 522 (81-82-'86-'87)

* Vacated 32 wins from 2002-03 to 2005-06 due to NCAA sanctions.

** Vacated nine conference wins from 2003-04 to 2005-06 due to NCAA sanctions.

*** Vacated three conference tourney wins due to NCAA sanctions.

THE PANTHERS IN 2021-22

2021-22 Record.....15-17
 Home.....11-5
 Away.....1-11
 Neutral.....3-1
 C-USA Record / Finish.....5-13 / 6th East
 Starters Returning / Lost.....1 / 4
 Letterwinners / Returning Lost.....6



2022-23 ROSTER

NUMERICAL ROSTER

#	NAME	POS.	HT.	WT.	YR.	HOMETOWN/HIGH SCHOOL/PREVIOUS SCHOOL
0	Nick Guadarrama	F	6-5	250	Gr.	Newington, Conn. / Perkiomen School / New Hampshire
1	Dashon Gittens	G	6-3	178	Fr.	Hartford, Conn. / Putnam Science Academy
2	Denver Jones	G	6-4	190	So.	New Market, Ala. / Memphis Day HS / Garden City CC
3	Javaunte Hawkins	G	5-11	160	Jr.	Lee's Summit, Mo. / Lee's Summit North / Butler CC
4	Arturo Dean	G	5-11	163	Fr.	Miami, Fla. / Putnam Science Academy
11	Jayden Brewer	G	6-6	155	Fr.	Indianapolis, Ind. / Ben Davis / Combine Prep
12	Dante Wilcox	G/F	6-6	220	Sr.	West Palm Beach, Fla. / Oxbridge Academy /
15	Darryon Prescott	C	7-0	216	Fr.	Philadelphia, Pa. / Math Civics and Sciences
20	Austin Williams	G	6-4	200	Gr.	Roseland, N.J. / Seton Hall Prep / Hartford
21	John Williams Jr.	G	6-4	190	Gr.	Augusta, Ga. / T.W. Josey / Glenville State
23	Petar Krivokapic	G	6-4	214	So.	Budva, Montenegro / Miami Prep School /
24	Jaden Grant	G	5-11	161	So.	Davie, Fla. / NSU University School
25	Cameron Wilson	G	6-0	160	So.	Conyers, Ga. / Rockdale County / Scotland Campus Prep
33	Mohamed Sanogo	F	6-9	200	So.	Pittsfield, Ma. / Putnam Science Academy /
44	Seth Pinkney	C	7-1	200	Jr.	Philadelphia, Pa. / Archbishop Wood Catholic / Quinnipiac

ALPHABETICAL ROSTER

#	NAME	POS.	HT.	WT.	YR.	HOMETOWN/HIGH SCHOOL/PREVIOUS SCHOOL
11	Jayden Brewer	G	6-6	155	Fr.	Indianapolis, Ind. / Ben Davis / Combine Prep
4	Arturo Dean	G	5-11	163	Fr.	Miami, Fla. / Putnam Science Academy
1	Dashon Gittens	G	6-3	178	Fr.	Hartford, Conn. / Putnam Science Academy
24	Jaden Grant	G	5-11	161	So.	Davie, Fla. / NSU University School
0	Nick Guadarrama	F	6-5	250	Gr.	Newington, Conn. / Newington / Perkiomen School / New Hampshire
3	Javaunte Hawkins	G	5-11	160	Jr.	Lee's Summit, Mo. / Lee's Summit North / Butler CC
2	Denver Jones	G	6-4	190	So.	New Market, Ala. / Memphis Day HS / Garden City CC
23	Petar Krivokapic	G	6-4	214	So.	Budva, Montenegro / Miami Prep School /
44	Seth Pinkney	C	7-1	200	Jr.	Philadelphia, Pa. / Archbishop Wood Catholic / Quinnipiac
15	Darryon Prescott	C	7-0	216	Fr.	Philadelphia, Pa. / Math Civics and Sciences
33	Mohamed Sanogo	F	6-9	200	So.	Pittsfield, Ma. / Putnam Science Academy /
12	Dante Wilcox	G/F	6-6	220	Sr.	West Palm Beach, Fla. / Oxbridge Academy /
21	John Williams Jr.	G	6-4	190	Gr.	Augusta, Ga. / T.W. Josey / Glenville State
20	Austin Williams	G	6-4	200	Gr.	Roseland, N.J. / Seton Hall Prep / Hartford
25	Cameron Wilson	G	6-0	160	So.	Conyers, Ga. / Rockdale County / Scotland Campus Prep

COACHING STAFF

Name (Title)	Year at FIU	Alma Mater
Jeremy Ballard (Head Coach)	5th	Colgate '03
Jesse Bopp (Assoc. Head Coach/Recruiting)	5th	VCU '07
Joey Rodriguez (Assistant Head Coach)	5th	VCU '11
Zavier Anderson (Assistant Coach)	5th	Clemson '11
Colin Campbell (Dir. of Operations)	2nd	Manhattanville College '15

PRONUNCIATION GUIDE

PRONUNCIATION GUIDE

Javaunte Hawkins Juh-Von-Tay
 Petar Krivokapic Pay-tar Cruh-Vah-Coh-Pich



0 NICK
GUADARRAMA



1 DASHON
GITTENS



2 DENVER
JONES



3 JAVAUNTE
HAWKINS



4 ARTURO
DEAN



11 JAYDEN
BREWER



12 DANTE
WILCOX



15 DARRYON
PRESCOTT



20 AUSTIN
WILLIAMS



21 JOHN
WILLIAMS JR.



23 PETAR
KRIVOKAPIC



24 JADEN
GRANT



25 CAMERON
WILSON



33 MOHAMED
SANOGO



44 SETH
PINKNEY




JEREMY
BALLARD



JESSE
BOPP



JOEY
RODRIGUEZ



ZAVIER
ANDERSON



COLIN
CAMPBELL



JEREMY BALLARD

COLGATE '03 • 5TH SEASON AT FIU (75-73)

FIU NOTABLES ON COACH BALLARD

- FIU won its first-ever postseason game under Coach Ballard in 2018-19
- The Panthers won 20 or more games for just the third time in program history
- The 10 C-USA wins in 2018-19 were the most for FIU since joining the league
- Finalist for both the Joe B. Hall National Coach of the Year Award and Ben Jobe Award
- FIU ranked first in the nation for total blocks (210) and blocked shots per game (6.6) in 2019-20

Jeremy Ballard was officially introduced as the ninth head coach in the history of the FIU men's basketball program on April 23, 2018, at a press conference in the Ocean Bank Convocation Center, and in his three seasons at the helm of the Panthers, Ballard has established a new culture of winning while also starting to re-write the program's record books.

During his first year on the sidelines at FIU, Ballard guided the Panthers to a 20-14 record and a 10-8 mark in Conference USA (C-USA) play. The team's 20 wins marked just the third time in school history that FIU logged 20-or-more victories and were tied for the second most in a single season, while the 10 C-USA wins was the most since joining the conference. In addition, the Panthers advanced to only their second postseason tournament in program history taking part in the Collegeinsider.com Tournament (CIT) and advancing to the second round. During the first round of the CIT, the Blue and Gold won their first-ever postseason tournament game with an 87-81 victory at Texas State.

Under Ballard's tutelage, several student-athletes had breakout seasons, including Brian Beard, Jr. and Osasumwen Osaghae who found themselves among the nation's elite statistically. Beard, Jr. finished his senior season setting new single-season school records for assists (203) and steals (100), while also leading C-USA in steals-per-game (3.0) and finishing second in assists-per-contest (6.0). Beard, Jr. was also ranked second nationally in steals-per-game and 21st in assists-per-outing. Osaghae proved to be one of the top shot blockers in the country, rejecting a C-USA best 3.1 shots-per-contest, an average that was fourth in the nation. Both Beard, Jr. and Osaghae were named to the C-USA All-Defensive Team while Beard, Jr. earned Second Team All-C-USA honors.

As a team, the Panthers set several single-season school records, including points (2,798), rebounds (1,218), assists (491) and steals (359), led the nation in steals-per-game (10.6), turnover margin (5.6) and turnovers forced (19.6), and was second in total steals.

Because of the Panthers' efforts, Ballard was named a finalist for the Joe B. Hall National Coach of the Year Award, given to America's top first year head coach in Division I, and the Ben Jobe Award, presented to the top minority coach in Division I.



Ballard's winning ways continued during the 2019-20 season when the Panthers went 19-13 before the remainder of the season was cancelled to the COVID-19 outbreak.

During his second season at FIU, Ballard's squad finished with a 9-9 league record, earning the fifth seed for the program's highest ever seeding for the C-USA Tournament. During the conference tournament, the Panthers Took down Rice 85-76 for the programs second ever win during the conference tournament.

The FIU squad led the nation in blocked shots (210) and swats per contest (6.6) during the 2019-20 campaign. The team also ranked 11th in three-point defense (28.8) and total steals (280). The Panthers 8.8 steals per game ranked 13th nationally.

A pair of FIU players earned Conference USA Second Team Honors with Osasumwen Osaghae and Devon Andrews taking home the honors during Ballard's second season. Along with the award, Osaghae was named to the all-defensive team and earned FIU's first ever Conference USA superlative after being named the Defensive Player of the Year.

Osaghae paced the country with 122 blocks for a nation's best 3.8 swats per outing average. The senior was also third in the NCAA with a 67.1 field-goal percentage.

HEAD COACH JEREMY BALLARD BIO

Osaghae also averaged 8.1 rebounds, 0.5 assists and 0.8 steals per contest. The Miami native also received C-USA Player of the Week honors once (11/25) during his final season in the Navy and Gold.

Andrews was named to the Conference USA Preseason Team prior to the 2019-20 season. Th senior was the Panthers' first preseason team honoree since Adrian Diaz in 2015-16. The Ohio native was named the C-USA Player of the week once (1/6) during his final season at FIU. He led the Panther squad with 15.4 points per outing while placing second on the squad with 28.2 minutes per contest. In league play only, Andrews logged 14.7 points per game while shooting 40.3% from the field and 37.8% from three.

During the 2020-21 season, FIU went 9-17 overall and 2-15 against C-USA opponents. Ballard mentored a team that broke a pair of program records during the squad's dominant 111-34 victory over Carver. The Panthers' 34 assists and 20 made three-pointers were the new program records set. The previous mark for assists was set in 1990, while the last record from three was set at Cleveland State in 2019.

Ballard arrived at FIU after serving as associate head



coach at VCU in 2017-18. He has spent 14 seasons as an assistant coach at the Division I level with coaching stints at Pitt, Illinois State, VCU, Tulsa and his alma mater Colgate.

As associate head coach at VCU, Ballard was reunited with current VCU head coach Mike Rhoades, who he coached with prior on the staff of former VCU head coach and current Texas head coach Shaka Smart. Ballard's main focus was VCU's defense. The Rams finished 18-15 this past season and advanced to the Atlantic 10 Conference Quarterfinals. Forward Justin Tillman was named All-Atlantic 10 Conference First Team, as well as to the All-Defensive Team.

His most successful stretch came with the Rams from 2012-15. Ballard helped lead VCU to a 79-28 mark and three straight NCAA Tournament appearances during his initial tenure in Richmond from 2012-15. During that time, VCU won at least 26 games each season and finished each season ranked in the Associated Press Top-25. In all, Ballard coached three eventual NBA players at VCU, including Troy Daniels, Briante Weber and Treveon Graham.

At the time of his hiring at FIU, Ballard was the sixth former Smart assistant to become a head coach. Rhoades, Will Wade (LSU), Mike Jones (Radford), Jamion Christian (Mount St. Mary's) and Mike Morrell (UNC Asheville) are the others.

Ballard served as an assistant on Kevin Stallings' Pitt staff during the 2016-17 season, where he coached All-ACC Third Team and USBWA All-District II forward Michael Young and All-ACC Honorable Mention selection Jamel Artis. Young led the ACC in scoring averaging 19.6 points per game. Young went on to sign with the Washington Wizards while Artis signed with the Orlando Magic. In 2015-16, Ballard helped guide Illinois State to an 18-14 overall record and a 12-6 Missouri Valley Conference mark, which tied for second place and signified ISU's highest league finish and most conference wins since 2007-08. Working primarily with Illinois State's forwards, Ballard helped MiKyle McIntosh earn MVC Most-Improved Team accolades. McIntosh was also a 2016 All-MVC Honorable Mention Team selection.

In 2014-15, Ballard helped VCU to its first Atlantic 10 Conference Tournament title. VCU was ranked as high as No. 10 in the Associated Press Top-25 Poll during that period, and on his watch, the Rams earned five all-conference accolades, including two first-team honors.

During his first year as an assistant with the Rams, Ballard worked closely with shooting guard Troy Daniels, who would set a VCU single-season school record with 124 3-pointers. Daniels has since played for four NBA franchises. He signed a multi-year contract extension with the Memphis Grizzlies in 2016 and currently is with the Phoenix Suns.

HEAD COACH JEREMY BALLARD BIO



Ballard's three seasons on Smart's staff at VCU (2012-15) were preceded by five seasons at Tulsa (2007-12) where he helped guide the Golden Hurricane to 109 victories, including three 20-plus win seasons. Tulsa had nine all-conference honorees, including a first-team selection in each of his final four seasons with the Golden Hurricane. Ballard either recruited or coached three NBA players – Jordan Clarkson, Jerome Jordan and Ben Uzoh – during his time at Tulsa.

In his first season, Tulsa piled up 25 wins and a berth in the Conference USA championship game. The Golden Hurricane eventually won the inaugural College Basketball Invitational Championship and that postseason appearance was followed by back-to-back National Invitation Tournament showings.

Prior to his time with the Golden Hurricane, Ballard was an assistant at his alma mater Colgate University (2004-07). During his time as a student-athlete at Colgate,

Ballard won the prestigious ECAC Merit Medal Award twice, becoming only the third player in Colgate history to do so. He twice earned Patriot League Academic Honor Roll recognition and was given the title of the team's best defensive player by the coaching staff during his senior season. Ballard also served as a captain during his senior season.

An Atlanta native, Ballard graduated from Colgate in 2003 with a bachelor's degree in English and a minor in religion. He has a son, Khalif Jamal

COLLEGIATE COACHING HISTORY

YEAR	TEAM	TITLE	HC RECORD	POSTSEASON NOTES
2004-2007	Colgate	Assistant		
2008-12	Tulsa	Assistant		Three postseason berths (CBI Finals, NIT 2nd Round)
2012-15	VCU	Assistant		Three NCAA Tournament berths/Advanced to 2nd round in 2013
2015-16	Illinois State	Assistant		N/A
2016-17	Pittsburgh	Assistant		N/A
2017-18	VCU	Assistant		N/A
2018-19	FIU	Head Coach	20-14 (10-8 C-USA)	CIT Tournament Second Round
2019-20*	FIU	Head Coach	19-13 (9-9 C-USA)	Final remaining games were cancelled due to COVID-19*
2020-21	FIU	Head Coach	9-17 (2-15 C-USA)	N/A
2021-22	FIU	Head Coach	15-17 (5-13 C-USA)	C-USA First Round
<u>Total</u>			63-61 (26-45 C-USA)	



0

NICK GUADARRAMA



Gr. | Forward • 6-5, 250
Newington, Conn.
Perkiomen School
New Hampshire

OTHER NOTABLES

2022-23

10+ Points 6x
5+ Assists 2x
2+ 3PF 7x
5+ Rebounds 7x

(Career/Season Highs)

Points

Career 34 vs. UMBC (1/10/21)
Season 19 vs. UAB (1/7/23)

Field Goals

Career 11 (3x), vs. Albany (1/8/22)
Season 7 vs. UAB (1/7/23)

Field Goal Attempts

Career 20 vs. UMBC (1/10/21)
Season 11 vs. UAB (1/7/23)

3-Point Field Goals

Career 5 (4x), last vs. UAB (1/7/23)
Season 5 vs. UAB (1/7/23)

3-Point Field Goal Attempts

Career 9 vs. Binghamton (3/6/22)
Season 8 vs. UAB (1/7/23)

Free Throws Made

Career 8 (2x), vs. Stony Brook (1/17/21)
Season 1 vs. Bryant (11/19/22)

Rebounds

Career 18 vs. Curry (11/5/19)
Season 9 vs. Stony Brook (11/23/22)

Assists

Career 6 (3x), vs. Stony Brook (1/16/21)
Season 5 (2x), vs. Stony Brook (11/23/22)

Blocks

Career 3 at UMass Lowell (2/20/21)
Season 2 (3x), at UTEP (1/19/23)

Steals

Career 4 at UMass Lowell (2/20/21)
Season 3 (3x), vs. Charlotte (1/5/23)

1

DASHON GITTENS



Fr. | Guard • 6-3
Hartford, Conn.
Putnam Science Academy

OTHER NOTABLES

2022-23

10+ Points 9x
5+ Assists -
2+ 3PF 3x
5+ Rebounds 3x

(Career/Season Highs)

Points

Career 16 vs. Bryant (11/19/22)
Season 16 vs. Bryant (11/19/22)

Field Goals

Career 6 (2x), vs. Incarnate Word (12/21/22)
Season 6 (2x), vs. Incarnate Word (12/21/22)

Field Goal Attempts

Career 11 vs. Eastern Mich. (11/30/22)
Season 11 vs. Eastern Mich. (11/30/22)

3-Point Field Goals

Career 3 vs. Incarnate Word (12/21/22)
Season 3 vs. Incarnate Word (12/21/22)

3-Point Field Goal Attempts

Career 7 at FGCU (12/4/22)
Season 7 at FGCU (12/4/22)

Free Throws Made

Career 4 (2x), last vs. UAB (1/7/23)
Season 4 (2x), last vs. UAB (1/7/23)

Rebounds

Career 6 vs. UAB (1/7/23)
Season 6 vs. UAB (1/7/23)

Assists

Career 3 (3x), at North Texas (12/31/22)
Season 3 (3x), at North Texas (12/31/22)

Blocks

Career 1 (3x), vs. Eastern Mich. (11/30/22)
Season 1 (3x), vs. Eastern Mich. (11/30/22)

Steals

Career 2 (3x), vs. Eastern Mich. (11/30/22)
Season 2 (3x), vs. Eastern Mich. (11/30/22)

Opponent	Date	GS	MIN	Total		3-Pointers		Free throws		Rebounds			PF	A	TO	BLK	STL	PTS	AVG		
				FG-FGA	PCT	3FG-3FGA	PCT	FT-FTA	PCT	OFF	DEF	TOT								AVG	
Houston Christian	11/07/2022	*	24:00	1-8	.125	0-3	.000	0-0	.000	4	0	4	4.0	0	2	1	0	2	2.0		
Fla. National	11/10/2022	*	17:22	3-6	.500	0-3	.000	0-0	.000	1	6	7	5.5	2	4	1	0	2	6.4		
at NC State	11/15/2022	*	22:39	2-4	.500	1-2	.500	0-0	.000	0	1	1	4.0	3	2	2	0	2	5.4		
Bryant	11/19/2022	*	23:22	1-3	.333	1-2	.500	1-3	.333	1	2	3	3.8	4	5	3	0	1	4.4		
Stony Brook	11/23/2022	*	25:58	3-8	.375	3-7	.429	0-0	.000	0	9	9	4.8	2	5	0	0	2	9.5		
Eastern Mich.	11/30/2022	*	26:25	3-7	.429	0-2	.000	0-0	.000	1	5	6	5.0	0	2	3	0	2	6.5		
at FGCU	12/04/2022	*	12:44	1-5	.200	1-3	.333	0-0	.000	0	4	4	4.9	2	1	2	0	0	3.5		
at Howard	12/13/2022	*	20:12	1-6	.167	0-3	.000	1-3	.333	1	1	2	4.5	2	2	1	0	3	4.8		
at Fla. Atlantic	12/17/2022	*	24:53	3-7	.429	1-2	.500	1-2	.500	1	3	4	4.4	2	1	4	0	3	8.5		
UIW	12/21/2022	*	20:34	2-5	.400	1-4	.250	0-0	.000	1	2	3	4.3	2	0	4	1	0	5.5		
Florida Col.	12/29/2022	*	21:59	1-5	.200	0-2	.000	2-2	1.000	2	5	7	4.5	4	2	1	1	0	4.5		
at North Texas	12/31/2022	*	31:04	2-5	.400	1-2	.500	1-2	.500	1	4	5	4.6	2	1	0	2	0	6.5		
Charlotte	01/05/2023	*	24:59	3-9	.333	0-5	.000	0-0	.000	2	2	4	4.5	2	1	0	0	3	6.2		
UAB	01/07/2023	*	36:21	7-11	.636	5-8	.625	0-0	.000	1	4	5	4.6	3	2	2	0	1	19.6		
Fla. Atlantic	01/11/2023	*	41:40	5-10	.500	2-3	.667	2-2	1.000	1	1	2	4.4	3	3	4	0	0	14.6		
at Western Ky.	01/14/2023	*	33:32	4-12	.333	1-6	.167	1-2	.500	1	3	4	4.4	4	3	1	0	2	10.6		
North Texas	01/16/2023	*	27:24	5-7	.714	2-3	.667	3-3	1.000	0	2	2	4.2	1	0	3	2	0	15.7		
at UTEP	01/19/2023	*	32:14	4-9	.444	2-5	.400	2-2	1.000	1	1	2	4.1	2	1	3	2	0	12.6		
at UTSA	01/21/2023	*	22:54	1-8	.125	0-4	.000	0-0	.000	0	2	2	4.0	4	3	0	1	0	2.7		
Western Ky.	01/26/2023	*	21:13	2-5	.400	1-3	.333	0-0	.000	1	1	2	3.9	2	2	1	0	0	7.2		
Middle Tenn.	01/28/2023	*	29:04	4-7	.571	4-7	.571	0-0	.000	1	5	6	4.0	3	0	2	0	1	12.7		
at Charlotte	02/02/2023	*	23:28	2-5	.400	2-4	.500	0-0	.000	2	3	5	4.0	2	0	1	0	0	6.7		
at UAB	02/04/2023	*	26:44	2-9	.222	2-6	.333	0-1	.000	0	3	3	4.0	2	3	1	0	1	6.7		
Totals			23	590:44	62-161	.385	30-89	.337	14-22	.636	23	69	92	4.0	53	45	40	9	23	168	7.3

Player Averages

Games Played	Minutes/game	Points/game	FG Pct	3FG Pct	FT Pct	Rebounds/game	Assists/game	Turnovers/game	Assist/Turnover ratio	Steals/game	Blocks/game
23	25.7	7.3	38.5	33.7	63.6	4.0	2.0	1.7	1.1	1.0	0.4

CAREER STATISTICS

SEASON	TEAM	GP-GS	MIN/AV	FG-FGA	FG%	3FG-3FGA	3FG%	FT-FTA	FT%	OFF DEF TOT	TOT AVG	PF-FO	A	TO	BLK	STL	PTS	AVG
2018-19	UNH	26-11	638/24.5	73-161	.453	28-69	.406	29-60	.483	34 105 139	5.3	61-1	40	42	9	24	203	7.8
2019-20	UNH	29-26	914/31.5	135-281	.480	42-113	.372	62-92	.674	69 137 206	7.1	84-2	71	64	10	19	374	12.9
2020-21	UNH	16-16	516/32.3	72-162	.444	23-68	.338	57-68	.838	21 81 102	6.4	37-0	33	35	10	18	224	14.0
2021-22	UNH	25-25	856/34.2	119-276	.431	36-119	.303	43-63	.683	27 103 130	5.2	53-1	68	50	14	25	317	12.7
2022-23	FIU	23-23	591/25.7	62-161	.385	30-89	.337	14-22	.636	23 69 92	4.0	53-0	45	40	9	23	168	7.3
TOTAL FOR FIU		23-23	591/25.7	62-161	.385	30-89	.337	14-22	.636	23 69 92	4.0	53-0	45	40	9	23	168	7.3
TOTAL		119-101	3515/29.5	461-1041	.443	159-458	.347	205-305	.672	174 495 669	5.6	288-4	257	231	52	109	1286	10.8

CAREER STATISTICS

Field Goals																		3-Point			F-Throws			Rebounds						Scoring		
SEASON	TEAM	GP-GS	MIN/AVG	FG-FGA	FG%	3FG-3FGA	3FG%	FT-FTA	FT%	OFF DEF	TOT	AVG	PF-FO	A	TOT	BLK	STL	PTS	AVG													
2022-23	FIU	22-15	476/21.7	65-128	.508	15-45	.333	20-32	.625	15	38	53	2.4	47-1	32	32	6	18	165	7.5												
TOTAL		22-15	476/21.7	65-128	.508	15-45	.333	20-32	.625	15	38	53	2.4	47-1	32	32	6	18	165	7.5												

2

DENVER JONES



So. | Guard • 6-4, 195
New Market, Ala.
Memphis Day HS
Garden City CC

OTHER NOTABLES

2022-23

10+ Points	20x
5+ Assists	1x
2+ 3PG	15x
5+ Rebounds	8x

(Career/Season Highs)

Points

Career 29 vs. UAB (1/7/23)
Season 29 vs. UAB (1/7/23)

Field Goals

Career 10 vs. Stony Brook (11/23/22)
Season 10 vs. Stony Brook (11/23/22)

Field Goal Attempts

Career 18 (3x), at UTSA (1/21/23)
Season 18 (3x), at UTSA (1/21/23)

3-Point Field Goals

Career 7 vs. Southern Miss. (2/3/22)
Season 4 (2x), at UTEP (1/19/23)

3-Point Field Goal Attempts

Career 8 at UTEP (1/19/23)
Season 8 at UTEP (1/19/23)

Free Throws Made

Career 11 vs. UAB (1/7/23)
Season 11 vs. UAB (1/7/23)

Rebounds

Career 13 at Eastern Mich. (12/11/21)
Season 8 vs. Charlotte (1/5/23)

Assists

Career 6 (2x), vs. Eastern Wash. (11/27/22)
Season 6 (2x), vs. Eastern Wash. (11/27/22)

Blocks

Career 1 (3x), at FGCU (12/4/22)
Season 1 at FGCU (12/4/22)

Steals

Career 4 (5x), at UAB (2/4/23)
Season 4 (4x), at UAB (2/4/23)

3

JAVAUNTE HAWKINS



Jr. | Guard • 5-11, 165
Lee's Summit, Mo.
Lee's Summit North
Butler CC

OTHER NOTABLES

2022-23

10+ Points	7x
5+ Assists	-
3+ 3PG	4x
5+ Rebounds	-

(Career/Season Highs)

Points

Career 22 at Eastern Mich. (12/11/21)
Season 15 vs. Fla. National (11/10/22)

Field Goals

Career 9 at Eastern Mich. (12/11/21)
Season 6 vs. Western Kentucky (1/27/23)

Field Goal Attempts

Career 20 at Eastern Mich. (12/11/21)
Season 12 vs. Fla. National (11/10/22)

3-Point Field Goals

Career 6 (2x), vs. Fla. Memorial (2/1/21)
Season 5 vs. Fla. National (11/10/22)

3-Point Field Goal Attempts

Career 13 vs. Fla. Memorial (2/1/21)
Season 10 vs. Fla. National (11/10/22)

Free Throws Made

Career 3 vs. Bryant (11/19/22)
Season 3 vs. Bryant (11/19/22)

Rebounds

Career 4 (2x), vs. Fla. Memorial (2/1/21)
Season 3 (3x), at Charlotte (2/2/23)

Assists

Career 8 vs. Carver (12/21/20)
Season 4 at NC State (11/15/22)

Blocks

Career 1 (4x), vs. Eastern Wash. (11/27/22)
Season 1 vs. Eastern Wash. (11/27/22)

Steals

Career 3 vs. Fla. College (12/29/22)
Season 3 vs. Fla. College (12/29/22)

Opponent	Date	GS	MIN	Total		3-Pointers		Free throws		Rebounds				PF	A	TO	BLK	STL	PTS	AVG	
				FG-FA	PCT	3FG-3FA	PCT	FT-FTA	PCT	OFF	DEF	TOT	AVG								
Houston Christian	11/07/2022	*	27:57	7-8	.875	1-1	1.000	8-8	1.000	0	5	5	0	0	3	0	2	23	23.0		
Fla. National	11/10/2022	*	19:46	4-8	.500	1-2	.500	3-4	.750	0	2	2	3.5	1	3	1	0	12	17.5		
at NC State	11/15/2022	*	28:07	7-12	.583	2-7	.286	3-5	.600	0	1	1	2.7	0	1	5	0	19	18.0		
Bryant	11/19/2022	*	35:11	9-17	.529	3-7	.429	1-1	1.000	0	6	6	3.5	1	2	2	0	22	19.0		
Stony Brook	11/23/2022	*	27:44	10-14	.714	4-7	.571	2-2	1.000	0	3	3	3.4	1	2	1	0	26	20.4		
Eastern Wash.	11/27/2022	*	34:16	4-8	.500	1-4	.250	7-7	1.000	1	5	6	3.8	3	6	3	0	16	19.7		
at FGCU	12/04/2022	*	29:11	2-8	.250	1-3	.333	1-2	.500	2	3	5	4.0	3	3	3	1	6	17.7		
at Howard	12/13/2022	*	35:36	9-16	.563	3-5	.600	0-0	.000	1	1	2	3.8	0	0	4	0	3	21	18.1	
at Fla. Atlantic	12/17/2022	*	31:50	3-9	.333	0-2	.000	6-7	.857	1	2	3	3.7	0	0	6	4	12	17.4		
UIW	12/21/2022	*	30:40	5-10	.500	3-6	.500	7-7	1.000	1	3	4	3.7	1	3	2	0	20	17.7		
at North Texas	12/31/2022	*	33:17	9-16	.563	3-5	.600	3-4	.750	1	1	2	3.5	3	0	4	0	1	24	18.3	
Charlotte	01/05/2023	*	37:09	7-13	.538	2-6	.333	4-5	.800	0	8	8	3.9	2	3	0	0	0	20	18.4	
UAB	01/07/2023	*	40:37	8-18	.444	2-7	.286	11-11	1.000	3	2	5	4.0	2	4	6	0	3	29	19.2	
Fla. Atlantic	01/11/2023	*	41:59	8-18	.444	2-4	.500	7-8	.875	1	3	4	4.0	1	2	2	0	0	25	19.6	
at Western Ky.	01/14/2023	*	34:20	3-10	.300	2-4	.500	1-2	.500	0	2	2	3.9	4	2	4	0	1	9	18.9	
North Texas	01/16/2023	*	35:29	7-18	.389	1-6	.167	7-7	.571	2	1	3	3.8	0	1	5	0	0	19	18.9	
at UTEP	01/19/2023	*	33:54	5-10	.500	4-8	.500	4-4	1.000	0	2	2	3.7	2	1	4	0	2	18	18.9	
at UTSA	01/21/2023	*	32:25	8-18	.444	2-11	.182	9-9	1.000	2	3	5	3.8	4	1	0	0	1	27	19.3	
Western Ky.	01/26/2023	*	31:47	6-14	.429	3-7	.429	2-2	1.000	1	2	3	3.7	0	3	4	0	2	17	19.2	
Middle Tenn.	01/28/2023	*	31:02	6-15	.400	3-7	.429	6-6	1.000	1	6	7	3.9	1	3	2	0	1	21	19.3	
at Charlotte	02/02/2023	*	35:44	9-16	.563	1-6	.167	3-5	.600	1	3	4	3.9	1	2	3	0	4	22	19.4	
at UAB	02/04/2023	*	37:46	7-13	.538	3-6	.500	5-7	.714	0	4	4	3.9	4	2	4	0	4	22	19.5	
Totals			22	725:48	143-289	.495	47-121	.388	97-113	.858	18	68	86	3.9	34	44	68	1	42	430	19.5

Player Averages

Games Played	Minutes/game	Points/game	FG Pct	3FG Pct	FT Pct	Rebounds/game	Assists/game	Turnovers/game	Assist/Turnover ratio	Steals/game	Blocks/game
22	33.0	19.5	49.5	38.8	85.8	3.9	2.0	3.1	0.6	1.9	0.0

CAREER STATISTICS

				Field Goals		3-Point		F-Throws		Rebounds						Scoring				
SEASON	TEAM	GP-GS	MIN/AVG	FG-FGA	FG%	3FG-3FGA	3FG%	FT-FTS	FT%	DEF	TOT	AVG	PF-FO	A	TO	BLK	STL	PTS	AVG	
2021-22	FIU	31-7	832/26.8	114-294	.388	49-142	.345	112-125	.896	22	93	115	3.7	45-0	71	52	2	28	389	12.5
2022-23	FIU	22-22	726/33.0	143-289	.495	47-121	.388	97-113	.858	18	68	86	3.9	34-0	44	68	1	42	430	19.5
TOTAL		53-29	1558/29.4	257-583	.441	96-263	.365	209-238	.878	40	161	201	3.8	79-0	115	120	3	70	819	15.5

CAREER STATISTICS

													Field Goals			3-Point		F-Throws		Rebounds					Scoring	
SEASON	TEAM	GP-GS	MIN/AVG	FG-FGA	FG%	3FG-3FGA	3FG%	FT-FTA	FT%	OFF DEF	TO	TOT	AVG	PF-FO	A	TO	BLK	STL	PTS	AVG						
2020-21	FIU	26-3	443/17.0	53-147	.361	44-129	.341	2-2	1.000	2	24	26	1.0	27-0	33	22	1	14	152	5.8						
2021-22	FIU	32-0	531/16.6	64-170	.376	42-118	.356	7-13	.538	6	27	33	1.0	22-0	36	33	2	24	177	5.5						
2022-23	FIU	24-9	476/19.8	51-142	.359	29-91	.319	14-14	1.000	7	34	41	1.7	23-0	32	22	1	22	145	6.0						
TOTAL		82-12	1449/17.7	168-459	.366	115-338	.340	23-29	.793	15	85	100	1.2	72-0	101	77	4	60	474	5.8						

4

ARTURO DEAN



11

JAYDEN BREWER



Fr. | Guard • 5-11

Miami, Fla.

Putnam Science Academy

OTHER NOTABLES

2022-23

10+ Points	16x
3+ Steals	8x
2+ 3PF	1x
5+ Rebounds	9x

(Career/Season Highs)

Points

Career 19 vs. Houston Christian (11/7/22)

Season 19 vs. Houston Christian (11/7/22)

Field Goals

Career 9 vs. Houston Christian (11/7/22)

Season 9 vs. Houston Christian (11/7/22)

Field Goal Attempts

Career 15 vs. Houston Christian (11/7/22)

Season 15 vs. Houston Christian (11/7/22)

3-Point Field Goals

Career 2 (2x), at Western Kentucky (1/14/23)

Season 2 (2x), at Western Kentucky (1/14/23)

3-Point Field Goal Attempts

Career 4 vs. Stony Brook (11/23/22)

Season 4 vs. Stony Brook (11/23/22)

Free Throws Made

Career 4 vs. Stony Brook (11/23/22)

Season 4 vs. Stony Brook (11/23/22)

Rebounds

Career 9 at Western Kentucky (1/14/23)

Season 9 at Western Kentucky (1/14/23)

Assists

Career 7 vs. Middle Tenn. (1/28/23)

Season 7 vs. Middle Tenn. (1/28/23)

Blocks

Career 2 at UTEP (1/19/23)

Season 2 at UTEP (1/19/23)

Steals

Career 5 (2x), at Western Kentucky (1/14/23)

Season 5 (2x), at Western Kentucky (1/14/23)



Fr. | Guard • 6-6

Indianapolis, Ind.

Combine Prep

OTHER NOTABLES

2022-23

10+ Points	-
5+ Assists	-
3+ 3PF	-
5+ Rebounds	-

(Career/Season Highs)

Points

Career 8 vs. Fla. National (11/10/22)

Season 8 vs. Fla. National (11/10/22)

Field Goals

Career 3 (2x), at NC State (11/15/22)

Season 3 (2x), at NC State (11/15/22)

Field Goal Attempts

Career 6 at NC State (11/15/22)

Season 6 at NC State (11/15/22)

3-Point Field Goals

Career --

Season --

3-Point Field Goal Attempts

Career 1 (2x), at NC State (11/15/22)

Season 1 (2x), at NC State (11/15/22)

Free Throws Made

Career 2 vs. Fla. National (11/10/22)

Season 2 vs. Fla. National (11/10/22)

Rebounds

Career 3 vs. Fla. National (11/10/22)

Season 3 vs. Fla. National (11/10/22)

Assists

Career 1 (2x), vs. Stony Brook (11/23/22)

Season 1 (2x), vs. Stony Brook (11/23/22)

Blocks

Career 1 vs. Fla. National (11/10/22)

Season 1 vs. Fla. National (11/10/22)

Steals

Career 2 vs. Fla. National (11/10/22)

Season 2 vs. Fla. National (11/10/22)

Opponent	Date	GS	MIN	Total		3-Pointers		Free throws		Rebounds		PF	A	TO	BLK	STL	PTS	AVG		
				FG-FGA	PCT	3FG-3FGA	PCT	FT-FTA	PCT	OFF	DEF								TOT	
Houston Christian	11/07/2022		28:10	9-15	.600	1-3	.333	0-0	.000	0	6	6	6.0	2	3	1	5	19.0		
Fla. National	11/10/2022		22:09	5-8	.625	2-2	1.000	2-4	.500	1	3	4	5.0	2	2	4	0	2	14	16.5
at NC State	11/15/2022		17:45	3-10	.300	0-0	.000	0-0	.000	2	2	4	4.7	3	2	4	0	2	6	13.0
Bryant	11/19/2022		25:59	5-10	.500	1-3	.333	3-5	.600	0	4	4	4.5	4	5	4	0	2	14	13.3
Stony Brook	11/23/2022		23:51	4-8	.500	0-4	.000	4-4	1.000	1	4	5	4.6	2	5	3	0	2	12	13.0
Eastern Wash.	11/27/2022		24:57	7-10	.700	0-1	.000	3-3	1.000	0	3	3	4.3	3	2	6	0	3	17	13.7
Eastern Mich.	11/30/2022		28:15	7-14	.500	0-3	.000	0-0	.000	1	0	1	3.9	2	2	4	0	1	14	13.7
at FGCU	12/04/2022		28:41	4-13	.308	0-1	.000	0-0	.000	1	2	3	3.8	3	1	1	0	2	8	13.0
at Howard	12/13/2022		21:58	4-10	.400	0-2	.000	0-0	.000	2	4	6	4.0	1	1	4	0	2	8	12.4
at Fla. Atlantic	12/17/2022	*	31:16	4-9	.444	0-1	.000	0-1	.000	1	2	3	3.9	1	2	3	0	3	8	12.0
UIW	12/21/2022	*	26:22	6-14	.429	0-2	.000	0-1	.000	1	1	2	3.7	0	4	3	0	2	12	12.0
Florida Col.	12/29/2022	*	31:59	6-11	.545	0-3	.000	1-4	.250	1	5	6	3.9	4	4	4	0	0	13	12.1
at North Texas	12/31/2022	*	30:00	4-8	.500	0-0	.000	1-2	.500	2	3	5	4.0	4	3	1	0	0	9	11.8
Charlotte	01/05/2023	*	30:36	7-13	.538	0-1	.000	1-2	.500	1	0	1	3.8	0	0	3	1	2	15	12.1
UAB	01/07/2023	*	35:42	6-14	.429	1-3	.333	3-6	.500	2	2	4	3.8	0	4	5	0	4	16	12.3
Fla. Atlantic	01/11/2023	*	37:53	4-16	.250	1-3	.333	1-1	1.000	0	4	4	3.8	3	4	1	1	4	10	12.2
at Western Ky.	01/14/2023	*	34:58	7-14	.500	2-5	.400	2-4	.500	3	6	9	4.1	1	3	2	1	5	18	12.5
North Texas	01/16/2023	*	23:53	3-3	1.000	0-0	.000	1-4	.250	2	4	6	4.2	5	3	5	0	2	7	12.2
at UTEP	01/19/2023	*	26:55	3-7	.429	0-1	.000	1-2	.500	1	2	3	4.2	1	2	2	2	1	7	11.9
at UTSA	01/21/2023	*	34:17	3-8	.375	1-3	.333	1-2	.500	1	3	4	4.2	3	6	3	1	4	8	11.8
Western Ky.	01/26/2023	*	31:08	6-11	.545	1-3	.333	2-3	.667	2	4	6	4.2	3	6	2	0	3	15	11.9
Middle Tenn.	01/28/2023	*	33:00	2-6	.333	0-0	.000	2-3	.667	2	4	6	4.3	4	7	7	0	4	6	11.6
at Charlotte	02/02/2023	*	30:16	5-10	.500	0-0	.000	2-3	.667	0	3	3	4.3	3	4	2	0	0	12	11.7
at UAB	02/04/2023	*	33:28	6-15	.400	0-0	.000	3-6	.500	1	2	3	4.2	4	6	4	0	4	15	11.8
Totals		15	693:28	120-257	.467	10-44	.227	33-60	.550	28	73	101	4.2	58	81	78	7	59	283	11.8

Player Averages

Games Played	Minutes/game	Points/game	FG Pct	3FG Pct	FT Pct	Rebounds/game	Assists/game	Turnovers/game	Assist/Turnover ratio	Steals/game	Blocks/game
24	28.9	11.8	46.7	22.7	55.0	4.2	3.4	3.3	1.0	2.5	0.3

CAREER STATISTICS

												Scoring					
SEASON TEAM	GP-GS	MIN/AVG	FG-FGA	FG%	3FG-3FGA	3FG%	FT-FTA	FT%	OFF DEF	TOT AVG	PF-FO	A	TO	BLK	STL	PTS	AVG
2022-23 FIU	24-15	693/28.9	120-257	.467	10-44	.227	33-60	.550	28 73	101 4.2	58-81	81 78	7 59	283	11.8		
TOTAL	24-15	693/28.9	120-257	.467	10-44	.227	33-60	.550	28 73	101 4.2	58-81	81 78	7 59	283	11.8		

CAREER STATISTICS

			Field Goals		3-Point		F-Throws		Rebounds						Scoring					
SEASON TEAM	GP-GS	MIN/AVG	FG-FGA	FG%	3FG-3FGA	3FG%	FT-FTA	FT%	OFF DEF	TOT AVG	PF-FO	A	TO	BLK	STL	PTS AVG				
2022-23	FIU	12-0	61/5.1	11-21	.524	0-3	.000	4-7	.571	2	9	11	0.9	4-0	3	6	1	4	26	2.2
TOTAL		12-0	61/5.1	11-21	.524	0-3	.000	4-7	.571	2	9	11	0.9	4-0	3	6	1	4	26	2.2



12

DANTE WILCOX



Sr. | Forward • 6-6, 220
West Palm Beach, Fla.
Oxbridge Academy

OTHER NOTABLES

2022-23

10+ Points	-
5+ Assists	-
2+ 3PFG	-
5+ Rebounds	-

(Career/Season Highs)

Points	
Career	10 vs. Central Mich. (12/1/20)
Season	6 vs. Fla. College (12/29/22)
Field Goals	
Career	4 vs. Marshall (1/23/21)
Season	2 vs. Fla. College (12/29/22)
Field Goal Attempts	
Career	6 (3x), at UAB (1/13/22)
Season	3 (2x), vs. Fla. National (11/10/22)
3-Point Field Goals	
Career	--
Season	--
3-Point Field Goal Attempts	
Career	1 (6x)
Season	--
Free Throws Made	
Career	4 vs. Ga. Southern (12/19/20)
Season	--
Rebounds	
Career	8 at Western Ky. (2/28/21)
Season	6 vs. Fla. National (11/10/22)
Assists	
Career	2 (6x)
Season	2 at North Texas (12/31/22)
Blocks	
Career	3 at UAB (1/13/22)
Season	1 vs. Houston Christian (11/7/22)
Steals	
Career	2 (4x)
Season	1 vs. Fla. College (12/29/22)

15

DARRYON PRESCOTT



Fr. | Center • 7-0
Philadelphia, Pa.
Math Civics & Sciences

OTHER NOTABLES

2022-23

10+ Points	-
5+ Assists	-
3+ 3PFG	-
5+ Rebounds	-

(Career/Season Highs)

Points	
Career	--
Season	--
Field Goals	
Career	--
Season	--
Field Goal Attempts	
Career	--
Season	--
3-Point Field Goals	
Career	--
Season	--
3-Point Field Goal Attempts	
Career	--
Season	--
Free Throws Made	
Career	--
Season	--
Rebounds	
Career	--
Season	--
Assists	
Career	--
Season	--
Blocks	
Career	--
Season	--
Steals	
Career	--
Season	--

Opponent	Date	GS	MIN	Total		3-Pointers		Free throws		Rebounds		PF	A	TO	BLK	STL	PTS	AVG		
				FG-FGA	PCT	3FG-3FGA	PCT	FT-FTA	PCT	OFF	DEF								TOT	AVG
Houston Christian	11/07/2022		10:05	0-3	.000	0-0	.000	0-0	.000	2	0	2	2.0	0	1	0	0	0.0		
Fla. National	11/10/2022		10:40	1-3	.333	0-0	.000	0-0	.000	3	3	6	4.0	1	0	0	0	2.0		
at NC State	11/15/2022		07:51	0-0	.000	0-0	.000	0-0	.000	0	0	0	2.7	1	0	1	0	0.7		
Stony Brook	11/23/2022		05:42	0-0	.000	0-0	.000	0-0	.000	0	0	0	2.0	1	0	0	0	0.5		
Eastern Wash.	11/27/2022		01:57	0-2	.000	0-2	.000	0-0	.000	0	0	0	1.6	0	0	0	0	0.4		
at Howard	12/13/2022		02:12	0-1	.000	0-0	.000	0-0	.000	1	0	1	1.5	0	0	1	0	0.3		
UIW	12/21/2022		02:09	0-0	.000	0-0	.000	0-0	.000	0	1	1	1.4	2	0	0	0	0.3		
Florida Col.	12/29/2022		10:32	2-2	1.000	0-0	.000	2-2	1.000	1	1	2	1.5	1	0	1	0	1.0		
at North Texas	12/31/2022		13:43	1-2	.500	0-0	.000	0-0	.000	1	1	2	1.6	4	2	3	0	2.1		
Charlotte	01/05/2023		02:13	0-0	.000	0-0	.000	0-0	.000	0	0	0	1.4	2	0	0	0	1.0		
at UTSA	01/21/2023		01:53	0-0	.000	0-0	.000	0-0	.000	0	0	0	1.3	0	0	1	0	0.9		
Totals		0	68:57	4-13	.308	0-2	.000	2-2	1.000	8	6	14	1.3	12	3	6	2	1	10	0.9

Player Averages

Games Played	Minutes/ game	Points/ game	FG Pct	3FG Pct	FT Pct	Rebounds/ game	Assists/ game	Turnovers/ game	Assist/Turnover ratio	Steals/ game	Blocks/ game
11	6.3	0.9	30.8	0.0	100.0	1.3	0.3	0.5	0.5	0.1	0.2

CAREER STATISTICS

SEASON	TEAM	GP-GS	MIN	Field Goals		3-Point		F-Throws		Rebounds		PF-FO		A	TO	BLK	STL	Scoring		
				FG-FGA	FG%	3FG-3FGA	3FG%	FT-FTA	FT%	OFF	DEF	TOT	AVG					PTS	AVG	
2019-20	FIU	6-0	37/6.1	3-4	.750	0-0	.000	1-3	.333	3	5	8	1.3	11-0	0	4	1	0	7	1.2
2020-21	FIU	25-3	350/14.0	42-71	.592	0-0	.000	15-26	.577	32	56	88	3.5	62-2	10	29	9	6	99	4.0
2021-22	FIU	32-0	340/10.6	28-53	.528	0-6	.000	4-15	.267	31	47	78	2.4	42-0	20	22	7	12	60	1.9
2022-23	FIU	11-0	69/6.3	4-13	.308	0-2	.000	2-2	1.000	8	6	14	1.3	12-0	3	6	2	1	10	0.9
TOTAL		74-3	795/10.7	77-141	.546	0-8	.000	22-46	.478	74	114	188	2.5	127-2	33	61	19	19	176	2.4

CAREER STATISTICS



20

AUSTIN WILLIAMS



Gr. | Guard • 6-4, 200

Roseland, N.J.

Seton Hall Prep

Hartford

OTHER NOTABLES

2022-23

10+ Points	-
5+ Assists	-
2+ 3PG	-
5+ Rebounds	-

(Career/Season Highs)

Points

Career 34 vs. Vermont (2/14/22)

Season --

Field Goals

Career 13 vs. Vermont (2/14/22)

Season --

Field Goal Attempts

Career 23 at Stony Brook (2/19/22)

Season --

3-Point Field Goals

Career 4 (3x), vs. Vermont (2/14/22)

Season --

3-Point Field Goal Attempts

Career 8 at Stony Brook (2/19/22)

Season --

Free Throws Made

Career 9 vs. UMass Lowell (3/13/21)

Season --

Rebounds

Career 15 vs. Binghamton (2/27/21)

Season --

Assists

Career 7 (4x)

Season --

Blocks

Career 2 (3x), vs. Vermont (2/14/22)

Season --

Steals

Career 5 at UMBC (2/9/22)

Season --

21

JOHN WILLIAMS JR.



Gr. | Guard • 6-4, 190

Augusta, Ga.

T.W. Josey

Glenville State

OTHER NOTABLES

2022-23

10+ Points	5x
5+ Assists	-
3+ 3PG	-
5+ Rebounds	-

(Career/Season Highs)

Points

Career 52 at Frostburg St. (2/8/21)

Season 14 at NC State (11/15/22)

Field Goals

Career 19 at Frostburg St. (2/8/21)

Season 6 at NC State (11/15/22)

Field Goal Attempts

Career 28 vs. Salem (WV) (2/21/22)

Season 9 (2x), vs. Eastern Wash. (11/27/22)

3-Point Field Goals

Career 9 at Frostburg St. (2/8/21)

Season 1 (2x), vs. Eastern Wash. (11/27/22)

3-Point Field Goal Attempts

Career 16 at Wheeling (1/5/22)

Season 4 vs. Bryant (11/19/22)

Free Throws Made

Career 12 vs. Notre Dame (OH) (12/1/21)

Season 4 (2x), vs. Incarnate Word (12/21/22)

Rebounds

Career 14 at Fairmont St. (2/2/22)

Season 4 (4x), vs. Eastern Mich. (1/30/22)

Assists

Career 14 vs. Davis & Elkins (1/12/22)

Season 3 vs. Stony Brook (11/23/22)

Blocks

Career 3 (4x)

Season 1 (3x), vs. Eastern Wash. (11/27/22)

Steals

Career 4 (2x), at Charleston (WV) (2/23/22)

Season 2 (3x), vs. Eastern Wash. (11/27/22)

Opponent	Date	GS	MIN	Total FG-FGA	PCT	3-Pointers 3FG-3FGA	PCT	Free throws FT-FTA	PCT	Rebounds OFF DEF TOT AVG	PF	A	TO	BLK	STL	PTS	AVG
Houston Christian	11/07/2022		24:37	5-9	.556	0-2	.000	0-0	.000	0 4 4 4.0	1	1	1	1	1	10	10.0
Fla. National	11/10/2022		15:14	5-8	.625	0-3	.000	0-2	.000	1 1 2 3.0	0	2	0	0	2	10	10.0
at NC State	11/15/2022		20:27	6-8	.750	0-1	.000	2-2	1.000	1 3 4 3.3	2	2	2	1	1	14	11.3
Bryant	11/19/2022		12:47	1-7	.143	1-4	.250	1-2	.500	0 1 1 2.8	1	1	2	0	0	4	9.5
Stony Brook	11/23/2022		18:25	1-4	.250	0-2	.000	0-0	.000	1 2 3 2.8	2	3	1	0	2	8.0	
Eastern Wash.	11/27/2022	*	27:22	4-9	.444	1-2	.500	4-4	1.000	1 3 4 3.0	2	2	2	1	2	13	8.8
Eastern Mich.	11/30/2022	*	31:03	5-8	.625	0-0	.000	3-6	.500	0 4 4 3.1	0	2	2	1	0	13	9.4
at FGCU	12/04/2022		15:57	1-7	.143	0-3	.000	0-0	.000	0 2 2 3.0	1	2	0	0	0	2	8.5
at Howard	12/13/2022		08:24	0-3	.000	0-1	.000	0-0	.000	0 1 1 2.8	1	0	1	0	0	0	7.6
at Fla. Atlantic	12/17/2022		12:54	1-4	.250	0-0	.000	0-0	.000	0 0 0 2.5	1	0	1	0	0	2	7.0
UIW	12/21/2022		15:08	2-3	.667	0-1	.000	4-8	.500	0 2 2 2.5	1	2	1	0	3	8	7.1
Florida Col.	12/29/2022		16:21	1-4	.250	0-3	.000	2-4	.500	0 1 1 2.3	0	2	1	0	0	4	6.8
at North Texas	12/31/2022		10:52	0-3	.000	0-2	.000	1-2	.500	2 0 2 2.3	1	0	2	0	0	1	6.4
Charlotte	01/05/2023		08:09	0-2	.000	0-1	.000	0-0	.000	0 1 1 2.2	1	0	0	0	1	0	5.9
UAB	01/07/2023		02:40	0-1	.000	0-0	.000	0-0	.000	1 1 2 2.2	0	0	3	0	0	0	5.5
Fla. Atlantic	01/11/2023		04:13	0-0	.000	0-0	.000	0-0	.000	0 0 0 2.1	3	0	1	1	0	0	5.2
at Western Ky.	01/14/2023		09:15	1-5	.200	0-1	.000	0-0	.000	1 2 3 2.1	1	3	1	1	1	2	5.0
North Texas	01/16/2023		05:17	0-1	.000	0-1	.000	0-0	.000	0 2 2 2.1	0	0	0	0	0	0	4.7
at UTEP	01/19/2023		15:27	1-3	.333	1-2	.500	0-0	.000	0 2 2 2.1	2	0	0	0	0	3	4.6
at UTSA	01/21/2023		04:00	0-1	.000	0-1	.000	0-0	.000	0 0 0 2.0	1	0	0	0	0	0	4.4
Western Ky.	01/26/2023		05:22	0-1	.000	0-1	.000	0-0	.000	0 0 0 1.9	0	0	0	0	0	0	4.2
Middle Tenn.	01/28/2023		08:01	1-3	.333	0-1	.000	0-0	.000	0 0 0 1.8	1	0	0	0	1	2	4.1
at Charlotte	02/02/2023		09:38	0-2	.000	0-1	.000	0-0	.000	0 0 0 1.7	1	0	1	0	0	0	3.9
at UAB	02/04/2023		02:42	0-1	.000	0-0	.000	0-0	.000	0 0 0 1.7	0	0	1	0	0	0	3.8
Totals			2 304:14	35-97	.361	3-33	.091	17-30	.567	8 32 40 1.7	23	20	25	6	14	90	3.8

Player Averages

Games Played	Minutes/game	Points/game	FG Pct	3FG Pct	FT Pct	Rebounds/game	Assists/game	Turnovers/game	Assist/Turnover ratio	Steals/game	Blocks/game
24	12.7	3.8	36.1	9.1	56.7	1.7	0.8	1.0	0.8	0.6	0.3

CAREER STATISTICS


SEASON	TEAM	GP-GS	MIN/AVG	Field Goals FG-FGA FG%	3-Point 3FG-3FGA 3FG%	F-Throws FT-FTA FT%	Rebounds OFF DEF TOT AVG	PF-FO	A	TO	BLK	STL	PTS	AVG
2017-18	Marist	29-2	483/16.7	68-143 .476	5-31 .161	33-58 .569	11 71 82 2.8	69-1	35	63	4	20	174	6.0
2018-19	Marist	31-1	508/16.4	55-105 .524	2-5 .400	26-53 .491	21 54 75 2.4	69-1	35	47	4	22	138	4.5
2020-21	Hart	24-24	768/32.0	125-246 .508	24-73 .329	64-93 .688	27 122 149 6.2	67-1	39	55	9	27	338	14.1
2021-22	Hart	27-27	883/32.7	163-326 .500	24-78 .308	86-139 .619	20 121 141 5.2	73-6	91	91	11	34	436	16.1
TOTAL FOR FIU	0-0	0/0.0	0-0 .000	0-0 .000	0-0 .000	0-0 .000	0 0 0 0.0	0-0	0	0	0	0	0	0.0
TOTAL	111-54	2643/23.8	411-820 .501	55-187 .294	209-343 .609	79 368 447 4.0	278-9 200 256 28 103 1086 9.8							

CAREER STATISTICS

SEASON	TEAM	GP-GS	MIN/AVG	Field Goals FG-FGA FG%	3-Point 3FG-3FGA 3FG%	F-Throws FT-FTA FT%	Rebounds OFF DEF TOT AVG	PF-FO	A	TO	BLK	STL	PTS	AVG
2020-21	Glen	13-13	431/33.1	135-245 .551	42-105 .400	49-66 .742	36 62 98 7.5	30-0	31	36	6	10	361	27.8
2021-22	Glen	28-28	1037/37.0	248-556 .446	66-219 .301	120-168 .714	46 196 242 8.6	73-2	110	107	29	33	682	24.4
2022-23	FIU	24-2	304/12.7	35-97 .361	3-33 .091	17-30 .567	8 32 40 1.7	23-0	20	25	6	14	90	3.8
TOTAL FOR FIU	24-2	304/12.7	35-97 .361	3-33 .091	17-30 .567	8 32 40 1.7	23-0 20 25 6 14 90 3.8							
TOTAL	65-43	1772/27.3	418-898 .465	111-357 .311	186-264 .705	90 290 380 5.8	126-2 161 168 41 57 1133 17.4							

23

PETAR KRIVOKAPIC



So. | Guard • 6-4, 200
Budva, Montenegro
Miami Prep School

OTHER NOTABLES

2022-23

10+ Points 4x
5+ Assists -
2+ 3PF 8x
5+ Rebounds 5x

(Career/Season Highs)

Points

Career 18 vs. North Florida (11/28/21)
Season 15 vs. Fla. College (12/29/22)

Field Goals

Career 6 (3x), vs. Fla. College (12/29/22)
Season 6 (3x), vs. Fla. College (12/29/22)

Field Goal Attempts

Career 12 vs. Carver (12/21/20)
Season 10 vs. Fla. College (12/29/22)

3-Point Field Goals

Career 5 (2x), vs. North Florida (11/28/21)
Season 4 (2x), at UTSA (1/21/23)

3-Point Field Goal Attempts

Career 9 vs. Carver (12/21/20)
Season 7 (4x), at UTSA (1/21/23)

Free Throws Made

Career 5 vs. Fla. Memorial (2/1/21)
Season 2 (2x), at Howard (12/13/22)

Rebounds

Career 9 vs. FAU (1/11/23)
Season 9 vs. FAU (1/11/23)

Assists

Career 4 vs. St. Thomas (FL) (1/1/22)
Season 2 (2x), at Howard (12/13/22)

Blocks

Career 1 (5x)
Season 1 vs. Fla. College (12/29/22)

Steals

Career 2 (7x), last vs. UAB (1/7/23)
Season 2 vs. UAB (1/7/23)

24

JADEN GRANT



So. | Guard • 5-11
Davie, Fla.
NSU University School

(Career/Season Highs)

Points

Career 4 vs. Fla. National (11/10/22)
Season 4 vs. Fla. National (11/10/22)

Field Goals

Career 1 (2x), vs. Eastern Wash. (11/27/22)
Season 1 (2x), vs. Eastern Wash. (11/27/22)

Field Goal Attempts

Career 2 (3x), vs. Charlotte (1/5/23)
Season 2 (3x), vs. Charlotte (1/5/23)

3-Point Field Goals

Career --
Season --

3-Point Field Goal Attempts

Career 1 vs. Eastern Wash. (11/27/22)
Season 1 vs. Eastern Wash. (11/27/22)

Free Throws Made

Career 2 vs. Fla. National (11/10/22)
Season 2 vs. Fla. National (11/10/22)

Rebounds

Career 3 vs. Charlotte (1/5/23)
Season 3 vs. Charlotte (1/5/23)

Assists

Career 1 (3x), vs. Western Kentucky (1/27/23)
Season 1 (3x), vs. Western Kentucky (1/27/23)

Blocks

Career 1 vs. Eastern Wash. (11/27/22)
Season 1 vs. Eastern Wash. (11/27/22)

Steals

Career 1 (4x), vs. Charlotte (1/5/23)
Season 1 (4x), vs. Charlotte (1/5/23)

OTHER NOTABLES

2022-23

10+ Points -
5+ Assists -
3+ 3PF -
5+ Rebounds -

Opponent	Date	GS	Total			3-Pointers		Free throws		Rebounds			PF	A	TO	BLK	STL	PTS	AVG		
			MIN	FG-FGA	PCT	3FG-3FGA	PCT	FT-FTA	PCT	OFF	DEF	TOT								AVG	
Houston Christian	11/07/2022		14:11	1-3	.333	0-2	.000	0-0	.000	1	3	4	4.0	1	0	1	0	0	2	2.0	
Fla. National	11/10/2022		18:18	3-7	.429	1-5	.200	0-0	.000	0	4	4	4.0	1	2	0	0	0	7	4.5	
at NC State	11/15/2022		15:10	1-3	.333	1-3	.333	0-1	.000	1	0	1	3.0	1	1	3	0	0	3	4.0	
Bryant	11/19/2022		05:01	0-0	.000	0-0	.000	0-0	.000	1	1	2	2.8	2	0	0	0	0	0	3.0	
Stony Brook	11/23/2022		17:44	3-7	.429	3-6	.500	0-0	.000	0	2	2	2.6	2	1	0	0	0	9	4.2	
Eastern Wash.	11/27/2022		15:39	0-1	.000	0-1	.000	0-0	.000	0	4	4	2.8	2	1	0	0	0	0	3.5	
Eastern Mich.	11/30/2022		11:48	0-3	.000	0-3	.000	0-0	.000	0	1	1	2.6	2	0	1	1	0	0	3.0	
at FGCU	12/04/2022		13:11	0-1	.000	0-1	.000	2-2	1.000	0	1	1	2.4	0	0	0	0	0	2	2.9	
at Howard	12/13/2022		24:25	4-9	.444	3-7	.429	2-3	.667	2	3	5	2.7	0	2	1	0	0	13	4.0	
at Fla. Atlantic	12/17/2022		16:36	1-2	.500	0-1	.000	0-0	.000	0	3	3	2.7	1	0	2	0	0	2	3.8	
UIW	12/21/2022		29:50	5-8	.625	4-7	.571	0-0	.000	0	2	2	2.6	1	1	2	0	1	14	4.7	
Florida Col.	12/29/2022	*	29:40	6-10	.600	3-7	.429	0-1	.000	1	5	6	2.9	0	1	0	1	1	15	5.6	
at North Texas	12/31/2022		25:25	3-7	.429	2-4	.500	0-0	.000	0	1	1	2.8	0	0	0	0	0	8	5.8	
Charlotte	01/05/2023		20:35	1-3	.333	1-1	1.000	2-2	1.000	0	4	4	2.9	1	0	2	1	0	5	5.7	
UAB	01/07/2023		16:26	0-3	.000	0-2	.000	0-0	.000	0	3	3	2.9	0	1	1	0	0	2	5.3	
Fla. Atlantic	01/11/2023	*	33:21	2-6	.333	2-5	.400	2-3	.667	2	7	9	3.3	2	0	1	1	0	8	5.5	
at Western Ky.	01/14/2023	*	24:30	1-7	.143	1-5	.200	5-5	1.000	1	3	4	3.3	2	1	1	0	1	8	5.6	
North Texas	01/16/2023	*	33:06	2-5	.400	1-4	.250	3-3	1.000	1	5	6	3.4	1	0	1	0	1	8	5.8	
at UTEP	01/19/2023	*	13:59	1-4	.250	0-3	.000	1-1	1.000	1	2	3	3.4	3	0	1	0	0	3	5.6	
at UTSA	01/21/2023	*	33:29	5-9	.556	4-7	.571	0-0	.000	1	4	5	3.5	0	1	1	0	1	14	6.1	
Western Ky.	01/26/2023	*	25:42	3-8	.375	2-6	.333	0-0	.000	0	1	1	3.4	1	0	2	0	3	8	6.1	
Middle Tenn.	01/28/2023	*	19:28	2-5	.400	2-2	1.000	0-0	.000	0	1	1	3.3	1	0	0	0	0	6	6.1	
at Charlotte	02/02/2023	*	18:15	1-3	.333	1-3	.333	0-0	.000	0	2	2	3.2	3	0	0	0	0	3	6.0	
at UAB	02/04/2023	*	23:27	2-6	.333	1-4	.250	0-0	.000	1	2	3	3.2	1	0	1	0	0	5	6.0	
Totals			10	499:16	47-120	.392	32-89	.360	17-21	.810	13	64	77	3.2	28	12	21	4	10	143	6.0

Player Averages

Games Played	Minutes/ game	Points/ game	FG Pct	3FG Pct	FT Pct	Rebounds/ game	Assists/ game	Turnovers/ game	Assist/Turnover ratio	Steals/ game	Blocks/ game
24	20.8	6.0	39.2	36.0	81.0	3.2	0.5	0.9	0.6	0.4	0.2

CAREER STATISTICS

			Field Goals		3-Point		F-Throws		Rebounds						Scoring				
SEASON TEAM	GP-GS	MIN/AVG	FG-FGA	FG%	3FG-3FGA	3FG%	FT-FTA	FT%	OFF	DEF	TOT	AVG	PF-FO	A	TO	BLK	STL	PTS	AVG
2020-21 FIU	26-1	329/12.6	32-82	.390	22-59	.373	16-22	.727	8	44	52	2.0	27-0	12	26	1	6	102	3.9
2021-22 FIU	32-0	461/14.4	45-116	.388	37-87	.425	22-24	.917	10	54	64	2.0	24-0	25	23	3	16	149	4.7
2022-23 FIU	24-10	499/20.8	47-120	.392	32-89	.360	17-21	.810	13	64	77	3.2	28-0	12	21	4	10	143	6.0
TOTAL	82-11	1289/15.7	124-318	.390	91-235	.387	55-67	.821	31	162	193	2.4	79-0	49	70	8	32	394	4.8

CAREER STATISTICS

Opponent	Date	GS	MIN	Total		3-Pointers		Free throws		Rebounds			PF	A	TO	BLK	STL	PTS	AVG		
				FG-FGA	PCT	3FG-3FGA	PCT	FT-FTA	PCT	OFF	DEF	TOT								AVG	
Fla. National	11/10/2022		08:22	1-2	.500	0-0	.000	2-2	1.000	0	0	0	0	1	0	0	0	4	4.0		
at NC State	11/15/2022		03:25	0-0	.000	0-0	.000	0-0	.000	0	2	2	1.0	0	0	1	0	0	2.0		
Stony Brook	11/23/2022		03:45	0-0	.000	0-0	.000	0-0	.000	0	2	2	1.3	0	1	0	0	0	1.3		
Eastern Wash.	11/27/2022		01:31	1-2	.500	0-1	.000	0-0	.000	0	0	0	1.0	0	0	1	1	2	1.5		
Eastern Mich.	11/30/2022		04:47	0-0	.000	0-0	.000	0-0	.000	0	1	1	1.0	1	0	0	0	0	1.2		
at FGCU	12/04/2022		05:23	0-0	.000	0-0	.000	0-0	.000	0	0	0	0.8	1	0	0	0	1	1.0		
at Howard	12/13/2022		06:56	0-1	.000	0-1	.000	1-2	.500	0	1	1	0.9	1	0	0	0	0	1.0		
at Fla. Atlantic	12/17/2022		13:55	0-0	.000	0-0	.000	0-0	.000	0	0	0	0.8	0	0	1	0	1	0.9		
UIW	12/21/2022		08:24	0-1	.000	0-0	.000	0-0	.000	1	1	2	0.9	1	1	0	0	0	0.8		
Florida Col.	12/29/2022		08:24	0-0	.000	0-0	.000	0-0	.000	0	0	0	0.8	1	0	0	0	0	0.7		
Charlotte	01/05/2023		12:19	0-2	.000	0-0	.000	0-0	.000	0	3	3	1.0	0	1	0	0	1	0.6		
Fla. Atlantic	01/11/2023		00:53	0-0	.000	0-0	.000	0-0	.000	0	0	0	0.9	0	0	0	0	0	0.6		
at Western Ky.	01/14/2023		03:45	0-0	.000	0-0	.000	0-0	.000	0	0	0	0.8	0	0	1	0	1	0.5		
North Texas	01/16/2023		03:25	0-0	.000	0-0	.000	0-0	.000	0	1	1	0.9	1	0	0	0	0	0.5		
at UTEP	01/19/2023		05:17	0-1	.000	0-0	.000	0-0	.000	0	1	1	0.9	0	0	0	0	0	0.5		
Western Ky.	01/26/2023		07:21	0-0	.000	0-0	.000	0-0	.000	0	0	0	0.8	1	1	1	0	1	0.4		
Totals			0	97:52	2-9	.222	0-2	.000	3-4	.750	1	12	13	0.8	8	4	5	1	6	7	0.4

Player Averages

Games Played	Minutes/ game	Points/ game	FG Pct	3FG Pct	FT Pct	Rebounds/ game	Assists/ game	Turnovers/ game	Assist/Turnover ratio	Steals/ game	Blocks/ game
16	6.1	0.4	22.2	0.0	75.0	0.8	0.3	0.3	0.8	0.4	0.1



25

CAMERON WILSON



So. | Guard • 6-0
Conyers, Ga.
Rockdale County
Scotland Campus Prep

OTHER NOTABLES

2022-23

10+ Points	-
5+ Assists	-
2+ 3PGF	-
5+ Rebounds	-

(Career/Season Highs)

Points	
Career	--
Season	--
Field Goals	
Career	--
Season	--
Field Goal Attempts	
Career	1 (2x), vs. Stony Brook (11/23/22)
Season	1 (2x), vs. Stony Brook (11/23/22)
3-Point Field Goals	
Career	--
Season	--
3-Point Field Goal Attempts	
Career	--
Season	--
Free Throws Made	
Career	--
Season	--
Rebounds	
Career	1 at NC State (11/15/22)
Season	1 at NC State (11/15/22)
Assists	
Career	1 vs. Fla. National (11/10/22)
Season	1 vs. Fla. National (11/10/22)
Blocks	
Career	--
Season	--
Steals	
Career	1 vs. Stony Brook (11/23/22)
Season	1 vs. Stony Brook (11/23/22)

33

MOHAMED SANOGO



So. | Forward • 6-9, 200
Pittsfield, Mass.
Putnam Science Academy

OTHER NOTABLES

2022-23

10+ Points	5x
5+ Assists	-
2+ Blocks	8x
5+ Rebounds	8x

(Career/Season Highs)

Points	
Career	23 at FGCU (12/4/22)
Season	23 at FGCU (12/4/22)
Field Goals	
Career	9 (2x), at UAB (2/4/23)
Season	9 (2x), at UAB (2/4/23)
Field Goal Attempts	
Career	11 at UAB (2/4/23)
Season	11 at UAB (2/4/23)
3-Point Field Goals	
Career	--
Season	--
3-Point Field Goal Attempts	
Career	1 vs. Eastern Wash. (11/27/22)
Season	1 vs. Eastern Wash. (11/27/22)
Free Throws Made	
Career	5 (2x), at FGCU (12/4/22)
Season	5 (2x), at FGCU (12/4/22)
Rebounds	
Career	8 at FGCU (12/4/22)
Season	8 at FGCU (12/4/22)
Assists	
Career	3 (2x), vs. UAB (1/7/23)
Season	3 (2x), vs. UAB (1/7/23)
Blocks	
Career	2 (6x), at UTSA (1/21/23)
Season	2 (6x), at UTSA (1/21/23)
Steals	
Career	1 (9x), vs. FAU (1/11/23)
Season	1 (4x), vs. FAU (1/11/23)

Opponent	Date	GS	MIN	Total FG-FGA	PCT	3-Pointers 3FG-3FGA	PCT	Free throws FT-FTA	PCT	Rebounds OFF DEF TOT	AVG	PF	A	TO	BLK	STL	PTS	AVG
Fla. National	11/10/2022		05:16	0-1	.000	0-0	.000	0-0	.000	0 0 0	0.0	0	1	0	0	0	0	0.0
at NC State	11/15/2022		03:02	0-0	.000	0-0	.000	0-0	.000	0 1 1	0.5	0	0	0	0	0	0	0.0
Stony Brook	11/23/2022		03:45	0-1	.000	0-1	.000	0-0	.000	0 0 0	0.3	1	0	0	0	1	0	0.0
at Fla. Atlantic	12/17/2022		01:01	0-0	.000	0-0	.000	0-0	.000	0 0 0	0.3	0	0	0	0	0	0	0.0
Totals		0	13:04	0-2	.000	0-1	.000	0-0	.000	0 1 1	0.3	1	1	0	0	1	0	0.0

Player Averages

Games Played	Minutes/ game	Points/ game	FG Pct	3FG Pct	FT Pct	Rebounds/ game	Assists/ game	Turnovers/ game	Assist/Turnover ratio	Steals/ game	Blocks/ game
4	3.3	0.0	0.0	0.0	0.0	0.3	0.3	0.0	1.0	0.3	0.0

Opponent	Date	GS	MIN	Total FG-FGA	PCT	3-Pointers 3FG-3FGA	PCT	Free throws FT-FTA	PCT	Rebounds OFF DEF TOT	AVG	PF	A	TO	BLK	STL	PTS	AVG		
Houston Christian	11/07/2022		11:52	2-2	1.000	0-0	.000	0-2	.000	1 0 1	1.0	3	2	1	2	1	4	4.0		
Fla. National	11/10/2022		13:56	3-4	.750	0-0	.000	2-4	.500	1 3 4	2.5	2	1	2	2	0	8	6.0		
at NC State	11/15/2022		18:12	4-5	.800	0-0	.000	1-5	.200	0 4 4	3.0	3	0	1	0	1	9	7.0		
Bryant	11/19/2022		14:33	0-0	.000	0-0	.000	1-2	.500	1 2 3	3.0	4	1	3	0	0	1	5.5		
Stony Brook	11/23/2022		15:05	0-3	.000	0-0	.000	0-0	.000	0 1 1	2.6	4	1	3	2	0	4	4.4		
Eastern Wash.	11/27/2022		22:21	4-6	.667	0-1	.000	3-4	.750	0 3 3	2.7	0	0	1	0	0	11	5.5		
Eastern Mich.	11/30/2022		19:33	2-2	1.000	0-0	.000	5-10	.500	2 2 4	2.9	1	0	1	1	0	9	6.0		
at FGCU	12/04/2022		30:00	9-10	.900	0-0	.000	5-6	.833	5 3 8	3.5	2	1	0	2	1	23	8.1		
at Howard	12/13/2022		15:39	2-4	.500	0-0	.000	0-0	.000	1 3 4	3.6	2	1	1	0	0	4	7.7		
at Fla. Atlantic	12/17/2022		14:27	5-7	.714	0-0	.000	1-1	1.000	0 4 4	3.6	4	0	1	0	0	11	8.0		
UIW	12/21/2022	*	27:20	2-2	1.000	0-0	.000	1-3	.333	1 2 3	3.5	3	3	0	2	1	5	7.7		
Florida Col.	12/29/2022	*	21:05	0-0	.000	0-0	.000	0-2	.000	0 3 3	3.5	1	0	5	2	1	0	7.1		
at North Texas	12/31/2022	*	12:08	1-1	1.000	0-0	.000	0-0	.000	1 1 2	3.4	1	0	3	1	0	2	6.7		
Charlotte	01/05/2023	*	25:59	3-3	1.000	0-0	.000	3-3	1.000	0 5 5	3.5	1	0	1	0	0	9	6.9		
UAB	01/07/2023	*	29:09	5-6	.833	0-0	.000	0-1	.000	1 4 5	3.6	2	3	0	2	0	10	7.1		
Fla. Atlantic	01/11/2023	*	29:52	3-3	1.000	0-0	.000	0-0	.000	0 4 4	3.6	3	1	1	2	1	6	7.0		
at Western Ky.	01/14/2023	*	26:41	5-8	.625	0-0	.000	0-0	.000	1 2 3	3.6	0	1	1	2	1	10	7.2		
North Texas	01/16/2023	*	20:48	1-2	.500	0-0	.000	2-2	1.000	0 0 0	3.4	2	0	1	1	0	4	7.0		
at UTEP	01/19/2023	*	18:36	1-1	1.000	0-0	.000	0-2	.000	0 2 2	3.3	1	0	5	1	1	2	6.7		
at UTSA	01/21/2023	*	20:16	3-5	.600	0-0	.000	0-0	.000	1 6 7	3.5	2	0	0	2	0	6	6.7		
Western Ky.	01/26/2023	*	21:51	4-7	.571	0-0	.000	0-0	.000	2 5 7	3.7	1	1	0	1	1	8	6.8		
Middle Tenn.	01/28/2023	*	19:44	3-5	.600	0-0	.000	1-2	.500	3 3 6	3.8	4	0	1	2	2	7	6.8		
at Charlotte	02/02/2023	*	18:14	2-4	.500	0-0	.000	0-0	.000	3 2 5	3.8	1	1	1	0	0	4	6.7		
at UAB	02/04/2023	*	28:28	9-11	.818	0-0	.000	2-3	.667	3 4 7	4.0	1	0	1	0	0	20	7.2		
Totals		14	495:49	73-101	.723	0-1	.000	27-52	.519	27	68	95	4.0	48	17	34	27	11	173	7.2

Player Averages

Games Played	Minutes/ game	Points/ game	FG Pct	3FG Pct	FT Pct	Rebounds/ game	Assists/ game	Turnovers/ game	Assist/Turnover ratio	Steals/ game	Blocks/ game
24	20.7	7.2	72.3	0.0	51.9	4.0	0.7	1.4	0.5	0.5	1.1

CAREER STATISTICS

				Field Goals		3-Point		F-Throws		Rebounds							Scoring				
SEASON	TEAM	GP-GS	MIN	AVG	FG-FGA	FG%	3FG-3FGA	3FG%	FT-FTA	FT%	OFF	DEF	TOT	AVG	PF-FO	A	TO	BLK	STL	PTS	AVG
2022-23	FIU	4-0	13/3.3	0-2	.000	0-1	.000	0-0	.000	0	1	1	0.3	1-0	1	0	0	1	0	0.0	
TOTAL		4-0	13/3.3	0-2	.000	0-1	.000	0-0	.000	0	1	1	0.3	1-0	1	0	0	1	0	0.0	

CAREER STATISTICS

		Field Goals			3-Point		F-Throws		Rebounds								Scoring				
SEASON	TEAM	GP-GS	MIN	AVG	FG-FGA	FG%	3FG-3FGA	3FG%	FT-FTA	FT%	OFF	DEF	TOT	AVG	PF-FO	A	TO	BLK	STL	PTS	AVG
2021-22	FIU	24-0	161	6.7	14-21	.667	0-0	.000	1-10	.100	8	24	32	1.3	20-1	3	11	5	5	29	1.2
2022-23	FIU	24-14	496	20.7	73-101	.723	0-1	.000	27-52	.519	27	68	95	4.0	48-0	17	34	27	11	173	7.2
TOTAL		48-14	656	13.7	87-122	.713	0-1	.000	28-62	.452	35	92	127	2.6	68-1	20	45	32	16	202	4.2

44

SETH PINKNEY



Jr. | Center • 7-1, 200
Philadelphia, Pa.
Archbishop Wood Catholic
Quinnipiac

OTHER NOTABLES

2022-23

10+ Points	1x
5+ Assists	-
2+ Blocks	12x
5+ Rebounds	3x

(Career/Season Highs)

Points	
Career	16 vs. Manhattan (1/8/21)
Season	10 vs. Bryant (11/19/22)
Field Goals	
Career	7 vs. Manhattan (1/8/21)
Season	4 (3x), vs. Eastern Wash. (11/27/22)
Field Goal Attempts	
Career	8 vs. Manhattan (1/8/21)
Season	5 (2x), vs. Eastern Wash. (11/27/22)
3-Point Field Goals	
Career	1 vs. Canisius (2/13/21)
Season	--
3-Point Field Goal Attempts	
Career	1 (3x), vs. Western Ky. (1/22/22)
Season	--
Free Throws Made	
Career	6 at Monmouth (1/16/21)
Season	3 vs. FAU (1/11/23)
Rebounds	
Career	10 vs. Canisius (2/12/21)
Season	6 vs. Fla. National (11/10/22)
Assists	
Career	3 vs. Niagara (1/23/21)
Season	1 (2x), vs. Fla. National (11/10/22)
Blocks	
Career	7 vs. Saint Peter's (3/4/21)
Season	3 vs. Houston Christian (11/7/22)
Steals	
Career	2 vs. Saint Peter's (3/4/21)
Season	1 (5x), vs. Western Ky. (1/27/23)

Opponent	Date	GS	MIN	Total		3-Pointers		Free throws		Rebounds			PF	A	TO	BLK	STL	PTS	AVG		
				FG-FGA	PCT	3FG-3FGA	PCT	FT-FTA	PCT	OFF	DEF	TOT									
Houston Christian	11/07/2022	*	18:13	1-2	.500	0-0	.000	0-2	.000	1	2	3	3.0	0	0	0	3	0	2	2.0	
Fla. National	11/10/2022	*	15:30	1-1	1.000	0-0	.000	2-3	.667	2	4	6	4.5	2	1	0	0	0	4	3.0	
at NC State	11/15/2022	*	13:52	2-2	1.000	0-0	.000	1-2	.500	0	4	4	4.3	1	1	0	2	1	5	3.3	
Bryant	11/19/2022	*	24:15	4-4	1.000	0-0	.000	2-2	1.000	0	5	5	4.5	1	0	1	2	0	10	5.3	
Stony Brook	11/23/2022	*	19:13	4-5	.800	0-0	.000	1-1	1.000	2	3	5	4.6	0	1	0	1	1	9	6.0	
Eastern Wash.	11/27/2022	*	18:57	4-5	.800	0-0	.000	1-1	1.000	1	3	4	4.5	4	0	0	2	0	9	6.5	
Eastern Mich.	11/30/2022	*	17:45	1-1	1.000	0-0	.000	1-2	.500	1	1	2	4.1	3	0	0	0	0	3	6.0	
at FGCU	12/04/2022	*	07:22	1-1	1.000	0-0	.000	0-0	.000	2	1	3	4.0	1	0	0	0	0	2	5.5	
at Howard	12/13/2022	*	16:16	1-4	.250	0-0	.000	0-0	.000	0	3	3	3.9	4	0	2	3	0	2	5.1	
at Fla. Atlantic	12/17/2022	*	13:27	0-0	.000	0-0	.000	0-0	.000	0	3	3	3.8	4	0	2	2	0	0	4.6	
Florida Col.	12/29/2022		08:25	1-1	1.000	0-0	.000	0-0	.000	0	2	2	3.6	4	0	1	0	1	2	4.4	
at North Texas	12/31/2022		14:23	1-2	.500	0-0	.000	1-2	.500	2	0	2	3.5	3	0	1	1	0	3	4.3	
Charlotte	01/05/2023		07:45	1-2	.500	0-0	.000	0-0	.000	0	1	1	3.3	4	0	0	1	0	2	4.1	
UAB	01/07/2023		15:51	2-2	1.000	0-0	.000	0-0	.000	0	0	0	3.1	1	1	1	2	1	4	4.1	
Fla. Atlantic	01/11/2023		17:02	1-2	.500	0-0	.000	3-6	.500	1	3	4	3.1	4	0	1	2	0	5	4.1	
at Western Ky.	01/14/2023		12:59	1-3	.333	0-0	.000	0-0	.000	0	0	0	2.9	3	0	0	2	0	2	4.0	
North Texas	01/16/2023		17:28	1-1	1.000	0-0	.000	0-0	.000	0	2	2	2.9	1	0	0	3	0	2	3.9	
at UTEP	01/19/2023		05:40	0-1	.000	0-0	.000	0-0	.000	0	0	0	2.7	4	0	0	0	0	0	3.7	
at UTSA	01/21/2023		16:59	1-3	.333	0-0	.000	0-0	.000	2	1	3	2.7	1	1	0	2	0	2	3.6	
Western Ky.	01/26/2023		18:16	1-1	1.000	0-0	.000	0-0	.000	1	1	2	2.7	3	0	1	1	1	2	3.5	
Middle Tenn.	01/28/2023		13:57	1-1	1.000	0-0	.000	2-2	1.000	0	2	2	2.7	3	0	0	0	0	4	3.5	
at Charlotte	02/02/2023		20:29	3-3	1.000	0-0	.000	0-0	.000	0	4	4	2.7	1	2	0	0	0	6	3.6	
at UAB	02/04/2023		13:43	1-1	1.000	0-0	.000	0-0	.000	0	2	2	2.7	2	0	0	2	0	2	3.6	
Totals			10	347:46	34-48	.708	0-0	.000	14-23	.609	15	47	62	2.7	54	7	10	31	5	82	3.6

Player Averages

Games Played	Minutes/ game	Points/ game	FG Pct	3FG Pct	FT Pct	Rebounds/ game	Assists/ game	Turnovers/ game	Assist/Turnover ratio	Steals/ game	Blocks/ game
23	15.1	3.6	70.8	0.0	60.9	2.7	0.3	0.4	0.7	0.2	1.3

CAREER STATISTICS

SEASON	TEAM	GP-GS	MIN/AVG	Field Goals		3-Point		F-Throws		Rebounds			Scoring							
				FG-FGA	FG%	3FG-3FGA	3FG%	FT-FTA	FT%	OFF	DEF	TOT	AVG	PF-FO	A	TO	BLK	STL	PTS	AVG
2019-20	QU	30-1	334/11.1	37-50	.740	0-0	.000	17-32	.531	27	61	88	2.9	42-0	3	15	43	2	91	3.0
2020-21	QU	22-21	508/23.1	63-80	.788	1-1	1.000	48-74	.649	30	76	106	4.8	58-3	10	15	51	12	175	8.0
2021-22	FIU	32-32	549/17.1	57-90	.633	0-2	.000	13-30	.433	39	95	134	4.2	63-1	7	22	38	9	127	4.0
2022-23	FIU	23-10	348/15.1	34-48	.708	0-0	.000	14-23	.609	15	47	62	2.7	54-0	7	10	31	5	82	3.6
TOTAL FOR FIU		55-42	896/16.3	91-138	.659	0-2	.000	27-53	.509	54	142	196	3.6	117-1	14	32	69	14	209	3.8
TOTAL		107-64	1738/16.2	191-268	.713	1-3	.333	92-159	.579	111	279	390	3.6	217-4	27	62	163	28	475	4.4

2022-23 COMBINED STATS



2022-23 FIU Men's Basketball Combined Team Statistics All games

Page 1/1
as of Feb 08, 2023

Game Records

Record	Overall	Home	Away	Neutral
ALL GAMES	12-12	10-4	2-8	0-0
CONFERENCE	6-7	4-2	2-5	0-0
NON-CONFERENCE	6-5	6-2	0-3	0-0

Score by Periods

Team	1st	2nd	OT	TOT
FIU	824	880	18	1722
Opponents	826	920	19	1765

Team Box Score

No.	Player				Total		3-Point		F-Throw		Rebounds													
		GP-GS	MIN	AVG	FG-FGA	FG%	3FG-3FGA	3FG%	FT-FTA	FT%	OFF	DEF	TOT	AVG	PF	DQ	A	TO	BLK	STL	PTS	AVG		
2	JONES, Denver	22-22	725:48	33.0	143-289	.495	47-121	.388	97-113	.858	18	68	86	3.9	34	0	44	68	1	42	430	19.5		
4	DEAN, Arturo	24-15	693:28	28.9	120-257	.467	10-44	.227	33-60	.550	28	73	101	4.2	58	1	81	78	7	59	283	11.8		
1	GITTENS, Dashon	22-15	476:25	21.7	65-128	.508	15-45	.333	20-32	.625	15	38	53	2.4	47	1	32	32	6	18	165	7.5		
0	GUADARRAMA, Nick	23-23	590:44	25.7	62-161	.385	30-89	.337	14-22	.636	23	69	92	4.0	53	0	45	40	9	23	168	7.3		
33	SANOGO, Mohamed	24-14	495:49	20.7	73-101	.723	0-1	.000	27-52	.519	27	68	95	4.0	48	0	17	34	27	11	173	7.2		
3	HAWKINS, Javaunte	24-9	475:33	19.8	51-142	.359	29-91	.319	14-14	1.000	7	34	41	1.7	23	0	32	22	1	22	145	6.0		
23	KRIVOKAPIC, Petar	24-10	499:16	20.8	47-120	.392	32-89	.360	17-21	.810	13	64	77	3.2	28	0	12	21	4	10	143	6.0		
21	WILLIAMS JR., John	24-2	304:14	12.7	35-97	.361	3-33	.091	17-30	.567	8	32	40	1.7	23	0	20	25	6	14	90	3.8		
44	PINKNEY, Seth	23-10	347:46	15.1	34-48	.708	0-0	.000	14-23	.609	15	47	62	2.7	54	0	7	10	31	5	82	3.6		
11	BREWER, Jayden	12-0	61:03	5.1	11-21	.524	0-3	.000	4-7	.571	2	9	11	0.9	4	0	3	6	1	4	26	2.2		
12	WILCOX, Dante	11-0	68:57	6.3	4-13	.308	0-2	.000	2-2	1.000	8	6	14	1.3	12	0	3	6	2	1	10	0.9		
24	GRANT, Jaden	16-0	97:52	6.1	2-9	.222	0-2	.000	3-4	.750	1	12	13	0.8	8	0	4	5	1	6	7	0.4		
25	WILSON, Cameron	4-0	13:04	3.3	0-2	.000	0-1	.000	0-0	.000	0	1	1	0.3	1	0	1	0	0	1	0	0.0		
Team											37	42	79					12						
Total		24	4850		647-1388	.466	166-521	.319	262-380	.689	202	563	765	31.9	393	2	301	359	96	216	1722	71.8		
Opponents		24	4850		628-1430	.439	208-584	.356	301-403	.747	295	602	897	37.4	364	2	341	392	74	200	1765	73.5		

Team Statistics

	FIU	OPP
Scoring	1722	1765
Points per game	71.8	73.5
Scoring margin	-1.8	-
Field goals-att	647-1388	628-1430
Field goal pct	.466	.439
3 point fg-att	166-521	208-584
3-point FG pct	.319	.356
3-pt FG made per game	6.9	8.7
Free throws-att	262-380	301-403
Free throw pct	.689	.747
F-Throws made per game	10.9	12.5
Rebounds	765	897
Rebounds per game	31.9	37.4
Rebounding margin	-5.5	-
Assists	301	341
Assists per game	12.5	14.2
Turnovers	359	392
Turnovers per game	15.0	16.3
Turnover margin	+1.4	-
Assist/turnover ratio	0.8	0.9
Steals	216	200
Steals per game	9.0	8.3
Blocks	96	74
Blocks per game	4.0	3.1
Winning streak	0	-
Home win streak	2	-
Attendance	14294	35157
Home games-Avg/Game	14-1021	10-3516
Neutral site-Avg/Game	-	0-0

Team Results

Date	Opponent		Score	Att.
11/07/2022	Houston Christian	W	77-66	1104
11/10/2022	Fla. National	W	95-74	643
11/15/2022	at NC State	L	74-107	9543
11/19/2022	Bryant	L	85-91	573
11/23/2022	Stony Brook	W	83-50	676
11/27/2022	Eastern Wash.	W	90-79	456
11/30/2022	Eastern Mich.	L	68-80	1150
12/04/2022	at FGCU	L	65-74	2033
12/13/2022	at Howard	L	59-71	654
12/17/2022	at Fla. Atlantic	L	53-79	1797
12/21/2022	UIW	W	79-74	718
12/29/2022	Florida Col.	W	69-64	848
12/31/2022	at North Texas	L	57-72	2934
01/05/2023	Charlotte	W	62-60	819
01/07/2023	UAB	Wot	90-87	1152
01/11/2023	Fla. Atlantic	Lot	73-77	2244
01/14/2023	at Western Ky.	L	59-70	4743
01/16/2023	North Texas	L	57-64	1183
01/19/2023	at UTEP	L	61-81	3648
01/21/2023	at UTSA	W	77-72	1414
01/26/2023	Western Ky.	W	78-69	1417
01/28/2023	Middle Tenn.	W	82-74	1311
02/02/2023	at Charlotte	W	57-54	3073
02/04/2023	at UAB	L	72-76	5318

2022-23 SEASON/CAREER STATS



2022-23 FIU Men's Basketball Season/Career Statistics All games

Page 1/1
as of Feb 08, 2023

Summary

Player	Season Statistics										Career Statistics									
	GP-GS	MIN/G	FG%	3FG%	FT%	R/G	A/G	STL	BLK	PTS/G	GP-GS	MIN/G	FG%	3FG%	FT%	R/G	A/G	STL	BLK	PTS/G
BREWER, Jayden	12-0	5.1	.524	.000	.571	0.9	0.3	4	1	2.2	12-0	5.1	.524	.000	.571	0.9	0.3	4	1	2.2
DEAN, Arturo	24-15	28.9	.467	.227	.550	4.2	3.4	59	7	11.8	24-15	28.9	.467	.227	.550	4.2	3.4	59	7	11.8
GITTENS, Dashon	22-15	21.7	.508	.333	.625	2.4	1.5	18	6	7.5	22-15	21.7	.508	.333	.625	2.4	1.5	18	6	7.5
GRANT, Jaden	16-0	6.1	.222	.000	.750	0.8	0.3	6	1	0.4	16-0	6.1	.222	.000	.750	0.8	0.3	6	1	0.4
GUADARRAMA, Nick	23-23	25.7	.385	.337	.636	4.0	2.0	23	9	7.3	119-101	29.5	.443	.347	.672	5.6	2.2	109	52	10.8
HAWKINS, Javaunte	24-9	19.8	.359	.319	1.000	1.7	1.3	22	1	6.0	82-12	17.7	.366	.340	.793	1.2	1.2	60	4	5.8
JONES, Denver	22-22	33.0	.495	.388	.858	3.9	2.0	42	1	19.5	53-29	29.4	.441	.365	.878	3.8	2.2	70	3	15.5
KRIVOKAPIC, Petar	24-10	20.8	.392	.360	.810	3.2	0.5	10	4	6.0	82-11	15.7	.390	.387	.821	2.4	0.6	32	8	4.8
PINKNEY, Seth	23-10	15.1	.708	.000	.609	2.7	0.3	5	31	3.6	107-64	16.2	.713	.333	.579	3.6	0.3	28	163	4.4
SANOGO, Mohamed	24-14	20.7	.723	.000	.519	4.0	0.7	11	27	7.2	48-14	13.7	.713	.000	.452	2.6	0.4	16	32	4.2
WILCOX, Dante	11-0	6.3	.308	.000	1.000	1.3	0.3	1	2	0.9	74-3	10.7	.546	.000	.478	2.5	0.4	19	19	2.4
WILLIAMS JR., John	24-2	12.7	.361	.091	.567	1.7	0.8	14	6	3.8	65-43	27.3	.465	.311	.705	5.8	2.5	57	41	17.4
WILSON, Cameron	4-0	3.3	.000	.000	.000	0.3	0.3	1	0	0.0	4-0	3.3	.000	.000	.000	0.3	0.3	1	0	0.0

Scoring

Player	Season Statistics								Career Statistics							
	FG-FGA	FG%	3FG-3FGA	3FG%	FT-FTA	FT%	PTS	PTS/G	FG-FGA	FG%	3FG-3FGA	3FG%	FT-FTA	FT%	PTS	PTS/G
BREWER, Jayden	11-21	.524	0-3	.000	4-7	.571	26	2.2	11-21	.524	0-3	.000	4-7	.571	26	2.2
DEAN, Arturo	120-257	.467	10-44	.227	33-60	.550	283	11.8	120-257	.467	10-44	.227	33-60	.550	283	11.8
GITTENS, Dashon	65-128	.508	15-45	.333	20-32	.625	165	7.5	65-128	.508	15-45	.333	20-32	.625	165	7.5
GRANT, Jaden	2-9	.222	0-2	.000	3-4	.750	7	0.4	2-9	.222	0-2	.000	3-4	.750	7	0.4
GUADARRAMA, Nick	62-161	.385	30-89	.337	14-22	.636	168	7.3	461-1041	.443	159-458	.347	205-305	.672	1286	10.8
HAWKINS, Javaunte	51-142	.359	29-91	.319	14-14	1.000	145	6.0	168-459	.366	115-338	.340	23-29	.793	474	5.8
JONES, Denver	143-289	.495	47-121	.388	97-113	.858	430	19.5	257-583	.441	96-263	.365	209-238	.878	819	15.5
KRIVOKAPIC, Petar	47-120	.392	32-89	.360	17-21	.810	143	6.0	124-318	.390	91-235	.387	55-67	.821	394	4.8
PINKNEY, Seth	34-48	.708	0-0	.000	14-23	.609	82	3.6	191-268	.713	1-3	.333	92-159	.579	475	4.4
SANOGO, Mohamed	73-101	.723	0-1	.000	27-52	.519	173	7.2	87-122	.713	0-1	.000	28-62	.452	202	4.2
WILCOX, Dante	4-13	.308	0-2	.000	2-2	1.000	10	0.9	77-141	.546	0-8	.000	22-46	.478	176	2.4
WILLIAMS JR., John	35-97	.361	3-33	.091	17-30	.567	90	3.8	418-898	.465	111-357	.311	186-264	.705	1133	17.4
WILSON, Cameron	0-2	.000	0-1	.000	0-0	.000	0	0.0	0-2	.000	0-1	.000	0-0	.000	0	0.0

Totals

Player	Season Statistics								Career Statistics							
	O-REB	D-REB	TOTAL	PF	FO	A	TO	A/TO	O-REB	D-REB	TOTAL	PF	FO	A	TO	A/TO
BREWER, Jayden	2	9	11	4	0	3	6	0.5	2	9	11	4	0	3	6	0.5
DEAN, Arturo	28	73	101	58	1	81	78	1.0	28	73	101	58	1	81	78	1.0
GITTENS, Dashon	15	38	53	47	1	32	32	1.0	15	38	53	47	1	32	32	1.0
GRANT, Jaden	1	12	13	8	0	4	5	0.8	1	12	13	8	0	4	5	0.8
GUADARRAMA, Nick	23	69	92	53	0	45	40	1.1	174	495	669	288	4	257	231	1.1
HAWKINS, Javaunte	7	34	41	23	0	32	22	1.5	15	85	100	72	0	101	77	1.3
JONES, Denver	18	68	86	34	0	44	68	0.6	40	161	201	79	0	115	120	1.0
KRIVOKAPIC, Petar	13	64	77	28	0	12	21	0.6	31	162	193	79	0	49	70	0.7
PINKNEY, Seth	15	47	62	54	0	7	10	0.7	111	279	390	217	4	27	62	0.4
SANOGO, Mohamed	27	68	95	48	0	17	34	0.5	35	92	127	68	1	20	45	0.4
WILCOX, Dante	8	6	14	12	0	3	6	0.5	74	114	188	127	2	33	61	0.5
WILLIAMS JR., John	8	32	40	23	0	20	25	0.8	90	290	380	126	2	161	168	1.0
WILSON, Cameron	0	1	1	1	0	1	0	0.0	0	1	1	1	0	1	0	0.0

FIU GAME HIGHS

POINTS	95	Fla. National (11/10/2022)
	90	UAB (01/07/2023)
	90	Eastern Wash. (11/27/2022)
	85	Bryant (11/19/2022)
	83	Stony Brook (11/23/2022)
FIELD GOALS MADE	36	Fla. National (11/10/2022)
	33	Houston Christian (11/07/2022)
FIELD GOAL ATTEMPTS	68	Fla. National (11/10/2022)
	66	Houston Christian (11/07/2022)
FIELD GOAL PERCENTAGE	.552 (32-58)	Eastern Wash. (11/27/2022)
	.534 (31-58)	at NC State (11/15/2022)
3 PT FG MADE	14	Stony Brook (11/23/2022)
	12	Middle Tenn. (01/28/2023)
3 PT FG ATTEMPTS	38	Stony Brook (11/23/2022)
	33	at UTSA (01/21/2023)
3 PT FG PERCENTAGE	.522 (12-23)	Middle Tenn. (01/28/2023)
	.429 (6-14)	at North Texas (12/31/2022)
FREE THROWS MADE	20	Eastern Wash. (11/27/2022)
	18	UAB (01/07/2023)
FREE THROW ATTEMPTS	24	Eastern Mich. (11/30/2022)
	23	UAB (01/07/2023)
	23	Bryant (11/19/2022)
FREE THROW PERCENTAGE	1.000 (7-7)	Stony Brook (11/23/2022)
	.909 (20-22)	Eastern Wash. (11/27/2022)
	.909 (10-11)	at UTSA (01/21/2023)
REBOUNDS	42	Fla. National (11/10/2022)
	38	Stony Brook (11/23/2022)
ASSISTS	23	Stony Brook (11/23/2022)
	22	Fla. National (11/10/2022)
STEALS	14	at UAB (02/04/2023)
	13	at Western Ky. (01/14/2023)
	13	UAB (01/07/2023)
	13	Stony Brook (11/23/2022)
BLOCKED SHOTS	8	Houston Christian (11/07/2022)
	7	at UTSA (01/21/2023)
	7	Fla. Atlantic (01/11/2023)
TURNOVERS	23	at Fla. Atlantic (12/17/2022)
	22	UAB (01/07/2023)
	22	at NC State (11/15/2022)
FOULS	21	at North Texas (12/31/2022)
	20	at UTSA (01/21/2023)
	20	Fla. Atlantic (01/11/2023)

FIU GAME LOWS

POINTS	53	at Fla. Atlantic (12/17/2022)
	57	at Charlotte (02/02/2023)
	57	North Texas (01/16/2023)
	57	at North Texas (12/31/2022)
	59	at Western Ky. (01/14/2023)
	59	at Howard (12/13/2022)
FIELD GOALS MADE	19	North Texas (01/16/2023)
	21	at UTEP (01/19/2023)
	21	at Fla. Atlantic (12/17/2022)
FIELD GOAL ATTEMPTS	40	North Texas (01/16/2023)
	47	at Charlotte (02/02/2023)
	47	at UTEP (01/19/2023)
FIELD GOAL PERCENTAGE	.354 (23-65)	at Howard (12/13/2022)
	.355 (22-62)	at Western Ky. (01/14/2023)
3 PT FG MADE	1	at Fla. Atlantic (12/17/2022)
	1	Eastern Mich. (11/30/2022)
3 PT FG ATTEMPTS	9	at Fla. Atlantic (12/17/2022)
	14	at North Texas (12/31/2022)
3 PT FG PERCENTAGE	.067 (1-15)	Eastern Mich. (11/30/2022)
	.111 (1-9)	at Fla. Atlantic (12/17/2022)
FREE THROWS MADE	4	Western Ky. (01/26/2023)
	6	at Howard (12/13/2022)
FREE THROW ATTEMPTS	5	Western Ky. (01/26/2023)
	7	Stony Brook (11/23/2022)
FREE THROW PERCENTAGE	.458 (11-24)	Eastern Mich. (11/30/2022)
	.467 (7-15)	at NC State (11/15/2022)
REBOUNDS	19	at UTEP (01/19/2023)
	25	Western Ky. (01/26/2023)
	25	at North Texas (12/31/2022)
ASSISTS	4	at Fla. Atlantic (12/17/2022)
	7	at UTEP (01/19/2023)
	7	North Texas (01/16/2023)
	7	Charlotte (01/05/2023)
STEALS	3	North Texas (01/16/2023)
	3	at North Texas (12/31/2022)
BLOCKED SHOTS	0	at Charlotte (02/02/2023)
	2	Middle Tenn. (01/28/2023)
	2	at Fla. Atlantic (12/17/2022)
TURNOVERS	6	at UTSA (01/21/2023)
	8	Charlotte (01/05/2023)
FOULS	8	Houston Christian (11/07/2022)
	12	Eastern Mich. (11/30/2022)

OPPONENT GAME HIGHS

POINTS	107	at NC State (11/15/2022)
	91	Bryant (11/19/2022)
	87	UAB (01/07/2023)
	81	at UTEP (01/19/2023)
	80	Eastern Mich. (11/30/2022)
FIELD GOALS MADE	39	at NC State (11/15/2022)
	35	UAB (01/07/2023)
FIELD GOAL ATTEMPTS	76	at NC State (11/15/2022)
	70	UAB (01/07/2023)
	70	Bryant (11/19/2022)
FIELD GOAL PERCENTAGE	.571 (32-56)	at UTEP (01/19/2023)
	.513 (39-76)	at NC State (11/15/2022)
3 PT FG MADE	15	at NC State (11/15/2022)
	13	Fla. Atlantic (01/11/2023)
3 PT FG ATTEMPTS	33	Fla. Atlantic (01/11/2023)
	33	at NC State (11/15/2022)
3 PT FG PERCENTAGE	.524 (11-21)	at North Texas (12/31/2022)
	.522 (12-23)	Houston Christian (11/07/2022)
FREE THROWS MADE	16	at Charlotte (02/02/2023)
	16	Bryant (11/19/2022)
FREE THROW ATTEMPTS	21	Middle Tenn. (01/28/2023)
	21	Florida Col. (12/29/2022)
FREE THROW PERCENTAGE	.889 (16-18)	Bryant (11/19/2022)
	.875 (14-16)	at Fla. Atlantic (12/17/2022)
REBOUNDS	52	at UTSA (01/21/2023)
	46	at UAB (02/04/2023)
ASSISTS	21	UAB (01/07/2023)
	21	at NC State (11/15/2022)
STEALS	17	at NC State (11/15/2022)
	13	Middle Tenn. (01/28/2023)
BLOCKED SHOTS	9	at Western Ky. (01/14/2023)
	6	North Texas (01/16/2023)
	6	at Howard (12/13/2022)
	6	at FGCU (12/04/2022)
	6	Bryant (11/19/2022)
TURNOVERS	22	at UAB (02/04/2023)
	22	Houston Christian (11/07/2022)
FOULS	20	Middle Tenn. (01/28/2023)
	20	UAB (01/07/2023)
	20	Eastern Wash. (11/27/2022)

OPPONENT GAME LOWS

POINTS	50	Stony Brook (11/23/2022)
	54	at Charlotte (02/02/2023)
	60	Charlotte (01/05/2023)
	64	North Texas (01/16/2023)
	64	Florida Col. (12/29/2022)
FIELD GOALS MADE	15	Stony Brook (11/23/2022)
	17	at Charlotte (02/02/2023)
FIELD GOAL ATTEMPTS	46	at North Texas (12/31/2022)
	49	at Charlotte (02/02/2023)
	49	at Western Ky. (01/14/2023)
FIELD GOAL PERCENTAGE	.300 (15-50)	Stony Brook (11/23/2022)
	.347 (17-49)	at Charlotte (02/02/2023)
3 PT FG MADE	4	at Charlotte (02/02/2023)
	4	UAB (01/07/2023)
3 PT FG ATTEMPTS	16	at UAB (02/04/2023)
	16	UAB (01/07/2023)
3 PT FG PERCENTAGE	.174 (4-23)	at Charlotte (02/02/2023)
	.241 (7-29)	at Fla. Atlantic (12/17/2022)
FREE THROWS MADE	4	Houston Christian (11/07/2022)
	9	Fla. National (11/10/2022)
FREE THROW ATTEMPTS	5	Houston Christian (11/07/2022)
	14	Western Ky. (01/26/2023)
	14	North Texas (01/16/2023)
	14	Charlotte (01/05/2023)
	14	Eastern Mich. (11/30/2022)
	14	Fla. National (11/10/2022)
FREE THROW PERCENTAGE	.556 (10-18)	Eastern Wash. (11/27/2022)
	.632 (12-19)	Stony Brook (11/23/2022)
REBOUNDS	28	at Charlotte (02/02/2023)
	29	Middle Tenn. (01/28/2023)
ASSISTS	7	at Charlotte (02/02/2023)
	10	Charlotte (01/05/2023)
	10	Florida Col. (12/29/2022)
	10	Stony Brook (11/23/2022)
STEALS	1	Charlotte (01/05/2023)
	3	Stony Brook (11/23/2022)
BLOCKED SHOTS	0	at UTEP (01/19/2023)
	0	Florida Col. (12/29/2022)
TURNOVERS	9	at Charlotte (02/02/2023)
	10	North Texas (01/16/2023)
FOULS	8	Stony Brook (11/23/2022)
	10	at Howard (12/13/2022)



INDIVIDUAL GAME HIGHS

POINTS	29	Denver Jones vs UAB (01/07/2023)
	27	Denver Jones at UTSA (01/21/2023)
	26	Denver Jones vs Stony Brook (11/23/2022)
	25	Denver Jones vs Fla. Atlantic (01/11/2023)
	24	Denver Jones at North Texas (12/31/2022)
FIELD GOALS MADE	10	Denver Jones vs Stony Brook (11/23/2022)
	9	Mohamed Sanogo at UAB (02/04/2023)
	9	Denver Jones at Charlotte (02/02/2023)
	9	Denver Jones at North Texas (12/31/2022)
	9	Denver Jones at Howard (12/13/2022)
	9	Mohamed Sanogo at FGCU (12/04/2022)
	9	Denver Jones vs Bryant (11/19/2022)
	9	Arturo Dean vs Houston Christian (11/07/2022)
FIELD GOAL ATTEMPTS	18	Denver Jones at UTSA (01/21/2023)
	18	Denver Jones vs North Texas (01/16/2023)
	18	Denver Jones vs Fla. Atlantic (01/11/2023)
	18	Denver Jones vs UAB (01/07/2023)
FIELD GOAL PERCENTAGE (min 5 made)	.900 (9-10)	Mohamed Sanogo at FGCU (12/04/2022)
	.875 (7-8)	Denver Jones vs Houston Christian (11/07/2022)
3 PT FG MADE	5	Nick Guadarrama vs UAB (01/07/2023)
	5	Javaunte Hawkins vs Fla. National (11/10/2022)
3 PT FG ATTEMPTS	11	Denver Jones at UTSA (01/21/2023)
	10	Javaunte Hawkins vs Fla. National (11/10/2022)
3 PT FG PERCENTAGE (min 2 made)	1.000 (2-2)	Petar Krivokapic vs Middle Tenn. (01/28/2023)
	1.000 (2-2)	Arturo Dean vs Fla. National (11/10/2022)
FREE THROWS MADE	11	Denver Jones vs UAB (01/07/2023)
	9	Denver Jones at UTSA (01/21/2023)
FREE THROW ATTEMPTS	11	Denver Jones vs UAB (01/07/2023)
	10	Mohamed Sanogo vs Eastern Mich. (11/30/2022)
FREE THROW PERCENTAGE (min 3 made)	1.000 (11-11)	Denver Jones vs UAB (01/07/2023)
	1.000 (9-9)	Denver Jones at UTSA (01/21/2023)
	1.000 (8-8)	Denver Jones vs Houston Christian (11/07/2022)
	1.000 (7-7)	Denver Jones vs UIW (12/21/2022)
	1.000 (7-7)	Denver Jones vs Eastern Wash. (11/27/2022)
	1.000 (6-6)	Denver Jones vs Middle Tenn. (01/28/2023)
	1.000 (5-5)	Petar Krivokapic at Western Ky. (01/14/2023)
	1.000 (4-4)	Denver Jones at UTEP (01/19/2023)
	1.000 (4-4)	John Williams Jr. vs Eastern Wash. (11/27/2022)
	1.000 (4-4)	Arturo Dean vs Stony Brook (11/23/2022)
	1.000 (3-3)	Dashon Gittens at UTEP (01/19/2023)
	1.000 (3-3)	Nick Guadarrama vs North Texas (01/16/2023)
	1.000 (3-3)	Petar Krivokapic vs North Texas (01/16/2023)
	1.000 (3-3)	Mohamed Sanogo vs Charlotte (01/05/2023)
	1.000 (3-3)	Dashon Gittens vs Florida Col. (12/29/2022)
	1.000 (3-3)	Arturo Dean vs Eastern Wash. (11/27/2022)
	1.000 (3-3)	Javaunte Hawkins vs Bryant (11/19/2022)
REBOUNDS	9	Arturo Dean at Western Ky. (01/14/2023)
	9	Petar Krivokapic vs Fla. Atlantic (01/11/2023)
	9	Nick Guadarrama vs Stony Brook (11/23/2022)
ASSISTS	7	Arturo Dean vs Middle Tenn. (01/28/2023)
	6	Arturo Dean at UAB (02/04/2023)
	6	Arturo Dean vs Western Ky. (01/26/2023)
	6	Arturo Dean at UTSA (01/21/2023)
	6	Denver Jones vs Eastern Wash. (11/27/2022)

INDIVIDUAL OPPONENT GAME HIGHS

POINTS	34	Gabriel Casillas vs Fla. National (11/10/2022)
	28	Brycen Long vs Houston Christian (11/07/2022)
	27	Brice Williams at Charlotte (02/02/2023)
	26	Emoni Bates vs Eastern Mich. (11/30/2022)
	26	Jarkel Joiner at NC State (11/15/2022)
	26	Casey Morsell at NC State (11/15/2022)
FIELD GOALS MADE	11	Noah Farrakhan vs Eastern Mich. (11/30/2022)
	11	Gabriel Casillas vs Fla. National (11/10/2022)
FIELD GOAL ATTEMPTS	23	Gabriel Casillas vs Fla. National (11/10/2022)
	18	Noah Farrakhan vs Eastern Mich. (11/30/2022)
FIELD GOAL PERCENTAGE (min 5 made)	1.000 (6-6)	Otis Frazier III at UTEP (01/19/2023)
	.857 (6-7)	Jamarion Sharp vs Western Ky. (01/26/2023)
3 PT FG MADE	8	Brycen Long vs Houston Christian (11/07/2022)
	6	Jarkel Joiner at NC State (11/15/2022)
	6	Casey Morsell at NC State (11/15/2022)
3 PT FG ATTEMPTS	14	Gabriel Casillas vs Fla. National (11/10/2022)
	11	Dontaie Allen vs Western Ky. (01/26/2023)
	11	DJ Richards at UTSA (01/21/2023)
	11	Brycen Long vs Houston Christian (11/07/2022)
3 PT FG PERCENTAGE (min 2 made)	1.000 (3-3)	Ledarius Brewer at UAB (02/04/2023)
	1.000 (2-2)	Jon Dos Anjos at UTEP (01/19/2023)
	1.000 (2-2)	Dayvion McKnight at Western Ky. (01/14/2023)
	1.000 (2-2)	Dylan Hayman vs UIW (12/21/2022)
	1.000 (2-2)	LJ Thomas at NC State (11/15/2022)
FREE THROWS MADE	8	Zach Anderson at FGCU (12/04/2022)
	7	Brice Williams at Charlotte (02/02/2023)
	7	Lu'cye Patterson at Charlotte (02/02/2023)
	7	Eric Gaines vs UAB (01/07/2023)
	7	Rubin Jones at North Texas (12/31/2022)
	7	Emoni Bates vs Eastern Mich. (11/30/2022)
	7	Gabriel Casillas vs Fla. National (11/10/2022)
FREE THROW ATTEMPTS	9	Eric Gaines vs UAB (01/07/2023)
	9	Zach Anderson at FGCU (12/04/2022)
FREE THROW PERCENTAGE (min 3 made)	1.000 (7-7)	Brice Williams at Charlotte (02/02/2023)
	1.000 (7-7)	Rubin Jones at North Texas (12/31/2022)
	1.000 (6-6)	Eli Lawrence vs Middle Tenn. (01/28/2023)
	1.000 (4-4)	KJ Buffen at UAB (02/04/2023)
	1.000 (4-4)	Shamar Givance at UTEP (01/19/2023)
	1.000 (4-4)	Kai Huntberry vs North Texas (01/16/2023)
	1.000 (4-4)	Luke Frampton at Western Ky. (01/14/2023)
	1.000 (4-4)	Michael Forrest vs Fla. Atlantic (01/11/2023)
	1.000 (4-4)	Jonathan Cisse vs UIW (12/21/2022)
	1.000 (4-4)	Giancarlo Rosado at Fla. Atlantic (12/17/2022)
	1.000 (4-4)	Shy Odom at Howard (12/13/2022)
	1.000 (4-4)	Isaiah Thompson at FGCU (12/04/2022)
	1.000 (4-4)	Sheriff Gross-Bullock vs Bryant (11/19/2022)
	1.000 (3-3)	Javian Davis at UAB (02/04/2023)
	1.000 (3-3)	Dayvion McKnight vs Western Ky. (01/26/2023)
	1.000 (3-3)	Fallou Diagne at Western Ky. (01/14/2023)
	1.000 (3-3)	Johnell Davis vs Fla. Atlantic (01/11/2023)
	1.000 (3-3)	Tylor Perry at North Texas (12/31/2022)
	1.000 (3-3)	Calvin Finch Jr. vs Florida Col. (12/29/2022)
	1.000 (3-3)	Benjamin Griscti vs UIW (12/21/2022)

EXTENDED SEASON BOX SCORE



2022-23 FIU Men's Basketball Extended Season Box Score All games

Page 1/1
as of Feb 08, 2023

Game Records

Record	Overall	Home	Away	Neutral
ALL GAMES	12-12	10-4	2-8	0-0
CONFERENCE	6-7	4-2	2-5	0-0
NON-CONFERENCE	6-5	6-2	0-3	0-0

Team Box Score Extended

No.	Player	Total				3-Point		F-Throw		Rebounds				PF		DQ		A		TO		A/TO		BLK		STL		PTS		AVG	
		GP-GS	MIN	AVG	FG-FGA	FG%	3FG-3FGA	3FG%	FT-FTA	FT%	OFF	DEF	TOT	AVG	PF	DQ	A	A/G	TO	TO/G	A/TO	BLK	BLK/G	STL	STL/G	PTS	AVG				
2	JONES, Denver	22-22	725:48	33.0	143-289	.495	47-121	.388	97-113	.858	18	68	86	3.9	34	0	44	2.00	68	3.09	0.65	1	0.05	42	1.91	430	19.5				
4	DEAN, Arturo	24-15	693:28	28.9	120-257	.467	10-44	.227	33-60	.550	28	73	101	4.2	58	1	81	3.38	78	3.25	1.04	7	0.29	59	2.46	283	11.8				
1	GITTENS, Dashon	22-15	476:25	21.7	65-128	.508	15-45	.333	20-32	.625	15	38	53	2.4	47	1	32	1.45	32	1.45	1.00	6	0.27	18	0.82	165	7.5				
0	GUADARRAMA, Nick	23-23	590:44	25.7	62-161	.385	30-89	.337	14-22	.636	23	69	92	4.0	53	0	45	1.96	40	1.74	1.13	9	0.39	23	1.00	168	7.3				
33	SANOGO, Mohamed	24-14	495:49	20.7	73-101	.723	0-1	.000	27-52	.519	27	68	95	4.0	48	0	17	0.71	34	1.42	0.50	27	1.13	11	0.46	173	7.2				
3	HAWKINS, Javaunte	24-9	475:33	19.8	51-142	.359	29-91	.319	14-14	1.000	7	34	41	1.7	23	0	32	1.33	22	0.92	1.45	1	0.04	22	0.92	145	6.0				
23	KRIVOKAPIC, Petar	24-10	499:16	20.8	47-120	.392	32-89	.360	17-21	.810	13	64	77	3.2	28	0	12	0.50	21	0.88	0.57	4	0.17	10	0.42	143	6.0				
21	WILLIAMS JR., John	24-2	304:14	12.7	35-97	.361	3-33	.091	17-30	.567	8	32	40	1.7	23	0	20	0.83	25	1.04	0.80	6	0.25	14	0.58	90	3.8				
44	PINKNEY, Seth	23-10	347:46	15.1	34-48	.708	0-0	.000	14-23	.609	15	47	62	2.7	54	0	7	0.30	10	0.43	0.70	31	1.35	5	0.22	82	3.6				
11	BREWER, Jayden	12-0	61:03	5.1	11-21	.524	0-3	.000	4-7	.571	2	9	11	0.9	4	0	3	0.25	6	0.50	0.50	1	0.08	4	0.33	26	2.2				
12	WILCOX, Dante	11-0	68:57	6.3	4-13	.308	0-2	.000	2-2	1.000	8	6	14	1.3	12	0	3	0.27	6	0.55	0.50	2	0.18	1	0.09	10	0.9				
24	GRANT, Jaden	16-0	97:52	6.1	2-9	.222	0-2	.000	3-4	.750	1	12	13	0.8	8	0	4	0.25	5	0.31	0.80	1	0.06	6	0.38	7	0.4				
25	WILSON, Cameron	4-0	13:04	3.3	0-2	.000	0-1	.000	0-0	.000	0	1	1	0.3	1	0	1	0.25	0	0.00	1.00	0	0.00	1	0.25	0	0.0				
Total		24	4850		647-1388	.466	166-521	.319	262-380	.689	202	563	765	31.9	393	2	301	12.54	359	14.96	0.84	96	4.00	216	9.00	1722	71.8				
Opponents		24	4850		628-1430	.439	208-584	.356	301-403	.747	295	602	897	37.4	364	2	341	14.21	392	16.33	0.87	74	3.08	200	8.33	1765	73.5				

Score by Periods


Team	1st	2nd	OT	TOT
FIU	824	880	18	1722
Opponents	826	920	19	1765

BOX SCORES - GAME 1 (HOUSTON CHRISTIAN, 77-66)

GAME 2 (FLORIDA NATIONAL, 95-74)

</

Game Time: 1:45
Game Duration: 1:45
Attendance: 643



Official Basketball Box Score - Final
FIA, National at FIU
11/10/22 Ocean Bank Convention Center, Miami, Fla.
2022-23 Men's Basketball

Officials: Brett Smith, Shane Land, Kydre Mulla

Fla. National - 74

Record: 1-4

NO. Name		Min	FG		3P	FT	Rebounds		Fouls		TP	AS	TO	Blocks		+/-	
			M/A	%A	M/A		OR	DR	TOT	P/FB				BS	BA		
40 Girardi Cubilan	F	22:46	0-7	0.0	1-2	1	3	4	3	1	1	0	2	0	0	-22	
20 Ryan Sanchez	G	40:00	7-15	46%	1-2	0	6	6	4	6	19	5	3	2	0	11	
42 Jovan De Brito	G	20:00	0-3	0.0	0-0	1	1	2	1	0	1	4	1	0	0	-23	
45 Matthew Robinson	G	40:00	4-14	26.0	0-0	1	0	1	1	0	18	3	3	2	1	0	-21
50 Gabriel Casillas	G	38:49	11-23	51.4	7-8	6	10	16	4	3	34	2	2	3	0	1	-22
44 Ronald Fernandez		05:36	0-2	0.0	0-0	1	0	1	0	0	0	0	0	0	1	0	-5
51 Yasmani Toriente		10:02	1-1	0.0	0-0	0	0	0	0	2	2	0	0	0	0	0	4
54 Nicolas Girondin		03:22	0-0	0.0	0-0	0	0	0	0	1	0	0	0	0	0	0	4
41 Manyiel Wugol		07:47	0-0	0.0	0-0	1	1	2	1	0	0	0	0	0	2	0	-5
55 Jesus Rivas		11:38	0-1	0.0	0-2	0	3	3	2	1	0	0	0	1	1	6	0
Team							1	2	2		0	3					
Totals			27:66	11-29	9-14	12	25	37	19	15	74	11	19	8	5	3	21

Technical Fouls: NONE

FIU - 95

Record: 2-0

NO. Name		Min	FG		3P	FT	Rebounds		Fouls		TP	AS	TO	ST	Blocks		+/-
			M/A	%A	M/A		OR	DR	TOT	P/B					BS	BA	
0 Nick Gudarrama	F	17:22	3-6	0.3	0-0	1	6	7	2	0	6	4	1	2	0	0	13
44 Seth Pinkney	C	15:30	1-1	0.0	2-3	2	4	6	2	2	4	1	0	0	0	0	17
1 Dashon Gittens	C	21:58	2-3	1.1	0-0	0	1	1	1	1	0	5	3	2	0	0	20
2 Denver Jones	G	19:46	4-8	1-2	3-4	0	2	2	1	2	12	3	1	0	1	0	19
3 Javante Hawkins	G	17:20	5-12	5-10	0-0	0	1	1	0	0	15	3	0	1	0	1	10
4 Arturo Dean		22:09	5-8	2-2	2-4	1	3	4	2	4	14	2	4	2	0	1	2
33 Mohamed Sanogo		13:56	3-4	0-0	2-4	1	3	4	2	4	8	1	2	0	2	0	-3
21 John Williams Jr.		15:14	5-8	0-3	0-2	1	1	2	0	2	10	2	0	2	0	0	15
12 Dante Wilcox		10:40	1-3	0-													

BOX SCORES - GAME 3 (AT NC STATE, 74-107)

GAME 4 (BRYANT, 85-91)

NCAA

Official: Basketball Box Score - Final

FIU at NC State

11/15/22 PNC Arena, Raleigh

2022-23 Men's Basketball

Game Time: 9:00 PM

Game Duration: 1:58

Attendance: 5,038

FIU - 74

Record: 2-1

Technical Fouls: NONE

NO.	Name		FG		3P		FT		Rebounds		Fouls		TP	AS	TO	ST	Blocks		+/-
			Min	M-A	M-A	M-A	M-A	M-A	OR	DR	PF	FF					BS	BA	
0	Nick Guadarrama	F	22:43	2-4	1-2	0-0	0	1	1	3	1	5	2	2	0	1	0	1	-21
4	Seth Pinkney	C	10:55	2-3	0-0	1-2	1	4	5	1	1	5	0	0	1	1	0	1	-12
1	Dashon Gittens	G	21:50	3-7	1-2	0-0	0	3	3	2	1	7	1	1	0	1	1	0	-20
2	Denver Jones	G	28:11	7-12	2-7	3-5	0	1	1	0	4	19	1	5	2	0	0	0	-26
3	Javante Hawkins	G	21:30	0-2	0-2	0-0	0	1	1	0	1	0	4	2	0	0	0	0	-25
21	John Williams Jr.	Jr	20:24	6-8	0-1	2-2	1	3	4	2	2	14	1	2	2	1	1	1	-20
33	Mohamed Sanogo	G	18:13	4-5	0-0	1-5	0	3	3	3	4	9	0	1	1	1	0	0	-3
4	Arturo Dean	F	17:45	3-10	0-0	0-0	2	2	4	3	0	6	2	4	2	0	0	0	-19
12	Dante Wilcox	F	07:52	0-0	0-0	0-0	0	0	0	0	1	0	0	1	0	0	0	0	-24
23	Petar Krivokapic	F	15:47	1-3	1-3	0-1	1	0	1	1	1	1	3	1	3	0	0	0	-6
24	Jaden Grant	F	05:39	0-0	0-0	0-0	0	2	2	0	0	0	0	0	1	0	0	0	5
11	Jayden Brewer	F	06:10	3-5	0-1	0-0	0	0	0	0	0	0	6	0	0	0	0	1	0
25	Cameron Wilson	F	03:01	0-0	0-0	0-0	0	1	1	0	0	0	0	0	0	0	0	0	6
Team								1	2	3		0	0						
Totals				31:59	5-18	7-15	6	23	29	16	15	74	12	22	9	3	4	-33	

Technical Fouls: NONE

NC State - 107

Record: 3-0

Technical Fouls: Smith 1st 16:10

NO.	Name		FG		3P		FT		Rebounds		Fouls		TP	AS	TO	ST	Blocks		+/-
			Min	M-A	M-A	M-A	M-A	M-A	OR	DR	PF	FF					BS	BA	
1	Dusan Mahoric	F	21:00	4-5	0-0	4-5	3	4	7	1	4	12	1	2	3	0	0	0	23
0	Tequavion Smith	G	22:51	1-8	0-1	1-2	1	4	5	1	2	16	5	5	6	1	0	19	
1	Jarkel Joiner	G	27:35	9-15	6-8	2-2	0	2	2	1	4	26	5	3	0	0	0	31	
5	Jack Clark	F	11:24	1-4	0-2	0-0	0	0	0	0	2	0	2	1	0	0	0	7	
14	Casley Mossell	G	27:01	10-13	6-7	0-0	3	6	6	2	0	26	0	1	3	0	1	22	
24	Ernest Ross	F	18:20	2-3	0-1	0-1	0	3	3	2	1	4	0	0	0	0	3	9	
30	D.J. Burns Jr.	Jr	15:36	0-3	0-0	3-4	1	3	4	4	2	3	1	2	0	0	0	16	
10	Breon Pass	F	20:14	2-6	0-3	3-3	0	2	2	0	2	7	4	3	1	0	0	0	0
23	Greg Gantt	T	11:32	0-0	0-0	0-0	0	3	3	0	0	0	1	0	0	0	0	26	
4	LJ Thomas	F	12:00	5-7	2-2	0-0	1	1	2	1	1	12	2	0	1	0	0	10	
12	Ebenezer Dowuona	F	03:24	0-3	0-0	0-0	2	1	3	0	0	0	0	0	0	0	0	-6	
12	Chase Graham	F	03:01	0-1	0-1	0-0	0	1	1	0	0	0	0	0	0	0	0	-6	
20	Alex Nurnally	F	03:01	0-1	0-0	0-0	0	0	0	0	0	0	0	0	0	0	0	-6	
22	Jordan Snell	F	03:01	0-0	0-0	0-0	0	0	0	0	0	0	0	0	0	0	0	-6	
Team								3	0	3		0	0						
Totals				39:76	15-33	14-17	14	26	40	16	16	107	21	13	17	4	3	33	

Technical Fouls: Smith 1st 16:10

Biggest lead	FIU		NCSU		Points from Turnovers	FIU		NCSU	Period by Period Scoring			
	2 (1 st 19:31)		39 (2 nd 3:55)			Paint	46		44	74		
	1st	2nd	1st	2nd							3rd	4th
Best Scoring Run	8 (2 nd 12:51)	13 (1 st 10:24)			Second Chance	4	19					
Lead Changes					Fast Breaks	16	34					
Times Tied	1				Bench	38	26					
Time with Lead	00:38	38:08										

Game Time: 20:00
Game Duration: 2:00
Attendance: 5

Official Basketball Box Score - Final

Bryant at FIU

11/19/22 Ocean Bank Convention Center, Miami, Fla.

2022-23 Men's Basketball

Officials: Kevin Mathis, Chris Hudson, Alexander Thompson

Bryant - 91

Record: 4-1

NO.	Name	Min	FG M-A	3P M-A	FT M-A	Rebounds OR DR TOT	Fouls PF FD	TP	AS	TOT	ST	Blocks BS BA	+/-				
1	Antwan Walker	F 17:29	8-12	2-4	0-0	2	5	7	4	0	18	0	2	1	1	0	-9
0	Earl Timberlake	G 32:02	7-14	0-0	3-5	2	11	13	4	6	17	6	3	1	2	1	8
3	Sherrif Gross-Bullock	G 31:36	3-12	2-7	4-4	0	5	5	2	6	12	6	3	1	1	1	5
4	Charles Pride	G 32:30	5-12	3-6	2-2	1	5	6	0	1	15	1	3	0	0	1	9
25	Doug Edert	F 29:06	1-7	1-6	3-3	0	0	0	1	2	6	3	1	0	0	0	4
24	Tay Mosher	10:08	2-2	1-1	0-0	0	1	1	0	0	5	0	0	1	0	0	-5
23	Kyvon Cramer	14:29	4-7	0-1	0-0	2	3	5	3	1	8	2	1	2	2	0	21
20	Miles Latimore	19:10	1-3	1-2	2-2	0	0	0	2	1	5	1	3	2	0	0	0
4	Taylor Brelsford	10:38	1-1	1-1	2-2	0	1	1	0	2	5	0	0	1	0	0	-3
11	Joe Moon IV	02:50	0-0	0-0	0-0	0	0	0	0	2	0	1	0	0	0	0	0
Team						3	1	4			0	0					
Totals			32-70	11-28	16-18	10	32	42	19	19	91	20	16	9	6	3	6

Technical Fouls:NONE

FIU - 85

Record: 2-2

NO.	Name	Min	FG M-A	3P M-A	FT M-A	Rebounds OR DR TOT	Fouls PF FD	TP	AS	TOT	ST	Blocks BS BA	+/-				
0	Nick Guadarrama	F 23:22	1-3	1-2	1-3	1	2	3	4	2	4	5	3	1	0	1	12
44	Seth Pinkney	C 24:15	4-4	0-0	2-2	0	5	5	1	1	10	0	1	0	2	0	2
1	Dashon Gittens	G 26:58	5-10	2-5	4-5	2	2	4	1	4	16	1	1	2	1	0	-15
2	Denver Jones	G 35:11	9-17	3-7	1-1	0	6	6	1	1	22	2	2	4	0	0	2
3	Javaunte Hawkins	G 29:38	4-11	3-7	3-3	0	2	2	1	3	14	3	2	2	0	1	-10
33	Mohamed Sarigo	14:33	0-0	0-0	1-2	1	2	3	4	1	1	1	3	0	0	0	-8
21	John Williams Jr.	12:47	1-7	1-4	1-2	0	1	1	2	4	1	2	0	0	0	0	-6
4	Arturo Dean	25:59	5-10	1-3	3-5	0	4	4	4	5	14	5	4	2	0	3	-4
23	Petar Krivokapic	05:01	0-0	0-0	0-0	1	1	2	2	0	0	0	0	0	0	0	-1
11	Jayden Brewer	02:16	0-1	0-0	0-0	0	0	0	0	0	0	0	0	0	0	1	-2
Team						2	4	6			0	0					
Totals			29-63	11-28	16-23	7	29	36	19	19	85	18	18	11	3	6	-6


Technical Fouls:Williams Jr. 1st13:30

	BRY	FIU
Biggest lead	7 (2 nd 0:32)	11 (1 st 10:40)
Best Scoring Run	9 (2 nd 4:27)	6 (1 st 16:13)
Lead Changes	4	
Times Tied	3	
Time with Lead	05:43	32:07

Points from	BRY	FIU
Turnovers	21	8
Paint	40	32
Second Chance	12	8
Fast Breaks	27	10
Bench	23	19

Period by Period Scoring			
	1st	2nd	TOT
BRY	43	48	91
FIU	51	34	85

GAME 6 (EASTERN WASHINGTON, 90-79)

<div>  <div> <div>Official Basketball Box Score - Final</div> <div>Eastern Wash. at FIU</div> <div>2022-23 Men's Basketball</div> </div> </div> <div> <div>Game Date/Time: 02/28/2023 08:00 PM</div> <div>Game Location: Ocean Bank Convocation Center, Miami, Fla.</div> <div>Game Duration: 1:55</div> <div>Attendance: 456</div> </div>																																																																																																																																																																									
<div> <div>Officials: Bret Smith, James Duke, Nick Meyer</div> </div>																																																																																																																																																																									
<div> <div>Eastern Wash. - 79</div> <div>Record: 2-5</div> </div>																																																																																																																																																																									
<div> <div>Shooting By Period</div> <div> <div>1st FG% 12-28 42.9%</div> <div>3PT% 5-13 38.5%</div> <div>FT% 6-9 66.7%</div> <div>2nd FG% 17-36 47.2%</div> <div>3PT% 6-14 42.9%</div> <div>FT% 4-9 44.4%</div> <div>GM FG% 29-64 45.3%</div> <div>3PT% 11-27 40.7%</div> <div>FT% 10-18 55.6%</div> </div> <div>Dead Ball Rebounds: 1: 0</div> </div>																																																																																																																																																																									
<table> <tr> <th>NO. Name</th><th>Min</th><th>FG MA</th><th>3P MA</th><th>FT MA</th><th>Rebounds OR DR TOT</th><th>Fouls PF FB</th><th>TP</th><th>AS</th><th>TO</th><th>ST</th><th>Blocks BS BA</th><th>+/-</th></tr> <tr> <td>2 Steele Venters</td><td>F 27:36</td><td>7-17</td><td>4-9</td><td>1-1</td><td>2 4 6</td><td>4 1</td><td>19</td><td>1</td><td>3</td><td>3</td><td>1 2</td><td>-16</td></tr> <tr> <td>10 Ethan Price</td><td>F 27:46</td><td>3-5</td><td>0-1</td><td>0-0</td><td>2 1 3</td><td>4 1</td><td>6</td><td>2</td><td>3</td><td>2</td><td>0 0</td><td>-5</td></tr> <tr> <td>13 Angelo Allegri</td><td>F 31:34</td><td>4-11</td><td>2-7</td><td>5-7</td><td>2 4 6</td><td>3 4</td><td>15</td><td>3</td><td>0</td><td>1</td><td>0 0</td><td>0</td></tr> <tr> <td>1 Tyrese Davis</td><td>G 24:29</td><td>6-11</td><td>2-4</td><td>0-1</td><td>1 2 3 4</td><td>2</td><td>14</td><td>6</td><td>4</td><td>2</td><td>0 1</td><td>-10</td></tr> <tr> <td>5 Deon Stroud</td><td>G 27:52</td><td>4-12</td><td>1-3</td><td>1-3</td><td>0 0 1 1</td><td>1 2</td><td>10</td><td>2</td><td>0</td><td>0</td><td>1 1</td><td>-10</td></tr> <tr> <td>0 Cedric Coward</td><td>16:25</td><td>1-1</td><td>0-0</td><td>2-2</td><td>3 5 5</td><td>0 2</td><td>4</td><td>2</td><td>1</td><td>0</td><td>0 0</td><td>1</td></tr> <tr> <td>31 Casey Jones</td><td>14:45</td><td>2-4</td><td>0-0</td><td>0-2</td><td>1 2 3 3</td><td>2 5</td><td>4</td><td>0</td><td>2</td><td>0</td><td>0 1</td><td>-12</td></tr> <tr> <td>32 Dane Erikstrup</td><td>03:43</td><td>0-0</td><td>0-0</td><td>0-0</td><td>0 0 0</td><td>1 0</td><td>0</td><td>0</td><td>2</td><td>1</td><td>0 0</td><td>6</td></tr> <tr> <td>11 Ty Harper</td><td>15:50</td><td>2-3</td><td>2-3</td><td>1-2</td><td>1 2 3 1</td><td>2 7</td><td>1</td><td>2</td><td>0</td><td>0</td><td>0 0</td><td>-9</td></tr> <tr> <td>Team</td><td></td><td></td><td></td><td></td><td>3 1 4</td><td>0</td><td>2</td><td></td><td></td><td></td><td></td><td></td></tr> <tr> <td>Totals</td><td></td><td>29-64</td><td>11-27</td><td>10-18</td><td>15 19 34</td><td>20 19</td><td>79</td><td>17</td><td>19</td><td>9</td><td>2 5</td><td>-11</td></tr> </table>														NO. Name	Min	FG MA	3P MA	FT MA	Rebounds OR DR TOT	Fouls PF FB	TP	AS	TO	ST	Blocks BS BA	+/-	2 Steele Venters	F 27:36	7-17	4-9	1-1	2 4 6	4 1	19	1	3	3	1 2	-16	10 Ethan Price	F 27:46	3-5	0-1	0-0	2 1 3	4 1	6	2	3	2	0 0	-5	13 Angelo Allegri	F 31:34	4-11	2-7	5-7	2 4 6	3 4	15	3	0	1	0 0	0	1 Tyrese Davis	G 24:29	6-11	2-4	0-1	1 2 3 4	2	14	6	4	2	0 1	-10	5 Deon Stroud	G 27:52	4-12	1-3	1-3	0 0 1 1	1 2	10	2	0	0	1 1	-10	0 Cedric Coward	16:25	1-1	0-0	2-2	3 5 5	0 2	4	2	1	0	0 0	1	31 Casey Jones	14:45	2-4	0-0	0-2	1 2 3 3	2 5	4	0	2	0	0 1	-12	32 Dane Erikstrup	03:43	0-0	0-0	0-0	0 0 0	1 0	0	0	2	1	0 0	6	11 Ty Harper	15:50	2-3	2-3	1-2	1 2 3 1	2 7	1	2	0	0	0 0	-9	Team					3 1 4	0	2						Totals		29-64	11-27	10-18	15 19 34	20 19	79	17	19	9	2 5	-11
NO. Name	Min	FG MA	3P MA	FT MA	Rebounds OR DR TOT	Fouls PF FB	TP	AS	TO	ST	Blocks BS BA	+/-																																																																																																																																																													
2 Steele Venters	F 27:36	7-17	4-9	1-1	2 4 6	4 1	19	1	3	3	1 2	-16																																																																																																																																																													
10 Ethan Price	F 27:46	3-5	0-1	0-0	2 1 3	4 1	6	2	3	2	0 0	-5																																																																																																																																																													
13 Angelo Allegri	F 31:34	4-11	2-7	5-7	2 4 6	3 4	15	3	0	1	0 0	0																																																																																																																																																													
1 Tyrese Davis	G 24:29	6-11	2-4	0-1	1 2 3 4	2	14	6	4	2	0 1	-10																																																																																																																																																													
5 Deon Stroud	G 27:52	4-12	1-3	1-3	0 0 1 1	1 2	10	2	0	0	1 1	-10																																																																																																																																																													
0 Cedric Coward	16:25	1-1	0-0	2-2	3 5 5	0 2	4	2	1	0	0 0	1																																																																																																																																																													
31 Casey Jones	14:45	2-4	0-0	0-2	1 2 3 3	2 5	4	0	2	0	0 1	-12																																																																																																																																																													
32 Dane Erikstrup	03:43	0-0	0-0	0-0	0 0 0	1 0	0	0	2	1	0 0	6																																																																																																																																																													
11 Ty Harper	15:50	2-3	2-3	1-2	1 2 3 1	2 7	1	2	0	0	0 0	-9																																																																																																																																																													
Team					3 1 4	0	2																																																																																																																																																																		
Totals		29-64	11-27	10-18	15 19 34	20 19	79	17	19	9	2 5	-11																																																																																																																																																													
<div> <div>Technical Fouls: NONE</div> </div>																																																																																																																																																																									
<div> <div>FIU - 90</div> <div>Record: 4-2</div> </div>																																																																																																																																																																									
<div> <div>Shooting By Period</div> <div> <div>1st FG% 18-30 60.0%</div> <div>3PT% 3-10 30.0%</div> <div>FT% 9-9 100%</div> <div>2nd FG% 14-28 50.0%</div> <div>3PT% 3-9 33.3%</div> <div>GM FG% 32-58 55.2%</div> <div>3PT% 6-19 31.6%</div> <div>FT% 20-22 90.9%</div> </div> <div>Dead Ball Rebounds: 1: 1</div> </div>																																																																																																																																																																									
<table> <tr> <th>NO. Name</th><th>Min</th><th>FG MA</th><th>3P MA</th><th>FT MA</th><th>Rebounds OR DR TOT</th><th>Fouls PF FB</th><th>TP</th><th>AS</th><th>TO</th><th>ST</th><th>Blocks BS BA</th><th>+/-</th></tr> <tr> <td>44 Seth Pinkney</td><td>C 18:57</td><td>4-5</td><td>0-0</td><td>1-1</td><td>1 3 4</td><td>4 2</td><td>9</td><td>0</td><td>0</td><td>0</td><td>2 0</td><td>-8</td></tr> <tr> <td>1 Dashon Gibbons</td><td>G 21:50</td><td>4-7</td><td>1-2</td><td>2-3</td><td>0 0 0</td><td>4 6</td><td>11</td><td>6</td><td>2</td><td>0</td><td>0 1</td><td>1</td></tr> <tr> <td>2 Denver Jones</td><td>G 34:16</td><td>4-8</td><td>1-4</td><td>7-7</td><td>1 5 6</td><td>3 5</td><td>16</td><td>6</td><td>3</td><td>1 0</td><td>0 14</td></tr> <tr> <td>3 Javante Hawkins</td><td>G 29:08</td><td>4-7</td><td>3-5</td><td>0-0</td><td>1 1 2</td><td>1 0</td><td>11</td><td>0</td><td>3</td><td>1 1</td><td>0 -9</td></tr> <tr> <td>21 John Williams Jr.</td><td>G 27:21</td><td>4-9</td><td>1-2</td><td>4-4</td><td>1 3 4</td><td>2 13</td><td>2</td><td>2</td><td>2</td><td>2 1</td><td>0 27</td></tr> <tr> <td>4 Arturo Dean</td><td>24:57</td><td>7-10</td><td>0-1</td><td>3-3</td><td>0 3 3</td><td>3 3</td><td>17</td><td>2</td><td>6</td><td>3 0</td><td>0 11</td></tr> <tr> <td>23 Petar Krivokapic</td><td>15:39</td><td>0-1</td><td>0-1</td><td>0-0</td><td>4 4 4</td><td>2 0</td><td>0</td><td>1</td><td>0</td><td>0 0</td><td>0 5</td></tr> <tr> <td>33 Mohamed Sanogo</td><td>22:21</td><td>4-6</td><td>0-1</td><td>3-4</td><td>0 3 3</td><td>0 2</td><td>11</td><td>0</td><td>0</td><td>0 1</td><td>0 18</td></tr> <tr> <td>12 Dante Wilcox</td><td>01:57</td><td>0-2</td><td>0-2</td><td>0-0</td><td>0 0 0</td><td>0 0</td><td>0</td><td>0</td><td>0</td><td>0 0</td><td>0 -4</td></tr> <tr> <td>11 Jayden Brewer</td><td>02:03</td><td>0-1</td><td>0-0</td><</tr></table>	NO. Name	Min	FG MA	3P MA	FT MA	Rebounds OR DR TOT	Fouls PF FB	TP	AS	TO	ST	Blocks BS BA	+/-	44 Seth Pinkney	C 18:57	4-5	0-0	1-1	1 3 4	4 2	9	0	0	0	2 0	-8	1 Dashon Gibbons	G 21:50	4-7	1-2	2-3	0 0 0	4 6	11	6	2	0	0 1	1	2 Denver Jones	G 34:16	4-8	1-4	7-7	1 5 6	3 5	16	6	3	1 0	0 14	3 Javante Hawkins	G 29:08	4-7	3-5	0-0	1 1 2	1 0	11	0	3	1 1	0 -9	21 John Williams Jr.	G 27:21	4-9	1-2	4-4	1 3 4	2 13	2	2	2	2 1	0 27	4 Arturo Dean	24:57	7-10	0-1	3-3	0 3 3	3 3	17	2	6	3 0	0 11	23 Petar Krivokapic	15:39	0-1	0-1	0-0	4 4 4	2 0	0	1	0	0 0	0 5	33 Mohamed Sanogo	22:21	4-6	0-1	3-4	0 3 3	0 2	11	0	0	0 1	0 18	12 Dante Wilcox	01:57	0-2	0-2	0-0	0 0 0	0 0	0	0	0	0 0	0 -4	11 Jayden Brewer	02:03	0-1	0-0																																										
NO. Name	Min	FG MA	3P MA	FT MA	Rebounds OR DR TOT	Fouls PF FB	TP	AS	TO	ST	Blocks BS BA	+/-																																																																																																																																																													
44 Seth Pinkney	C 18:57	4-5	0-0	1-1	1 3 4	4 2	9	0	0	0	2 0	-8																																																																																																																																																													
1 Dashon Gibbons	G 21:50	4-7	1-2	2-3	0 0 0	4 6	11	6	2	0	0 1	1																																																																																																																																																													
2 Denver Jones	G 34:16	4-8	1-4	7-7	1 5 6	3 5	16	6	3	1 0	0 14																																																																																																																																																														
3 Javante Hawkins	G 29:08	4-7	3-5	0-0	1 1 2	1 0	11	0	3	1 1	0 -9																																																																																																																																																														
21 John Williams Jr.	G 27:21	4-9	1-2	4-4	1 3 4	2 13	2	2	2	2 1	0 27																																																																																																																																																														
4 Arturo Dean	24:57	7-10	0-1	3-3	0 3 3	3 3	17	2	6	3 0	0 11																																																																																																																																																														
23 Petar Krivokapic	15:39	0-1	0-1	0-0	4 4 4	2 0	0	1	0	0 0	0 5																																																																																																																																																														
33 Mohamed Sanogo	22:21	4-6	0-1	3-4	0 3 3	0 2	11	0	0	0 1	0 18																																																																																																																																																														
12 Dante Wilcox	01:57	0-2	0-2	0-0	0 0 0	0 0	0	0	0	0 0	0 -4																																																																																																																																																														
11 Jayden Brewer	02:03	0-1	0-0																																																																																																																																																																						

GAME 8 (AT FGCU, 65-74)

Official Basketball Box Score - Final

FIU at FGCU

12/04/22 Alco Arena, Fort Myers, Fla.

FIU @ FGCU

Game Time: 0:00 PM

Game Duration: 1:56

Attendance: 2,003

Officials: Shane Lane, Ben Stirt, Nelson Santiago

FIU - 65

Record: 4-4

NO.	Name	Min	FG	3P	FT	Rebounds		Fouls		TP	AS	TO	ST	Blocks	BS	BA	+/-
			M.A.	M.A.	M.A.	OR	DR	OT	PF								
0	Nick Guadarrama	F 12:44	1-5	1-3	0-0	0	4	2	0	3	1	2	0	0	0	1	-8
44	Seeth Pinkney	C 07:22	1-1	0-0	0-0	2	1	3	1	0	2	0	0	0	0	0	-6
1	Dashon Gittens	G 27:45	5-10	2-7	0-2	1	1	2	3	12	0	0	0	0	0	0	-11
2	Denver Jones	G 29:11	2-8	1-3	1-2	2	3	2	3	1	6	3	3	1	1	1	-17
3	Javante Hawkins	G 22:56	1-6	0-4	0-0	0	3	3	1	0	2	1	1	0	0	0	-14
4	Arluno Dean	28:41	4-13	0-1	0-0	1	2	3	3	8	1	1	2	0	2	1	-1
21	John Williams Jr.	15:57	1-7	0-3	0-0	0	2	2	1	0	2	2	0	0	0	2	2
33	Mohamed Sanogo	30:00	9-10	0-0	5-6	5	3	8	2	3	23	1	0	1	2	0	0
23	Petar Krivokapic	13:11	0-1	0-1	2-2	0	1	1	0	2	2	0	0	0	0	0	4
24	Jaden Grant	05:23	0-0	0-0	0-0	0	0	0	1	0	0	0	0	1	0	0	0
11	Jayden Brewer	06:50	2-2	0-0	1-3	0	2	2	0	2	5	0	0	1	0	0	-5
Team						2			1			1					
Totals			26:63	4:22	9:15	13	23	38	17	13	65	9	13	8	3	6	-9

Technical Fouls: NONE

Shooting By Period		
1st FG%	12.32	37.5%
3PT%	2.12	16.7%
FT%	5.8	62.5%
2nd FG%	14.31	45.2%
3PT%	2.10	20.0%
FT%	4.7	57.1%
GM FG%	26.63	41.3%
3PT%	4.22	18.2%
FT%	9.15	60.0%

Dead Ball Rebounds: 31


FGCU - 74

Record: 7-2

NO.	Name	Min	FG	3P	FT	Rebounds		Fouls		TP	AS	TO	ST	Blocks	BS	BA	+/-
			M.A.	M.A.	M.A.	OR	DR	OT	PF								
0	Dakota Rivers	F 18:34	2-3	0-1	2-2	2	5	3	1	6	0	0	0	3	0	0	-16
10	Zach Anderson	F 36:05	5-13	0-1	8-9	4	9	13	1	7	18	4	2	1	2	2	-19
1	Dahmir Bishop	G 26:10	4-7	1-2	0-1	1	3	4	1	1	9	0	3	1	1	0	-14
2	Caleb Catto	G 36:59	5-9	4-8	0-0	0	4	4	2	0	14	5	3				

BOX SCORES - GAME 13 (AT NORTH TEXAS, 57-72)*

GAME 14 (CHARLOTTE, 62-60)*



Official Basketball Box Score - Final

FIU at North Texas

12/01/22 Super Plt, Denton

2022-23 Men's Basketball

Game Time: 3:00 PM

Game Duration: 2:05

Attendance: 2,934

Officials: Kevin Mathis, Rodrick Dixon, Alexander Thompson

FIU - 57

Record: 6-7 (0-2)

NO. Name	Min	FG M-A	3P M-A	FT M-A	Rebounds OR DR TOT	Fouls PF FD	TP	AS	TO	ST	Blocks BS BA	+/-	Shooting By Period	
0 Nick Guadarrama	31:04	2-5	1-2	1-2	1 4 5	2 3 6	1	0	0	2	0 1	-1	1st FG%	9-21 42.9%
33 Mohamed Sanogo	12:08	1-1	0-0	0-0	1 1 2	1 0 2	0	3	0	1	0 -9	-9	3PT%	1-6 16.7%
1 Dashon Gittens	18:07	1-2	0-0	0-1	0 2 2	3 3 2	3	2	2	0	0 2	2	FT%	1-2 50%
2 Denver Jones	G 33:17	9-16	3-5	3-4	1 1 2	3 4 24	0	4	1	0	0 -6	-6	2nd FG%	13-28 46.4%
4 Arturo Dean	G 30:00	4-8	0-0	1-2	2 3 5	4 1 9	3	1	0	0	1 -6	-6	3PT%	5-8 62.5%
23 Petar Krivokapic	25:25	3-7	2-4	0-0	0 1 1	0 0 8	0	0	0	0	0 -19	-19	FT%	6-11 54.5%
44 Seth Pinkney	14:23	1-2	0-0	1-2	2 0 2	3 1 3	0	1	0	1	0 3	3	GM FG%	22-49 44.9%
3 Javante Hawkins	11:01	0-3	0-1	0-0	0 0 0	0 0 0	0	0	0	0	0 -19	-19	3PT%	6-14 42.9%
21 John Williams Jr.	10:52	0-3	0-2	1-2	2 0 2	1 1 1	0	2	0	0	0 -11	-11	FT%	7-13 53.8%
12 Dante Wilcox	13:43	1-2	0-0	0-0	1 1 2	4 2 2	2	3	0	0	0 -11	-11	Dead Ball Rebounds: 0, 0	
Team					2 0 2	0 0	0	0						
Totals		22-49	6-14	7-13	12 13 25	21 15 57	9	16	3	4	1 -15	-15		

North Texas - 72

Record: 11-3 (2-1)

Technical Fouls: Krivokapic 2nd 13:14


NO. Name	Min	FG M-A	3P M-A	FT M-A	Rebounds OR DR TOT	Fouls PF FD	TP	AS	TO	ST	Blocks BS BA	+/-	Shooting By Period	
1 Aaron Scott	F 28:40	1-1	0-0	0-0	2 6 8	4 0 2	3	2	2	2	0 0	5	1st FG%	11-23 47.8%
33 Abou Ousmane	F 18:20	0-1	0-0	0-0	0 3 3	5 2 0	0	3	0	1	0 0	0	3PT%	7-16 43.8%
4 Tyree Eady	G 25:44	5-9	1-2	0-0	4 2 6	0 1 11	2	1	0	0	0 18	18	FT%	6-8 75%
5 Tylor Perry	G 30:49	6-10	5-9	3-3	0 4 4	1 5 20	1	1	4	0	1 14	14	2nd FG%	12-23 52.2%
10 Kai Huntsberry	G 31:02	6-12	3-5	3-6	1 1 2	1 4 18	3	3	1	0	1 20	20	3PT%	4-5 80.0%
15 Rubin Jones	27:49	2-7	1-2	7-7	0 2 2	1 5 12	3	1	2	0	1 6	6	FT%	9-10 90%
24 Jayden Martinez	14:08	1-2	0-0	0-0	2 0 2	1 2 2	0	1	0	0	0 1	1	GM FG%	23-46 50.0%
23 Matthew Stone	17:56	2-4	1-3	2-2	3 3 6	2 7 1	1	1	0	0	0 -4	-4	3PT%	11-21 52.4%
14 Moulaye Sissoko	05:32	0-0	0-0	0-0	0 0 0	0 0 0	0	0	0	0	0 13	13	FT%	15-18 83.3%
Team					0 0 0	0 0	0	3					Dead Ball Rebounds: 1, 0	
Totals		23-46	11-21	15-18	12 21 33	15 21 72	13	16	9	1	4 15	15		

Technical Fouls: NONE

	FIU	UNT
Biggest lead	0 (1st 20:00)	23 (2nd 5:27)
Best Scoring Run	13 (2nd 2:02)	11 (1st 10:09)
Lead Changes	0	
Times Tied	0	
Time with Lead	00:00	39:43

Points from	FIU	UNT
Turnovers	16	25
Paint	22	18
Second Chance	4	13
Fast Breaks	11	11
Bench	14	21

Period by Period Scoring			
	1st	2nd	TOT
FIU	20	37	57
UNT	35	37	72



Official Basketball Box Score - Final

Charlotte at FIU

01/05/23 Ocean Bank Convocation Center, Miami, Fla.

2022-23 Men's Basketball

Game Time: 7:00 PM

Game Duration: 1:50

Attendance: 919

Officials: Gerry Pollard, Marques Pettigrew, Anthony Eades

Record: 11-4 (2-2)

NO. Name	Min	FG M-A	3P M-A	FT M-A	Rebounds OR DR TOT	Fouls PF FD	TP	AS	TO	ST	Blocks BS BA	+/-	Shooting By Period	
24 Igor Milicic Jr.	F 25:23	2-8	0-4	1-1	2 3 5	2 2 5	1	1	0	1	0 1	1	1st FG%	10-27 37.0%
15 Aly Khalifa	C 29:30	6-8	1-2	2-2	2 2 4	2 2 15	3	3	0	0	0 6	6	3PT%	7-9 77.8%
1 Montre Gipson	G 29:55	5-8	3-4	1-2	0 3 3	0 2 14	0	0	0	0	1 5	5	FT%	11-28 39.3%
12 Jackson Threadgill	G 23:52	2-5	1-2	0-0	0 4 4	2 1 5	2	0	0	0	0 1	1	2nd FG%	11-28 39.3%
25 Lu'cy Patterson	G 26:46	2-6	0-1	4-5	0 3 3	3 3 8	3	5	0	1	1 4	4	3PT%	1-9 11.1%
5 Isaiah Folkes	11:20	0-2	0-1	0-0	1 0 1	1 0 0	1	0	1	0	0 -6	-6	FT%	4-5 80%
3 Brice Williams	29:00	4-15	2-7	0-0	2 5 7	1 2 10	0	1	0	0	0 -7	-7	GM FG%	21-55 38.2%
11 Daylen Berry	13:44	0-3	0-1	3-4	0 1 1	1 2 3	0	0	0	0	1 -6	-6	3PT%	7-22 31.8%
22 Josh Aldrich	10:30	0-0	0-0	0-0	1 0 1	1 0 0	0	0	0	0	0 -5	-5	FT%	11-14 78.6%
Team					2 0 2	0 0	0	1					Dead Ball Rebounds: 1, 3	
Totals		21-55	7-22	11-14	10 21 31	13 14 60	10	11	1	2	3 -2	-2		

Technical Fouls: NONE

Record: 7-7 (1-2)


NO. Name	Min	FG M-A	3P M-A	FT M-A	Rebounds OR DR TOT	Fouls PF FD	TP	AS	TO	ST	Blocks BS BA	+/-	Shooting By Period	
0 Nick Guadarrama	F 17:46	3-9	0-5	0-0	2 2 4	2 2 6	1	0	3	0	0 11	11	1st FG%	12-25 48.0%
33 Mohamed Sanogo	F 25:59	3-3	0-0	3-3	0 5 5	1 2 9	0	1	0	0	0 0	0	3PT%	2-8 25.0%
1 Dashon Gittens	G 13:01	1-2	0-1	0-0	0 2 2	1 0 2	0	1	0	0	0 0	0	FT%	7-8 87.5%
2 Denver Jones	G 37:09	7-13	2-6	4-5	0 8 8	2 4 20	3	0	0	0	1 8	8	2nd FG%	12-26 46.2%
4 Arturo Dean	G 30:36	7-13	0-1	1-2	1 0 1	0 2 15	0	3	2	1	0 -9	-9	3PT%	2-9 22.2%
23 Petar Krivokapic	22:49	1-3	1-1	2-2	0 4 4	1 1 5	0	2	0	1	0 -3	-3	FT%	3-4 75%
3 Javante Hawkins	15:01	1-2	1-2	0-0	0 0 0	0 0 0	3	2	0	0	0 3	3	GM FG%	24-51 47.1%
21 John Williams Jr.	08:09	0-2	0-1	0-0	0 1 1	1 2 0	0	0	0	1	0 -6	-6	3PT%	4-17 23.5%
44 Seth Pinkney	07:45	1-2	0-0	0-0	0 1 1	4 0 2	0	0	0	0	1 8	8	FT%	10-12 83.3%
12 Dante Wilcox	02:13	0-0	0-0	0-0	0 0 0	2 0 0	0	0	0	0	0 -7	-7	Dead Ball Rebounds: 2, 0	
24 Jaden Grant	12:19	0-2	0-0	0-0	0 3 3	0 0 1	0	1	0	0	0 1	1		
Team					0 0 0	0 0	0	1						
Totals		24-51	4-17	10-12	3 26 29	14 13 62	7	8	7	3 2 2	2	2		

Technical Fouls: NONE

Points from CLT FIU

Biggest lead	9 (1st 10:35)	6 (2nd 10:13)	Turnovers	11 14	Period by Period Scoring				
Best Scoring Run	9 (2nd 17:22)	11 (1st 3:22)	Paint	20 36	1st 2nd TOT				
Lead Changes	5		Second Chance	8 2	CLT 33 27 60				
Times Tied	13		Fast Breaks	0 6	FIU 33 29 62				
Time with Lead	20:07	13:01	Bench	13 10					

GAME 22 (MIDDLE TENNESSEE, 82-74)*

	<div> <div>Official Basketball Box Score - Final</div> <div> <div>Middle Tenn. at FIU</div> <div>01/29/23 Ocean Ball Convocation Center, Miami, Fla.</div> <div>2022-23 Men's Basketball</div> </div> </div>										<div> <div>Game Time: 7:00 PM</div> <div>Game Duration: 2:04</div> <div>Attendance: 1,311</div> </div>																																																																																																																																																																																				
	<div> <div>Officials: John St. Clair, James Duke, Andrew Walton</div> </div>																																																																																																																																																																																														
	<div> <div>Middle Tenn. - 74</div> <div>Record: 13-9 (6-5)</div> </div>																																																																																																																																																																																														
	<table> <tr> <th>NO. Name</th><th>Min</th><th>FG M-A</th><th>3P M-A</th><th>FT M-A</th><th>Rebounds OR BR TOT</th><th>Fouls PF FO</th><th>TP</th><th>AS</th><th>TO</th><th>ST</th><th>Blocks BS BA</th><th>+/-</th></tr> <tr> <td>2 DeAndre Dishman</td><td>F 25:21</td><td>2-2</td><td>0-0</td><td>2-4</td><td>1 3 4</td><td>2 4</td><td>6</td><td>3</td><td>1</td><td>1</td><td>0</td><td>0</td><td>-6</td></tr> <tr> <td>4 Justin Bufford</td><td>G 34:10</td><td>3-9</td><td>1-4</td><td>2-2</td><td>0 3 3</td><td>2 1</td><td>9</td><td>1</td><td>0</td><td>2</td><td>0</td><td>0</td><td>-7</td></tr> <tr> <td>5 Eli Lawrence</td><td>G 25:33</td><td>4-7</td><td>2-5</td><td>6-6</td><td>1 1 2</td><td>4 3</td><td>16</td><td>0</td><td>0</td><td>3</td><td>0</td><td>0</td><td>-8</td></tr> <tr> <td>12 Teafale Lenard</td><td>G 29:04</td><td>3-8</td><td>1-3</td><td>0-0</td><td>0 4 4</td><td>1 1</td><td>7</td><td>1</td><td>5</td><td>4</td><td>2</td><td>1</td><td>0</td></tr> <tr> <td>23 Camryn Weston</td><td>G 28:29</td><td>5-9</td><td>1-4</td><td>2-2</td><td>2 3 5</td><td>3 4</td><td>13</td><td>3</td><td>6</td><td>3</td><td>0</td><td>0</td><td>-1</td></tr> <tr> <td>10 Elias King</td><td>13:33</td><td>4-7</td><td>2-4</td><td>1-2</td><td>1 1 2</td><td>1 1</td><td>11</td><td>0</td><td>1</td><td>0</td><td>0</td><td>1</td><td>-6</td></tr> <tr> <td>13 Trevon Smith</td><td>03:15</td><td>0-0</td><td>0-0</td><td>0-0</td><td>0 1 1</td><td>2 0</td><td>0</td><td>1</td><td>0</td><td>0</td><td>0</td><td>0</td><td>0</td></tr> <tr> <td>31 Jared Coleman-Jones</td><td>14:39</td><td>4-6</td><td>0-0</td><td>0-0</td><td>0 2 2</td><td>4 0</td><td>8</td><td>1</td><td>1</td><td>0</td><td>0</td><td>0</td><td>-2</td></tr> <tr> <td>3 Justin Porter</td><td>12:40</td><td>0-4</td><td>0-2</td><td>0-1</td><td>2 0 2</td><td>1 1</td><td>0</td><td>1</td><td>2</td><td>0</td><td>0</td><td>0</td><td>-8</td></tr> <tr> <td>1 Tyler Millin</td><td>13:16</td><td>1-2</td><td>1-2</td><td>1-4</td><td>1 1 2</td><td>0 3</td><td>4</td><td>0</td><td>0</td><td>0</td><td>0</td><td>0</td><td>-2</td></tr> <tr> <td>Team</td><td></td><td></td><td></td><td></td><td>0 2 2</td><td>0</td><td>0</td><td>0</td><td>0</td><td></td><td></td><td></td><td></td></tr> <tr> <td>Totals</td><td></td><td>26-54</td><td>8-24</td><td>14-21</td><td>8 21 29</td><td>20 18</td><td>74</td><td>11</td><td>16</td><td>13</td><td>2</td><td>2</td><td>-8</td></tr> </table>										NO. Name	Min	FG M-A	3P M-A	FT M-A	Rebounds OR BR TOT	Fouls PF FO	TP	AS	TO	ST	Blocks BS BA	+/-	2 DeAndre Dishman	F 25:21	2-2	0-0	2-4	1 3 4	2 4	6	3	1	1	0	0	-6	4 Justin Bufford	G 34:10	3-9	1-4	2-2	0 3 3	2 1	9	1	0	2	0	0	-7	5 Eli Lawrence	G 25:33	4-7	2-5	6-6	1 1 2	4 3	16	0	0	3	0	0	-8	12 Teafale Lenard	G 29:04	3-8	1-3	0-0	0 4 4	1 1	7	1	5	4	2	1	0	23 Camryn Weston	G 28:29	5-9	1-4	2-2	2 3 5	3 4	13	3	6	3	0	0	-1	10 Elias King	13:33	4-7	2-4	1-2	1 1 2	1 1	11	0	1	0	0	1	-6	13 Trevon Smith	03:15	0-0	0-0	0-0	0 1 1	2 0	0	1	0	0	0	0	0	31 Jared Coleman-Jones	14:39	4-6	0-0	0-0	0 2 2	4 0	8	1	1	0	0	0	-2	3 Justin Porter	12:40	0-4	0-2	0-1	2 0 2	1 1	0	1	2	0	0	0	-8	1 Tyler Millin	13:16	1-2	1-2	1-4	1 1 2	0 3	4	0	0	0	0	0	-2	Team					0 2 2	0	0	0	0					Totals		26-54	8-24	14-21	8 21 29	20 18	74	11	16	13	2	2	-8
NO. Name	Min	FG M-A	3P M-A	FT M-A	Rebounds OR BR TOT	Fouls PF FO	TP	AS	TO	ST	Blocks BS BA	+/-																																																																																																																																																																																			
2 DeAndre Dishman	F 25:21	2-2	0-0	2-4	1 3 4	2 4	6	3	1	1	0	0	-6																																																																																																																																																																																		
4 Justin Bufford	G 34:10	3-9	1-4	2-2	0 3 3	2 1	9	1	0	2	0	0	-7																																																																																																																																																																																		
5 Eli Lawrence	G 25:33	4-7	2-5	6-6	1 1 2	4 3	16	0	0	3	0	0	-8																																																																																																																																																																																		
12 Teafale Lenard	G 29:04	3-8	1-3	0-0	0 4 4	1 1	7	1	5	4	2	1	0																																																																																																																																																																																		
23 Camryn Weston	G 28:29	5-9	1-4	2-2	2 3 5	3 4	13	3	6	3	0	0	-1																																																																																																																																																																																		
10 Elias King	13:33	4-7	2-4	1-2	1 1 2	1 1	11	0	1	0	0	1	-6																																																																																																																																																																																		
13 Trevon Smith	03:15	0-0	0-0	0-0	0 1 1	2 0	0	1	0	0	0	0	0																																																																																																																																																																																		
31 Jared Coleman-Jones	14:39	4-6	0-0	0-0	0 2 2	4 0	8	1	1	0	0	0	-2																																																																																																																																																																																		
3 Justin Porter	12:40	0-4	0-2	0-1	2 0 2	1 1	0	1	2	0	0	0	-8																																																																																																																																																																																		
1 Tyler Millin	13:16	1-2	1-2	1-4	1 1 2	0 3	4	0	0	0	0	0	-2																																																																																																																																																																																		
Team					0 2 2	0	0	0	0																																																																																																																																																																																						
Totals		26-54	8-24	14-21	8 21 29	20 18	74	11	16	13	2	2	-8																																																																																																																																																																																		
<div> <div>Technical Fouls: NONE</div> </div>																																																																																																																																																																																															
<div> <div>FIU - 82</div> <div>Record: 11-11 (5-6)</div> </div>																																																																																																																																																																																															
<table> <tr> <th>NO. Name</th><th>Min</th><th>FG M-A</th><th>3P M-A</th><th>FT M-A</th><th>Rebounds OR BR TOT</th><th>Fouls PF FO</th><th>TP</th><th>AS</th><th>TO</th><th>ST</th><th>Blocks BS BA</th><th>+/-</th></tr> <tr> <td>0 Nick Guadarrama</td><td>F 29:24</td><td>4-7</td><td>4-7</td><td>0-0</td><td>1 5 6</td><td>3 0</td><td>12</td><td>0</td><td>2</td><td>1</td><td>0</td><td>1</td><td>0</td></tr> <tr> <td>33 Mohamed Sanogo</td><td>F 19:38</td><td>3-5</td><td>0-0</td><td>1-2</td><td>3 3 6</td><td>4 2</td><td>7</td><td>0</td><td>1</td><td>2</td><td>2</td><td>0</td><td>-1</td></tr> <tr> <td>2 Denver Jones</td><td>G 31:02</td><td>6-15</td><td>3-7</td><td>6-6</td><td>1 6 7</td><td>1 6</td><td>21</td><td>3</td><td>2</td><td>1</td><td>0</td><td>1</td><td>-1</td></tr> <tr> <td>4 Arturo Dean</td><td>G 33:00</td><td>2-6</td><td>0-0</td><td>2-3</td><td>2 4 6</td><td>4 2</td><td>6</td><td>7</td><td>7</td><td>4</td><td>0</td><td>0</td><td>16</td></tr> <tr> <td>23 Petar Krivokapic</td><td>G 19:28</td><td>2-5</td><td>2-2</td><td>0-0</td><td>0 1 1</td><td>1 0</td><td>6</td><td>0</td><td>0</td><td>0</td><td>0</td><td>0</td><td>2</td></tr> <tr> <td>1 Dashon Gittens</td><td>26:06</td><td>5-9</td><td>1-3</td><td>1-2</td><td>3 2 5</td><td>0 4</td><td>12</td><td>1</td><td>3</td><td>0</td><td>0</td><td>0</td><td>3</td></tr> <tr> <td>44 Seth Pinkney</td><td>13:57</td><td>1-1</td><td>0-0</td><td>2-2</td><td>0 2 2</td><td>3 3</td><td>4</td><td>0</td><td>0</td><td>0</td><td>0</td><td>0</td><td>11</td></tr> <tr> <td>3 Jawaunte Hawkins</td><td>19:44</td><td>4-6</td><td>2-3</td><td>2-2</td><td>1 0 1</td><td>1 2</td><td>12</td><td>2</td><td>3</td><td>1</td><td>0</td><td>0</td><td>3</td></tr> <tr> <td>21 John Williams Jr.</td><td>08:01</td><td>1-3</td><td>0-1</td><td>0-0</td><td>0 0 0</td><td>1 1</td><td>2</td><td>0</td><td>0</td><td>1</td><td>0</td><td>0</td><td>7</td></tr> <tr> <td>Team</td><td></td><td></td><td></td><td></td><td>0 3 3</td><td>0</td><td>0</td><td>1</td><td></td><td></td><td></td><td></td><td></td></tr> <tr> <td>Totals</td><td></td><td>28-57</td><td>12-23</td><td>14-17</td><td>11 26 37</td><td>18 20</td><td>82</td><td>13</td><td>19</td><td>10</td><td>2</td><td>2</td><td>8</td></tr> </table>											NO. Name	Min	FG M-A	3P M-A	FT M-A	Rebounds OR BR TOT	Fouls PF FO	TP	AS	TO	ST	Blocks BS BA	+/-	0 Nick Guadarrama	F 29:24	4-7	4-7	0-0	1 5 6	3 0	12	0	2	1	0	1	0	33 Mohamed Sanogo	F 19:38	3-5	0-0	1-2	3 3 6	4 2	7	0	1	2	2	0	-1	2 Denver Jones	G 31:02	6-15	3-7	6-6	1 6 7	1 6	21	3	2	1	0	1	-1	4 Arturo Dean	G 33:00	2-6	0-0	2-3	2 4 6	4 2	6	7	7	4	0	0	16	23 Petar Krivokapic	G 19:28	2-5	2-2	0-0	0 1 1	1 0	6	0	0	0	0	0	2	1 Dashon Gittens	26:06	5-9	1-3	1-2	3 2 5	0 4	12	1	3	0	0	0	3	44 Seth Pinkney	13:57	1-1	0-0	2-2	0 2 2	3 3	4	0	0	0	0	0	11	3 Jawaunte Hawkins	19:44	4-6	2-3	2-2	1 0 1	1 2	12	2	3	1	0	0	3	21 John Williams Jr.	08:01	1-3	0-1	0-0	0 0 0	1 1	2	0	0	1	0	0	7	Team					0 3 3	0	0	1						Totals		28-57	12-23	14-17	11 26 37	18 20	82	13	19	10	2	2	8														
NO. Name	Min	FG M-A	3P M-A	FT M-A	Rebounds OR BR TOT	Fouls PF FO	TP	AS	TO	ST	Blocks BS BA	+/-																																																																																																																																																																																			
0 Nick Guadarrama	F 29:24	4-7	4-7	0-0	1 5 6	3 0	12	0	2	1	0	1	0																																																																																																																																																																																		
33 Mohamed Sanogo	F 19:38	3-5	0-0	1-2	3 3 6	4 2	7	0	1	2	2	0	-1																																																																																																																																																																																		
2 Denver Jones	G 31:02	6-15	3-7	6-6	1 6 7	1 6	21	3	2	1	0	1	-1																																																																																																																																																																																		
4 Arturo Dean	G 33:00	2-6	0-0	2-3	2 4 6	4 2	6	7	7	4	0	0	16																																																																																																																																																																																		
23 Petar Krivokapic	G 19:28	2-5	2-2	0-0	0 1 1	1 0	6	0	0	0	0	0	2																																																																																																																																																																																		
1 Dashon Gittens	26:06	5-9	1-3	1-2	3 2 5	0 4	12	1	3	0	0	0	3																																																																																																																																																																																		
44 Seth Pinkney	13:57	1-1	0-0	2-2	0 2 2	3 3	4	0	0	0	0	0	11																																																																																																																																																																																		
3 Jawaunte Hawkins	19:44	4-6	2-3	2-2	1 0 1	1 2	12	2	3	1	0	0	3																																																																																																																																																																																		
21 John Williams Jr.	08:01	1-3	0-1	0-0	0 0 0	1 1	2	0	0	1	0	0	7																																																																																																																																																																																		
Team					0 3 3	0	0	1																																																																																																																																																																																							
Totals		28-57	12-23	14-17	11 26 37	18 20	82	13	19	10	2	2	8																																																																																																																																																																																		
<div> <div>Technical Fouls: NONE</div> </div>																																																																																																																																																																																															
<table> <tr> <th colspan="2">MTSU</th><th colspan="2">FIU</th><th colspan="2">Points from</th><th colspan="2">MTSU</th><th colspan="2">FIU</th><th colspan="2">Period by Period Scoring</th></tr></table>	MTSU		FIU		Points from		MTSU		FIU		Period by Period Scoring																																																																																																																																																																																				
MTSU		FIU		Points from		MTSU		FIU		Period by Period Scoring																																																																																																																																																																																					

GAME 24 (AT UAB, 72-76)*

Official Basketball Box Score - Final
FIU at UAB
 02/04/23 Barlow Arena, Birmingham
 2022-23 Men's Basketball

Game Time: 3:00 PM
 Game Duration: 2:00
 Attendance: 5,371

Officials: Kerry Sutton, Kenneth Moreland, Chase Shaw

FIU - 72

Record: 12-12 (6-7)

NO. Name	Min	FG		3P	FT	Rebounds		Fouls		TP	AS	TO	ST	Blocks		+/-
		M-A	M-A			OR	DR	PF	FD					BS	BA	
0 Nick Guadarrama	F 26:43	2-9	2-6	0-1	0	3	3	2	2	6	3	1	1	0	0	-1
33 Mohamed Sanogo	F 28:28	9-11	0-0	2-3	4	1	4	1	4	20	0	1	0	0	0	3
2 Denver Jones	G 37:46	7-13	3-6	5-7	0	4	4	4	7	22	2	4	4	0	0	-1
4 Arturo Dean	G 33:28	6-15	0-0	3-6	1	2	3	4	6	15	6	4	0	1	0	-2
23 Petar Krivokapic	G 23:27	2-6	1-4	0-0	1	2	3	1	0	5	0	1	0	0	1	-8
1 Dashon Gittens	F 27:59	1-4	0-3	0-0	0	3	3	2	0	2	2	1	2	1	0	-3
44 Seth Pittney	13:43	1-1	0-0	0-0	0	2	2	2	2	0	0	0	0	2	0	-2
3 Javante Hawkins	15:44	0-4	0-3	0-0	1	0	1	1	0	0	1	0	3	0	0	-3
21 John Williams Jr.	02:42	0-1	0-0	0-0	0	0	0	0	0	0	0	1	0	0	1	-2
Team						1	1	2		0	0	0				
Totals		26-64		6-22	10-17	7	21	28	17	19	72	14	13	14	3	-4

Technical Fouls: NONE

UAB - 76

Record: 17-7 (8-5)

NO. Name	Min	FG		3P	FT	Rebounds		Fouls		TP	AS	TO	ST	Blocks		+/-
		M-A	M-A			OR	DR	PF	FD					BS	BA	
5 KJ Buffen	F 31:06	4-11	0-1	4-4	5	3	8	1	3	12	2	1	1	3	2	-7
55 Trey Jemison	C 23:17	5-6	0-0	2-3	3	8	11	4	3	12	0	1	0	0	0	2
2 Ledarius Brewer	G 27:21	4-8	3-3	1-2	1	3	4	3	1	12	1	1	0	0	0	5
3 Tavin Jordan	G 14:59	2-3	0-0	0-0	0	2	2	1	0	4	0	2	1	1	0	2
10 Jordan Walker	G 25:11	4-12	2-9	2-4	0	3	3	2	3	12	3	8	1	0	0	0
0 Javian Davis	16:34	4-5	0-0	3-3	1	3	4	3	2	11	1	1	1	0	1	0
4 Eric Gaines	24:14	1-6	0-1	0-0	0	5	5	1	3	2	8	7	1	0	0	1
12 Tony Toney	17:14	2-5	0-0	0	1	2	3	1	1	4	0	1	0	0	1	-1
15 Ty Brewer	09:03	2-2	1-1	0-0	0	2	2	2	1	5	0	1	0	0	0	12
24 Efreem Johnson	06:21	1-2	0-1	0-0	0	0	0	0	0	0	2	2	0	1	0	5
Team						1	3	4		0	0					
Totals																