



# LOUISIANA TECH

## 2022-23 BULLDOG BASKETBALL

### GAMEDAY INFO

**DATE/TIME:** Thursday, Feb. 9 | 6 p.m. CT  
**LOCATION:** Ocean Bank Convocation Center (Miami, Fla.)  
**SERIES HISTORY:** LA Tech leads, 9-7  
**STREAK:** LA Tech, 3  
**LAST MEETING:** Louisiana Tech 86, FIU 82  
 Feb. 5, 2022 | Miami, Fla.

**MEDIA:** ESPN+

**TALENT:** AJ Ricketts (pxp), Patrick Murray (analyst)

**RADIO:** LA Tech Sports Network | LA Tech Athletics app

**TALENT:** Malcolm Butler (pxp), Jack Thigpen (analyst)

**STATS:** LATechSports.com/Stats

### 2022-23 SCHEDULE

Overall: 13-10 | C-USA: 6-6 | H: 8-3 | A: 4-7 | N: 1-0

NOVEMBER	MEDIA	W/L	SCORE
7 MISSISSIPPI COLLEGE	CUSA.tv	W	78-61
14 at #23 Texas Tech	ESPN+	L	55-64
17 at UL-Lafayette	ESPN+	L	88-94
21 ULM	CUSA.tv	W	79-58
23 at Alabama A&M^	YouTube	W	80-75
25 at Samford^	ESPN+	W	79-76
26 vs. Tennessee-Southern^	----	W	91-47

#### DECEMBER

2 SOUTHERN	ESPN+	W	74-59
10 at Wyoming	MWV	L	65-92
14 STEPHEN F. AUSTIN	ESPNU	L	79-80 <sup>OT</sup>
17 at UTEP*	CUSA.tv	L	55-60
21 JARVIS CHRISTIAN	CUSA.tv	W	108-52
29 UTSA*	ESPN+	W	91-69
31 at Charlotte*	ESPN+	L	66-68

#### JANUARY

5 at Rice*	ESPN+	W	88-82 <sup>OT</sup>
7 UTEP*	CUSA.tv	W	60-58
11 at North Texas*	ESPN+	L	65-67
14 UAB*	Stadium	L	74-81
19 WKU*	CBS SN	W	85-74 <sup>OT</sup>
21 MIDDLE TENNESSEE*	ESPN+	L	51-68
26 at UAB*	CBS SN	L	59-65
28 at UTSA*	ESPN+	W	66-55

#### FEBRUARY

2 RICE*	ESPN+	W	80-72
9 at FIU*	ESPN+		6 p.m.
11 at Florida Atlantic*	ESPN+		1 p.m.
16 NORTH TEXAS*	ESPN+		6 p.m.
18 CHARLOTTE*	ESPN+		2 p.m.
23 at WKU*	CBS SN		8 p.m.
25 at Middle Tennessee*	Stadium		3 p.m.

#### MARCH

2 FIU*	ESPN+		6 p.m.
4 FLORIDA ATLANTIC*	ESPN+		6 p.m.
8 C-USA Tournament\$			TBA

All home games CAPS | All times CST and subject to change

\* C-USA game

^ Samford MTE

\$ Frisco, Texas (The Star)

### GAME 24 MATCHUP



#### LOUISIANA TECH BULLDOGS (13-10, 6-6 C-USA)

**Head Coach:** Talvin Hester

**Record at LA Tech:** 13-10 (1st year)

**Career Record:** Same

**Record vs. FIU:** 0-0



#### FIU PANTHERS (12-12, 6-7 C-USA)

**Head Coach:** Jeremy Ballard

**Record at FIU:** 75-72 (5th year)

**Career Record:** Same

**Record vs. LA Tech:** 2-3

### BULLDOG STORYLINES

• Louisiana Tech heads to Miami on Thursday to face FIU at 6 p.m. CT inside the Ocean Bank Convocation Center. The Panthers are one of only two C-USA teams the Bulldogs have yet to face this season.

• LA Tech got the season sweep over Rice, winning 80-72 in Ruston a week ago. The Bulldogs had as much as a 24-point lead, but ended up making winning plays down the stretch to win. With the game tied up at 72-72 with 1:12 left, LA Tech closed the game out on an 8-0 run. It was one of their best offensive performances of the season, knocking down 12 three-pointers while also going 14-of-16 from the foul line.

• Four Bulldogs scored in double figures versus the Owls -- **Cobe Williams** (20), **Kaleb Stewart** (17), **Dravon Mangum** (15), and **Isaiah Crawford** (14). Stewart's 17 points was a career high, knocking down a career-high five three-pointers. After totaling 13 points in seven games played, Stewart has totaled 26 points over the last two games (averaging 27.5 minutes and 13.0 points).

• **Cobe Williams** has scored 20+ points in five of his last six games (the non-20 point game was an 18-point effort at UTSA). He continued his streak of games with at least 16 points, extending that to 13 games which is the longest streak of anyone in C-USA this season and the third longest streak of any Bulldog in the last 20 years.

• The Big Three of **Cobe Williams** (19.6), **Isaiah Crawford** (12.7), and **Keaston Willis** (12.6) have accounted for 63 percent of the Bulldogs scoring in C-USA action. All three rank in the top 15 in scoring during league play only, making LA Tech the only team in the league with three players in the top 15.

• With eight conference games remaining, LA Tech is in a tie with Rice for fifth place while FIU is half a game behind in seventh. The top five teams will receive a bye in the Conference USA Tournament. The Bulldogs will play Panthers twice over their last eight league contests.

• The FIU-Florida Atlantic road swing has been a difficult one for LA Tech since joining Conference USA. The Bulldogs are a combined 2-6 facing the Panthers and Owls in the Sunshine State.

### A LOUISIANA TECH WIN WOULD...

• Be the fourth straight victory over FIU. The current three-game winning streak is the longest ever for the Bulldogs in the series.

• Be the fourth win over the Panthers in Miami. LA Tech has only defeated FIU once at the Ocean Bank Convocation Center since the two teams became C-USA foes in 2013-14 (that one time came last season in an 86-82 victory).

• Be the third straight conference win. The Bulldogs have not been able to put together three straight league victories yet this season. LA Tech has had at least one streak of three C-USA wins every season they have been in the conference.















@LATECHHOOPS



@LATECHHOOPS



/LATECHMBB

0		<u>KEASTON WILLIS • Jr. • G • 6-3 • 190 • Sulphur Springs, Texas</u> <table><tr><td>MIN</td><td>PTS</td><td>RBS</td><td>ASTS</td><td>FG%</td><td>3FG%</td><td>FT%</td></tr><tr><td>31.7</td><td>12.2</td><td>3.5</td><td>1.3</td><td>38%</td><td>38%</td><td>80%</td></tr></table>	MIN	PTS	RBS	ASTS	FG%	3FG%	FT%	31.7	12.2	3.5	1.3	38%	38%	80%	<ul style="list-style-type: none"><li>His streak of 53 straight starts ended this past Thursday at Rice (2/2), foot injury</li><li>Reached 1,000 points in his collegiate career last season (took only 70 games)</li><li>Has scored 20+ points in 19 career games (including at UIW); six times at LA Tech</li><li>Connected on 93 made 3-pointers last season, second most in program history</li><li>Has made 272 3-pointers during his collegiate career (LA Tech and UIW)</li></ul>
MIN	PTS	RBS	ASTS	FG%	3FG%	FT%											
31.7	12.2	3.5	1.3	38%	38%	80%											
1		<u>KENNY HUNTER • So. • F • 6-10 • 235 • Shreveport, La.</u> <table><tr><td>MIN</td><td>PTS</td><td>RBS</td><td>BLKS</td><td>FG%</td><td>3FG%</td><td>FT%</td></tr><tr><td>18.9</td><td>5.4</td><td>4.5</td><td>0.7</td><td>61%</td><td>-----</td><td>56%</td></tr></table>	MIN	PTS	RBS	BLKS	FG%	3FG%	FT%	18.9	5.4	4.5	0.7	61%	-----	56%	<ul style="list-style-type: none"><li>Has recorded five double-digit scoring games (career-high 18 points at Rice)</li><li>Is nearing 100 career offensive rebounds (has 98)</li><li>Averaging 24.4 minutes over last 9 games, has started in 5 straight</li><li>Anchored the team in FG% last season at 62.1 percent (54-of-87 shooting)</li><li>Has a wing span of 7'4"</li></ul>
MIN	PTS	RBS	BLKS	FG%	3FG%	FT%											
18.9	5.4	4.5	0.7	61%	-----	56%											
2		<u>DRAVON MANGUM • R-Sr.. • F • 6-8 • 205 • Roxboro, N.C.</u> <table><tr><td>MIN</td><td>PTS</td><td>RBS</td><td>ASTS</td><td>FG%</td><td>3FG%</td><td>FT%</td></tr><tr><td>19.9</td><td>7.5</td><td>3.5</td><td>0.6</td><td>43%</td><td>37%</td><td>87%</td></tr></table>	MIN	PTS	RBS	ASTS	FG%	3FG%	FT%	19.9	7.5	3.5	0.6	43%	37%	87%	<ul style="list-style-type: none"><li>Has only missed 4 free throws all season, going 26-of-30 from the foul line</li><li>Registered a career-high 22 points vs. Jarvis Christian (12/21), making fourth start</li><li>Made 36 starts at Radford, averaging 8.2 points per game</li><li>Made 13 starts at Charlotte while averaging 4.8 points and 2.7 boards per game</li><li>One of just four Bulldogs to be from the state of North Carolina (along with Bullock)</li></ul>
MIN	PTS	RBS	ASTS	FG%	3FG%	FT%											
19.9	7.5	3.5	0.6	43%	37%	87%											
3		<u>QUANDRE BULLOCK • Jr. • G • 6-6 • 195 • Franklinton, N.C.</u> <table><tr><td>MIN</td><td>PTS</td><td>RBS</td><td>ASTS</td><td>FG%</td><td>3FG%</td><td>FT%</td></tr><tr><td>17.2</td><td>5.2</td><td>3.5</td><td>0.6</td><td>49%</td><td>30%</td><td>46%</td></tr></table>	MIN	PTS	RBS	ASTS	FG%	3FG%	FT%	17.2	5.2	3.5	0.6	49%	30%	46%	<ul style="list-style-type: none"><li>Has four double-digit scoring games this season</li><li>Tied season high with 12 points vs. UTEP (1/7), went 6-of-8 from the field</li><li>Saw first action as Bulldog vs. ULM (11/21), scored 12 points on 5-of-6 shooting</li><li>First Team All-Region selection at Angelina College this past season</li><li>One of just four Bulldogs to be from the state of North Carolina (along with Mangum)</li></ul>
MIN	PTS	RBS	ASTS	FG%	3FG%	FT%											
17.2	5.2	3.5	0.6	49%	30%	46%											
4		<u>KALEB STEWART • So. • G • 6-3 • 185 • Houston, Texas</u> <table><tr><td>MIN</td><td>PTS</td><td>RBS</td><td>ASTS</td><td>FG%</td><td>3FG%</td><td>FT%</td></tr><tr><td>13.3</td><td>4.3</td><td>0.7</td><td>0.4</td><td>40%</td><td>33%</td><td>-----</td></tr></table>	MIN	PTS	RBS	ASTS	FG%	3FG%	FT%	13.3	4.3	0.7	0.4	40%	33%	-----	<ul style="list-style-type: none"><li>Scored a career-high 17 points vs. Rice (2/2)</li><li>Played a career-high 27 minutes at UTSA (1/28), scoring a season-high 9 points</li><li>Made his first career start as a Bulldog in season opener vs. MC (11/7)</li><li>One of five players named to the Conference USA All-Freshman Team in 2021-22</li><li>Father played basketball and mother played volleyball at Wiley College</li></ul>
MIN	PTS	RBS	ASTS	FG%	3FG%	FT%											
13.3	4.3	0.7	0.4	40%	33%	-----											
5		<u>TERRAN WILLIAMS • So. • G • 6-5 • 195 • Marianna, Ark.</u> <table><tr><td>MIN</td><td>PTS</td><td>RBS</td><td>ASTS</td><td>FG%</td><td>3FG%</td><td>FT%</td></tr><tr><td>14.5</td><td>4.1</td><td>2.4</td><td>0.4</td><td>38%</td><td>39%</td><td>73%</td></tr></table>	MIN	PTS	RBS	ASTS	FG%	3FG%	FT%	14.5	4.1	2.4	0.4	38%	39%	73%	<ul style="list-style-type: none"><li>Posted a career-high 20 points at Alabama A&amp;M (11/23), went 6-of-7 from three</li><li>Became the 12th Bulldog in the last decade to make at least 6 threes in a game</li><li>Scored 10 points vs. ULM (11/21), played a season-high 23 minutes</li><li>Saw limited action in 16 games as a true freshman last season</li><li>As a senior, led Marianna Lee HS to Arkansas 2A state title, program's first in 38 years</li></ul>
MIN	PTS	RBS	ASTS	FG%	3FG%	FT%											
14.5	4.1	2.4	0.4	38%	39%	73%											
10		<u>BEN PONDER • So. • G • 6-3 • 200 • Shreveport, La.</u> <table><tr><td>MIN</td><td>PTS</td><td>RBS</td><td>ASTS</td><td>FG%</td><td>3FG%</td><td>FT%</td></tr><tr><td>13.1</td><td>5.0</td><td>1.5</td><td>0.0</td><td>40%</td><td>25%</td><td>-----</td></tr></table>	MIN	PTS	RBS	ASTS	FG%	3FG%	FT%	13.1	5.0	1.5	0.0	40%	25%	-----	<ul style="list-style-type: none"><li>Matched career high with 5 points vs. Jarvis Christian (12/21)</li><li>Played a career-high 13 minutes vs. UT Southern (11/26), scored career-high 5 points</li><li>Saw limited action in eight games as a true freshman last season</li><li>C-USA Academic Medalist and Commissioner's Honor Roll recipient in 2021-22</li><li>State champion in 200IM in swimming as a sophomore in high school</li></ul>
MIN	PTS	RBS	ASTS	FG%	3FG%	FT%											
13.1	5.0	1.5	0.0	40%	25%	-----											
14		<u>WILL ALLEN • R-Fr. • F • 6-7 • 225 • New Orleans, La.</u> <table><tr><td>MIN</td><td>PTS</td><td>RBS</td><td>BLKS</td><td>FG%</td><td>3FG%</td><td>FT%</td></tr><tr><td>12.8</td><td>2.7</td><td>2.3</td><td>0.1</td><td>68%</td><td>-----</td><td>58%</td></tr></table>	MIN	PTS	RBS	BLKS	FG%	3FG%	FT%	12.8	2.7	2.3	0.1	68%	-----	58%	<ul style="list-style-type: none"><li>Pulled down a season-high 9 rebounds vs. UT Southern (11/26)</li><li>Made Bulldog debut in the season opener vs. MC (11/7), has started all 7 games</li><li>Redshirted last season after suffering a season-ending shoulder injury in preseason</li><li>While sitting out last season, added 15 pounds to his frame</li><li>Named LSWA Class 5A Most Outstanding Player and LABC 5A Player of the Year</li></ul>
MIN	PTS	RBS	BLKS	FG%	3FG%	FT%											
12.8	2.7	2.3	0.1	68%	-----	58%											
20		<u>JORDAN CRAWFORD • Fr. • G • 6-3 • 175 • Ruston, La.</u> <table><tr><td>MIN</td><td>PTS</td><td>RBS</td><td>ASTS</td><td>FG%</td><td>3FG%</td><td>FT%</td></tr><tr><td>22.7</td><td>5.3</td><td>2.4</td><td>3.6</td><td>38%</td><td>31%</td><td>70%</td></tr></table>	MIN	PTS	RBS	ASTS	FG%	3FG%	FT%	22.7	5.3	2.4	3.6	38%	31%	70%	<ul style="list-style-type: none"><li>Recorded a career-high 12 assists vs. JCU (12/21), most by a Bulldog since 2017</li><li>Has been named C-USA Freshman of the Week twice this season</li><li>His 81 assists ranks fifth in C-USA and is the 12th most of any freshman in country</li><li>Won four Class B state championships at nearby Simsboro High School</li><li>Is first Bulldog on the roster from Ruston since 2008</li></ul>
MIN	PTS	RBS	ASTS	FG%	3FG%	FT%											
22.7	5.3	2.4	3.6	38%	31%	70%											
22		<u>ISAIAH CRAWFORD • Jr. • F • 6-6 • 220 • Fort Worth, Texas</u> <table><tr><td>MIN</td><td>PTS</td><td>RBS</td><td>ASTS</td><td>FG%</td><td>3FG%</td><td>FT%</td></tr><tr><td>26.8</td><td>12.6</td><td>5.0</td><td>2.5</td><td>52%</td><td>41%</td><td>73%</td></tr></table>	MIN	PTS	RBS	ASTS	FG%	3FG%	FT%	26.8	12.6	5.0	2.5	52%	41%	73%	<ul style="list-style-type: none"><li>Scored season-high 25 points at North Texas (1/11), two shy of career high</li><li>Saw first action in 357 days, scoring 12 points in his return from knee injury</li><li>Has suffered two season-ending knee injuries (1st year and 3rd year)</li><li>Earned Third Team All-Conference USA honors as a sophomore</li><li>Has a 7'1" wing span and a 8'8" standing reach</li></ul>
MIN	PTS	RBS	ASTS	FG%	3FG%	FT%											
26.8	12.6	5.0	2.5	52%	41%	73%											
24		<u>COBE WILLIAMS • Jr. • G • 6-0 • 180 • Dallas, Texas</u> <table><tr><td>MIN</td><td>PTS</td><td>RBS</td><td>ASTS</td><td>FG%</td><td>3FG%</td><td>FT%</td></tr><tr><td>33.9</td><td>18.9</td><td>3.4</td><td>4.2</td><td>46%</td><td>34%</td><td>80%</td></tr></table>	MIN	PTS	RBS	ASTS	FG%	3FG%	FT%	33.9	18.9	3.4	4.2	46%	34%	80%	<ul style="list-style-type: none"><li>Has scored double-digit points in 40 of his last 47 games (CH 27 points vs UAB 1/14)</li><li>Became 44th member of 1,000-point club at LA Tech</li><li>One of 10 players voted to the 2022-23 Preseason All-Conference USA Team</li><li>2021-22 All-Conference USA Honorable Mention, 2-time C-USA All-Defensive Team</li><li>Named after Kobe Bryant (wears No. 24 in honor of him as well)</li></ul>
MIN	PTS	RBS	ASTS	FG%	3FG%	FT%											
33.9	18.9	3.4	4.2	46%	34%	80%											
34		<u>PIERRE GENESTE, JR. • Fr. • F • 6-11 • 215 • Port-au-Prince, Haiti</u> <table><tr><td>MIN</td><td>PTS</td><td>RBS</td><td>BLKS</td><td>FG%</td><td>3FG%</td><td>FT%</td></tr><tr><td>5.7</td><td>2.4</td><td>1.7</td><td>0.3</td><td>86%</td><td>-----</td><td>56%</td></tr></table>	MIN	PTS	RBS	BLKS	FG%	3FG%	FT%	5.7	2.4	1.7	0.3	86%	-----	56%	<ul style="list-style-type: none"><li>Has missed last 14 games due to a knee injury</li><li>Scored first career points as a Bulldog at Alabama A&amp;M (11/23)</li><li>Saw first career action as a Bulldog in season opener vs. MC (11/7)</li><li>Played prep basketball in Los Angeles at Ribet Academy and Prolific Prep</li><li>Just the 12th international player to ever play for the Bulldogs</li></ul>
MIN	PTS	RBS	BLKS	FG%	3FG%	FT%											
5.7	2.4	1.7	0.3	86%	-----	56%											

## NUMERICAL ROSTER

#	Name	Pos.	Ht.	Wt.	Cl.	Exp.	Hometown (Last School)
0	Keaston Willis	G	6-3	190	Jr.	4th Year	Sulphur Springs, Texas (Incarnate Word)
1	Kenny Hunter	F	6-10	235	So.	3rd Year	Shreveport, La. (Huntington HS)
2	Dravon Mangum	F	6-8	205	R-Sr.	5th Year	Roxboro, N.C. (Radford)
3	Quandre Bullock	G	6-6	195	Jr.	3rd Year	Franklinton, N.C. (Angelina College)
4	Kaleb Stewart	G	6-3	185	So.	2nd Year	Houston, Texas (Atascocita HS)
5	Terran Williams	G	6-5	195	So.	2nd Year	Marianna, Ark. (Marianna Lee HS)
10	Ben Ponder	G	6-3	200	So.	2nd Year	Shreveport, La. (Calvary Baptist Academy)
14	Will Allen	F	6-7	210	R-Fr.	2nd Year	New Orleans, La. (Bonnabel HS)
20	Jordan Crawford	G	6-3	175	Fr.	1st Year	Ruston, La. (Simsboro HS)
22	Isaiah Crawford	F	6-6	220	Jr.	4th Year	Fort Worth, Texas (North Crowley HS)
24	Cobe Williams	G	6-0	180	Jr.	4th Year	Dallas, Texas (Kimball HS)
34	Pierre Geneste, Jr.	F	6-11	215	Fr.	1st Year	Port-au-Prince, Haiti (Heritage Christian)

## COACHING & SUPPORT STAFF


Title	Name	Experience	Alma Mater
Head Coach	Talvin Hester	1st Year	Texas Wesleyan, '03
Assistant Coach	Winston Hines	1st Year	Stillman College, '08
Assistant Coach	Aaron Smith	1st Year	Prairie View A&M, '08
Assistant Coach	Darshawn McClellan	1st Year	Vanderbilt, '11
Director of Operations	Brooke Reed	1st Year	WKU, '10
Special Assistant to Head Coach	Tim McGraw	1st Year	John Brown, '80
Video Coordinator	Dave Nedbalek	1st Year	Oral Roberts, '22
Recruiting Coordinator	Austin Joyner	1st Year	Baylor, '20
Graduate Manager	Kyle Smith	2nd Year	Stephen F. Austin, '21
Graduate Manager	Adam Lavell	1st Year	Texas, '22
Graduate Manager	Travis Spivey	1st Year	Jarvis Christian, '21
Sports Performance Director	Blake Talos	6th Year	Purdue, '14
Communications Director	Kane McGuire	11th Year	Louisiana Tech, '06
Athletic Trainer	Evan Dauterive	1st year	Southern Miss, '09



**Talvin Hester**  
Head Coach



**Winston Hines**  
Assistant Coach



**Aaron Smith**  
Assistant Coach



**Darshawn McClellan**  
Assistant Coach



**Brooke Reed**  
Director of Operations



**Tim McGraw**  
Special Assistant



**Dave Nedbalek**  
Video Coordinator



**Austin Joyner**  
Recruiting Coordinator



**Kane McGuire**  
Communications



**Blake Talos**  
Sports Performance



**Evan Dauterive**  
Athletic Trainer



**Kyle Smith**  
Graduate Manager



**Adam Lavelle**  
Graduate Manager



**Travis Spivey**  
Graduate Manager

## BY LOCATION

### ARKANSAS (1)

Terran Williams

### LOUISIANA (4)

Will Allen

Jordan Crawford

Kenny Hunter

Ben Ponder

### NORTH CAROLINA (2)

Isaiah Crawford

Kaleb Stewart

### TEXAS (4)

Isaiah Crawford

Kaleb Stewart

Cobe Williams

Keaston Willis

### OUTSIDE U.S. (1)

Pierre Geneste, Jr.

## BY CLASS

### SENIORS (1)

Dravon Mangum

### JUNIORS (4)

Quandre Bullock

Isaiah Crawford

Cobe Williams

Keaston Willis

### SOPHOMORES (4)

Kenny Hunter

Ben Ponder

Kaleb Stewart

Terran Williams

### FRESHMEN (3)

Will Allen

Jordan Crawford

Pierre Geneste, Jr.

## BY NAME

Quandre (kwan-dray) Bullock

Pierre Geneste, Jr. (Jhuh-neh-stay)

Dravon (dray-vahn) Mangum

Terran (tear-en) Williams



# TALVIN HESTER

## HEAD COACH | 1ST SEASON

Louisiana Tech President Dr. Les Guice and Vice President/Director of Athletics Dr. Eric A. Wood introduced Talvin Hester as the 19th head men's basketball coach in program history.

Hester, who has 20 years of coaching experience, is no stranger to Ruston after spending three seasons (2018-21) as an assistant coach with the Bulldogs. Most recently, he spent one season as an assistant coach at Texas Tech where he helped the third-seeded Red Raiders reach the Sweet 16 of the NCAA Tournament.

While in Lubbock this past season working under new head coach and Associated Press Big 12 Coach of the Year Mark Adams, Texas Tech put together a 27-win season including victories over Montana State and Notre Dame to help the program make its fifth Sweet 16 appearance in program history.

TTU, which had five All-Big 12 selections, was ranked as high as No. 9 in the country and reached the Big 12 championship final for just the second time in program history. The Red Raiders had the No. 1 ranked defense in the country (per Kenpom.com) while limiting opponents to only 60.2 points per game, holding teams to 38.2 percent shooting and forcing 15.9 turnovers per contest.

During his three successful years at LA Tech under Eric Konkol, Hester helped the Bulldogs register three winning seasons of 20-plus victories. The 2020-21 season saw the 'Dogs register a 24-8 overall record while claiming a Conference USA West Division title and a third place finish in the National Invitation Tournament. The team received an at-large berth to play in the NIT for the first time since 2015 and became just the second team in program history to make the Final Four.

LA Tech, which had the highest-rated defense in C-USA ranking top 30 in the country in field goal percentage defense and three-point field goal percentage defense, upset Ole Miss in the first round, defeated league foe Western Kentucky in the quarterfinals and won a 76-74 thriller over No. 1 overall seed Colorado State in the Final Four consolation game.

In his second season in 2019-20, the Bulldogs registered a 22-8 overall record during the regular slate, but the team did not have a chance at post-season play with the Conference USA and NCAA/NIT Tournaments being canceled due to the public health threat of COVID-19. The 22 wins ended up being the most victories of any Conference USA team and of any Louisiana Division I team. The Bulldogs also recorded a 13-5 league record, finishing in a tie for second place.

In his first year with the 'Dogs, Hester helped the team to 20 victories. Eight of the 20 victories came against teams who also produced 20-win seasons, the most in program history. One of those came in the season opener at Wichita State as the Bulldogs shocked the Shockers, handing them only their fourth loss in their last 76 games at home.

Hester helped coach All-Conference USA selections DaQuan Bracey (First Team), Kenneth Lofton, Jr. (Third Team and C-USA Freshman of the Year) and Isaiah Crawford (Third Team) as well as Cobe Williams who was a member of the C-USA All-Defensive Team.

Along with stops at Texas Tech and Louisiana Tech, Hester spent the majority of his coaching career in the south, especially in the Lone Star State. He spent time at Oral Roberts, Houston, Texas State, Stephen F. Austin, San Jose State, Prairie View A&M, Texas College, Texas Wesleyan and North Lake College during his career.

Hester began his coaching career in 2002 at North Lake College in Irving, Texas. His coaching resume also includes a stop with the Texas Rim Rockers of the United States Basketball League as an assistant coaching intern and the Dallas Mustangs AAU team for one season.

As a student-athlete, Hester played at Dallas Christian College during the 1996-97 season. He received his bachelor's degree in interdisciplinary studies from Texas Wesleyan in 2003.



## COACHING TIMELINE

<b>2022-pres.</b>	>> Louisiana Tech Head Coach
<b>2021-22</b>	>> Texas Tech Assistant Coach
<b>2018-21</b>	>> Louisiana Tech Assistant Coach
<b>2017-18</b>	>> Oral Roberts Assistant Coach
<b>2014-17</b>	>> Houston Assistant Coach
<b>2013-14</b>	>> Texas State Assistant Coach
<b>2012-13</b>	>> Stephen F. Austin Assistant Coach
<b>2010-12</b>	>> San Jose State Assistant Coach
<b>2005-10</b>	>> Prairie View A&M Assistant Coach
<b>2004-05</b>	>> Texas College Assistant Coach
<b>2003-04</b>	>> Texas Wesleyan Assistant Coach
<b>2002-03</b>	>> Northlake College Assistant Coach

## PERSONAL INFO

**Born:** July 16, 1978  
**Hometown:** Arlington, Texas  
**Alma Mater:** Texas Wesleyan (2003)  
**Wife:** Jameika  
**Children:** Rhyen





# — THOMAS ASSEMBLY CENTER —

## THE TAC FACTS

**Full Name:** Samuel M. Thomas Assembly Center

**Nickname:** The TAC

**Year opened:** 1982

**Cost:** \$17.5 million

**Capacity:** 8,000

**Floor:** Karl Malone Court (installed 2007)

**Largest Crowd:** 8,825 (Jan. 14, 1984 vs. ULM)

**First Game:** Dec. 4, 1982 vs. Louisiana-Lafayette

**Longest Home Winning Streak:** 40 (1982-85)

**Undefeated Home Seasons:** 7 (last in 2014-15)

## 157-18

Home record since February of 2012 (.897)  
(7th highest winning percentage in the nation during that span  
behind only Belmont, New Mexico State, South Dakota State,  
Kansas, Gonzaga, and Kentucky)

## 433-110

All-time record (.797)  
(Win No. 400 in the TAC took place on Dec. 3, 2020)

## 198-21

All-time non-conference record (.904)  
(95-5 since the 2008-09 season)

## 73-13

All-time C-USA record (.849)  
(highest winning percentage of any C-USA team since joining  
league in 2013-14)

## 66-9

Home record since 2018-19 season (.880)

## TAC Yearly Records

Year	Non-Conf. Record	Conf. Record	Overall Record	Average Attn.
1982-83	6-1	6-0	12-1	3,605
1983-84	8-0	6-0	14-0	3,663
1984-85	8-0	6-0	14-0	5,009
1985-86	6-1	4-2	10-3	3,176
1986-87	7-1	5-0	12-1	3,269 Southland
1987-88	7-0	5-0	12-0	2,528
1988-89	6-0	4-1	10-1	3,224
1989-90	5-0	5-0	10-0	4,006
1990-91	4-0	5-1	9-1	2,781 ASC
1991-92	5-1	8-0	13-1	2,781
1992-93	1-1	2-7	3-8	3,352
1993-94	2-1	0-9	2-10	2,096
1994-95	3-0	6-3	9-3	1,243
1995-96	3-0	4-5	7-5	2,816
1996-97	1-2	6-3	7-5	2,000
1997-98	2-2	7-2	9-4	1,795
1998-99	2-0	7-0	9-0	1,852
1999-00	3-0	7-1	10-1	1,810
2000-01	4-0	5-3	9-3	2,235 Sun Belt
2001-02	6-0	7-2	13-2	1,903
2002-03	3-1	6-3	9-4	2,896
2003-04	4-0	4-5	8-5	2,191
2004-05	2-0	6-3	8-3	2,323
2005-06	4-0	6-2	10-2	2,788
2006-07	1-2	6-2	7-4	2,233
2007-08	2-3	3-5	5-8	1,316
2008-09	4-0	4-4	8-4	2,227
2009-10	6-0	6-2	12-2	2,438
2010-11	6-0	2-6	8-6	2,168
2011-12	8-0	3-4	11-4	3,165
2012-13	5-0	9-0	14-0	3,531 WAC
2013-14	6-1	8-0	14-1	4,186
2014-15	8-0	9-0	17-0	4,243
2015-16	8-0	8-1	16-1	3,856
2016-17	7-1	8-1	15-2	2,942
2017-18	5-2	6-3	11-5	3,448
2018-19	7-0	8-1	15-1	2,564
2019-20	7-0	8-1	15-1	2,639
2020-21	7-0	8-1	15-1	1,200
2021-22	7-0	6-3	13-3	2,704
2022-23	4-1	4-2	8-3	2,567 C-USA

# DECADE OF DOMINANCE

## 2012 - 2022

# 236

## OVERALL WINS

THE BULLDOGS HAVE A COMBINED RECORD OF 236-99 WITH NINE OF THE 10 SEASONS PRODUCING 20+ VICTORIES

# 145

## HOME WINS

THE BULLDOGS HAVE PLAYED 160 HOME GAMES OVER THE LAST 10 SEASONS AND HAVE WON 145 OF THOSE (90.6 WINNING %)

# 123

## CONFERENCE WINS

COMBINING THEIR LAST SEASON IN THE WAC AND THE LAST NINE SEASONS IN C-USA, THE BULLDOGS ARE 123-53 IN LEAGUE GAMES

# 78

## CONFERENCE HOME WINS

THE BULLDOGS ARE A COMBINED 78-11 IN CONFERENCE GAMES PLAYED INSIDE THE THOMAS ASSEMBLY CENTER IN RUSTON

# 17

## ALL-CONFERENCE SELECTIONS

NINE BULLDOGS HAVE COMBINED FOR 17 ALL-CONFERENCE SELECTIONS OVER THE LAST DECADE

# 4

## CONFERENCE TITLES

THE BULLDOGS HAVE WON FOUR REGULAR SEASON CONFERENCE TITLES (2013 WAC, 2014 C-USA, 2015 C-USA, AND 2021 C-USA WEST)



## QUICK FACTS

### UNIVERSITY

Location .....	Ruston, Louisiana
Founded .....	1894
Enrollment .....	11,038 (as of Fall 2022)
Nickname .....	Bulldogs
School Colors .....	Red and Blue
Conference .....	C-USA
President .....	Dr. Les Guice
Athletic Director .....	Dr. Eric A. Wood
SWA .....	Mary Kay Hungate
Faculty Athletic Rep .....	Dr. Donna Thomas
Athletics Website .....	LATechSports.com
Basketball Office Phone .....	(318) 257-5196
Ticket Office Phone .....	(318) 257-3631

### TEAM

2021-22 Record .....	24-10
2021-22 C-USA Record .....	12-6 (3rd West)
Letterwinners R/L .....	10/4
Starters R/L .....	2/3
Newcomers .....	4

### HISTORY

All-Time Record .....	1,440-1,055
First Year of Basketball .....	1926 (95 seasons)
NCAA Tournament Appearances (D1) .....	5
Last NCAA Appearance .....	1991
..... 1st Round vs. Wake Forest	
Last Postseason Appearance .....	2021
..... NIT Final Four vs. Colorado State	
All-Time C-USA Record .....	95-45 (8 seasons)
C-USA Tournament Appearances .....	9
C-USA Tournament Record .....	10-8
C-USA Regular Season Championships .....	3

### COMMUNICATIONS

Associate A.D./Communications (MBB) .....	Kane McGuire
Cell Phone .....	(318) 548-2161
Office Phone .....	(318) 257-5314
Email .....	kmcguire@latech.edu

### RADIO

Network .....	LA Tech Sports Network
General Manager .....	Brad Pietz
Office Phone .....	(318) 257-5331
Play-by-play .....	Malcolm Butler
Analyst .....	Jack Thigpen



## WE ARE LOUISIANA TECH

We are excited you are covering Louisiana Tech Men's Basketball this season. In doing so, we ask that you please refer to us by our correct name and abbreviation.

Thanks and go Bulldogs!

**CORRECT** >> Louisiana Tech, LA Tech, , Tech, Bulldogs or 'Dogs

**INCORRECT** >> LT, LTU, La Tech or La. Tech

## WHAT THEY ARE SAYING ABOUT TALVIN HESTER

### MARK ADAMS, TEXAS TECH HEAD COACH

"Coach Hester was invaluable to the success of our program last year. I have no doubt that his 20 years of college experience and extraordinary passion for LA Tech make him a perfect fit to lead the program."

### ERIC KONKOL, TULSA HEAD COACH

"Talvin has been a part of tremendous programs across many levels of basketball during his career. He was an integral part of ours at LA Tech as a coach, mentor to the players, and member of the community. Talvin has a terrific basketball mind, is an outstanding recruiter, and is a winner. I am very happy for Talvin, Jamieka, and Rhyann on their return to Ruston."

### ALVIN BROOKS, LAMAR HEAD COACH

"Talvin Hester is the complete package. He possesses a great understanding of the game, is a tremendous teacher and recruiter, leader of people and has the ability to develop special relationships with his players. He is a wonderful role model for young men and a winner."

### KELVIN SAMPSON, HOUSTON HEAD COACH

"This is a grand slam hire for Louisiana Tech. Talvin's work ethic, his unbelievable communication skills, his temperament, his connectivity with the players, it was just a matter of time before he became a head coach. I applaud LA Tech for this hire."

### PAUL MILLS, ORAL ROBERTS HEAD COACH

"Talvin's experience, knowledge, and genuine love of people provide a unique combination for a leader in college basketball. Talvin is the total package. He is a winner in every facet. His handprints are all over each program he has been involved with as an assistant and he has left each of those programs better due to his involvement. Great things are in store for Louisiana Tech as the Bulldogs are in great hands."

### ARMONI BROOKS, NBA GUARD

"Coach Hester is a great coach but an even better person. I have known him for years and he cares about his players off the court almost more than on the court. He is going to make sure his team plays hard and plays together while making sure that he teaches life lessons off the court."



# FROM RUSTON TO MEMPHIS

KENNETH LOFTON, JR. /// #BULLYBALL

## BULLDOG TO GOLD MEDALIST TO GRIZZLIE TO NBA RISING STAR

**NOV. 19, 2019**

JUNIOR SIGNS WITH LOUISIANA TECH

**DEC. 6, 2020**

JUNIOR HAS COMING-OUT PARTY, REGISTERING 17 POINTS  
AND 12 REBOUNDS AT LSU

**MARCH 9, 2021**

JUNIOR NAMED UNANIMOUS CONFERENCE USA  
FRESHMAN OF THE YEAR

**MARCH 28, 2021**

JUNIOR GOES FOR 27 POINTS AND 13 REBOUNDS IN NIT  
CONSOLATION GAME AGAINST COLORADO STATE,  
MAKING GAME-WINNING FIELD GOAL

**JULY 11, 2021**

JUNIOR LEADS TEAM USA TO GOLD MEDAL IN LATVIA,  
LED SQUAD IN SCORING AT 13.1 POINTS PER GAME  
(SCORED TEAM-HIGH 16 POINTS IN FINALS VS. FRANCE)

**NOV. 27, 2021**

JUNIOR GOES OFF FOR 36 POINTS AND 17 REBOUNDS IN  
NARROW LOSS AT NC STATE

**MARCH 7, 2022**

JUNIOR SELECTED FIRST TEAM ALL-CONFERENCE USA

**JULY 2, 2022**

JUNIOR SIGNS TWO-WAY CONTRACT WITH MEMPHIS  
GRIZZLIES AFTER GOING UNSELECTED IN THE NBA DRAFT

**OCT. 15, 2022**

JUNIOR MAKES 2022-23 OPENING NIGHT ROSTER WITH  
MEMPHIS GRIZZLIES

**OCT. 22, 2022**

JUNIOR MAKES NBA DEBUT AT DALLAS, RECORDS 4  
POINTS, 1 REBOUND, AND 1 ASSIST

**JAN. 31, 2023**

JUNIOR NAMED TO NBA ALL-STAR WEEKEND'S  
RISING STARS GAME



## BULLDOGS IN THE RANKINGS

The Bulldogs rank high in several statistical categories in the league and in the country (as of Feb. 7).

Team	Stat	C-USA	NCAA
Bench pts. per game	24.35	2	56
Effective FG %	53.2	4	75
Steals per game	8.1	4	52
3-pt. att. per game	25.2	2	42
3-Pointers per game	8.9	2	36
Turnover margin	2.5	1	45
TOs forced per game	15.96	3	30

Player	Stat	C-USA	NCAA
<b>Isaiah Crawford</b>			
Steals	46	3	46
Steals per game	2.09	3	35

### Cobe Williams

Points	396	4	119
Points per game	18.9	4	45
Assists per game	4.2	5	115
Steals	44	5	64
Steals per game	2.10	2	33

### Keaston Willis

Three-point att.	152	4	117
3-Pointers per game	2.59	4	79
3-Pointers made	57	5	114

## COBE'S TIME

2019-20 (Year 1)	4.3 points per game
2020-21 (Year 2)	8.6 points per game
2021-22 (Year 3)	11.3 points per game
2022-23 (Year 4)	18.9 points per game

Cobe Williams has improved offensively every season he has been a Bulldog.

The preseason All-Conference USA selection ranks fourth in the league in scoring. He has scored in double figures in 19 of the 21 games this season, including 10 20-point games (career-high 27 vs. UAB), which is the fourth most in C-USA.

He also has the most assists on the team with 89, meaning he has scored or assisted on 36 percent of LA Tech's field goals.

And oh yeah, he is also one of the best defenders in the country having totaled 44 steals. He is currently one of only five players in the country averaging at least 18.0 points, 4.0 assists, and 2.0 steals per game.

Cobe Williams -- Louisiana Tech  
Kendric Davis -- Memphis  
Jalen Cook -- Tulane  
Andrew Taylor -- Marshall  
Jalen Moore -- Oakland

## MILESTONES HIT THIS SEASON

There have been a number of personal milestones hit by the Bulldogs this season.

Cobe Williams	1,000 career points
Cobe Williams	300 career assists
Isaiah Crawford	100 career steals
Keaston Willis	250 career 3-pointers

## OVERTIME SHUTOUT

The Bulldogs outscored the Hilltoppers, 11-0, during the extra five minutes in route to an 85-74 victory on Jan. 19. LA Tech scored on all five of its offensive possessions while WKU went scoreless, going 0-of-7 from the field.

It was the largest margin of victory in an OT game for the 'Dogs since defeating North Texas, 73-62, in 2016. It was also the first time in program history (on record) that LA Tech shut out an opponent in overtime.

## COBE & ISAIAH TAKE YOUR BALL

Two-time C-USA All-Defensive Team member Cobe Williams and Isaiah Crawford are making strong cases for being on the All-Defensive Team this season.

Both players have recorded at least four steals in six games, becoming just the 6th and 7th Bulldog in program history to have at least four steals six times in a single season.

Speedy Smith (2013-14)	8 times
Speedy Smith (2014-15)	7 times
<b>Cobe Williams (2022-23)</b>	<b>6 times</b>
<b>Isaiah Crawford (2022-23)</b>	<b>6 times</b>
Jacobi Boykins (2016-17)	6 times
Alex Hamilton (2015-16)	6 times
Doug Annison (1994-95)	6 times
Willie Bland (1984-85)	6 times

They are two of only 12 players in the nation with at least six games of 4+ steals. LA Tech is one of only 11 teams in the country to have two players that have 44+ steals.

## STEALS AND TURNOVERS OH MY!

Turnovers and steals tend to go hand-and-hand for Talvin Hester's defense.

The 367 forced TOs ranks as the 43rd most in the country while the 186 steals ranks as the 67th most in the nation.

LA Tech has forced 15+ turnovers in 12 games this season (seven of those the 'Dogs forced 20+ turnovers). Meanwhile, they have registered double-digit steals in nine games this season.

## ISAIAH GETTIN' BACK TO OLD SELF

Jan. 11, 2020. El Paso, Texas.

Nov. 15, 2021. Ruston, Louisiana.

Two days that Isaiah Crawford will never forget. Because on both of those days, he tore the ACL in his left knee (one of two known active players in the country to still be playing after two season-ending knee injuries).

After recovering from the first season-ending knee injury, he bounced back to have an All-Conference USA season (Third Team). He looks to have the same bounce back this season and so far he is.

Through 22 games, Crawford is averaging 12.6 points per game while shooting 52 percent from the field, 41 percent from three, and 73 percent from the foul line. And defensively, he ranks in the top 50 in the country in total steals and steals per game.

He has scored in double figures 13 times, including a season-high 25 points at North Texas on Jan. 14, the most since scoring a career-high 27 at North Texas on Feb. 5, 2021.

## "THREESTON" WILLIS

Keaston ... aka "Threeston" ... Willis made his presence known from beyond the three-point line in his first year with the Bulldogs last season.

He ended up ranking in the top 50 in the country in three-point field goal percentage (39.2%) and three-pointers made (93). His 93 threes was the second most in program history in a single season.

He is already off to a good pace this season, having knocked down a team-high 57 three-pointers through 22 games, recently eclipsing 250 made threes in the game at Rice on Jan. 5.

The man has been a weapon from deep his entire collegiate career at UIW/LA Tech.

270 total made three-pointers (107 games)

1+ made threes	95 times
2+ made threes	73 times
3+ made threes	51 times
4+ made threes	29 times
5+ made threes	14 times
6+ made threes	6 times
7+ made threes	3 times

## IMMEDIATE IMPACT FOR FROSH

Jordan Crawford had only one scholarship offer from a Division I college basketball program ... and that was the home town school of Louisiana Tech.

The true freshman who won four state championships at nearby Simsboro High School has made an immediate impact for the Bulldogs.

He has played in all 23 games while making 16 starts, and is third on the team in total assists (82) and in total steals (26).

His 82 assists are tied for the 18th most of any freshman in the country and ranks sixth most of any player in C-USA.

## BABY J NAMED C-USA FOW X2

**Dec. 26, 2022**

Jordan Crawford (aka Baby J) was named C-USA Freshman of the Week after recording a double-double with 13 points and a career-high 12 assists versus Jarvis Christian. He also tallied four rebounds and four steals in the win.

In doing so, he became just the fourth Bulldog in program history to receive C-USA FOW honors multiple times.

**Nov. 14, 2022**

After making a big splash in his Bulldog debut, Jordan Crawford was voted as the Conference USA Freshman of the Week in week one.

He saw 20 minutes of action in the season opener against Mississippi College, registering 15 points, three assists, and three steals.

He became the seventh Bulldog in program history to be named C-USA FOW and only the second to win the award in week one.

## BENCH POINTS

Scoring depth has been a plus for the Bulldogs this season as the bench is averaging 24.4 points per game, which ranks second in Conference USA and top 60 in the country.

This bench scoring average currently ranks as the third best in program history over the last 30 years (7 games of 30+ and 3 games of 40+ bench points)

2012-13	30.6 bench points per game
2013-14	28.2 bench points per game
2019-20	25.9 bench points per game
<b>2022-23</b>	<b>24.4 bench points per game</b>
2020-21	24.4 bench points per game

## MTE SUCCESS

Practically every season, Louisiana Tech plays in a multi-team event. And practically every season, the Bulldogs go updated in said events.

LA Tech went 3-0 in the Samford MTE this season, winning road games at Alabama A&M and Samford plus a neutral site victory over UT Southern.

Over the last decade, the 'Dogs are a combined 31-6 in multi-team events.

2012-13	CBE HOF Classic	3-0
2013-14	Gulf Coast Showcase	3-0
2014-15	Coaches vs. Cancer	3-1
2015-16	HOF Invitational	3-1
2016-17	California Bears Classic	3-1
2017-18	Cancun Challenge	4-0
	New Orleans Shootout	2-0
2018-19	Delaware Invitational	0-2
2019-20	Indiana Challenge	3-1
2020-21	Louisiana Tech Classic	2-0
2021-22	Lanky Wells Classic	2-0
2022-23	Samford MTE	3-0
		31-6

## HESTER WINS FIRST GAME AS HC

Talvin Hester picked up his first ever win as head coach in the season opener as the Bulldogs defeated the Choctaws of Mississippi College, 78-61.

He became the third straight LA Tech HC to win the season opener and the seventh straight to win their home opener.

## WILLIAMS PRESEASON ALL-CUSA

Cobe Williams was one of 10 players named to the Preseason All-Conference USA Team in a vote by the league head coaches.

The fourth-year guard was a C-USA Honorable Mention selection last season after starting in all 34 games, averaging 11.3 points per game to go along with a team-best 103 assists and 42 steals.

He is one of the most experienced Bulldogs on the roster, having played in 96 career games.

## COACHED IN MANY LEAGUES

With over 20 years of coaching experience, new head coach Talvin Hester has seen first hand the talent level of several college basketball conferences. In fact, he has coached in eight different Division I leagues.

Big 12	Texas Tech
Conference USA	Louisiana Tech
Summit League	Oral Roberts
American Athletic	Houston
Sun Belt	Texas State
Southland	Stephen F. Austin
Western Athletic	San Jose State
SWAC	Prairie View A&M

## WINS AND SUN IN PUERTO RICO

LA Tech got in some extra work this summer in preparation for the 2022-23 season under first-year head coach Talvin Hester as the Bulldogs went on a summer tour to Puerto Rico (in previous years the Bulldogs have gone to the Bahamas (2014) and Costa Rica (2018)).

The 'Dogs spent six days on the island where they toured the capital city of San Juan, enjoyed paddle boarding, ziplining, down time at the pool and beach ... and three wins.

Def. LBP White All-Stars	113-67
Def. LBP Blue All-Stars	87-80
Def. LBP Red All-Stars	108-91

LA Tech combined to shoot 45.8% from the field, 40.4% from three, and 81.4% from the foul line. Four players averaged double-digit scoring.

Keaston Willis	18.3 ppg
Kaleb Stewart	18.0 ppg
Cobe Williams	16.0 ppg
Dravon Mangum	14.0 ppg

## FROM BULLDOG TO GRIZZLIE

Kenneth Lofton, Jr. racked up several honors in his two seasons of playing Bully Ball with the Bulldogs prior to declaring for the NBA Draft.

- Two-time All-Conference USA
- Louisiana Major College Player of the Year
- NABC First Team All-District 11
- Naismith Trophy Midseason Team
- C-USA Freshman of the Year

Despite going undrafted, he ended up signing a two-way contract with the Memphis Grizzlies where he made the opening day roster.

Junior was one of just 17 undrafted rookies to make an NBA opening day roster and became the first Bulldog since Erik McCree (2018 with Utah Jazz) to play in an NBA game.



## BACK-TO-BACK 24-WIN SEASONS

After going 24-8 in 2020-21, the Bulldogs matched their win total in 2021-22 with an overall record of 24-10.

LA Tech is one of only 10 Division I teams in the country to have recorded at least 24 victories in each of the last two seasons.

Gonzaga	Baylor
Houston	Belmont
Drake	Loyola Chicago
Abilene Christian	Arkansas
Southern California	Louisiana Tech

## WINNING STREAKS

With a lot of winning over the last decade-plus has come a lot of winning streaks.

After the Bulldogs extended their winning streak to five here recently with a 74-59 win over Southern, they have now registered at least a 5-game winning streak in every season going back to 2009.

### 2022-23

5 straight Nov. 21, 2022 -- Dec. 2, 2022

### 2021-22

7 straight Dec. 22, 2021-Jan. 16, 2022

### 2020-21

6 straight Feb. 12, 2021-March 11, 2021

### 2019-20

5 straight Dec. 14, 2019-Jan. 4, 2020

### 2018-19

7 straight Dec. 1, 2018-Dec. 29, 2018

### 2017-18

5 straight Nov. 10, 2017-Nov. 22, 2017

### 2016-17

7 straight Feb. 2, 2017-Feb. 23, 2017

### 2015-16

5 straight Nov. 13, 2015-Nov. 27, 2015

### 2014-15

6 straight Nov. 21, 2014-Dec. 6, 2014

### 2013-14

6 straight Dec. 29, 2014-Jan. 17, 2015

### 2012-13

6 straight Nov. 13, 2013-Dec. 1, 2013

### 2011-12

7 straight Dec. 17, 2013-Jan. 16, 2014

### 2010-11

6 straight Feb. 22, 2014-March 14, 2014

### 2009-10

7 straight Nov. 14, 2012-Nov. 30, 2012

### 2008-09

18 straight Dec. 17, 2012-March 2, 2013

### 2007-08

5 straight Feb. 16, 2012-March 1, 2012

### 2006-07

5 straight Nov. 13, 2010-Nov. 21, 2010

### 2005-06

5 straight Nov. 22, 2009-Dec. 5, 2009

### 2004-05

10 straight Dec. 12, 2009-Jan. 14, 2010

## HOME WINNING STREAKS

With the domination at home have come plenty of home winning streaks.

Over the last decade, the squad has had seven separate home streaks of at least 10 victories.

18 straight	Jan. 15, 2021 -- Jan. 22, 2022
13 straight	Jan. 30, 2020 -- Jan. 1, 2021
15 straight	Nov. 11, 2018 -- Feb. 23, 2019
11 straight	Jan. 19, 2017 -- Dec. 2, 2017
13 straight	Jan. 9, 2016 -- Dec. 13, 2016
39 straight	Dec. 7, 2013 -- Jan. 2, 2016
19 straight	Feb. 16, 2012 -- Nov. 13, 2013

The Bulldogs also had a home winning streak of 31 against non-conference opponents, which set a new program record. Since the TAC opened in 1982, this is the sixth time the team has put together such a streak of 20 or more.

31 straight	Nov. 11, 2018 -- Dec. 14, 2022
30 straight	Dec. 6, 2008 -- Nov. 13, 2013
27 straight	Dec. 7, 2013 -- Dec. 13, 2016
27 straight	Dec. 5, 1985 -- Nov. 30, 1991

## ANOTHER 20-PIECE

LA Tech put together yet another 20-win season. It marked the 28th time in program history of reaching 20 wins. The Bulldogs are one of just 18 teams in Division I to have won 20+ games in at least nine of the last 10 seasons.

Season	Record
2012-13	27-7
2013-14	29-8
2014-15	27-9
2015-16	23-10
2016-17	23-10
2018-19	20-13
2019-20	22-8
2020-21	24-8
2021-22	24-10

## C-USA ALL-DEFENSE (X2)

Elite defender Cobe Williams was voted to the Conference USA All-Defensive Team for a second straight season. He is one of only four Bulldogs in program history to receive this honor multiple times.

Cobe Williams	2020-21, 2021-22
Magnum Rolle	2008-09, 2009-10
Speedy Smith	2012-13, 2013-14, 2014-15
Michale Kyser	2012-13, 2013-14, 2014-15

Since LA Tech joined C-USA in 2013-14, six different Bulldogs have totaled nine All-Defensive Team selections (both are tops in the league).

## ANYTIME, ANYWHERE

Since 2013, the Bulldogs have beaten six Power 5 teams, including four from the SEC, all on the road with the exception of the neutral site game against the Ole Miss Rebels.

Team	Score	Date
Florida State	71-66	March 19, 2013
Oklahoma	102-98 <sup>OT</sup>	Dec. 30, 2013
Georgia	79-71	March 22, 2014
Texas A&M	84-72	March 23, 2015
Ohio State	82-74	Nov. 24, 2015
Mississippi State	74-67	Dec. 5, 2019
Ole Miss	70-61	March 19, 2021

LA Tech also opened the 2018-19 season winning 71-58 at Wichita State, a team that had won 72 of its previous 75 home games.

## SPECIALTY AWARDS GALORE

LA Tech is tied with Middle Tennessee for the most specialty awards (nine) won in Conference USA since they joined in 2013-14.

### 2021

Eric Konkol	Coach of the Year
Kenneth Lofton, Jr.	Freshman of the Year

### 2020

Kalob Ledoux	Sixth Man of the Year
--------------	-----------------------

### 2017

DaQuan Bracey	Freshman of the Year
---------------	----------------------

### 2016

Alex Hamilton	Player of the Year
---------------	--------------------

### 2015

Speedy Smith	Player of the Year
Michael White	Coach of the Year

### 2014

Speedy Smith	Defensive Player of the Year
Kenyon McNeail	Sixth Man of the Year

## CRAWFORDS AND WILLIAMS

If you are seeing double with the last name on the jerseys, it is not you. Last season, the Bulldogs had a pair of Williams' with Terran and Cobe. This season, there is the addition of having two Crawfords with Jordan and Isaiah.

They are just the 10th and 11th pair of Bulldogs to be on the roster at the same time with the same last name. This does mark the first time in program history that there are two sets of the same last name.

## 20-GAME LEAGUE SCHEDULE

With the departure of Southern Miss, Marshall, and Old Dominion to the Sun Belt, Conference USA went from a 14-team league to an 11-team league.

As a result, the Bulldogs will take part in a 20-game conference schedule for the first time in program history (had been an 18-game league schedule since 2014-15).

## HOMETOWN KID

North Louisiana has seen its fair share of great basketball players. However, it is been rare to have a Bulldog from Louisiana Tech's hometown of Ruston.

And for the first time since 2008, a Bulldog calls Ruston home in Jordan Crawford. The guard was a four-time state champion at nearby Simsboro High School.

## NORTH CAROLINA DUO

The majority of Bulldogs have always hailed from the home state of Louisiana and the neighboring state of Texas. Of course, Florida has been a popular state to pick players from as well over the last decade or so.

This season though, the Bulldogs have the addition of Dravon Mangum and Quandre Bullock, both of whom are from North Carolina.

Prior to this season, there had been only two Bulldogs to have ever called North Carolina home. That has doubled this season.

## CONFERENCE SERIES HISTORY

With the Bulldogs success in C-USA, its no surprise that they do not trail in any conference series history since joining the league.

LA Tech and UAB, tied 9-9  
 LA Tech leads Charlotte, 9-2  
 LA Tech leads Florida Atlantic, 8-3  
 LA Tech leads FIU, 6-4  
 LA Tech leads Middle Tennessee, 6-4  
 LA Tech leads North Texas, 10-9  
 LA Tech leads Rice, 15-2  
 LA Tech leads UTEP, 11-6  
 LA Tech leads UTSA, 13-4  
 LA Tech leads WKU, 8-5

## DOMINANT IN C-USA

LA Tech currently has the most overall wins and the most conference wins since joining Conference USA in 2013-14 (**records do not include this season**).

The Bulldogs victory over USM on Jan. 13, 2022 turned out to be their 100th C-USA victory. It took them only 145 games to get there, the second fastest of any team in league history.

Team	Overall Record
<b>Louisiana Tech</b>	<b>209-92</b>
UAB	189-108
WKU (joined in 2014-15)	180-113
Middle Tennessee	172-121
North Texas	154-131

Team	C-USA Record
<b>Louisiana Tech</b>	<b>107-51</b>
UAB	100-60
Middle Tennessee	96-62
WKU (joined in 2014-15)	89-51
UTEP	83-75

## OUR STATE

Over the last decade (2012-22), the Bulldogs have the most wins of any Division I team in the state of Louisiana BY FAR.

Team	Total Wins
<b>Louisiana Tech</b>	<b>236</b>
LSU	197
UL-Lafayette	191
Nicholls State	153
Southern	151
Southeastern	136
New Orleans	132
ULM	131
Northwestern State	130
Tulane	124
McNeese State	112
Grambling State	105

## PRO DOGS

Kenneth Lofton, Jr. is the latest Bulldog to play in the NBA. There are still plenty of other former Bulldogs still playing professionally.

Player	Country
Trevor Gaskins	Brazil
Andrew Gordon	Kosovo
Alex Hamilton	Lithuania
Derric Jean	Cyprus
Jaron Johnson	Italy
Michale Kyser	Spain
Kalob Ledoux	United States (G-League)
Kenneth Lofton, Jr.	Memphis Grizzlies
Speedy Smith	Israel

## TOP 10 - SINGLE SEASON

There are some Bulldogs that may end up cracking some single season Top 10 lists in Bulldog Basketball history.

No.	Name	Years Played	Steals
1.	Speedy Smith	2013-14	90
2.	Speedy Smith	2014-15	69
	Willie Bland	1984-85	69
4.	Jacobi Boykins	2017-18	65
	Alex Hamilton	2015-16	65
6.	Alex Hamilton	2014-15	62
	Paul Millsap	2005-06	62
8.	Wayne Smith	1985-86	60
9.	Speedy Smith	2012-13	57
	LaMont King	1993-94	57
	<b>Isaiah Crawford</b>	<b>2022-23</b>	<b>46</b>
	<b>Cobe Williams</b>	<b>2022-23</b>	<b>44</b>

No.	Name	Years Played	3s Made
1.	Jacobi Boykins	2017-18	98
2.	Keaston Willis	2021-22	93
3.	Jacobi Boykins	2016-17	89
4.	Kenyon McNeail	2013-14	88
5.	Eric Brown	1991-92	77
6.	Kyle Gibson	2008-09	76
7.	Raheem Appleby	2014-15	71
8.	Jamel Guyton	2009-10	70
	Reggie Gibbs	1989-90	70
10.	Gerrod Henderson	1999-00	68
	<b>Keaston Willis</b>	<b>2022-23</b>	<b>57</b>

## TOP 10 - LA TECH CAREER

There are some Bulldogs that may end up cracking some career Top 10 lists in Bulldog Basketball history.

No.	Name	Years Played	3s Made
1.	Jacobi Boykins	2014-18	269
2.	Kenyon McNeail	2010-14	224
3.	Lonnie Cooper	1995-99	219
4.	Kyle Gibson	2006-10	217
5.	Amorie Archibald	2017-22	216
6.	Gerrod Henderson	1998-02	209
7.	Raheem Appleby	2011-15	186
8.	Derric Jean	2015-20	166
9.	Cordarius Johnson	2010-14	165
10.	<b>Keaston Willis</b>	<b>2021-pres.</b>	<b>150</b>

No.	Name	Years Played	Steals
1.	Speedy Smith	2011-15	258
2.	Alex Hamilton	2012-16	215
3.	Gerrod Henderson	1998-02	191
4.	Wayne Smith	1982-86	185
5.	Alan Davis	1981-85	173
6.	Derric Jean	2015-20	158
7.	Lonnie Cooper	1995-99	153
8.	Karl Malone	1982-85	151
9.	Jacobi Boykins	2014-18	145
10.	Kelvin Lewis	1984-88	144
	<b>Cobe Williams</b>	<b>2019-pres.</b>	<b>138</b>

## COBE GOT NEXT

Since 2014, there have been 10 Bulldogs to join the 1,000-point club, bringing the grand total to 44 for LA Tech. Cobe Williams recently became the 44th, reaching the milestone in the overtime win at Rice on Jan. 5.

No.	Name	Years Played	Points
1.	Mike Green	1969-73	2,340
2.	Mike McConathy	1973-77	2,033
3.	Alex Hamilton	2012-16	1,986
4.	Randy White	1985-89	1,947
5.	Anthony Dade	1988-92	1,867
6.	Gerrod Henderson	1998-02	1,829
7.	Raheem Appleby	2011-15	1,770
8.	Karl Malone	1982-85	1,716
9.	Paul Millsap	2003-06	1,708
10.	Kyle Gibson	2006-10	1,677
11.	Amorie Archibald	2017-22	1,632
12.	L.V. Norris	1951-55	1,619
13.	Lanky Wells	1973-77	1,608
14.	Billy Wiggins	1952-56	1,566
15.	Dave Simmons	1977-81	1,563
16.	Antonio Meeking	1999-03	1,541
17.	George Corley	1967-71	1,517
18.	Jackie Moreland	1957-60	1,491
19.	Erik McCree	2014-17	1,480
20.	DaQuan Bracey	2016-20	1,477
21.	Lonnie Cooper	1995-99	1,451
22.	Victor King	1975-79	1,420
23.	Jerry Hood	1961-65	1,403
24.	Charlie Bishop	1966-70	1,398
25.	Jacobi Boykins	2014-18	1,393
	Ray Germany	1956-60	1,393
27.	Robert Goldbolt	1983-87	1,386
28.	Chester Coker	1951-55	1,334
29.	Joe Abendroth	1960-64	1,298
30.	Derek Smith	1977-00	1,241
31.	P.J. Brown	1989-92	1,228
32.	Willie Simmons	1981-85	1,202
33.	Derric Jean	2015-20	1,188
34.	<b>Cobe Williams</b>	<b>2019-pres.</b>	<b>1,173</b>
35.	Leon Barmore	1964-67	1,168
36.	Wayne Smith	1982-86	1,149
37.	Kenyon McNeail	2010-14	1,147
38.	Jerry Lovett	1948-52	1,086
39.	George Latham	1946-50	1,080
40.	Cory Dean	2001-05	1,022
41.	Ryan Bond	1993-96	1,014
42.	Olu Ashaolu	2008-11	1,006
43.	Alan Davis	1981-85	1,004
44.	Cordarius Johnson	2010-14	1,003

## ABOUT THE PANTHERS

FIU is one of the hottest teams in C-USA. After dropping four straight league games, the Panthers reeled off four straight victories over UTSA, WKU, Middle Tennessee, and Charlotte. That streak came to an end this past Saturday, falling 76-72 at UAB.

The Panthers are 10-4 at home this season and 4-2 inside Ocean Bank Convocation Center during league action.

As usual, FIU is one of the top teams in the country in forcing turnovers and collecting steals. The Panthers rank in the top 25 in the nation in both categories -- force 16.3 turnovers per game and register 9.0 steals per game.

Denver Jones is the man that makes FIU go. The sophomore guard is averaging 19.6 points per game, second most in Conference USA, while shooting 49.5 percent from the field and 85.8 percent from the foul line. He leads the league in most 20-point scoring games with 13. In C-USA play, he is averaging a league-best 20.4 points per game.

FIU's second best player is freshman Arturo Dean. He is averaging 11.8 points while also anchoring the Panthers in assists (81) and steals (59). He ranks top 10 in the country in total steals and steals per game.

## SERIES HISTORY

Series record	LA Tech, 9-7
In Ruston	LA Tech, 6-2
In Miami	FIU, 5-3
Most LA Tech points	87 (Jan. 30, 1999)
Most FIU points	88 (Jan. 14, 2016)
Biggest LA Tech win	85-51 (Jan. 11, 2014)
Biggest FIU win	88-74 (Jan. 14, 2016)
Streak	LA Tech, 3

## HISTORY VERSUS FIU

LA Tech and FIU will meet for the 17th time on Thursday. The two teams will face off again on March 2 in Ruston.

1998-99	H	LA Tech won, 87-68
	A	FIU won, 73-65 <sup>2OT</sup>
1999-00	A	LA Tech won, 66-58
	H	FIU won, 61-56
2000-01	A	LA Tech won, 59-49
	H	FIU won, 49-45
2013-14	H	LA Tech won, 85-51
2014-15	H	LA Tech won, 75-42
2015-16	A	FIU won, 88-74
2016-17	H	LA Tech won, 77-61
2017-18	A	FIU won, 71-68
2018-19	A	FIU won, 75-69
	A	FIU won, 83-76
2019-20	H	LA Tech won, 60-57
	H	LA Tech won, 76-73
2021-22	A	LA Tech won, 86-82

LA Tech have been league foes in two different conferences -- Sun Belt Conference (1998-01) and Conference USA (2013-present).

Since the two became C-USA opponents, the Bulldogs own a 6-4 advantage in the series. The two teams have matched three-game winning streaks over the last five seasons.

The Bulldogs needed 56 second-half points to come away with their first victory versus the Panthers in Miami since 2000. Kenneth Lofton, Jr. and Amorie Archibald netted 21 points while Keaston Willis provided 19. The victory snapped their four-game losing skid inside Ocean Bank Convocation Center.

## STATS COMPARISON

Category	LA Tech	FIU
Points Per Game	74.6	71.8
Opp. Points Per Game	68.6	73.5
Scoring Margin	+6.0	-1.7
Field Goal Pct.	46%	47%
Opp. Field Goal Pct.	43%	44%
3-Point Pct.	35%	32%
Opp. 3-Point Pct.	36%	36%
Free Throw Pct.	73%	69%
FTs Made Per Game	12.5	10.9
Rebounds Per Game	34.4	31.9
Rebounding Margin	+1.6	-5.5
Assists Per Game	13.6	12.5
Turnovers Per Game	13.5	15.0
Turnover Margin	+2.5	+1.3
A/TO Ratio	1.0	0.8
Blocks Per Game	2.5	4.0
Steals Per Game	8.1	9.0



## ACTIVE LEADERS

### POINTS

Cobe Williams	Junior	1,173
Isaiah Crawford	Junior	820
Keaston Willis	Junior	681
Kenny Hunter	Sophomore	264
Dravon Mangum	R-Senior	165
Kaleb Stewart	Sophomore	137
Terran Williams	Sophomore	127
Jordan Crawford	Freshman	122
Quandre Bullock	Junior	99
Will Allen	R-Freshman	63
Pierre Geneste, Jr.	Freshman	17
Ben Ponder	Sophomore	17

### REBOUNDS

Isaiah Crawford	Junior	353
Cobe Williams	Junior	351
Kenny Hunter	Sophomore	217
Keaston Willis	Junior	185
Dravon Mangum	R-Senior	77
Quandre Bullock	Junior	67
Terran Williams	Sophomore	65
Jordan Crawford	Freshman	56
Will Allen	R-Freshman	54
Kaleb Stewart	Sophomore	21
Pierre Geneste, Jr.	Freshman	12
Ben Ponder	Sophomore	4

### ASSISTS

Cobe Williams	Junior	308
Isaiah Crawford	Junior	141
Jordan Crawford	Freshman	82
Keaston Willis	Junior	72
Kaleb Stewart	Sophomore	27
Quandre Bullock	Junior	12
Dravon Mangum	R-Senior	13
Terran Williams	Sophomore	11
Kenny Hunter	Sophomore	11
Will Allen	R-Freshman	1

### BLOCKS

Isaiah Crawford	Junior	41
Kenny Hunter	Sophomore	38
Cobe Williams	Junior	18
Keaston Willis	Junior	9
Quandre Bullock	Junior	7
Pierre Geneste, Jr.	Freshman	2
Dravon Mangum	R-Senior	2
Will Allen	R-Freshman	1
Terran Williams	Sophomore	1

### STEALS

Cobe Williams	Junior	137
Isaiah Crawford	Junior	103
Keaston Willis	Junior	46
Jordan Crawford	Freshman	26
Kenny Hunter	Sophomore	16
Quandre Bullock	Junior	12
Dravon Mangum	R-Senior	13
Kaleb Stewart	Sophomore	10
Will Allen	R-Freshman	7
Terran Williams	Sophomore	3

(career stats as Bulldogs)

## 2022-23 TRENDS

### RECORD BREAKDOWN

At Home	8-3
On The Road	4-7
Neutral Site	1-0
White Uniforms	8-1
Blue Uniforms	4-5
Red Uniforms	1-3
Columbia Blue Uniforms	0-1

### HALFTIME/LEADS/OT

Leading at the half	11-4
Tied at the half	0-0
Trailing at the half	2-6
Decided by 5 points or fewer	3-4
Decided by 6-10 points	2-4
Decided by 10+ points	8-2
Leading/Tied with 10:00 left	12-1
Trailing with 10:00 left	1-9
Leading/Tied with 5:00 left	12-3
Trailing with 5:00 left	1-7
Overtime games	2-1

### OFFENSE

Scoring less than 70 points	2-7
Scoring 70-79 points	4-2
Scoring 80-89 points	4-1
Scoring 90+ points	3-0
Shooting 50% or higher	5-1
Shooting 40-49%	8-5
Shooting less than 40%	0-4
Shooting 40% or higher threes	5-3
Shooting 30-39% threes	8-3
Shooting less than 30% threes	0-4
Opp. shooting 50% or higher	0-7
Opp. shooting 40-49%	8-2
Opp. shooting less than 40%	5-1
Opp. shooting 40%+ threes	4-5
Opp. shooting 30-39% threes	5-4
Opp. shooting less than 30% threes	4-1
Attempts 30 or more threes	4-0
Attempts 20-29 threes	8-8
Attempts less than 20 threes	1-2
Shooting 80% or higher FTs	4-4
Shooting 70-79% FTs	2-2
Shooting less than 70% FTs	7-4

### BOARDS/TURNOVERS

Outrebounding opponent	8-3
Outrebounded	5-7
Rebounds are even	0-0
Forcing 15+ turnovers	9-4
Forcing less than 15 turnovers	4-6
Committing 15+ turnovers	5-4
Committing less than 15 turnovers	8-6

### ASSISTS/STEALS/BLOCKS

More assists than opponent	9-0
Same/Fewer assists as opponent	4-10
More steals than opponent	10-5
Same/Fewer steals as opponent	3-5
More blocks than opponent	6-2
Same/Fewer blocks as opponent	7-8

## STANDOUT GAMES

### GAMES AS LEADING SCORER

	2022-23	Career
Cobe Williams	13	22
Isaiah Crawford	4	12
Keaston Willis	3	10
Dravon Mangum	2	2
Kenny Hunter	1	1
Terran Williams	1	1

### DOUBLE-FIGURE SCORING

	2022-23	Career
Cobe Williams	19	50
Keaston Willis	14	36
Isaiah Crawford	13	40
Dravon Mangum	8	8
Kenny Hunter	4	6
Quandre Bullock	4	4
Terran Williams	3	5
Jordan Crawford	3	3
Kaleb Stewart	1	2

### 20-POINT SCORING

	2022-23	Career
Cobe Williams	10	12
Isaiah Crawford	4	7
Keaston Willis	2	6
Dravon Mangum	1	1
Terran Williams	1	1

### 4+ THREE-POINTERS

	2022-23	Career
Keaston Willis	5	15
Dravon Mangum	2	2
Cobe Williams	1	4
Kaleb Stewart	1	1
Terran Williams	1	1

### GAMES AS LEADING REBOUNDER

	2022-23	Career
Isaiah Crawford	7	15
Keaston Willis	4	7
Kenny Hunter	4	7
Dravon Mangum	2	2
Quandre Bullock	2	2
Cobe Williams	1	3
Terran Williams	1	1
Will Allen	1	1
Jordan Crawford	1	1

### 5+ ASSISTS

	2022-23	Career
Cobe Williams	9	19
Jordan Crawford	8	8
Isaiah Crawford	2	4
Keaston Willis	1	1

### 3+ STEALS

	2022-23	Career
Cobe Williams	7	20
Isaiah Crawford	7	12
Jordan Crawford	3	3
Will Allen	1	1

### 3+ BLOCKS

	2022-23	Career
Kenny Hunter	2	2
Quandre Bullock	1	1

### DOUBLE-DOUBLES

	2022-23	Career
Cobe Williams	1	1
Jordan Crawford	1	1

(career stats as Bulldogs)

## LA TECH HIGHS

POINTS	108	Jarvis Christian (12/21)
	91	UTSA (12/29)
	91	vs. UT Southern (11/26)
FGs MADE	40	Jarvis Christian (12/21)
	35	UTSA (12/29)
FG ATTEMPTS	76	Jarvis Christian (12/21)
	69	vs. UT Southern (11/26)
FG%	53.8	UTSA (12/29)
	52.6	Jarvis Christian (12/21)
3-PT FGs MADE	15	vs. UT Southern (11/26)
	14	WKU (1/19)
3-PT FG ATTEMPTS	38	Jarvis Christian (12/21)
	38	vs. UT Southern (11/26)
	32	WKU (1/19)
3-PT FG%	56.3	at UL-Lafayette (11/17)
	46.2	Rice (2/2)
FTs MADE	25	at North Texas (1/11)
	22	UAB (1/14)
FT ATTEMPTS	33	UAB (1/14)
	31	at Samford (11/25)
FT%	92.9	at UL-Lafayette (11/17)
	89.5	ULM (11/21)
REBOUNDS	58	vs. UT Southern (11/26)
	50	Jarvis Christian (12/21)
ASSISTS	23	Jarvis Christian (12/21)
	20	at Alabama A&M (11/23)
STEALS	12	UTEP (1/7)
	12	UTSA (12/29)
	12	Jarvis Christian (12/21)
	12	vs. UT Southern (11/26)
BLOCKS	8	UTEP (1/7)
	8	Southern (12/2)
TURNOVERS	23	at Alabama A&M (11/23)
	20	at UTEP (12/17)
	20	ULM (11/21)
FOULS	29	at UL-Lafayette (11/21)

## LA TECH LOWS

POINTS	51	Middle Tennessee (1/21)
	55	at UTEP (12/17)
	55	at Texas Tech (11/14)
FGs MADE	16	at UTEP (12/17)
	18	at North Texas (1/11)
FG ATTEMPTS	42	at North Texas (1/11)
	48	UAB (1/14)
FG%	29.6	at UTEP (12/17)
	33.9	at UAB (1/26)
3-PT FGs MADE	3	Middle Tennessee (1/21)
	4	at North Texas (1/11)
	4	at UTEP (12/17)
	4	Stephen F. Austin (12/14)
3-PT FG ATTEMPTS	11	at North Texas (1/11)
	16	at UL-Lafayette (11/17)
3-PT FG%	14.3	Middle Tennessee (1/21)
	16.0	at UTEP (12/17)
FTs MADE	3	WKU (1/19)
	6	at UTSA (1/28)
FT ATTEMPTS	6	WKU (1/19)
	7	at UTSA (1/28)
FT%	50.0	WKU (1/19)
	58.3	at Charlotte (12/31)
	58.3	at Wyoming (12/10)
REBOUNDS	25	at North Texas (1/11)
	25	at Charlotte (12/31)
	25	at UL-Lafayette (11/17)
ASSISTS	3	Middle Tennessee (1/21)
	7	at UTEP (12/17)
STEALS	2	Middle Tennessee (1/21)
	2	UAB (1/14)
	2	at Wyoming (12/10)
BLOCKS	0	Middle Tennessee (1/21)
	0	at Charlotte (12/31)
	0	UTSA (12/29)
	0	at UL-Lafayette (11/17)
	0	Mississippi College (11/7)
TURNOVERS	6	at UTSA (1/28)
	8	Rice (2/2)
	8	at North Texas (1/11)
	8	UTSA (12/29)
FOULS	9	at UTSA (1/28)

## OPPONENT HIGHS

POINTS	94	at UL-Lafayette (11/17)
	92	at Wyoming (12/10)
FGs MADE	32	at UL-Lafayette (11/17)
	29	Stephen F. Austin (12/14)
	29	at Wyoming (12/10)
FG ATTEMPTS	63	WKU (1/19)
	63	Southern (12/2)
	62	at UTSA (1/28)
	62	UAB (1/14)
FG%	54.2	at UL-Lafayette (11/17)
	53.3	at Charlotte (12/31)
3-PT FGs MADE	14	Stephen F. Austin (12/14)
	14	at Wyoming (12/10)
	12	at Rice (1/5)
	12	UTSA (12/29)
3-PT FG ATTEMPTS	35	at Wyoming (12/10)
	34	at UTSA (1/28)
3-PT FG%	54.5	UTSA (12/29)
	47.8	Middle Tennessee (1/21)
FTs MADE	26	UAB (1/14)
	22	at Rice (1/5)
	22	at UL-Lafayette (11/17)
FT ATTEMPTS	37	at UTEP (12/17)
	35	UAB (1/14)
FT%	90.0	Mississippi College (11/7)
	88.9	Stephen F. Austin (12/14)
REBOUNDS	44	UAB (1/14)
	39	at UTSA (1/28)
ASSISTS	20	Stephen F. Austin (12/14)
	20	at Wyoming (12/10)
	20	at UL-Lafayette (11/17)
STEALS	12	vs. UT Southern (11/26)
	12	ULM (11/21)
	11	Middle Tennessee (1/21)
BLOCKS	11	at Texas Tech (11/14)
	6	at UAB (1/26)
	6	at Samford (11/25)
TURNOVERS	28	Stephen F. Austin (12/14)
	23	at Samford (11/25)
FOULS	28	UAB (1/14)
	23	at Samford (11/25)

## OPPONENT LOWS

POINTS	47	vs. UT Southern (11/26)
	52	Jarvis Christian (12/21)
FGs MADE	14	vs. UT Southern (11/26)
	19	Jarvis Christian (12/21)
FG ATTEMPTS	45	at Charlotte (12/31)
	45	at UTEP (12/17)
	46	at North Texas (1/11)
	46	at Texas Tech (11/14)
FG%	25.0	vs. UT Southern (11/26)
	32.3	at UTSA (1/28)
3-PT FGs MADE	4	at UAB (1/26)
	4	Jarvis Christian (12/21)
	4	vs. UT Southern (11/26)
3-PT FG ATTEMPTS	15	at UTEP (12/17)
	16	at UAB (1/26)
	16	UTEP (1/7)
3-PT FG%	14.8	vs. UT Southern (11/26)
	23.5	Jarvis Christian (12/21)
FTs MADE	5	at UTSA (1/28)
	7	Middle Tennessee (1/21)
	7	ULM (11/21)
FT ATTEMPTS	6	at UTSA (1/28)
	8	Middle Tennessee (1/21)
FT%	40.5	at UTEP (12/17)
	50.0	ULM (11/21)
REBOUNDS	25	UTSA (12/22)
	25	ULM (11/21)
ASSISTS	5	vs. UT Southern (11/26)
	8	Jarvis Christian (12/21)
STEALS	1	at UTSA (1/28)
BLOCKS	0	UAB (1/14)
TURNOVERS	5	at Wyoming (12/10)
	8	at UTSA (1/28)
	8	UAB (1/14)
FOULS	9	at UTSA (1/28)

## LA TECH PLAYER HIGHS

POINTS	27	Cobe Williams vs. UAB (1/14)
	26	Cobe Williams at ULL (11/17)
	25	Isaiah Crawford at UNT (1/11)
	25	Cobe Williams at Samford (11/25)
	23	Keaston Willis vs. UAB (1/14)
	23	Cobe Williams vs. SFA (12/14)
	22	Cobe Williams vs. MTSU (1/21)
	22	Dravon Mangum vs. JCU (12/21)
	22	Isaiah Crawford at Samford (11/25)
	21	Cobe Williams at UAB (1/26)
	21	Cobe Williams at Charlotte (12/31)
	21	Cobe Williams vs. SU (12/2)
	20	Cobe Williams vs. Rice (2/2)
	20	Cobe Williams vs. WKU (1/19)
	20	Isaiah Crawford vs. UTSA (12/29)
	20	Isaiah Crawford vs. JCU (12/21)
	20	Terran Williams at A&M (11/23)
	20	Keaston Willis vs. MC (11/7)
FGs MADE	9	Kenny Hunter at Rice (1/5)
	9	Isaiah Crawford vs. JCU (12/21)
	9	Cobe Williams vs. SU (12/2)
	9	Cobe Williams at ULL (11/17)
FG ATTEMPTS	18	Cobe Williams at Charlotte (12/31)
	16	Cobe Williams vs. MTSU (1/21)
	16	Cobe Williams vs. UAB (1/14)
	16	Cobe Williams vs. UTEP (1/7)
	16	Cobe Williams at Rice (1/5)
	16	Cobe Williams at UTEP (12/17)
	16	Cobe Williams vs. SFA (12/14)
	16	Cobe Williams vs. SU (12/2)
	16	Keaston Willis vs. SU (12/2)
FG%	90.0	Kenny Hunter at Rice (1/5)
	88.9	Kenny Hunter vs. SFA (12/14)
3-PT FGs MADE	6	Terran Williams at A&M (11/23)
	5	Kaleb Stewart vs. Rice (2/2)
	5	Keaston Willis vs. UAB (1/14)
	5	Dravon Mangum vs. JCU (12/21)
	5	Keaston Willis vs. UTS (11/26)
3-PT FG ATT.	12	Keaston Willis vs. UTS (11/26)
	11	Kaleb Stewart vs. Rice (2/2)
	11	Keaston Willis vs. SU (12/2)
	10	Keaston Willis vs. MC (11/7)
3-PT FG% (100.0)	2-2	Isaiah Crawford at Charlotte (12/31)
	2-2	Dravon Mangum vs. SU (12/2)
	2-2	Kaleb Stewart at ULL (11/17)
FTs MADE	13	Isaiah Crawford at UNT (1/11)
	8	Cobe Williams vs. Rice (2/2)
	8	Cobe Williams vs. UAB (1/14)
	8	Cobe Williams at UNT (1/11)
	8	Cobe Williams at UTEP (12/17)
	8	Keaston Willis at Samford (11/25)
FT ATTEMPTS	15	Isaiah Crawford at UNT (1/11)
	12	Cobe Williams at Samford (11/25)
	11	Cobe Williams at UTEP (12/17)
FT% (100.0)	8-8	Cobe Williams vs. Rice (2/2)
min. 5 attempts	6-6	Cobe Williams vs. MTSU (1/21)
	6-6	Cobe Williams at ULL (11/17)
	5-5	Dravon Mangum vs. JCU (12/21)
	5-5	Isaiah Crawford vs. ULM (11/21)
REBOUNDS	9	Isaiah Crawford at UAB (1/26)
	9	Dravon Mangum vs. WKU (1/19)
	9	Isaiah Crawford at UTEP (12/17)
	9	Will Allen vs. UTS (11/26)
ASSISTS	12	Jordan Crawford vs. JCU (12/21)
	11	Cobe Williams vs. SFA (12/14)
	8	Cobe Williams vs. Rice (2/2)
	8	Jordan Crawford vs. UTS (11/26)
STEALS	6	Isaiah Crawford vs. UTSA (12/29)
	5	Isaiah Crawford at UNT (1/11)
	5	Cobe Williams at UTEP (12/17)
	5	Cobe Williams vs. SFA (12/14)
BLOCKS	4	Kenny Hunter vs. UTEP (1/7)
	3	Kenny Hunter at UTSA (1/28)
	3	Quandre Bullock vs. SFA (12/14)

## /// LAST TIME LA TECH...

### 100 Points by a Team:

**LA Tech** 108 vs. *Jarvis Christian (Dec. 21, 2022)*

Opponent 102, Centenary (Dec. 18, 1993)

### Win by 30 or More:

**LA Tech** 108-52 vs. *Jarvis Christian (Dec. 21, 2022)*

Opponent 86-55, at LSU (Dec. 6, 2020)

### Win by 40 or More:

**LA Tech** 108-52 vs. *Jarvis Christian (Dec. 21, 2022)*

Opponent 72-30, #25 Utah State (March 5, 2011)

### Overtime Games:

**OT** 88-82 at *Rice (Jan. 5, 2023)*

2OT 95-88 vs. Jackson State (Dec. 4, 2015)

3OT 56-55 vs. UTPA (Jan. 11, 1996)

### 5 Players with 10 or More Points:

**LA Tech** vs. *WKU (Jan. 19, 2023)*

**Opponent** *WKU (Jan. 19, 2023)*

### 6 Players with 10 or More Points:

LA Tech vs. Crowley's Ridge (Dec. 22, 2021)

Opponent Marshall (Feb. 4, 2017)

### 2 Players with 20 or More Points:

**LA Tech** vs. *Jarvis Christian (Dec. 21, 2022)*

(*Dravon Mangum and Isaiah Crawford*)

**Opponent** *Wyoming (Dec. 10, 2022)*

### 3 Players with 20 or More Points:

LA Tech vs. Alcorn State (Dec. 5, 2016)

Derric Jean, Jacobi Boykins and Erik McCree

Opponent Rice (Jan. 5, 2003)

### 2 Players with 30 or More Points:

LA Tech at LSU (Dec. 6, 1988)

Randy White and Byron Newton

Opponent Stephen F. Austin (Dec. 7, 2018)

### 2 Players with 10 or More Rebounds:

LA Tech vs. ULM (Dec. 3, 2020)

JaColby Pemberton and Kenneth Lofton, Jr.

**Opponent** *Rice (Feb. 2, 2023)*

### 2 Players with Double-Doubles:

LA Tech vs. ULM (Dec. 3, 2020)

JaColby Pemberton and Kenneth Lofton, Jr.

Opponent Middle Tennessee (Feb. 17, 2018)

### 40 or More Made Field Goals:

**LA Tech** 40 vs. *Jarvis Christian (Dec. 21, 2022)*

Opponent 41, Lamar (Feb. 28, 1993)

### 70 or More Field Goal Attempts:

**LA Tech** 76 vs. *Jarvis Christian (Dec. 21, 2022)*

Opponent 71, Mississippi Valley State (Nov. 19, 2019)

### 80 or More Field Goal Attempts:

LA Tech 94 vs. Central Baptist (Feb. 20, 2013)

Opponent 82, Charlotte (Jan. 9, 2016)

### 50% from the Field:

**LA Tech** 50.7% vs. *WKU (Jan. 19, 2023)*

**Opponent** 50.0%, *North Texas (Jan. 11, 2023)*

### 60% from the Field:

LA Tech 64.5% vs. UT Tyler (Nov. 10, 2017)

Opponent 62.8%, Southern Miss (Jan. 3, 2015)

### Less than 30% from the field:

**LA Tech** 29.6% at *UTEP (Dec. 17, 2022)*

Opponent 24.1%, North Texas (March 11, 2022)

### 10 or More 3-Pointers Made:

**LA Tech** 12 vs. *Rice (Feb. 2, 2023)*

**Opponent** 10, *UTSA (Jan. 28, 2023)*

### 15 or More 3-Pointers Made:

**LA Tech** 15 vs. *UT Southern (Nov. 26, 2022)*

Opponent 18, UTSA (Jan. 9, 2020)

### 30 or More 3-Point Attempts:

**LA Tech** 32 vs. *WKU (Jan. 19, 2023)*

**Opponent** 34, *UTSA (Jan. 28, 2023)*

### 50% from Three:

**LA Tech** 56.3% at *UL-Lafayette (Nov. 17, 2022)*

Opponent 50.0%, UAB (Jan. 22, 2022)

### 60% from Three:

LA Tech 62.5% at Mississippi State (Dec. 5, 2019)

Opponent 63.6%, UTEP (Jan. 6, 2018)

### 70% from Three:

LA Tech 77.8% at Old Dominion (Jan. 14, 2017)

Opponent 75.0%, Saint Louis (Nov. 17, 2006)

### Less than 20% from Three:

**LA Tech** 14.3% vs. *Middle Tennessee (Jan. 21, 2023)*

**Opponent** 14.8%, *UT Southern (Nov. 26, 2022)*

### 20 or More Made Free Throws:

**LA Tech** 22 vs. *UAB (Jan. 14, 2023)*

**Opponent** 26, *UAB (Jan. 14, 2023)*

### 30 or More Made Free Throws:

LA Tech 37 vs. Jackson State (Dec. 4, 2015)

Opponent 32, WKU (Feb. 27, 2020)

### 5 or Less Made Free Throws:

**LA Tech** 3 vs. *WKU (Jan. 19, 2023)*

**Opponent** 5, *UTSA (Jan. 28, 2023)*

### 30 or More Free Throw Attempts:

**LA Tech** 33 vs. *UAB (Jan. 14, 2023)*

**Opponent** 30, *UAB (Jan. 26, 2023)*

### 40 or More Free Throw Attempts:

LA Tech 44 vs. Jackson State (Dec. 4, 2015)

Opponent 40, North Texas (Feb. 6, 2016)

### 100% from the Free Throw Line:

LA Tech 7-7 vs. Rice (Jan. 27, 2022)

Opponent 11-11, Rice (Feb. 27, 2021)

### 40 or More Rebounds:

**LA Tech** 41 at *UAB (Jan. 26, 2023)*

**Opponent** 44, *UAB (Jan. 14, 2023)*

### 50 or More Rebounds:

**LA Tech** 50 vs. *Jarvis Christian (Dec. 21, 2022)*

Opponent 51, Alabama (Nov. 9, 2021)

### 15 or More Offensive Rebounds:

**LA Tech** 16 at *UAB (Jan. 26, 2023)*

**Opponent** 16, *UTSA (Jan. 28, 2023)*

### 20 or More Assists:

**LA Tech** 23 vs. *Jarvis Christian (Dec. 21, 2022)*

**Opponent** 20, *Wyoming (Dec. 10, 2022)*

### 10 or More Blocks:

LA Tech 13 vs. Southeastern Louisiana (Dec. 3, 2016)

Opponent 11, Northwestern State (Dec. 5, 2009)

### 10 or More Steals:

**LA Tech** 12 vs. *UTEP (Jan. 7, 2023)*

**Opponent** 10, *UAB (Jan. 26, 2023)*

### 15 or More Steals:

LA Tech 15 vs. Ole Miss (March 19, 2021)

Opponent 15, Houston (Dec. 29, 2009)

### 15 or More Turnovers:

**LA Tech** 15 vs. *Middle Tennessee (Jan. 21, 2023)*

**Opponent** 15, *Rice (Feb. 2, 2023)*

### 20 or More Turnovers:

**LA Tech** 20 at *UTEP (Dec. 17, 2022)*

**Opponent** 22, *Jarvis Christian (Dec. 21, 2022)*

### 5 or Less Turnovers:

LA Tech 5 at Charlotte (Feb. 10, 2022)

**Opponent** 5, *Wyoming (Dec. 10, 2022)*



## LAST TIME LA TECH PLAYER...

### **30 or More Points:**

LA Tech 30, Keaston Willis vs. UTSA (Feb. 19, 2022)  
**Opponent 31, Brice Williams, Charlotte (Dec. 31, 2022)**

### **40 or More Points:**

LA Tech 40, Karl Malone at Centenary (Dec. 5, 1983)  
Opponent 43, Taveion Hollingsworth, WKU (Feb. 27, 2020)

### **10 or More Made Field Goals:**

LA Tech 11, Kenneth Lofton, Jr. vs. UAB (March 12, 2022)  
**Opponent 11, Tradavis Thompson, Mississippi College (Nov. 7, 2022)**

### **15 or More Made Field Goals:**

LA Tech 15, Craig Jackson vs. Little Rock (Jan. 13, 1999)  
Opponent 18, Chris Jackson, LSU (Dec. 6, 1988)

### **20 or More Field Goal Attempts:**

LA Tech 25, Kenneth Lofton, Jr. at Santa Clara (Dec. 4, 2021)  
**Opponent 20, Tyreke Locure, ULM (Nov. 21, 2022)**

### **25 or More Field Goal Attempts:**

LA Tech 25, Kenneth Lofton, Jr. at Santa Clara (Dec. 4, 2021)  
Opponent 25, Jhivvan Jackson, UTSA (Feb. 16, 2019)

### **80% from the Field (min. 6 attempts):**

**LA Tech 83.3%, Keaston Willis at North Texas (Jan. 11, 2023)**  
**Opponent 83.3%, Teafale Lenard, MTSU (Jan. 21, 2023)**

### **100% from the Field (min. 6 attempts):**

LA Tech 6-6, Andrew Gordon at Marshall (Feb. 8, 2020)  
**Opponent 6-6, Aaron Scott, North Texas (Jan. 11, 2023)**

### **6 Made 3-Pointers:**

**LA Tech 6, Terran Williams at Alabama A&M (Nov. 23, 2022)**  
**Opponent 6, John Buggs III, UTSA (Dec. 29, 2022)**

### **7 Made 3-Pointers:**

LA Tech 8, Keaston Willis vs. UTSA (Feb. 19, 2022)  
Opponent 7, Eric Lovett, FIU (Feb. 5, 2022)

### **8 or More Made 3-Pointers:**

LA Tech 8, Keaston Willis vs. UTSA (Feb. 19, 2022)  
Opponent 9, Jordan Walker, UAB (Jan. 22, 2022)

### **10 or More 3-Point Attempts:**

**LA Tech 11, Kaleb Stewart vs. Rice (Feb. 2, 2023)**  
**Opponent 10, Luke Frampton, WKU (Jan. 19, 2023)**

### **15 or More 3-Point Attempts:**

LA Tech 15, Kenyon McNeal at UTSA (Jan. 12, 2013)  
Opponent 15, Jordan Walker, UAB (Jan. 22, 2022)

### **100% from Three (min. 4 attempts):**

LA Tech 6-6, Amorie Archibald at UTSA (Jan. 8, 2022)  
Opponent 4-4, Brett Olson, Denver (March 9, 2013)

### **10 or More Made Free Throws:**

LA Tech 13, Isaiah Crawford at North Texas (Jan. 11, 2023)  
**Opponent 11, Brice Williams, Charlotte (Dec. 31, 2022)**

### **15 or More Made Free Throws:**

LA Tech 16, Erik McCree vs. Jackson State (Dec. 4, 2015)  
Opponent 17, Taveion Hollingsworth, WKU (Feb. 27, 2020)

### **15 or More Free Throw Attempts:**

LA Tech 15, Isaiah Crawford at North Texas (Jan. 11, 2023)  
Opponent 19, Taveion Hollingsworth, WKU (Feb. 27, 2020)

### **20 or More Free Throw Attempts:**

LA Tech 23, Alex Hamilton vs. MTSU (Jan. 17, 2015)  
Opponent 21, Joe Dumars, McNeese State (Feb. 18, 1984)

### **100% Made Free Throws (min. 10 attempts):**

LA Tech 11-11, Alex Hamilton at WKU (March 5, 2016)  
Opponent 11-11, Jordan Walker, UAB (March 12, 2022)

### **15 or More Rebounds:**

LA Tech 16, Kenneth Lofton, Jr. vs. UTEP (Feb. 17, 2022)  
Opponent 18, Darius Days, LSU (Dec. 18, 2021)

### **20 or More Rebounds:**

LA Tech 21, Olu Ashaolu at Houston (Dec. 29, 2009)  
Opponent 20, Joseph Uchebo, Charlotte (Jan. 9, 2016)

### **10 or More Assists:**

**LA Tech 12, Jordan Crawford vs. Jarvis Christian (Dec. 21, 2022)**  
Opponent 10, Ahmad Caver, Old Dominion (Feb. 10, 2018)

### **5 or More Blocks:**

LA Tech 5, Joniah White vs. SFA (Dec. 6, 2017)  
Opponent 6, Jamarion Sharp, WKU (March 10, 2022)

### **5 or More Steals:**

**LA Tech 5, Isaiah Crawford vs. North Texas (Jan. 11, 2023)**  
Opponent 6, Ahmad Caver, Old Dominion (Feb. 10, 2018)

### **Double-Double:**

**Jordan Crawford vs. Jarvis Christian (Dec. 21, 2022)**

### **Triple-Double:**

Alex Hamilton vs. Rice (Feb. 27, 2016)

### **Two Consecutive 20-Point Games:**

**Cobe Williams (Jan. 14, 2023 -- Jan. 19, 2023)**

### **Three Consecutive 20-Point Games:**

**Cobe Williams (Jan. 14, 2023 -- Jan. 21, 2023)**

### **Four Consecutive 20-Point Games:**

**Cobe Williams (Jan. 14, 2023 -- Jan. 26, 2023)**

### **Five Consecutive 20-Point Games:**

Paul Millsap (Jan. 7, 2006 -- Jan. 21, 2006)

### **Six Consecutive 20-Point Games:**

Paul Millsap (Jan. 22, 2005 -- Feb. 10, 2005)

### **Two Consecutive 30-Point Games:**

Alex Hamilton (March 3, 2016 -- March 5, 2016)

### **Three Consecutive 10-Rebound Games:**

Kenneth Lofton, Jr. (Jan. 22, 2022 - Jan. 29, 2022)

### **Four Consecutive 10-Rebound Games:**

Kenneth Lofton, Jr. (Jan. 22, 2022 - Feb. 3, 2022)

### **Five Consecutive 10-Rebound Games:**

Kenneth Lofton, Jr. (Jan. 22, 2022 - Feb. 5, 2022)

### **Three Consecutive Double-Doubles:**

Kenneth Lofton, Jr. (Jan. 22, 2022 - Jan. 29, 2022)

### **Four Consecutive Double-Doubles:**

Kenneth Lofton, Jr. (Jan. 22, 2022 - Feb. 3, 2022)

### **Five Consecutive Double-Doubles:**

Kenneth Lofton, Jr. (Jan. 22, 2022 - Feb. 5, 2022)

### **Two Consecutive 10-Assist Games:**

DaQuan Bracey (Feb. 18, 2017 -- Feb. 23, 2017)

### **Three Consecutive 5-Block Games:**

Michale Kyser (Dec. 2, 2014 -- Dec. 6, 2014)

## STARTING LINEUPS

Date	Opponent	Guard	Guard	Guard/Forward	Forward	Forward	Result
Nov. 7	MISSISSIPPI COLLEGE	Kaleb Stewart	Keaston Willis	Isaiah Crawford	Dravon Mangum	Will Allen	W, 78-61
Nov. 14	at #23 Texas Tech	Cobe Williams	Keaston Willis	Isaiah Crawford	David Green	Will Allen	L, 55-64
Nov. 17	at UL-Lafayette	Cobe Williams	Keaston Willis	Isaiah Crawford	David Green	Will Allen	L, 88-94
Nov. 21	ULM	Jordan Crawford	Keaston Willis	Isaiah Crawford	Dravon Mangum	Will Allen	W, 79-58
Nov. 23	at Alabama A&M	Cobe Williams	Keaston Willis	Jordan Crawford	Isaiah Crawford	Will Allen	W, 80-75
Nov. 25	at Samford	Cobe Williams	Keaston Willis	Jordan Crawford	Isaiah Crawford	Will Allen	W, 79-76
Nov. 26	vs. Tennessee-Southern	Cobe Williams	Keaston Willis	Jordan Crawford	Isaiah Crawford	Will Allen	W, 91-47
Dec. 2	SOUTHERN	Cobe Williams	Keaston Willis	Jordan Crawford	Dravon Mangum	Will Allen	W, 74-59
Dec. 10	at Wyoming	Cobe Williams	Keaston Willis	Jordan Crawford	Isaiah Crawford	Will Allen	L, 65-92
Dec. 14	STEPHEN F. AUSTIN	Cobe Williams	Keaston Willis	Jordan Crawford	Isaiah Crawford	Will Allen	L, 79-80 <sup>OT</sup>
Dec. 17	at UTEP*	Cobe Williams	Keaston Willis	Jordan Crawford	Isaiah Crawford	Will Allen	L, 55-60
Dec. 21	JARVIS CHRISTIAN	Jordan Crawford	Keaston Willis	Isaiah Crawford	Dravon Mangum	Will Allen	W, 108-52
Dec. 29	UTSA*	Cobe Williams	Keaston Willis	Jordan Crawford	Isaiah Crawford	Will Allen	W, 91-69
Dec. 31	at Charlotte*	Cobe Williams	Keaston Willis	Jordan Crawford	Isaiah Crawford	Will Allen	L, 66-68
Jan. 5	at Rice*	Jordan Crawford	Keaston Willis	Isaiah Crawford	Dravon Mangum	Will Allen	W, 88-82 <sup>OT</sup>
Jan. 7	UTEP*	Cobe Williams	Keaston Willis	Jordan Crawford	Isaiah Crawford	Will Allen	W, 60-58
Jan. 11	at North Texas*	Cobe Williams	Keaston Willis	Jordan Crawford	Isaiah Crawford	Will Allen	L, 65-67
Jan. 14	UAB*	Cobe Williams	Keaston Willis	Jordan Crawford	Isaiah Crawford	Will Allen	L, 74-81
Jan. 19	WKU*	Cobe Williams	Keaston Willis	Isaiah Crawford	Dravon Mangum	Kenny Hunter	W, 85-74 <sup>OT</sup>
Jan. 21	MIDDLE TENNESSEE*	Cobe Williams	Keaston Willis	Isaiah Crawford	Dravon Mangum	Kenny Hunter	L, 51-68
Jan. 26	at UAB*	Cobe Williams	Keaston Willis	Isaiah Crawford	Dravon Mangum	Kenny Hunter	L, 59-65
Jan. 28	at UTSA*	Cobe Williams	Keaston Willis	Isaiah Crawford	Dravon Mangum	Kenny Hunter	W, 66-55
Feb. 2	RICE*	Cobe Williams	Jordan Crawford	Isaiah Crawford	Dravon Mangum	Kenny Hunter	W, 80-72
Feb. 9	at FIU*						
Feb. 11	at Florida Atlantic*						
Feb. 16	NORTH TEXAS*						
Feb. 18	CHARLOTTE*						
Feb. 23	at WKU*						
Feb. 25	at Middle Tennessee*						
March 2	FIU*						
March 4	FLORIDA ATLANTIC*						

## STARTING LINEUP RECORDS

Kaleb Stewart, Keaston Willis, Isaiah Crawford, Dravon Mangum, Will Allen -- 1-0  
 Cobe Williams, Keaston Willis, Isaiah Crawford, David Green, Will Allen -- 0-2  
 Jordan Crawford, Keaston Willis, Isaiah Crawford, Dravon Mangum, Will Allen -- 2-0  
 Cobe Williams, Keaston Willis, Jordan Crawford, Isaiah Crawford, Will Allen -- 5-6  
 Cobe Williams, Keaston Willis, Jordan Crawford, Dravon Mangum, Will Allen -- 2-0  
 Cobe Williams, Keaston Willis, Isaiah Crawford, Dravon Mangum, Kenny Hunter -- 2-2  
 Cobe Williams, Jordan Crawford, Isaiah Crawford, Dravon Mangum, Kenny Hunter -- 1-0

# LEADS & DEFICITS

Date	Opponent	Largest Lead	Largest Deficit	Time Led	Time Trailed	Time Tied	Result
Nov. 7	MISSISSIPPI COLLEGE	24 (2nd 10:53)	3 (1st 15:55)	33:59	3:50	2:11	W, 78-61
Nov. 14	at #23 Texas Tech	-----	15 (2nd 7:38)	-----	38:43	1:17	L, 55-64
Nov. 17	at UL-Lafayette	11 (2nd 8:55)	7 (2nd 1:30)	32:08	6:08	1:14	L, 88-94
Nov. 21	ULM	21 (2nd 0:33)	2 (1st 19:47)	36:20	1:14	2:26	W, 79-58
Nov. 23	at Alabama A&M	10 (2nd 7:59)	3 (1st 18:40)	32:21	3:05	4:34	W, 80-75
Nov. 25	at Samford	17 (2nd 10:31)	5 (1st 18:08)	31:17	5:46	2:57	W, 79-76
Nov. 26	vs. Tennessee-Southern	46 (2nd 1:17)	-----	39:42	-----	0:18	W, 91-47
Dec. 2	SOUTHERN	19 (2nd 19:30)	3 (1st 17:46)	35:40	1:36	2:44	W, 74-59
Dec. 10	at Wyoming	-----	31 (2nd 2:32)	-----	37:28	2:32	L, 65-92
Dec. 14	STEPHEN F. AUSTIN	7 (2nd 13:50)	8 (2nd 9:24)	18:40	19:25	6:55	L, 79-80 <sup>OT</sup>
Dec. 17	at UTEP*	1 (1st 16:55)	10 (2nd 4:10)	1:49	36:02	2:09	L, 55-60
Dec. 21	JARVIS CHRISTIAN	56 (2nd 0:42)	-----	39:03	-----	0:57	W, 108-52
Dec. 29	UTSA*	22 (2nd 2:57)	4 (1st 16:22)	35:32	2:35	1:53	W, 91-69
Dec. 31	at Charlotte*	6 (1st 18:39)	13 (1st 1:10)	6:49	30:07	3:04	L, 66-68
Jan. 5	at Rice*	6 (1st OT 2:16)	9 (2nd 14:54)	15:25	24:37	4:98	W, 88-82 <sup>OT</sup>
Jan. 7	UTEP*	10 (1st 8:22)	3 (1st 17:07)	34:46	2:24	2:50	W, 60-58
Jan. 11	at North Texas*	2 (1st 19:30)	18 (1st 1:18)	0:41	37:30	1:49	L, 65-67
Jan. 14	UAB*	8 (2nd 4:46)	9 (2nd 17:44)	12:27	18:28	9:05	L, 74-81
Jan. 19	WKU*	11 (1st OT 0:30)	12 (2nd 16:03)	26:20	14:06	4:34	W, 85-74 <sup>OT</sup>
Jan. 21	MIDDLE TENNESSEE*	2 (1st 18:02)	21 (2nd 9:47)	2:51	35:31	1:38	L, 51-68
Jan. 26	at UAB*	8 (2nd 18:04)	9 (2nd 2:50)	25:13	13:16	1:31	L, 59-65
Jan. 28	at UTSA*	13 (2nd 0:33)	4 (1st 7:52)	33:27	4:56	1:37	W, 66-55
Feb. 2	RICE*	24 (1st 3:43)	2 (2nd 5:45)	36:37	0:57	2:26	W, 80-72
Feb. 9	at FIU*						
Feb. 11	at Florida Atlantic*						
Feb. 16	NORTH TEXAS*						
Feb. 18	CHARLOTTE*						
Feb. 23	at WKU*						
Feb. 25	at Middle Tennessee*						
March 2	FIU*						
March 4	FLORIDA ATLANTIC*						



## GAME-BY-GAME LEADERS

Date	Opponent	Points	Rebounds	Assists
Nov. 7	MISSISSIPPI COLLEGE	Keaston Willis (20)	David Green (6)	Cobe Williams (4)
Nov. 14	at #23 Texas Tech	Cobe Williams (16)	Keaston Willis (7)	Jordan Crawford (6)
Nov. 17	at UL-Lafayette	Cobe Williams (26)	Keaston Willis (6)	Jordan Crawford (3)
Nov. 21	ULM	Isaiah Crawford (17)	Isaiah Crawford (8)	LaDamien Bradford (5)
Nov. 23	at Alabama A&M	Terran Williams (20)	Keaston Willis (8)	Cobe Williams (6)
Nov. 25	at Samford	Cobe Williams (25)	Isaiah Crawford (8)	Jordan Crawford (5)
Nov. 26	vs. Tennessee-Southern	Keaston Willis (17) Dravon Mangum (17)	Will Allen (9)	Jordan Crawford (8)
Dec. 2	SOUTHERN	Cobe Williams (21)	Quandre Bullock (8)	Cobe Williams (6)
Dec. 10	at Wyoming	David Green (21)	Isaiah Crawford (6)	Cobe Williams (5) Jordan Crawford (5)
Dec. 14	STEPHEN F. AUSTIN	Cobe Williams (23)	Isaiah Crawford (6) Quandre Bullock (6)	Cobe Williams (11)
Dec. 17	at UTEP*	Cobe Williams (18)	Isaiah Crawford (9)	Cobe Williams (2) Isaiah Crawford (2) Jordan Crawford (2)
Dec. 21	JARVIS CHRISTIAN	Dravon Mangum (22)	Dravon Mangum (7) Quandre Bullock (7)	Jordan Crawford (12)
Dec. 29	UTSA*	Isaiah Crawford (20)	Kenny Hunter (8)	Jordan Crawford (7)
Dec. 31	at Charlotte*	Cobe Williams (21)	Jordan Crawford (7)	Jordan Crawford (3)
Jan. 5	at Rice*	Cobe Williams (18) Keaston Willis (18) Kenny Hunter (18)	Kenny Hunter (8)	Cobe Williams (8)
Jan. 7	UTEP*	Cobe Williams (17)	Kenny Hunter (6)	Cobe Williams (4)
Jan. 11	at North Texas*	Isaiah Crawford (25)	Isaiah Crawford (5) Keaston Willis (5)	Cobe Williams (5)
Jan. 14	UAB*	Cobe Williams (27)	Cobe Williams (8)	Cobe Williams (5)
Jan. 19	WKU*	Cobe Williams (20)	Dravon Mangum (9)	Jordan Crawford (6)
Jan. 21	MIDDLE TENNESSEE*	Cobe Williams (22)	Terran Williams (7)	Isaiah Crawford (1) Keaston Willis (1) Jordan Crawford (1)
Jan. 26	at UAB*	Cobe Williams (21)	Isaiah Crawford (9)	Isaiah Crawford (6)
Jan. 28	at UTSA*	Isaiah Crawford (19)	Isaiah Crawford (7)	Cobe Williams (5)
Feb. 2	RICE*	Cobe Williams (20)	Kenny Hunter (6)	Cobe Williams (8)
Feb. 9	at FIU*			
Feb. 11	at Florida Atlantic*			
Feb. 16	NORTH TEXAS*			
Feb. 18	CHARLOTTE*			
Feb. 23	at WKU*			
Feb. 25	at Middle Tennessee*			
March 2	FIU*			
March 4	FLORIDA ATLANTIC*			

## GAME-BY-GAME LEADERS

[illegible]

## PRESEASON POLL

1. UAB (9)
  2. WKU (1)
  3. North Texas (1)
  4. Middle Tennessee
  5. Florida Atlantic
  6. **Louisiana Tech**
  7. Rice
  8. UTEP
  9. Charlotte
  10. FIU
  11. UTSA
- (First-place votes)

## PRESEASON TEAM

Alijah Martin, G..... Florida Atlantic  
**Cobe Williams, G.....Louisiana Tech**  
 Teafale Lenard Jr, G ..... Middle Tennessee  
 Tylor Perry, G ..... North Texas  
 Quincy Olivari, G ..... Rice  
 Eric Gaines, G..... UAB  
 Jordan Walker, G ..... UAB  
 Emmanuel Akot, G ..... WKU  
 Dayvion McKnight, G ..... WKU  
 Jamarion Sharp, C..... WKU

## HONORS & AWARDS

### Isaiah Crawford 2020-21

- Third Team All-Conference USA

### Jordan Crawford 2022-23

- C-USA Freshman of the Week (Dec. 26)
- C-USA Freshman of the Week (Nov. 14)

### Kaleb Stewart 2021-22

- C-USA All-Freshman Team

### Cobe Williams 2021-22

- C-USA All-Defensive Team
- All-Conference USA Honorable Mention
- C-USA Player of the Week (Jan. 3)

### 2020-21

- C-USA All-Defensive Team

### 2019-20

- C-USA Freshman of the Week (March 2)

## C-USA STANDINGS (AS OF FEB. 4)

	CONFERENCE			OVERALL		
	W	L	PCT.	W	L	PCT.
Florida Atlantic	12	1	.923	22	2	.917
North Texas	10	3	.769	19	5	.792
UAB	8	5	.615	17	7	.708
Middle Tennessee	8	5	.615	15	9	.625
Rice	6	6	.500	15	8	.652
<b>LOUISIANA TECH</b>	<b>6</b>	<b>6</b>	<b>.500</b>	<b>13</b>	<b>10</b>	<b>.565</b>
FIU	6	7	.462	12	12	.500
WKU	5	8	.385	13	11	.542
Charlotte	4	8	.333	13	10	.565
UTEP	4	8	.333	11	12	.478
UTSA	1	13	.071	7	18	.280

## C-USA SCHEDULE (WEEK 14)

### THURSDAY, FEB. 9

Rice at Florida Atlantic, 6 p.m. [ESPN+]

**Louisiana Tech at FIU, 6 p.m. [ESPN+]**

Middle Tennessee at WKU, 7 p.m. [CBS Sports Network]

UAB at North Texas, 7 p.m. [ESPN+]

Charlotte at UTEP, 8 p.m. [ESPN+]

### SATURDAY, FEB. 11

**Louisiana Tech at Florida Atlantic, 1 p.m. [ESPN+]**

Middle Tennessee at UAB, 3 p.m. [Stadium]

UTEP at UTSA, 3 p.m. [CUSA.tv]

Charlotte at North Texas, 5 p.m. [ESPN+]

Rice at FIU, 6 p.m. [ESPN+]





**WILL ALLEN** **14**  
REDSHIRT FRESHMAN / FORWARD  
6-7 / 225 / NEW ORLEANS, LA.  
BONNABEL HS

## CAREER HIGHS

### Points

9 vs. Mississippi College, 11/7/22

### Field Goals

4 two times (last vs. Jarvis Christian, 12/21/22)

### Field Goal Attempts

6 two times (last vs. Jarvis Christian, 12/21/22)

### 3-Point Field Goals

### 3-Point Field Goal Attempts

### Rebounds

9 vs. UT Southern, 11/26/22

### Assists

1 vs. UAB, 1/14/23

### Blocks

1 vs. Jarvis Christian, 12/21/22

### Steals

3 at Samford, 11/25/22

### Minutes

25 vs. Mississippi College, 11/7/22

## SEASON HIGHS

### Points

9 vs. Mississippi College, 11/7/22

### Field Goals

4 two times (last vs. Jarvis Christian, 12/21/22)

### Field Goal Attempts

6 two times (last vs. Jarvis Christian, 12/21/22)

### 3-Point Field Goals

### 3-Point Field Goal Attempts

### Rebounds

9 vs. UT Southern, 11/26/22

### Assists

1 vs. UAB, 1/14/23

### Blocks

1 vs. Jarvis Christian, 12/21/22

### Steals

3 at Samford, 11/25/22

### Minutes

25 vs. Mississippi College, 11/7/22

## GAME-BY-GAME STATS

DATE	OPPONENT	GP-GS	MIN	FG	3FG	FT	O-D-T	PF	A	TO	B	S	TP
Nov. 7	MISSISSIPPI COLLEGE	1-1	25	4-6	0-0	1-2	2-3-5	2	-	-	-	-	9
Nov. 14	at #23 Texas Tech	2-2	17	1-1	0-0	0-0	0-1-1	4	-	-	-	-	2
Nov. 17	at UL-Lafayette	3-3	22	1-2	0-0	0-0	1-0-1	4	-	1	-	-	2
Nov. 21	ULM	4-4	12	0-0	0-0	0-0	1-2-3	1	-	1	-	-	-
Nov. 23	at Alabama A&M	5-5	11	2-2	0-0	0-0	1-0-1	2	-	1	-	-	4
Nov. 25	at Samford	6-6	8	0-0	0-0	0-2	0-0-0	3	-	-	-	3	-
Nov. 26	vs. Tennessee-Southern	7-7	16	1-3	0-0	4-4	6-3-9	-	-	1	-	-	6
Dec. 2	SOUTHERN	8-8	15	2-2	0-0	0-0	1-0-1	-	-	-	-	-	4
Dec. 10	at Wyoming	9-9	5	0-0	0-0	0-0	0-1-1	-	-	-	-	-	-
Dec. 14	STEPHEN F. AUSTIN	10-10	15	3-4	0-0	0-0	1-1-2	4	-	-	-	1	6
Dec. 17	at UTEP*	11-11	11	0-1	0-0	0-0	1-2-3	-	-	1	-	-	-
Dec. 21	JARVIS CHRISTIAN	12-12	17	4-6	0-0	0-0	2-4-6	-	-	-	1	1	8
Dec. 29	UTSA*	13-13	14	2-2	0-0	1-4	2-4-6	3	-	2	-	-	5
Dec. 31	at Charlotte*	14-14	21	0-0	0-0	0-0	2-1-3	3	-	1	-	-	-
Jan. 5	at Rice*	15-15	10	1-2	0-0	0-0	0-0-0	-	-	-	-	-	2
Jan. 7	UTEP*	16-16	8	0-0	0-0	0-0	0-1-1	1	-	1	-	1	-
Jan. 11	at North Texas*	17-17	7	1-1	0-0	0-0	0-0-0	2	-	-	-	-	2
Jan. 14	UAB*	18-18	15	0-1	0-0	1-2	1-0-1	3	1	1	-	-	1
Jan. 19	WKU*	19-18	12	2-2	0-0	0-0	3-1-4	1	-	1	-	1	4
Jan. 21	MIDDLE TENNESSEE*	20-18	14	0-0	0-0	1-2	0-1-1	1	-	1	-	-	1
Jan. 26	at UAB*	21-18	4	0-0	0-0	0-0	0-0-0	1	-	-	-	-	-
Jan. 28	at UTSA*	22-18	14	2-3	0-0	3-3	2-3-5	2	-	-	-	-	7
Feb. 2	RICE*	23-18	5	0-0	0-0	0-0	0-0-0	1	-	-	-	-	-
Feb. 9	at FIU*												
Feb. 11	at Florida Atlantic*												
Feb. 16	NORTH TEXAS*												
Feb. 18	CHARLOTTE*												
Feb. 23	at WKU*												
Feb. 25	at Middle Tennessee*												
March 2	FIU*												
March 4	FLORIDA ATLANTIC*												



## CAREER STATS

YEAR	GP	GS	MIN	AVG.	FG	FGA	PCT.	3FG	3FGA	PCT.	FT	FTA	PCT.	Rebounds		TOTAL	AVG	PF	FO	A	TO	BLK	STL	PTS	AVG
														OFF	DEF										
2022-23	23	18	295	12.8	26	38	68%	0	0	0%	11	19	58%	26	28	54	2.3	38	0	1	12	1	7	63	2.7
2021-22														redshirted											
TOTAL	23	18	295	12.8	26	38	68%	0	0	0%	11	19	58%	26	28	54	2.3	38	0	1	12	1	7	63	2.7



# QUANDRE BULLOCK

JUNIOR / GUARD  
6-6 / 195 / FRANKLINTON, N.C.  
ANGELINA COLLEGE

3

## CAREER HIGHS

**Points**  
12 two times (last vs. UTEP, 1/7/23)  
**Field Goals**  
6 vs. UTEP, 1/7/23  
**Field Goal Attempts**  
8 vs. UTEP, 1/7/23  
**3-Point Field Goals**  
2 three times (last at Rice, 1/5/23)  
**3-Point Field Goal Attempts**  
3 five times (last at Rice, 1/5/23)  
**Rebounds**  
8 vs. Southern, 12/2/22  
**Assists**  
2 three times (last vs. Southern, 12/2/22)  
**Blocks**  
3 vs. Stephen F. Austin, 12/14/22  
**Steals**  
2 three times (last vs. UTEP, 1/7/23)  
**Minutes**  
28 vs. Stephen F. Austin, 12/14/22

## SEASON HIGHS

**Points**  
12 two times (last vs. UTEP, 1/7/23)  
**Field Goals**  
6 vs. UTEP, 1/7/23  
**Field Goal Attempts**  
8 vs. UTEP, 1/7/23  
**3-Point Field Goals**  
2 three times (last at Rice, 1/5/23)  
**3-Point Field Goal Attempts**  
3 five times (last at Rice, 1/5/23)  
**Rebounds**  
8 vs. Southern, 12/2/22  
**Assists**  
2 three times (last vs. Southern, 12/2/22)  
**Blocks**  
3 vs. Stephen F. Austin, 12/14/22  
**Steals**  
2 three times (last vs. UTEP, 1/7/23)  
**Minutes**  
28 vs. Stephen F. Austin, 12/14/22

## GAME-BY-GAME STATS

DATE	OPPONENT	GP-GS	MIN	FG	3FG	FT	O-D-T	PF	A	TO	B	S	TP
Nov. 7	MISSISSIPPI COLLEGE												
Nov. 14	at #23 Texas Tech												
Nov. 17	at UL-Lafayette												
Nov. 21	ULM	1-0	22	5-6	2-3	0-0	0-3-3	2	2	3	-	1	12
Nov. 23	at Alabama A&M	2-0	15	3-5	0-1	1-2	1-1-2	4	1	4	-	1	7
Nov. 25	at Samford	3-0	21	1-2	0-1	2-2	0-3-3	2	2	-	-	2	4
Nov. 26	vs. Tennessee-Southern	4-0	16	3-5	2-3	1-1	0-1-1	2	-	1	-	-	9
Dec. 2	SOUTHERN	5-0	22	4-7	1-3	1-2	0-8-8	-	2	3	2	-	10
Dec. 10	at Wyoming	6-0	17	1-1	0-0	0-2	1-2-3	4	1	-	-	-	2
Dec. 14	STEPHEN F. AUSTIN	7-0	28	2-5	0-3	1-3	2-4-6	1	-	-	3	1	5
Dec. 17	at UTEP*	8-0	16	1-5	0-2	1-2	1-3-4	4	1	2	-	-	3
Dec. 21	JARVIS CHRISTIAN	9-0	18	2-6	0-2	2-2	3-4-7	1	-	1	1	1	6
Dec. 29	UTSA*	10-0	14	1-5	0-1	0-0	1-3-4	2	-	1	-	-	2
Dec. 31	at Charlotte*	11-0	12	1-3	1-2	0-0	0-0-0	-	-	-	-	1	3
Jan. 5	at Rice*	12-0	23	2-6	2-3	0-0	3-3-6	1	1	1	-	2	6
Jan. 7	UTEP*	13-0	27	6-8	0-0	0-0	2-3-5	-	1	-	1	2	12
Jan. 11	at North Texas*	14-0	16	0-0	0-0	1-2	1-2-3	1	-	1	-	-	1
Jan. 14	UAB*	15-0	21	4-5	1-2	1-6	2-3-5	3	-	1	-	-	10
Jan. 19	WKU*	16-0	12	1-4	0-2	0-0	0-2-2	1	1	-	-	1	2
Jan. 21	MIDDLE TENNESSEE*	17-0	7	1-1	0-0	0-0	0-2-2	-	-	1	-	-	2
Jan. 26	at UAB*												
Jan. 28	at UTSA*	18-0	11	1-2	1-2	0-0	0-1-1	-	-	-	-	-	3
Feb. 2	RICE*	19-0	10	0-4	0-3	0-0	1-1-2	-	-	-	-	-	-
Feb. 9	at FIU*												
Feb. 11	at Florida Atlantic*												
Feb. 16	NORTH TEXAS*												
Feb. 18	CHARLOTTE*												
Feb. 23	at WKU*												
Feb. 25	at Middle Tennessee*												
March 2	FIU*												
March 4	FLORIDA ATLANTIC*												



## CAREER STATS

YEAR	GP	GS	MIN	AVG.	FG	FGA	PCT.	3FG	3FGA	PCT.	FT	FTA	PCT.	Rebounds			AVG	PF	FO	A	TO	BLK	STL	PTS	AVG
														OFF	DEF	TOTAL									
2022-23	19	0	327	17.2	39	80	49%	10	33	30%	11	24	46%	18	49	67	3.5	28	0	12	19	7	12	99	5.2
TOTAL	19	0	327	17.2	39	80	49%	10	33	30%	11	24	46%	18	49	67	3.5	28	0	12	19	7	12	99	5.2



ISAIAH  
**CRAWFORD** **22**  
JUNIOR / FORWARD  
6-6 / 220 / FORT WORTH, TEXAS  
NORTH CROWLEY HS

### CAREER HIGHS

**Points**  
27 at North Texas, 2/5/21  
**Field Goals**  
12 at North Texas, 2/5/21  
**Field Goal Attempts**  
15 two times (last at #14 Alabama, 11/9/21)  
**3-Point Field Goals**  
4 at UTEP, 1/23/21  
**3-Point Field Goal Attempts**  
7 two times (last at UTEP, 1/22/21)  
**Rebounds**  
12 vs. SUNO, 12/21/19  
**Assists**  
6 two times (last at UAB, 1/26/23)  
**Blocks**  
3 vs. Rice, 2/26/21  
**Steals**  
6 vs. UTSA, 12/29/22  
**Minutes**  
37 two times (last vs. CSU, 3/28/21)

### SEASON HIGHS

**Points**  
25 at North Texas, 1/11/23  
**Field Goals**  
9 vs. Jarvis Christian, 12/21/22  
**Field Goal Attempts**  
14 two times (last at Samford, 11/25/22)  
**3-Point Field Goals**  
3 vs. WKU, 1/19/23  
**3-Point Field Goal Attempts**  
5 vs. Jarvis Christian, 12/21/22  
**Rebounds**  
9 two times (last at UAB, 1/26/23)  
**Assists**  
6 at UAB, 1/26/23  
**Blocks**  
2 four times (last vs. WKU, 1/19/23)  
**Steals**  
6 vs. UTSA, 12/29/22  
**Minutes**  
36 at North Texas, 1/11/23

### GAME-BY-GAME STATS

DATE	OPPONENT	GP-GS	MIN	FG	3FG	FT	O-D-T	PF	A	TO	B	S	TP
Nov. 7	MISSISSIPPI COLLEGE	1-1	27	5-6	1-2	1-2	0-5-5	-	3	2	-	2	12
Nov. 14	at #23 Texas Tech	2-2	28	3-8	0-3	0-0	1-1-2	2	-	2	1	2	6
Nov. 17	at UL-Lafayette	3-3	23	7-9	0-0	4-4	1-0-1	4	1	-	-	4	18
Nov. 21	ULM	4-4	32	6-14	0-2	5-5	3-5-8	2	4	3	-	2	17
Nov. 23	at Alabama A&M	5-5	29	3-7	1-2	1-2	1-5-6	2	5	6	2	1	8
Nov. 25	at Samford	6-6	34	8-14	2-3	4-4	4-4-8	4	4	6	1	1	22
Nov. 26	vs. Tennessee-Southern	7-7	19	3-8	2-4	0-1	3-2-5	2	1	5	-	4	8
Dec. 2	SOUTHERN			DNP									
Dec. 10	at Wyoming	8-8	20	2-7	1-2	1-1	3-3-6	2	1	3	-	-	6
Dec. 14	STEPHEN F. AUSTIN	9-9	31	3-6	0-1	2-4	0-6-6	3	3	5	1	1	8
Dec. 17	at UTEP*	10-10	28	3-7	0-0	6-7	4-5-9	1	2	3	-	4	12
Dec. 21	JARVIS CHRISTIAN	11-11	25	9-13	2-5	0-0	2-3-5	1	4	1	1	4	20
Dec. 29	UTSA*	12-12	28	8-11	0-3	4-4	0-4-4	3	2	-	-	6	20
Dec. 31	at Charlotte*	13-13	25	4-10	2-2	2-2	1-3-4	4	2	2	-	1	12
Jan. 5	at Rice*	14-14	21	5-8	2-2	1-2	0-1-1	4	4	2	-	1	13
Jan. 7	UTEP*	15-15	18	2-5	0-0	3-4	0-3-3	5	1	3	2	1	7
Jan. 11	at North Texas*	16-16	36	6-13	0-1	13-15	0-5-5	-	3	2	-	5	25
Jan. 14	UAB*	17-17	23	1-5	0-1	2-4	1-3-4	5	-	3	2	1	4
Jan. 19	WKU*	18-18	31	5-8	3-4	0-2	0-5-5	1	2	2	2	-	13
Jan. 21	MIDDLE TENNESSEE*	19-19	28	2-7	0-2	0-2	0-2-2	2	1	2	-	-	4
Jan. 26	at UAB*	20-20	28	4-10	0-2	1-2	2-7-9	3	6	-	1	2	9
Jan. 28	at UTSA*	21-21	24	8-12	2-3	1-2	2-5-7	4	2	2	1	1	19
Feb. 2	RICE*	22-22	35	5-10	0-0	4-6	2-2-4	2	4	-	1	3	14
Feb. 9	at FIU*												
Feb. 11	at Florida Atlantic*												
Feb. 16	NORTH TEXAS*												
Feb. 18	CHARLOTTE*												
Feb. 23	at WKU*												
Feb. 25	at Middle Tennessee*												
March 2	FIU*												
March 4	FLORIDA ATLANTIC*												



### CAREER STATS

YEAR	GP	GS	MIN	AVG.	FG	FGA	PCT.	3FG	3FGA	PCT.	FT	FTA	PCT.	Rebounds			AVG	PF	FO	A	TO	BLK	STL	PTS	AVG
														OFF	DEF	TOTAL									
2022-23	22	22	590	26.8	102	198	52%	18	44	41%	55	75	73%	30	79	109	5.0	56	2	55	54	15	46	277	12.6
2021-22	3	3	65	21.7	14	27	52%	1	5	20%	5	7	71%	6	8	14	4.7	6	0	5	7	1	4	34	11.3
2020-21	32	21	835	26.1	139	284	49%	40	103	39%	58	88	66%	43	119	162	5.1	68	1	57	55	23	31	376	11.8
2019-20	16	10	343	21.4	46	95	48%	10	31	32%	31	51	61%	15	53	68	4.3	27	0	24	19	2	22	133	8.3
TOTAL	73	56	1829	25.1	301	604	50%	69	185	37%	149	221	67%	94	259	353	4.8	157	3	141	135	41	103	820	11.2





# JORDAN CRAWFORD 20

FRESHMAN / GUARD  
6-3 / 175 / RUSTON, LA.  
SIMSBORO HS

## CAREER HIGHS

**Points**  
15 vs. Mississippi College, 11/7/22

**Field Goals**  
6 two times (last vs. SFA, 12/14/22)

**Field Goal Attempts**  
11 two times (last vs. WKU, 1/19/23)

**3-Point Field Goals**  
2 three times (last vs. Rice, 2/2/23)

**3-Point Field Goal Attempts**  
4 at Wyoming, 12/10/22

**Rebounds**  
7 at Charlotte, 12/31/22

**Assists**  
12 vs. Jarvis Christian, 12/21/22

**Blocks**  
-----

**Steals**  
4 two times (last vs. Jarvis Christian, 12/21/22)

**Minutes**  
35 vs. WKU, 1/19/23

## SEASON HIGHS

**Points**  
15 vs. Mississippi College, 11/7/22

**Field Goals**  
6 two times (last vs. SFA, 12/14/22)

**Field Goal Attempts**  
11 two times (last vs. WKU, 1/19/23)

**3-Point Field Goals**  
2 three times (last vs. Rice, 2/2/23)

**3-Point Field Goal Attempts**  
4 at Wyoming, 12/10/22

**Rebounds**  
7 at Charlotte, 12/31/22

**Assists**  
12 vs. Jarvis Christian, 12/21/22

**Blocks**  
-----

**Steals**  
4 two times (last vs. Jarvis Christian, 12/21/22)

**Minutes**  
35 vs. WKU, 1/19/23

## GAME-BY-GAME STATS

DATE	OPPONENT	GP-GS	MIN	FG	3FG	FT	O-D-T	PF	A	TO	B	S	TP
Nov. 7	MISSISSIPPI COLLEGE	1-0	20	6-9	2-3	1-1	1-1-2	1	3	6	-	3	15
Nov. 14	at #23 Texas Tech	2-0	25	3-8	0-2	1-2	1-0-1	2	6	1	-	2	7
Nov. 17	at UL-Lafayette	3-0	22	1-3	0-0	0-0	0-2-2	2	3	2	-	1	2
Nov. 21	ULM	4-1	26	1-6	0-1	4-4	0-6-6	1	3	3	-	1	6
Nov. 23	at Alabama A&M	5-2	30	3-6	1-2	0-0	0-2-2	1	5	2	-	1	7
Nov. 25	at Samford	6-3	28	0-2	0-1	0-0	0-1-1	4	5	2	-	2	-
Nov. 26	vs. Tennessee-Southern	7-4	20	2-5	0-1	0-2	2-4-6	-	8	-	-	4	4
Dec. 2	SOUTHERN	8-5	27	1-7	0-2	1-2	0-3-3	2	2	4	-	2	3
Dec. 10	at Wyoming	9-6	27	1-6	1-4	0-0	0-2-2	1	5	-	-	1	3
Dec. 14	STEPHEN F. AUSTIN	10-7	28	6-11	1-1	0-0	1-1-2	1	2	2	-	-	13
Dec. 17	at UTEP*	11-8	12	0-5	0-3	0-0	0-0-0	1	2	3	-	1	-
Dec. 21	JARVIS CHRISTIAN	12-9	28	5-8	0-1	3-4	0-4-4	3	12	5	-	4	13
Dec. 29	UTSA*	13-10	33	3-7	0-1	3-4	2-1-3	2	7	-	-	-	9
Dec. 31	at Charlotte*	14-11	27	1-2	1-2	0-0	0-7-7	-	3	1	-	-	3
Jan. 5	at Rice*	15-12	21	1-2	0-0	2-2	0-3-3	3	3	3	-	-	4
Jan. 7	UTEP*	16-13	10	0-1	0-0	0-0	0-0-0	2	2	3	-	1	-
Jan. 11	at North Texas*	17-14	10	0-1	0-0	0-0	0-0-0	1	-	1	-	-	-
Jan. 14	UAB*	18-15	12	1-2	0-0	2-2	0-2-2	2	1	2	-	-	4
Jan. 19	WKU*	19-15	35	5-11	1-3	0-1	1-2-3	2	6	-	-	2	11
Jan. 21	MIDDLE TENNESSEE*	20-15	23	1-2	0-1	1-1	0-0-0	-	1	3	-	-	3
Jan. 26	at UAB*	21-15	21	3-8	2-3	1-2	2-1-3	2	1	2	-	-	9
Jan. 28	at UTSA*	22-15	11	0-3	0-2	0-0	0-2-2	-	1	-	-	1	-
Feb. 2	RICE*	23-16	24	2-6	2-3	0-0	0-2-2	4	1	2	-	-	6
Feb. 9	at FIU*												
Feb. 11	at Florida Atlantic*												
Feb. 16	NORTH TEXAS*												
Feb. 18	CHARLOTTE*												
Feb. 23	at WKU*												
Feb. 25	at Middle Tennessee*												
March 2	FIU*												
March 4	FLORIDA ATLANTIC*												



## CAREER STATS

YEAR	GP	GS	MIN	AVG.	FG	FGA	PCT.	3FG	3FGA	PCT.	FT	FTA	PCT.	Rebounds			AVG	PF	FO	A	TO	BLK	STL	PTS	AVG
														OFF	DEF	TOTAL									
2022-23	23	16	522	22.7	46	121	38%	11	36	31%	19	27	70%	10	46	56	2.4	37	0	82	47	0	26	122	5.3
TOTAL	23	16	522	22.7	46	121	38%	11	36	31%	19	27	70%	10	46	56	2.4	37	0	82	47	0	26	122	5.3



PIERRE  
**GENESTE, JR. 34**  
FRESHMAN / FORWARD  
6-11 / 215 / PORT-AU-PRINCE, HAITI  
HERITAGE CHRISTIAN

## CAREER HIGHS

### Points

9 vs. UT Southern, 11/26/22

### Field Goals

2 two times (last vs. Southern, 12/2/22)

### Field Goal Attempts

3 vs. UT Southern, 11/26/22

### 3-Point Field Goals

### 3-Point Field Goal Attempts

### Rebounds

7 vs. UT Southern, 11/26/22

### Assists

### Blocks

1 two times (last at Wyoming, 12/10/22)

### Steals

### Minutes

15 vs. UT Southern, 11/26/22

## SEASON HIGHS

### Points

9 vs. UT Southern, 11/26/22

### Field Goals

2 two times (last vs. Southern, 12/2/22)

### Field Goal Attempts

3 vs. UT Southern, 11/26/22

### 3-Point Field Goals

### 3-Point Field Goal Attempts

### Rebounds

7 vs. UT Southern, 11/26/22

### Assists

### Blocks

1 two times (last at Wyoming, 12/10/22)

### Steals

### Minutes

15 vs. UT Southern, 11/26/22



## GAME-BY-GAME STATS

DATE	OPPONENT	GP-GS	MIN	FG	3FG	FT	O-D-T	PF	A	TO	B	S	TP
Nov. 7	MISSISSIPPI COLLEGE	1-0	3	0-0	0-0	0-0	0-0-0	-	-	-	-	-	-
Nov. 14	at #23 Texas Tech				DNP								
Nov. 17	at UL-Lafayette				DNP								
Nov. 21	ULM	2-0	8	0-0	0-0	0-0	2-2-4	-	-	-	-	-	-
Nov. 23	at Alabama A&M	3-0	4	1-1	0-0	0-0	0-0-0	1	-	-	-	-	2
Nov. 25	at Samford	4-0	3	0-0	0-0	0-0	0-1-1	-	-	-	-	-	-
Nov. 26	vs. Tennessee-Southern	5-0	15	2-3	0-0	5-9	4-3-7	3	-	2	1	-	9
Dec. 2	SOUTHERN	6-0	4	2-2	0-0	0-0	0-0-0	1	-	1	-	-	4
Dec. 10	at Wyoming	7-0	3	1-1	0-0	0-0	0-0-0	-	-	-	1	-	2
Dec. 14	STEPHEN F. AUSTIN				DNP								
Dec. 17	at UTEP*				DNP								
Dec. 21	JARVIS CHRISTIAN				DNP								
Dec. 29	UTSA*				DNP								
Dec. 31	at Charlotte*				DNP								
Jan. 5	at Rice*				DNP								
Jan. 7	UTEP*				DNP								
Jan. 11	at North Texas*				DNP								
Jan. 14	UAB*				DNP								
Jan. 19	WKU*				DNP								
Jan. 21	MIDDLE TENNESSEE*				DNP								
Jan. 26	at UAB*				DNP								
Jan. 28	at UTSA*				DNP								
Feb. 2	RICE*				DNP								
Feb. 9	at FIU*												
Feb. 11	at Florida Atlantic*												
Feb. 16	NORTH TEXAS*												
Feb. 18	CHARLOTTE*												
Feb. 23	at WKU*												
Feb. 25	at Middle Tennessee*												
March 2	FIU*												
March 4	FLORIDA ATLANTIC*												

## CAREER STATS

YEAR	GP	GS	MIN	AVG.	FG	FGA	PCT.	3FG	3FGA	PCT.	FT	FTA	PCT.	Rebounds			AVG	PF	FO	A	TO	BLK	STL	PTS	AVG
														OFF	DEF	TOTAL									
2022-23	7	0	40	5.7	6	7	86%	0	0	0%	5	9	56%	6	6	12	1.7	6	0	0	3	2	0	17	2.4
TOTAL	7	0	40	5.7	6	7	86%	0	0	0%	5	9	56%	6	6	12	1.7	6	0	0	3	2	0	17	2.4



**KENNY HUNTER**  
 SOPHOMORE / FORWARD  
 6-10 / 235 / SHREVEPORT, LA.  
 HUNTINGTON HS

**1**

**CAREER HIGHS**

**Points**  
 18 at Rice, 1/5/23

**Field Goals**  
 9 at Rice, 1/5/23

**Field Goal Attempts**  
 11 vs. Our Lady of the Lake, 3/3/21

**3-Point Field Goals**  
 1 vs. Our Lady of the Lake, 3/3/21

**3-Point Field Goal Attempts**  
 1 vs. Our Lady of the Lake, 3/3/21

**Rebounds**  
 12 vs. Marshall, 12/30/21

**Assists**  
 1 nine times (last at UAB, 1/26/23)

**Blocks**  
 4 vs. UTEP, 1/7/23

**Steals**  
 2 three times (last vs. Rice, 2/2/23)

**Minutes**  
 36 at UAB, 1/26/23

**SEASON HIGHS**

**Points**  
 18 at Rice, 1/5/23

**Field Goals**  
 9 at Rice, 1/5/23

**Field Goal Attempts**  
 10 at Rice, 1/5/23

**3-Point Field Goals**  
 -----

**3-Point Field Goal Attempts**  
 -----

**Rebounds**  
 8 two times (last at Rice, 1/5/23)

**Assists**  
 1 five times (last at UAB, 1/26/23)

**Blocks**  
 4 vs. UTEP, 1/7/23

**Steals**  
 2 three times (last vs. Rice, 2/2/23)

**Minutes**  
 36 at UAB, 1/26/23

**GAME-BY-GAME STATS**

DATE	OPPONENT	GP-GS	MIN	FG	3FG	FT	O-D-T	PF	A	TO	B	S	TP
Nov. 7	MISSISSIPPI COLLEGE	1-0	8	1-2	0-0	0-0	1-1-2	3	1	1	-	-	2
Nov. 14	at #23 Texas Tech	2-0	21	4-4	0-0	2-3	0-2-2	-	-	-	1	2	10
Nov. 17	at UL-Lafayette	3-0	8	1-2	0-0	0-0	0-1-1	2	-	-	-	-	2
Nov. 21	ULM	4-0	18	4-6	0-0	2-2	3-4-7	-	-	1	-	-	10
Nov. 23	at Alabama A&M	5-0	15	1-4	0-0	0-0	2-5-7	2	1	2	1	-	2
Nov. 25	at Samford	6-0	28	3-6	0-0	0-0	2-2-4	3	-	1	-	-	6
Nov. 26	vs. Tennessee-Southern	7-0	10	1-1	0-0	0-0	0-3-3	4	-	-	-	1	2
Dec. 2	SOUTHERN	8-0	21	1-1	0-0	0-0	3-4-7	2	-	1	2	1	2
Dec. 10	at Wyoming	9-0	13	3-4	0-0	0-0	2-2-4	2	-	-	-	-	6
Dec. 14	STEPHEN F. AUSTIN	10-0	22	8-9	0-0	0-0	3-2-5	3	-	1	-	-	16
Dec. 17	at UTEP*	11-0	11	1-2	0-0	0-0	0-2-2	2	-	1	-	-	2
Dec. 21	JARVIS CHRISTIAN	12-0	22	3-5	0-0	3-5	4-2-6	1	-	1	1	1	9
Dec. 29	UTSA*	13-0	17	3-3	0-0	1-2	3-5-8	3	1	-	-	2	7
Dec. 31	at Charlotte*	14-0	3	0-0	0-0	0-0	0-0-0	-	-	-	-	-	-
Jan. 5	at Rice*	15-0	29	9-10	0-0	0-2	3-5-8	2	-	-	-	1	18
Jan. 7	UTEP*	16-0	29	1-4	0-0	1-2	2-4-6	3	-	1	4	1	3
Jan. 11	at North Texas*	17-0	26	2-5	0-0	0-0	2-1-3	3	-	1	-	-	4
Jan. 14	UAB*	18-0	14	0-1	0-0	0-0	0-1-1	5	-	-	-	-	-
Jan. 19	WKU*	19-1	26	5-8	0-0	0-0	3-2-5	1	1	1	1	-	10
Jan. 21	MIDDLE TENNESSEE*	20-2	19	2-5	0-0	0-0	2-4-6	1	-	-	-	-	4
Jan. 26	at UAB*	21-3	36	1-8	0-0	0-0	4-2-6	2	1	1	2	-	2
Jan. 28	at UTSA*	22-4	13	0-0	0-0	0-0	1-4-5	-	-	1	3	1	-
Feb. 2	RICE*	23-5	25	4-5	0-0	0-0	1-5-6	2	-	1	2	2	8
Feb. 9	at FIU*												
Feb. 11	at Florida Atlantic*												
Feb. 16	NORTH TEXAS*												
Feb. 18	CHARLOTTE*												
Feb. 23	at WKU*												
Feb. 25	at Middle Tennessee*												
March 2	FIU*												
March 4	FLORIDA ATLANTIC*												



**CAREER STATS**

YEAR	GP	GS	MIN	AVG.	FG	FGA	PCT.	3FG	3FGA	PCT.	FT	FTA	PCT.	OFF	DEF	TOTAL	AVG	PF	FO	A	TO	BLK	STL	PTS	AVG
2022-23	23	5	435	18.9	58	95	61%	0	0	0%	9	16	56%	41	63	104	4.5	46	1	5	15	17	12	125	5.4
2021-22	34	1	371	10.9	54	87	62%	0	0	0%	14	21	67%	48	51	99	2.9	56	0	6	24	16	4	122	3.6
2020-21	10	0	34	3.4	8	17	47%	1	1	100%	0	2	0%	9	3	12	1.2	4	0	0	4	5	0	17	1.7
<b>TOTAL</b>	<b>67</b>	<b>6</b>	<b>841</b>	<b>12.5</b>	<b>120</b>	<b>199</b>	<b>60%</b>	<b>1</b>	<b>1</b>	<b>100%</b>	<b>23</b>	<b>39</b>	<b>59%</b>	<b>98</b>	<b>117</b>	<b>215</b>	<b>3.2</b>	<b>106</b>	<b>1</b>	<b>11</b>	<b>43</b>	<b>38</b>	<b>16</b>	<b>264</b>	<b>3.9</b>





**DRAVON MANGUM**  
 REDSHIRT SENIOR / FORWARD  
 6-8 / 205 / ROXBORO, N.C.  
 RADFORD

**2**

## CAREER HIGHS

**Points**  
 22 vs. Jarvis Christian, 12/21/22  
**Field Goals**  
 7 two times (last at Charlotte, 12/31/22)  
**Field Goal Attempts**  
 14 at Charlotte, 12/31/22  
**3-Point Field Goals**  
 5 vs. Jarvis Christian, 12/21/22  
**3-Point Field Goal Attempts**  
 8 two times (last vs. Jarvis Christian, 12/21/22)  
**Rebounds**  
 10 three times (last vs. NC A&T, 3/2/22)  
**Assists**  
 3 three times (last at Furman, 11/19/21)  
**Blocks**  
 3 at Wake Forest, 12/6/18  
**Steals**  
 3 vs. North Carolina A&T, 3/2/22  
**Minutes**  
 32 vs. WKU, 1/19/23

## SEASON HIGHS

**Points**  
 22 vs. Jarvis Christian, 12/21/22  
**Field Goals**  
 7 at Charlotte, 12/31/22  
**Field Goal Attempts**  
 14 at Charlotte, 12/31/22  
**3-Point Field Goals**  
 5 vs. Jarvis Christian, 12/21/22  
**3-Point Field Goal Attempts**  
 8 vs. Jarvis Christian, 12/21/22  
**Rebounds**  
 9 vs. WKU, 1/19/23  
**Assists**  
 2 two times (last vs. Southern, 12/2/22)  
**Blocks**  
 1 two times (last at North Texas, 1/11/23)  
**Steals**  
 2 two times (last vs. Rice, 2/2/23)  
**Minutes**  
 32 vs. WKU, 1/19/23

## GAME-BY-GAME STATS

DATE	OPPONENT	GP-GS	MIN	FG	3FG	FT	O-D-T	PF	A	TO	B	S	TP
Nov. 7	MISSISSIPPI COLLEGE	1-1	13	0-4	0-4	0-0	2-2-4	1	1	-	-	-	-
Nov. 14	at #23 Texas Tech	2-1	7	0-0	0-0	0-0	0-0-0	1	-	1	-	-	-
Nov. 17	at UL-Lafayette	3-1	13	3-5	3-4	0-0	0-0-0	2	-	1	-	1	9
Nov. 21	ULM	4-2	12	4-5	1-2	0-1	0-0-0	2	-	-	1	-	9
Nov. 23	at Alabama A&M	5-2	12	1-3	1-3	0-0	1-1-2	1	-	2	-	-	3
Nov. 25	at Samford	DNP											
Nov. 26	vs. Tennessee-Southern	6-2	18	5-9	3-6	4-4	3-3-6	-	2	1	-	-	17
Dec. 2	SOUTHERN	7-3	19	3-4	2-2	3-4	1-4-5	3	2	1	-	1	11
Dec. 10	at Wyoming	8-3	14	2-4	1-3	0-0	0-0-0	2	-	2	-	-	5
Dec. 14	STEPHEN F. AUSTIN	9-3	13	0-3	0-2	0-0	1-0-1	-	-	-	-	-	-
Dec. 17	at UTEP*	10-3	26	0-3	0-2	4-4	2-5-7	4	-	3	-	1	4
Dec. 21	JARVIS CHRISTIAN	11-4	26	6-10	5-8	5-5	1-6-7	2	1	-	-	-	22
Dec. 29	UTSA*	12-4	21	5-10	4-7	1-2	2-1-3	1	-	2	-	1	15
Dec. 31	at Charlotte*	13-4	29	7-14	2-6	1-2	2-3-5	2	1	1	-	1	17
Jan. 5	at Rice*	14-5	29	2-8	1-7	4-4	0-5-5	1	2	-	-	1	9
Jan. 7	UTEP*	15-5	29	4-8	2-5	0-0	0-3-3	1	-	-	-	1	10
Jan. 11	at North Texas*	16-5	16	0-1	0-1	0-0	0-2-2	2	-	-	1	-	-
Jan. 14	UAB*	17-5	20	0-5	0-4	0-0	0-2-2	2	-	-	-	1	-
Jan. 19	WKU*	18-6	32	4-8	2-5	0-0	2-7-9	2	1	-	-	2	10
Jan. 21	MIDDLE TENNESSEE*	19-7	20	0-4	0-3	2-2	0-2-2	1	-	1	-	-	2
Jan. 26	at UAB*	20-8	20	2-6	1-3	0-0	2-4-6	3	1	1	-	-	5
Jan. 28	at UTSA*	21-9	21	1-4	0-3	0-0	1-2-3	1	1	1	-	1	2
Feb. 2	RICE*	22-10	29	5-7	3-5	2-2	2-3-5	1	1	2	-	2	15
Feb. 9	at FIU*												
Feb. 11	at Florida Atlantic*												
Feb. 16	NORTH TEXAS*												
Feb. 18	CHARLOTTE*												
Feb. 23	at WKU*												
Feb. 25	at Middle Tennessee*												
March 2	FIU*												
March 4	FLORIDA ATLANTIC*												



## CAREER STATS

YEAR	GP	GS	MIN	AVG.	FG	FGA	PCT.	3FG	3FGA	PCT.	FT	FTA	PCT.	Rebounds			AVG	PF	FO	A	TO	BLK	STL	PTS	AVG
														OFF	DEF	TOTAL									
2022-23	22	10	439	19.9	54	125	43%	31	85	37%	26	30	87%	22	55	77	3.5	35	0	13	19	2	13	165	7.5
2021-22**	29	14	627	21.6	70	172	41%	34	104	33%	33	44	75%	34	70	104	3.6	45	0	25	34	6	15	207	7.1
2020-21**	26	22	700	26.9	77	190	41%	34	106	32%	56	74	76%	36	71	107	4.1	45	2	16	46	4	11	244	9.4
2019-20	redshirted																								
2018-19*	29	13	560	19.3	43	117	37%	16	59	27%	38	60	63%	24	51	75	2.6	58	3	12	35	15	10	140	4.8
TOTAL	106	59	2325	21.9	244	604	40%	115	354	33%	153	208	74%	116	247	363	3.4	183	5	66	134	27	49	756	7.1

\*\* at Radford \* at Charlotte



# BEN PONDER 10

SOPHOMORE / GUARD  
6-3 / 200 / SHREVEPORT, LA.  
CALVARY BAPTIST ACADEMY

## CAREER HIGHS

**Points**  
5 two times (last vs. Jarvis Christian, 12/21/22)  
**Field Goals**  
2 two times (last vs. Jarvis Christian, 12/21/22)  
**Field Goal Attempts**  
6 vs. Jarvis Christian, 12/21/22  
**3-Point Field Goals**  
1 three times (last vs. Jarvis Christian, 12/21/22)  
**3-Point Field Goal Attempts**  
5 vs. Jarvis Christian, 12/21/22  
**Rebounds**  
3 vs. Jarvis Christian, 12/21/22  
**Assists**  
-----  
**Blocks**  
-----  
**Steals**  
-----  
**Minutes**  
13 two times (last vs. Jarvis Christian, 12/21/22)

## SEASON HIGHS

**Points**  
5 two times (last vs. Jarvis Christian, 12/21/22)  
**Field Goals**  
2 two times (last vs. Jarvis Christian, 12/21/22)  
**Field Goal Attempts**  
6 vs. Jarvis Christian, 12/21/22  
**3-Point Field Goals**  
1 two times (last vs. Jarvis Christian, 12/21/22)  
**3-Point Field Goal Attempts**  
5 vs. Jarvis Christian, 12/21/22  
**Rebounds**  
3 vs. Jarvis Christian, 12/21/22  
**Assists**  
-----  
**Blocks**  
-----  
**Steals**  
-----  
**Minutes**  
13 two times (last vs. Jarvis Christian, 12/21/22)

## GAME-BY-GAME STATS

DATE	OPPONENT	GP-GS	MIN	FG	3FG	FT	O-D-T	PF	A	TO	B	S	TP
Nov. 7	MISSISSIPPI COLLEGE												
Nov. 14	at #23 Texas Tech												
Nov. 17	at UL-Lafayette												
Nov. 21	ULM												
Nov. 23	at Alabama A&M												
Nov. 25	at Samford												
Nov. 26	vs. Tennessee-Southern	1-0	13	2-4	1-3	0-0	0-0-0	-	-	1	-	-	5
Dec. 2	SOUTHERN												
Dec. 10	at Wyoming												
Dec. 14	STEPHEN F. AUSTIN												
Dec. 17	at UTEP*												
Dec. 21	JARVIS CHRISTIAN	2-0	13	2-6	1-5	0-0	2-1-3	1	-	-	-	-	5
Dec. 29	UTSA*												
Dec. 31	at Charlotte*												
Jan. 5	at Rice*												
Jan. 7	UTEP*												
Jan. 11	at North Texas*												
Jan. 14	UAB*												
Jan. 19	WKU*												
Jan. 21	MIDDLE TENNESSEE*												
Jan. 26	at UAB*												
Jan. 28	at UTSA*												
Feb. 2	RICE*												
Feb. 9	at FIU*												
Feb. 11	at Florida Atlantic*												
Feb. 16	NORTH TEXAS*												
Feb. 18	CHARLOTTE*												
Feb. 23	at WKU*												
Feb. 25	at Middle Tennessee*												
March 2	FIU*												
March 4	FLORIDA ATLANTIC*												



## CAREER STATS

YEAR	GP	GS	MIN	AVG.	FG	FGA	PCT.	3FG	3FGA	PCT.	FT	FTA	PCT.	Rebounds			AVG	PF	FO	A	TO	BLK	STL	PTS	AVG
														OFF	DEF	TOTAL									
2022-23	2	0	26	13.1	4	10	40%	2	8	25%	0	0	0%	2	1	3	1.5	1	0	0	1	0	0	10	5.0
2021-22	8	0	18	2.3	3	7	43%	1	4	25%	0	0	0%	0	1	1	0.1	0	0	0	2	0	0	7	0.9
TOTAL	10	0	45	4.5	7	17	41%	3	12	25%	0	0	0%	2	2	4	0.4	1	0	0	3	0	0	17	1.7



# KALEB STEWART

SOPHOMORE / GUARD  
6-3 / 185 / HOUSTON, TEXAS  
ATASCOCITA HS

4

## CAREER HIGHS

**Points**  
17 vs. Rice, 2/2/23  
**Field Goals**  
6 vs. Rice, 2/2/23  
**Field Goal Attempts**  
15 vs. Rice, 2/2/23  
**3-Point Field Goals**  
5 vs. Rice, 2/2/23  
**3-Point Field Goal Attempts**  
11 vs. Rice, 2/2/23  
**Rebounds**  
4 vs. Jarvis Christian, 11/15/21  
**Assists**  
4 vs. UTSA, 2/19/22  
**Blocks**  
-----  
**Steals**  
2 vs. Jackson State, 11/12/21  
**Minutes**  
29 vs. Rice, 2/2/23

## SEASON HIGHS

**Points**  
17 vs. Rice, 2/2/23  
**Field Goals**  
6 vs. Rice, 2/2/23  
**Field Goal Attempts**  
15 vs. Rice, 2/2/23  
**3-Point Field Goals**  
5 vs. Rice, 2/2/23  
**3-Point Field Goal Attempts**  
11 vs. Rice, 2/2/23  
**Rebounds**  
2 vs. Rice, 2/2/23  
**Assists**  
2 two times (last at UTSA, 1/28/23)  
**Blocks**  
-----  
**Steals**  
1 vs. Mississippi College, 11/7/22  
**Minutes**  
29 vs. Rice, 2/2/23

## GAME-BY-GAME STATS

DATE	OPPONENT	GP-GS	MIN	FG	3FG	FT	O-D-T	PF	A	TO	B	S	TP
Nov. 7	MISSISSIPPI COLLEGE	1-1	20	2-6	0-4	0-0	1-0-1	-	2	-	-	1	4
Nov. 14	at #23 Texas Tech	2-1	10	1-2	1-2	0-0	0-1-1	1	-	-	-	-	3
Nov. 17	at UL-Lafayette	3-1	11	2-3	2-2	0-0	0-1-1	-	-	-	-	-	6
Nov. 21	ULM				DNP								
Nov. 23	at Alabama A&M				DNP								
Nov. 25	at Samford				DNP								
Nov. 26	vs. Tennessee-Southern				DNP								
Dec. 2	SOUTHERN				DNP								
Dec. 10	at Wyoming	4-1	13	0-1	0-1	0-0	0-0-0	3	-	1	-	-	-
Dec. 14	STEPHEN F. AUSTIN				DNP								
Dec. 17	at UTEP*	5-1	5	0-1	0-1	0-0	0-0-0	-	-	1	-	-	-
Dec. 21	JARVIS CHRISTIAN				DNP								
Dec. 29	UTSA*				DNP								
Dec. 31	at Charlotte*				DNP								
Jan. 5	at Rice*	6-1	3	0-1	0-1	0-0	0-0-0	2	-	-	-	-	-
Jan. 7	UTEP*				DNP								
Jan. 11	at North Texas*				DNP								
Jan. 14	UAB*				DNP								
Jan. 19	WKU*				DNP								
Jan. 21	MIDDLE TENNESSEE*	7-1	1	0-0	0-0	0-0	0-0-0	-	-	-	-	-	-
Jan. 26	at UAB*				DNP								
Jan. 28	at UTSA*	8-1	27	4-9	1-5	0-0	0-1-1	1	2	1	-	-	9
Feb. 2	RICE*	9-1	29	6-15	5-11	0-0	0-2-2	1	-	1	-	-	17
Feb. 9	at FIU*												
Feb. 11	at Florida Atlantic*												
Feb. 16	NORTH TEXAS*												
Feb. 18	CHARLOTTE*												
Feb. 23	at WKU*												
Feb. 25	at Middle Tennessee*												
March 2	FIU*												
March 4	FLORIDA ATLANTIC*												



## CAREER STATS

YEAR	GP	GS	MIN	AVG.	FG	FGA	PCT.	3FG	3FGA	PCT.	FT	FTA	PCT.	Rebounds			AVG	PF	FO	A	TO	BLK	STL	PTS	AVG
														OFF	DEF	TOTAL									
2022-23	9	1	119	13.3	15	38	40%	9	27	33%	0	0	0%	1	5	6	0.7	8	0	4	4	0	1	39	4.3
2021-22	31	0	328	10.6	37	94	39%	15	53	28%	9	9	100%	2	13	15	0.5	12	0	23	11	0	9	98	3.2
TOTAL	40	1	446	11.2	52	132	39%	24	80	30%	9	9	100%	3	18	21	0.5	20	0	27	15	0	10	137	3.4





COBE  
**WILLIAMS** **24**  
JUNIOR / GUARD  
6-0 / 180 / DALLAS, TEXAS  
KIMBALL HS

## CAREER HIGHS

### Points

27 vs. UAB, 1/14/23

### Field Goals

9 three times (last vs. Southern, 12/2/22)

### Field Goal Attempts

18 two times (last at Charlotte, 12/31/22)

### 3-Point Field Goals

5 two times (last vs. Old Dominion, 3/2/22)

### 3-Point Field Goal Attempts

9 two times (last at Wyoming, 12/10/22)

### Rebounds

9 at WKU, 2/27/20

### Assists

11 vs. Stephen F. Austin, 12/14/22

### Blocks

2 four times (last at Rice, 1/5/23)

### Steals

5 two times (last at UTEP, 12/17/22)

### Minutes

41 at Rice, 1/5/23

## SEASON HIGHS

### Points

27 vs. UAB, 1/14/23

### Field Goals

9 two times (last vs. Southern, 12/2/22)

### Field Goal Attempts

18 at Charlotte, 12/31/22

### 3-Point Field Goals

4 at Samford, 11/25/22

### 3-Point Field Goal Attempts

9 at Wyoming, 12/10/22

### Rebounds

8 vs. UAB, 1/14/23

### Assists

11 vs. Stephen F. Austin, 12/14/22

### Blocks

2 two times (last at Rice, 1/5/23)

### Steals

5 two times (last at UTEP, 12/17/22)

### Minutes

41 at Rice, 1/5/23

## GAME-BY-GAME STATS

DATE	OPPONENT	GP-GS	MIN	FG	3FG	FT	O-D-T	PF	A	TO	B	S	TP
Nov. 7	MISSISSIPPI COLLEGE	1-0	25	5-7	2-4	4-6	0-4-4	3	4	2	-	4	16
Nov. 14	at #23 Texas Tech	2-1	23	5-11	3-7	3-3	0-2-2	3	2	4	-	2	16
Nov. 17	at UL-Lafayette	3-2	33	9-15	2-3	6-6	1-2-3	2	2	1	-	1	26
Nov. 21	ULM												
Nov. 23	at Alabama A&M	4-3	33	6-10	1-5	3-4	0-0-0	2	6	2	-	4	16
Nov. 25	at Samford	5-4	30	7-11	4-8	7-12	1-3-4	4	1	3	-	1	25
Nov. 26	vs. Tennessee-Southern	6-5	21	3-13	2-7	0-0	3-1-4	2	3	2	1	1	8
Dec. 2	SOUTHERN	7-6	36	9-16	1-5	2-3	1-6-7	3	6	-	2	4	21
Dec. 10	at Wyoming	8-7	30	3-12	2-9	2-2	0-1-1	2	5	2	-	1	10
Dec. 14	STEPHEN F. AUSTIN	9-8	40	7-16	2-6	7-9	0-1-1	3	11	9	1	5	23
Dec. 17	at UTEP*	10-9	37	5-16	0-6	8-11	3-2-5	5	2	4	-	5	18
Dec. 21	JARVIS CHRISTIAN												
Dec. 29	UTSA*	11-10	33	7-13	1-3	1-2	1-2-3	3	5	2	-	1	16
Dec. 31	at Charlotte*	12-11	35	8-18	3-5	2-4	0-2-2	3	2	2	-	3	21
Jan. 5	at Rice*	13-11	41	8-16	1-4	1-2	1-3-4	5	8	4	2	4	18
Jan. 7	UTEP*	14-12	36	6-16	2-7	3-4	0-1-1	4	4	6	1	2	17
Jan. 11	at North Texas*	15-13	37	4-14	1-5	8-9	0-3-3	3	5	2	-	-	17
Jan. 14	UAB*	16-14	36	8-16	3-8	8-10	0-8-8	2	5	3	1	-	27
Jan. 19	WKU*	17-15	40	7-15	3-8	3-3	0-2-2	2	3	5	-	1	20
Jan. 21	MIDDLE TENNESSEE*	18-16	34	8-16	0-4	6-6	0-1-1	3	-	5	-	-	22
Jan. 26	at UAB*	19-17	37	7-15	3-7	4-4	3-4-7	4	2	4	-	2	21
Jan. 28	at UTSA*	20-18	40	7-14	2-5	2-2	0-6-6	-	5	1	-	2	18
Feb. 2	RICE*	21-19	34	5-10	2-3	8-8	0-4-4	2	8	1	-	1	20
Feb. 9	at FIU*												
Feb. 11	at Florida Atlantic*												
Feb. 16	NORTH TEXAS*												
Feb. 18	CHARLOTTE*												
Feb. 23	at WKU*												
Feb. 25	at Middle Tennessee*												
March 2	FIU*												
March 4	FLORIDA ATLANTIC*												



## CAREER STATS

YEAR	GP	GS	MIN	AVG.	FG	FGA	PCT.	3FG	3FGA	PCT.	FT	FTA	PCT.	Rebounds			AVG	PF	FO	A	TO	BLK	STL	PTS	AVG
														OFF	DEF	TOTAL									
2022-23	21	19	712	33.9	134	290	46%	40	119	34%	88	110	80%	14	58	72	3.4	60	2	89	64	8	44	396	18.9
2021-22	34	34	1024	30.1	127	320	40%	46	145	32%	85	113	75%	17	103	120	3.5	69	1	103	76	3	42	385	11.3
2020-21	31	26	820	26.5	89	201	44%	30	90	33%	59	79	75%	9	86	95	3.1	62	1	84	58	7	34	267	8.6
2019-20	29	0	436	15.0	47	118	40%	12	48	25%	19	27	70%	9	55	64	2.2	51	0	32	30	0	18	125	4.3
TOTAL	115	79	2995	26.0	397	929	43%	128	402	32%	251	329	76%	49	302	351	3.1	242	4	308	228	18	138	1173	10.2





TERRAN  
WILLIAMS

SOPHOMORE / GUARD  
6-5 / 195 / MARIANNA, ARK.  
MARIANNA LEE HS

5

CAREER HIGHS

- Points**  
20 at Alabama A&M, 11/23/22
- Field Goals**  
6 at Alabama A&M, 11/23/22
- Field Goal Attempts**  
11 vs. Jarvis Christian, 12/21/22
- 3-Point Field Goals**  
6 at Alabama A&M, 11/23/22
- 3-Point Field Goal Attempts**  
9 vs. Jarvis Christian, 12/21/22
- Rebounds**  
7 two times (last vs. Middle Tennessee, 1/21/23)
- Assists**  
2 vs. Crowley's Ridge, 12/22/21
- Blocks**  
1 at Wyoming, 12/10/22
- Steals**  
1 four times (last vs. Rice, 2/2/23)
- Minutes**  
24 vs. Crowley's Ridge, 12/22/21

SEASON HIGHS

- Points**  
20 at Alabama A&M, 11/23/22
- Field Goals**  
6 at Alabama A&M, 11/23/22
- Field Goal Attempts**  
11 vs. Jarvis Christian, 12/21/22
- 3-Point Field Goals**  
6 at Alabama A&M, 11/23/22
- 3-Point Field Goal Attempts**  
9 vs. Jarvis Christian, 12/21/22
- Rebounds**  
7 vs. Middle Tennessee, 1/21/23
- Assists**  
1 seven times (last vs. UAB, 1/14/23)
- Blocks**  
1 at Wyoming, 12/10/22
- Steals**  
1 four times (last vs. Rice, 2/2/23)
- Minutes**  
23 vs. ULM, 11/21/22

GAME-BY-GAME STATS

DATE	OPPONENT	GP-GS	MIN	FG	3FG	FT	O-D-T	PF	A	TO	B	S	TP
Nov. 7	MISSISSIPPI COLLEGE												
Nov. 14	at #23 Texas Tech												
Nov. 17	at UL-Lafayette	1-0	14	1-1	1-1	1-2	0-3-3	2	1	1	-	-	4
Nov. 21	ULM	2-0	23	2-5	2-5	4-5	2-2-4	-	1	1	-	-	10
Nov. 23	at Alabama A&M	3-0	16	6-8	6-7	2-3	0-2-2	4	-	-	-	-	20
Nov. 25	at Samford	4-0	13	2-5	1-3	0-1	2-2-4	1	-	-	-	-	5
Nov. 26	vs. Tennessee-Southern	5-0	18	1-3	0-2	0-0	1-3-4	1	-	-	-	1	2
Dec. 2	SOUTHERN	6-0	18	1-3	1-2	0-0	0-2-2	2	1	-	-	1	3
Dec. 10	at Wyoming	7-0	18	2-3	1-1	0-0	0-3-3	1	-	1	1	-	5
Dec. 14	STEPHEN F. AUSTIN	8-0	9	0-2	0-1	0-0	1-1-2	-	1	-	-	-	-
Dec. 17	at UTEP*	9-0	7	0-1	0-1	0-0	0-1-1	1	-	1	-	-	-
Dec. 21	JARVIS CHRISTIAN	10-0	22	5-11	3-9	2-2	1-2-3	2	1	1	-	1	15
Dec. 29	UTSA*	11-0	7	0-1	0-1	0-0	0-0-0	-	-	1	-	-	-
Dec. 31	at Charlotte*	12-0	14	0-1	0-1	1-2	2-2-4	1	-	-	-	-	1
Jan. 5	at Rice*	13-0	5	0-1	0-1	0-0	0-0-0	-	-	1	-	-	-
Jan. 7	UTEP*	14-0	12	0-1	0-1	1-2	1-0-1	1	1	1	-	-	1
Jan. 11	at North Texas*	15-0	15	0-1	0-0	3-3	1-2-3	3	-	-	-	-	3
Jan. 14	UAB*	16-0	19	1-3	1-2	2-2	1-3-4	3	1	1	-	-	5
Jan. 19	WKU*	17-0	13	2-5	2-4	0-0	0-0-0	-	-	1	-	-	6
Jan. 21	MIDDLE TENNESSEE*	18-0	22	2-4	2-4	0-0	1-6-7	2	-	1	-	-	6
Jan. 26	at UAB*	19-0	22	0-5	0-4	0-0	1-1-2	2	1	2	-	-	-
Jan. 28	at UTSA*	20-0	11	0-1	0-1	0-0	0-1-1	-	-	-	-	-	-
Feb. 2	RICE*	21-0	8	0-1	0-1	0-0	0-1-1	1	-	1	-	1	-
Feb. 9	at FIU*												
Feb. 11	at Florida Atlantic*												
Feb. 16	NORTH TEXAS*												
Feb. 18	CHARLOTTE*												
Feb. 23	at WKU*												
Feb. 25	at Middle Tennessee*												
March 2	FIU*												
March 4	FLORIDA ATLANTIC*												



CAREER STATS

YEAR	GP	GS	MIN	AVG.	FG	FGA	PCT.	3FG	3FGA	PCT.	FT	FTA	PCT.	Rebounds			AVG	PF	FO	A	TO	BLK	STL	PTS	AVG
														OFF	DEF	TOTAL									
2022-23	21	0	305	14.5	25	66	38%	20	52	39%	16	22	73%	14	37	51	2.4	27	0	8	14	1	4	86	4.1
2021-22	16	0	92	5.8	14	32	44%	8	24	33%	5	7	71%	2	12	14	0.9	9	0	3	4	0	0	41	2.6
TOTAL	37	0	397	10.7	39	98	40%	28	76	37%	21	29	72%	16	49	65	1.8	36	0	11	18	1	4	127	3.4



# KEASTON WILLIS

JUNIOR / GUARD  
6-3 / 190 / SULPHUR SPRINGS, TEXAS  
INCARNATE WORD



## CAREER HIGHS

**Points**  
34 vs. McMurry, 12/31/20

**Field Goals**  
11 at Central Arkansas, 12/18/19

**Field Goal Attempts**  
21 two times (last vs. McMurry, 12/31/20)

**3-Point Field Goals**  
8 vs. UTSA, 2/19/22

**3-Point Field Goal Attempts**  
15 vs. McNeese State, 2/19/20

**Rebounds**  
9 vs. McMurry, 12/31/20

**Assists**  
6 two times (last vs. NSU, 1/6/21)

**Blocks**  
2 vs. Southern, 12/2/22

**Steals**  
3 five times (last vs. SFA, 12/14/22)

**Minutes**  
44 vs. Abilene Christian, 3/7/20

## SEASON HIGHS

**Points**  
23 vs. UAB, 1/14/23

**Field Goals**  
6 four times (last vs. UAB, 1/14/23)

**Field Goal Attempts**  
16 vs. Southern, 12/2/22

**3-Point Field Goals**  
5 two times (last vs. UAB, 1/14/23)

**3-Point Field Goal Attempts**  
12 vs. UT Southern, 11/26/22

**Rebounds**  
8 two times (last vs. UT Southern, 11/26/22)

**Assists**  
5 vs. Jarvis Christian, 12/21/22

**Blocks**  
2 vs. Southern, 12/2/22

**Steals**  
3 vs. Stephen F. Austin, 12/14/22

**Minutes**  
43 at Rice, 1/5/23

## GAME-BY-GAME STATS

DATE	OPPONENT	GP-GS	MIN	FG	3FG	FT	O-D-T	PF	A	TO	B	S	TP
Nov. 7	MISSISSIPPI COLLEGE	1-1	33	6-13	4-10	4-4	0-2-2	1	3	-	-	-	20
Nov. 14	at #23 Texas Tech	2-2	36	2-9	2-4	3-3	1-6-7	2	1	3	-	1	9
Nov. 17	at UL-Lafayette	3-3	34	4-14	0-3	1-1	0-6-6	4	1	1	-	1	9
Nov. 21	ULM	4-4	28	4-11	3-8	2-2	1-3-4	2	-	3	-	-	13
Nov. 23	at Alabama A&M	5-5	30	3-11	3-9	2-2	2-6-8	-	1	3	-	1	11
Nov. 25	at Samford	6-6	31	3-12	3-9	8-10	0-3-3	4	2	4	-	-	17
Nov. 26	vs. Tennessee-Southern	7-7	24	5-13	5-12	2-2	1-7-8	-	-	-	-	1	17
Dec. 2	SOUTHERN	8-8	34	5-16	4-11	2-3	0-5-5	1	3	1	2	1	16
Dec. 10	at Wyoming	9-9	20	1-6	0-2	1-3	0-1-1	-	-	-	-	-	3
Dec. 14	STEPHEN F. AUSTIN	10-10	30	1-7	0-4	3-5	1-1-2	1	2	-	-	3	5
Dec. 17	at UTEP*	11-11	37	4-10	3-8	0-0	0-2-2	4	-	1	1	-	11
Dec. 21	JARVIS CHRISTIAN	12-12	29	4-11	2-8	0-0	0-3-3	3	5	1	1	-	10
Dec. 29	UTSA*	13-13	33	6-13	3-9	2-3	0-2-2	-	2	-	-	2	17
Dec. 31	at Charlotte*	14-14	35	3-9	2-6	1-2	0-0-0	1	2	3	-	1	9
Jan. 5	at Rice*	15-15	43	6-12	4-7	2-3	1-4-5	2	-	1	-	1	18
Jan. 7	UTEP*	16-16	28	3-8	2-4	2-2	0-3-3	2	1	1	-	2	10
Jan. 11	at North Texas*	17-17	37	5-6	3-4	0-0	0-5-5	1	-	-	-	-	13
Jan. 14	UAB*	18-18	40	6-10	5-8	6-7	1-1-2	1	3	1	-	-	23
Jan. 19	WKU*	19-19	24	3-6	3-6	0-0	0-3-3	-	1	1	-	-	9
Jan. 21	MIDDLE TENNESSEE*	20-20	32	3-10	1-7	0-0	0-1-1	-	1	1	-	2	7
Jan. 26	at UAB*	21-21	33	4-10	3-8	2-2	0-5-5	5	-	1	-	-	13
Jan. 28	at UTSA*	22-22	29	3-7	2-5	0-0	0-0-0	1	1	-	-	-	8
Feb. 2	RICE*												
Feb. 9	at FIU*												
Feb. 11	at Florida Atlantic*												
Feb. 16	NORTH TEXAS*												
Feb. 18	CHARLOTTE*												
Feb. 23	at WKU*												
Feb. 25	at Middle Tennessee*												
March 2	FIU*												
March 4	FLORIDA ATLANTIC*												



## CAREER STATS

YEAR	GP	GS	MIN	AVG.	FG	FGA	PCT.	3FG	3FGA	PCT.	FT	FTA	PCT.	Rebounds			AVG	PF	FO	A	TO	BLK	STL	PTS	AVG
														OFF	DEF	TOTAL									
2022-23	22	22	698	31.7	84	224	38%	57	152	38%	43	54	80%	8	69	77	3.5	35	1	29	26	4	16	268	12.2
2021-22	34	31	1014	29.8	142	349	41%	93	237	39%	36	51	71%	14	96	110	3.2	41	1	43	30	5	30	413	12.1
2020-21*	20	20	676	33.8	125	294	43%	41	112	37%	88	116	76%	10	80	90	4.5	39	0	42	52	1	24	379	19.0
2019-20*	31	27	956	30.8	133	358	37%	81	232	35%	65	85	77%	14	70	84	2.7	54	0	31	41	2	24	412	13.3
TOTAL	107	100	3344	31.3	484	1225	40%	272	733	37%	232	306	76%	46	315	361	3.4	169	2	145	149	12	94	1472	13.8

## 2022-23 BOX SCORES

LOUISIANA TECH 78, MISSISSIPPI COLLEGE 61  
GAME 1 • 11-7-22 • RUSTON, LA.

##	MC	FG	3FG	FT	REB	PF	TP	A	TO	B	S	Min
5	Smith	f	2-5	0-0	0-0	2-1	3	2	4	0	1	0 15
20	Clark	f	0-1	0-0	0-0	2-2	4	3	0	2	1	0 1 21
23	Reid	f	0-3	0-1	0-0	0-3	3	0	0	1	0	0 11
1	Miller	g	1-5	1-4	0-0	0-2	2	3	3	6	3	0 0 27
3	Thompson	g	11-18	5-7	3-4	2-2	4	30	1	2	0	3 37
24	McCrary		3-6	0-1	2-2	0-0	0	2	8	1	3	0 0 23
2	Johnson	0-0	0-0	0-0	0-2	1	0	0	1	0	0	0 5
15	Smith	5-7	0-0	2-2	2-1	3	2	12	1	10	1	1 25
14	Gross	0-5	0-5	2-2	0-1	1	0	2	1	1	1	0 22
13	Bates III	0-1	0-0	0-0	0-1	1	0	0	1	0	0	0 3
4	Williams	1-4	0-2	0-0	0-2	2	0	2	0	0	0	0 10
0	Franklin	0-0	0-0	0-0	0-0	0	0	0	0	0	0	0 1
Totals		23-54	6-18	9-10	10-23	33	17	61	11	22	2	5 200
		42.6	33.3	90.0								

FG's (1st Half: 10-25 40.0%; 2nd Half: 13-30 43.3%)  
3FG's (1st Half: 0-5 0.0%; 2nd Half: 6-15 40.0%)  
FT's (1st Half: 6-6 100.0%; 2nd Half: 3-4 75.0%)

##	LA Tech	FG	3FG	FT	REB	PF	TP	A	TO	B	S	Min
2	Mangum	f	0-4	0-4	0-0	2-2	4	1	0	1	0	0 13
14	Allen	f	4-6	0-0	1-2	2-3	5	2	9	0	0	0 25
22	Crawford	f	5-6	1-2	1-2	0-5	0	12	3	2	0	2 27
0	Willis	g	6-13	4-10	4-4	0-2	1	20	3	0	0	0 33
4	Stewart	g	2-6	0-4	0-0	1-0	1	4	2	0	0	1 20
13	Green	0-8	0-3	0-0	1-5	6	2	1	0	0	0	1 23
24	Williams	5-7	2-4	4-6	0-4	3	16	4	2	0	4	25
1	Hunter	1-2	0-0	0-0	1-1	2	3	2	1	1	0	0 8
20	Crawford	6-9	2-3	1-1	1-1	2	1	15	3	6	0	3 21
34	Geneste, Jr.	0-0	0-0	0-0	0-0	1	0	0	0	0	0	0 3
11	Bradford	0-1	0-0	0-0	1-0	1	0	0	0	3	0	0 3
Totals		29-62	9-29	11-16	11-22	33	15	78	15	13	0	11 200
		46.8	31.0	68.8								

FG's (1st Half: 15-33 45.5%; 2nd Half: 14-29 48.3%)  
3FG's (1st Half: 5-19 26.3%; 2nd Half: 4-11 36.4%)  
FT's (1st Half: 8-11 72.7%; 2nd Half: 3-4 75.0%)

Score by Periods	1st	2nd	Total
Mississippi College	26	35	61
Louisiana Tech	43	35	78

#23 TEXAS TECH 64, LOUISIANA TECH 55  
GAME 2 • 11-14-22 • LUBBOCK, TEXAS

##	TT	FG	3FG	FT	REB	PF	TP	A	TO	B	S	Min
0	Obanor	f	5-11	1-3	4-6	4-4	8	1	15	1	3	0 0 35
12	Batcho	f	3-6	0-0	3-5	1-6	7	3	9	0	2	6 0 29
2	Isaacs	g	3-6	2-4	2-3	0-2	2	1	10	4	4	0 0 25
20	Tyson	g	3-7	1-2	0-0	1-2	3	7	0	3	1	2 28
23	Harmon	g	6-8	1-3	2-3	0-5	5	1	15	6	1	2 4 36
5	Allen	0-1	0-1	0-0	0-3	0	0	2	1	2	1	1 22
24	Walton	2-5	1-3	0-0	0-2	2	5	1	1	0	1	0 12
22	Fisher	1-1	1-1	0-0	0-0	0	3	0	1	0	0	0 6
1	Washington	0-0	0-0	0-1	0-0	0	2	0	2	1	0	0 3
3	Williams	0-0	0-0	0-0	0-0	0	0	0	1	0	0	0 3
4	Jennings	0-1	0-1	0-0	0-0	0	0	0	0	0	0	0 1
Totals		23-46	7-18	11-18	7-28	35	13	64	16	20	11	8 200
		50.0	38.9	61.1								

FG's (1st Half: 11-24 45.8%; 2nd Half: 12-22 54.5%)  
3FG's (1st Half: 5-11 45.5%; 2nd Half: 2-7 28.6%)  
FT's (1st Half: 5-9 55.6%; 2nd Half: 6-9 66.7%)

##	LA Tech	FG	3FG	FT	REB	PF	TP	A	TO	B	S	Min
13	Green	f	1-9	0-5	0-0	1-5	6	3	2	0	2	0 0 23
14	Allen	f	1-1	0-0	0-0	0-1	1	4	2	0	0	0 17
22	Crawford	f	3-8	0-3	0-0	1-1	2	6	0	2	1	2 28
0	Willis	g	2-9	2-4	3-3	1-6	7	2	9	1	3	0 1 36
24	Williams	g	5-11	3-7	3-3	0-2	3	16	2	4	0	2 23
20	Crawford	3-8	0-2	1-2	1-0	1	2	7	6	1	0	2 25
1	Hunter	4-4	0-0	2-3	0-2	2	0	10	0	0	1	2 21
2	Mangum	0-0	0-0	0-0	0-0	1	0	0	0	1	0	0 7
11	Bradford	0-1	0-1	0-0	0-1	2	0	1	1	0	0	0 11
4	Stewart	1-2	1-2	0-0	0-1	1	3	0	0	0	0	0 9
Totals		20-53	6-24	9-11	6-20	26	20	55	10	15	2	9 200
		37.7	25.0	81.8								

FG's (1st Half: 9-24 37.5%; 2nd Half: 11-29 37.9%)  
3FG's (1st Half: 4-14 28.6%; 2nd Half: 2-10 20.0%)  
FT's (1st Half: 5-6 83.3%; 2nd Half: 4-5 80.0%)

Score by Periods	1st	2nd	Total
Louisiana Tech	27	28	55
#23 Texas Tech	32	32	64

UL-LAFAYETTE 94, LOUISIANA TECH 88  
GAME 3 • 11-17-21 • LAFAYETTE, LA.

##	ULL	FG	3FG	FT	REB	PF	TP	A	TO	B	S	Min
21	Brown	f	6-12	0-1	4-8	1-7	8	2	16	2	2	3 0 35
34	Lewis II	f	9-11	0-0	5-6	5-7	12	4	23	2	1	0 3 32
0	Fulks	g	3-6	0-2	0-4	1-2	3	2	6	7	3	0 0 28
13	Williams	g	4-8	0-3	8-8	2-2	4	3	16	3	3	0 0 23
22	Garnett	g	5-9	4-8	2-2	0-2	2	16	2	0	0	1 37
5	Dalcourt	4-7	4-5	0-0	1-0	1	3	12	1	1	1	0 16
1	Charles	1-3	0-2	0-0	0-2	0	2	0	2	0	0	0 10
35	Richards	0-0	0-0	0-0	0-1	1	0	0	0	0	0	0 3
2	Thomas	0-0	0-0	3-4	0-0	2	3	3	1	0	0	0 13
3	White	0-3	0-1	0-0	0-0	0	0	0	0	0	0	0 4
Totals		32-59	8-22	22-32	11-24	35	18	94	20	13	4	4 200
		54.2	36.4	68.8								

FG's (1st Half: 13-32 40.6%; 2nd Half: 19-27 70.4%)  
3FG's (1st Half: 5-13 38.5%; 2nd Half: 3-9 33.3%)  
FT's (1st Half: 4-9 44.4%; 2nd Half: 18-23 78.3%)

##	LA Tech	FG	3FG	FT	REB	PF	TP	A	TO	B	S	Min
13	Green	f	3-8	1-3	1-1	0-2	2	5	8	0	1	0 0 15
14	Allen	f	1-2	0-0	0-0	1-0	1	4	2	0	1	0 0 22
22	Crawford	f	7-9	0-0	4-4	1-0	1	4	18	1	0	0 4 23
0	Willis	g	4-14	0-3	1-1	0-6	6	4	9	1	0	1 34
24	Williams	g	9-15	2-3	6-6	1-2	3	26	2	1	0	1 33
20	Crawford	1-3	0-0	0-0	0-2	2	2	3	2	0	0	1 22
1	Hunter	1-2	0-0	0-0	0-1	1	2	2	0	0	0	0 8
2	Mangum	3-5	3-4	0-0	0-0	2	9	0	1	0	1	0 13
4	Stewart	2-3	2-2	0-0	0-1	1	0	6	0	0	0	0 11
11	Bradford	1-1	0-0	0-0	1-2	3	2	2	0	2	0	1 2
5	Williams	1-1	1-1	1-2	0-3	2	3	1	1	0	0	0 3
Totals		33-63	9-16	13-14	6-19	25	29	88	8	11	0	9 200
		52.4	56.3	93.9								

FG's (1st Half: 18-34 52.9%; 2nd Half: 15-29 51.7%)  
3FG's (1st Half: 4-9 44.4%; 2nd Half: 5-7 71.4%)  
FT's (1st Half: 2-2 100.0%; 2nd Half: 11-12 91.7%)

Score by Periods	1st	2nd	Total
Louisiana Tech	42	46	88
UL-Lafayette	35	59	94

LOUISIANA TECH 79, ULM 58  
GAME 4 • 11-21-22 • RUSTON, LA.

##	ULM	FG	3FG	FT	REB	PF	TP	A	TO	B	S	Min
4	Nika	f	2-10	1-4	0-0	0-1	1	4	5	1	3	1 3 27
13	Howell	f	0-2	0-0	1-2	1-6	7	1	1	3	1	0 0 30
0	Blackmon	g	4-8	2-4	0-1	0-0	4	10	6	3	0	1 37
10	Powell	g	1-1	0-0	3-4	1-0	2	5	1	0	1	2 19
11	Locure	g	7-20	4-10	0-1	2-4	6	18	2	4	0	4 35
2	Hancock	4-11	4-9	1-3	0-1	0	13	0	1	0	0	0 19
14	Bafutto	1-2	0-0	0-0	2-2	4	3	2	0	3	1	1 14
1	Gallion	1-1	0-0	2-3	0-0	0	2	4	1	4	0	1 19
Totals		20-55	11-27	7-14	9-16	25	17	58	14	19	3	12 200
		36.4	40.7	50.0								

FG's (1st Half: 8-27 29.6%; 2nd Half: 12-28 42.9%)  
3FG's (1st Half: 5-11 27.3%; 2nd Half: 8-16 50.0%)  
FT's (1st Half: 6-10 60.0%; 2nd Half: 1-4 25.0%)

##	LA Tech	FG	3FG	FT	REB	PF	TP	A	TO	B	S	Min
2	Mangum f	4-5	1-2	0-1	0-0-0	2	9	0	1	0	1	0 12
14	Allen f	0-0	0-0	0-0	1-2-3	1	0	0	1	0	1	0 12
22	Crawford f	6-14	0-2	5-5	3-5-8	2	17	4	3	0	2	32
0	Willis g	4-11	3-8	2-2	1-3-4	2	13	0	3	0	0	28
20	Crawford g	1-6	0-1	4-4	0-6-6	1	6	3	3	0	1	26
11	Bradford	1-4	0-2	0-0	1-0-1	0	2	5	5	0	2	20
1	Hunter	4-6	0-0	2-2	3-4-7	0	10	0	1	0	0	18
3	Bullock	5-6	2-3	0-0	0-3-3	2	12	2	3	0	1	22
5	Williams	2-5	2-5	4-5	2-2-4	0	10	1	1	0	0	23
34	Geneste, Jr.	0-0	0-0	0-0	2-2-4	0	0	0	0	0	0	8
Totals		27-57	8-13	17-19	13-29-42	10	79	15	20	1	6	200
		47.4	34.8	89.5								

## 2022-23 BOX SCORES

LOUISIANA TECH 91, UT SOUTHERN 47  
GAME 7 • 11-26-22 • BIRMINGHAM, ALA.

##	UTS	FG	3FG	FT	REB	PF	TP	A	TO	B	S	Min
1	Hudson	f	1-5	1-1	2-2	0-1-1	2	5	2	1	0	2 21
2	Brown	f	0-4	0-2	2-2	1-3-4	4	2	0	2	0	2 26
5	Sivley	g	2-4	0-2	0-0	1-3-4	2	4	0	3	0	2 26
13	Welch	g	1-5	1-4	0-0	0-0-0	3	3	0	1	0	0 14
55	Hanock	g	2-8	1-5	6-8	1-3-4	2	11	0	3	0	0 23
0	Ramirez	g	1-3	0-0	0-1	0-2-2	2	2	1	0	0	0 14
23	Wright	g	4-11	0-3	0-0	2-1-3	1	8	1	4	0	2 23
4	Greer	g	1-4	1-2	0-1	3-0-3	3	3	0	3	0	1 13
32	Tyson	g	0-4	0-3	0-0	0-1-1	2	0	0	1	0	1 9
10	Wilson	g	2-3	0-0	5-5	0-2-2	1	9	0	1	0	1 18
12	Griffin	g	0-5	0-5	0-0	0-2-2	0	0	1	1	1	1 13
42	Spurbeck	g	0-0	0-0	0-0	0-0-0	0	0	0	0	0	0 1
Totals		14-56	4-27	15-19	11-20-31	22	47	5	20	1	12	200
		25.0	14.8	78.9								

FG's (1st Half: 5-24 20.8%; 2nd Half: 9-32 28.1%)

3FG's (1st Half: 1-13 7.7%; 2nd Half: 3-14 21.4%)

FT's (1st Half: 12-13 92.3%; 2nd Half: 3-6 50.0%)

##	LA Tech	FG	3FG	FT	REB	PF	TP	A	TO	B	S	Min
14	Allen	f	1-3	0-0	4-4	6-3-9	0	6	0	1	0	0 16
22	Crawford	f	3-8	2-4	0-1	3-2-5	2	8	1	5	0	4 19
0	Willis	g	5-13	5-12	2-2	1-7-8	0	17	0	0	0	1 24
20	Crawford	g	2-5	0-1	0-2	2-4-6	0	4	8	0	0	4 20
24	Williams	g	3-13	2-7	0-0	3-1-4	2	8	3	2	1	1 21
1	Hunter	g	1-1	0-0	0-0	0-3-3	4	2	0	0	0	1 10
2	Mangum	g	5-9	3-6	4-4	3-3-6	0	17	2	1	0	0 18
3	Bullock	g	3-5	2-3	1-1	0-1-1	2	9	0	1	0	0 16
5	Williams	g	1-3	0-2	0-0	1-3-4	1	2	0	0	0	1 18
11	Bradford	g	2-2	0-0	0-0	0-3-3	4	4	4	3	0	0 11
34	Geneste, Jr.	g	2-3	0-0	5-9	4-3-7	3	9	0	2	1	0 15
10	Ponder	g	2-4	1-3	0-0	0-0-0	0	5	0	1	0	0 13
Totals		30-69	15-38	16-23	24-34-58	18	91	18	18	2	12	200
		43.5	39.5	69.6								

FG's (1st Half: 16-36 44.4%; 2nd Half: 14-33 42.4%)

3FG's (1st Half: 8-19 42.1%; 2nd Half: 7-19 36.8%)

FT's (1st Half: 6-12 50.0%; 2nd Half: 10-11 90.9%)

Score by Periods	1st	2nd	Total
Louisiana Tech	46	45	91
UT Southern	23	24	47

LOUISIANA TECH 74, SOUTHERN 59  
GAME 8 • 12-2-22 • RUSTON, LA.

##	Southern	FG	3FG	FT	REB	PF	TP	A	TO	B	S	Min
21	Ndumanya	f	5-7	0-0	0-0	2-2-4	1	10	0	0	0	0 23
3	Byrd	g	0-3	0-1	3-4	1-0-1	3	3	3	3	0	1 31
22	Whitley	g	6-16	4-8	0-0	1-4-5	3	16	2	2	1	1 27
23	Etienne	g	1-12	0-4	0-0	0-4-4	0	2	2	2	1	0 31
35	Lyons	g	4-10	0-2	6-7	1-8-9	1	14	3	2	0	3 33
0	Williams	g	1-2	0-1	0-0	0-1-1	0	2	1	0	0	0 12
14	Gardner	g	1-3	0-1	0-0	0-0-0	0	2	1	1	0	0 5
1	Wilkins	g	2-3	0-0	1-2	1-1-2	5	5	0	0	0	0 13
4	Rollins	g	0-1	0-1	0-0	0-1-1	0	0	0	0	0	0 1
5	Wilkins	g	0-0	0-0	0-0	0-2-2	1	0	0	2	0	0 4
11	Woods	g	1-3	0-0	0-0	0-0-0	0	2	1	1	0	0 6
2	Ewing	g	0-1	0-0	0-0	0-0-0	1	0	0	0	0	0 4
13	Allen	g	1-2	1-2	0-0	0-0-0	0	3	0	1	0	0 10
Totals		22-63	5-20	10-13	7-24-31	15	59	13	14	2	5	200
		34.9	25.0	76.9								

FG's (1st Half: 8-29 27.6%; 2nd Half: 14-34 41.2%)

3FG's (1st Half: 0-9 0.0%; 2nd Half: 5-11 45.5%)

FT's (1st Half: 4-5 80.0%; 2nd Half: 6-8 75.0%)

##	LA Tech	FG	3FG	FT	REB	PF	TP	A	TO	B	S	Min
2	Mangum	f	3-4	2-2	3-4	1-4-5	3	11	2	1	0	1 19
14	Allen	f	2-2	0-0	0-0	1-0-1	0	4	0	0	0	0 15
0	Willis	g	5-16	4-11	2-3	0-5-5	1	16	3	1	2	1 34
20	Crawford	g	1-7	0-2	1-2	0-3-3	2	3	2	4	0	2 27
24	Williams	g	9-16	1-5	2-3	1-6-7	3	21	6	0	2	4 36
1	Hunter	g	1-1	0-0	0-0	3-4-7	2	2	0	1	2	1 21
5	Williams	g	1-3	1-2	0-0	0-2-2	3	3	1	0	0	1 18
3	Bullock	g	4-7	1-3	1-2	0-8-8	0	10	2	3	2	0 22
11	Bradford	g	0-0	0-0	0-0	0-0-0	0	0	1	0	0	0 3
34	Geneste, Jr.	g	2-2	0-0	0-0	0-0-0	1	4	0	1	0	0 4
Totals		28-58	9-25	9-14	6-33-39	14	74	17	11	8	10	200
		48.3	36.0	64.3								

FG's (1st Half: 13-31 41.9%; 2nd Half: 15-27 55.6%)

3FG's (1st Half: 7-18 38.9%; 2nd Half: 2-7 28.6%)

FT's (1st Half: 4-6 66.7%; 2nd Half: 5-8 62.5%)

Score by Periods	1st	2nd	Total
Southern	20	39	59
Louisiana Tech	37	37	74

WYOMING 92, LOUISIANA TECH 65  
GAME 9 • 12-10-22 • LARAMIE, WYO.

##	UW	FG	3FG	FT	REB	PF	TP	A	TO	B	S	Min
10	Thompson	f	1-3	0-2	1-1	0-4-4	3	3	0	0	1	1 28
1	Wenzel	g	5-7	5-7	5-5	1-4-5	1	20	1	0	0	0 32
22	Foster	g	5-9	1-4	1-1	3-2-5	4	12	1	0	0	0 24
24	Maldonado	g	3-7	1-3	6-6	1-2-3	1	13	7	0	0	2 31
53	DuSelle	g	3-6	2-5	0-0	0-0-0	2	8	1	1	0	1 13
21	Reynolds	g	7-13	2-6	4-6	1-4-5	1	20	4	3	0	1 33
20	Anderson	g	1-2	1-1	0-0	0-2-2	1	3	5	0	0	0 14
15	Barnhart	g	1-2	0-1	0-0	0-1-1	1	2	0	0	1	0 7
25	Oden	g	3-7	2-6	3-4	0-3-3	1	11	1	0	0	0 18
Totals		29-56	14-35	20-23	9-25-34	15	92	20	5	2	5	200
		51.8	40.0	87.0								

FG's (1st Half: 14-25 56.0%; 2nd Half: 15-31 48.4%)

3FG's (1st Half: 7-16 43.8%; 2nd Half: 7-19 36.8%)

FT's (1st Half: 9-12 75.0%; 2nd Half: 11-11 100.0%)

##	LA Tech	FG	3FG	FT	REB	PF	TP	A	TO	B	S	Min
14	Allen	f	0-0	0-0	0-0	0-1-1	0	0	0	0	0	0 5
22	Crawford	f	2-7	1-2	1-1	3-3-6	2	6	1	3	0	0 20
0	Willis	g	1-6	0-2	1-3	0-1-1	0	3	0	0	0	0 20
20	Crawford	g	1-6	1-4	0-0	0-2-2	1	3	5	0	0	1 27
24	Williams	g	3-12	2-9	2-2	0-1-1	2	10	5	2	0	1 30
1	Hunter	g	3-4	0-0	0-0	2-2-4	2	6	0	0	0	0 13
3	Bullock	g	1-1	0-0	0-2	1-2-3	4	2	1	0	0	0 17
5	Williams	g	2-3	1-1	0-0	0-3-3	1	5	0	1	1	0 18
2	Mangum	g	2-4	1-3	0-0	0-0-0	2	5	0	2	0	0 14
13	Green	g	7-9	4-5	3-4	1-1-2	4	21	0	1	0	0 16
4	Stewart	g	0-1	0-1	0-0	0-0-0	3	0	0	1	0	0 13
11	Bradford	g	1-2	0-0	0-0	0-2-2	0	2	0	0	0	0 4
34	Geneste, Jr.	g	1-1	0-0	0-0	0-0-0	0	2	0	0	1	0 3
Totals		24-56	10-27	7-12	9-19-28	21	65	12	11	2	2	200
		42.9	37.0	58.3								

FG's (1st Half: 9-25 36.0%; 2nd Half: 15-31 48.4%)

3FG's (1st Half: 5-13 38.5%; 2nd Half: 5-14 35.7%)

FT's (1st Half: 1-4 25.0%; 2nd Half: 6-8 75.0%)

Score by Periods	1st	2nd	Total
Louisiana Tech	24	41	65
Wyoming	44	48	92

STEPHEN F. AUSTIN 80, LOUISIANA TECH 79<sup>OT</sup>  
GAME 10 • 12-14-22 • RUSTON, LA.

##	SFA	FG	3FG	FT	REB	PF	TP	A	TO	B	S	Min
22	Antwi	f	1-1	0-0	0-1	3-4-7	2	2	0	4	2	2 36
0	Hawkins	g	5-13	2-8	1-1	0-5-5	2	13	5	4	0	1 37
2	Ware	g	0-6	0-4	0-0	1-4-5	3	0	3	6	0	2 28
3	Hall	g	8-10	0-1	0-0	2-6-8	4	16	3	5	1	0 37
10	Jossell	g	5-11	5-11	0-0	1-1-2	4	15	5	3	0	0 36
13	Cajuste	g	5-9	3-4	3-3	1-1-2	3	16	2	5	0	1 25
4	Hayman	g	5-6	4-4	4-4	1-4-5	1	18	2	1	0	1 25
Totals		29-56	14-32	8-9	9-26-35	19	80	20	28	3	7	200
		51.8	43.8	88.9								

FG's (1st Half: 11-23 47.8%; 2nd Half: 15-29 51.7%; OT: 3-4 75.0%)

3FG's (1st Half: 6-14 42.9%; 2nd Half: 6-15 40.0%; OT: 2-3 66.7%)

FT's (1st Half: 4-4 100.0%; 2nd Half: 0-1 0.0%; OT: 4-4 100.0%)

##	LA Tech	FG	3FG	FT	REB	PF	TP	A	TO	B	S	Min
14	Allen	f	3-4	0-0	0-0	1-1-2	4	6	0	0	0	1





## 2022-23 BOX SCORES

LOUISIANA TECH 85, WKU 74<sup>OT</sup>  
GAME 19 • 1-19-23 • RUSTON, LA.

##	WKU	FG	3FG	FT	REB	PF	TP	A	TO	B	S	Min
3	Hamilton	f	4-8	3-7	0-0	0-4-4	2	11	2	2	0	1 33
33	Sharp	c	6-8	0-0	3-6	5-6-11	1	15	1	0	4	1 37
13	Akot	g	1-5	0-3	0-0	1-1-2	2	2	0	3	1	1 27
14	Frampton	g	3-10	3-10	2-2	1-3-4	1	11	2	1	0	0 34
20	McKnight	g	4-15	0-3	4-4	0-2-2	3	12	8	3	0	1 40
2	Rawls		2-7	1-1	2-2	0-5-5	0	7	2	2	0	0 23
24	Marshall		0-0	0-0	0-0	0-1-1	0	0	0	0	0	0 12
4	Lander		1-2	1-2	0-0	0-0-0	0	3	0	0	0	0 4
1	Diagne		1-2	1-2	0-0	0-0-0	0	3	1	0	0	0 5
11	Allen		4-6	2-3	0-0	0-0-0	0	10	0	0	0	0 10
Totals		26-63	11-31	11-14	9-24	33	9	74	16	11	5	4 200
		41.3	35.5	78.6								

FG's (1st Half: 14-28 50.0%; 2nd Half: 12-28 42.9%; OT: 0-7 0.0%)  
 3FG's (1st Half: 6-15 40.0%; 2nd Half: 5-13 38.5%; OT: 0-3 0.0%)  
 FT's (1st Half: 3-4 75.0%; 2nd Half: 8-10 80.0%; OT: 0-0 0.0%)

##	LA Tech	FG	3FG	FT	REB	PF	TP	A	TO	B	S	Min
1	Hunter	f	5-8	0-0	0-0	3-2-5	1	10	1	1	1	0 26
2	Mangum	f	4-8	2-5	0-0	2-7-9	2	10	1	0	0	2 32
22	Crawford	f	5-8	3-4	0-2	0-5-5	1	13	2	2	0	0 31
0	Willis	g	3-6	3-6	0-0	0-3-3	0	9	1	1	0	0 24
24	Williams	g	7-15	3-8	3-3	0-2-2	2	20	3	5	0	1 40
14	Allen		2-2	0-0	0-0	3-1-4	1	4	0	1	0	0 12
20	Crawford		5-11	1-3	0-1	1-2-3	2	11	6	0	0	2 35
3	Bullock		1-4	0-2	0-0	0-2-2	1	2	1	0	0	1 12
5	Williams		2-5	2-4	0-0	0-0-0	0	6	0	1	0	0 13
Totals		34-67	14-32	3-6	10-29	39	10	85	15	12	3	7 200
		50.7	43.8	50.0								

FG's (1st Half: 14-31 45.2%; 2nd Half: 15-29 51.7%; OT: 5-7 71.4%)  
 3FG's (1st Half: 7-15 46.7%; 2nd Half: 6-15 40.0%; OT: 1-2 50.0%)  
 FT's (1st Half: 0-0 0.0%; 2nd Half: 3-5 60.0%; OT: 0-1 0.0%)

Score by Periods	1st	2nd	OT	Total
WKU	37	37	0	74
Louisiana Tech	35	39	11	85

MIDDLE TENNESSEE 68, LOUISIANA TECH 51  
GAME 20 • 11-21-23 • RUSTON, LA.

##	MTSU	FG	3FG	FT	REB	PF	TP	A	TO	B	S	Min
2	Dishman	f	2-4	0-0	0-1	0-5-5	2	4	3	4	1	0 23
4	Bufford	g	1-3	1-3	2-2	0-3-3	1	5	0	1	1	2 32
5	Lawrence	g	3-9	2-6	0-0	0-3-3	5	8	3	2	0	4 25
12	Lenard	g	5-6	1-2	0-0	0-2-2	1	11	4	0	2	3 35
24	Weston	g	1-4	0-1	2-2	2-0-2	3	4	2	2	0	0 19
3	Porter		5-9	2-2	0-0	0-1-1	1	12	2	4	0	0 24
1	Millin		0-1	0-1	0-0	0-1-1	3	0	1	0	0	0 5
10	King		5-8	4-7	3-3	0-4-4	3	17	0	0	0	1 18
31	Jones		2-3	0-0	0-0	1-3-4	0	4	1	0	0	1 17
13	Smith		1-1	1-1	0-0	0-0-0	0	3	0	0	0	0 1
Totals		25-48	11-23	7-8	3-24	27	19	68	16	14	4	11 200
		52.1	47.8	87.5								

FG's (1st Half: 17-28 60.7%; 2nd Half: 8-20 40.0%)  
 3FG's (1st Half: 8-15 53.3%; 2nd Half: 3-8 37.5%)  
 FT's (1st Half: 1-2 50.0%; 2nd Half: 6-6 100.0%)

##	LA Tech	FG	3FG	FT	REB	PF	TP	A	TO	B	S	Min
1	Hunter	f	2-5	0-0	0-0	2-4-6	1	4	0	0	0	0 19
2	Mangum	f	0-4	0-3	2-2	0-2-2	1	2	0	1	0	0 20
22	Crawford	f	2-7	0-2	0-2	0-2-2	2	4	1	2	0	0 28
0	Willis	g	3-10	1-7	0-0	0-1-1	0	7	1	1	0	2 32
24	Williams	g	8-16	0-4	6-6	0-1-1	3	22	0	5	0	0 34
14	Allen		0-0	0-0	1-2	0-1-1	1	1	0	1	0	0 14
20	Crawford		1-2	0-1	1-1	0-0-0	0	3	1	3	0	0 23
5	Williams		2-4	2-4	0-0	1-6-7	2	6	0	1	0	0 22
3	Bullock		1-1	0-0	0-0	0-2-2	0	2	0	1	0	0 7
4	Stewart		0-0	0-0	0-0	0-0-0	0	0	0	0	0	0 1
Totals		19-49	3-21	10-13	7-21	28	10	51	3	15	0	2 200
		38.8	14.3	76.9								

FG's (1st Half: 8-25 32.0%; 2nd Half: 11-24 45.8%)  
 3FG's (1st Half: 3-13 23.1%; 2nd Half: 0-8 0.0%)  
 FT's (1st Half: 5-5 100.0%; 2nd Half: 5-8 62.5%)

Score by Periods	1st	2nd	Total
Middle Tennessee	43	25	68
Louisiana Tech	24	27	51

UAB 65, LOUISIANA TECH 59  
GAME 21 • 1-26-23 • BIRMINGHAM, ALA.

##	UAB	FG	3FG	FT	REB	PF	TP	A	TO	B	S	Min
5	Buffen	f	4-10	0-2	3-7	5-8-13	2	11	1	2	2	1 36
55	Jemison	c	6-8	0-0	0-0	1-5-6	3	12	2	2	3	0 28
2	Brewer	g	3-11	0-4	3-5	1-1-2	1	9	2	0	0	1 29
3	Lovan	g	0-0	0-0	0-0	0-3-3	0	0	1	1	0	1 11
4	Gaines	g	6-14	2-4	5-8	0-2-2	2	19	6	4	0	3 38
0	Davis		0-1	0-0	3-6	2-1-3	1	3	1	0	0	3 12
15	Brewer		0-2	0-1	0-0	0-2-2	0	0	0	0	0	0 12
12	Toney		3-4	2-3	3-4	2-1-3	0	11	0	1	1	1 25
24	Johnson		0-3	0-2	0-0	0-0-0	2	0	0	0	0	0 9
Totals		22-53	4-16	17-30	12-26	38	11	65	13	10	6	10 200
		41.5	25.0	56.7								

FG's (1st Half: 9-22 40.9%; 2nd Half: 13-31 41.9%)  
 3FG's (1st Half: 2-9 22.2%; 2nd Half: 2-7 28.6%)  
 FT's (1st Half: 5-11 45.5%; 2nd Half: 12-19 63.2%)

##	LA Tech	FG	3FG	FT	REB	PF	TP	A	TO	B	S	Min
1	Hunter	f	1-8	0-0	0-0	4-2-6	2	2	1	1	2	0 36
2	Mangum	f	2-6	1-3	0-0	2-4-6	3	5	1	1	0	0 20
22	Crawford	f	4-10	0-2	1-2	2-7-9	3	9	6	0	1	2 28
0	Willis	g	4-10	3-8	2-2	0-5-5	5	13	0	1	0	0 33
24	Williams	g	7-15	3-7	4-4	3-4-7	4	21	2	4	0	2 37
5	Williams		0-5	0-4	0-0	1-1-2	2	0	1	2	0	0 22
14	Allen		0-0	0-0	0-0	0-0-0	1	0	0	0	0	0 4
20	Crawford		3-8	2-3	1-2	2-1-3	2	9	1	2	0	0 21
Totals		21-62	9-27	8-10	16-25	41	22	59	12	14	3	4 200
		33.9	33.3	80.0								

FG's (1st Half: 11-29 37.9%; 2nd Half: 10-33 30.3%)  
 3FG's (1st Half: 5-12 41.7%; 2nd Half: 4-15 26.7%)  
 FT's (1st Half: 3-3 100.0%; 2nd Half: 5-7 71.4%)

Score by Periods	1st	2nd	Total
Louisiana Tech	30	29	59
UAB	25	40	65

LOUISIANA TECH 66, UTSA 55  
GAME 22 • 1-28-23 • SAN ANTONIO, TEXAS

##	UTSA	FG	3FG	FT	REB	PF	TP	A	TO	B	S	Min
12	Aleu	f	0-3	0-2	0-0	0-2-2	2	0	0	1	0	0 7
14	Diouf	f	0-0	0-0	0-0	1-2-3	0	0	0	0	1	0 8
0	Buggs III	g	5-11	3-8	0-0	1-2-3	1	13	3	1	0	0 36
5	Richards	g	1-11	0-7	2-2	2-3-5	1	4	2	0	0	0 31
22	Tucker	g	5-8	3-5	0-0	2-4-6	2	13	5	4	0	0 30
10	Czumbel		0-1	0-1	0-0	0-0-0	0	0	0	0	0	0 4
24	Germany		5-11	0-0	1-2	3-4-7	0	11	1	1	1	0 27
25	Addo		4-10	4-9	2-2	2-4-6	3	14	0	1	0	0 28
20	Sabally		0-3	0-1	0-0	1-1-2	0	0	0	0	0	1 10
1	Medor		0-2	0-1	0-0	1-1-2	0	0	1	0	0	0 9
4	Farmer		0-2	0-0	0-0	0-0-0	0	0	0	0	0	0 9
Totals		20-62	10-34	5-6	16-23	39	9	55	12	8	2	1 200
		32.3	29.4	83.3								

FG's (1st Half: 6-33 18.2%; 2nd Half: 14-29 48.3%)  
 3FG's (1st Half: 2-17 11.8%; 2nd Half: 8-17 47.1%)  
 FT's (1st Half: 4-4 100.0%; 2nd Half: 1-2 50.0%)

##	LA Tech	FG	3FG	FT	REB	PF	TP	A	TO	B	S	Min
1	Hunter	f	0-0	0-0	0-0	1-4-5	0	0	0	1	3	1 13
2	Mangum	f	1-4	0-3	0-0	1-2-3	1	2	1	1	0	1 21
22	Crawford	f	8-12	2-3	1-2	2-5-7	4	19	2	2	1	1 24
0	Willis	g	3-7	2-5	0-0	0-0-0	1	8	1	0	0	0 29
24	Williams	g	7-14	2-5	2-2	0-6-6	0	18	5	1	0	2 40
5	Williams		0-1	0-1	0-0	0-1-1	0	0	0	0	0	0 11
20	Crawford		0-3	0-2	0-0	0-2-2	0	0	1	0	0	1 11
3	Bullock		1-2	1-2	0-0	0-1-1	0	3	0	0	0	0 11
14	Allen		2-3	0-0	3-3	2-3-5	2	7	0	0	0	0 14
4	Stewart		4-9	1-5	0-0	0-1-1	1	9	2	1	0	0 27
Totals		26-55	8-26	6-7	7-27	34	9	66	12	6	4	6 200
		47.3	30.8	85.7								

FG's (1st Half: 10-28 35.7%; 2nd Half: 16-27 59.3%)  
 3FG's (1st Half: 4-15

# 2022-23 OVERALL STATISTICS



## 2022-23 Louisiana Tech Men's Basketball Combined Team Statistics All games

Page 1/1  
as of Feb 03, 2023

### Game Records

Record	Overall	Home	Away	Neutral
ALL GAMES	13-10	8-3	4-7	1-0
CONFERENCE	6-6	4-2	2-4	0-0
NON-CONFERENCE	7-4	4-1	2-3	1-0

### Score by Periods

Team	1st	2nd	OT	TOT
Louisiana Tech	802	873	41	1716
Opponents	722	830	25	1577

### Team Box Score

No.	Player				Total		3-Point		F-Throw		Rebounds													
		GP-GS	MIN	AVG	FG-FGA	FG%	3FG-3FGA	3FG%	FT-FTA	FT%	OFF	DEF	TOT	AVG	PF	DQ	A	TO	BLK	STL	PTS	AVG		
24	WILLIAMS, Cobe	21-19	712:11	33.9	134-290	.462	40-119	.336	88-110	.800	14	58	72	3.4	60	2	89	64	8	44	396	18.9		
22	CRAWFORD, Isaiah	22-22	590:25	26.8	102-198	.515	18-44	.409	55-75	.733	30	79	109	5.0	56	2	55	54	15	46	277	12.6		
0	WILLIS, Keaston	22-22	698:16	31.7	84-224	.375	57-152	.375	43-54	.796	8	69	77	3.5	35	1	29	26	4	16	268	12.2		
2	MANGUM, Dravon	22-10	438:40	19.9	54-125	.432	31-85	.365	26-30	.867	22	55	77	3.5	35	0	13	19	2	13	165	7.5		
13	GREEN, David	6-2	97:07	16.2	14-40	.350	7-20	.350	4-5	.800	3	14	17	2.8	20	2	1	4	0	1	39	6.5		
1	HUNTER, Kenny	23-5	435:11	18.9	58-95	.611	0-0	.000	9-16	.563	41	63	104	4.5	46	1	5	15	17	12	125	5.4		
20	CRAWFORD, Jordan	23-16	521:52	22.7	46-121	.380	11-36	.306	19-27	.704	10	46	56	2.4	37	0	82	47	0	26	122	5.3		
3	BULLOCK, Quandre	19-0	326:39	17.2	39-80	.488	10-33	.303	11-24	.458	18	49	67	3.5	28	0	12	19	7	12	99	5.2		
10	PONDER, Ben	2-0	26:08	13.1	4-10	.400	2-8	.250	0-0	.000	2	1	3	1.5	1	0	0	1	0	0	10	5.0		
4	STEWART, Kaleb	9-1	119:26	13.3	15-38	.395	9-27	.333	0-0	.000	1	5	6	0.7	8	0	4	4	0	1	39	4.3		
5	WILLIAMS, Terran	21-0	305:27	14.5	25-66	.379	20-52	.385	16-22	.727	14	37	51	2.4	27	0	8	14	1	4	86	4.1		
14	ALLEN, Will	23-18	295:22	12.8	26-38	.684	0-0	.000	11-19	.579	26	28	54	2.3	38	0	1	12	1	7	63	2.7		
34	GENESTE JR., Pierre	7-0	39:39	5.7	6-7	.857	0-0	.000	5-9	.556	6	6	12	1.7	6	0	0	3	2	0	17	2.4		
11	BRADFORD, LaDamien	10-0	68:37	6.9	5-12	.417	0-3	.000	0-0	.000	3	8	11	1.1	9	0	14	16	0	4	10	1.0		
Team											36	40	76					12						
Total		23	4675		612-1344	.455	205-579	.354	287-391	.734	234	558	792	34.4	406	8	313	310	57	186	1716	74.6		
Opponents		23	4675		532-1238	.430	195-538	.362	318-460	.691	219	537	756	32.9	379	8	332	367	75	154	1577	68.6		

### Team Statistics

	LATECH	OPP
<b>Scoring</b>	<b>1716</b>	<b>1577</b>
Points per game	74.6	68.6
Scoring margin	+6.0	-
<b>Field goals-att</b>	<b>612-1344</b>	<b>532-1238</b>
Field goal pct	.455	.430
<b>3 point fg-att</b>	<b>205-579</b>	<b>195-538</b>
3-point FG pct	.354	.362
3-pt FG made per game	8.9	8.5
<b>Free throws-att</b>	<b>287-391</b>	<b>318-460</b>
Free throw pct	.734	.691
F-Throws made per game	12.5	13.8
<b>Rebounds</b>	<b>792</b>	<b>756</b>
Rebounds per game	34.4	32.9
Rebounding margin	+1.6	-
<b>Assists</b>	<b>313</b>	<b>332</b>
Assists per game	13.6	14.4
<b>Turnovers</b>	<b>310</b>	<b>367</b>
Turnovers per game	13.5	16.0
Turnover margin	+2.5	-
Assist/turnover ratio	1.0	0.9
<b>Steals</b>	<b>186</b>	<b>154</b>
Steals per game	8.1	6.7
<b>Blocks</b>	<b>57</b>	<b>75</b>
Blocks per game	2.5	3.3
<b>Winning streak</b>	<b>2</b>	<b>-</b>
Home win streak	1	-
<b>Attendance</b>	<b>28232</b>	<b>41984</b>
Home games-Avg/Game	11-2567	11-3817
Neutral site-Avg/Game	-	1-133

### Team Results

Date	Opponent		Score	Att.
11/07/2022	Mississippi Col.	W	78-61	2567
11/14/2022	at Texas Tech	L	55-64	13027
11/17/2022	at Louisiana	L	88-94	3181
11/21/2022	ULM	W	79-58	2214
11/23/2022	at Alabama A&M	W	80-75	1123
11/25/2022	at Samford	W	79-76	1731
11/26/2022	vs Tenn. Southern	W	91-47	133
12/02/2022	Southern U.	W	74-59	2649
12/10/2022	at Wyoming	L	65-92	4604
12/14/2022	SFA	Lot	79-80	2469
12/17/2022	at UTEP	L	55-60	4768
12/21/2022	Jarvis Christian	W	108-52	2142
12/29/2022	UTSA	W	91-69	2704
12/31/2022	at Charlotte	L	66-68	2372
01/05/2023	at Rice	Wot	88-82	1962
01/07/2023	UTEP	W	60-58	2435
01/11/2023	at North Texas	L	65-67	3633
01/14/2023	UAB	L	74-81	3490
01/19/2023	Western Ky.	Wot	85-74	2497
01/21/2023	Middle Tenn.	L	51-68	2709
01/26/2023	at UAB	L	59-65	4015
01/28/2023	at UTSA	W	66-55	1568
02/02/2023	Rice	W	80-72	2356

# 2022-23 CONFERENCE STATISTICS



## 2022-23 Louisiana Tech Men's Basketball Combined Team Statistics In Conference games

Page 1/1  
as of Feb 03, 2023

### Game Records

Record	Overall	Home	Away	Neutral
ALL GAMES	6-6	4-2	2-4	0-0
CONFERENCE	6-6	4-2	2-4	0-0
NON-CONFERENCE	0-0	0-0	0-0	0-0

### Score by Periods

Team	1st	2nd	OT	TOT
Louisiana Tech	387	423	30	840
Opponents	390	416	13	819

### Team Box Score

No.	Player				Total		3-Point		F-Throw		Rebounds											
		GP-GS	MIN	AVG	FG-FGA	FG%	3FG-3FGA	3FG%	FT-FTA	FT%	OFF	DEF	TOT	AVG	PF	DQ	A	TO	BLK	STL	PTS	AVG
24	WILLIAMS, Cobe	12-11	441:36	36.8	80-179	.447	21-65	.323	54-65	.831	8	38	46	3.8	36	2	49	39	4	21	235	19.6
22	CRAWFORD, Isaiah	12-12	323:21	26.9	53-106	.500	9-20	.450	37-52	.712	12	45	57	4.8	34	2	29	21	9	25	152	12.7
0	WILLIS, Keaston	11-11	370:19	33.7	46-101	.455	31-72	.431	15-19	.789	2	26	28	2.5	17	1	11	10	1	8	138	12.5
2	MANGUM, Dravon	12-6	292:33	24.4	30-78	.385	15-51	.294	14-16	.875	13	39	52	4.3	21	0	7	11	1	11	89	7.4
4	STEWART, Kaleb	5-0	65:16	13.1	10-26	.385	6-18	.333	0-0	.000	0	3	3	0.6	4	0	2	3	0	0	26	5.2
13	GREEN, David	1-0	10:13	10.2	2-3	.667	1-2	.500	0-0	.000	0	1	1	1.0	5	1	0	0	0	0	5	5.0
1	HUNTER, Kenny	12-5	248:28	20.7	28-51	.549	0-0	.000	2-6	.333	21	35	56	4.7	24	1	3	7	12	7	58	4.8
20	CRAWFORD, Jordan	12-8	238:53	19.9	17-50	.340	6-18	.333	9-12	.750	5	20	25	2.1	19	0	28	20	0	5	49	4.1
3	BULLOCK, Quandre	11-0	169:07	15.4	18-43	.419	5-17	.294	3-10	.300	11	23	34	3.1	12	0	4	7	1	6	44	4.0
14	ALLEN, Will	12-7	132:30	11.0	8-12	.667	0-0	.000	6-11	.545	11	13	24	2.0	18	0	1	8	0	2	22	1.8
5	WILLIAMS, Terran	12-0	154:14	12.9	5-25	.200	5-21	.238	7-9	.778	7	17	24	2.0	14	0	3	10	0	1	22	1.8
11	BRADFORD, LaDamien	1-0	03:31	3.5	0-0	.000	0-0	.000	0-0	.000	0	0	0	0.0	0	0	2	1	0	1	0	0.0
Team											19	24	43					5				
Total		12	2450		297-674	.441	99-284	.349	147-200	.735	109	284	393	32.8	204	7	139	142	28	87	840	70.0
Opponents		12	2450		275-633	.434	103-268	.384	166-253	.656	119	287	406	33.8	188	5	174	161	34	74	819	68.3

### Team Statistics

	LATECH	OPP
<b>Scoring</b>	<b>840</b>	<b>819</b>
Points per game	70.0	68.3
Scoring margin	+1.8	-
<b>Field goals-att</b>	<b>297-674</b>	<b>275-633</b>
Field goal pct	.441	.434
<b>3 point fg-att</b>	<b>99-284</b>	<b>103-268</b>
3-point FG pct	.349	.384
3-pt FG made per game	8.3	8.6
<b>Free throws-att</b>	<b>147-200</b>	<b>166-253</b>
Free throw pct	.735	.656
F-Throws made per game	12.3	13.8
<b>Rebounds</b>	<b>393</b>	<b>406</b>
Rebounds per game	32.8	33.8
Rebounding margin	-1.1	-
<b>Assists</b>	<b>139</b>	<b>174</b>
Assists per game	11.6	14.5
<b>Turnovers</b>	<b>142</b>	<b>161</b>
Turnovers per game	11.8	13.4
Turnover margin	+1.6	-
Assist/turnover ratio	1.0	1.1
<b>Steals</b>	<b>87</b>	<b>74</b>
Steals per game	7.3	6.2
<b>Blocks</b>	<b>28</b>	<b>34</b>
Blocks per game	2.3	2.8
<b>Winning streak</b>	<b>2</b>	<b>-</b>
Home win streak	1	-
<b>Attendance</b>	<b>16191</b>	<b>18318</b>
Home games-Avg/Game	6-2699	6-3053
Neutral site-Avg/Game	-	0-0

### Team Results

Date	Opponent		Score	Att.
12/17/2022	at UTEP	L	55-60	4768
12/29/2022	UTSA	W	91-69	2704
12/31/2022	at Charlotte	L	66-68	2372
01/05/2023	at Rice	Wot	88-82	1962
01/07/2023	UTEP	W	60-58	2435
01/11/2023	at North Texas	L	65-67	3633
01/14/2023	UAB	L	74-81	3490
01/19/2023	Western Ky.	Wot	85-74	2497
01/21/2023	Middle Tenn.	L	51-68	2709
01/26/2023	at UAB	L	59-65	4015
01/28/2023	at UTSA	W	66-55	1568
02/02/2023	Rice	W	80-72	2356



## TV/RADIO ROSTER



**0**  
**KEASTON WILLIS**  
G - 6'3" - 190 - JR/1L  
SULPHUR SPRINGS, TEXAS



**1**  
**KENNY HUNTER**  
F - 6'10" - 235 - SO/2L  
SHREVEPORT, LA.



**2**  
**DRAVON MANGUM**  
F - 6'8" - 205 - R-SR/TR  
ROXBORO, N.C.



**3**  
**QUANDRE BULLOCK**  
G - 6'6" - 195 - JR/TR  
FRANKLINTON, N.C.



**4**  
**KALEB STEWART**  
G - 6'3" - 185 - SO/1L  
HOUSTON, TEXAS



**5**  
**TERRAN WILLIAMS**  
G - 6'5" - 195 - SO/1L  
MARIANNA, ARK.




**10**  
**BEN PONDER**  
G - 6'3" - 200 - SO/1L  
SHREVEPORT, LA.



**14**  
**WILL ALLEN**  
F - 6'7" - 225 - R-FR/RS  
NEW ORLEANS, LA.



**20**  
**JORDAN CRAWFORD**  
G - 6'3" - 175 - FR/HS  
RUSTON, LA.



**22**  
**ISAIAH CRAWFORD**  
F - 6'6" - 220 - JR/3L  
FORT WORTH, TEXAS



**24**  
**COBE WILLIAMS**  
G - 6'0" - 180 - JR/3L  
DALLAS, TEXAS



**34**  
**PIERRE GENESTE, JR.**  
F - 6'11" - 215 - FR/HS  
HERITAGE CHRISTIAN