



FIU PANTHERS

2022-23 MEN'S BASKETBALL GAME NOTES

SID: Carroll Rich, Director of Athletic Communications • crich@fiu.edu • (973) 349-0124

BROADCAST INFO

TV: ESPN+

PxP: AJ Ricketts

Analyst: Anne O'Neil

RADIO: FIU3932 Sports

PxP: Jonathan Mayer

HEAD COACH INFO

FIU

Head Coach: Jeremy Ballard (Colgate '03)

Overall Record: 190-173 (5th Season)

Record at FIU: Same

UTEP

Head Coach: Joe Golding (Abilene Christian '99)

Overall Record: 190-173 (12th Season)

Record at UTEP: 32-29 (2nd Season)

2022-23 FIU SCHEDULE (13-14, 7-9 C-USA)

Date	Opponent	TV/Stream	Time/Result
Nov. 7	Houston Christian	CUSA.tv	W, 77-66
Nov. 10	Florida National	CUSA.tv	W, 95-74
Nov. 15	at NC State	Bally Sports Sun	L, 74-107
Nov. 19	Bryant	ESPN+	L, 85-91
Nov. 23	Stony Brook^	CUSA.tv	W, 83-50
Nov. 27	Eastern Washington^	CUSA.tv	W, 90-79
Nov. 30	Eastern Michigan	ESPN+	L, 68-80
Dec. 4	at FGCU	ESPN+	L, 65-74
Dec. 13	at Howard	HBCU Go	L, 59-71
Dec. 17	at FAU*	CUSA.tv	L, 53-79
Dec. 21	Incarnate Word	CUSA.tv	W, 79-74
Dec. 29	Florida College	CUSA.tv	W, 69-64
Dec. 31	at North Texas*	ESPN+	L, 57-72
Jan. 5	Charlotte*	ESPN+	W, 62-60
Jan. 7	UAB*	ESPN+	W, 90-87 (OT)
Jan. 11	FAU*	ESPN+	L, 73-77 (OT)
Jan. 14	at Western Kentucky*	ESPN+	L, 59-70
Jan. 16	North Texas*	ESPN+	L, 57-64
Jan. 19	at UTEP*	ESPN+	L, 61-81
Jan. 21	at UTSA*	ESPN+	W, 77-72
Jan. 26	Western Kentucky*	ESPN+	W, 78-69
Jan. 28	Middle Tennessee*	ESPN+	W, 84-72
Feb. 2	at Charlotte*	ESPN+	W, 57-54
Feb. 4	at UAB*	ESPN+	L, 72-76
Feb. 9	Louisiana Tech*	ESPN+	W, 66-62
Feb. 11	Rice*	ESPN+	L, 78-85
Feb. 18	at Middle Tennessee*	ESPN+	L, 58-69
Feb. 23	UTEP*	ESPN+	7:00 PM
Feb. 25	UTSA*	ESPN+	7:00 PM
Mar. 2	at Louisiana Tech*	ESPN+	TBA
Mar. 4	at Rice*	TBD	3:00 PM

Mar. 8-11 Conference USA Tournament

Conference USA Game*

FIU MTE^

Home Games

Conference USA Tournament - Frisco, Texas

All Times Eastern and Subject to Change

THE MATCHUP: GAME 28



FIU PANTHERS
(13-14, 7-9 C-USA)

VS.

UTEP MINERS
(12-15, 5-11 C-USA)



Feb. 23, 2023 • 7:00 p.m. • Miami, Fla. • Ocean Bank Convocation Center

NUMBERS TO KNOW

67

Arturo Dean set FIU's single-season steals record by a freshman (67) with a steal at Middle Tennessee on Saturday, Feb. 18, passing FIU legend Carlos Arroyo.

6

Dean leads the Conference USA in steals and sits sixth in the NCAA for the category, as the first-year also sits eight in the nation in steals per game (2.5).

76

Head coach Jeremy Ballard recently moved into second all-time at FIU in DI wins (76), passing Anthony Evans (2013-18, 65 wins).

12

A win would mark FIU's 12th win at home this season, matching the most home wins under Coach Ballard in a season (2018-19).

STAT BREAKDOWN

FIU		UTEP
71.3	PTS/GM	68.3
73.4	PTS ALLOWED/GM	67.6
31.9	REBBOUNDS/GM	35.3
12.0	ASSIST/GM	11.6
3.9	BLOCKS/GM	2.7
8.8	STEALS/GM	9.2
14.9	TO/GM	15.4
.465	FG%	.447
.316	3FG%	.270
.695	FT%	.625

PROJECTED STARTERS (BASED ON LAST TIME OUT)



Arturo Dean
G | 5-11 | 163 | Fr.
PPG.....11.8
RPG.....4.2
APG.....3.3
SPG.....2.5
BPG.....0.3
FG%.....44.7%
3FG%.....21.6%
FT%.....59.1%



Petar Krivokapic
G | 6-4 | 214 | So.
PPG.....6.3
RPG.....3.2
APG.....0.5
SPG.....0.4
BPG.....0.1
FG%.....39.8%
3FG%.....37.3%
FT%.....75.8%



John Williams Jr.
G | 6-4 | 190 | Gr.
PPG.....4.4
RPG.....1.7
APG.....0.8
SPG.....0.6
BPG.....0.2
FG%.....40.7%
3FG%.....07.9%
FT%.....59.4%



Dashon Gittens
G | 6-3 | 178 | Fr.
PPG.....6.8
RPG.....2.3
APG.....1.4
SPG.....0.8
BPG.....0.2
FG%.....47.9%
3FG%.....31.9%
FT%.....64.7%



Mohamed Sanogo
F | 6-9 | 200 | So.
PPG.....7.1
RPG.....4.1
APG.....0.7
SPG.....0.4
BPG.....1.1
FG%.....72.6%
3FG%.....N/A
FT%.....50.9%

SOCIAL MEDIA



@FIUHoops
@FIUAthletics



@FIUHoops
@FIUAthletics



@FIUHoops
@FIUAthletics



QUICK FACTS

UNIVERSITY INFO

Location.....Miami, Florida
 Founded/Opened.....1965/1972
 Enrollment.....54,000
 Nickname.....Panthers
 Mascot Name.....Roary
 Fight Song.....FIU Fight Song
 Colors.....Blue (PMS 282) & Gold (PMS 871)
 Affiliation.....NCAA Division I
 Conference.....Conference USA
 School President.....Dr. Kenneth Jessell
 Athletic Director.....Scott Carr
 SWA.....Julie Berg
 Team Twitter.....@FIUHoops
 Athletics Twitter.....@FIUAthletics
 Website.....FIUSports.com
 Conference Website.....ConferenceUSA.com

FIU BASKETBALL HISTORY

First Year of Men's Basketball.....1981-82
 All-Time Record*.....484-708 (41st year)
 Actual On-Court Record.....501-688
 All-Time C-USA Record.....66-107 (Ninth season)
 All-Time Sun Belt Record**.....71-162 / 307 (98-99-'12-'13)
 Actual On-Court Sun Belt.....80-160 / .333
 All-Time TAAC Record.....58-48 / 547 (91-'92-'97-'98)
 All-Time Post-Season.....18-23 (14-21)***
 C-USA Tournament.....2-5
 Sun Belt Tournament.....9-14 (6-14)***
 TAAC Tournament.....8-5
 TAAC Champions.....1995
 NCAA Tournament.....0-1
 Years in NCAA Tour / Last.....1/1995, NCAA First Round
 CollegeInsider.com Tournament (CIT).....1-1
 Post-Season NIT.....N/A
 All-Time Division I Record.....389-602 / 393 (371-585/381)*
 All-Time Division II Record.....84-77 / 522 (81-82-'86-'87)

* Vacated 32 wins from 2002-03 to 2005-06 due to NCAA sanctions.

** Vacated nine conference wins from 2003-04 to 2005-06 due to NCAA sanctions.

*** Vacated three conference tourney wins due to NCAA sanctions.

THE PANTHERS IN 2021-22

2021-22 Record.....15-17
 Home.....11-5
 Away.....1-11
 Neutral.....3-1
 C-USA Record / Finish.....5-13 / 6th East
 Starters Returning / Lost.....1 / 4
 Letterwinners / Returning Lost.....6



2022-23 ROSTER

NUMERICAL ROSTER

#	NAME	POS.	HT.	WT.	YR.	HOMETOWN/HIGH SCHOOL/PREVIOUS SCHOOL
0	Nick Guadarrama	F	6-5	250	Gr.	Newington, Conn. / Perkiomen School / New Hampshire
1	Dashon Gittens	G	6-3	178	Fr.	Hartford, Conn. / Putnam Science Academy
2	Denver Jones	G	6-4	190	So.	New Market, Ala. / Memphis Day HS / Garden City CC
3	Javaunte Hawkins	G	5-11	160	Jr.	Lee's Summit, Mo. / Lee's Summit North / Butler CC
4	Arturo Dean	G	5-11	163	Fr.	Miami, Fla. / Putnam Science Academy
11	Jayden Brewer	G	6-6	155	Fr.	Indianapolis, Ind. / Ben Davis / Combine Prep
12	Dante Wilcox	G/F	6-6	220	Sr.	West Palm Beach, Fla. / Oxbridge Academy /
15	Darryon Prescott	C	7-0	216	Fr.	Philadelphia, Pa. / Math Civics and Sciences
20	Austin Williams	G	6-4	200	Gr.	Roseland, N.J. / Seton Hall Prep / Hartford
21	John Williams Jr.	G	6-4	190	Gr.	Augusta, Ga. / T.W. Josey / Glenville State
23	Petar Krivokapic	G	6-4	214	So.	Budva, Montenegro / Miami Prep School /
24	Jaden Grant	G	5-11	161	So.	Davie, Fla. / NSU University School
25	Cameron Wilson	G	6-0	160	So.	Conyers, Ga. / Rockdale County / Scotland Campus Prep
33	Mohamed Sanogo	F	6-9	200	So.	Pittsfield, Ma. / Putnam Science Academy /
44	Seth Pinkney	C	7-1	200	Jr.	Philadelphia, Pa. / Archbishop Wood Catholic / Quinnipiac

ALPHABETICAL ROSTER

#	NAME	POS.	HT.	WT.	YR.	HOMETOWN/HIGH SCHOOL/PREVIOUS SCHOOL
11	Jayden Brewer	G	6-6	155	Fr.	Indianapolis, Ind. / Ben Davis / Combine Prep
4	Arturo Dean	G	5-11	163	Fr.	Miami, Fla. / Putnam Science Academy
1	Dashon Gittens	G	6-3	178	Fr.	Hartford, Conn. / Putnam Science Academy
24	Jaden Grant	G	5-11	161	So.	Davie, Fla. / NSU University School
0	Nick Guadarrama	F	6-5	250	Gr.	Newington, Conn. / Newington / Perkiomen School / New Hampshire
3	Javaunte Hawkins	G	5-11	160	Jr.	Lee's Summit, Mo. / Lee's Summit North / Butler CC
2	Denver Jones	G	6-4	190	So.	New Market, Ala. / Memphis Day HS / Garden City CC
23	Petar Krivokapic	G	6-4	214	So.	Budva, Montenegro / Miami Prep School /
44	Seth Pinkney	C	7-1	200	Jr.	Philadelphia, Pa. / Archbishop Wood Catholic / Quinnipiac
15	Darryon Prescott	C	7-0	216	Fr.	Philadelphia, Pa. / Math Civics and Sciences
33	Mohamed Sanogo	F	6-9	200	So.	Pittsfield, Ma. / Putnam Science Academy /
12	Dante Wilcox	G/F	6-6	220	Sr.	West Palm Beach, Fla. / Oxbridge Academy /
21	John Williams Jr.	G	6-4	190	Gr.	Augusta, Ga. / T.W. Josey / Glenville State
20	Austin Williams	G	6-4	200	Gr.	Roseland, N.J. / Seton Hall Prep / Hartford
25	Cameron Wilson	G	6-0	160	So.	Conyers, Ga. / Rockdale County / Scotland Campus Prep

COACHING STAFF

Name (Title)	Year at FIU	Alma Mater
Jeremy Ballard (Head Coach)	5th	Colgate '03
Jesse Bopp (Assoc. Head Coach/Recruiting)	5th	VCU '07
Joey Rodriguez (Assistant Head Coach)	5th	VCU '11
Zavier Anderson (Assistant Coach)	5th	Clemson '11
Colin Campbell (Dir. of Operations)	2nd	Manhattanville College '15

PRONUNCIATION GUIDE

PRONUNCIATION GUIDE

Javaunte Hawkins Juh-Von-Tay
 Petar Krivokapic Pay-tar Cruh-Vah-Coh-Pich



0 NICK
GUADARRAMA



1 DASHON
GITTENS



2 DENVER
JONES



3 JAVAUNTE
HAWKINS



4 ARTURO
DEAN



11 JAYDEN
BREWER



12 DANTE
WILCOX



15 DARRYON
PRESCOTT



20 AUSTIN
WILLIAMS



21 JOHN
WILLIAMS JR.



23 PETAR
KRIVOKAPIC



24 JADEN
GRANT



25 CAMERON
WILSON




33 MOHAMED
SANOGO




44 SETH
PINKNEY




JEREMY
BALLARD



JESSE
BOPP



JOEY
RODRIGUEZ



ZAVIER
ANDERSON



COLIN
CAMPBELL



JEREMY BALLARD

COLGATE '03 • 5TH SEASON AT FIU (76-75)

FIU NOTABLES ON COACH BALLARD

- FIU won its first-ever postseason game under Coach Ballard in 2018-19
- The Panthers won 20 or more games for just the third time in program history
- The 10 C-USA wins in 2018-19 were the most for FIU since joining the league
- Finalist for both the Joe B. Hall National Coach of the Year Award and Ben Jobe Award
- FIU ranked first in the nation for total blocks (210) and blocked shots per game (6.6) in 2019-20

Jeremy Ballard was officially introduced as the ninth head coach in the history of the FIU men's basketball program on April 23, 2018, at a press conference in the Ocean Bank Convocation Center, and in his three seasons at the helm of the Panthers, Ballard has established a new culture of winning while also starting to re-write the program's record books.

During his first year on the sidelines at FIU, Ballard guided the Panthers to a 20-14 record and a 10-8 mark in Conference USA (C-USA) play. The team's 20 wins marked just the third time in school history that FIU logged 20-or-more victories and were tied for the second most in a single season, while the 10 C-USA wins was the most since joining the conference. In addition, the Panthers advanced to only their second postseason tournament in program history taking part in the Collegeinsider.com Tournament (CIT) and advancing to the second round. During the first round of the CIT, the Blue and Gold won their first-ever postseason tournament game with an 87-81 victory at Texas State.

Under Ballard's tutelage, several student-athletes had breakout seasons, including Brian Beard, Jr. and Osasumwen Osaghae who found themselves among the nation's elite statistically. Beard, Jr. finished his senior season setting new single-season school records for assists (203) and steals (100), while also leading C-USA in steals-per-game (3.0) and finishing second in assists-per-contest (6.0). Beard, Jr. was also ranked second nationally in steals-per-game and 21st in assists-per-outing. Osaghae proved to be one of the top shot blockers in the country, rejecting a C-USA best 3.1 shots-per-contest, an average that was fourth in the nation. Both Beard, Jr. and Osaghae were named to the C-USA All-Defensive Team while Beard, Jr. earned Second Team All-C-USA honors.

As a team, the Panthers set several single-season school records, including points (2,798), rebounds (1,218), assists (491) and steals (359), led the nation in steals-per-game (10.6), turnover margin (5.6) and turnovers forced (19.6), and was second in total steals.

Because of the Panthers' efforts, Ballard was named a finalist for the Joe B. Hall National Coach of the Year Award, given to America's top first year head coach in Division I, and the Ben Jobe Award, presented to the top minority coach in Division I.



Ballard's winning ways continued during the 2019-20 season when the Panthers went 19-13 before the remainder of the season was cancelled to the COVID-19 outbreak.

During his second season at FIU, Ballard's squad finished with a 9-9 league record, earning the fifth seed for the program's highest ever seeding for the C-USA Tournament. During the conference tournament, the Panthers Took down Rice 85-76 for the programs second ever win during the conference tournament.

The FIU squad led the nation in blocked shots (210) and swats per contest (6.6) during the 2019-20 campaign. The team also ranked 11th in three-point defense (28.8) and total steals (280). The Panthers 8.8 steals per game ranked 13th nationally.

A pair of FIU players earned Conference USA Second Team Honors with Osasumwen Osaghae and Devon Andrews taking home the honors during Ballard's second season. Along with the award, Osaghae was named to the all-defensive team and earned FIU's first ever Conference USA superlative after being named the Defensive Player of the Year.

Osaghae paced the country with 122 blocks for a nation's best 3.8 swats per outing average. The senior was also third in the NCAA with a 67.1 field-goal percentage.

HEAD COACH JEREMY BALLARD BIO

Osaghae also averaged 8.1 rebounds, 0.5 assists and 0.8 steals per contest. The Miami native also received C-USA Player of the Week honors once (11/25) during his final season in the Navy and Gold.

Andrews was named to the Conference USA Preseason Team prior to the 2019-20 season. Th senior was the Panthers' first preseason team honoree since Adrian Diaz in 2015-16. The Ohio native was named the C-USA Player of the week once (1/6) during his final season at FIU. He led the Panther squad with 15.4 points per outing while placing second on the squad with 28.2 minutes per contest. In league play only, Andrews logged 14.7 points per game while shooting 40.3% from the field and 37.8% from three.

During the 2020-21 season, FIU went 9-17 overall and 2-15 against C-USA opponents. Ballard mentored a team that broke a pair of program records during the squad's dominant 111-34 victory over Carver. The Panthers' 34 assists and 20 made three-pointers were the new program records set. The previous mark for assists was set in 1990, while the last record from three was set at Cleveland State in 2019.

Ballard arrived at FIU after serving as associate head



coach at VCU in 2017-18. He has spent 14 seasons as an assistant coach at the Division I level with coaching stints at Pitt, Illinois State, VCU, Tulsa and his alma mater Colgate.

As associate head coach at VCU, Ballard was reunited with current VCU head coach Mike Rhoades, who he coached with prior on the staff of former VCU head coach and current Texas head coach Shaka Smart. Ballard's main focus was VCU's defense. The Rams finished 18-15 this past season and advanced to the Atlantic 10 Conference Quarterfinals. Forward Justin Tillman was named All-Atlantic 10 Conference First Team, as well as to the All-Defensive Team.

His most successful stretch came with the Rams from 2012-15. Ballard helped lead VCU to a 79-28 mark and three straight NCAA Tournament appearances during his initial tenure in Richmond from 2012-15. During that time, VCU won at least 26 games each season and finished each season ranked in the Associated Press Top-25. In all, Ballard coached three eventual NBA players at VCU, including Troy Daniels, Briante Weber and Treveon Graham.

At the time of his hiring at FIU, Ballard was the sixth former Smart assistant to become a head coach. Rhoades, Will Wade (LSU), Mike Jones (Radford), Jamion Christian (Mount St. Mary's) and Mike Morrell (UNC Asheville) are the others.

Ballard served as an assistant on Kevin Stallings' Pitt staff during the 2016-17 season, where he coached All-ACC Third Team and USBWA All-District II forward Michael Young and All-ACC Honorable Mention selection Jamel Artis. Young led the ACC in scoring averaging 19.6 points per game. Young went on to sign with the Washington Wizards while Artis signed with the Orlando Magic. In 2015-16, Ballard helped guide Illinois State to an 18-14 overall record and a 12-6 Missouri Valley Conference mark, which tied for second place and signified ISU's highest league finish and most conference wins since 2007-08. Working primarily with Illinois State's forwards, Ballard helped MiKyle McIntosh earn MVC Most-Improved Team accolades. McIntosh was also a 2016 All-MVC Honorable Mention Team selection.

In 2014-15, Ballard helped VCU to its first Atlantic 10 Conference Tournament title. VCU was ranked as high as No. 10 in the Associated Press Top-25 Poll during that period, and on his watch, the Rams earned five all-conference accolades, including two first-team honors.

During his first year as an assistant with the Rams, Ballard worked closely with shooting guard Troy Daniels, who would set a VCU single-season school record with 124 3-pointers. Daniels has since played for four NBA franchises. He signed a multi-year contract extension with the Memphis Grizzlies in 2016 and currently is with the Phoenix Suns.

HEAD COACH JEREMY BALLARD BIO



Ballard's three seasons on Smart's staff at VCU (2012-15) were preceded by five seasons at Tulsa (2007-12) where he helped guide the Golden Hurricane to 109 victories, including three 20-plus win seasons. Tulsa had nine all-conference honorees, including a first-team selection in each of his final four seasons with the Golden Hurricane. Ballard either recruited or coached three NBA players – Jordan Clarkson, Jerome Jordan and Ben Uzoh – during his time at Tulsa.

In his first season, Tulsa piled up 25 wins and a berth in the Conference USA championship game. The Golden Hurricane eventually won the inaugural College Basketball Invitational Championship and that postseason appearance was followed by back-to-back National Invitation Tournament showings.

Prior to his time with the Golden Hurricane, Ballard was an assistant at his alma mater Colgate University (2004-07). During his time as a student-athlete at Colgate,

Ballard won the prestigious ECAC Merit Medal Award twice, becoming only the third player in Colgate history to do so. He twice earned Patriot League Academic Honor Roll recognition and was given the title of the team's best defensive player by the coaching staff during his senior season. Ballard also served as a captain during his senior season.

An Atlanta native, Ballard graduated from Colgate in 2003 with a bachelor's degree in English and a minor in religion. He has a son, Khalif Jamal

COLLEGIATE COACHING HISTORY

YEAR	TEAM	TITLE	HC RECORD	POSTSEASON NOTES
2004-2007	Colgate	Assistant		
2008-12	Tulsa	Assistant		Three postseason berths (CBI Finals, NIT 2nd Round)
2012-15	VCU	Assistant		Three NCAA Tournament berths/Advanced to 2nd round in 2013
2015-16	Illinois State	Assistant		N/A
2016-17	Pittsburgh	Assistant		N/A
2017-18	VCU	Assistant		N/A
2018-19	FIU	Head Coach	20-14 (10-8 C-USA)	CIT Tournament Second Round
2019-20*	FIU	Head Coach	19-13 (9-9 C-USA)	Final remaining games were cancelled due to COVID-19*
2020-21	FIU	Head Coach	9-17 (2-15 C-USA)	N/A
2021-22	FIU	Head Coach	15-17 (5-13 C-USA)	C-USA First Round
<u>Total</u>			63-61 (26-45 C-USA)	

0

NICK GUADARRAMA



1

DASHON GITTENS



Gr. | Forward • 6-5, 250
Newington, Conn.
Perkiomen School
New Hampshire

OTHER NOTABLES

2022-23

10+ Points 6x
5+ Assists 2x
2+ 3PGF 7x
5+ Rebounds 7x

(Career/Season Highs)

Points

Career 34 vs. UMBC (1/10/21)
Season 19 vs. UAB (1/7/23)

Field Goals

Career 11 (3x), vs. Albany (1/8/22)
Season 7 vs. UAB (1/7/23)

Field Goal Attempts

Career 20 vs. UMBC (1/10/21)
Season 11 vs. UAB (1/7/23)

3-Point Field Goals

Career 5 (4x), last vs. UAB (1/7/23)
Season 5 vs. UAB (1/7/23)

3-Point Field Goal Attempts

Career 9 vs. Binghamton (3/6/22)
Season 8 vs. UAB (1/7/23)

Free Throws Made

Career 8 (2x), vs. Stony Brook (1/17/21)
Season 1 vs. Bryant (11/19/22)

Rebounds

Career 18 vs. Curry (11/5/19)
Season 9 vs. Stony Brook (11/23/22)

Assists

Career 6 (3x), vs. Stony Brook (1/16/21)
Season 5 (2x), vs. Stony Brook (11/23/22)

Blocks

Career 3 at UMass Lowell (2/20/21)
Season 2 (3x), at UTEP (1/19/23)

Steals

Career 4 at UMass Lowell (2/20/21)
Season 3 (3x), vs. Charlotte (1/5/23)



Fr. | Guard • 6-3
Hartford, Conn.
Putnam Science Academy

OTHER NOTABLES

2022-23

10+ Points 9x
5+ Assists -
2+ 3PGF 3x
5+ Rebounds 3x

(Career/Season Highs)

Points

Career 16 vs. Bryant (11/19/22)
Season 16 vs. Bryant (11/19/22)

Field Goals

Career 6 (2x), vs. Incarnate Word (12/21/22)
Season 6 (2x), vs. Incarnate Word (12/21/22)

Field Goal Attempts

Career 11 vs. Eastern Mich. (11/30/22)
Season 11 vs. Eastern Mich. (11/30/22)

3-Point Field Goals

Career 3 vs. Incarnate Word (12/21/22)
Season 3 vs. Incarnate Word (12/21/22)

3-Point Field Goal Attempts

Career 7 at FGCU (12/4/22)
Season 7 at FGCU (12/4/22)

Free Throws Made

Career 4 (2x), last vs. UAB (1/7/23)
Season 4 (2x), last vs. UAB (1/7/23)

Rebounds

Career 6 vs. UAB (1/7/23)
Season 6 vs. UAB (1/7/23)

Assists

Career 3 (3x), at North Texas (12/31/22)
Season 3 (3x), at North Texas (12/31/22)

Blocks

Career 1 (3x), vs. Eastern Mich. (11/30/22)
Season 1 (3x), vs. Eastern Mich. (11/30/22)

Steals

Career 2 (3x), vs. Eastern Mich. (11/30/22)
Season 2 (3x), vs. Eastern Mich. (11/30/22)

Opponent	Date	GS	MIN	Total		3-Pointers		Free throws		Rebounds			PF	A	TO	BLK	STL	PTS	AVG	
				FG-FGA	PCT	3FG-3FGA	PCT	FT-FTA	PCT	OFF	DEF	TOT								AVG
Houston Christian	11/07/2022	*	24:00	1-8	.125	0-3	.000	0-0	.000	4	0	4	4.0	0	2	1	0	0	2.0	
Fla. National	11/10/2022	*	17:22	3-6	.500	0-3	.000	0-0	.000	1	6	7	5.5	2	4	1	0	2	6.4	
at NC State	11/15/2022	*	22:39	2-4	.500	1-2	.500	0-0	.000	0	1	1	4.0	3	2	2	0	2	5.4	
Bryant	11/19/2022	*	23:22	1-3	.333	1-2	.500	1-3	.333	1	2	3	3.8	4	5	3	0	1	4.4	
Stony Brook	11/23/2022	*	25:58	3-8	.375	3-7	.429	0-0	.000	0	9	9	4.8	2	5	0	0	2	9.5	
Eastern Mich.	11/30/2022	*	26:25	3-7	.429	0-2	.000	0-0	.000	1	5	6	5.0	0	2	3	0	2	6.5	
at FGCU	12/04/2022	*	12:44	1-5	.200	1-3	.333	0-0	.000	0	4	4	4.9	2	1	2	0	0	3.0	
at Howard	12/13/2022	*	20:12	1-6	.167	0-3	.000	1-3	.333	1	1	2	4.5	2	2	1	0	3	3.4	
at Fla. Atlantic	12/17/2022	*	24:53	3-7	.429	1-2	.500	1-2	.500	1	3	4	4.4	2	1	4	0	3	8.5	
UW	12/21/2022	*	20:34	2-5	.400	1-4	.250	0-0	.000	1	2	3	4.3	2	0	4	1	0	5.1	
Florida Col.	12/29/2022	*	21:59	1-5	.200	0-2	.000	2-2	1.000	2	5	7	4.5	4	2	1	1	0	4.0	
at North Texas	12/31/2022	*	31:04	2-5	.400	1-2	.500	1-2	.500	1	4	5	4.6	2	1	0	0	2	6.5	
Charlotte	01/05/2023	*	24:59	3-9	.333	0-5	.000	0-0	.000	2	2	4	4.5	2	1	0	0	3	6.2	
UAB	01/07/2023	*	36:21	7-11	.636	5-8	.625	0-0	.000	1	4	5	4.6	3	2	2	0	1	19.6	
Fla. Atlantic	01/11/2023	*	41:40	5-10	.500	2-3	.667	2-2	1.000	1	1	2	4.4	3	3	4	0	0	14.7	
at Western Ky.	01/14/2023	*	33:32	4-12	.333	1-6	.167	1-2	.500	1	3	4	4.4	4	3	1	0	2	10.6	
North Texas	01/16/2023	*	27:24	5-7	.714	2-3	.667	3-3	1.000	0	2	2	4.2	1	0	3	2	0	15.7	
at UTEP	01/19/2023	*	32:14	4-9	.444	2-5	.400	2-2	1.000	0	1	2	4.1	2	1	3	2	0	12.7	
at UTSA	01/21/2023	*	22:54	1-8	.125	0-4	.000	0-0	.000	0	2	2	4.0	4	3	0	1	0	2.7	
Western Ky.	01/26/2023	*	21:13	2-5	.400	1-3	.333	0-0	.000	0	1	1	2.9	2	2	1	0	0	5.7	
Middle Tenn.	01/28/2023	*	29:04	4-7	.571	4-7	.571	0-0	.000	1	5	6	4.0	3	0	2	0	1	12.7	
at Charlotte	02/02/2023	*	23:28	2-5	.400	2-4	.500	0-0	.000	2	3	5	4.0	2	0	1	0	0	6.7	
at UAB	02/04/2023	*	26:44	2-9	.222	2-6	.333	0-1	.000	0	3	3	4.0	2	3	1	0	1	6.7	
Louisiana Tech	02/09/2023	*	25:00	3-5	.600	2-3	.667	0-0	.000	1	7	8	4.2	2	0	4	1	0	8.7	
Totals			24	615:44	65-166	.392	32-92	.348	14-22	.636	24	76	100	4.2	55	45	10	23	176	7.3

Player Averages

Games Played	Minutes/ game	Points/ game	FG Pct	3FG Pct	FT Pct	Rebounds/ game	Assists/ game	Turnovers/ game	Assist/Turnover ratio	Steals/ game	Blocks/ game
24	25.7	7.3	39.2	34.8	63.6	4.2	1.9	1.8	1.0	1.0	0.4

Opponent	Date	GS	MIN	Total		3-Pointers		Free throws		Rebounds			PF	A	TO	BLK	STL	PTS	AVG				
				FG-FGA	PCT	3FG-3FGA	PCT	FT-FTA	PCT	OFF	DEF	TOT								AVG			
Houston Christian	11/07/2022	*	10:16	1-3	.333	0-0	.000	0-0	.000	1	1	2	2.0	0	0	3	0	1	2	2.0			
Fla. National	11/10/2022	*	21:58	2-3	.667	1-1	1.000	0-0	.000	0	1	1	1.5	1	3	2	0	0	5	3.5			
at NC State	11/15/2022	*	21:51	3-6	.500	1-2	.500	0-0	.000	0	3	3	2.0	2	1	1	1	0	7	4.7			
Bryant	11/19/2022	*	26:58	5-10	.500	2-5	.400	4-5	.800	2	2	4	2.5	1	1	1	1	2	16	7.5			
Stony Brook	11/23/2022	*	15:04	2-3	.667	1-2	.500	0-0	.000	0	2	2	2.4	4	2	1	0	0	5	7.0			
Eastern Wash.	11/27/2022	*	21:50	4-7	.571	1-2	.500	2-3	.667	0	0	0	0.0	4	2	2	0	2	11	7.7			
Eastern Mich.	11/30/2022	*	27:13	6-11	.545	0-2	.000	2-6	.333	2	3	5	2.4	3	0	1	1	2	14	8.6			
at FGCU	12/04/2022	*	27:45	5-10	.500	2-7	.286	0-2	.000	1	1	2	2.4	3	0	5	0	0	12	9.0			
at Howard	12/13/2022	*	17:40	1-5	.200	0-1	.000	0-0	.000	0	2	2	2.3	2	3	1	0	0	2	8.2			
at Fla. Atlantic	12/17/2022	*	20:54	1-6	.167	0-1	.000	1-2	.500	0	3	3	2.4	0	1	1	0	0	3	7.7			
UW	12/21/2022	*	26:31	6-8	.750	3-5	.600	0-0	.000	0	2	2	2.4	4	3	2	0	2	15	8.4			
Florida Col.	12/29/2022	*	27:33	6-12	.500	0-1	.000	3-3	1.000	1	1	2	2.3	1	2	1	1	1	15	8.9			
at North Texas	12/31/2022	*	18:07	1-2	.500	0-0	.000	0-1	.000	0	2	2	2.3	3	3	2	0	2	2	8.4			
Charlotte	01/05/2023	*	15:15	1-2	.500	0-1	.000	0-0	.000	0	2	2	2.3	1	0	1	0	0	2	7.9			
UAB	01/07/2023	*	32:54	1-4	.250	0-3	.000	4-5	.800	3	3	6	2.5	4	2	2	0	1	6	7.8			
North Texas	01/16/2023	*	11:32	0-1	.000	0-0	.000	0-0	.000	0	0	0	0.0	4	1	1	0	0	0	7.3			
at UTEP	01/19/2023	*	23:58	4-5	.800	0-0	.000	3-3	1.000	1	1	2	2.4	1	1	0	0	0	11	7.5			
at UTSA	01/21/2023	*	20:29	5-9	.556	2-4	.500	0-0	.000	1	1	2	2.3	2	2	0	0	1	12	7.8			
Western Ky.	01/26/2023	*	19:26	4-6	.667	1-2	.500	0-0	.000	0	0	0	0.0	2	2	1	0	1	0	9	7.8		
Middle Tenn.	01/28/2023	*	26:06	5-9	.556	1-3	.333	1-2	.500	3	2	5	2.4	0	1	3	0	0	12	8.1			
at Charlotte	02/02/2023	*	25:06	1-2	.500	0-0	.000	0-0	.000	0	3	3	2.4	5	1	1	0	2	2	7.8			
at UAB	02/04/2023	*	17:59	1-4	.250	0-3	.000	0-0	.000	0	3	3	2.4	2	2	1	1	2	2	7.5			
Louisiana Tech	02/09/2023	*	22:09	0-4	.000	0-0	.000	2-2	1.000	1	2	3	2.4	4	2	1	0	0	2	7.3			
Rice	02/11/2023	*	12:25	1-3	.333	0-1	.000	0-0	.000	0	1	1	2.4	5	0	1	0	1	2	7.0			
at Middle Tenn.	02/18/2023	*	22:50	1-4	.250	0-1	.000	0-0	.000	0	1	1	2.3	1	2	4	0	0	2	6.8			
Totals			17	533:49	67-139	.482		15-47	.319		22-34	.647		16	42	58	2.3	57	36	6	19	171	6.8

Player Averages

Games Played	Minutes/ game	Points/ game	FG Pct	3FG Pct	FT Pct	Rebounds/ game	Assists/ game	Turnovers/ game	Assist/Turnover ratio	Steals/ game	Blocks/ game
25	21.4	6.8	48.2	31.9	64.7	2.3	1.4	1.5	0.9	0.8	0.2

CAREER STATISTICS

SEASON	TEAM	GP-GS	MIN/AVG	FG-FGA	FG%	3FG-3FGA	3FG%	FT-FTA	FT%	OFF	DEF	TOT	AVG	PF-FO	A	TO	BLK	STL	PTS	AVG
2018-19	UNH	26-11	638/24.5	73-161	.453	28-69	.406	29-60	.483	34	105	139	5.3	61-1	40	42	9	24	203	7.8
2019-20	UNH	29-26	914/31.5	135-281	.480	42-113	.372	62-92	.674	69	137	206	7.1	84-2	71	64	10	19	374	12.9
2020-21	UNH	16-16	516/32.3	72-162	.444	23-68	.338	57-68	.838	21	81	102	6.4	37-0	33	35	10	18	224	14.0
2021-22	UNH	25-25	856/34.2	119-276	.431	36-119	.303	43-63	.683	27	103	130	5.2	53-1	68	50	14	25	317	12.7
2022-23	FIU	24-24	616/25.7	65-166	.392	32-92	.348	14-22	.636	24	76	100	4.2	55-0	45	44	10	23	176	7.3
TOTAL FOR FIU		24-24	616/25.7	65-166	.392	32-92	.348	14-22	.636	24	76	100	4.2	55-0	45	44	10	23	176	7.3
TOTAL		120-102	3540/29.5	464-1046	.444	161-461	.349	205-305	.672	175	502	677	5.6	290-4	257	235	53	109	1294	10.8

CAREER STATISTICS

			Field Goals		3-Point		F-Throws		Rebounds								Scoring				
SEASON	TEAM	GP-GS	MIN	AVG	FG-FGA	FG%	3FG-3FGA	3FG%	FT-FTA	FT%	OFF	DEF	TOT	AVG	PF-FO	A	TO	BLK	STL	PTS	AVG
2022-23	FIU	25-17	534	21.4	67-139	.482	15-47	.319	22-34	.647	16	42	58	2.3	57-2	36	38	6	19	171	6.8
TOTAL		25-17	534	21.4	67-139	.482	15-47	.319	22-34	.647	16	42	58	2.3	57-2	36	38	6	19	171	6.8

2

DENVER JONES



So. | Guard • 6-4, 195
New Market, Ala.
Memphis Day HS
Garden City CC

OTHER NOTABLES

2022-23

10+ Points 22x
5+ Assists 1x
2+ 3PGF 15x
5+ Rebounds 8x

(Career/Season Highs)

Points

Career 29 vs. UAB (1/7/23)
Season 29 vs. UAB (1/7/23)

Field Goals

Career 10 (2x), vs. Rice (2/11/23)
Season 10 (2x), vs. Rice (2/11/23)

Field Goal Attempts

Career 18 (3x), at UTSA (1/21/23)
Season 18 (3x), at UTSA (1/21/23)

3-Point Field Goals

Career 7 vs. Southern Miss. (2/3/22)
Season 4 (2x), at UTEP (1/19/23)

3-Point Field Goal Attempts

Career 8 at UTEP (1/19/23)
Season 8 at UTEP (1/19/23)

Free Throws Made

Career 11 vs. UAB (1/7/23)
Season 11 vs. UAB (1/7/23)

Rebounds

Career 13 at Eastern Mich. (12/11/21)
Season 8 vs. Charlotte (1/5/23)

Assists

Career 6 (2x), vs. Eastern Wash. (11/27/22)
Season 6 (2x), vs. Eastern Wash. (11/27/22)

Blocks

Career 1 (3x), at FGCU (12/4/22)
Season 1 at FGCU (12/4/22)

Steals

Career 4 (6x), vs. La. Tech (2/9/23)
Season 4 (5x), vs. La. Tech (2/9/23)

3

JAVAUNTE HAWKINS



Jr. | Guard • 5-11, 165
Lee's Summit, Mo.
Lee's Summit North
Butler CC

OTHER NOTABLES

2022-23

10+ Points 8x
5+ Assists -
3+ 3PGF 5x
5+ Rebounds 1x

(Career/Season Highs)

Points

Career 22 at Eastern Mich. (12/11/21)
Season 15 vs. Fla. National (11/10/22)

Field Goals

Career 9 at Eastern Mich. (12/11/21)
Season 6 vs. Western Kentucky (1/27/23)

Field Goal Attempts

Career 20 at Eastern Mich. (12/11/21)
Season 12 vs. Fla. National (11/10/22)

3-Point Field Goals

Career 6 (2x), vs. Fla. Memorial (2/1/21)
Season 5 vs. Fla. National (11/10/22)

3-Point Field Goal Attempts

Career 13 vs. Fla. Memorial (2/1/21)
Season 10 vs. Fla. National (11/10/22)

Free Throws Made

Career 3 vs. Bryant (11/19/22)
Season 3 vs. Bryant (11/19/22)

Rebounds

Career 5 at Middle Tenn. (2/18/23)
Season 5 at Middle Tenn. (2/18/23)

Assists

Career 8 vs. Carver (12/21/20)
Season 4 at NC State (11/15/22)

Blocks

Career 1 (4x), vs. Eastern Wash. (11/27/22)
Season 1 vs. Eastern Wash. (11/27/22)

Steals

Career 3 vs. Fla. College (12/29/22)
Season 3 vs. Fla. College (12/29/22)

Opponent	Date	GS	MIN	Total			3-Pointers			Free throws			Rebounds			PF	A	TO	BLK	STL	PTS	AVG
				FG-FGA	PCT	3FG-3FGA	PCT	FT-FTA	PCT	OFF	DEF	TOT										
Houston Christian	11/07/2022	*	27:57	7-8	.875	1-1	1.000	8-8	1.000	0	5	5	5.0	0	3	0	2	23	23.0			
Fla. National	11/10/2022	*	19:46	4-8	.500	1-2	.500	3-4	.750	0	2	2	3.5	1	3	1	0	12	17.5			
at NC State	11/15/2022	*	28:07	7-12	.583	2-7	.286	3-5	.600	0	1	1	2.7	0	1	5	0	2	19	18.0		
Bryant	11/19/2022	*	35:11	9-17	.529	3-7	.429	1-1	1.000	0	6	6	3.5	1	2	2	0	4	22	19.0		
Stony Brook	11/23/2022	*	27:44	10-14	.714	4-7	.571	2-2	1.000	0	3	3	3.4	1	2	1	0	2	26	20.4		
Eastern Wash.	11/27/2022	*	34:16	4-8	.500	1-4	.250	7-7	1.000	1	5	6	3.8	3	6	3	0	1	16	19.7		
at FGCU	12/04/2022	*	29:11	2-8	.250	1-3	.333	1-2	.500	2	3	5	4.0	3	3	3	1	3	6	17.7		
at Howard	12/13/2022	*	35:36	9-16	.563	3-5	.600	0-0	.000	1	1	2	3.8	0	0	4	0	3	21	18.1		
at Fla. Atlantic	12/17/2022	*	31:50	3-9	.333	0-2	.000	6-7	.857	1	2	3	3.7	0	0	6	0	4	12	17.4		
UIW	12/21/2022	*	30:40	5-10	.500	3-6	.500	7-7	1.000	1	3	4	3.7	1	3	2	0	2	20	17.7		
at North Texas	12/31/2022	*	33:17	9-16	.563	3-5	.600	3-4	.750	1	1	2	3.5	3	0	4	0	1	24	18.3		
Charlotte	01/05/2023	*	37:09	7-13	.538	2-6	.333	4-5	.800	0	8	8	3.9	2	3	0	0	0	20	18.2		
UAB	01/07/2023	*	40:37	8-18	.444	2-7	.286	11-11	1.000	3	2	5	4.0	2	4	6	0	3	29	19.4		
Fla. Atlantic	01/11/2023	*	41:59	8-18	.444	2-4	.500	7-8	.875	1	3	4	4.0	1	2	2	0	0	25	19.6		
at Western Ky.	01/14/2023	*	34:20	3-10	.300	2-4	.500	1-2	.500	0	2	2	3.9	4	2	4	0	1	9	18.9		
North Texas	01/16/2023	*	35:29	7-18	.389	1-6	.167	4-7	.571	2	1	3	3.8	0	1	5	0	0	19	18.9		
at UTEP	01/19/2023	*	33:54	5-10	.500	4-8	.500	4-4	1.000	0	2	2	3.7	2	1	4	0	2	18	18.9		
at UTSA	01/21/2023	*	32:25	8-18	.444	2-11	.182	9-9	1.000	2	3	5	3.8	4	1	0	0	1	27	19.3		
Western Ky.	01/26/2023	*	31:47	6-14	.429	3-7	.429	2-2	1.000	1	2	3	3.7	0	3	4	0	2	17	19.2		
Middle Tenn.	01/28/2023	*	31:02	6-15	.400	3-7	.429	6-6	1.000	1	6	7	3.9	1	3	2	0	1	21	19.3		
at Charlotte	02/02/2023	*	35:44	9-16	.563	1-6	.167	3-5	.600	1	3	4	3.9	1	2	3	0	4	22	19.4		
at UAB	02/04/2023	*	37:46	7-13	.538	3-6	.500	5-7	.714	0	4	4	3.9	4	2	4	0	4	22	19.5		
Louisiana Tech	02/09/2023	*	35:03	7-16	.438	0-6	.000	7-11	.636	1	1	2	3.8	2	3	4	0	4	21	19.6		
Rice	02/11/2023	*	32:46	10-14	.714	1-4	.250	6-6	1.000	1	0	1	3.7	5	2	4	0	0	27	19.9		
Totals			24	793:37	160-319	.502	48-131	.366	110-130	.846	20	69	89	3.7	41	49	76	1	46	478	19.9	

Player Averages

Games Played	Minutes/game	Points/game	FG Pct	3FG Pct	FT Pct	Rebounds/game	Assists/game	Turnovers/game	Assist/Turnover ratio	Steals/game	Blocks/game
24	33.1	19.9	50.2	36.6	84.6	3.7	2.0	3.2	0.6	1.9	0.0

Opponent	Date	GS	MIN	Total		3-Pointers		Free throws		Rebounds			PF	A	TO	BLK	STL	PTS	AVG		
				FG-FGA	PCT	3FG-3FGA	PCT	FT-FTA	PCT	OFF	DEF	TOT								AVG	
Houston Christian	11/07/2022	*	27:03	5-11	.455	1-4	.250	0-0	.000	0	1	1	1.0	1	2	2	0	2	11	11.0	
Fla. National	11/10/2022	*	17:20	5-12	.417	5-10	.500	0-0	.000	0	1	1	1.0	0	3	0	0	1	15	13.0	
at NC State	11/15/2022	*	21:29	0-2	.000	0-2	.000	0-0	.000	0	1	1	1.0	0	4	2	0	0	0	8.0	
Bryant	11/19/2022	*	29:38	4-11	.364	3-7	.429	3-3	1.000	0	2	2	1.3	1	3	2	0	2	14	10.0	
Stony Brook	11/23/2022	*	17:28	3-9	.333	3-8	.375	0-0	.000	0	3	3	1.6	0	1	0	0	2	9	9.8	
Eastern Wash.	11/27/2022	*	29:07	4-7	.571	3-5	.600	0-0	.000	1	1	2	1.7	1	0	3	1	1	11	10.0	
Eastern Mich.	11/30/2022	*	33:11	4-11	.364	1-5	.200	0-0	.000	0	2	2	1.7	0	2	0	0	2	9	9.9	
at FGCU	12/04/2022	*	22:56	1-6	.167	0-4	.000	0-0	.000	0	3	3	1.9	1	1	1	0	0	2	8.9	
at Howard	12/13/2022	*	23:37	1-6	.167	1-5	.200	2-2	1.000	2	2	4	2.1	2	1	1	0	1	5	8.4	
at Fla. Atlantic	12/17/2022	*	13:54	2-4	.500	0-2	.000	0-0	.000	0	1	1	2.0	0	0	1	0	0	4	8.0	
UIW	12/21/2022	*	09:46	0-3	.000	0-3	.000	0-0	.000	1	1	2	2.0	2	1	2	0	0	0	7.3	
Florida Col.	12/29/2022	*	24:02	3-9	.333	2-7	.286	2-2	1.000	0	3	3	2.1	2	3	1	0	3	10	7.5	
at North Texas	12/31/2022	*	11:01	0-3	.000	0-1	.000	0-0	.000	0	0	0	1.9	0	0	0	0	0	0	6.9	
Charlotte	01/05/2023	*	15:01	1-2	.500	1-2	.500	0-0	.000	0	0	0	1.8	0	2	0	0	0	0	3.6	
UAB	01/07/2023	*	15:20	2-6	.333	2-4	.500	0-0	.000	0	1	1	1.7	1	1	0	0	1	6	6.6	
Fla. Atlantic	01/11/2023	*	18:07	2-5	.400	0-2	.000	1-1	1.000	0	3	3	1.8	1	0	0	0	0	5	6.5	
at Western Ky.	01/14/2023	*	20:00	0-3	.000	0-2	.000	0-0	.000	1	1	2	1.8	2	0	0	0	0	1	6.1	
North Texas	01/16/2023	*	18:28	0-2	.000	0-1	.000	2-2	1.000	0	2	2	1.8	0	2	0	0	0	2	5.9	
at UTEP	01/19/2023	*	22:42	2-6	.333	1-4	.250	0-0	.000	0	1	1	1.8	1	2	1	0	1	5	5.8	
at UTSA	01/21/2023	*	13:18	2-4	.500	2-3	.667	0-0	.000	0	0	0	1.7	3	0	1	0	1	6	5.9	
Western Ky.	01/26/2023	*	17:54	6-8	.750	2-3	.667	0-0	.000	0	2	2	1.7	3	1	0	0	0	14	6.2	
Middle Tenn.	01/28/2023	*	19:38	4-6	.667	2-3	.667	2-2	1.000	1	0	1	1.7	1	2	3	0	1	12	6.5	
at Charlotte	02/02/2023	*	18:50	0-2	.000	0-1	.000	2-2	1.000	0	3	3	1.7	0	0	2	0	0	2	6.3	
at UAB	02/04/2023	*	15:44	0-4	.000	0-3	.000	0-0	.000	1	0	1	1.7	1	1	0	0	3	6.0		
Louisiana Tech	02/09/2023	*	14:40	1-5	.200	0-4	.000	0-0	.000	2	1	3	1.8	2	1	1	0	0	2	5.9	
Rice	02/11/2023	*	20:09	3-7	.429	1-3	.333	0-0	.000	0	2	2	1.8	1	3	0	0	0	7	5.9	
at Middle Tenn.	02/18/2023	*	24:47	4-8	.500	3-5	.600	0-0	.000	1	4	5	1.9	2	1	4	0	3	11	6.1	
Totals			9	535:09	59-162	.364	33-103	.320	14-14	1.000	10	41	51	1.9	28	37	2	1	25	165	6.1

Player Averages

Games Played	Minutes/game	Points/game	FG Pct	3FG Pct	FT Pct	Rebounds/game	Assists/game	Turnovers/game	Assist/Turnover ratio	Steals/game	Blocks/game
27	19.8	6.1	36.4	32.0	100.0	1.9	1.4	1.0	1.4	0.9	0.0

CAREER STATISTICS

		Field Goals			3-Point		F-Throws		Rebounds						Scoring						
SEASON TEAM	GP-GS	MIN/AVG	FG-FGA	FG%	3FG-3FGA	3FG%	FT-FTA	FT%	OFF	DEF	TOT	AVG	PF-FO	A	TO	BLK	STL	PTS	AVG		
2021-22	FIU	31-7	832/26.8		114-294	.388	49-142	.345	112-125	.896	22	93	115	3.7	45-0	71	52	2	28	389	12.5
2022-23	FIU	24-24	794/33.1		160-319	.502	48-131	.366	110-130	.846	20	69	89	3.7	46-1	120	76	1	46	478	19.9
TOTAL		55-31	1626/29.6		274-613	.447	97-273	.355	222-255	.871	42	162	204	3.7	81-1	149	128	3	74	867	15.8

4

ARTURO DEAN



11

JAYDEN BREWER



Fr. | Guard • 5-11
Miami, Fla.
Putnam Science Academy

OTHER NOTABLES

2022-23

10+ Points 19x
3+ Steals 9x
2+ 3PF 1x
5+ Rebounds 11x

(Career/Season Highs)

Points

Career 19 vs. Houston Christian (11/7/22)

Season 19 vs. Houston Christian (11/7/22)

Field Goals

Career 9 vs. Houston Christian (11/7/22)

Season 9 vs. Houston Christian (11/7/22)

Field Goal Attempts

Career 19 at Middle Tenn. (2/18/23)

Season 19 at Middle Tenn. (2/18/23)

3-Point Field Goals

Career 2 (2x), at Western Kentucky (1/14/23)

Season 2 (2x), at Western Kentucky (1/14/23)

3-Point Field Goal Attempts

Career 4 vs. Stony Brook (11/23/22)

Season 4 vs. Stony Brook (11/23/22)

Free Throws Made

Career 4 vs. Stony Brook (11/23/22)

Season 4 vs. Stony Brook (11/23/22)

Rebounds

Career 9 at Western Kentucky (1/14/23)

Season 9 at Western Kentucky (1/14/23)

Assists

Career 7 vs. Middle Tenn. (1/28/23)

Season 7 vs. Middle Tenn. (1/28/23)

Blocks

Career 2 at UTEP (1/19/23)

Season 2 at UTEP (1/19/23)

Steals

Career 5 (3x), vs. La. Tech (2/9/23)

Season 5 (3x), vs. La. Tech (2/9/23)



Fr. | Guard • 6-6
Indianapolis, Ind.
Combine Prep

OTHER NOTABLES

2022-23

10+ Points -
5+ Assists -
3+ 3PF -
5+ Rebounds -

(Career/Season Highs)

Points

Career 8 vs. Fla. National (11/10/22)

Season 8 vs. Fla. National (11/10/22)

Field Goals

Career 3 (2x), at NC State (11/15/22)

Season 3 (2x), at NC State (11/15/22)

Field Goal Attempts

Career 6 at NC State (11/15/22)

Season 6 at NC State (11/15/22)

3-Point Field Goals

Career --

Season --

3-Point Field Goal Attempts

Career 1 (2x), at NC State (11/15/22)

Season 1 (2x), at NC State (11/15/22)

Free Throws Made

Career 2 vs. Fla. National (11/10/22)

Season 2 vs. Fla. National (11/10/22)

Rebounds

Career 3 vs. Fla. National (11/10/22)

Season 3 vs. Fla. National (11/10/22)

Assists

Career 1 (2x), vs. Stony Brook (11/23/22)

Season 1 (2x), vs. Stony Brook (11/23/22)

Blocks

Career 1 vs. Fla. National (11/10/22)

Season 1 vs. Fla. National (11/10/22)

Steals

Career 2 vs. Fla. National (11/10/22)

Season 2 vs. Fla. National (11/10/22)

Opponent	Date	GS	MIN	Total		3-Pointers		Free throws		Rebounds				PF	A	TO	BLK	STL	PTS	AVG	
				FG-FGA	PCT	3FG-3FGA	PCT	FT-FTA	PCT	OFF	DEF	TOT	AVG								
Houston Christian	11/07/2022		28:10	9-15	.600	1-3	.333	0-0	.000	0	6	6	6.0	2	3	1	1	5	19	19.0	
Fla. National	11/10/2022		22:09	5-8	.625	2-2	1.000	2-4	.500	1	3	4	5.0	3	2	4	0	2	14	16.5	
at NC State	11/15/2022		17:45	3-10	.300	0-0	.000	0-0	.000	2	2	4	4.7	3	2	4	0	0	6	13.0	
Bryant	11/19/2022		25:59	5-10	.500	1-3	.333	3-5	.600	0	4	4	4.5	4	5	4	0	2	14	13.0	
Stony Brook	11/23/2022		23:51	4-9	.500	0-4	.000	4-4	1.000	1	4	5	4.6	2	5	3	0	2	12	13.0	
Eastern Wash.	11/27/2022		24:57	7-10	.700	0-1	.000	3-3	1.000	0	3	3	4.3	3	2	6	0	3	17	13.7	
Eastern Mich.	11/30/2022		28:15	7-14	.500	0-3	.000	0-0	.000	1	0	1	3.9	2	2	4	0	1	14	13.7	
at FGCU	12/04/2022		28:41	4-13	.308	0-1	.000	0-0	.000	1	2	3	3.8	3	1	1	0	2	8	13.0	
at Howard	12/13/2022		21:58	4-10	.400	0-2	.000	0-0	.000	2	4	6	4.0	1	1	4	0	2	8	12.4	
at Fla. Atlantic	12/17/2022	*	31:16	4-9	.444	0-1	.000	0-1	.000	1	2	3	3.9	1	2	3	0	3	8	12.0	
UIW	12/21/2022	*	26:22	6-14	.429	0-2	.000	0-1	.000	1	1	2	3.7	0	4	3	0	2	12	12.0	
Florida Col.	12/29/2022	*	31:59	6-11	.545	0-3	.000	1-4	.250	1	5	6	3.9	4	4	4	0	0	13	12.1	
at North Texas	12/31/2022	*	30:00	4-8	.500	0-0	.000	1-2	.500	2	3	5	4.0	4	3	1	0	0	9	11.8	
Charlotte	01/05/2023	*	30:36	7-13	.538	0-1	.000	1-2	.500	1	0	1	3.8	0	0	3	1	2	15	12.1	
UAB	01/07/2023	*	35:42	6-14	.429	1-3	.333	3-6	.500	2	2	4	3.8	0	4	5	0	4	16	12.3	
Fla. Atlantic	01/11/2023	*	37:53	4-16	.250	1-3	.333	1-1	1.000	0	4	4	3.8	3	4	1	1	4	10	12.2	
at Western Ky.	01/14/2023	*	34:58	7-14	.500	2-5	.400	2-4	.500	3	6	9	4.1	1	3	2	1	5	18	12.5	
North Texas	01/16/2023	*	23:53	3-3	1.000	0-0	.000	1-4	.250	2	4	6	4.2	5	3	5	0	2	7	12.2	
at UTEP	01/19/2023	*	26:55	3-7	.429	0-1	.000	1-2	.500	1	2	3	4.2	1	2	2	2	1	7	11.9	
at UTSA	01/21/2023	*	34:17	3-8	.375	1-3	.333	1-2	.500	1	3	4	4.2	3	6	3	1	4	8	11.8	
Western Ky.	01/26/2023	*	31:08	6-11	.545	1-3	.333	2-3	.667	2	4	6	4.2	3	6	2	0	3	15	11.9	
Middle Tenn.	01/28/2023	*	33:00	2-6	.333	0-0	.000	2-3	.667	2	4	6	4.3	4	7	7	0	4	6	11.6	
at Charlotte	02/02/2023	*	30:16	5-10	.500	0-0	.000	2-3	.667	0	3	3	4.3	3	4	2	0	0	12	11.7	
at UAB	02/04/2023	*	33:28	6-15	.400	0-0	.000	3-6	.500	1	2	3	4.2	4	6	4	0	4	15	11.8	
Louisiana Tech	02/09/2023	*	30:22	4-9	.444	0-1	.000	2-2	1.000	1	4	5	4.2	4	2	4	0	5	10	11.7	
Rice	02/11/2023	*	33:32	5-15	.333	0-2	.000	0-0	.000	0	2	2	4.2	1	2	1	0	2	10	11.7	
at Middle Tenn.	02/18/2023	*	33:18	5-19	.263	1-4	.250	4-4	1.000	1	4	5	4.2	3	3	1	1	1	15	11.8	
Totals			18	790:40	134-300	.447	11-51	.216	39-66	.591	30	83	113	4.2	66	88	84	8	67	318	11.8

Player Averages

Games Played	Minutes/game	Points/game	FG Pct	3FG Pct	FT Pct	Rebounds/game	Assists/game	Turnovers/game	Assist/Turnover ratio	Steals/game	Blocks/game
27	29.3	11.8	44.7	21.6	59.1	4.2	3.3	3.1	1.0	2.5	0.3

CAREER STATISTICS

			Field Goals		3-Point		F-Throws		Rebounds							Scoring				
SEASON TEAM	GP-GS	MIN/AVG	FG-FGA	FG%	3FG-3FGA	3FG%	FT-FTA	FT%	OFF	DEF	TOT	AVG	PF-FO	A	TO	BLK	STL	PTS	AVG	
2022-23	FIU	27-18	791/29.3	134-300	.447	11-51	.216	39-66	.591	30	83	113	4.2	66-1	88	84	8	67	318	11.8
TOTAL		27-18	791/29.3	134-300	.447	11-51	.216	39-66	.591	30	83	113	4.2	66-1	88	84	8	67	318	11.8

CAREER STATISTICS

			Field Goals		3-Point		F-Throws		Rebounds							Scoring				
SEASON TEAM	GP-GS	MIN/AVG	FG-FGA	FG%	3FG-3FGA	3FG%	FT-FTA	FT%	OFF DEF	TOT	AVG	PF-FO	A	TO	BLK	STL	PTS	AVG		
2022-23	FIU	14-0	68/4.9	11-22	.500	0-3	.000	4-7	.571	2	10	12	0.9	4-0	3	6	1	4	26	1.9
TOTAL		14-0	68/4.9	11-22	.500	0-3	.000	4-7	.571	2	10	12	0.9	4-0	3	6	1	4	26	1.9



12

DANTE WILCOX



Sr. | Forward • 6-6, 220
West Palm Beach, Fla.
Oxbridge Academy

OTHER NOTABLES

2022-23

10+ Points	-
5+ Assists	-
2+ 3PFG	-
5+ Rebounds	-

(Career/Season Highs)

Points	
Career	10 vs. Central Mich. (12/1/20)
Season	6 vs. Fla. College (12/29/22)
Field Goals	
Career	4 vs. Marshall (1/23/21)
Season	2 vs. Fla. College (12/29/22)
Field Goal Attempts	
Career	6 (3x), at UAB (1/13/22)
Season	3 (2x), vs. Fla. National (11/10/22)
3-Point Field Goals	
Career	--
Season	--
3-Point Field Goal Attempts	
Career	1 (6x)
Season	--
Free Throws Made	
Career	4 vs. Ga. Southern (12/19/20)
Season	--
Rebounds	
Career	8 at Western Ky. (2/28/21)
Season	6 vs. Fla. National (11/10/22)
Assists	
Career	2 (6x)
Season	2 at North Texas (12/31/22)
Blocks	
Career	3 at UAB (1/13/22)
Season	1 vs. Houston Christian (11/7/22)
Steals	
Career	2 (4x)
Season	1 vs. Fla. College (12/29/22)

15

DARRYON PRESCOTT



Fr. | Center • 7-0
Philadelphia, Pa.
Math Civics & Sciences

OTHER NOTABLES

2022-23

10+ Points	-
5+ Assists	-
3+ 3PFG	-
5+ Rebounds	-

(Career/Season Highs)

Points	
Career	--
Season	--
Field Goals	
Career	--
Season	--
Field Goal Attempts	
Career	--
Season	--
3-Point Field Goals	
Career	--
Season	--
3-Point Field Goal Attempts	
Career	--
Season	--
Free Throws Made	
Career	--
Season	--
Rebounds	
Career	--
Season	--
Assists	
Career	--
Season	--
Blocks	
Career	--
Season	--
Steals	
Career	--
Season	--

Opponent	Date	GS	MIN	Total	3-Pointers	Free throws	Rebounds	PF	A	TO	BLK	STL	PTS	AVG
Houston Christian	11/07/2022		10:05	0-3 .000	0-0 .000	0-0 .000	2 0 2 2.0	0	1	0	1	0	0	0.0
Fla. National	11/10/2022		10:40	1-3 .333	0-0 .000	0-0 .000	3 3 6 4.0	1	0	0	0	0	2	1.0
at NC State	11/15/2022		07:51	0-0 .000	0-0 .000	0-0 .000	0 0 0 2.7	1	0	1	0	0	0	0.7
Stony Brook	11/23/2022		05:42	0-0 .000	0-0 .000	0-0 .000	0 0 0 2.0	1	0	0	0	0	0	0.5
Eastern Wash.	11/27/2022		01:57	0-2 .000	0-2 .000	0-0 .000	0 0 0 1.6	0	0	0	0	0	0	0.4
at Howard	12/13/2022		02:12	0-1 .000	0-0 .000	0-0 .000	1 0 1 1.5	0	0	1	0	0	0	0.3
UIW	12/21/2022		02:09	0-0 .000	0-0 .000	0-0 .000	0 1 1 1.4	2	0	0	0	0	0	0.3
Florida Col.	12/29/2022		10:32	2-2 1.000	0-0 .000	2-2 1.000	1 1 2 1.5	1	0	1	0	1	6	1.0
at North Texas	12/31/2022		13:43	1-2 .500	0-0 .000	0-0 .000	1 1 2 1.6	4	2	3	0	0	2	1.1
Charlotte	01/05/2023		02:13	0-0 .000	0-0 .000	0-0 .000	0 0 0 1.4	2	0	0	0	0	0	1.0
at UTSA	01/21/2023		01:53	0-0 .000	0-0 .000	0-0 .000	0 0 0 1.3	0	0	0	1	0	0	0.9
at Middle Tenn.	02/18/2023		07:00	0-0 .000	0-0 .000	0-0 .000	0 0 0 1.2	2	0	1	0	0	0	0.8
Totals			0 75:57	4-13 .308	0-2 .000	2-2 1.000	8 6 14 1.2	14	3	7	2	1	10	0.8

Player Averages

Games Played	Minutes/game	Points/game	FG Pct	3FG Pct	FT Pct	Rebounds/game	Assists/game	Turnovers/game	Assist/Turnover ratio	Steals/game	Blocks/game
12	6.3	0.8	30.8	0.0	100.0	1.2	0.3	0.6	0.4	0.1	0.2

CAREER STATISTICS

SEASON TEAM GP-GS MIN														Field Goals		3-Point		F-Throws		Rebounds		PF-FO		A TO BLK STL		Scoring					
														FG	FG%	3FG	3FG%	FT	FT%	OFF	DEF	TOT	AVG	PF	FO	A	TO	BLK	STL	PTS	AVG
2019-20	FIU	6-0	37	6.1	3-4	.750	0-0	.000	1-3	.333	3	5	8	1.3	11	0	4	1	0	7	1.2										
2020-21	FIU	25-3	350	14.0	42-71	.592	0-0	.000	15-26	.577	32	56	88	3.5	62	2	10	29	9	6	99	4.0									
2021-22	FIU	32-0	340	10.6	28-53	.528	0-6	.000	4-15	.267	31	47	78	2.4	42	0	20	22	7	12	60	1.9									
2022-23	FIU	12-0	76	6.3	4-13	.308	0-2	.000	2-2	1.000	8	6	14	1.2	14	0	3	7	2	1	10	0.8									
TOTAL		75-3	802	10.7	77-141	.546	0-8	.000	22-46	.478	74	114	188	2.5	129	2	33	62	19	19	176	2.3									

CAREER STATISTICS



20

AUSTIN WILLIAMS



Gr. | Guard • 6-4, 200
Roseland, N.J.
Seton Hall Prep
Hartford

OTHER NOTABLES

2022-23

10+ Points	-
5+ Assists	-
2+ 3PF	-
5+ Rebounds	-

(Career/Season Highs)

Points	
Career	34 vs. Vermont (2/14/22)
Season	--
Field Goals	
Career	13 vs. Vermont (2/14/22)
Season	--
Field Goal Attempts	
Career	23 at Stony Brook (2/19/22)
Season	--
3-Point Field Goals	
Career	4 (3x), vs. Vermont (2/14/22)
Season	--
3-Point Field Goal Attempts	
Career	8 at Stony Brook (2/19/22)
Season	--
Free Throws Made	
Career	9 vs. UMass Lowell (3/13/21)
Season	--
Rebounds	
Career	15 vs. Binghamton (2/27/21)
Season	--
Assists	
Career	7 (4x)
Season	--
Blocks	
Career	2 (3x), vs. Vermont (2/14/22)
Season	--
Steals	
Career	5 at UMBC (2/9/22)
Season	--

21

JOHN WILLIAMS JR.



Gr. | Guard • 6-4, 190
Augusta, Ga.
T.W. Josey
Glenville State

OTHER NOTABLES

2022-23

10+ Points	7x
5+ Assists	-
3+ 3PF	-
5+ Rebounds	-

(Career/Season Highs)

Points	
Career	52 at Frostburg St. (2/8/21)
Season	16 vs. Rice (2/11/23)
Field Goals	
Career	19 at Frostburg St. (2/8/21)
Season	8 vs. Rice (2/11/23)
Field Goal Attempts	
Career	28 vs. Salem (WV) (2/21/22)
Season	11 vs. Rice (2/11/23)
3-Point Field Goals	
Career	9 at Frostburg St. (2/8/21)
Season	1 (2x), vs. Eastern Wash. (11/27/22)
3-Point Field Goal Attempts	
Career	16 at Wheeling (1/5/22)
Season	4 vs. Bryant (11/19/22)
Free Throws Made	
Career	12 vs. Notre Dame (OH) (12/1/21)
Season	4 (2x), vs. Incarnate Word (12/21/22)
Rebounds	
Career	14 at Fairmont St. (2/2/22)
Season	4 (4x), vs. Eastern Mich. (1/30/22)
Assists	
Career	14 vs. Davis & Elkins (1/12/22)
Season	3 vs. Stony Brook (11/23/22)
Blocks	
Career	3 (4x)
Season	1 (3x), vs. Eastern Wash. (11/27/22)
Steals	
Career	4 (2x), at Charleston (WV) (2/23/22)
Season	2 (3x), vs. Eastern Wash. (11/27/22)

Opponent	Date	GS	MIN	Total FG-FGA	PCT	3-Pointers 3FG-3FGA	PCT	Free throws FT-FTA	PCT	Rebounds OFF DEF TOT	PF	A	TO	BLK	STL	PTS	AVG					
Houston Christian	11/07/2022		24:37	5-9	.556	0-2	.000	0-0	.000	0	4	4	0	1	1	1	10	10.0				
Fla. National	11/10/2022		15:14	5-8	.625	0-3	.000	0-2	.000	1	1	2	3	0	2	0	2	10	10.0			
at NC State	11/15/2022		20:27	6-8	.750	0-1	.000	2-2	1.000	1	3	4	3	2	2	1	14	11.3				
Bryant	11/19/2022		12:47	1-7	.143	1-4	.250	1-2	.500	0	1	1	2	8	1	1	2	4	9.5			
Stony Brook	11/23/2022		18:25	1-4	.250	0-2	.000	0-0	.000	1	2	3	2	3	1	0	2	2	8.0			
Eastern Wash.	11/27/2022	*	27:22	4-9	.444	1-2	.500	4-4	1.000	1	3	4	3	0	2	2	12	8.8				
Eastern Mich.	11/30/2022	*	31:03	5-8	.625	0-0	.000	3-6	.500	0	4	4	3	1	0	2	13	9.4				
at FGCU	12/04/2022		15:57	1-7	.143	0-3	.000	0-0	.000	0	2	2	3	0	1	2	0	2	8.5			
at Howard	12/13/2022		08:24	0-3	.000	0-1	.000	0-0	.000	0	1	1	2	8	1	0	1	0	7.6			
at Fla. Atlantic	12/17/2022		12:54	1-4	.250	0-0	.000	0-0	.000	0	0	0	2	5	1	0	1	0	2	7.0		
UIW	12/21/2022		15:08	2-3	.667	0-1	.000	4-8	.500	0	2	2	2	5	1	2	1	0	3	8	7.1	
Florida Col.	12/29/2022		16:21	1-4	.250	0-3	.000	2-4	.500	0	1	1	2	3	0	2	1	0	4	6.8		
at North Texas	12/31/2022		10:52	0-3	.000	0-2	.000	1-2	.500	2	0	2	2	3	1	0	2	0	0	1	6.4	
Charlotte	01/05/2023		08:09	0-2	.000	0-1	.000	0-0	.000	0	1	1	2	2	1	0	0	0	1	0	5.9	
UAB	01/07/2023		02:40	0-1	.000	0-0	.000	0-0	.000	1	1	2	2	2	0	0	3	0	0	0	5.5	
Fla. Atlantic	01/11/2023		04:13	0-0	.000	0-0	.000	0-0	.000	0	0	0	2	1	3	0	1	1	0	0	5.2	
at Western Ky.	01/14/2023		09:15	1-5	.200	0-1	.000	0-0	.000	1	2	3	2	1	1	3	1	1	2	5.0		
North Texas	01/16/2023		05:17	0-1	.000	0-1	.000	0-0	.000	0	2	2	2	1	0	0	0	0	0	0	4.7	
at UTEP	01/19/2023		15:27	1-3	.333	1-2	.500	0-0	.000	0	2	2	2	1	2	0	0	0	0	3	4.6	
at UTSA	01/21/2023		04:00	0-1	.000	0-1	.000	0-0	.000	0	0	0	2	0	1	0	0	0	0	0	4.4	
Western Ky.	01/26/2023		05:22	0-1	.000	0-1	.000	0-0	.000	0	0	0	1	9	0	0	0	0	0	0	4.2	
Middle Tenn.	01/28/2023		08:01	1-3	.333	0-1	.000	0-0	.000	0	0	0	1	8	1	0	0	0	1	2	4.1	
at Charlotte	02/02/2023		09:38	0-2	.000	0-1	.000	0-0	.000	0	0	0	1	7	1	0	1	0	0	0	3.9	
at UAB	02/04/2023		02:42	0-1	.000	0-0	.000	0-0	.000	0	0	0	1	7	0	0	1	0	0	0	3.8	
Louisiana Tech	02/09/2023		03:57	0-1	.000	0-1	.000	0-0	.000	0	0	0	1	6	0	0	0	0	0	0	3.6	
Rice	02/11/2023		22:36	8-11	.727	0-2	.000	0-0	.000	0	3	3	1	7	2	1	0	0	0	0	16	4.1
at Middle Tenn.	02/18/2023	*	24:48	5-9	.556	0-2	.000	2-2	1.000	0	2	2	1	7	1	1	3	0	1	12	4.4	
Totals			3	355:35	48-118	.407	3-38	.079	19-32	.594	8	37	45	17	26	22	6	15	118	4.4		

Player Averages

Games Played	Minutes/game	Points/game	FG Pct	3FG Pct	FT Pct	Rebounds/game	Assists/game	Turnovers/game	Assist/Turnover ratio	Steals/game	Blocks/game
27	13.2	4.4	40.7	7.9	59.4	1.7	0.8	1.0	0.8	0.6	0.2

CAREER STATISTICS


Scoring																		
SEASON	TEAM	GP-GS	MIN/AVG	Field Goals FG-FGA	FG%	3-Point 3FG-3FGA	3FG%	F-Throws FT-FTA	FT%	Rebounds OFF DEF TOT	PF-FO	A	TO	BLK	STL	PTS	AVG	
2017-18	Marist	29-2	483/16.7	68-143	.476	5-31	.161	33-58	.569	11 71 82	28	69-1	35	63	4	20	174	6.0
2018-19	Marist	31-1	508/16.4	55-105	.524	2-5	.400	26-53	.491	21 54 75	2.4	69-1	35	47	4	22	138	4.5
2020-21	Hart	24-24	768/32.0	125-246	.508	24-73	.329	64-93	.688	27 122 149	6.2	67-1	39	55	9	27	338	14.1
2021-22	Hart	27-27	883/32.7	163-326	.500	24-78	.308	86-139	.619	20 121 141	5.2	73-6	91	91	11	34	436	16.1
TOTAL FOR FIU		0-0	0/0.0	0-0	.000	0-0	.000	0-0	.000	0 0 0	0.0	0-0	0	0	0	0	0.0	
TOTAL		111-54	2643/23.8	411-820	.501	55-187	.294	209-343	.609	79 368 447	4.0	278-9	200	256	28	103	1086	9.8

CAREER STATISTICS

		Field Goals				3-Point		F-Throws		Rebounds			Scoring							
SEASON	TEAM	GP-GS	MIN/AVG	FG-FGA	FG%	3FG-3FGA	3FG%	FT-FTA	FT%	OFF DEF	TOT AVG	PP-FO	A	TO	BLK	STL	PTS	AVG		
2020-21	Glen	13-13	431/33.1	135-245	.551	42-105	.400	49-66	.742	36	62	98	7.5	30-0	31	36	6	10	361	27.8
2021-22	Glen	28-28	1037/37.0	248-556	.446	66-219	.301	120-168	.714	46	196	242	8.6	73-2	110	107	29	33	682	24.4
2022-23	FIU	27-3	356/13.2	48-118	.407	3-38	.079	19-32	.594	8	37	45	1.7	26-0	22	28	6	15	118	4.4
TOTAL FOR FIU		27-3	356/13.2	48-118	.407	3-38	.079	19-32	.594	8	37	45	1.7	26-0	22	28	6	15	118	4.4
TOTAL		68-44	1824/26.8	431-919	.469	111-362	.307	188-266	.707	90	295	385	5.7	129-2	163	171	41	58	1161	17.1

23

PETAR KRIVOKAPIC



So. | Guard • 6-4, 200
Budva, Montenegro
Miami Prep School

OTHER NOTABLES

2022-23

10+ Points	5x
5+ Assists	-
2+ 3PGF	10x
5+ Rebounds	6x

(Career/Season Highs)

Points

Career 18 vs. North Florida (11/28/21)
Season 15 vs. Fla. College (12/29/22)

Field Goals

Career 6 (3x), vs. Fla. College (12/29/22)
Season 6 (3x), vs. Fla. College (12/29/22)

Field Goal Attempts

Career 12 vs. Carver (12/21/20)
Season 10 vs. Fla. College (12/29/22)

3-Point Field Goals

Career 5 (2x), vs. North Florida (11/28/21)
Season 4 (2x), at UTSA (1/21/23)

3-Point Field Goal Attempts

Career 9 vs. Carver (12/21/20)
Season 7 (4x), at UTSA (1/21/23)

Free Throws Made

Career 5 vs. Fla. Memorial (2/1/21)
Season 2 (2x), at Howard (12/13/22)

Rebounds

Career 9 vs. FAU (1/11/23)
Season 9 vs. FAU (1/11/23)

Assists

Career 4 vs. St. Thomas (FL) (1/1/22)
Season 2 (2x), at Howard (12/13/22)

Blocks

Career 1 (5x)
Season 1 vs. Fla. College (12/29/22)

Steals

Career 2 (7x), last vs. UAB (1/7/23)
Season 2 vs. UAB (1/7/23)

24

JADEN GRANT



So. | Guard • 5-11
Davie, Fla.
NSU University School

(Career/Season Highs)

Points

Career 6 at Middle Tenn. (2/18/23)
Season 6 at Middle Tenn. (2/18/23)

Field Goals

Career 2 at Middle Tenn. (2/18/23)
Season 2 at Middle Tenn. (2/18/23)

Field Goal Attempts

Career 3 at Middle Tenn. (2/18/23)
Season 3 at Middle Tenn. (2/18/23)

3-Point Field Goals

Career 2 at Middle Tenn. (2/18/23)
Season 2 at Middle Tenn. (2/18/23)

3-Point Field Goal Attempts

Career 3 at Middle Tenn. (2/18/23)
Season 3 at Middle Tenn. (2/18/23)

Free Throws Made

Career 2 vs. Fla. National (11/10/22)
Season 2 vs. Fla. National (11/10/22)

Rebounds

Career 3 vs. Charlotte (1/5/23)
Season 3 vs. Charlotte (1/5/23)

Assists

Career 1 (3x), vs. Western Kentucky (1/27/23)
Season 1 (3x), vs. Western Kentucky (1/27/23)

Blocks

Career 1 vs. Eastern Wash. (11/27/22)
Season 1 vs. Eastern Wash. (11/27/22)

Steals

Career 2 at Middle Tenn. (2/18/23)
Season 2 at Middle Tenn. (2/18/23)

OTHER NOTABLES

2022-23

10+ Points	-
5+ Assists	-
2+ 3PGF	1x
5+ Rebounds	-

Opponent	Date	GS	MIN	Total		3-Pointers		Free throws		Rebounds			PF	A	TO	BLK	STL	PTS	AVG		
				FG-FGA	PCT	3FG-3FGA	PCT	FT-FTA	PCT	OFF	DEF	TOT								AVG	
Houston Christian	11/07/2022		14:11	1-3	.333	0-2	.000	0-0	.000	1	3	4	4.0	1	0	1	0	0	2.0		
Fla. National	11/10/2022		18:18	3-7	.429	1-5	.200	0-0	.000	0	4	4	4.0	1	2	0	0	0	7.45		
at NC State	11/15/2022		15:10	1-3	.333	1-3	.333	0-1	.000	1	0	1	3.0	1	1	3	0	0	3.40		
Bryant	11/19/2022		05:01	0-0	.000	0-0	.000	0-0	.000	1	1	2	2.8	2	0	0	0	0	3.30		
Stony Brook	11/23/2022		17:44	3-7	.429	3-6	.500	0-0	.000	0	2	2	2.6	2	1	0	0	0	9.42		
Eastern Wash.	11/27/2022		15:39	0-1	.000	0-1	.000	0-0	.000	0	4	4	2.8	2	1	0	0	0	3.35		
Eastern Mich.	11/30/2022		11:48	0-3	.000	0-3	.000	0-0	.000	0	1	1	2.6	2	0	1	1	0	3.30		
at FGCU	12/04/2022		13:11	0-1	.000	0-1	.000	2-2	1.000	0	1	1	2.4	0	0	0	0	0	2.29		
at Howard	12/13/2022		24:25	4-9	.444	3-7	.429	2-3	.667	2	3	5	2.7	0	2	1	0	0	13.40		
at Fla. Atlantic	12/17/2022		16:36	1-2	.500	0-1	.000	0-0	.000	0	3	3	2.7	1	0	2	0	0	2.38		
UW	12/21/2022		29:50	5-8	.625	4-7	.571	0-0	.000	0	2	2	2.6	1	1	2	0	1	14.47		
Florida Col.	12/29/2022	*	29:40	6-10	.600	3-7	.429	0-1	.000	1	5	6	2.9	0	1	0	1	1	15.56		
at North Texas	12/31/2022		25:25	3-7	.429	2-4	.500	0-0	.000	0	1	1	2.8	0	0	0	0	0	8.58		
Charlotte	01/05/2023		20:35	1-3	.333	1-1	1.000	2-2	1.000	0	4	4	2.9	1	0	2	1	0	5.57		
UAB	01/07/2023		16:26	0-3	.000	0-2	.000	0-0	.000	0	3	3	2.9	0	1	1	0	0	2.03		
Fla. Atlantic	01/11/2023	*	33:21	2-6	.333	2-5	.400	2-3	.667	2	7	9	3.3	2	0	1	1	0	8.55		
at Western Ky.	01/14/2023	*	24:30	1-7	.143	1-5	.200	5-5	1.000	1	3	4	3.3	2	1	1	0	1	8.56		
North Texas	01/16/2023	*	33:06	2-5	.400	1-4	.250	3-3	1.000	1	5	6	3.4	1	0	1	0	1	8.58		
at UTEP	01/19/2023	*	13:59	1-4	.250	0-3	.000	1-1	1.000	1	2	3	3.4	3	0	1	0	0	3.56		
at UTSA	01/21/2023	*	33:29	5-9	.556	4-7	.571	0-0	.000	1	4	5	3.5	0	1	1	0	1	14.61		
Western Ky.	01/26/2023	*	25:42	3-8	.375	2-6	.333	0-0	.000	0	1	1	3.4	1	0	2	0	3	8.61		
Middle Tenn.	01/28/2023	*	19:28	2-5	.400	2-2	1.000	0-0	.000	0	1	1	3.3	1	0	0	0	0	6.61		
at Charlotte	02/02/2023	*	18:15	1-3	.333	1-3	.333	0-0	.000	0	2	2	3.2	3	0	0	0	0	3.60		
at UAB	02/04/2023	*	23:27	2-6	.333	1-4	.250	0-0	.000	1	2	3	3.2	1	0	1	0	0	5.60		
Louisiana Tech	02/09/2023	*	23:59	2-3	.667	2-3	.667	6-9	.667	0	2	2	3.2	2	0	0	0	1	12.62		
Rice	02/11/2023	*	30:28	2-4	.500	2-4	.500	2-3	.667	0	2	2	3.1	1	0	0	0	1	8.63		
at Middle Tenn.	02/18/2023	*	26:20	2-6	.333	2-6	.333	0-0	.000	1	5	6	3.2	2	1	1	0	0	6.63		
Totals			13	580:03	53-133	.398	38-102	.373	25-33	.758	14	73	87	3.2	33	13	22	4	12	169	6.3

Player Averages

Games Played	Minutes/ game	Points/ game	FG Pct	3FG Pct	FT Pct	Rebounds/ game	Assists/ game	Turnovers/ game	Assist/Turnover ratio	Steals/ game	Blocks/ game
27	21.5	6.3	39.8	37.3	75.8	3.2	0.5	0.8	0.6	0.4	0.1

CAREER STATISTICS

			Field Goals		3-Point	F-Throws	Rebounds			Scoring									
SEASON TEAM	GP-GS	MIN/AVG	FG-FA	FG%	3FG-3A	3FG%	FT-FTA	FT%	OFF	DEF	TOT	AVG	PF-FO	A	TO	BLK	STL	PTS	AVG
2020-21 FIU	26-1	329/12.6	32-82	.390	22-59	.373	16-22	.727	8	44	52	2.0	27-0	12	26	1	6	102	3.9
2021-22 FIU	32-0	461/14.4	45-116	.388	37-87	.425	22-24	.917	10	54	64	2.0	24-0	25	23	3	16	149	4.7
2022-23 FIU	27-13	580/21.5	53-133	.398	38-102	.373	25-33	.758	14	73	87	3.2	33-0	13	22	4	12	169	6.3
TOTAL	85-14	1370/16.1	130-331	.393	97-248	.391	63-79	.797	32	171	203	2.4	84-0	50	71	8	34	420	4.9

CAREER STATISTICS

Opponent	Date	GS	MIN	Total		3-Pointers		Free throws		Rebounds			PF	A	TO	BLK	STL	PTS	AVG	
				FG-FGA	PCT	3FG-3FGA	PCT	FT-FTA	PCT	OFF	DEF	TOT								AVG
Fla. National	11/10/2022		08:22	1-2	.500	0-0	.000	2-2	1.000	0	0	0	0.0	1	0	0	0	4	4.0	
at NC State	11/15/2022		03:25	0-0	.000	0-0	.000	0-0	.000	0	2	2	1.0	0	1	0	0	0	2.0	
Stony Brook	11/23/2022		03:45	0-0	.000	0-0	.000	0-0	.000	0	2	2	1.3	0	1	0	0	0	1.3	
Eastern Wash.	11/27/2022		01:31	1-2	.500	0-1	.000	0-0	.000	0	0	0	1.0	0	0	1	1	2	1.5	
Eastern Mich.	11/30/2022		04:47	0-0	.000	0-0	.000	0-0	.000	0	1	1	1.0	1	0	0	0	0	1.2	
at FGCU	12/04/2022		05:23	0-0	.000	0-0	.000	0-0	.000	0	0	0	0.8	1	0	0	0	1	1.0	
at Howard	12/13/2022		06:56	0-1	.000	0-1	.000	1-2	.500	0	1	1	0.9	1	0	0	0	1	1.0	
at Fla. Atlantic	12/17/2022		13:55	0-0	.000	0-0	.000	0-0	.000	0	0	0	0.8	0	1	0	1	0	0.9	
UAB	12/21/2022		08:24	0-1	.000	0-0	.000	0-0	.000	1	1	2	0.9	1	1	0	0	0	0.8	
Florida Col.	12/29/2022		08:24	0-0	.000	0-0	.000	0-0	.000	0	0	0	0.8	1	0	0	0	0	0.7	
Charlotte	01/05/2023		12:19	0-2	.000	0-0	.000	0-0	.000	0	3	3	1.0	0	1	0	0	1	0.6	
Fla. Atlantic	01/11/2023		00:53	0-0	.000	0-0	.000	0-0	.000	0	0	0	0.9	0	0	0	0	0	0.6	
at Western Ky.	01/14/2023		03:45	0-0	.000	0-0	.000	0-0	.000	0	0	0	0.8	0	1	0	1	0	0.5	
North Texas	01/16/2023		03:25	0-0	.000	0-0	.000	0-0	.000	0	1	1	0.9	1	0	0	0	0	0.5	
at UTEP	01/19/2023		05:17	0-1	.000	0-0	.000	0-0	.000	0	1	1	0.9	0	0	0	0	0	0.5	
Western Ky.	01/26/2023		07:21	0-0	.000	0-0	.000	0-0	.000	0	0	0	0.8	1	1	1	0	1	0.4	
Louisiana Tech	02/09/2023		03:07	0-1	.000	0-0	.000	0-0	.000	0	0	0	0.8	0	0	0	0	0	0.4	
Rice	02/11/2023		06:37	0-2	.000	0-0	.000	0-0	.000	0	3	3	0.9	0	0	0	0	0	0.4	
at Middle Tenn.	02/18/2023		16:05	2-3	.667	2-3	.667	0-0	.000	0	0	0	0.8	2	0	0	2	6	6.7	
Totals		0	123:41	4-15	2.67	2-5	.400	3-4	.750	1	15	16	0.8	10	4	5	1	8	13	0.7



25

CAMERON WILSON



So. | Guard • 6-0
Conyers, Ga.
Rockdale County
Scotland Campus Prep

OTHER NOTABLES

2022-23

10+ Points	-
5+ Assists	-
2+ 3PGF	-
5+ Rebounds	-

(Career/Season Highs)

Points	
Career	--
Season	--
Field Goals	
Career	--
Season	--
Field Goal Attempts	
Career	1 (2x), vs. Stony Brook (11/23/22)
Season	1 (2x), vs. Stony Brook (11/23/22)
3-Point Field Goals	
Career	--
Season	--
3-Point Field Goal Attempts	
Career	--
Season	--
Free Throws Made	
Career	--
Season	--
Rebounds	
Career	1 at NC State (11/15/22)
Season	1 at NC State (11/15/22)
Assists	
Career	1 vs. Fla. National (11/10/22)
Season	1 vs. Fla. National (11/10/22)
Blocks	
Career	--
Season	--
Steals	
Career	1 vs. Stony Brook (11/23/22)
Season	1 vs. Stony Brook (11/23/22)

33

MOHAMED SANOGO



So. | Forward • 6-9, 200
Pittsfield, Mass.
Putnam Science Academy

OTHER NOTABLES

2022-23

10+ Points	6x
5+ Assists	-
2+ Blocks	9x
5+ Rebounds	10x

(Career/Season Highs)

Points	
Career	23 at FGCU (12/4/22)
Season	23 at FGCU (12/4/22)
Field Goals	
Career	9 (2x), at UAB (2/4/23)
Season	9 (2x), at UAB (2/4/23)
Field Goal Attempts	
Career	11 at UAB (2/4/23)
Season	11 at UAB (2/4/23)
3-Point Field Goals	
Career	--
Season	--
3-Point Field Goal Attempts	
Career	1 vs. Eastern Wash. (11/27/22)
Season	1 vs. Eastern Wash. (11/27/22)
Free Throws Made	
Career	5 (2x), at FGCU (12/4/22)
Season	5 (2x), at FGCU (12/4/22)
Rebounds	
Career	8 at FGCU (12/4/22)
Season	8 at FGCU (12/4/22)
Assists	
Career	3 (2x), vs. UAB (1/7/23)
Season	3 (2x), vs. UAB (1/7/23)
Blocks	
Career	2 (6x), at UTSA (1/21/23)
Season	2 (6x), at UTSA (1/21/23)
Steals	
Career	1 (9x), vs. FAU (1/11/23)
Season	1 (4x), vs. FAU (1/11/23)

Opponent	Date	GS	MIN	Total		3-Pointers		Free throws		Rebounds			PF	A	TO	BLK	STL	PTS	AVG
				FG-FA	PCT	3FG-3FGA	PCT	FT-FTA	PCT	OFF	DEF	TOT							
Fla. National	11/10/2022		05:16	0-1	.000	0-0	.000	0-0	.000	0	0	0	0.0	0	1	0	0	0	0.0
at NC State	11/15/2022		03:02	0-0	.000	0-0	.000	0-0	.000	0	1	1	0.5	0	0	0	0	0	0.0
Stony Brook	11/23/2022		03:45	0-1	.000	0-1	.000	0-0	.000	0	0	0	0.3	1	0	0	0	1	0.0
at Fla. Atlantic	12/17/2022		01:01	0-0	.000	0-0	.000	0-0	.000	0	0	0	0.3	0	0	0	0	0	0.0
Totals			0 13:04	0-2	.000	0-1	.000	0-0	.000	0	1	1	0.3	1	1	0	0	1	0.0

Player Averages

Games Played	Minutes/ game	Points/ game	FG Pct	3FG Pct	FT Pct	Rebounds/ game	Assists/ game	Turnovers/ game	Assist/Turnover ratio	Steals/ game	Blocks/ game
4	3.3	0.0	0.0	0.0	0.0	0.3	0.3	0.0	1.0	0.3	0.0

Opponent	Date	GS	MIN	Total FG		3-Pointers		Free throws		Rebounds			PF	A	TO	BLK	STL	PTS	AVG	
				F-G	PCT	3FG-3FGA	PCT	FT-FTA	PCT	OFF	DEF	TOT	AVG							
Houston Christian	11/07/2022		11:52	2-2	1.000	0-0	.000	0-2	.000	1	0	1	1.0	3	2	1	2	1	4.0	
Fla. National	11/10/2022		13:56	3-4	.750	0-0	.000	2-4	.500	1	3	4	2.5	2	1	2	2	0	8.0	
at NC State	11/15/2022		18:12	4-5	.800	0-0	.000	1-5	.200	0	4	4	3.0	3	0	1	0	1	9.0	
Bryant	11/19/2022		14:33	0-0	.000	0-0	.000	1-2	.500	1	2	3	3.0	4	1	3	0	0	1.55	
Stony Brook	11/23/2022		15:05	0-3	.000	0-0	.000	0-0	.000	0	1	1	2.6	4	1	3	2	0	4.4	
Eastern Wash.	11/27/2022		22:21	4-6	.667	0-1	.000	3-4	.750	0	3	3	2.7	0	0	1	0	0	11.55	
Eastern Mich.	11/30/2022		19:33	2-2	1.000	0-0	.000	5-10	.500	2	2	4	2.9	1	0	1	1	0	9.60	
at FGCU	12/04/2022		30:00	9-10	.900	0-0	.000	5-6	.833	5	3	8	3.5	2	1	0	2	1	23.81	
at Howard	12/13/2022		15:39	2-4	.500	0-0	.000	0-0	.000	1	3	4	3.6	2	1	1	0	0	4.77	
at Fla. Atlantic	12/17/2022		14:27	5-7	.714	0-0	.000	1-1	1.000	0	4	4	3.6	4	0	1	0	0	11.80	
UIW	12/21/2022	*	27:20	2-2	1.000	0-0	.000	1-3	.333	1	2	3	3.5	3	3	0	2	1	5.77	
Florida Col.	12/29/2022	*	21:05	0-0	.000	0-0	.000	0-2	.000	0	3	3	3.5	1	0	5	2	1	0.71	
at North Texas	12/31/2022	*	12:08	1-1	1.000	0-0	.000	0-0	.000	1	1	2	3.4	1	0	3	1	0	2.67	
Charlotte	01/05/2023	*	25:59	3-3	1.000	0-0	.000	3-3	1.000	0	5	5	3.5	1	0	1	0	0	9.69	
UAB	01/07/2023	*	29:09	5-6	.833	0-0	.000	0-1	.000	1	4	5	3.6	2	3	0	2	0	10.71	
Fla. Atlantic	01/11/2023	*	29:52	3-3	1.000	0-0	.000	0-0	.000	0	4	4	3.6	3	1	1	2	1	6.70	
at Western Ky.	01/14/2023	*	26:41	5-8	.625	0-0	.000	0-0	.000	1	2	3	3.6	0	1	1	2	1	10.72	
North Texas	01/16/2023	*	20:48	1-2	.500	0-0	.000	2-2	1.000	0	0	0	3.4	2	0	1	1	0	4.70	
at UTEP	01/19/2023	*	18:36	1-1	1.000	0-0	.000	0-2	.000	0	2	2	3.3	1	0	5	1	1	2.67	
at UTSA	01/21/2023	*	20:16	3-5	.600	0-0	.000	0-0	.000	1	6	7	3.5	2	0	0	2	0	6.67	
Western Ky.	01/26/2023	*	21:51	4-7	.571	0-0	.000	0-0	.000	2	5	7	3.7	1	1	0	1	1	8.68	
Middle Tenn.	01/28/2023	*	19:44	3-5	.600	0-0	.000	1-2	.500	3	3	6	3.8	4	0	1	2	2	7.68	
at Charlotte	02/02/2023	*	18:14	2-4	.500	0-0	.000	0-0	.000	3	2	5	3.8	1	1	1	0	0	4.67	
at UAB	02/04/2023	*	28:28	9-11	.818	0-0	.000	2-3	.667	3	4	7	4.0	1	1	0	1	0	20.72	
Louisiana Tech	02/09/2023	*	23:30	5-5	1.000	0-0	.000	1-3	.333	1	3	4	4.0	1	0	3	1	0	11.74	
Rice	02/11/2023	*	27:05	3-4	.750	0-0	.000	0-0	.000	0	7	7	4.1	1	1	0	2	1	6.73	
at Middle Tenn.	02/18/2023	*	18:51	1-3	.333	0-0	.000	0-0	.000	3	2	5	4.1	4	1	1	1	0	2.71	
Totals		17	565:16	82-113	.726	0-1	.000	28-55	.509	31	80	111	4.1	54	19	38	31	12	192	7.1

Player Averages

Games Played	Minutes/ game	Points/ game	FG Pct	3FG Pct	FT Pct	Rebounds/ game	Assists/ game	Turnovers/ game	Assist/Turnover ratio	Steals/ game	Blocks/ game
27	20.9	7.1	72.6	0.0	50.9	4.1	0.7	1.4	0.5	0.4	1.1

CAREER STATISTICS

SEASON	TEAM	GP	GS	MIN	AVG	Field Goals FG-FGA	FG%	3-Point 3FG-3FGA	3FG%	F-Throws FT-FTA	FT%	Rebounds OFF DEF TOT	AVG	PF-FO	A	TO	BLK	STL	PTS	AVG
2022-23	FIU	4-0		13/3.3		0-2	.000	0-1	.000	0-0	.000	0 1	1 0.3	1-0	1	0	0	1	0	0.0
TOTAL	4-0			13/3.3		0-2	.000	0-1	.000	0-0	.000	0 1	1 0.3	1-0	1	0	0	1	0	0.0

CAREER STATISTICS

		CAREER STATISTICS																			
		Field Goals				3-Point		F-Throws		Rebounds								Scoring			
SEASON	TEAM	GP-GS	MIN	AVG	FG-FGA	FG%	3FG-3FGA	3FG%	FT-FTA	FT%	OFF	DEF	TOT	AVG	PF-FO	A	TO	BLK	STL	PTS	AVG
2021-22	FIU	24-0		161/6.7	14-21	.667	0-0	.000	1-10	.100	8	24	32	1.3	20-1	3	11	5	5	29	1.2
2022-23	FIU	27-17		565/20.9	82-113	.726	0-1	.000	28-55	.509	31	80	111	4.1	54-0	19	38	31	12	192	7.1
TOTAL		51-17		726/14.2	96-134	.716	0-1	.000	29-65	.446	39	104	143	2.8	74-1	22	49	36	17	221	4.3



44

SETH PINKNEY



Jr. | Center • 7-1, 200
Philadelphia, Pa.
Archbishop Wood Catholic
Quinnipiac

OTHER NOTABLES

2022-23

10+ Points	1x
5+ Assists	-
2+ Blocks	12x
5+ Rebounds	3x

(Career/Season Highs)

Points	
Career	16 vs. Manhattan (1/8/21)
Season	10 vs. Bryant (11/19/22)
Field Goals	
Career	7 vs. Manhattan (1/8/21)
Season	4 (3x), vs. Eastern Wash. (11/27/22)
Field Goal Attempts	
Career	8 vs. Manhattan (1/8/21)
Season	5 (2x), vs. Eastern Wash. (11/27/22)
3-Point Field Goals	
Career	1 vs. Canisius (2/13/21)
Season	--
3-Point Field Goal Attempts	
Career	1 (3x), vs. Western Ky. (1/22/22)
Season	--
Free Throws Made	
Career	6 at Monmouth (1/16/21)
Season	3 vs. FAU (1/11/23)
Rebounds	
Career	10 vs. Canisius (2/12/21)
Season	6 vs. Fla. National (11/10/22)
Assists	
Career	3 vs. Niagara (1/23/21)
Season	1 (2x), vs. Fla. National (11/10/22)
Blocks	
Career	7 vs. Saint Peter's (3/4/21)
Season	3 vs. Houston Christian (11/7/22)
Steals	
Career	2 vs. Saint Peter's (3/4/21)
Season	1 (5x), vs. Western Ky. (1/27/23)

Opponent	Date	GS	MIN	Total		3-Pointers		Free throws		Rebounds		PF	A	TO	BLK	STL	PTS	AVG			
				FG-FGA	PCT	3FG-3FGA	PCT	FT-FTA	PCT	OFF	DEF								TOT	AVG	
Houston Christian	11/07/2022	*	18:13	1-2	.500	0-0	.000	0-2	.000	1	2	3	3.0	0	0	0	3	2.0			
Fla. National	11/10/2022	*	15:30	1-1	1.000	0-0	.000	2-3	.667	2	4	6	4.5	2	1	0	0	4	3.0		
at NC State	11/15/2022	*	13:52	2-2	1.000	0-0	.000	1-2	.500	0	4	4	4.3	1	1	0	2	1	5	3.7	
Bryant	11/19/2022	*	24:15	4-4	1.000	0-0	.000	2-2	1.000	0	5	5	4.5	1	0	1	2	0	10	5.3	
Stony Brook	11/23/2022	*	19:13	4-5	.800	0-0	.000	1-1	1.000	2	3	5	4.6	0	1	0	1	1	9	6.0	
Eastern Wash.	11/27/2022	*	18:57	4-5	.800	0-0	.000	1-1	1.000	1	3	4	4.5	4	0	0	2	0	9	6.5	
Eastern Mich.	11/30/2022	*	17:45	1-1	1.000	0-0	.000	1-2	.500	1	1	2	4.1	3	0	0	0	0	3	6.0	
at FGCU	12/04/2022	*	07:22	1-1	1.000	0-0	.000	0-0	.000	2	1	3	4.0	1	0	0	0	0	2	5.5	
at Howard	12/13/2022	*	16:16	1-4	.250	0-0	.000	0-0	.000	0	3	3	3.9	4	0	2	3	0	2	5.1	
at Fla. Atlantic	12/17/2022	*	13:27	0-0	.000	0-0	.000	0-0	.000	0	3	3	3.8	4	0	2	2	0	0	4.6	
Florida Col.	12/29/2022		08:25	1-1	1.000	0-0	.000	0-0	.000	0	2	2	3.6	4	0	1	0	1	2	4.4	
at North Texas	12/31/2022		14:23	1-2	.500	0-0	.000	1-2	.500	2	0	2	3.5	3	0	1	1	0	3	4.3	
Charlotte	01/05/2023		07:45	1-2	.500	0-0	.000	0-0	.000	0	1	1	3.3	4	0	0	1	0	2	4.1	
UAB	01/07/2023		15:51	2-2	1.000	0-0	.000	0-0	.000	0	0	0	3.1	1	1	1	2	1	4	4.1	
Fla. Atlantic	01/11/2023		17:02	1-2	.500	0-0	.000	3-6	.500	1	3	4	3.1	4	0	1	2	0	5	4.1	
at Western Ky.	01/14/2023		12:59	1-3	.333	0-0	.000	0-0	.000	0	0	0	2.9	3	0	0	2	0	2	4.0	
North Texas	01/16/2023		17:28	1-1	1.000	0-0	.000	0-0	.000	0	2	2	2.9	1	0	0	3	0	2	3.9	
at UTEP	01/19/2023		05:40	0-1	.000	0-0	.000	0-0	.000	0	0	0	2.7	4	0	0	0	0	0	3.7	
at UTSA	01/21/2023		16:59	1-3	.333	0-0	.000	0-0	.000	2	1	3	2.7	1	1	0	2	0	2	3.6	
Western Ky.	01/26/2023		18:16	1-1	1.000	0-0	.000	0-0	.000	1	1	2	2.7	3	0	1	1	1	2	3.5	
Middle Tenn.	01/28/2023		13:57	1-1	1.000	0-0	.000	2-2	1.000	0	2	2	2.7	3	0	0	0	0	4	3.5	
at Charlotte	02/02/2023		20:29	3-3	1.000	0-0	.000	0-0	.000	0	4	4	2.7	1	2	0	0	0	6	3.6	
at UAB	02/04/2023		13:43	1-1	1.000	0-0	.000	0-0	.000	0	2	2	2.7	2	0	0	2	0	2	3.6	
Louisiana Tech	02/09/2023		18:13	0-0	.000	0-0	.000	0-1	.000	0	2	2	2.7	2	0	0	2	0	0	3.4	
Rice	02/11/2023		11:29	1-1	1.000	0-0	.000	0-0	.000	2	0	2	2.6	2	0	1	1	0	2	3.4	
at Middle Tenn.	02/18/2023		21:42	2-4	.500	0-0	.000	0-0	.000	0	2	2	2.6	4	0	0	1	0	4	3.4	
Totals			10	399:10	37-53	.698	0-0	.000	14-24	.583	17	51	68	2.6	62	7	11	35	5	88	3.4

Player Averages

Games Played	Minutes/game	Points/game	FG Pct	3FG Pct	FT Pct	Rebounds/game	Assists/game	Turnovers/game	Assist/Turnover ratio	Steals/game	Blocks/game
26	15.4	3.4	69.8	0.0	58.3	2.6	0.3	0.4	0.6	0.2	1.3

CAREER STATISTICS

		Field Goals		3-Point		F-Throws		Rebounds				Scoring	
SEASON	TEAM	GP-GS	MIN/AVG	FG-FGA	FG%	3FG-3FGA	3FG%	FT-FTA	FT%	OFF	DEF	TOT	AVG
2019-20	QU	30-1	334/11.1	37-50	.740	0-0	.000	17-32	.531	27	61	88	2.9
2020-21	QU	22-21	508/23.1	63-80	.788	1-1	1.000	48-74	.649	30	76	106	4.8
2021-22	FIU	32-32	549/17.1	57-90	.633	0-2	.000	13-30	.433	39	95	134	4.2
2022-23	FIU	26-10	399/15.4	37-53	.698	0-0	.000	14-24	.583	17	51	68	2.6
TOTAL FOR FIU		58-42	948/16.3	94-143	.657	0-2	.000	27-54	.500	56	146	202	3.5
TOTAL		110-64	1789/16.3	194-273	.711	1-3	.333	92-160	.575	113	283	396	3.6

2022-23 COMBINED STATS



2022-23 FIU Men's Basketball Combined Team Statistics All games

Page 1/1
as of Feb 22, 2023

Game Records

Record	Overall	Home	Away	Neutral
ALL GAMES	13-14	11-5	2-9	0-0
CONFERENCE	7-9	5-3	2-6	0-0
NON-CONFERENCE	6-5	6-2	0-3	0-0

Score by Periods

Team	1st	2nd	OT	TOT
FIU	933	973	18	1924
Opponents	924	1038	19	1981

Team Box Score

No. Player					Total		3-Point		F-Throw		Rebounds												
		GP-GS	MIN	AVG	FG-FGA	FG%	3FG-3FGA	3FG%	FT-FTA	FT%	OFF	DEF	TOT	AVG	PF	DQ	A	TO	BLK	STL	PTS	AVG	
2	JONES, Denver	24-24	793:37	33.1	160-319	.502	48-131	.366	110-130	.846	20	69	89	3.7	41	1	49	76	1	46	478	19.9	
4	DEAN, Arturo	27-18	790:40	29.3	134-300	.447	11-51	.216	39-66	.591	30	83	113	4.2	66	1	88	84	8	67	318	11.8	
0	GUADARRAMA, Nick	24-24	615:44	25.7	65-166	.392	32-92	.348	14-22	.636	24	76	100	4.2	55	0	45	44	10	23	176	7.3	
33	SANOGO, Mohamed	27-17	565:16	20.9	82-113	.726	0-1	.000	28-55	.509	31	80	111	4.1	54	0	19	38	31	12	192	7.1	
1	GITTENS, Dashon	25-17	533:49	21.4	67-139	.482	15-47	.319	22-34	.647	16	42	58	2.3	57	2	36	38	6	19	171	6.8	
23	KRIVOKAPIC, Petar	27-13	580:03	21.5	53-133	.398	38-102	.373	25-33	.758	14	73	87	3.2	33	0	13	22	4	12	169	6.3	
3	HAWKINS, Javaunte	27-9	535:09	19.8	59-162	.364	33-103	.320	14-14	1.000	10	41	51	1.9	28	0	37	27	1	25	165	6.1	
21	WILLIAMS JR., John	27-3	355:35	13.2	48-118	.407	3-38	.079	19-32	.594	8	37	45	1.7	26	0	22	28	6	15	118	4.4	
44	PINKNEY, Seth	26-10	399:10	15.4	37-53	.698	0-0	.000	14-24	.583	17	51	68	2.6	62	0	7	11	35	5	88	3.4	
11	BREWER, Jayden	14-0	68:15	4.9	11-22	.500	0-3	.000	4-7	.571	2	10	12	0.9	4	0	3	6	1	4	26	1.9	
12	WILCOX, Dante	12-0	75:57	6.3	4-13	.308	0-2	.000	2-2	1.000	8	6	14	1.2	14	0	3	7	2	1	10	0.8	
24	GRANT, Jaden	19-0	123:41	6.5	4-15	.267	2-5	.400	3-4	.750	1	15	16	0.8	10	0	4	5	1	8	13	0.7	
25	WILSON, Cameron	4-0	13:04	3.3	0-2	.000	0-1	.000	0-0	.000	0	1	1	0.3	1	0	1	0	0	1	0	0.0	
Team											43	51	94				15						
Total		27	5450		724-1555	.466	182-576	.316	294-423	.695	224	635	859	31.8	451	4	327	401	106	238	1924	71.3	
Opponents		27	5450		703-1615	.435	235-664	.354	340-460	.739	344	679	1023	37.9	409	5	374	436	87	223	1981	73.4	

Team Statistics

	FIU	OPP
Scoring	1924	1981
Points per game	71.3	73.4
Scoring margin	-2.1	-
Field goals-att	724-1555	703-1615
Field goal pct	.466	.435
3 point fg-att	182-576	235-664
3-point FG pct	.316	.354
3-pt FG made per game	6.7	8.7
Free throws-att	294-423	340-460
Free throw pct	.695	.739
F-Throws made per game	10.9	12.6
Rebounds	859	1023
Rebounds per game	31.8	37.9
Rebounding margin	-6.1	-
Assists	327	374
Assists per game	12.1	13.9
Turnovers	401	436
Turnovers per game	14.9	16.1
Turnover margin	+1.3	-
Assist/turnover ratio	0.8	0.9
Steals	238	223
Steals per game	8.8	8.3
Blocks	106	87
Blocks per game	3.9	3.2
Winning streak	0	-
Home win streak	0	-
Attendance	16756	39068
Home games-Avg/Game	16-1047	11-3552
Neutral site-Avg/Game	-	0-0

Team Results

Date	Opponent		Score	Att.
11/07/2022	Houston Christian	W	77-66	1104
11/10/2022	Fla. National	W	95-74	643
11/15/2022	at NC State	L	74-107	9543
11/19/2022	Bryant	L	85-91	573
11/23/2022	Stony Brook	W	83-50	676
11/27/2022	Eastern Wash.	W	90-79	456
11/30/2022	Eastern Mich.	L	68-80	1150
12/04/2022	at FGCU	L	65-74	2033
12/13/2022	at Howard	L	59-71	654
12/17/2022	at Fla. Atlantic	L	53-79	1797
12/21/2022	UIW	W	79-74	718
12/29/2022	Florida Col.	W	69-64	848
12/31/2022	at North Texas	L	57-72	2934
01/05/2023	Charlotte	W	62-60	819
01/07/2023	UAB	Wot	90-87	1152
01/11/2023	Fla. Atlantic	Lot	73-77	2244
01/14/2023	at Western Ky.	L	59-70	4743
01/16/2023	North Texas	L	57-64	1183
01/19/2023	at UTEP	L	61-81	3648
01/21/2023	at UTSA	W	77-72	1414
01/26/2023	Western Ky.	W	78-69	1417
01/28/2023	Middle Tenn.	W	82-74	1311
02/02/2023	at Charlotte	W	57-54	3073
02/04/2023	at UAB	L	72-76	5318
02/09/2023	Louisiana Tech	W	66-62	1170
02/11/2023	Rice	L	78-85	1292
02/18/2023	at Middle Tenn.	L	58-69	3911

2022-23 SEASON/CAREER STATS



2022-23 FIU Men's Basketball Season/Career Statistics All games

Page 1/1
as of Feb 22, 2023

Summary

Player	Season Statistics										Career Statistics									
	GP-GS	MIN/G	FG%	3FG%	FT%	R/G	A/G	STL	BLK	PTS/G	GP-GS	MIN/G	FG%	3FG%	FT%	R/G	A/G	STL	BLK	PTS/G
BREWER, Jayden	14-0	4.9	.500	.000	.571	0.9	0.2	4	1	1.9	14-0	4.9	.500	.000	.571	0.9	0.2	4	1	1.9
DEAN, Arturo	27-18	29.3	.447	.216	.591	4.2	3.3	67	8	11.8	27-18	29.3	.447	.216	.591	4.2	3.3	67	8	11.8
GITTENS, Dashon	25-17	21.4	.482	.319	.647	2.3	1.4	19	6	6.8	25-17	21.4	.482	.319	.647	2.3	1.4	19	6	6.8
GRANT, Jaden	19-0	6.5	.267	.400	.750	0.8	0.2	8	1	0.7	19-0	6.5	.267	.400	.750	0.8	0.2	8	1	0.7
GUADARRAMA, Nick	24-24	25.7	.392	.348	.636	4.2	1.9	23	10	7.3	120-102	29.5	.444	.349	.672	5.6	2.1	109	53	10.8
HAWKINS, Javaunte	27-9	19.8	.364	.320	1.000	1.9	1.4	25	1	6.1	85-12	17.7	.367	.340	.793	1.3	1.2	63	4	5.8
JONES, Denver	24-24	33.1	.502	.366	.846	3.7	2.0	46	1	19.9	55-31	29.6	.447	.355	.871	3.7	2.2	74	3	15.8
KRIVOKAPIC, Petar	27-13	21.5	.398	.373	.758	3.2	0.5	12	4	6.3	85-14	16.1	.393	.391	.797	2.4	0.6	34	8	4.9
PINKNEY, Seth	26-10	15.4	.698	.000	.583	2.6	0.3	5	35	3.4	110-64	16.3	.711	.333	.575	3.6	0.2	28	167	4.4
SANOGO, Mohamed	27-17	20.9	.726	.000	.509	4.1	0.7	12	31	7.1	51-17	14.2	.716	.000	.446	2.8	0.4	17	36	4.3
WILCOX, Dante	12-0	6.3	.308	.000	1.000	1.2	0.3	1	2	0.8	75-3	10.7	.546	.000	.478	2.5	0.4	19	19	2.3
WILLIAMS JR., John	27-3	13.2	.407	.079	.594	1.7	0.8	15	6	4.4	68-44	26.8	.469	.307	.707	5.7	2.4	58	41	17.1
WILSON, Cameron	4-0	3.3	.000	.000	.000	0.3	0.3	1	0	0.0	4-0	3.3	.000	.000	.000	0.3	0.3	1	0	0.0

Scoring

Player	Season Statistics								Career Statistics							
	FG-FGA	FG%	3FG-3FGA	3FG%	FT-FTA	FT%	PTS	PTS/G	FG-FGA	FG%	3FG-3FGA	3FG%	FT-FTA	FT%	PTS	PTS/G
BREWER, Jayden	11-22	.500	0-3	.000	4-7	.571	26	1.9	11-22	.500	0-3	.000	4-7	.571	26	1.9
DEAN, Arturo	134-300	.447	11-51	.216	39-66	.591	318	11.8	134-300	.447	11-51	.216	39-66	.591	318	11.8
GITTENS, Dashon	67-139	.482	15-47	.319	22-34	.647	171	6.8	67-139	.482	15-47	.319	22-34	.647	171	6.8
GRANT, Jaden	4-15	.267	2-5	.400	3-4	.750	13	0.7	4-15	.267	2-5	.400	3-4	.750	13	0.7
GUADARRAMA, Nick	65-166	.392	32-92	.348	14-22	.636	176	7.3	464-1046	.444	161-461	.349	205-305	.672	1294	10.8
HAWKINS, Javaunte	59-162	.364	33-103	.320	14-14	1.000	165	6.1	176-479	.367	119-350	.340	23-29	.793	494	5.8
JONES, Denver	160-319	.502	48-131	.366	110-130	.846	478	19.9	274-613	.447	97-273	.355	222-255	.871	867	15.8
KRIVOKAPIC, Petar	53-133	.398	38-102	.373	25-33	.758	169	6.3	130-331	.393	97-248	.391	63-79	.797	420	4.9
PINKNEY, Seth	37-53	.698	0-0	.000	14-24	.583	88	3.4	194-273	.711	1-3	.333	92-160	.575	481	4.4
SANOGO, Mohamed	82-113	.726	0-1	.000	28-55	.509	192	7.1	96-134	.716	0-1	.000	29-65	.446	221	4.3
WILCOX, Dante	4-13	.308	0-2	.000	2-2	1.000	10	0.8	77-141	.546	0-8	.000	22-46	.478	176	2.3
WILLIAMS JR., John	48-118	.407	3-38	.079	19-32	.594	118	4.4	431-919	.469	111-362	.307	188-266	.707	1161	17.1
WILSON, Cameron	0-2	.000	0-1	.000	0-0	.000	0	0.0	0-2	.000	0-1	.000	0-0	.000	0	0.0


Totals

Player	Season Statistics								Career Statistics							
	O-REB	D-REB	TOTAL	PF	FO	A	TO	A/TO	O-REB	D-REB	TOTAL	PF	FO	A	TO	A/TO
BREWER, Jayden	2	10	12	4	0	3	6	0.5	2	10	12	4	0	3	6	0.5
DEAN, Arturo	30	83	113	66	1	88	84	1.0	30	83	113	66	1	88	84	1.0
GITTENS, Dashon	16	42	58	57	2	36	38	0.9	16	42	58	57	2	36	38	0.9
GRANT, Jaden	1	15	16	10	0	4	5	0.8	1	15	16	10	0	4	5	0.8
GUADARRAMA, Nick	24	76	100	55	0	45	44	1.0	175	502	677	290	4	257	235	1.1
HAWKINS, Javaunte	10	41	51	28	0	37	27	1.4	18	92	110	77	0	106	82	1.3
JONES, Denver	20	69	89	41	1	49	76	0.6	42	162	204	86	1	120	128	0.9
KRIVOKAPIC, Petar	14	73	87	33	0	13	22	0.6	32	171	203	84	0	50	71	0.7
PINKNEY, Seth	17	51	68	62	0	7	11	0.6	113	283	396	225	4	27	63	0.4
SANOGO, Mohamed	31	80	111	54	0	19	38	0.5	39	104	143	74	1	22	49	0.4
WILCOX, Dante	8	6	14	14	0	3	7	0.4	74	114	188	129	2	33	62	0.5
WILLIAMS JR., John	8	37	45	26	0	22	28	0.8	90	295	385	129	2	163	171	1.0
WILSON, Cameron	0	1	1	1	0	1	0	0.0	0	1	1	1	0	1	0	0.0



FIU GAME-BY-GAME

FIU TEAM STATS



2022-23 FIU Men's Basketball

Team Game-by-Game

All games


Page 1/1

as of Feb 22, 2023

		Total		3-Pointers		Free throws		Rebounds												
Opponent	Date	Score	FG-FGA	PCT	3FG-3FGA	PCT	FT-FTA	PCT	OFF	DEF	TOT	AVG	PF	A	T	BLK	STL	PTS	AVG	
Houston Christian	11/07/2022	77-66	W	33-66	500	3-16	188	8-12	667	12	25	37	37.0	8	12	14	8	12	77	77.0
Fla. National	11/10/2022	95-74	W	36-68	529	10-26	385	13-22	591	11	31	42	39.5	15	22	13	3	9	95	86.0
at NC State	11/15/2022	74-107	L	31-58	534	5-18	278	7-15	467	5	23	28	35.7	16	14	22	4	9	74	82.0
Bryant	11/19/2022	85-91	L	29-63	460	11-28	393	16-23	696	7	29	36	35.8	19	18	18	3	11	85	82.8
Stony Brook	11/23/2022	83-50	W	31-64	494	14-38	368	7-7	1000	5	33	38	36.2	19	23	9	3	13	83	82.8
Eastern Wash.	11/27/2022	90-79	W	32-58	552	6-19	316	20-22	909	8	26	34	35.8	19	13	20	5	10	90	84.0
Eastern Mich.	12/04/2022	68-80	L	28-57	491	1-15	067	11-24	458	10	21	31	35.1	12	8	13	4	7	68	81.7
at FGCU	12/04/2022	65-74	L	26-63	413	4-22	182	9-15	600	13	23	36	35.3	17	9	13	3	8	65	79.6
at Howard	12/13/2022	59-71	L	23-65	354	7-25	280	6-10	600	13	24	37	35.4	16	11	19	3	9	59	77.3
at Fla. Atlantic	12/17/2022	53-79	L	21-50	420	1-9	111	10-14	714	4	22	26	34.5	14	4	23	2	11	53	74.9
UIW	12/21/2022	79-74	W	28-54	519	11-28	393	12-19	632	7	21	28	33.9	17	18	17	3	11	79	75.3
Florida Col.	12/29/2022	69-64	W	26-54	481	5-23	217	12-20	600	7	28	35	34.0	18	14	16	5	8	69	74.8
at North Texas	12/31/2022	57-72	L	22-49	449	6-14	429	7-13	538	12	13	25	33.3	21	9	16	4	3	57	73.4
Charlotte	01/05/2023	62-60	W	24-51	471	4-17	235	10-12	833	3	26	29	33.0	14	7	8	3	7	62	72.6
UAB	01/07/2023	90-87	Wot	31-65	477	10-27	370	18-23	783	13	24	37	33.3	13	18	22	4	13	90	73.7
Fla. Atlantic	01/11/2023	73-77	Lot	25-60	417	7-17	412	16-21	762	8	27	35	33.4	20	10	11	7	5	73	73.7
at Western Ky.	01/14/2023	59-70	L	22-62	355	2-23	261	9-13	692	14	19	33	33.4	17	11	13	6	13	59	72.8
North Texas	01/16/2023	57-64	L	19-40	475	4-15	267	15-21	714	6	22	28	33.1	15	7	16	6	3	57	71.9
at UTEP	01/19/2023	61-81	L	21-47	447	8-23	348	11-14	786	4	15	19	32.3	17	7	16	5	5	61	71.4
at UTSA	01/21/2023	77-72	W	28-65	431	11-33	353	10-11	909	9	23	32	32.3	20	14	6	7	8	77	71.7
Western Ky.	01/26/2023	78-69	W	32-61	525	10-25	400	4-5	800	15	18	25	32.0	14	15	11	3	11	78	72.0
Middle Tenn.	01/28/2023	82-74	W	28-57	491	12-23	522	14-17	824	11	26	37	32.2	18	13	19	2	10	82	72.4
at Charlotte	02/02/2023	57-54	W	23-47	489	4-15	267	7-10	700	6	23	29	32.0	17	10	11	0	6	57	71.7
at UAB	02/04/2023	72-76	L	28-64	438	6-22	273	10-17	588	7	21	28	31.9	17	14	13	3	14	72	71.8
Louisiana Tech	02/09/2023	66-62	W	22-49	449	4-18	222	18-28	643	8	25	33	31.9	19	8	18	4	10	66	71.5
Rice	02/12/2023	78-85	L	30-61	541	4-16	250	8-9	889	3	23	26	31.7	18	9	7	3	5	78	71.8
at Middle Tenn.	02/18/2023	58-69	L	22-57	386	8-21	381	6-6	1000	11	24	35	31.8	21	9	17	3	7	58	71.3
Total	1924		724-1555	466	182-576	316	294-423	695	224	635	859	31.8	451	327	401	106	238	1924	71.3	
Opponents	1981		703-1615	435	235-664	354	340-460	739	344	679	1023	37.9	409	374	436	87	223	1981	73.4	

FIU Averages

Games Played	Points/game	FG Pct	3FG Pct	FT Pct	Rebounds/game	Assists/game	Turnovers/game	Assist/Turnover ratio	Steals/game	Blocks/game
27	71.3	46.6	31.6	69.5	31.8	12.1	14.9	0.8	8.8	3.9



2022-23 FIU Men's Basketball

Overall Team Statistics

All games

Page 1/1

as of Feb 22, 2023

Team Statistics

	FIU	OPP
Scoring	1924	1981
Points per game	71.3	73.4
Scoring margin	-2.1	-
Field goals-att	724-1555	703-1615
Field goal pct	.466	.435
3 point fg-att	182-576	235-664
3-point FG pct	.316	.354
3-pt FG made per game	6.7	8.7
Free throws-att	294-423	340-460
Free throw pct	.695	.739
F-Throws made per game	10.9	12.6
Rebounds	859	1023
Rebounds per game	31.8	37.9
Rebounding margin	-6.1	-
Assists	327	374
Assists per game	12.1	13.9
Turnovers	401	436
Turnovers per game	14.9	16.1
Turnover margin	+1.3	-
Assist/turnover ratio	0.8	0.9
Steals	238	223
Steals per game	8.8	8.3
Blocks	106	87
Blocks per game	3.9	3.2
Winning streak	0	-
Home win streak	0	-
Attendance	16756	39068
Home games-Avg/Game	16-1047	11-3552
Neutral site-Avg/Game	-	0-0

Score by Periods

Team	1st	2nd	OT	TOT
FIU	933	973	18	1924
Opponents	924	1038	19	1981

FIU GAME HIGHS

POINTS	95	Fla. National (11/10/2022)
	90	UAB (01/07/2023)
	90	Eastern Wash. (11/27/2022)
	85	Bryant (11/19/2022)
	83	Stony Brook (11/23/2022)
FIELD GOALS MADE	36	Fla. National (11/10/2022)
	33	Rice (02/11/2023)
	33	Houston Christian (11/07/2022)
FIELD GOAL ATTEMPTS	68	Fla. National (11/10/2022)
	66	Houston Christian (11/07/2022)
FIELD GOAL PERCENTAGE	.552 (32-58)	Eastern Wash. (11/27/2022)
	.541 (33-61)	Rice (02/11/2023)
3 PT FG MADE	14	Stony Brook (11/23/2022)
	12	Middle Tenn. (01/28/2023)
3 PT FG ATTEMPTS	38	Stony Brook (11/23/2022)
	33	at UTSA (01/21/2023)
3 PT FG PERCENTAGE	.522 (12-23)	Middle Tenn. (01/28/2023)
	.429 (6-14)	at North Texas (12/31/2022)
FREE THROWS MADE	20	Eastern Wash. (11/27/2022)
	18	Louisiana Tech (02/09/2023)
	18	UAB (01/07/2023)
FREE THROW ATTEMPTS	28	Louisiana Tech (02/09/2023)
	24	Eastern Mich. (11/30/2022)
FREE THROW PERCENTAGE	1.000 (7-7)	Stony Brook (11/23/2022)
	1.000 (6-6)	at Middle Tenn. (02/18/2023)
REBOUNDS	42	Fla. National (11/10/2022)
	38	Stony Brook (11/23/2022)
ASSISTS	23	Stony Brook (11/23/2022)
	22	Fla. National (11/10/2022)
STEALS	14	at UAB (02/04/2023)
	13	at Western Ky. (01/14/2023)
	13	UAB (01/07/2023)
	13	Stony Brook (11/23/2022)
BLOCKED SHOTS	8	Houston Christian (11/07/2022)
	7	at UTSA (01/21/2023)
	7	Fla. Atlantic (01/11/2023)
TURNOVERS	23	at Fla. Atlantic (12/17/2022)
	22	UAB (01/07/2023)
	22	at NC State (11/15/2022)
FOULS	21	at Middle Tenn. (02/18/2023)
	21	at North Texas (12/31/2022)

FIU GAME LOWS

POINTS	53	at Fla. Atlantic (12/17/2022)
	57	at Charlotte (02/02/2023)
	57	North Texas (01/16/2023)
	57	at North Texas (12/31/2022)
	58	at Middle Tenn. (02/18/2023)
FIELD GOALS MADE	19	North Texas (01/16/2023)
	21	at UTEP (01/19/2023)
	21	at Fla. Atlantic (12/17/2022)
FIELD GOAL ATTEMPTS	40	North Texas (01/16/2023)
	47	at Charlotte (02/02/2023)
	47	at UTEP (01/19/2023)
FIELD GOAL PERCENTAGE	.354 (23-65)	at Howard (12/13/2022)
	.355 (22-62)	at Western Ky. (01/14/2023)
3 PT FG MADE	1	at Fla. Atlantic (12/17/2022)
	1	Eastern Mich. (11/30/2022)
3 PT FG ATTEMPTS	9	at Fla. Atlantic (12/17/2022)
	14	at North Texas (12/31/2022)
3 PT FG PERCENTAGE	.067 (1-15)	Eastern Mich. (11/30/2022)
	.111 (1-9)	at Fla. Atlantic (12/17/2022)
FREE THROWS MADE	4	Western Ky. (01/26/2023)
	6	at Middle Tenn. (02/18/2023)
	6	at Howard (12/13/2022)
FREE THROW ATTEMPTS	5	Western Ky. (01/26/2023)
	6	at Middle Tenn. (02/18/2023)
FREE THROW PERCENTAGE	.458 (11-24)	Eastern Mich. (11/30/2022)
	.467 (7-15)	at NC State (11/15/2022)
REBOUNDS	19	at UTEP (01/19/2023)
	25	Western Ky. (01/26/2023)
	25	at North Texas (12/31/2022)
ASSISTS	4	at Fla. Atlantic (12/17/2022)
	7	at UTEP (01/19/2023)
	7	North Texas (01/16/2023)
	7	Charlotte (01/05/2023)
STEALS	3	North Texas (01/16/2023)
	3	at North Texas (12/31/2022)
BLOCKED SHOTS	0	at Charlotte (02/02/2023)
	2	Middle Tenn. (01/28/2023)
	2	at Fla. Atlantic (12/17/2022)
TURNOVERS	6	at UTSA (01/21/2023)
	7	Rice (02/11/2023)
FOULS	8	Houston Christian (11/07/2022)
	12	Eastern Mich. (11/30/2022)

OPPONENT GAME HIGHS

POINTS	107	at NC State (11/15/2022)
	91	Bryant (11/19/2022)
	87	UAB (01/07/2023)
	85	Rice (02/11/2023)
	81	at UTEP (01/19/2023)
FIELD GOALS MADE	39	at NC State (11/15/2022)
	35	UAB (01/07/2023)
FIELD GOAL ATTEMPTS	76	at NC State (11/15/2022)
	70	UAB (01/07/2023)
	70	Bryant (11/19/2022)
FIELD GOAL PERCENTAGE	.571 (32-56)	at UTEP (01/19/2023)
	.513 (39-76)	at NC State (11/15/2022)
3 PT FG MADE	15	at NC State (11/15/2022)
	14	Rice (02/11/2023)
3 PT FG ATTEMPTS	33	Fla. Atlantic (01/11/2023)
	33	at NC State (11/15/2022)
3 PT FG PERCENTAGE	.524 (11-21)	at North Texas (12/31/2022)
	.522 (12-23)	Houston Christian (11/07/2022)
FREE THROWS MADE	21	at Middle Tenn. (02/18/2023)
	16	at Charlotte (02/02/2023)
	16	Bryant (11/19/2022)
FREE THROW ATTEMPTS	26	at Middle Tenn. (02/18/2023)
	21	Middle Tenn. (01/28/2023)
	21	Florida Col. (12/29/2022)
FREE THROW PERCENTAGE	.889 (16-18)	Bryant (11/19/2022)
	.875 (14-16)	at Fla. Atlantic (12/17/2022)
REBOUNDS	52	at UTSA (01/21/2023)
	46	Louisiana Tech (02/09/2023)
	46	at UAB (02/04/2023)
ASSISTS	21	UAB (01/07/2023)
	21	at NC State (11/15/2022)
STEALS	17	at NC State (11/15/2022)
	13	Middle Tenn. (01/28/2023)
BLOCKED SHOTS	9	at Western Ky. (01/14/2023)
	7	at Middle Tenn. (02/18/2023)
TURNOVERS	23	Louisiana Tech (02/09/2023)
	22	at UAB (02/04/2023)
	22	Houston Christian (11/07/2022)
FOULS	22	Louisiana Tech (02/09/2023)
	20	Middle Tenn. (01/28/2023)
	20	UAB (01/07/2023)
	20	Eastern Wash. (11/27/2022)

OPPONENT GAME LOWS

POINTS	50	Stony Brook (11/23/2022)
	54	at Charlotte (02/02/2023)
	60	Charlotte (01/05/2023)
	62	Louisiana Tech (02/09/2023)
	64	North Texas (01/16/2023)
	64	Florida Col. (12/29/2022)
FIELD GOALS MADE	15	Stony Brook (11/23/2022)
	17	at Charlotte (02/02/2023)
FIELD GOAL ATTEMPTS	46	at North Texas (12/31/2022)
	49	at Charlotte (02/02/2023)
	49	at Western Ky. (01/14/2023)
FIELD GOAL PERCENTAGE	.300 (15-50)	Stony Brook (11/23/2022)
	.347 (17-49)	at Charlotte (02/02/2023)
3 PT FG MADE	4	at Middle Tenn. (02/18/2023)
	4	at Charlotte (02/02/2023)
	4	UAB (01/07/2023)
3 PT FG ATTEMPTS	16	at UAB (02/04/2023)
	16	UAB (01/07/2023)
3 PT FG PERCENTAGE	.174 (4-23)	at Charlotte (02/02/2023)
	.235 (4-17)	at Middle Tenn. (02/18/2023)
FREE THROWS MADE	4	Houston Christian (11/07/2022)
	7	Louisiana Tech (02/09/2023)
FREE THROW ATTEMPTS	5	Houston Christian (11/07/2022)
	13	Louisiana Tech (02/09/2023)
FREE THROW PERCENTAGE	.538 (7-13)	Louisiana Tech (02/09/2023)
	.556 (10-18)	Eastern Wash. (11/27/2022)
REBOUNDS	28	at Charlotte (02/02/2023)
	29	Middle Tenn. (01/28/2023)
ASSISTS	7	at Charlotte (02/02/2023)
	10	at Middle Tenn. (02/18/2023)
	10	Charlotte (01/05/2023)
	10	Florida Col. (12/29/2022)
	10	Stony Brook (11/23/2022)
STEALS	1	Charlotte (01/05/2023)
	3	Stony Brook (11/23/2022)
BLOCKED SHOTS	0	at UTEP (01/19/2023)
	0	Florida Col. (12/29/2022)
TURNOVERS	9	at Charlotte (02/02/2023)
	10	Rice (02/11/2023)
	10	North Texas (01/16/2023)
FOULS	8	Stony Brook (11/23/2022)
	10	at Middle Tenn. (02/18/2023)
	10	at Howard (12/13/2022)



INDIVIDUAL GAME HIGHS

POINTS	29	Denver Jones vs UAB (01/07/2023)
	27	Denver Jones vs Rice (02/11/2023)
	27	Denver Jones at UTSA (01/21/2023)
	26	Denver Jones vs Stony Brook (11/23/2022)
	25	Denver Jones vs Fla. Atlantic (01/11/2023)
FIELD GOALS MADE	10	Denver Jones vs Rice (02/11/2023)
	10	Denver Jones vs Stony Brook (11/23/2022)
FIELD GOAL ATTEMPTS	19	Arturo Dean at Middle Tenn. (02/18/2023)
	18	Denver Jones at UTSA (01/21/2023)
	18	Denver Jones vs North Texas (01/16/2023)
	18	Denver Jones vs Fla. Atlantic (01/11/2023)
	18	Denver Jones vs UAB (01/07/2023)
FIELD GOAL PERCENTAGE (min 5 made)	1.000 (5-5)	Mohamed Sanogo vs Louisiana Tech (02/09/2023)
	.900 (9-10)	Mohamed Sanogo at FGCU (12/04/2022)
3 PT FG MADE	5	Nick Guadarrama vs UAB (01/07/2023)
	5	Javaunte Hawkins vs Fla. National (11/10/2022)
3 PT FG ATTEMPTS	11	Denver Jones at UTSA (01/21/2023)
	10	Javaunte Hawkins vs Fla. National (11/10/2022)
3 PT FG PERCENTAGE (min 2 made)	1.000 (2-2)	Petar Krivokapic vs Middle Tenn. (01/28/2023)
	1.000 (2-2)	Arturo Dean vs Fla. National (11/10/2022)
FREE THROWS MADE	11	Denver Jones vs UAB (01/07/2023)
	9	Denver Jones at UTSA (01/21/2023)
FREE THROW ATTEMPTS	11	Denver Jones vs Louisiana Tech (02/09/2023)
	11	Denver Jones vs UAB (01/07/2023)
FREE THROW PERCENTAGE (min 3 made)	1.000 (11-11)	Denver Jones vs UAB (01/07/2023)
	1.000 (9-9)	Denver Jones at UTSA (01/21/2023)
	1.000 (8-8)	Denver Jones vs Houston Christian (11/07/2022)
	1.000 (7-7)	Denver Jones vs UIW (12/21/2022)
	1.000 (7-7)	Denver Jones vs Eastern Wash. (11/27/2022)
	1.000 (6-6)	Denver Jones vs Rice (02/11/2023)
	1.000 (6-6)	Denver Jones vs Middle Tenn. (01/28/2023)
	1.000 (5-5)	Petar Krivokapic at Western Ky. (01/14/2023)
	1.000 (4-4)	Arturo Dean at Middle Tenn. (02/18/2023)
	1.000 (4-4)	Denver Jones at UTEP (01/19/2023)
	1.000 (4-4)	John Williams Jr. vs Eastern Wash. (11/27/2022)
	1.000 (4-4)	Arturo Dean vs Stony Brook (11/23/2022)
	1.000 (3-3)	Dashon Gittens at UTEP (01/19/2023)
	1.000 (3-3)	Nick Guadarrama vs North Texas (01/16/2023)
	1.000 (3-3)	Petar Krivokapic vs North Texas (01/16/2023)
	1.000 (3-3)	Mohamed Sanogo vs Charlotte (01/05/2023)
	1.000 (3-3)	Dashon Gittens vs Florida Col. (12/29/2022)
	1.000 (3-3)	Arturo Dean vs Eastern Wash. (11/27/2022)
	1.000 (3-3)	Javaunte Hawkins vs Bryant (11/19/2022)
REBOUNDS	9	Arturo Dean at Western Ky. (01/14/2023)
	9	Petar Krivokapic vs Fla. Atlantic (01/11/2023)
	9	Nick Guadarrama vs Stony Brook (11/23/2022)
ASSISTS	7	Arturo Dean vs Middle Tenn. (01/28/2023)
	6	Arturo Dean at UAB (02/04/2023)
	6	Arturo Dean vs Western Ky. (01/26/2023)
	6	Arturo Dean at UTSA (01/21/2023)
	6	Denver Jones vs Eastern Wash. (11/27/2022)
STEALS	5	Arturo Dean vs Louisiana Tech (02/09/2023)
	5	Arturo Dean at Western Ky. (01/14/2023)
	5	Arturo Dean vs Houston Christian (11/07/2022)

INDIVIDUAL OPPONENT GAME HIGHS

POINTS	34	Gabriel Casillas vs Fla. National (11/10/2022)
	28	Quincy Olivari vs Rice (02/11/2023)
	28	Brycen Long vs Houston Christian (11/07/2022)
	27	Brice Williams at Charlotte (02/02/2023)
	26	Emoni Bates vs Eastern Mich. (11/30/2022)
	26	Jarkel Joiner at NC State (11/15/2022)
	26	Casey Morsell at NC State (11/15/2022)
FIELD GOALS MADE	11	Noah Farrakhan vs Eastern Mich. (11/30/2022)
	11	Gabriel Casillas vs Fla. National (11/10/2022)
FIELD GOAL ATTEMPTS	23	Gabriel Casillas vs Fla. National (11/10/2022)
	19	Quincy Olivari vs Rice (02/11/2023)
FIELD GOAL PERCENTAGE (min 5 made)	1.000 (6-6)	Otis Frazier III at UTEP (01/19/2023)
	.857 (6-7)	Jamarion Sharp vs Western Ky. (01/26/2023)
3 PT FG MADE	8	Brycen Long vs Houston Christian (11/07/2022)
	6	Quincy Olivari vs Rice (02/11/2023)
	6	Jarkel Joiner at NC State (11/15/2022)
	6	Casey Morsell at NC State (11/15/2022)
3 PT FG ATTEMPTS	14	Gabriel Casillas vs Fla. National (11/10/2022)
	13	Kaleb Stewart vs Louisiana Tech (02/09/2023)
3 PT FG PERCENTAGE (min 2 made)	1.000 (3-3)	Ledarius Brewer at UAB (02/04/2023)
	1.000 (2-2)	Jon Dos Anjos at UTEP (01/19/2023)
	1.000 (2-2)	Dayvion McKnight at Western Ky. (01/14/2023)
	1.000 (2-2)	Dylan Hayman vs UIW (12/21/2022)
	1.000 (2-2)	LJ Thomas at NC State (11/15/2022)
FREE THROWS MADE	8	Zach Anderson at FGCU (12/04/2022)
	7	Camryn Weston at Middle Tenn. (02/18/2023)
	7	Brice Williams at Charlotte (02/02/2023)
	7	Lu'cye Patterson at Charlotte (02/02/2023)
	7	Eric Gaines vs UAB (01/07/2023)
	7	Rubin Jones at North Texas (12/31/2022)
	7	Emoni Bates vs Eastern Mich. (11/30/2022)
	7	Gabriel Casillas vs Fla. National (11/10/2022)
FREE THROW ATTEMPTS	9	Camryn Weston at Middle Tenn. (02/18/2023)
	9	Eric Gaines vs UAB (01/07/2023)
	9	Zach Anderson at FGCU (12/04/2022)
FREE THROW PERCENTAGE (min 3 made)	1.000 (7-7)	Brice Williams at Charlotte (02/02/2023)
	1.000 (7-7)	Rubin Jones at North Texas (12/31/2022)
	1.000 (6-6)	Eli Lawrence vs Middle Tenn. (01/28/2023)
	1.000 (4-4)	Eli Lawrence at Middle Tenn. (02/18/2023)
	1.000 (4-4)	KJ Buffen at UAB (02/04/2023)
	1.000 (4-4)	Shamar Givance at UTEP (01/19/2023)
	1.000 (4-4)	Kai Huntberry vs North Texas (01/16/2023)
	1.000 (4-4)	Luke Frampton at Western Ky. (01/14/2023)
	1.000 (4-4)	Michael Forrest vs Fla. Atlantic (01/11/2023)
	1.000 (4-4)	Jonathan Cisse vs UIW (12/21/2022)
	1.000 (4-4)	Giancarlo Rosado at Fla. Atlantic (12/17/2022)
	1.000 (4-4)	Shy Odom at Howard (12/13/2022)
	1.000 (4-4)	Isalah Thompson at FGCU (12/04/2022)
	1.000 (4-4)	Sheriff Gross-Bullock vs Bryant (11/19/2022)
	1.000 (3-3)	Javian Davis at UAB (02/04/2023)
	1.000 (3-3)	Dayvion McKnight vs Western Ky. (01/26/2023)
	1.000 (3-3)	Fallou Diagne at Western Ky. (01/14/2023)
	1.000 (3-3)	Johnell Davis vs Fla. Atlantic (01/11/2023)
	1.000 (3-3)	Tylor Perry at North Texas (12/31/2022)
	1.000 (3-3)	Calvin Elch Jr. vs Florida Col. (12/29/2022)

EXTENDED SEASON BOX SCORE



2022-23 FIU Men's Basketball Extended Season Box Score All games

Page 1/1
as of Feb 22, 2023

Game Records

Record	Overall	Home	Away	Neutral
ALL GAMES	13-14	11-5	2-9	0-0
CONFERENCE	7-9	5-3	2-6	0-0
NON-CONFERENCE	6-5	6-2	0-3	0-0

Team Box Score Extended

No.	Player				Total		3-Point		F-Throw		Rebounds																		
		GP-GS	MIN	AVG	FG-FGA	FG%	3FG-3FGA	3FG%	FT-FTA	FT%	OFF	DEF	TOT	AVG	PF	DQ	A	A/G	TO	TO/G	A/TO	BLK	BLK/G	STL	STL/G	PTS	AVG	PTS	AVG
2	JONES, Denver	24-24	793:37	33.1	160-319	.502	48-131	.366	110-130	.846	20	69	89	3.7	41	1	49	2.04	76	3.17	0.64	1	0.04	46	1.92	478	19.9	478	19.9
4	DEAN, Arturo	27-18	790:40	29.3	134-300	.447	11-51	.216	39-66	.591	30	83	113	4.2	66	1	88	3.26	84	3.11	1.05	8	0.30	67	2.48	318	11.8	318	11.8
0	GUADARRAMA, Nick	24-24	615:44	25.7	65-166	.392	32-92	.348	14-22	.636	24	76	100	4.2	55	0	45	1.88	44	1.83	1.02	10	0.42	23	0.96	176	7.3	176	7.3
33	SANOGO, Mohamed	27-17	565:16	20.9	82-113	.726	0-1	.000	28-55	.509	31	80	111	4.1	54	0	19	0.70	38	1.41	0.50	31	1.15	12	0.44	192	7.1	192	7.1
1	GITTENS, Dashon	25-17	533:49	21.4	67-139	.482	15-47	.319	22-34	.647	16	42	58	2.3	57	2	36	1.44	38	1.52	0.95	6	0.24	19	0.76	171	6.8	171	6.8
23	KRIVOKAPIC, Petar	27-13	580:03	21.5	53-133	.398	38-102	.373	25-33	.758	14	73	87	3.2	33	0	13	0.48	22	0.81	0.59	4	0.15	12	0.44	169	6.3	169	6.3
3	HAWKINS, Javaunte	27-9	535:09	19.8	59-162	.364	33-103	.320	14-14	1.000	10	41	51	1.9	28	0	37	1.37	27	1.00	1.37	1	0.04	25	0.93	165	6.1	165	6.1
21	WILLIAMS JR., John	27-3	355:35	13.2	48-118	.407	3-38	.079	19-32	.594	8	37	45	1.7	26	0	22	0.81	28	1.04	0.79	6	0.22	15	0.56	118	4.4	118	4.4
44	PINKNEY, Seth	26-10	399:10	15.4	37-53	.698	0-0	.000	14-24	.583	17	51	68	2.6	62	0	7	0.27	11	0.42	0.64	35	1.35	5	0.19	88	3.4	88	3.4
11	BREWER, Jayden	14-0	68:15	4.9	11-22	.500	0-3	.000	4-7	.571	2	10	12	0.9	4	0	3	0.21	6	0.43	0.50	1	0.07	4	0.29	26	1.9	26	1.9
12	WILCOX, Dante	12-0	75:57	6.3	4-13	.308	0-2	.000	2-2	1.000	8	6	14	1.2	14	0	3	0.25	7	0.58	0.43	2	0.17	1	0.08	10	0.8	10	0.8
24	GRANT, Jaden	19-0	123:41	6.5	4-15	.267	2-5	.400	3-4	.750	1	15	16	0.8	10	0	4	0.21	5	0.26	0.80	1	0.05	8	0.42	13	0.7	13	0.7
25	WILSON, Cameron	4-0	13:04	3.3	0-2	.000	0-1	.000	0-0	.000	0	1	1	0.3	1	0	1	0.25	0	0.00	1.00	0	0.00	1	0.25	0	0.0	0	0.0
Total		27	5450		724-1555	.466	182-576	.316	294-423	.695	224	635	859	31.8	451	4	327	12.11	401	14.85	0.82	106	3.93	238	8.81	1924	71.3	1924	71.3
Opponents		27	5450		703-1615	.435	235-664	.354	340-460	.739	344	679	1023	37.9	409	5	374	13.85	436	16.15	0.86	87	3.22	223	8.26	1981	73.4	1981	73.4

Score by Periods

Team	1st	2nd	OT	TOT
FIU	933	973	18	1924
Opponents	924	1038	19	1981

CATEGORY LEADERS

Points				
##	Player	G	Pts	Pts/G
2	Jones, Denver	24	478	19.9
4	Dean, Arturo	27	318	11.8
33	Sanogo, Mohamed	27	192	7.1
0	Guadarrama, Nick	24	176	7.3
1	Gittens, Dashon	25	171	6.8
23	Krivokapic, Petar	27	169	6.3
3	Hawkins, Javaunte	27	165	6.1
21	Williams Jr., John	27	118	4.4
44	Pinkney, Seth	26	88	3.4
11	Brewer, Jayden	14	26	1.9
24	Grant, Jaden	19	13	0.7
12	Wilcox, Dante	12	10	0.8

Field Goal Percentage				
##	Player	FG	Att	Pct
33	Sanogo, Mohamed	82	113	.726
44	Pinkney, Seth	37	53	.698
2	Jones, Denver	160	319	.502
11	Brewer, Jayden	11	22	.500
1	Gittens, Dashon	67	139	.482
4	Dean, Arturo	134	300	.447
21	Williams Jr., John	48	118	.407
23	Krivokapic, Petar	53	133	.398
0	Guadarrama, Nick	65	166	.392
3	Hawkins, Javaunte	59	162	.364
12	Wilcox, Dante	4	13	.308
24	Grant, Jaden	4	15	.267

3-Point FG Percentage				
##	Player	3FG	Att	Pct
24	Grant, Jaden	2	5	.400
23	Krivokapic, Petar	38	102	.373
2	Jones, Denver	48	131	.366
0	Guadarrama, Nick	32	92	.348
3	Hawkins, Javaunte	33	103	.320
1	Gittens, Dashon	15	47	.319
4	Dean, Arturo	11	51	.216
21	Williams Jr., John	3	38	.079

Scoring Average				
##	Player	G	Pts	Pts/G
2	Jones, Denver	24	478	19.9
4	Dean, Arturo	27	318	11.8
0	Guadarrama, Nick	24	176	7.3
33	Sanogo, Mohamed	27	192	7.1
1	Gittens, Dashon	25	171	6.8
23	Krivokapic, Petar	27	169	6.3
3	Hawkins, Javaunte	27	165	6.1
21	Williams Jr., John	27	118	4.4
44	Pinkney, Seth	26	88	3.4
11	Brewer, Jayden	14	26	1.9
12	Wilcox, Dante	12	10	0.8
24	Grant, Jaden	19	13	0.7

Field Goal Attempts				
##	Player	G	Att	Att/G
2	Jones, Denver	24	319	13.3
4	Dean, Arturo	27	300	11.1
0	Guadarrama, Nick	24	166	6.9
3	Hawkins, Javaunte	27	162	6.0
1	Gittens, Dashon	25	139	5.6

Field Goals Made				
##	Player	G	Made	Made/G
2	Jones, Denver	24	160	6.7
4	Dean, Arturo	27	134	5.0
33	Sanogo, Mohamed	27	82	3.0
1	Gittens, Dashon	25	67	2.7
0	Guadarrama, Nick	24	65	2.7

3-Point FG Attempts				
##	Player	G	Att	Att/G
2	Jones, Denver	24	131	5.5
3	Hawkins, Javaunte	27	103	3.8
23	Krivokapic, Petar	27	102	3.8
0	Guadarrama, Nick	24	92	3.8
4	Dean, Arturo	27	51	1.9

3-Point FG Made				
##	Player	G	Made	Made/G
2	Jones, Denver	24	48	2.0
23	Krivokapic, Petar	27	38	1.4
3	Hawkins, Javaunte	27	33	1.2
0	Guadarrama, Nick	24	32	1.3
1	Gittens, Dashon	25	15	0.6

Free Throw Percentage				
##	Player	Made	Att	Pct
12	Wilcox, Dante	2	2	1.000
3	Hawkins, Javaunte	14	14	1.000
2	Jones, Denver	110	130	.846
23	Krivokapic, Petar	25	33	.758
24	Grant, Jaden	3	4	.750
1	Gittens, Dashon	22	34	.647
0	Guadarrama, Nick	14	22	.636
21	Williams Jr., John	19	32	.594
4	Dean, Arturo	39	66	.591
44	Pinkney, Seth	14	24	.583
11	Brewer, Jayden	4	7	.571
33	Sanogo, Mohamed	28	55	.509

Rebounds				
##	Player	G	Reb	Reb/G
4	Dean, Arturo	27	113	4.2
33	Sanogo, Mohamed	27	111	4.1
0	Guadarrama, Nick	24	100	4.2
2	Jones, Denver	24	89	3.7
23	Krivokapic, Petar	27	87	3.2

Rebounds Average				
##	Player	G	Reb	Reb/G
4	Dean, Arturo	27	113	4.2
0	Guadarrama, Nick	24	100	4.2
33	Sanogo, Mohamed	27	111	4.1
2	Jones, Denver	24	89	3.7
23	Krivokapic, Petar	27	87	3.2

Offensive Rebounds				
##	Player	G	OReb	OReb/G
33	Sanogo, Mohamed	27	31	1.1
4	Dean, Arturo	27	30	1.1
0	Guadarrama, Nick	24	24	1.0
2	Jones, Denver	24	20	0.8
44	Pinkney, Seth	26	17	0.7

Defensive Rebounds				
##	Player	G	DReb	DReb/G
4	Dean, Arturo	27	83	3.1
33	Sanogo, Mohamed	27	80	3.0
0	Guadarrama, Nick	24	76	3.2
23	Krivokapic, Petar	27	73	2.7
2	Jones, Denver	24	69	2.9



Free Throw Attempts				
##	Player	G	Att	Att/G
2	Jones, Denver	24	130	5.4
4	Dean, Arturo	27	66	2.4
33	Sanogo, Mohamed	27	55	2.0
1	Gittens, Dashon	25	34	1.4
23	Krivokapic, Petar	27	33	1.2

Free Throws Made				
##	Player	G	Made	Made/G
2	Jones, Denver	24	110	4.6
4	Dean, Arturo	27	39	1.4
33	Sanogo, Mohamed	27	28	1.0
23	Krivokapic, Petar	27	25	0.9
1	Gittens, Dashon	25	22	0.9

Assists				
##	Player	G	Ast	Ast/G
4	Dean, Arturo	27	88	3.3
2	Jones, Denver	24	49	2.0
0	Guadarrama, Nick	24	45	1.9
3	Hawkins, Javaunte	27	37	1.4
1	Gittens, Dashon	25	36	1.4

Steals				
##	Player	G	Stl	Stl/G
4	Dean, Arturo	27	67	2.5
2	Jones, Denver	24	46	1.9
3	Hawkins, Javaunte	27	25	0.9
0	Guadarrama, Nick	24	23	1.0
1	Gittens, Dashon	25	19	0.8

Blocked Shots				
##	Player	G	Bk	Bk/G
44	Pinkney, Seth	26	35	1.3
33	Sanogo, Mohamed	27	31	1.1
0	Guadarrama, Nick	24	10	0.4
4	Dean, Arturo	27	8	0.3
1	Gittens, Dashon	25	6	0.2

Minutes				
##	Player	G	Min	Min/G
2	Jones, Denver	24	794	33:04
4	Dean, Arturo	27	791	29:17
0	Guadarrama, Nick	24	616	25:39
23	Krivokapic, Petar	27	580	21:29
33	Sanogo, Mohamed	27	565	20:56

C-USA STATS

C-USA SEASON / CAREER STATS

2022-23 FIU Men's Basketball Combined Team Statistics In Conference games

Page 1/1
as of Feb 22, 2023

Game Records

Record	Overall	Home	Away	Neutral	Team	1st	2nd	OT	TOT
ALL GAMES	7-9	5-3	2-6	0-0	FIU	510	552	18	1080
CONFERENCE	7-9	5-3	2-6	0-0	Opponents	558	574	19	1151
NON-CONFERENCE	0-0	0-0	0-0	0-0					

Team Box Score

No.	Player	GP-GS	MIN	AVG	Total	3-Point	F-Throw	Rebounds	PF	DQ	A	TO	BLK	STL	PTS	AVG						
					GR-GS	MIN	AVG	FG-FGA	FCM	3FG-3FGA	3FG%	FT-FTA	FT%	OFF	DEF	TOT	AVG					
2	JONES, Denver	15-15	525:09	35.0	103-218	472	29-89	326	78-94	830	15	40	55	37	31	1	29	52	0	27	313	20.9
4	DEAN, Arturo	16-16	510:34	31.9	74-177	418	7-27	259	26-45	578	20	49	69	43	40	1	57	46	7	44	181	11.3
0	GUADARRAMA, Nick	14-14	400:29	28.6	47-109	431	25-61	410	10-14	714	13	41	54	39	34	0	20	26	8	11	129	9.2
33	SANOGO, Mohamed	16-15	355:39	22.2	54-75	720	0-0	.000	10-17	588	19	54	73	46	29	0	9	20	18	7	118	7.4
23	KRIVOKAPIC, Petar	16-12	385:06	24.1	30-81	370	23-60	383	21-26	808	8	47	55	34	21	0	4	14	2	10	104	6.5
3	HAWKINS, Javaunte	16-0	279:31	17.5	29-75	387	14-43	326	7-7	1000	6	21	27	17	18	0	11	79	49			
1	GITTENS, Dashon	16-12	289:10	20.7	26-61	426	4-19	211	11-15	733	9	24	33	24	32	2	19	8	7	9	47	4.8
44	PINKNEY, Seth	16-1	239:22	15.0	17-27	630	0-0	.000	6-11	545	8	23	31	39	42	0	4	7	22	2	40	2.5
21	WILLIAMS JR., John	16-1	149:51	9.4	17-48	354	1-16	.063	3-4	750	4	13	17	11	15	0	3	15	2	4	38	2.4
11	BREWER, Jayden	5-0	16:34	3.3	1-3	333	0-0	.000	1-1	1000	0	2	2	0.4	1	0	0	1	0	0	3	0.6
24	GRANT, Jaden	10-0	72:44	7.3	2-9	222	2-3	.667	0-0	.000	0	8	8	0.8	4	0	2	3	0	6	6	0.6
12	WILCOX, Dante	4-0	24:49	6.2	1-2	500	0-0	.000	0-0	.000	0	1	2	0.5	8	0	2	4	1	0	2	0.5
25	WILSON, Cameron	1-0	01:01	1.0	0-0	.000	0-0	.000	0-0	.000	0	0	0	0.0	0	0	0	0	0	0	0	0.0
Team																						
Total		16	3250		401-885	453	105-318	330	173-234	739	126	351	477	29.8	275	4	165	227	62	131	1080	67.5
Opponents		16	3250		408-939	435	125-379	330	210-282	745	219	397	616	38.5	242	4	221	241	53	125	1151	71.9

Team Statistics

	FIU	OPP
Scoring	1080	1151
Points per game	67.5	71.9
Scoring margin	4.4	
Field goal pct	401-885	408-939
Field goal pct	.453	.435
3 point pct	105-318	125-379
3 point pct	.330	.330
3rd FG made per game	6.6	7.8
Free throw pct	173-234	210-282
Free throw pct	.739	.745
F-Throws made per game	10.8	13.1
Rebounds	477	616
Rebounds per game	29.8	38.5
Rebounding margin	8.7	
Assists	165	221
Assists per game	10.3	13.8
Turnovers	227	241
Turnovers per game	14.2	15.1
Turnover margin	+0.9	
Assist:turnover ratio	0.7	0.9
Steals	131	125
Steals per game	8.2	7.8
Blocks	62	53
Blocks per game	3.9	3.3

Winning streak

Home win streak	0	-
-----------------	---	---

Attendance	10588	26838
------------	-------	-------

Home games-Avg/Game	8-1124	8-1355
---------------------	--------	--------

Neutral games-Avg/Game	0-0	0-0
------------------------	-----	-----


Team Results

Date	Opponent	Score	Athl	
12/17/2022	at Fla. Atlantic	L	53-79	3997
12/21/2022	at North Texas	L	57-72	2934
01/05/2023	Charlotte	W	62-60	819
01/07/2023	UMR	W	90-87	1152
01/11/2023	Fla. Atlantic	Lot	73-77	2244
01/14/2023	at Western Ky.	L	59-70	4743
01/16/2023	North Texas	L	57-64	1183
01/19/2023	at UTEP	L	61-81	3648
01/21/2023	at UTSA	W	77-72	1648
01/23/2023	Western Ky.	W	78-69	1417
01/26/2023	at Middle Tenn.	W	82-74	1311
02/02/2023	at Charlotte	W	57-54	3073
02/04/2023	at UAB	L	72-76	5218
02/09/2023	Louisiana Tech	W	66-62	1170
02/11/2023	Rice	L	78-85	1392
02/18/2023	at Middle Tenn.	L	58-69	3911



Box Scores - GAME 1 (HOUSTON CHRISTIAN, 77-66)

GAME 2 (FLORIDA NATIONAL, 95-74)



Official Basketball Box Score - Final

Houston Christian at FIU

11/07/22 Ocean Bank Convocation Center, Miami, Fla.

2022-23 Men's Basketball

Game Time: 7:00 PM

Game Duration: 2:09

Attendance: 1,04

Houston Christian - 66

Record: 0-1

NO. Name	Min	FG	3P	FT	Rebounds	Fouls	TP	AS	TO	ST	Blocks	BS	BA	+/-
4 Bonke Marling	F 27:17	4-12	0-1	0-0	5 3 8	2 0	8	0	3	1	1	4	-7	
33 Sam Hofman	F 21:34	2-5	1-1	2-2	2 8 10	2 1	7	4	2	1	0	0	-1	
2 Pierce Bazil	G 36:20	3-11	1-5	0-0	0 1 1	2 1	7	4	1	0	0	0	-11	
3 Brycen Long	G 35:36	10-13	8-11	0-0	1 2 3 0	1 28	1	3	2	0	0	0	-13	
13 Maks Klanjscek	G 37:12	4-12	2-5	1-1	2 2 4	1 3	11	3	8	1	0	2	-7	
5 Jason Thompson	19:25	1-1	0-0	1-2	0 3 3	1 0	3	0	1	0	0	0	-15	
0 Zach Iyemmi	11:44	1-5	0-0	0-0	3 2 5	1 2	2	0	1	0	0	1	-1	
10 Andrew King	10:52	0-5	0-0	0-0	1 1 2	2 0	0	1	3	0	0	1	-2	
Team					0 1 1	0	0							
Totals		25-64	12-23	4-5	14 23 37	11 8	66	13	22	5	1	8	-11	

Shooting By Period

1 st FG%	15-32	46.9%
3PT%	9-14	64.3%
FT%	2-3	66.7%
2 nd FG%	10-32	31.3%
3PT%	3-9	33.3%
FT%	2-2	100%
GM FG%	25-64	39.1%
3PT%	12-23	52.2%
FT%	4-5	80.0%

Dead Ball Rebounds: 1, 0

FIU - 77

Record: 1-0

NO. Name	Min	FG	3P	FT	Rebounds	Fouls	TP	AS	TO	ST	Blocks	BS	BA	+/-
0 Nick Guadarrama	F 24:00	1-8	0-3	0-0	4 0 4	0 0	2	2	1	0	0	1	3	
44 Seth Pinkney	C 18:13	1-2	0-0	0-2	1 2 3	0 2	2	0	0	0	3	0	-5	
1 Dashon Gittens	G 10:16	1-3	0-0	0-0	1 1 2	0 1	2	0	3	1	0	0	-10	
2 Denver Jones	G 27:57	7-8	1-1	8-8	0 5 5	0 5	23	0	3	2	0	0	7	
3 Javante Hawkins	G 27:03	5-11	1-4	0-0	0 1 1	1 11	11	2	2	2	0	0	9	
4 Arturo Dean	28:10	9-15	1-3	0-0	0 6 6	2 1	19	3	1	5	1	0	24	
21 John Williams	24:37	5-9	0-2	0-0	0 4 4	1 0	10	1	1	1	1	0	11	
12 Dante Wilcox	10:05	0-3	0-0	0-0	2 0 2	0 0	0	1	0	0	1	0	7	
23 Peter Krivokapic	14:11	1-3	0-2	0-0	1 3 4	1 0	2	0	1	1	0	0	7	
33 Mohamed Sanogo	11:52	2-2	0-0	0-2	1 0 1	3 1	4	2	1	1	2	0	7	
11 Jayden Brewer	03:36	1-2	0-1	0-0	0 0 0	0 0	2	1	0	0	0	0	-1	
Team					2 3 5	0	0	1						
Totals		33-66	3-16	8-12	12 25 37	8 11	77	12	14	12	8	1	11	

Shooting By Period

1 st FG%	14-34	41.2%
3PT%	3-11	27.3%
FT%	1-3	33.3%
2 nd FG%	19-32	59.4%
3PT%	0-5	0.0%
FT%	7-9	77.8%
GM FG%	33-66	50.0%
3PT%	3-16	18.8%
FT%	8-12	66.7%

Dead Ball Rebounds: 2, 0

Technical Fouls: Long 1st 16:50


Technical Fouls: NONE

	HCU	FIU
Biggest lead	17 (1 st 6:23)	13 (2 nd 2:01)
Best Scoring Run	9 (1 st 6:23)	12 (2 nd 10:18)
Lead Changes	2	
Times Tied	2	
Time with Lead	26:29	11:10

Points from	HCU	FIU
Turnovers	13	22
Paint	26	58
Second Chance	11	15
Fast Breaks	0	18
Bench	5	37

Period by Period Scoring		1st	2nd	TOT
HCU	41	25	66	
FIU	32	45	77	

GAME 6 (EASTERN WASHINGTON, 90-79)

<div>  <div> <div>Official Basketball Box Score - Final</div> <div>Eastern Wash. at FIU</div> <div>2022-23 Men's Basketball</div> </div> </div> <div> <div>Game Date/Time: 02/28/2023 08:00 PM</div> <div>Game Location: Ocean Bank Convocation Center, Miami, Fla.</div> <div>Game Duration: 1:55</div> <div>Attendance: 456</div> </div>																																																																																																																																																																																				
<div> <div>Officials: Bret Smith, James Duke, Nick Meyer</div> </div>																																																																																																																																																																																				
<div> <div>Eastern Wash. - 79</div> <div>Record: 2-5</div> </div>																																																																																																																																																																																				
<div> <div>Shooting By Period</div> <div> <div>1st FG% 12-28 42.9%</div> <div>3PT% 5-13 38.5%</div> <div>FT% 6-9 66.7%</div> <div>2nd FG% 17-36 47.2%</div> <div>3PT% 6-14 42.9%</div> <div>FT% 4-9 44.4%</div> <div>GM FG% 29-64 45.3%</div> <div>3PT% 11-27 40.7%</div> <div>FT% 10-18 55.6%</div> </div> <div>Dead Ball Rebounds: 1: 0</div> </div>																																																																																																																																																																																				
<table> <tr> <th>NO. Name</th><th>Min</th><th>FG MA</th><th>3P MA</th><th>FT MA</th><th>Rebounds OR DR TOT</th><th>Fouls PF FB</th><th>TP</th><th>AS</th><th>TO</th><th>ST</th><th>Blocks BS BA</th><th>+/-</th></tr> <tr> <td>2 Steele Venters</td><td>F 27:36</td><td>7-17</td><td>4-9</td><td>1-1</td><td>2 4 6</td><td>4 1</td><td>19</td><td>1</td><td>3</td><td>3</td><td>1</td><td>2</td><td>-16</td></tr> <tr> <td>10 Ethan Price</td><td>F 27:46</td><td>3-5</td><td>0-1</td><td>0-0</td><td>2 1 3</td><td>4 1</td><td>6</td><td>2</td><td>3</td><td>2</td><td>0</td><td>0</td><td>-5</td></tr> <tr> <td>13 Angelo Allegri</td><td>F 31:34</td><td>4-11</td><td>2-7</td><td>5-7</td><td>2 4 6</td><td>3 4</td><td>15</td><td>3</td><td>0</td><td>1</td><td>0</td><td>0</td><td>0</td></tr> <tr> <td>1 Tyrese Davis</td><td>G 24:29</td><td>6-11</td><td>2-4</td><td>0-1</td><td>1 2 3 4</td><td>2</td><td>14</td><td>6</td><td>4</td><td>2</td><td>0</td><td>1</td><td>-10</td></tr> <tr> <td>5 Deon Stroud</td><td>G 27:52</td><td>4-12</td><td>1-3</td><td>1-3</td><td>0 1 1</td><td>1 2</td><td>10</td><td>2</td><td>0</td><td>0</td><td>1</td><td>1</td><td>-10</td></tr> <tr> <td>0 Cedric Coward</td><td>16:25</td><td>1-1</td><td>0-0</td><td>2-2</td><td>3 5 0</td><td>0 2</td><td>4</td><td>2</td><td>1</td><td>0</td><td>0</td><td>0</td><td>1</td></tr> <tr> <td>31 Casey Jones</td><td>14:45</td><td>2-4</td><td>0-0</td><td>0-2</td><td>1 2 3 5</td><td>2 5</td><td>4</td><td>0</td><td>2</td><td>0</td><td>0</td><td>1</td><td>-12</td></tr> <tr> <td>32 Dane Erikstrup</td><td>03:43</td><td>0-0</td><td>0-0</td><td>0-0</td><td>0 0 0</td><td>1 0</td><td>0</td><td>0</td><td>2</td><td>1</td><td>0</td><td>0</td><td>6</td></tr> <tr> <td>11 Ty Harper</td><td>15:50</td><td>2-3</td><td>2-3</td><td>1-2</td><td>1 2 3</td><td>1 2</td><td>7</td><td>1</td><td>2</td><td>0</td><td>0</td><td>0</td><td>-9</td></tr> <tr> <td>Team</td><td></td><td></td><td></td><td></td><td>3 1 4</td><td>0</td><td>2</td><td></td><td></td><td></td><td></td><td></td><td></td></tr> <tr> <td>Totals</td><td></td><td>29-64</td><td>11-27</td><td>10-18</td><td>15 19 34</td><td>20 19</td><td>79</td><td>17</td><td>19</td><td>9</td><td>2</td><td>5</td><td>-11</td></tr> </table>														NO. Name	Min	FG MA	3P MA	FT MA	Rebounds OR DR TOT	Fouls PF FB	TP	AS	TO	ST	Blocks BS BA	+/-	2 Steele Venters	F 27:36	7-17	4-9	1-1	2 4 6	4 1	19	1	3	3	1	2	-16	10 Ethan Price	F 27:46	3-5	0-1	0-0	2 1 3	4 1	6	2	3	2	0	0	-5	13 Angelo Allegri	F 31:34	4-11	2-7	5-7	2 4 6	3 4	15	3	0	1	0	0	0	1 Tyrese Davis	G 24:29	6-11	2-4	0-1	1 2 3 4	2	14	6	4	2	0	1	-10	5 Deon Stroud	G 27:52	4-12	1-3	1-3	0 1 1	1 2	10	2	0	0	1	1	-10	0 Cedric Coward	16:25	1-1	0-0	2-2	3 5 0	0 2	4	2	1	0	0	0	1	31 Casey Jones	14:45	2-4	0-0	0-2	1 2 3 5	2 5	4	0	2	0	0	1	-12	32 Dane Erikstrup	03:43	0-0	0-0	0-0	0 0 0	1 0	0	0	2	1	0	0	6	11 Ty Harper	15:50	2-3	2-3	1-2	1 2 3	1 2	7	1	2	0	0	0	-9	Team					3 1 4	0	2							Totals		29-64	11-27	10-18	15 19 34	20 19	79	17	19	9	2	5	-11
NO. Name	Min	FG MA	3P MA	FT MA	Rebounds OR DR TOT	Fouls PF FB	TP	AS	TO	ST	Blocks BS BA	+/-																																																																																																																																																																								
2 Steele Venters	F 27:36	7-17	4-9	1-1	2 4 6	4 1	19	1	3	3	1	2	-16																																																																																																																																																																							
10 Ethan Price	F 27:46	3-5	0-1	0-0	2 1 3	4 1	6	2	3	2	0	0	-5																																																																																																																																																																							
13 Angelo Allegri	F 31:34	4-11	2-7	5-7	2 4 6	3 4	15	3	0	1	0	0	0																																																																																																																																																																							
1 Tyrese Davis	G 24:29	6-11	2-4	0-1	1 2 3 4	2	14	6	4	2	0	1	-10																																																																																																																																																																							
5 Deon Stroud	G 27:52	4-12	1-3	1-3	0 1 1	1 2	10	2	0	0	1	1	-10																																																																																																																																																																							
0 Cedric Coward	16:25	1-1	0-0	2-2	3 5 0	0 2	4	2	1	0	0	0	1																																																																																																																																																																							
31 Casey Jones	14:45	2-4	0-0	0-2	1 2 3 5	2 5	4	0	2	0	0	1	-12																																																																																																																																																																							
32 Dane Erikstrup	03:43	0-0	0-0	0-0	0 0 0	1 0	0	0	2	1	0	0	6																																																																																																																																																																							
11 Ty Harper	15:50	2-3	2-3	1-2	1 2 3	1 2	7	1	2	0	0	0	-9																																																																																																																																																																							
Team					3 1 4	0	2																																																																																																																																																																													
Totals		29-64	11-27	10-18	15 19 34	20 19	79	17	19	9	2	5	-11																																																																																																																																																																							
<div> <div>Technical Fouls: NONE</div> </div>																																																																																																																																																																																				
<div> <div>FIU - 90</div> <div>Record: 4-2</div> </div>																																																																																																																																																																																				
<div> <div>Shooting By Period</div> <div> <div>1st FG% 18-30 60.0%</div> <div>3PT% 3-10 30.0%</div> <div>FT% 9-9 100%</div> <div>2nd FG% 14-28 50.0%</div> <div>3PT% 3-9 33.3%</div> <div>GM FG% 32-58 55.2%</div> <div>3PT% 6-19 31.6%</div> <div>FT% 20-22 90.9%</div> </div> <div>Dead Ball Rebounds: 1: 1</div> </div>																																																																																																																																																																																				
<table> <tr> <th>NO. Name</th><th>Min</th><th>FG MA</th><th>3P MA</th><th>FT MA</th><th>Rebounds OR DR TOT</th><th>Fouls PF FB</th><th>TP</th><th>AS</th><th>TO</th><th>ST</th><th>Blocks BS BA</th><th>+/-</th></tr> <tr> <td>44 Seth Pinkney</td><td>C 18:57</td><td>4-5</td><td>0-0</td><td>1-1</td><td>1 3 4</td><td>4 2</td><td>9</td><td>0</td><td>0</td><td>0</td><td>2</td><td>0</td><td>-8</td></tr> <tr> <td>1 Dashon Gillens</td><td>G 21:50</td><td>4-7</td><td>1-2</td><td>2-3</td><td>0 0 0</td><td>4 6</td><td>11</td><td>6</td><td>2</td><td>0</td><td>0</td><td>1</td><td>1</td></tr> <tr> <td>2 Denver Jones</td><td>G 34:16</td><td>4-8</td><td>1-4</td><td>7-7</td><td>1 5 6</td><td>3 5</td><td>16</td><td>6</td><td>3</td><td>1</td><td>0</td><td>0</td><td>14</td></tr> <tr> <td>3 Javante Hawkins</td><td>G 29:08</td><td>4-7</td><td>3-5</td><td>0-0</td><td>1 1 2</td><td>1 0</td><td>11</td><td>0</td><td>3</td><td>1</td><td>1</td><td>0</td><td>-9</td></tr> <tr> <td>21 John Williams Jr.</td><td>G 27:21</td><td>4-9</td><td>1-2</td><td>4-4</td><td>1 3 4</td><td>2 2</td><td>13</td><td>2</td><td>2</td><td>2</td><td>1</td><td>0</td><td>27</td></tr> <tr> <td>4 Arturo Dean</td><td>24:57</td><td>7-10</td><td>0-1</td><td>3-3</td><td>0 3 3</td><td>3 3</td><td>17</td><td>2</td><td>6</td><td>3</td><td>0</td><td>0</td><td>11</td></tr> <tr> <td>23 Petar Krivokapic</td><td>15:39</td><td>0-1</td><td>0-1</td><td>0-0</td><td>4 4 4</td><td>2 0</td><td>0</td><td>1</td><td>0</td><td>0</td><td>0</td><td>0</td><td>0</td></tr> <tr> <td>33 Mohamed Sanogo</td><td>22:21</td><td>4-6</td><td>0-1</td><td>3-4</td><td>0 3 3</td><td>0 2</td><td>11</td><td>0</td><td>0</td><td>0</td><td>1</td><td>0</td><td>18</td></tr> <tr> <td>12 Dante Wilcox</td><td>01:57</td><td>0-2</td><td>0-2</td><td>0-0</td></tr></table>	NO. Name	Min	FG MA	3P MA	FT MA	Rebounds OR DR TOT	Fouls PF FB	TP	AS	TO	ST	Blocks BS BA	+/-	44 Seth Pinkney	C 18:57	4-5	0-0	1-1	1 3 4	4 2	9	0	0	0	2	0	-8	1 Dashon Gillens	G 21:50	4-7	1-2	2-3	0 0 0	4 6	11	6	2	0	0	1	1	2 Denver Jones	G 34:16	4-8	1-4	7-7	1 5 6	3 5	16	6	3	1	0	0	14	3 Javante Hawkins	G 29:08	4-7	3-5	0-0	1 1 2	1 0	11	0	3	1	1	0	-9	21 John Williams Jr.	G 27:21	4-9	1-2	4-4	1 3 4	2 2	13	2	2	2	1	0	27	4 Arturo Dean	24:57	7-10	0-1	3-3	0 3 3	3 3	17	2	6	3	0	0	11	23 Petar Krivokapic	15:39	0-1	0-1	0-0	4 4 4	2 0	0	1	0	0	0	0	0	33 Mohamed Sanogo	22:21	4-6	0-1	3-4	0 3 3	0 2	11	0	0	0	1	0	18	12 Dante Wilcox	01:57	0-2	0-2	0-0																																																		
NO. Name	Min	FG MA	3P MA	FT MA	Rebounds OR DR TOT	Fouls PF FB	TP	AS	TO	ST	Blocks BS BA	+/-																																																																																																																																																																								
44 Seth Pinkney	C 18:57	4-5	0-0	1-1	1 3 4	4 2	9	0	0	0	2	0	-8																																																																																																																																																																							
1 Dashon Gillens	G 21:50	4-7	1-2	2-3	0 0 0	4 6	11	6	2	0	0	1	1																																																																																																																																																																							
2 Denver Jones	G 34:16	4-8	1-4	7-7	1 5 6	3 5	16	6	3	1	0	0	14																																																																																																																																																																							
3 Javante Hawkins	G 29:08	4-7	3-5	0-0	1 1 2	1 0	11	0	3	1	1	0	-9																																																																																																																																																																							
21 John Williams Jr.	G 27:21	4-9	1-2	4-4	1 3 4	2 2	13	2	2	2	1	0	27																																																																																																																																																																							
4 Arturo Dean	24:57	7-10	0-1	3-3	0 3 3	3 3	17	2	6	3	0	0	11																																																																																																																																																																							
23 Petar Krivokapic	15:39	0-1	0-1	0-0	4 4 4	2 0	0	1	0	0	0	0	0																																																																																																																																																																							
33 Mohamed Sanogo	22:21	4-6	0-1	3-4	0 3 3	0 2	11	0	0	0	1	0	18																																																																																																																																																																							
12 Dante Wilcox	01:57	0-2	0-2	0-0																																																																																																																																																																																

GAME 8 (AT FGCU, 65-74)

Official Basketball Box Score - Final
 FIU @ FGCU
 12/04/22 Alca Arena, Fort Myers, Fla.
 FIU @ FGCU

Game Time: 6:00 PM
 Game Duration: 1:56
 Attendance: 2,033

Officials: Shane Lane, Ben Sirt, Nelson Santiago

FIU - 65																	
Record: 4-4																	
NO.	Name	Min	FG M-A	3P M-A	FT M-A	Rebounds OR DR TOT	Fouls PF FD	TP	AS	TO	ST	Blocks BS BA	+/-				
0	Nick Guadarrama	F 12:44	1-5	1-3	0-0	0	4	2	0	3	1	2	0	0	1	-8	
44	Seth Pinkney	C 07:22	1-1	0-0	0-0	2	1	3	1	0	2	0	0	0	0	-6	
1	Dashon Gittens	C 27:45	5-10	2-7	0-2	1	1	2	3	12	0	0	0	0	0	-11	
2	Denver Jones	G 29:11	2-8	1-3	1-2	2	3	5	3	1	0	3	3	1	1	-17	
3	Jarvante Hawkins	G 22:56	1-6	0-4	0-0	0	3	3	1	0	2	1	1	0	0	-14	
4	Arluno Dean	28:41	4-13	0-1	0-0	1	2	3	3	3	8	1	1	2	0	2	1
21	John Williams Jr.	15:57	1-7	0-3	0-0	0	2	2	1	0	2	2	0	0	0	2	2
33	Mohamed Sanogo	30:00	9-10	0-0	5-6	5	3	8	2	3	23	1	0	1	2	0	0
23	Petar Krivokapic	13:11	0-1	0-1	2-2	0	1	1	0	2	2	0	0	0	0	0	4
24	Janan Grant	05:23	0-0	0-0	0-0	0	0	0	0	1	0	0	0	1	0	0	-1
11	Jayden Brewer	06:50	2-2	0-0	1-3	0	2	2	0	2	5	0	0	1	0	0	5
Team						2	1	3	0	0	1						
Totals			26-63	4-22	9-15	13	23	36	17	13	65	9	13	8	3	6	-9
Technical Fouls: NONE																	
Record: 7-2																	
NO.	Name	Min	FG M-A	3P M-A	FT M-A	Rebounds OR DR TOT	Fouls PF FD	TP	AS	TO	ST	Blocks BS BA	+/-				
0	Dakota Rivers	F 18:34	2-3	0-1	2-2	2	5	3	1	6	0	0	2	3	0	-16	
10	Zach Anderson	F 36:05	5-13	0-1	8-9	4	9	13	1	7	18	4	0	1	2	2	19
1	Dahmir Bishop	G 26:10	4-7	1-2	0-1	1	3	4	1	1	9	0	3	1	1	0	14
2	Caleb Catto	G 36:59	5-9	4-8	0-0	0	4	2	0	14	5	3	4	0	0	11	11
11	Isaiah Thompson	G 35:30	1-5	1-4	4-4	0	2	2	5	7	4	3	0	0	0	12	12
5	Chase Johnston	25:06	4-11	3-10	0-0	0	2	2	3	0	14	1	1	1	0	0	6
23	Sam Onu	06:15	1-3	0-0	0-2	1	0	1	1	1	2	0	0	1	0	0	2
12	Franco Miller Jr.	14:51	3-5	1-1	0-0	1	4	5	0	2	7	1	2	0	0	1	-3
Team						1	0	1	0	1							
Totals			25-56	10-27	14-18	10	27	37	13	17	74	15	5	8	6	3	9
Technical Fouls: NONE																	
Shooting By Period																	

GAME 14 (CHARLOTTE, 62-60)*

Official Basketball Box Score - Final

Charlotte at FIU

01/05/23 Ocean Bank Convocation Center, Miami, Fla.

2022-23 Men's Basketball

Game Duration: 1:00 PM

Game Duration: 7:50 PM

Attendance: 819

Officials: Gerry Pollard, Marques Pettigrew, Anthony Eades

Charlotte - 60

Record: 11-4 (2-2)

NO. Name	Min	FG M-A	3P M-A	FT M-A	Rebounds OR DR TOT	Fouls PF FO	TP	AS	TO	ST	Blocks BS BA	+/-
24 Igor Milicic Jr.	F 25:23	2-8	0-4	1-1	2 3 5	2 2 5	1	1	0	1	0 1	0
15 Alay Khalifa	C 29:30	6-8	1-2	2-2	2 2 4	2 2 5	3	3	0	0	0 0	6
1 Montre Gipson	G 29:55	5-8	3-4	1-2	0 3 3	0 2 14	0	0	0	0	1 5	0
12 Jackson Threadgill	C 23:52	2-5	1-2	0-0	0 4 4	2 1 5	2	0	0	0	0 0	1
25 Lu'cyce Patterson	G 26:46	2-6	0-1	4-5	0 3 3	3 3 8	3	5	0	1	1 4	0
5 Isaiah Folkes	11:20	0-2	0-0	1-0	1 0 1	1 0 0	1	0	1	0	0 0	-6
3 Brice Williams	29:00	4-15	2-7	0-0	2 5 7	1 2 10	0	1	0	0	0 -7	0
11 Daylen Berry	13:44	0-3	0-1	3-4	0 0 1	1 2 3	0	0	0	0	1 -6	0
22 Josh Aldrich	10:30	0-0	0-0	0-0	1 0 1	1 0 0	0	0	0	0	0 -5	0
Team					2 0 2		0	1				
Totals		21-55	7-22	11-14	10 21 31	13 14 60	10	11	1	2	3 -2	

Shooting By Period

1 st FG%	10-27	37.0%
3PT%	6-13	46.2%
FT%	7-9	77.8%
2 nd FG%	11-28	39.3%
3PT%	1-9	11.1%
FT%	4-5	80%
GM FG%	21-55	38.2%
3PT%	7-22	31.8%
FT%	11-14	78.6%

Dead Ball Rebounds: 1-3

Technical Fouls: NONE

FIU - 62

Record: 7-7 (1-2)

NO. Name	Min	FG M-A	3P M-A	FT M-A	Rebounds OR DR TOT	Fouls PF FO	TP	AS	TO	ST	Blocks BS BA	+/-
0 Nick Guadarrama	F 17:46	3-9	0-5	0-0	2 2 4	2 2 6	1	0	3	0	0 1	11
33 Mohamed Sarrogo	F 25:59	3-3	0-0	3-3	0 5 5	1 2 9	0	1	0	0	0 0	0
1 Dashon Gattens	G 13:01	1-2	0-1	0-0	2 2 2	1 0 2	0	1	0	0	0 0	0
2 Denver Jones	G 37:09	7-13	2-6	4-5	0 8 8	2 4 20	3	0	3	0	1 8	0
4 Arturo Dean	G 30:36	7-13	0-1	1-2	1 0 1	0 2 15	0	3	2	1	0 -9	0
23 Petar Krivokapic	22:49	1-3	1-1	2-2	0 4 4	1 1 5	0	0	2	0	1 0	3
3 Javante Hawkins	15:01	1-2	1-2	0-0	0 0 0	0 0 3	2	0	0	0	0 0	3
21 John Williams Jr.	08:09	0-2	0-1	0-0	0 1 1	1 2 0	0	0	0	1	0 -6	0
44 Seth Pinkney	07:45	1-2	0-0	0-0	0 1 1	4 0 2	0	0	0	0	1 0	8
12 Dante Wilcox	02:13	0-0	0-0	0-0	0 0 0	2 0 0	0	0	0	0	0 -7	0
24 Jaden Grant	12:19	0-2	0-0	0-0	0 3 3	0 0 0	1	0	1	0	0 1	0
Team					0 0 0		0	1				
Totals		24-51	4-17	10-12	3 26 29	14 13 62	7	8	7	3 -2	2	

Technical Fouls: NONE

	CLT	FIU	Points from	CLT	FIU	Period by Period Scoring
Biggest lead	9 (1 st 10:35)	6 (2 nd 10:				

GAME 16 (FAU, 73-77 [OT])*

Official Basketball Box Score - Final

Fla. Atlantic at FIU

01/11/23 Ocean Bank Convention Center, Miami, Fla.
2022-23 Men's Basketball

Game Time: 7:30 PM

Game Duration: 2:12

Attendance: 1,244

Officials: Antonio Petty, Steve Oliver, Mark Fieldhouse

Fla. Atlantic - 77

Record: 15-1 (5-0)

NO.	Name	Min	FG M-A	3P M-A	FT M-A	Rebounds OR DR TOT	Fouls PF FF	TP	AS	TO	ST	Blocks BS BA	+/-
50	Vladislav Goldin	F 21:21	3-5	0-0	3-5	3 4 7	4 3	9	0	1	3	1 0	9
2	Nick Boyd	G 24:22	4-9	3-5	1-2	1 2 3	3 1	12	2	1	1	0 0	1
4	Bryan Greenlee	G 30:49	1-5	1-3	0-2	0 2 2	3 1	3	4	5	2	0 0	9
12	Jalen Gaffney	G 25:10	1-5	1-4	0-0	1 1 2	1 3	3	5	0	0	0 0	-10
23	Brandon Weatherspoon	G 15:34	2-3	2-3	0-0	0 0 0	0 1	6	1	0	1	0 0	-10
3	Giancarlo Rosado	16:25	0-0	0-0	1-2	1 4 5	0 4	1	0	3	0	2 0	-13
1	Johnell Davis	31:08	6-13	2-5	3-3	2 3 5	3 3	17	1	1	1	0 3	10
11	Michael Forrest	26:17	3-10	2-6	4-4	2 7 9	2 2	12	2	1	1	0 3	10
15	Aljah Martin	26:18	4-12	2-7	2-2	1 3 4	1 3	12	3	0	1	1 6	8
5	Isaiah Gaines	06:56	1-1	0-0	0-0	0 1 1	1 0	2	0	0	0	1 0	8
Team						3 3 6	0	1	1				
Totals			25-63	13-33	14-20	14 30 44	19 20	77	18	14	9	5 7	4

Shooting By Period			
1 st FG%	12-27	44.4%	
3PT%	8-16	50.0%	
FT%	2-5	40.0%	
2 nd FG%	11-29	37.9%	
3PT%	4-14	28.6%	
FT%	6-9	66.7%	
OT FG%	2-3	28.6%	
3PT%	1-3	33.3%	
FT%	6-6	100%	
GM FG%	25-63	39.7%	
3PT%	13-33	39.4%	
FT%	14-20	70.0%	

Dead Ball Rebounds: 3

Technical Fouls: Weatherspoon 2nd 9:56

FIU - 73

Record: 8-8 (2-3)

NO.	Name	Min	FG M-A	3P M-A	FT M-A	Rebounds OR DR TOT	Fouls PF FF	TP	AS	TO	ST	Blocks BS BA	+/-
0	Nick Guadarrama	F 41:40	5-10	2-3	2-2	1 1 2	3 4	14	3	4	0	0 0	-1
33	Mohamed Sango	F 29:52	3-3	0-0	0-0	0 4 4	3 0	6	1	1	2	0 4	1
2	Denver Jones	G 41:59	8-18	2-4	7-8	1 3 4	1 9	25	2	2	0	2 15	4
4	Arturo Dean	G 37:53	4-16	1-3	1-1	0 4 4	3 2	10	4	1	4	1 2	-11
21	Petar Krivokapic	G 33:21	2-6	2-5	2-3	2 7 9	2 1	8	0	1	0	1 0	-6
44	Seth Pinkney	17:02	1-2	0-0	3-6	1 3 4	4 3	5	0	1	0	2 1	-10
3	Javaunte Hawkins	18:07	2-5	0-2	1-1	0 3 3	1 0	5	0	0	0	0 0	11
21	John Williams Jr.	04:13	0-0	0-0	0-0	0 0 0	3 0	0	0	1	0	1 0	3
24	Jaden Grant	00:53	0-0	0-0	0-0	0 0 0	0 0	0	0	0	0	0 0	5
Team						3 2 5	0	0	0				
Totals			25-60	7-17	16-21	8 27 35	20 19	73	10	11	5	7 5	-4

Technical Fouls: NONE

BOX SCORES - GAME 21 (WESTERN KENTUCKY, 78-69)*

GAME 22 (MIDDLE TENNESSEE, 82-74)*

Official Basketball Box Score - Final

Western Ky. at FIU

01/26/23 Ocean Bank Convocation Center, Miami, Fla.

2022-23 Men's Basketball

Game Time: 7:00 PM

Game Duration: 1:41

Attendance: 1,417

Officials: Gary Maxwell, Bret Smith, Brent Hampton

Western Ky. - 69

Record: 11-10 (3-7)

NO. Name	Min	FG M-A	3P M-A	FT M-A	Rebounds OR DR TOT	Fouls PF FD	TP	AS	TO	ST	Blocks BS BA	+/-
3 Jaius Hamilton	F 29:44	3-6	2-4	3-4	3 4 7	3 4	11	1	3	0	0 1	-3
33 Jamarian Sharp	C 29:47	6-7	0-0	3-4	3 3 6	3 15	1	0	0	3	0 -12	
2 Jordan Rawls	G 35:03	3-9	0-2	1-1	0 0 0	1 2 7	7	3	3	0 0	-5	
13 Emmanuel Akot	G 21:52	0-2	0-1	0-0	1 1 2	1 0	0	3	3	0 0	-1	
20 Dayvion McKnight	G 36:20	9-17	2-3	3-3	0 4 4	1 2 23	1	3	3	0 1	-8	
11 Dontale Allen	19:57	3-14	3-11	0-0	1 2 3	3 0	9	0	2	1 0	-3	
24 Tyronne Marshall	16:56	1-3	0-1	2-2	5 2 7	1 1	4	0	2	0 0	-4	
4 Khristian Lander	06:48	0-1	0-0	0-0	0 1 1	0 2	0	0	1	0 0	-10	
1 Fallou Diagne	03:33	0-0	0-0	0-0	0 2 2	0 0	0	0	0	0 0	0	
Team					1 4 5	0	0	0	0	0	0	
Totals	25:59	7-22	12-14	14-22	36	11 14	69	13	17	7	3 3	-9

Technical Fouls: NONE


FIU - 78

Record: 10-11 (4-6)

NO. Name	Min	FG M-A	3P M-A	FT M-A	Rebounds OR DR TOT	Fouls PF FD	TP	AS	TO	ST	Blocks BS BA	+/-
0 Nick Guadarrama	F 21:13	2-5	1-3	0-0	1 1 2	2 1	5	2	1	0	0 0	9
33 Mohamed Sanogo	F 21:51	4-7	0-0	0 2 5	7 1 0	8	1	0	1	1 1	5	
2 Denver Jones	G 31:47	6-14	3-7	2-2	1 2 3	0 3	17	3	4	2 0	0 8	
4 Arturo Dean	G 31:08	6-11	1-3	2-3	2 4 6	3 4	15	6	2	3 0	1 7	
23 Petar Krivokapic	G 25:42	3-8	2-6	0-0	0 1 1	1 0	8	0	2	3 0	1 0	
1 Dashon Gittens	19:26	4-6	1-2	0-0	0 0 0	0 1	9	1	0	0 1	0 9	
44 Seth Pinkney	18:16	1-1	0-0	0-0	1 1 2	3 1	2	0	1	1 1	0 7	
3 Javante Hawkins	17:54	6-8	2-3	0-0	0 2 2	3 1	14	1	0	0 0	0 3	
21 John Williams Jr.	05:22	0-1	0-1	0-0	0 0 0	0 0	0	0	0	0 0	-6	
24 Jaden Grant	07:21	0-0	0-0	0-0	0 0 0	1 0	0	1	1	1 0	0 3	
Team					0 2 2	0	0	0	0	0	0	
Totals	32:61	10-25	4-5	7 18	25 14	11 78	15	11	11	3 3	9	

Technical Fouls: Sanogo 2nd 7:34

	WKU	FIU	Points from Turnovers	WKU	FIU	Period by Period Scoring
Biggest lead	10 (1 st 8:00)	18 (2 nd 3:55)	10	27		1st 2nd TOT
Best Scoring Run	8 (1 st 8:00)	10 (1 st 5:41)	Paint	32	40	WKU 36 33 69
Lead Changes	3		Second Chance	12	7	FIU 34 44 78
Times Tied	5		Fast Breaks	10	14	
Time with Lead	22:17	14:36	Bench	13	25	

<div>  <div> <div>Official Basketball Box Score - Final</div> <div>Middle Tenn. at FIU</div> <div>01/28/23 Ocean Bank Convocation Center, Miami, Fla.</div> <div>2022-23 Men's Basketball</div> </div> <div> <div>Game Time: 7:00 PM</div> <div>Game Duration: 2:11</div> <div>Attendance: 1,311</div> </div> <div>Officials: John St. Clair, James Duke, Andrew Walton</div> </div>																																																																					
Middle Tenn. - 74																																																																					
Record: 13-9 (6-5)																																																																					
NO. Name	Min	FG M-A	3P M-A	FT M-A	Rebounds OR DR TOT	Fouls PF FD	TP	AS	TO	ST	Blocks BS BA	+/-	Shooting By Period																																																								
2 DeAndre Dishman	F 25:21	2-2	0-0	2-4	1 3 4	2 4	6	3	1	1	0 0	-6	1st FG%	14:26 53.8%																																																							
4 Justin Bufford	G 34:10	3-9	1-4	2-2	0 3 3	2 1	9	1	0	2	0 0	-7	3PT%	5-13 38.5%																																																							
5 Eli Lawrence	G 25:33	4-7	2-5	6-6	1 1 2	4 3	16	0	0	3	0 0	-8	FT%	6-11 54.5%																																																							
12 Teafale Lenard	G 29:04	3-8	1-3	0-0	0 4 4	1 1	7	1	5	4	2 1	0	2nd FG%	12:28 42.9%																																																							
24 Camryn Weston	G 28:29	5-9	1-4	2-2	2 3 5	3 4	13	3	6	3	0 0	-1	3PT%	3-11 27.3%																																																							
10 Elias King	13:33	4-7	2-4	1-2	1 1 2	1 1	11	0	1	0	0 1	-6	GM FG%	26:54 48.1%																																																							
13 Trevon Smith	03:15	0-0	0-0	0-0	0 1 1	2 0	0	1	0	0	0 0	0	3PT%	8-24 33.3%																																																							
31 Jared Coleman-Jones	14:39	4-6	0-0	0 2 2	4 0	8	1	1	0	0	0 0	-2	FT%	14-21 66.7%																																																							
3 Justin Porter	12:40	0-4	0-2	0-1	2 0 2	1 1	0	1	2	0	0 0	-8	Dead Ball Rebounds: 1.0																																																								
1 Tyler Millin	13:16	1-2	1-2	1-4	1 1 2	0 3	4	0	0	0	0 0	-2																																																									
Team					0 2 2	0	0	0	0	0	0	0	Dead Ball Rebounds: 1.0																																																								
Totals	26:54	8-24	14-21	8 21	29 20	18 74	11	16	13	2 2	-8																																																										
Technical Fouls: NONE																																																																					
FIU - 82																																																																					
Record: 11-11 (5-6)																																																																					
NO. Name	Min	FG M-A	3P M-A	FT M-A	Rebounds OR DR TOT	Fouls PF FD	TP	AS	TO	ST	Blocks BS BA	+/-	Shooting By Period																																																								
0 Nick Guadarrama	F 29:04	4-7	4-7	0-0	1 5 6	3 0	12	0	2	1	0 1	0	1st FG%	16:29 55.2%																																																							
33 Mohamed Sanogo	F 19:38	3-5	0-0	1-2	3 3 6	4 2	7	0	1	2	2 0	1	3PT%	6-11 54.5%																																																							
2 Denver Jones	G 31:02	6-15	3-7	6-6	1 6 7	1 6	21	3	2	1	0 1	-1	2nd FG%	12:28 42.9%																																																							
4 Arturo Dean	G 33:00	2-6	0-0	2-3	2 4 6	4 2	6	7	7	4	0 0	16	3PT%	6-12 50.0%																																																							
23 Petar Krivokapic	G 19:28	2-5	2-2	0-0	0 1 1	1 0	6	0	0	0	0 0	2	FT%	8-9 88.9%																																																							
1 Dashon Gittens	26:06	5-9	1-3	1-2	3 2 5	0 4	12	1	3	0	0 0	3	GM FG%	28:57 49.1%																																																							
44 Seth Pinkney	13:57	1-1	0-0	2-2	0 2 2	3 3	4	0	0	0	0 0	11	3PT%	12-23 52.2%																																																							
3 Javante Hawkins	19:44	4-6	2-3	2-2	1 0 1	1 2	12	2	3	1	0 0	3	FT%	14-17 82.4%																																																							
21 John Williams Jr.	08:01	1-3	0-1	0-0	0 0 0	1 1	2	0	0	1	0 0	7	Dead Ball Rebounds: 0.0																																																								
Team					0 3 3	0	0	1	0	0	0	0																																																									
Totals	28:57	12-23	14-17	11 26	37 18	20 82	13	19	10	2 2	8		Dead Ball Rebounds: 0.0																																																								
Technical Fouls: NONE																																																																					
<table> <tr> <td colspan="2">MTSU</td><td colspan="2">FIU</td><td colspan="2">Points from</td><td>MTSU</td><td>FIU</td><td colspan="2">Period by Period Scoring</td></tr> <tr> <td colspan="2">Biggest lead</td><td colspan="2">4 (1st 16:27)</td><td colspan="2">Turnovers</td><td colspan="2">28</td><td colspan="2">1st 2nd TOT</td></tr> <tr> <td colspan="2">Best Scoring Run</td><td colspan="2">8 (2nd 12:39)</td><td colspan="2">Paint</td><td colspan="2">36</td><td colspan="2" rowspan="2">MTSU 39 35 74</td></tr> <tr> <td colspan="2">Lead Changes</td><td colspan="2">3</td><td colspan="2">Second Chance</td><td colspan="4">9 11</td></tr> <tr> <td colspan="2">Times Tied</td><td colspan="2">2</td><td colspan="2">Fast Breaks</td><td colspan="2">12 8</td><td colspan="2" rowspan="2">FIU 44 38 82</td></tr> <tr> <td colspan="2">Time with Lead</td><td colspan="2">03:21</td><td colspan="2">Bench</td><td colspan="4">23 30</td></tr> </table>										MTSU		FIU		Points from		MTSU	FIU	Period by Period Scoring		Biggest lead		4 (1st 16:27)		Turnovers		28		1st 2nd TOT		Best Scoring Run		8 (2nd 12:39)		Paint		36		MTSU 39 35 74		Lead Changes		3		Second Chance		9 11				Times Tied		2		Fast Breaks		12 8		FIU 44 38 82		Time with Lead		03:21		Bench		23 30			
MTSU		FIU		Points from		MTSU	FIU	Period by Period Scoring																																																													
Biggest lead		4 (1st 16:27)		Turnovers		28		1st 2nd TOT																																																													
Best Scoring Run		8 (2nd 12:39)		Paint		36		MTSU 39 35 74																																																													
Lead Changes		3		Second Chance		9 11																																																															
Times Tied		2		Fast Breaks		12 8		FIU 44 38 82																																																													
Time with Lead		03:21		Bench		23 30																																																															

Box Scores - Game 25 (Louisiana Tech, 66-62)*

GAME 26 (RICE, 78-85)*

[illegible]

NCAA

Official Basketball Box Score - Final

Rice at FIU

02/11/23 Ocean Bank Convocation Center, Miami, Fla.

2022-23 Men's Basketball

Game Time: 7:00 PM

Game Duration: 1:53

Attendance: 1,292

Rice - 85

Record: 16-39 (7-7)

NO.

Name

Min

FG
M-A

3P
M-A

FT
M-A

Rebounds
OR DR TOT

Fouls
PF FO

TP

AS

TO

ST

Blocks
BS BA

+/-

15

Max Fiedler

F 35:06

6-8

0-0

2-5

4 3 7

2 7

14

2

2

2

1

0

5

2

Mekhi Mason

G 26:38

3-8

1-2

0-0

1 2 3

5 2

4

0

2

0

1

5

3

Travis Evee

G 37:05

7-15

4-10

6-7

1 1 2

1 4

24

3

2

0

1

0

10

4

Quincy Olivari

G 38:40

10-19

6-12

2-4

1 8 9

3 2

28

5

1

1

0

2

6

5

Cameron Sheffield

G 31:12

1-5

1-3

0-0

2 4 6

0 1

3

1

1

1

0

0

3

13

Andrew Akuchie

04:54

1-1

0-0

1-2

0 3 3

1 1

3

0

0

0

0

0

2

23

Alem Huseinovic

09:13

1-4

1-4

0-0

1 2 3

0 0

0

3

0

0

0

0

0

24

Jake Lieppert

14:48

1-1

1-1

0-0

0 1 1

0 3

1

0

0

0

0

0

-6

10

Mason Jones

02:24

0-0

0-0

0-0

0 0 0

0 1

0

1

0

0

0

0

-6

Team

1

2

3

0

1

Totals

30-61

14-32

11-18

11

26

37

13

18

85

12

10

4

2

3

7

Shooting By Period

1st FG% 16-32 50.0%

3PT% 7-17 41.2%

FT% 2-5 40%

2nd FG% 14-29 48.3%

FT% 9-13 69.2%

3PT% 7-15 46.7%

GM FG% 30-61 49.2%

3PT% 14-32 43.8%

FT% 11-18 61.1%

Dead Ball Rebounds: 4.0

FIU - 78

Record: 13-13 (7-5)

NO.

Name

Min

FG
M-A

3P
M-A

FT
M-A

Rebounds
OR DR TOT

Fouls
PF FO

TP

AS

TO

ST

Blocks
BS BA

+/-

33

Mohamed Sanogo

F 27:05

3-4

0-0

0-0

0 7 7

1 2

 6 | 1 | 0 | 1 | 2 | 0 | -10 |

1

Dashon Gittens

G 12:25

1-3

0-1

0-0

 1 | 1 | 5 | 1 | 2 | 0 | 1 | 0 | 0 | 3 |

2

Denver Jones

G 32:45

10-14

 1-4 | 6-6 | 1 | 0 | 1 | 5 | 7 | 27 | 2 | 4 | 0 | 1 | -7 |

4

Arturo Dean

G 33:32

 5-15 | 0-2 | 0-0 | 0 | 2 | 2 | 1 | 1 | 10 | 2 | 1 | 2 | 0 | -10 |

23

Petar Krivokapic

G 30:28 2-4 | 2-3 | 0-0 | 2 | 2 | 2 | 1 | 8 | 0 | 0 | 1 | 0 | 0 | -10 |

3

Javaunte Hawkins

20:09 3-7 | 1-3 | 0-0 | 0 | 2 | 2 | 1 | 0 | 7 | 3 | 0 | 0 | 0 | -1 |

11

Seth Pinkney

11:29 1-1 | 0-0 | 0 | 0 | 2 | 0 | 2 | 2 | 0 | 2 | 0 | 1 | 0 | 4 |

21

John Williams Jr.

22:36 8-11 | 0-2 | 0-0 | 0 | 3 | 3 | 2 | 0 | 16 | 1 | 0 | 0 | 0 | 0 |

24

Jaden Grant

06:38 0-2 | 0-0 | 0 | 0 | 3 | 3 | 0 | 0 | 0 | 0 | 0 | 0 | 0 | 0 |

11

Jayden Brewer

02:53 0-0 | 0-0 | 0-0 | 1 | 1 | 0 | 0 | 0 | 0 | 0 | 0 | 0 | 0 | -4 |

Team

 0 | 2 | 0 | 0 | 0 | |

Totals

 33-61 | 4-16 | 8-9 | 3 | 23 | 26 | 18 | 13 | 78 | 9 | 7 | 5 | 3 | 2 | -7 |

Shooting By Period

1st FG% 18-32 56.3%

3PT% 1-7 14.3%

FT% 3-4 75%

2nd FG% 15-29 51.7%

FT% 5-5 100%

3PT% 3-9 33.3%

GM FG% 33-61 54.1%

3PT% 4-16 25.0%

FT% 8-9 88.9%

Dead Ball Rebounds: 0.0

Technical Fouls:NONE

RICE

FIU

Biggest lead

16 (2nd 8-44)

3 (1st 4-56)

Best Scoring Run

8 (1st 17-55)

11 (2nd 1-59)

Lead Changes

8

Times Tied

4

Time with Lead

32-49

04-35

Points from Turnovers

RICE

FIU

Paint

26

48

Second Chance

13

6

Fast Breaks

3

12

Bench

9

25

Period by Period Scoring

1st

2nd

TOT

RICE

41

44

85

FIU

40

38

78

BOX SCORES - GAME 27 (AT MTSU, 58-69)*

GAME 28

Official Basketball Box Score - Final
FIU at Middle Tenn.
02/18/23 Murphy Center, Murfreesboro
2022-23 Men's Basketball

Game Time: 5:00 PM
Game Duration: 1:56
Attendance: 3,911

Officials: Barry Mathis, Tyler Kumpst, Kenneth Morsbane

FIU - 58

Record: 13-14 (7-9)

NO.	Name		Min	FG M-A	3P M-A	FT M-A	Rebounds OR DR TOT	Fouls PF FO	TP	AS	TO	ST	Blocks BS BA	+/-		
33	Mohamed Sanogo	F	18:52	1-3	0-0	0-0	3 2 5	4	1	1	0	1	0	-6		
1	Dashon Gittens	G	22:50	1-4	0-1	0-0	0 1 1	1	0	2	4	0	0	10		
4	Arturo Dean	G	33:18	5-19	1-4	4-4	1 4 5	3 3	15	3	1	1	2	-13		
21	John Williams Jr.	G	24:48	5-9	0-2	2-2	0 2 2	1 3	12	1	3	1	0	-11		
23	Petar Krivokapic	G	20:20	2-6	2-6	0-0	1 5 6	2	1	6	1	1	0	-17		
3	Javaunte Hawkins	G	24:47	4-8	3-5	0-0	1 4 5	2	1	11	1	4	3	0	-17	
11	Jayden Brewer	G	04:19	0-1	0-0	0-0	0 0 0	0	0	0	0	0	0	5		
44	Seth Pinkney	G	21:41	2-4	0-0	0-0	0 2 2	4	1	4	0	0	1	-16		
22	Jaden Grant	G	16:05	2-3	2-3	0-0	0 0 0	2	0	6	0	2	0	1		
12	Dante Wilcox	G	07:00	0-0	0-0	0-0	0 0 0	2	0	0	1	0	0	9		
Team								5	4	9	0	2				
Totals				22:57	8-21	6-6	11	24	35	10	58	9	17	7	3	-11

Shooting By Period			
1 st	FG%	15-31	48.4%
2 nd	FG%	7-14	50.0%
3 rd	FG%	4-4	100%
4 th	FG%	7-26	26.9%
1 st	FT%	1-7	14.3%
2 nd	FT%	2-2	100%
3 rd	FT%	22-57	38.6%
4 th	FT%	8-21	38.1%
FT%		6-6	100.0%

Dead Ball Rebounds: 0-0

Technical Fouls: NONE

Middle Tenn. - 69

Record: 17-11 (10-7)

NO.	Name		Min	FG M-A	3P M-A	FT M-A	Rebounds OR DR TOT	Fouls PF FO	TP	AS	TO	ST	Blocks BS BA	+/-				
2	DeAndre Dishman	F	20:46	4-10	0-0	3-4	2 2 5	1	2	11	1	0	3	0	-4			
4	Justin Buford	G	24:31	1-6	0-2	2-2	1 1 3	1	2	4	2	1	1	2	15			
5	Eli Lawrence	G	27:52	2-9	1-3	4-4	1 7 8	4	2	9	2	0	1	0	8			
12	Teaalefa Lenard	G	28:40	4-9	0-1	0-1	2 3 5	1	1	8	2	3	2	0	0			
24	Camryn Weston	G	35:30	3-8	1-4	7-9	1 2 3	2	8	14	1	3	1	0	12			
10	Elias King	F	28:51	3-11	2-6	2-2	3 1 4	0	3	10	0	2	1	2	3			
31	Jared Coleman-Jones	F	19:14	4-5	0-0	1-2	2 7 9	1	2	9								
3	Jestin Porter	F	14:36	1-4	0-1	2-2	1 1 2	0	1	4	2	1	0	1	6			
Team								4	0	4	0	0						
Totals				22:61	4-17	21-26	19	24	43	10	21	69	10	11	9	7	3	11

Technical Fouls: NONE

	FIU	MTS	Points from	FIU	MTS	Period by Period Scoring			
Biggest lead	24 (1 st 8:40)	11 (2 nd 0:31)	Turnovers	11	22	FIU	1st	2nd	TOT
Best Scoring Run	12 (1 st 8:40)	13 (2 nd 0:31)	Paint	24	32				
Lead Changes	8		Second Chance	11	20				
Times Tied	4		Fast Breaks	9	8				
Time with Lead	31:34	06:48	Bench	21	23	MTS	27	42	69