



# FIU PANTHERS

## 2022-23 MEN'S BASKETBALL GAME NOTES

SID: Carroll Rich, Director of Athletic Communications • crich@fiu.edu • (973) 349-0124

### BROADCAST INFO

TV: ESPN+

RADIO: FIU RADIO

PxP: AJ Ricketts

### THE MATCHUP: GAME 27



FIU PANTHERS  
(13-13, 7-8 C-USA)

VS.

MIDDLE TENNESSEE BLUE RAIDERS  
(16-11, 9-7 C-USA)



Feb. 18, 2023 • 6:00 p.m. ET • Murfreesboro, Tenn. • Murphy Center

### HEAD COACH INFO

FIU

Head Coach: Jeremy Ballard (Colgate '03)

Overall Record: 76-74 (5th Season)

Record at FIU: Same

Middle Tennessee

Head Coach: Nick McDevitt (UNC Asheville '01)

Overall Record: 164-150 (10th Season)

Record at MTSU: 66-84 (5th Season)

### 2022-23 FIU SCHEDULE (13-13, 7-8 C-USA)

Date	Opponent	TV/Stream	Time/Result
Nov. 7	Houston Christian	CUSA.tv	W, 77-66
Nov. 10	Florida National	CUSA.tv	W, 95-74
Nov. 15	at NC State	Bally Sports Sun	L, 74-107
Nov. 19	Bryant	ESPN+	L, 85-91
Nov. 23	Stony Brook^	CUSA.tv	W, 83-50
Nov. 27	Eastern Washington^	CUSA.tv	W, 90-79
Nov. 30	Eastern Michigan	ESPN+	L, 68-80
Dec. 4	at FGCU	ESPN+	L, 65-74
Dec. 13	at Howard	HBCU Go	L, 59-71
Dec. 17	at FAU*	CUSA.tv	L, 53-79
Dec. 21	Incarnate Word	CUSA.tv	W, 79-74
Dec. 29	Florida College	CUSA.tv	W, 69-64
Dec. 31	at North Texas*	ESPN+	L, 57-72
Jan. 5	Charlotte*	ESPN+	W, 62-60
Jan. 7	UAB*	ESPN+	W, 90-87 (OT)
Jan. 11	FAU*	ESPN+	L, 73-77 (OT)
Jan. 14	at Western Kentucky*	ESPN+	L, 59-70
Jan. 16	North Texas*	ESPN+	L, 57-64
Jan. 19	at UTEP*	ESPN+	L, 61-81
Jan. 21	at UTSA*	ESPN+	W, 77-72
Jan. 26	Western Kentucky*	ESPN+	W, 78-69
Jan. 28	Middle Tennessee*	ESPN+	W, 84-72
Feb. 2	at Charlotte*	ESPN+	W, 57-54
Feb. 4	at UAB*	ESPN+	L, 72-76
Feb. 9	Louisiana Tech*	ESPN+	W, 66-62
Feb. 11	Rice*	CUSA.tv	L, 78-85
Feb. 18	at Middle Tennessee*	ESPN+	6:00 PM ET
Feb. 23	UTEP*	ESPN+	7:00 PM
Feb. 25	UTSA*	CUSA.tv	7:00 PM
Mar. 2	at Louisiana Tech*	ESPN+	TBA
Mar. 4	at Rice*	TBD	3:00 PM

Mar. 8-11 Conference USA Tournament  
Conference USA Game\*

FIU MTE^

Home Games

Conference USA Tournament - Frisco, Texas

All Times Eastern and Subject to Change

### NUMBERS TO KNOW

66

Arturo Dean tied FIU's single-season steals record by a freshman (66), last set by Carlos Arroyo in 1997-98, and is poised to break the record with his next steal.

6

Denver Jones has net 20+ points in six of the last seven games, while his 20.9 ppg in league games leads the Conference USA. Jones averages 19.9 ppg overall.

76

Head coach Jeremy Ballard recently moved into second all-time at FIU in DI wins (76), passing Anthony Evans (2013-18, 65 wins).

19

FIU sits second in the C-USA for turnovers per game (16.4), which ranks the Panthers 19th amongst the NCAA for the category.

### STAT BREAKDOWN

FIU		MTSU
71.8	PTS/GM	71.7
73.5	PTS ALLOWED/GM	68.7
31.7	REBBOUNDS/GM	33.3
12.2	ASSIST/GM	11.3
3.9	BLOCKS/GM	4.9
8.9	STEALS/GM	7.9
14.8	TO/GM	13.6
.468	FG%	.465
.314	3FG%	.344
.691	FT%	.676

### PROJECTED STARTERS (BASED ON LAST TIME OUT)



**Arturo Dean**  
G | 5-11 | 163 | Fr.  
PPG.....11.7  
RPG.....4.2  
APG.....3.3  
SPG.....2.5  
BPG.....0.3  
FG%.....45.9%  
3FG%.....21.3%  
FT%.....56.5%



**Petar Krivokapic**  
G | 6-4 | 214 | So.  
PPG.....6.3  
RPG.....3.1  
APG.....0.5  
SPG.....0.5  
BPG.....0.2  
FG%.....40.2%  
3FG%.....37.5%  
FT%.....75.8%



**Denver Jones**  
G | 6-4 | 190 | So.  
PPG.....19.9  
RPG.....3.7  
APG.....2.0  
SPG.....1.9  
BPG.....N/A  
FG%.....50.2%  
3FG%.....36.6%  
FT%.....84.6%



**Dashon Gittens**  
G | 6-3 | 178 | Fr.  
PPG.....7.0  
RPG.....2.4  
APG.....1.4  
SPG.....0.8  
BPG.....0.3  
FG%.....48.5%  
3FG%.....32.6%  
FT%.....64.7%



**Mohamed Sanogo**  
F | 6-9 | 200 | So.  
PPG.....7.3  
RPG.....4.0  
APG.....0.7  
SPG.....0.5  
BPG.....1.2  
FG%.....73.6%  
3FG%.....N/A  
FT%.....50.9%

### SOCIAL MEDIA



@FIUHoops  
@FIUAthletics



@FIUHoops  
@FIUAthletics



@FIUHoops  
@FIUAthletics



## QUICK FACTS

## UNIVERSITY INFO

Location.....Miami, Florida  
 Founded/Opened.....1965/1972  
 Enrollment.....54,000  
 Nickname.....Panthers  
 Mascot Name.....Roary  
 Fight Song.....FIU Fight Song  
 Colors.....Blue (PMS 282) & Gold (PMS 871)  
 Affiliation.....NCAA Division I  
 Conference.....Conference USA  
 School President.....Dr. Kenneth Jessell  
 Athletic Director.....Scott Carr  
 SWA.....Julie Berg  
 Team Twitter.....@FIUHoops  
 Athletics Twitter.....@FIUAthletics  
 Website.....FIUSports.com  
 Conference Website.....ConferenceUSA.com

## FIU BASKETBALL HISTORY

First Year of Men's Basketball.....1981-82  
 All-Time Record\*.....484-708 (41st year)  
 Actual On-Court Record.....501-688  
 All-Time C-USA Record.....66-107 (Ninth season)  
 All-Time Sun Belt Record\*\*.....71-162 / 307 (98-99-'12-'13)  
 Actual On-Court Sun Belt.....80-160 / .333  
 All-Time TAAC Record.....58-48 / 547 (91-'92-'97-'98)  
 All-Time Post-Season.....18-23 (14-21)\*\*\*  
 C-USA Tournament.....2-5  
 Sun Belt Tournament.....9-14 (6-14)\*\*\*  
 TAAC Tournament.....8-5  
 TAAC Champions.....1995  
 NCAA Tournament.....0-1  
 Years in NCAA Tour / Last.....1/1995, NCAA First Round  
 CollegeInsider.com Tournament (CIT).....1-1  
 Post-Season NIT.....N/A  
 All-Time Division I Record.....389-602 / 393 (371-585/381)\*  
 All-Time Division II Record.....84-77 / 522 (81-82-'86-'87)

\* Vacated 32 wins from 2002-03 to 2005-06 due to NCAA sanctions.

\*\* Vacated nine conference wins from 2003-04 to 2005-06 due to NCAA sanctions.

\*\*\* Vacated three conference tourney wins due to NCAA sanctions.

## THE PANTHERS IN 2021-22

2021-22 Record.....15-17  
 Home.....11-5  
 Away.....1-11  
 Neutral.....3-1  
 C-USA Record / Finish.....5-13 / 6th East  
 Starters Returning / Lost.....1 / 4  
 Letterwinners / Returning Lost.....6



## 2022-23 ROSTER

## NUMERICAL ROSTER

#	NAME	POS.	HT.	WT.	YR.	HOMETOWN/HIGH SCHOOL/PREVIOUS SCHOOL
0	Nick Guadarrama	F	6-5	250	Gr.	Newington, Conn. / Perkiomen School / New Hampshire
1	Dashon Gittens	G	6-3	178	Fr.	Hartford, Conn. / Putnam Science Academy
2	Denver Jones	G	6-4	190	So.	New Market, Ala. / Memphis Day HS / Garden City CC
3	Javaunte Hawkins	G	5-11	160	Jr.	Lee's Summit, Mo. / Lee's Summit North / Butler CC
4	Arturo Dean	G	5-11	163	Fr.	Miami, Fla. / Putnam Science Academy
11	Jayden Brewer	G	6-6	155	Fr.	Indianapolis, Ind. / Ben Davis / Combine Prep
12	Dante Wilcox	G/F	6-6	220	Sr.	West Palm Beach, Fla. / Oxbridge Academy /
15	Darryon Prescott	C	7-0	216	Fr.	Philadelphia, Pa. / Math Civics and Sciences
20	Austin Williams	G	6-4	200	Gr.	Roseland, N.J. / Seton Hall Prep / Hartford
21	John Williams Jr.	G	6-4	190	Gr.	Augusta, Ga. / T.W. Josey / Glenville State
23	Petar Krivokapic	G	6-4	214	So.	Budva, Montenegro / Miami Prep School /
24	Jaden Grant	G	5-11	161	So.	Davie, Fla. / NSU University School
25	Cameron Wilson	G	6-0	160	So.	Conyers, Ga. / Rockdale County / Scotland Campus Prep
33	Mohamed Sanogo	F	6-9	200	So.	Pittsfield, Ma. / Putnam Science Academy /
44	Seth Pinkney	C	7-1	200	Jr.	Philadelphia, Pa. / Archbishop Wood Catholic / Quinpiac

## ALPHABETICAL ROSTER

#	NAME	POS.	HT.	WT.	YR.	HOMETOWN/HIGH SCHOOL/PREVIOUS SCHOOL
11	Jayden Brewer	G	6-6	155	Fr.	Indianapolis, Ind. / Ben Davis / Combine Prep
4	Arturo Dean	G	5-11	163	Fr.	Miami, Fla. / Putnam Science Academy
1	Dashon Gittens	G	6-3	178	Fr.	Hartford, Conn. / Putnam Science Academy
24	Jaden Grant	G	5-11	161	So.	Davie, Fla. / NSU University School
0	Nick Guadarrama	F	6-5	250	Gr.	Newington, Conn. / Newington / Perkiomen School / New Hampshire
3	Javaunte Hawkins	G	5-11	160	Jr.	Lee's Summit, Mo. / Lee's Summit North / Butler CC
2	Denver Jones	G	6-4	190	So.	New Market, Ala. / Memphis Day HS / Garden City CC
23	Petar Krivokapic	G	6-4	214	So.	Budva, Montenegro / Miami Prep School /
44	Seth Pinkney	C	7-1	200	Jr.	Philadelphia, Pa. / Archbishop Wood Catholic / Quinpiac
15	Darryon Prescott	C	7-0	216	Fr.	Philadelphia, Pa. / Math Civics and Sciences
33	Mohamed Sanogo	F	6-9	200	So.	Pittsfield, Ma. / Putnam Science Academy /
12	Dante Wilcox	G/F	6-6	220	Sr.	West Palm Beach, Fla. / Oxbridge Academy /
21	John Williams Jr.	G	6-4	190	Gr.	Augusta, Ga. / T.W. Josey / Glenville State
20	Austin Williams	G	6-4	200	Gr.	Roseland, N.J. / Seton Hall Prep / Hartford
25	Cameron Wilson	G	6-0	160	So.	Conyers, Ga. / Rockdale County / Scotland Campus Prep

## COACHING STAFF

Name (Title)	Year at FIU	Alma Mater
Jeremy Ballard (Head Coach)	5th	Colgate '03
Jesse Bopp (Assoc. Head Coach/Recruiting)	5th	VCU '07
Joey Rodriguez (Assistant Head Coach)	5th	VCU '11
Zavier Anderson (Assistant Coach)	5th	Clemson '11
Colin Campbell (Dir. of Operations)	2nd	Manhattanville College '15

## PRONUNCIATION GUIDE

## PRONUNCIATION GUIDE

Javaunte Hawkins Juh-Von-Tay  
 Petar Krivokapic Pay-tar Cruh-Vah-Coh-Pich





0 NICK  
GUADARRAMA



1 DASHON  
GITTENS



2 DENVER  
JONES



3 JAVAUNTE  
HAWKINS



4 ARTURO  
DEAN



11 JAYDEN  
BREWER



12 DANTE  
WILCOX



15 DARRYON  
PRESCOTT



20 AUSTIN  
WILLIAMS



21 JOHN  
WILLIAMS JR.



23 PETAR  
KRIVOKAPIC



24 JADEN  
GRANT



25 CAMERON  
WILSON




33 MOHAMED  
SANOGO




44 SETH  
PINKNEY




JEREMY  
BALLARD



JESSE  
BOPP



JOEY  
RODRIGUEZ



ZAVIER  
ANDERSON



COLIN  
CAMPBELL



## JEREMY BALLARD

COLGATE '03 • 5TH SEASON AT FIU (76-74)

### FIU NOTABLES ON COACH BALLARD

- FIU won its first-ever postseason game under Coach Ballard in 2018-19
- The Panthers won 20 or more games for just the third time in program history
- The 10 C-USA wins in 2018-19 were the most for FIU since joining the league
- Finalist for both the Joe B. Hall National Coach of the Year Award and Ben Jobe Award
- FIU ranked first in the nation for total blocks (210) and blocked shots per game (6.6) in 2019-20

Jeremy Ballard was officially introduced as the ninth head coach in the history of the FIU men's basketball program on April 23, 2018, at a press conference in the Ocean Bank Convocation Center, and in his three seasons at the helm of the Panthers, Ballard has established a new culture of winning while also starting to re-write the program's record books.

During his first year on the sidelines at FIU, Ballard guided the Panthers to a 20-14 record and a 10-8 mark in Conference USA (C-USA) play. The team's 20 wins marked just the third time in school history that FIU logged 20-or-more victories and were tied for the second most in a single season, while the 10 C-USA wins was the most since joining the conference. In addition, the Panthers advanced to only their second postseason tournament in program history taking part in the Collegeinsider.com Tournament (CIT) and advancing to the second round. During the first round of the CIT, the Blue and Gold won their first-ever postseason tournament game with an 87-81 victory at Texas State.

Under Ballard's tutelage, several student-athletes had breakout seasons, including Brian Beard, Jr. and Osasumwen Osaghae who found themselves among the nation's elite statistically. Beard, Jr. finished his senior season setting new single-season school records for assists (203) and steals (100), while also leading C-USA in steals-per-game (3.0) and finishing second in assists-per-contest (6.0). Beard, Jr. was also ranked second nationally in steals-per-game and 21st in assists-per-outing. Osaghae proved to be one of the top shot blockers in the country, rejecting a C-USA best 3.1 shots-per-contest, an average that was fourth in the nation. Both Beard, Jr. and Osaghae were named to the C-USA All-Defensive Team while Beard, Jr. earned Second Team All-C-USA honors.

As a team, the Panthers set several single-season school records, including points (2,798), rebounds (1,218), assists (491) and steals (359), led the nation in steals-per-game (10.6), turnover margin (5.6) and turnovers forced (19.6), and was second in total steals.

Because of the Panthers' efforts, Ballard was named a finalist for the Joe B. Hall National Coach of the Year Award, given to America's top first year head coach in Division I, and the Ben Jobe Award, presented to the top minority coach in Division I.



Ballard's winning ways continued during the 2019-20 season when the Panthers went 19-13 before the remainder of the season was cancelled to the COVID-19 outbreak.

During his second season at FIU, Ballard's squad finished with a 9-9 league record, earning the fifth seed for the program's highest ever seeding for the C-USA Tournament. During the conference tournament, the Panthers Took down Rice 85-76 for the programs second ever win during the conference tournament.

The FIU squad led the nation in blocked shots (210) and swats per contest (6.6) during the 2019-20 campaign. The team also ranked 11th in three-point defense (28.8) and total steals (280). The Panthers 8.8 steals per game ranked 13th nationally.

A pair of FIU players earned Conference USA Second Team Honors with Osasumwen Osaghae and Devon Andrews taking home the honors during Ballard's second season. Along with the award, Osaghae was named to the all-defensive team and earned FIU's first ever Conference USA superlative after being named the Defensive Player of the Year.

Osaghae paced the country with 122 blocks for a nation's best 3.8 swats per outing average. The senior was also third in the NCAA with a 67.1 field-goal percentage.



## HEAD COACH JEREMY BALLARD BIO

Osaghae also averaged 8.1 rebounds, 0.5 assists and 0.8 steals per contest. The Miami native also received C-USA Player of the Week honors once (11/25) during his final season in the Navy and Gold.

Andrews was named to the Conference USA Preseason Team prior to the 2019-20 season. Th senior was the Panthers' first preseason team honoree since Adrian Diaz in 2015-16. The Ohio native was named the C-USA Player of the week once (1/6) during his final season at FIU. He led the Panther squad with 15.4 points per outing while placing second on the squad with 28.2 minutes per contest. In league play only, Andrews logged 14.7 points per game while shooting 40.3% from the field and 37.8% from three.

During the 2020-21 season, FIU went 9-17 overall and 2-15 against C-USA opponents. Ballard mentored a team that broke a pair of program records during the squad's dominant 111-34 victory over Carver. The Panthers' 34 assists and 20 made three-pointers were the new program records set. The previous mark for assists was set in 1990, while the last record from three was set at Cleveland State in 2019.

Ballard arrived at FIU after serving as associate head



coach at VCU in 2017-18. He has spent 14 seasons as an assistant coach at the Division I level with coaching stints at Pitt, Illinois State, VCU, Tulsa and his alma mater Colgate.

As associate head coach at VCU, Ballard was reunited with current VCU head coach Mike Rhoades, who he coached with prior on the staff of former VCU head coach and current Texas head coach Shaka Smart. Ballard's main focus was VCU's defense. The Rams finished 18-15 this past season and advanced to the Atlantic 10 Conference Quarterfinals. Forward Justin Tillman was named All-Atlantic 10 Conference First Team, as well as to the All-Defensive Team.

His most successful stretch came with the Rams from 2012-15. Ballard helped lead VCU to a 79-28 mark and three straight NCAA Tournament appearances during his initial tenure in Richmond from 2012-15. During that time, VCU won at least 26 games each season and finished each season ranked in the Associated Press Top-25. In all, Ballard coached three eventual NBA players at VCU, including Troy Daniels, Briante Weber and Treveon Graham.

At the time of his hiring at FIU, Ballard was the sixth former Smart assistant to become a head coach. Rhoades, Will Wade (LSU), Mike Jones (Radford), Jamion Christian (Mount St. Mary's) and Mike Morrell (UNC Asheville) are the others.

Ballard served as an assistant on Kevin Stallings' Pitt staff during the 2016-17 season, where he coached All-ACC Third Team and USBWA All-District II forward Michael Young and All-ACC Honorable Mention selection Jamel Artis. Young led the ACC in scoring averaging 19.6 points per game. Young went on to sign with the Washington Wizards while Artis signed with the Orlando Magic. In 2015-16, Ballard helped guide Illinois State to an 18-14 overall record and a 12-6 Missouri Valley Conference mark, which tied for second place and signified ISU's highest league finish and most conference wins since 2007-08. Working primarily with Illinois State's forwards, Ballard helped MiKyle McIntosh earn MVC Most-Improved Team accolades. McIntosh was also a 2016 All-MVC Honorable Mention Team selection.

In 2014-15, Ballard helped VCU to its first Atlantic 10 Conference Tournament title. VCU was ranked as high as No. 10 in the Associated Press Top-25 Poll during that period, and on his watch, the Rams earned five all-conference accolades, including two first-team honors.

During his first year as an assistant with the Rams, Ballard worked closely with shooting guard Troy Daniels, who would set a VCU single-season school record with 124 3-pointers. Daniels has since played for four NBA franchises. He signed a multi-year contract extension with the Memphis Grizzlies in 2016 and currently is with the Phoenix Suns.

## HEAD COACH JEREMY BALLARD BIO



Ballard's three seasons on Smart's staff at VCU (2012-15) were preceded by five seasons at Tulsa (2007-12) where he helped guide the Golden Hurricane to 109 victories, including three 20-plus win seasons. Tulsa had nine all-conference honorees, including a first-team selection in each of his final four seasons with the Golden Hurricane. Ballard either recruited or coached three NBA players – Jordan Clarkson, Jerome Jordan and Ben Uzoh – during his time at Tulsa.

In his first season, Tulsa piled up 25 wins and a berth in the Conference USA championship game. The Golden Hurricane eventually won the inaugural College Basketball Invitational Championship and that postseason appearance was followed by back-to-back National Invitation Tournament showings.

Prior to his time with the Golden Hurricane, Ballard was an assistant at his alma mater Colgate University (2004-07). During his time as a student-athlete at Colgate,

Ballard won the prestigious ECAC Merit Medal Award twice, becoming only the third player in Colgate history to do so. He twice earned Patriot League Academic Honor Roll recognition and was given the title of the team's best defensive player by the coaching staff during his senior season. Ballard also served as a captain during his senior season.

An Atlanta native, Ballard graduated from Colgate in 2003 with a bachelor's degree in English and a minor in religion. He has a son, Khalif Jamal

## COLLEGIATE COACHING HISTORY

YEAR	TEAM	TITLE	HC RECORD	POSTSEASON NOTES
2004-2007	Colgate	Assistant		
2008-12	Tulsa	Assistant		Three postseason berths (CBI Finals, NIT 2nd Round)
2012-15	VCU	Assistant		Three NCAA Tournament berths/Advanced to 2nd round in 2013
2015-16	Illinois State	Assistant		N/A
2016-17	Pittsburgh	Assistant		N/A
2017-18	VCU	Assistant		N/A
2018-19	FIU	Head Coach	20-14 (10-8 C-USA)	CIT Tournament Second Round
2019-20*	FIU	Head Coach	19-13 (9-9 C-USA)	Final remaining games were cancelled due to COVID-19*
2020-21	FIU	Head Coach	9-17 (2-15 C-USA)	N/A
2021-22	FIU	Head Coach	15-17 (5-13 C-USA)	C-USA First Round
<u>Total</u>			63-61 (26-45 C-USA)	





0

## NICK GUADARRAMA

1

## DASHON GITTENS



Gr. | Forward • 6-5, 250  
Newington, Conn.  
Perkiomen School  
New Hampshire

## OTHER NOTABLES

2022-23

10+ Points 6x  
5+ Assists 2x  
2+ 3PF 7x  
5+ Rebounds 7x

## (Career/Season Highs)

## Points

Career 34 vs. UMBC (1/10/21)  
Season 19 vs. UAB (1/7/23)

## Field Goals

Career 11 (3x), vs. Albany (1/8/22)  
Season 7 vs. UAB (1/7/23)

## Field Goal Attempts

Career 20 vs. UMBC (1/10/21)  
Season 11 vs. UAB (1/7/23)

## 3-Point Field Goals

Career 5 (4x), last vs. UAB (1/7/23)  
Season 5 vs. UAB (1/7/23)

## 3-Point Field Goal Attempts

Career 9 vs. Binghamton (3/6/22)  
Season 8 vs. UAB (1/7/23)

## Free Throws Made

Career 8 (2x), vs. Stony Brook (1/17/21)  
Season 1 vs. Bryant (11/19/22)

## Rebounds

Career 18 vs. Curry (11/5/19)  
Season 9 vs. Stony Brook (11/23/22)

## Assists

Career 6 (3x), vs. Stony Brook (1/16/21)  
Season 5 (2x), vs. Stony Brook (11/23/22)

## Blocks

Career 3 at UMass Lowell (2/20/21)  
Season 2 (3x), at UTEP (1/19/23)

## Steals

Career 4 at UMass Lowell (2/20/21)  
Season 3 (3x), vs. Charlotte (1/5/23)



Fr. | Guard • 6-3  
Hartford, Conn.  
Putnam Science Academy

## OTHER NOTABLES

2022-23

10+ Points 9x  
5+ Assists -  
2+ 3PF 3x  
5+ Rebounds 3x

## (Career/Season Highs)

## Points

Career 16 vs. Bryant (11/19/22)  
Season 16 vs. Bryant (11/19/22)

## Field Goals

Career 6 (2x), vs. Incarnate Word (12/21/22)  
Season 6 (2x), vs. Incarnate Word (12/21/22)

## Field Goal Attempts

Career 11 vs. Eastern Mich. (11/30/22)  
Season 11 vs. Eastern Mich. (11/30/22)

## 3-Point Field Goals

Career 3 vs. Incarnate Word (12/21/22)  
Season 3 vs. Incarnate Word (12/21/22)

## 3-Point Field Goal Attempts

Career 7 at FGCU (12/4/22)  
Season 7 at FGCU (12/4/22)

## Free Throws Made

Career 4 (2x), last vs. UAB (1/7/23)  
Season 4 (2x), last vs. UAB (1/7/23)

## Rebounds

Career 6 vs. UAB (1/7/23)  
Season 6 vs. UAB (1/7/23)

## Assists

Career 3 (3x), at North Texas (12/31/22)  
Season 3 (3x), at North Texas (12/31/22)

## Blocks

Career 1 (3x), vs. Eastern Mich. (11/30/22)  
Season 1 (3x), vs. Eastern Mich. (11/30/22)

## Steals

Career 2 (3x), vs. Eastern Mich. (11/30/22)  
Season 2 (3x), vs. Eastern Mich. (11/30/22)

Opponent	Date	GS	MIN	Total		3-Pointers		Free throws		Rebounds			PF	A	TO	BLK	STL	PTS	AVG		
				FG-FGA	PCT	3FG-3FGA	PCT	FT-FTA	PCT	OFF	DEF	TOT								AVG	
Houston Christian	11/07/2022	*	24:00	1-8	.125	0-3	.000	0-0	.000	4	0	4	4.0	0	2	1	0	0	2.0		
Fla. National	11/10/2022	*	17:22	3-6	.500	0-3	.000	0-0	.000	1	6	7	5.5	2	4	1	0	2	6.4		
at NC State	11/15/2022	*	22:39	2-4	.500	1-2	.500	0-0	.000	0	1	1	4.0	3	2	2	0	2	5.4		
Bryant	11/19/2022	*	23:22	1-3	.333	1-2	.500	1-3	.333	1	2	3	3.8	4	5	3	0	1	4.4		
Stony Brook	11/23/2022	*	25:58	3-8	.375	3-7	.429	0-0	.000	0	9	9	4.8	2	5	0	0	2	9.5		
Eastern Mich.	11/30/2022	*	26:25	3-7	.429	0-2	.000	0-0	.000	1	5	6	5.0	0	2	3	0	2	6.3		
at FGCU	12/04/2022	*	12:44	1-5	.200	1-3	.333	0-0	.000	0	4	4	4.9	2	1	2	0	0	3.0		
at Howard	12/13/2022	*	20:12	1-6	.167	0-3	.000	1-3	.333	1	1	2	4.5	2	2	1	0	3	3.4		
at Fla. Atlantic	12/17/2022	*	24:53	3-7	.429	1-2	.500	1-2	.500	1	3	4	4.4	2	1	4	0	3	8.5		
UW	12/21/2022	*	20:34	2-5	.400	1-4	.250	0-0	.000	1	2	3	4.3	2	0	4	1	0	5.1		
Florida Col.	12/29/2022	*	21:59	1-5	.200	0-2	.000	2-2	1.000	2	5	7	4.5	4	2	1	1	0	4.0		
at North Texas	12/31/2022	*	31:04	2-5	.400	1-2	.500	1-2	.500	1	4	5	4.6	2	1	0	0	2	6.5		
Charlotte	01/05/2023	*	24:59	3-9	.333	0-5	.000	0-0	.000	2	2	4	4.5	2	1	0	0	3	6.2		
UAB	01/07/2023	*	36:21	7-11	.636	5-8	.625	0-0	.000	1	4	5	4.6	3	2	2	0	1	19.6		
Fla. Atlantic	01/11/2023	*	41:40	5-10	.500	2-3	.667	2-2	1.000	1	1	2	4.4	3	3	4	0	0	14.7		
at Western Ky.	01/14/2023	*	33:32	4-12	.333	1-6	.167	1-2	.500	1	3	4	4.4	4	3	1	0	2	10.9		
North Texas	01/16/2023	*	27:24	5-7	.714	2-3	.667	3-3	1.000	0	2	2	4.2	1	0	3	2	0	15.7		
at UTEP	01/19/2023	*	32:14	4-9	.444	2-5	.400	2-2	1.000	1	1	2	4.1	2	1	3	2	0	12.6		
at UTSA	01/21/2023	*	22:54	1-8	.125	0-4	.000	0-0	.000	0	2	2	4.0	4	3	0	1	0	2.3		
Western Ky.	01/26/2023	*	21:13	2-5	.400	1-3	.333	0-0	.000	1	1	2	3.9	2	2	1	0	0	5.2		
Middle Tenn.	01/28/2023	*	29:04	4-7	.571	4-7	.571	0-0	.000	1	5	6	4.0	3	0	2	0	1	12.7		
at Charlotte	02/02/2023	*	23:28	2-5	.400	2-4	.500	0-0	.000	2	3	5	4.0	2	0	1	0	0	6.7		
at UAB	02/04/2023	*	26:44	2-9	.222	2-6	.333	0-1	.000	0	3	3	4.0	2	3	1	0	1	6.7		
Louisiana Tech	02/09/2023	*	25:00	3-5	.600	2-3	.667	0-0	.000	1	7	8	4.2	2	0	4	1	0	8.7		
Totals			24	615:44	65-166	.392	32-92	34.8	14-22	.636	24	76	100	4.2	55	45	44	10	23	176	7.3

## Player Averages

Games Played	Minutes/ game	Points/ game	FG Pct	3FG Pct	FT Pct	Rebounds/ game	Assists/ game	Turnovers/ game	Assist/Turnover ratio	Steals/ game	Blocks/ game
24	25.7	7.3	39.2	34.8	63.6	4.2	1.9	1.8	1.0	1.0	0.4

Opponent	Date	GS	MIN	FG	Total	3-Pointers	Free throws	Rebounds													
				FG	PCT	3FG-3FGA	PCT	FT-FTA	PCT	OFF	DEF	TOT	AVG	PF	A	TO	BLK	STL	PTS	AVG	
Houston Christian	11/07/2022	*	10:16	1-3	.333	0-0	.000	0-0	.000	1	1	2	2.0	0	0	3	0	1	2	2.0	
Fla. National	11/10/2022	*	21:58	2-3	.667	1-1	1.000	0-0	.000	0	1	1	1.5	1	3	2	0	0	5	3.5	
at NC State	11/15/2022	*	21:51	3-6	.500	1-2	.500	0-0	.000	0	3	3	2.0	2	1	1	1	0	7	4.7	
Bryant	11/19/2022	*	26:58	5-10	.500	2-5	.400	4-5	.800	2	2	4	2.5	1	1	1	1	2	16	7.5	
Stony Brook	11/23/2022	*	15:04	2-3	.667	1-2	.500	0-0	.000	0	2	2	2.4	4	2	1	0	0	5	7.0	
Eastern Wash.	11/27/2022	*	21:50	4-7	.571	1-2	.500	2-3	.667	0	0	0	2.0	4	2	2	0	2	11	7.7	
Eastern Mich.	11/30/2022	*	27:13	6-11	.545	0-2	.000	2-6	.333	2	3	5	2.4	3	0	1	1	2	14	8.6	
at FGCU	12/04/2022	*	27:45	5-10	.500	2-7	.286	0-2	.000	1	1	2	2.4	3	0	5	0	0	12	9.0	
at Howard	12/13/2022	*	17:40	1-5	.200	0-1	.000	0-0	.000	0	2	2	2.3	2	3	1	0	0	2	8.2	
at Fla. Atlantic	12/17/2022	*	20:54	1-6	.167	0-1	.000	1-2	.500	0	3	3	2.4	0	1	1	0	0	3	7.7	
UW	12/21/2022	*	26:31	6-8	.750	3-5	.600	0-0	.000	0	2	2	2.4	4	3	2	0	2	15	8.4	
Florida Col.	12/29/2022	*	27:33	6-12	.500	0-1	.000	3-3	1.000	1	1	2	2.3	1	2	1	1	1	15	8.9	
at North Texas	12/31/2022	*	18:07	1-2	.500	0-0	.000	0-1	.000	0	2	2	2.3	3	3	2	0	2	2	8.4	
Charlotte	01/05/2023	*	15:15	1-2	.500	0-1	.000	0-0	.000	0	2	2	2.3	1	0	1	0	0	2	7.9	
UAB	01/07/2023	*	32:54	1-4	.250	0-3	.000	4-5	.800	3	3	6	2.5	4	2	2	0	1	6	7.8	
North Texas	01/16/2023	*	11:32	0-1	.000	0-0	.000	0-0	.000	0	0	0	2.4	0	1	1	0	0	0	7.3	
at UTEP	01/19/2023	*	23:58	4-5	.800	0-0	.000	3-3	1.000	1	1	2	2.4	1	1	0	0	0	11	7.5	
at UTSA	01/21/2023	*	20:29	5-9	.556	2-4	.500	0-0	.000	1	1	2	2.3	2	2	0	0	1	12	7.8	
Western Ky.	01/26/2023	*	19:26	4-6	.667	1-2	.500	0-0	.000	0	0	0	2.2	0	0	2	0	1	0	9	7.8
Middle Tenn.	01/28/2023	*	26:06	5-9	.556	1-3	.333	1-2	.500	3	2	5	2.4	0	1	3	0	0	12	8.1	
at Charlotte	02/02/2023	*	25:06	1-2	.500	0-0	.000	0-0	.000	0	3	3	2.4	5	1	1	0	2	2	7.8	
at UAB	02/04/2023	*	17:59	1-4	.250	0-3	.000	0-0	.000	0	3	3	2.4	2	2	1	1	2	2	7.5	
Louisiana Tech	02/09/2023	*	22:09	0-4	.000	0-0	.000	2-2	1.000	1	2	3	2.4	4	2	1	0	0	2	7.3	
Rice	02/11/2023	*	12:25	1-3	.333	0-1	.000	0-0	.000	0	1	1	2.4	5	0	1	0	1	2	7.0	
Totals			16	510:59	66-135	.489	15-46	.326	22-34	.647	16	41	57	2.4	56	34	34	6	19	169	7.0

## Player Averages

Games Played	Minutes/ game	Points/ game	FG Pct	3FG Pct	FT Pct	Rebounds/ game	Assists/ game	Turnovers/ game	Assist/Turnover ratio	Steals/ game	Blocks/ game
24	21.3	7.0	48.9	32.6	64.7	2.4	1.4	1.4	1.0	0.8	0.3

## CAREER STATISTICS

SEASON	TEAM	GP-GS	MIN/AV	FG-FGA	FG%	3FG-3FGA	3FG%	FT-FTA	FT%	OFF DEF TOT	AVG	PF-FO	A	TO	BLK	STL	PTS	AVG
2018-19	UNH	26-11	638/24.5	73-161	.453	28-69	.406	29-60	.483	34 105 139	5.3	61-1	40	42	9	24	203	7.8
2019-20	UNH	29-26	914/31.5	135-281	.480	42-113	.372	62-92	.674	69 137 206	7.1	84-2	71	64	10	19	374	12.9
2020-21	UNH	16-16	516/32.3	72-162	.444	23-68	.338	57-68	.838	21 81 102	6.4	37-0	33	35	10	18	224	14.0
2021-22	UNH	25-25	856/34.2	119-276	.431	36-119	.303	43-63	.683	27 103 130	5.2	53-1	68	50	14	25	317	12.7
2022-23	FIU	24-24	616/25.7	65-166	.392	32-92	.348	14-22	.636	24 76 100	4.2	55-0	45	44	10	23	176	7.3
TOTAL FOR FIU		24-24	616/25.7	65-166	.392	32-92	.348	14-22	.636	24 76 100	4.2	55-0	45	44	10	23	176	7.3
TOTAL		120-102	3540/29.5	464-1046	.444	161-461	.349	205-305	.672	175 502 677	5.6	290-4	257	235	53	109	1294	10.8

## CAREER STATISTICS

			Field Goals		3-Point		F-Throws		Rebounds							Scoring				
SEASON	TEAM	GP-GS	MIN/AVG	FG-FGA	FG%	3FG-3FGA	3FG%	FT-FTA	FT%	OFF	DEF	TOT	AVG	PF-FO	A	TO	BLK	STL	PTS	AVG
2022-23	FIU	24-16	511/21.3	66-135	.489	15-46	.326	22-34	.647	16	41	57	2.4	56-2	34	34	6	19	169	7.0
TOTAL		24-16	511/21.3	66-135	.489	15-46	.326	22-34	.647	16	41	57	2.4	56-2	34	34	6	19	169	7.0

2

## DENVER JONES



So. | Guard • 6-4, 195  
New Market, Ala.  
Memphis Day HS  
Garden City CC

## OTHER NOTABLES

## 2022-23

10+ Points	22x
5+ Assists	1x
2+ 3PF	15x
5+ Rebounds	8x

## (Career/Season Highs)

## Points

Career 29 vs. UAB (1/7/23)  
Season 29 vs. UAB (1/7/23)

## Field Goals

Career 10 (2x), vs. Rice (2/11/23)  
Season 10 (2x), vs. Rice (2/11/23)

## Field Goal Attempts

Career 18 (3x), at UTSA (1/21/23)  
Season 18 (3x), at UTSA (1/21/23)

## 3-Point Field Goals

Career 7 vs. Southern Miss. (2/3/22)  
Season 4 (2x), at UTEP (1/19/23)

## 3-Point Field Goal Attempts

Career 8 at UTEP (1/19/23)  
Season 8 at UTEP (1/19/23)

## Free Throws Made

Career 11 vs. UAB (1/7/23)  
Season 11 vs. UAB (1/7/23)

## Rebounds

Career 13 at Eastern Mich. (12/11/21)  
Season 8 vs. Charlotte (1/5/23)

## Assists

Career 6 (2x), vs. Eastern Wash. (11/27/22)  
Season 6 (2x), vs. Eastern Wash. (11/27/22)

## Blocks

Career 1 (3x), at FGCU (12/4/22)  
Season 1 at FGCU (12/4/22)

## Steals

Career 4 (6x), vs. La. Tech (2/9/23)  
Season 4 (5x), vs. La. Tech (2/9/23)

3

## JAVAUNTE HAWKINS



Jr. | Guard • 5-11, 165  
Lee's Summit, Mo.  
Lee's Summit North  
Butler CC

## OTHER NOTABLES

## 2022-23

10+ Points	7x
5+ Assists	-
3+ 3PF	4x
5+ Rebounds	-

## (Career/Season Highs)

## Points

Career 22 at Eastern Mich. (12/11/21)  
Season 15 vs. Fla. National (11/10/22)

## Field Goals

Career 9 at Eastern Mich. (12/11/21)  
Season 6 vs. Western Kentucky (1/27/23)

## Field Goal Attempts

Career 20 at Eastern Mich. (12/11/21)  
Season 12 vs. Fla. National (11/10/22)

## 3-Point Field Goals

Career 6 (2x), vs. Fla. Memorial (2/1/21)  
Season 5 vs. Fla. National (11/10/22)

## 3-Point Field Goal Attempts

Career 13 vs. Fla. Memorial (2/1/21)  
Season 10 vs. Fla. National (11/10/22)

## Free Throws Made

Career 3 vs. Bryant (11/19/22)  
Season 3 vs. Bryant (11/19/22)

## Rebounds

Career 4 (2x), vs. Fla. Memorial (2/1/21)  
Season 3 (3x), at Charlotte (2/2/23)

## Assists

Career 8 vs. Carver (12/21/20)  
Season 4 at NC State (11/15/22)

## Blocks

Career 1 (4x), vs. Eastern Wash. (11/27/22)  
Season 1 vs. Eastern Wash. (11/27/22)

## Steals

Career 3 vs. Fla. College (12/29/22)  
Season 3 vs. Fla. College (12/29/22)

Opponent	Date	GS	MIN	Total			3-Pointers			Free throws			Rebounds				PF	A	TO	BLK	STL	PTS	AVG
				FG-FGA	PCT	3FG-3FGA	PCT	FT-FTA	PCT	OFF	DEF	TOT											
Houston Christian	11/07/2022	*	27:57	7-8	.875	1-1	1.000	8-8	1.000	0	5	5	0	0	3	0	2	23	23.0				
Fla. National	11/10/2022	*	19:46	4-8	.500	1-2	.500	3-4	.750	0	2	2	3.5	1	3	1	0	12	17.5				
at NC State	11/15/2022	*	28:07	7-12	.583	2-7	.286	3-5	.600	0	1	1	2.7	0	1	5	0	19	18.0				
Bryant	11/19/2022	*	35:11	9-17	.529	3-7	.429	1-1	1.000	0	6	6	3.5	1	2	2	0	4	22	19.0			
Stony Brook	11/23/2022	*	27:44	10-14	.714	4-7	.571	2-2	1.000	0	3	3	3.4	1	2	1	0	2	26	20.4			
Eastern Wash.	11/27/2022	*	34:16	4-8	.500	1-4	.250	7-7	1.000	1	5	6	3.8	3	6	3	0	1	16	19.7			
at FGCU	12/04/2022	*	29:11	2-8	.250	1-3	.333	1-2	.500	2	3	5	4.0	3	3	3	1	3	6	17.7			
at Howard	12/13/2022	*	35:36	9-16	.563	3-5	.600	0-0	.000	1	1	2	3.8	0	0	4	0	3	21	18.1			
at Fla. Atlantic	12/17/2022	*	31:50	3-9	.333	0-2	.000	6-7	.857	1	2	3	3.7	0	0	6	0	4	12	17.4			
UIW	12/21/2022	*	30:40	5-10	.500	3-6	.500	7-7	1.000	1	3	4	3.7	1	3	2	0	2	20	17.7			
at North Texas	12/31/2022	*	33:17	9-16	.563	3-5	.600	3-4	.750	1	1	2	3.5	3	0	4	0	1	24	18.3			
Charlotte	01/05/2023	*	37:09	7-13	.538	2-6	.333	4-5	.800	0	8	8	3.9	2	3	0	0	0	20	18.2			
UAB	01/07/2023	*	40:37	8-18	.444	2-7	.286	11-11	1.000	3	2	5	4.0	2	4	6	0	3	29	19.2			
Fla. Atlantic	01/11/2023	*	41:59	8-18	.444	2-4	.500	7-8	.875	1	3	4	4.0	1	2	2	0	0	25	19.6			
at Western Ky.	01/14/2023	*	31:47	6-14	.429	3-7	.429	1-2	.500	0	2	2	3.9	4	2	4	0	1	9	18.9			
North Texas	01/16/2023	*	35:29	7-18	.389	1-6	.167	4-7	.571	2	1	3	3.8	0	1	5	0	0	19	18.9			
at UTEP	01/19/2023	*	33:54	5-10	.500	4-8	.500	4-4	1.000	0	2	2	3.7	2	1	4	0	2	18	18.9			
at UTSA	01/21/2023	*	32:25	8-18	.444	2-11	.182	9-9	1.000	2	3	5	3.8	4	1	0	0	1	27	19.3			
Western Ky.	01/26/2023	*	31:47	6-14	.429	3-7	.429	2-2	1.000	1	2	3	3.7	0	3	4	0	2	17	19.2			
Middle Tenn.	01/28/2023	*	31:02	6-15	.400	3-7	.429	6-6	1.000	1	6	7	3.9	1	3	2	0	1	21	19.3			
at Charlotte	02/02/2023	*	35:44	9-16	.563	1-6	.167	3-5	.600	1	3	4	3.9	1	2	3	0	4	22	19.4			
at UAB	02/04/2023	*	37:46	7-13	.538	3-6	.500	5-7	.714	0	4	4	3.9	4	2	4	0	4	22	19.5			
Louisiana Tech	02/09/2023	*	35:03	7-16	.438	0-6	.000	7-11	.636	1	1	2	3.8	2	3	4	0	4	21	19.6			
Rice	02/11/2023	*	32:46	10-14	.714	1-4	.250	6-6	1.000	1	0	1	3.7	5	2	4	0	0	27	19.9			
Totals			24	793:37	160-319	.502	48-131	.366	110-130	.846	20	69	89	3.7	41	49	76	1	46	478	19.9		

## Player Averages

Games Played	Minutes/game	Points/game	FG Pct	3FG Pct	FT Pct	Rebounds/game	Assists/game	Turnovers/game	Assist/Turnover ratio	Steals/game	Blocks/game
24	33.1	19.9	50.2	36.6	84.6	3.7	2.0	3.2	0.6	1.9	0.0

Opponent	Date	GS	MIN	Total		3-Pointers		Free throws		Rebounds				PF	A	TO	BLK	STL	PTS	AVG	
				FG-FGA	PCT	3FG-3FGA	PCT	FT-FTA	PCT	OFF	DEF	TOT	AVG								
Houston Christian	11/07/2022	*	27:03	5-11	.455	1-4	.250	0-0	.000	0	1	1	1.0	1	2	2	0	2	11	11.0	
Fla. National	11/10/2022	*	17:20	5-12	.417	5-10	.500	0-0	.000	0	1	1	1.0	0	3	0	0	1	15	13.0	
at NC State	11/15/2022	*	21:29	0-2	.000	0-2	.000	0-0	.000	0	1	1	1.0	0	4	2	0	0	0	8.0	
Bryant	11/19/2022	*	29:38	4-11	.364	3-7	.429	3-3	1.000	0	2	2	1.3	1	3	2	0	2	14	10.0	
Stony Brook	11/23/2022	*	17:28	3-9	.333	3-8	.375	0-0	.000	0	3	3	1.6	0	1	0	0	2	9	9.8	
Eastern Wash.	11/27/2022	*	29:07	4-7	.571	3-5	.600	0-0	.000	1	1	2	1.7	1	0	3	1	1	11	10.0	
Eastern Mich.	11/30/2022	*	33:11	4-11	.364	1-5	.200	0-0	.000	0	2	2	1.7	0	2	0	0	2	9	9.9	
at FGCU	12/04/2022	*	22:56	1-6	.167	0-4	.000	0-0	.000	0	3	3	1.9	1	1	1	0	0	2	8.9	
at Howard	12/13/2022	*	23:37	1-6	.167	1-5	.200	2-2	1.000	2	2	4	2.1	2	1	1	0	1	5	8.4	
at Fla. Atlantic	12/17/2022	*	13:54	2-4	.500	0-2	.000	0-0	.000	0	1	1	2.0	0	1	0	0	0	4	8.0	
UIW	12/21/2022	*	09:46	0-3	.000	0-3	.000	0-0	.000	1	1	2	2.0	2	1	2	0	0	0	7.3	
Florida Col.	12/29/2022	*	24:02	3-9	.333	2-7	.286	2-2	1.000	0	3	3	2.1	2	3	1	0	3	10	7.5	
at North Texas	12/31/2022	*	11:01	0-3	.000	0-1	.000	0-0	.000	0	0	0	1.9	0	0	0	0	0	0	6.9	
Charlotte	01/05/2023	*	15:01	1-2	.500	1-2	.500	0-0	.000	0	0	0	1.8	0	2	0	0	0	3	6.6	
UAB	01/07/2023	*	15:20	2-6	.333	2-4	.500	0-0	.000	0	1	1	1.7	1	1	0	0	1	6	6.6	
Fla. Atlantic	01/11/2023	*	18:07	2-5	.400	0-2	.000	1-1	1.000	0	3	3	1.8	1	0	0	0	0	5	6.5	
at Western Ky.	01/14/2023	*	20:00	0-3	.000	0-2	.000	0-0	.000	1	1	2	1.8	2	0	0	0	1	0	6.1	
North Texas	01/16/2023	*	18:28	0-2	.000	0-1	.000	2-2	1.000	0	2	2	1.8	0	2	0	0	0	2	5.9	
at UTEP	01/19/2023	*	22:42	2-6	.333	1-4	.250	0-0	.000	0	1	1	1.8	1	2	1	0	1	5	5.8	
at UTSA	01/21/2023	*	13:18	2-4	.500	2-3	.667	0-0	.000	0	0	0	1.7	3	0	1	0	1	6	5.9	
Western Ky.	01/26/2023	*	17:54	6-8	.750	2-3	.667	0-0	.000	0	2	2	1.7	3	1	0	0	0	14	6.2	
Middle Tenn.	01/28/2023	*	19:38	4-6	.667	2-3	.667	2-2	1.000	1	0	1	1.7	1	2	3	0	1	12	6.5	
at Charlotte	02/02/2023	*	18:50	0-2	.000	0-1	.000	2-2	1.000	0	3	3	1.7	0	0	2	0	0	2	6.3	
at UAB	02/04/2023	*	15:44	0-4	.000	0-3	.000	0-0	.000	1	0	1	1.7	1	1	0	0	3	0	6.0	
Louisiana Tech	02/09/2023	*	14:40	1-5	.200	0-4	.000	0-0	.000	2	1	3	1.8	2	1	1	0	0	2	5.9	
Rice	02/11/2023	*	20:09	3-7	.429	1-3	.333	0-0	.000	0	2	2	1.8	1	3	0	0	0	7	5.9	
Totals			9	510:22	55-154	.357	30-98	.306	14-14	1.000	9	37	46	1.8	26	36	23	1	22	154	5.9

## Player Averages

Games Played	Minutes/ game	Points/ game	FG Pct	3FG Pct	FT Pct	Rebounds/ game	Assists/ game	Turnovers/ game	Assist/Turnover ratio	Steals/ game	Blocks/ game
26	19.6	5.9	35.7	30.6	100.0	1.8	1.4	0.9	1.6	0.8	0.0



4

## ARTURO DEAN



11

## JAYDEN BREWER



Fr. | Guard • 5-11  
Miami, Fla.  
Putnam Science Academy

## OTHER NOTABLES

2022-23

10+ Points 18x  
3+ Steals 9x  
2+ 3PF 1x  
5+ Rebounds 10x

## (Career/Season Highs)

## Points

Career 19 vs. Houston Christian (11/7/22)

Season 19 vs. Houston Christian (11/7/22)

## Field Goals

Career 9 vs. Houston Christian (11/7/22)

Season 9 vs. Houston Christian (11/7/22)

## Field Goal Attempts

Career 15 vs. Houston Christian (11/7/22)

Season 15 vs. Houston Christian (11/7/22)

## 3-Point Field Goals

Career 2 (2x), at Western Kentucky (1/14/23)

Season 2 (2x), at Western Kentucky (1/14/23)

## 3-Point Field Goal Attempts

Career 4 vs. Stony Brook (11/23/22)

Season 4 vs. Stony Brook (11/23/22)

## Free Throws Made

Career 4 vs. Stony Brook (11/23/22)

Season 4 vs. Stony Brook (11/23/22)

## Rebounds

Career 9 at Western Kentucky (1/14/23)

Season 9 at Western Kentucky (1/14/23)

## Assists

Career 7 vs. Middle Tenn. (1/28/23)

Season 7 vs. Middle Tenn. (1/28/23)

## Blocks

Career 2 at UTEP (1/19/23)

Season 2 at UTEP (1/19/23)

## Steals

Career 5 (3x), vs. La. Tech (2/9/23)

Season 5 (3x), vs. La. Tech (2/9/23)



Fr. | Guard • 6-6  
Indianapolis, Ind.  
Combine Prep

## OTHER NOTABLES

2022-23

10+ Points -  
5+ Assists -  
3+ 3PF -  
5+ Rebounds -

## (Career/Season Highs)

## Points

Career 8 vs. Fla. National (11/10/22)

Season 8 vs. Fla. National (11/10/22)

## Field Goals

Career 3 (2x), at NC State (11/15/22)

Season 3 (2x), at NC State (11/15/22)

## Field Goal Attempts

Career 6 at NC State (11/15/22)

Season 6 at NC State (11/15/22)

## 3-Point Field Goals

Career --

Season --

## 3-Point Field Goal Attempts

Career 1 (2x), at NC State (11/15/22)

Season 1 (2x), at NC State (11/15/22)

## Free Throws Made

Career 2 vs. Fla. National (11/10/22)

Season 2 vs. Fla. National (11/10/22)

## Rebounds

Career 3 vs. Fla. National (11/10/22)

Season 3 vs. Fla. National (11/10/22)

## Assists

Career 1 (2x), vs. Stony Brook (11/23/22)

Season 1 (2x), vs. Stony Brook (11/23/22)

## Blocks

Career 1 vs. Fla. National (11/10/22)

Season 1 vs. Fla. National (11/10/22)

## Steals

Career 2 vs. Fla. National (11/10/22)

Season 2 vs. Fla. National (11/10/22)

Opponent	Date	GS	MIN	Total		3-Pointers		Free throws		Rebounds		PF	A	TO	BLK	STL	PTS	AVG			
				FG-FGA	PCT	3FG-3FGA	PCT	FT-FTA	PCT	OFF	DEF								TOT	AVG	
Houston Christian	11/07/2022		28:10	9-15	.600	1-3	.333	0-0	.000	0	6	6	6.0	2	3	1	5	19.0			
Fla. National	11/10/2022		22:09	5-8	.625	2-2	1.000	2-4	.500	1	3	4	5.0	2	2	4	0	2	14	16.5	
at NC State	11/15/2022		17:45	3-10	.300	0-0	.000	0-0	.000	2	2	4	4.7	3	2	4	0	2	6	13.0	
Bryant	11/19/2022		25:59	5-10	.500	1-3	.333	3-5	.600	0	4	4	4.5	4	5	4	0	2	14	13.3	
Stony Brook	11/23/2022		23:51	4-8	.500	0-4	.000	4-4	1.000	1	4	5	4.6	2	5	3	0	2	12	13.0	
Eastern Wash.	11/27/2022		24:57	7-10	.700	0-1	.000	3-3	1.000	0	3	3	3.3	3	2	6	0	3	17	13.7	
Eastern Mich.	11/30/2022		28:15	7-14	.500	0-3	.000	0-0	.000	1	0	1	3.9	2	2	4	0	1	14	13.7	
at FGCU	12/04/2022		28:41	4-13	.308	0-1	.000	0-0	.000	1	2	3	3.8	3	1	1	0	2	8	13.0	
at Howard	12/13/2022		21:58	4-10	.400	0-2	.000	0-0	.000	2	4	6	4.0	1	1	4	0	2	8	12.4	
at Fla. Atlantic	12/17/2022	*	31:16	4-9	.444	0-1	.000	0-1	.000	1	2	3	3.9	1	2	3	0	3	8	12.0	
UIW	12/21/2022	*	26:22	6-14	.429	0-2	.000	0-1	.000	1	1	2	3.7	0	4	3	0	2	12	12.0	
Florida Col.	12/29/2022	*	31:59	6-11	.545	0-3	.000	1-4	.250	1	5	6	3.9	4	4	4	0	0	13	12.1	
at North Texas	12/31/2022	*	30:00	4-8	.500	0-0	.000	1-2	.500	2	3	5	4.0	4	3	1	0	0	9	11.8	
Charlotte	01/05/2023	*	30:36	7-13	.538	0-1	.000	1-2	.500	1	0	1	3.8	0	0	3	1	2	15	12.1	
UAB	01/07/2023	*	35:42	6-14	.429	1-3	.333	3-6	.500	2	2	4	3.8	0	4	5	0	4	16	12.3	
Fla. Atlantic	01/11/2023	*	37:53	4-16	.250	1-3	.333	1-1	1.000	0	4	4	3.8	3	4	1	1	4	10	12.2	
at Western Ky.	01/14/2023	*	34:58	7-14	.500	2-5	.400	2-4	.500	3	6	9	4.1	1	3	2	1	5	18	12.5	
North Texas	01/16/2023	*	23:53	3-3	1.000	0-0	.000	1-4	.250	2	4	6	4.2	5	3	5	0	2	7	12.2	
at UTEP	01/19/2023	*	26:55	3-7	.429	0-1	.000	1-2	.500	1	2	3	4.2	1	2	2	2	1	7	11.9	
at UTSA	01/21/2023	*	34:17	3-8	.375	1-3	.333	1-2	.500	1	3	4	4.2	3	6	3	1	4	8	11.8	
Western Ky.	01/26/2023	*	31:08	6-11	.545	1-3	.333	2-3	.667	2	4	6	4.2	3	6	2	0	3	15	11.9	
Middle Tenn.	01/28/2023	*	33:00	2-6	.333	0-0	.000	2-3	.667	2	4	6	4.3	4	7	7	0	4	6	11.6	
at Charlotte	02/02/2023	*	30:16	5-10	.500	0-0	.000	2-3	.667	0	3	3	4.3	3	4	2	0	0	12	11.7	
at UAB	02/04/2023	*	33:28	6-15	.400	0-0	.000	3-6	.500	1	2	3	4.2	4	6	4	0	4	15	11.8	
Louisiana Tech	02/09/2023	*	30:22	4-9	.444	0-1	.000	2-2	1.000	1	4	5	4.2	4	2	4	0	5	10	11.7	
Rice	02/11/2023	*	33:32	5-15	.333	0-2	.000	0-0	.000	0	2	2	4.2	1	2	1	0	2	10	11.7	
Totals			17	757:22	129-281	.459	10-47	.213	35-62	.565	29	79	108	4.2	63	85	83	7	66	303	11.7

## Player Averages

Games Played	Minutes/game	Points/game	FG Pct	3FG Pct	FT Pct	Rebounds/game	Assists/game	Turnovers/game	Assist/Turnover ratio	Steals/game	Blocks/game
26	29.1	11.7	45.9	21.3	56.5	4.2	3.3	3.2	1.0	2.5	0.3

## CAREER STATISTICS

2022-23 FIU Panthers Season Totals																		
			Field Goals		3-Point		F-Throws		Rebounds							Scoring		
SEASON TEAM	GP-GS	MIN	AVG	FG-FGA	FG%	3FG-3FGA	3FG%	FT-FTA	FT%	OFF	DEF	TOT	AVG	PF-FO	A	TO	BLK	STL
2022-23	FIU	26-17	757/29.1	129-281	.459	10-47	.213	35-62	.565	29	79	108	4.2	63-1	85	83	7	66
TOTAL		26-17	757/29.1	129-281	.459	10-47	.213	35-62	.565	29	79	108	4.2	63-1	85	83	7	66
PTS AVG 303 11.7																		

## CAREER STATISTICS

					Field Goals		3-Point		F-Throws		Rebounds										Scoring	
SEASON TEAM	GP-GS	MIN	AVG	FG-FGA	FG%	3FG-3FGA	3FG%	FT-FTA	FT%	OFF	DEF	TOT	AVG	PF-FO	A	TO	BLK	STL	PTS	AVG		
2022-23	FIU	13-0	64/4.9	11-21	.524	0-3	.000	4-7	.571	2	10	12	0.9	4-0	3	6	1	4	26	2.0		
TOTAL		13-0	64/4.9	11-21	.524	0-3	.000	4-7	.571	2	10	12	0.9	4-0	3	6	1	4	26	2.0		



12

DANTE WILCOX



Sr. | Forward • 6-6, 220  
West Palm Beach, Fla.  
Oxbridge Academy

OTHER NOTABLES

2022-23

10+ Points	-
5+ Assists	-
2+ 3PFG	-
5+ Rebounds	-

(Career/Season Highs)

<b>Points</b>	
Career	10 vs. Central Mich. (12/1/20)
Season	6 vs. Fla. College (12/29/22)
<b>Field Goals</b>	
Career	4 vs. Marshall (1/23/21)
Season	2 vs. Fla. College (12/29/22)
<b>Field Goal Attempts</b>	
Career	6 (3x), at UAB (1/13/22)
Season	3 (2x), vs. Fla. National (11/10/22)
<b>3-Point Field Goals</b>	
Career	--
Season	--
<b>3-Point Field Goal Attempts</b>	
Career	1 (6x)
Season	--
<b>Free Throws Made</b>	
Career	4 vs. Ga. Southern (12/19/20)
Season	--
<b>Rebounds</b>	
Career	8 at Western Ky. (2/28/21)
Season	6 vs. Fla. National (11/10/22)
<b>Assists</b>	
Career	2 (6x)
Season	2 at North Texas (12/31/22)
<b>Blocks</b>	
Career	3 at UAB (1/13/22)
Season	1 vs. Houston Christian (11/7/22)
<b>Steals</b>	
Career	2 (4x)
Season	1 vs. Fla. College (12/29/22)

15

DARRYON PRESCOTT



Fr. | Center • 7-0  
Philadelphia, Pa.  
Math Civics & Sciences

OTHER NOTABLES

2022-23

10+ Points	-
5+ Assists	-
3+ 3PFG	-
5+ Rebounds	-

(Career/Season Highs)

<b>Points</b>	
Career	--
Season	--
<b>Field Goals</b>	
Career	--
Season	--
<b>Field Goal Attempts</b>	
Career	--
Season	--
<b>3-Point Field Goals</b>	
Career	--
Season	--
<b>3-Point Field Goal Attempts</b>	
Career	--
Season	--
<b>Free Throws Made</b>	
Career	--
Season	--
<b>Rebounds</b>	
Career	--
Season	--
<b>Assists</b>	
Career	--
Season	--
<b>Blocks</b>	
Career	--
Season	--
<b>Steals</b>	
Career	--
Season	--

Opponent	Date	GS	MIN	Total		3-Pointers		Free throws		Rebounds		PF	A	TO	BLK	STL	PTS	AVG
				FG-FGA	PCT	3FG-3FGA	PCT	FT-FTA	PCT	OFF	DEF							
Houston Christian	11/07/2022		10:05	0-3	.000	0-0	.000	0-0	.000	2	0	2	2.0	0	1	0	0	0.0
Fla. National	11/10/2022		10:40	1-3	.333	0-0	.000	0-0	.000	3	3	6	4.0	1	0	0	0	2.0
at NC State	11/15/2022		07:51	0-0	.000	0-0	.000	0-0	.000	0	0	0	2.7	1	0	1	0	0.7
Stony Brook	11/23/2022		05:42	0-0	.000	0-0	.000	0-0	.000	0	0	0	2.0	1	0	0	0	0.5
Eastern Wash.	11/27/2022		01:57	0-2	.000	0-2	.000	0-0	.000	0	0	0	1.6	0	0	0	0	0.4
at Howard	12/13/2022		02:12	0-1	.000	0-0	.000	0-0	.000	1	0	1	1.5	0	0	1	0	0.3
UIW	12/21/2022		02:09	0-0	.000	0-0	.000	0-0	.000	0	1	1	1.4	2	0	0	0	0.3
Florida Col.	12/29/2022		10:32	2-2	1.000	0-0	.000	2-2	1.000	1	1	2	1.5	1	0	1	0	1.0
at North Texas	12/31/2022		13:43	1-2	.500	0-0	.000	0-0	.000	1	1	2	1.6	4	2	3	0	1.1
Charlotte	01/05/2023		02:13	0-0	.000	0-0	.000	0-0	.000	0	0	0	1.4	2	0	0	0	1.0
at UTSA	01/21/2023		01:53	0-0	.000	0-0	.000	0-0	.000	0	0	0	1.3	0	0	1	0	0.9
Totals		0	68:57	4-13	.308	0-2	.000	2-2	1.000	8	6	14	1.3	12	3	6	2	1.0

Player Averages

Games Played	Minutes/ game	Points/ game	FG Pct	3FG Pct	FT Pct	Rebounds/ game	Assists/ game	Turnovers/ game	Assist/Turnover ratio	Steals/ game	Blocks/ game
11	6.3	0.9	30.8	0.0	100.0	1.3	0.3	0.5	0.5	0.1	0.2

CAREER STATISTICS

SEASON TEAM GP-GS MIN																	Field Goals		3-Point		F-Throws		Rebounds		PF		TO		BLK		STL		PTS		Scoring
																	FG-FGA	FG%	3FG-3FGA	3FG%	FT-FTA	FT%	OFF	DEF	TOT	AVG	PF-FO	A	TO	BLK	STL	PTS	AVG		
2019-20	FIU	6-0		37/6.1	3-4	.750	0-0	.000	1-3	.333	3	5	8	1.3	11-0	0	4	1	0	7	1.2														
2020-21	FIU	25-3	350	14.0	42-71	.592	0-0	.000	15-26	.577	32	56	88	3.5	62-2	10	29	9	6	99	4.0														
2021-22	FIU	32-0	340	10.6	28-53	.528	0-6	.000	4-15	.267	31	47	78	2.4	42-0	20	22	7	12	60	1.9														
2022-23	FIU	11-0	69	6.3	4-13	.308	0-2	.000	2-2	1.000	8	6	14	1.3	12-0	3	6	2	1	10	0.9														
TOTAL		74-3	795	10.7	77-141	.546	0-8	.000	22-46	.478	74	114	188	2.5	127-2	33	61	19	19	176	2.4														

CAREER STATISTICS





20

## AUSTIN WILLIAMS



Gr. | Guard • 6-4, 200

Roseland, N.J.

Seton Hall Prep

Hartford

## OTHER NOTABLES

2022-23

10+ Points	-
5+ Assists	-
2+ 3PGF	-
5+ Rebounds	-

## (Career/Season Highs)

## Points

Career 34 vs. Vermont (2/14/22)

Season --

## Field Goals

Career 13 vs. Vermont (2/14/22)

Season --

## Field Goal Attempts

Career 23 at Stony Brook (2/19/22)

Season --

## 3-Point Field Goals

Career 4 (3x), vs. Vermont (2/14/22)

Season --

## 3-Point Field Goal Attempts

Career 8 at Stony Brook (2/19/22)

Season --

## Free Throws Made

Career 9 vs. UMass Lowell (3/13/21)

Season --

## Rebounds

Career 15 vs. Binghamton (2/27/21)

Season --

## Assists

Career 7 (4x)

Season --

## Blocks

Career 2 (3x), vs. Vermont (2/14/22)

Season --

## Steals

Career 5 at UMBC (2/9/22)

Season --

21

## JOHN WILLIAMS JR.



Gr. | Guard • 6-4, 190

Augusta, Ga.

T.W. Josey

Glenville State

## OTHER NOTABLES

2022-23

10+ Points	6x
5+ Assists	-
3+ 3PGF	-
5+ Rebounds	-

## (Career/Season Highs)

## Points

Career 52 at Frostburg St. (2/8/21)

Season 16 vs. Rice (2/11/23)

## Field Goals

Career 19 at Frostburg St. (2/8/21)

Season 8 vs. Rice (2/11/23)

## Field Goal Attempts

Career 28 vs. Salem (WV) (2/21/22)

Season 11 vs. Rice (2/11/23)

## 3-Point Field Goals

Career 9 at Frostburg St. (2/8/21)

Season 1 (2x), vs. Eastern Wash. (11/27/22)

## 3-Point Field Goal Attempts

Career 16 at Wheeling (1/5/22)

Season 4 vs. Bryant (11/19/22)

## Free Throws Made

Career 12 vs. Notre Dame (OH) (12/1/21)

Season 4 (2x), vs. Incarnate Word (12/21/22)

## Rebounds

Career 14 at Fairmont St. (2/2/22)

Season 4 (4x), vs. Eastern Mich. (1/30/22)

## Assists

Career 14 vs. Davis &amp; Elkins (1/12/22)

Season 3 vs. Stony Brook (11/23/22)

## Blocks

Career 3 (4x)

Season 1 (3x), vs. Eastern Wash. (11/27/22)

## Steals

Career 4 (2x), at Charleston (WV) (2/23/22)

Season 2 (3x), vs. Eastern Wash. (11/27/22)

Opponent	Date	GS	MIN	FG-FGA	FG%	3FG-3FGA	3FG%	FT-FTA	FT%	Rebounds	PF	A	TO	BLK	STL	PTS	AVG				
Houston Christian	11/07/2022		24:37	5-9	.556	0-2	.000	0-0	.000	0	4	4	4	0	1	1	10	10.0			
Fla. National	11/10/2022		15:14	5-8	.625	0-3	.000	0-2	.000	1	1	2	3	0	0	2	10	10.0			
at NC State	11/15/2022		20:27	6-8	.750	0-1	.000	2-2	1.000	1	3	4	3	3	2	2	1	14.1			
Bryant	11/19/2022		12:47	1-7	.143	1-4	.250	1-2	.500	0	1	1	2	8	1	2	0	4.9			
Stony Brook	11/23/2022		18:25	1-4	.250	0-2	.000	0-0	.000	1	2	3	2	8	2	3	0	8.0			
Eastern Wash.	11/27/2022	*	27:22	4-9	.444	1-2	.500	4-4	1.000	1	3	4	3	0	2	2	2	13.8			
Eastern Mich.	11/30/2022	*	31:03	5-8	.625	0-0	.000	3-6	.500	0	4	4	3	1	0	2	13	13.9			
at FGCU	12/04/2022		15:57	1-7	.143	0-3	.000	0-0	.000	0	2	2	3	0	1	2	0	2.8			
at Howard	12/13/2022		08:24	0-3	.000	0-1	.000	0-0	.000	0	1	1	2	8	1	0	0	7.6			
at Fla. Atlantic	12/17/2022		12:54	1-4	.250	0-0	.000	0-0	.000	0	0	0	2	5	1	0	1	7.0			
UIW	12/21/2022		15:08	2-3	.667	0-1	.000	4-8	.500	0	2	2	5	1	2	1	0	8	7.7		
Florida Col.	12/29/2022		16:21	1-4	.250	0-3	.000	2-4	.500	0	1	1	2	3	0	2	1	4	6.8		
at North Texas	12/31/2022		10:52	0-3	.000	0-2	.000	1-2	.500	2	0	2	3	1	0	2	0	1	6.4		
Charlotte	01/05/2023		08:09	0-2	.000	0-1	.000	0-0	.000	0	1	1	2	2	1	0	0	1	5.9		
UAB	01/07/2023		02:40	0-1	.000	0-0	.000	0-0	.000	1	1	2	2	0	0	3	0	0	5.5		
Fla. Atlantic	01/11/2023		04:13	0-0	.000	0-0	.000	0-0	.000	0	0	0	2	1	3	0	1	0	5.2		
at Western Ky.	01/14/2023		09:15	1-5	.200	0-1	.000	0-0	.000	1	2	3	2	1	1	3	1	1	2	5.0	
North Texas	01/16/2023		05:17	0-1	.000	0-1	.000	0-0	.000	0	2	2	2	1	0	0	0	0	0	4.7	
at UTEP	01/19/2023		15:27	1-3	.333	1-2	.500	0-0	.000	0	2	2	2	1	2	0	0	0	0	3	4.6
at UTSA	01/21/2023		04:00	0-1	.000	0-1	.000	0-0	.000	0	0	2	0	1	0	0	0	0	0	0	4.4
Western Ky.	01/26/2023		05:22	0-1	.000	0-1	.000	0-0	.000	0	0	0	1	9	0	0	0	0	0	0	4.2
Middle Tenn.	01/28/2023		08:01	1-3	.333	0-1	.000	0-0	.000	0	0	0	1	8	1	0	0	1	2	4.1	
at Charlotte	02/02/2023		09:38	0-2	.000	0-1	.000	0-0	.000	0	0	0	1	7	1	0	1	0	0	0	3.9
at UAB	02/04/2023		02:42	0-1	.000	0-0	.000	0-0	.000	0	0	0	1	7	0	0	1	0	0	0	3.8
Louisiana Tech	02/09/2023		03:57	0-1	.000	0-1	.000	0-0	.000	0	0	0	1	6	0	0	0	0	0	0	3.6
Rice	02/11/2023		22:36	8-11	.727	0-2	.000	0-0	.000	0	3	3	1	7	2	1	0	0	0	0	16.4
Totals		2	330:47	43-109	.394	3-36	.083	17-30	.567	8	35	43	17	25	21	6	14	106	4.1		

## Player Averages

Games Played	Minutes/game	Points/game	FG Pct	3FG Pct	FT Pct	Rebounds/game	Assists/game	Turnovers/game	Assist/Turnover ratio	Steals/game	Blocks/game
26	12.7	4.1	39.4	8.3	56.7	1.7	0.8	1.0	0.8	0.5	0.2

## CAREER STATISTICS


		Field Goals				3-Point		F-Throws		Rebounds		PF-FO				PTS				Scoring
SEASON	TEAM	GP-GS	MIN/AVG	FG-FGA	FG%	3FG-3FGA	3FG%	FT-FTA	FT%	OFF	DEF	TOT	AVG	PF-FO	A	TO	BLK	STL	PTS	AVG
2017-18	Marist	29-2	463/16.7	68-147	.462	5-31	.161	33-58	.569	11	71	82	2.8	69-1	35	63	4	20	174	6.0
2018-19	Marist	31-1	508/16.4	55-105	.524	2-5	.400	26-53	.491	21	54	75	2.4	69-1	35	47	4	22	138	4.5
2020-21	Hart	24-24	768/32.0	125-246	.508	24-73	.329	64-93	.688	27	122	149	6.2	67-1	39	55	9	27	338	14.1
2021-22	Hart	27-27	883/32.7	163-326	.500	24-78	.308	86-139	.619	20	121	141	5.2	73-6	91	91	11	34	436	16.1
TOTAL FOR FIU		0-0	0/0.0	0-0	.000	0-0	.000	0-0	.000	0	0	0	0.0	0	0	0	0	0	0	0.0
TOTAL		111-54	2643/23.8	411-820	.501	55-187	.294	209-343	.609	79	368	447	4.0	278-9	200	256	28	103	1086	9.8

## CAREER STATISTICS

				Field Goals		3-Point		F-Throws		Rebounds			Scoring							
SEASON	TEAM	GP-GS	MIN/AVG	FG-FGA	FG%	3FG-3FGA	3FG%	FT-FTA	FT%	OFF DEF	TOT	AVG	PF-FO	A	TO	BLK	STL	PTS	AVG	
2020-21	Glen	13-13	431/33.1	135-245	.551	42-105	.400	49-66	.742	36	62	98	7.5	30-0	31	36	6	10	361	27.8
2021-22	Glen	28-28	1037/37.0	248-556	.446	66-219	.301	120-168	.714	46	196	242	8.6	73-2	110	107	29	33	682	24.4
2022-23	FIU	26-2	331/12.7	43-109	.394	3-36	.083	17-30	.567	8	35	43	1.7	25-0	21	25	6	14	106	4.1
TOTAL FOR FIU		26-2	331/12.7	43-109	.394	3-36	.083	17-30	.567	8	35	43	1.7	25-0	21	25	6	14	106	4.1
TOTAL		67-43	1799/26.8	426-910	.468	111-360	.308	186-264	.705	90	293	383	5.7	128-2	162	168	41	57	1149	17.1

23

## PETAR KRIVOKAPIC



So. | Guard • 6-4, 200  
Budva, Montenegro  
Miami Prep School

## OTHER NOTABLES

2022-23

10+ Points	5x
5+ Assists	-
2+ 3PGF	9x
5+ Rebounds	5x

## (Career/Season Highs)

## Points

Career 18 vs. North Florida (11/28/21)

Season 15 vs. Fla. College (12/29/22)

## Field Goals

Career 6 (3x), vs. Fla. College (12/29/22)

Season 6 (3x), vs. Fla. College (12/29/22)

## Field Goal Attempts

Career 12 vs. Carver (12/21/20)

Season 10 vs. Fla. College (12/29/22)

## 3-Point Field Goals

Career 5 (2x), vs. North Florida (11/28/21)

Season 4 (2x), at UTSA (1/21/23)

## 3-Point Field Goal Attempts

Career 9 vs. Carver (12/21/20)

Season 7 (4x), at UTSA (1/21/23)

## Free Throws Made

Career 5 vs. Fla. Memorial (2/1/21)

Season 2 (2x), at Howard (12/13/22)

## Rebounds

Career 9 vs. FAU (1/11/23)

Season 9 vs. FAU (1/11/23)

## Assists

Career 4 vs. St. Thomas (FL) (1/1/22)

Season 2 (2x), at Howard (12/13/22)

## Blocks

Career 1 (5x)

Season 1 vs. Fla. College (12/29/22)

## Steals

Career 2 (7x), last vs. UAB (1/7/23)

Season 2 vs. UAB (1/7/23)

24

## JADEN GRANT



So. | Guard • 5-11  
Davie, Fla.  
NSU University School

## OTHER NOTABLES

2022-23

10+ Points	-
5+ Assists	-
3+ 3PGF	-
5+ Rebounds	-

## (Career/Season Highs)

## Points

Career 4 vs. Fla. National (11/10/22)

Season 4 vs. Fla. National (11/10/22)

## Field Goals

Career 1 (2x), vs. Eastern Wash. (11/27/22)

Season 1 (2x), vs. Eastern Wash. (11/27/22)

## Field Goal Attempts

Career 2 (3x), vs. Charlotte (1/5/23)

Season 2 (3x), vs. Charlotte (1/5/23)

## 3-Point Field Goals

Career --

Season --

## 3-Point Field Goal Attempts

Career 1 vs. Eastern Wash. (11/27/22)

Season 1 vs. Eastern Wash. (11/27/22)

## Free Throws Made

Career 2 vs. Fla. National (11/10/22)

Season 2 vs. Fla. National (11/10/22)

## Rebounds

Career 3 vs. Charlotte (1/5/23)

Season 3 vs. Charlotte (1/5/23)

## Assists

Career 1 (3x), vs. Western Kentucky (1/27/23)

Season 1 (3x), vs. Western Kentucky (1/27/23)

## Blocks

Career 1 vs. Eastern Wash. (11/27/22)

Season 1 vs. Eastern Wash. (11/27/22)

## Steals

Career 1 (4x), vs. Charlotte (1/5/23)

Season 1 (4x), vs. Charlotte (1/5/23)

Opponent	Date	GS	MIN	Total		3-Pointers		Free throws		Rebounds			PF	A	TO	BLK	STL	PTS	AVG		
				FG-FGA	PCT	3FG-3FGA	PCT	FT-FTA	PCT	OFF	DEF	TOT								AVG	
Houston Christian	11/07/2022		14:11	1-3	.333	0-2	.000	0-0	.000	1	3	4	4.0	1	0	1	0	0	2	2.0	
Fla. National	11/10/2022		18:18	3-7	.429	1-5	.200	0-0	.000	0	4	4	4.0	1	2	0	0	0	7	4.5	
at NC State	11/15/2022		15:10	1-3	.333	1-3	.333	0-1	.000	1	0	1	3.0	1	1	3	0	0	3	4.0	
Bryant	11/19/2022		05:01	0-0	.000	0-0	.000	0-0	.000	1	1	2	2.8	2	0	0	0	0	0	3.0	
Stony Brook	11/23/2022		17:44	3-7	.429	3-6	.500	0-0	.000	0	2	2	2.6	2	1	0	0	0	9	4.2	
Eastern Wash.	11/27/2022		15:39	0-1	.000	0-1	.000	0-0	.000	0	4	4	2.8	2	1	0	0	0	0	3.5	
Eastern Mich.	11/30/2022		11:48	0-3	.000	0-3	.000	0-0	.000	0	1	1	2.6	2	0	1	1	0	0	3.0	
at FGCU	12/04/2022		13:11	0-1	.000	0-1	.000	2-2	1.000	0	1	1	2.4	0	0	0	0	0	2	2.9	
at Howard	12/13/2022		24:25	4-9	.444	3-7	.429	2-3	.667	2	3	5	2.7	0	2	1	0	0	13	4.0	
at Fla. Atlantic	12/17/2022		16:36	1-2	.500	0-1	.000	0-0	.000	0	3	3	2.7	1	0	2	0	0	2	3.8	
UAB	12/21/2022		29:50	5-8	.625	4-7	.571	0-0	.000	0	2	2	2.6	1	1	2	0	1	14	4.7	
Florida Col.	12/29/2022	*	29:40	6-10	.600	3-7	.429	0-1	.000	1	5	6	2.9	0	1	0	1	1	15	5.6	
at North Texas	12/31/2022		25:25	3-7	.429	2-4	.500	0-0	.000	0	1	1	2.8	0	0	0	0	0	8	5.8	
Charlotte	01/05/2023		20:35	1-3	.333	1-1	1.000	2-2	1.000	0	4	4	2.9	1	0	2	1	0	5	5.7	
UAB	01/07/2023		16:26	0-3	.000	0-2	.000	0-0	.000	0	3	3	2.9	0	1	1	0	0	0	5.3	
Fla. Atlantic	01/11/2023	*	33:21	2-6	.333	2-5	.400	2-3	.667	2	7	9	3.3	2	0	1	1	0	8	5.5	
at Western Ky.	01/14/2023	*	24:30	1-7	.143	1-5	.200	5-5	1.000	1	3	4	3.3	2	1	1	0	1	8	5.6	
North Texas	01/16/2023	*	33:06	2-5	.400	1-4	.250	3-3	1.000	1	5	6	3.4	1	0	1	0	1	8	5.8	
at UTEP	01/19/2023	*	13:59	1-4	.250	0-3	.000	1-1	1.000	1	2	3	3.4	3	0	1	0	0	3	5.6	
at UTSA	01/21/2023	*	33:29	5-9	.556	4-7	.571	0-0	.000	0	4	4	3.5	0	1	1	0	1	14	6.1	
Western Ky.	01/26/2023	*	25:42	3-8	.375	2-6	.333	0-0	.000	0	1	1	3.4	1	0	2	0	3	8	6.1	
Middle Tenn.	01/28/2023	*	19:28	2-5	.400	2-2	1.000	0-0	.000	0	1	1	3.3	1	0	0	0	0	6	6.1	
at Charlotte	02/02/2023	*	18:15	1-3	.333	1-3	.333	0-0	.000	0	2	2	3.2	3	0	0	0	0	3	6.0	
at UAB	02/04/2023	*	23:27	2-6	.333	1-4	.250	0-0	.000	1	2	3	3.2	1	0	1	0	0	5	6.0	
Louisiana Tech	02/09/2023	*	23:59	2-3	.667	2-3	.667	6-9	.667	0	2	2	3.2	2	0	0	0	1	12	6.2	
Rice	02/11/2023	*	30:28	2-4	.500	2-4	.500	2-3	.667	0	2	2	3.1	1	0	0	0	1	8	6.3	
Totals			12	553:43	51-127	.402	36-96	.375	25-33	.758	13	68	81	3.1	31	12	21	4	12	163	6.3

## Player Averages

Games Played	Minutes/ game	Points/ game	FG Pct	3FG Pct	FT Pct	Rebounds/ game	Assists/ game	Turnovers/ game	Assist/Turnover ratio	Steals/ game	Blocks/ game
26	21.3	6.3	40.2	37.5	75.8	3.1	0.5	0.8	0.6	0.5	0.2

## CAREER STATISTICS

			Field Goals		3-Point		F-Throws		Rebounds					Scoring					
SEASON TEAM	GP-GS	MIN/AVG	FG-FG	%	3FG-3FG	%	FT-FTA	%	OFF	DEF	TOT	PF-FO	A	TO	BLK	STL	PTS	AVG	
2020-21 FIU	26-1	329/12.6	32-82	.390	22-59	.373	16-22	.727	8	44	52	2.0	27-0	12	26	1	6	102	3.9
2021-22 FIU	32-0	461/14.4	45-116	.388	37-87	.425	22-24	.917	10	54	64	2.0	24-0	25	23	3	16	149	4.7
2022-23 FIU	26-12	554/21.3	51-127	.402	36-96	.375	25-33	.758	13	68	81	3.1	31-0	12	21	4	12	163	6.3
TOTAL	84-13	1343/16.0	128-325	.394	95-242	.393	63-79	.797	31	166	197	2.3	82-0	49	70	8	34	414	4.9

## CAREER STATISTICS

CAREER STATISTICS																			
SEASON/TEAM	GP-GS	MIN/AVG	Field Goals	3-Point	F-Throws	Rebounds	PF-FO	A	TO	BLK	STL	PTS	AVG						
2020-21 FIU	26-1	329/12.6	32-82	.390	22-59	.373	16-22	.727	8	44	52	2.0	27-0	12	26	1	6	102	3.9
2021-22 FIU	32-0	461/14.4	45-116	.388	37-87	.425	22-24	.917	10	54	64	2.0	24-0	25	23	3	16	149	4.7
2022-23 FIU	26-12	554/21.3	51-127	.402	36-96	.375	25-33	.758	13	68	81	3.1	31-0	12	21	4	12	163	6.3
<b>TOTAL</b>	<b>84-13</b>	<b>1343/16.0</b>	<b>128-325</b>	<b>.394</b>	<b>95-242</b>	<b>.393</b>	<b>63-79</b>	<b>.797</b>	<b>31</b>	<b>166</b>	<b>197</b>	<b>2.3</b>	<b>82-0</b>	<b>49</b>	<b>70</b>	<b>8</b>	<b>34</b>	<b>414</b>	<b>4.9</b>





25

## CAMERON WILSON



So. | Guard • 6-0

Conyers, Ga.

Rockdale County

Scotland Campus Prep

## OTHER NOTABLES

2022-23

10+ Points	-
5+ Assists	-
2+ 3PGF	-
5+ Rebounds	-

## (Career/Season Highs)

<b>Points</b>	
Career	--
Season	--
<b>Field Goals</b>	
Career	--
Season	--
<b>Field Goal Attempts</b>	
Career	1 (2x), vs. Stony Brook (11/23/22)
Season	1 (2x), vs. Stony Brook (11/23/22)
<b>3-Point Field Goals</b>	
Career	--
Season	--
<b>3-Point Field Goal Attempts</b>	
Career	--
Season	--
<b>Free Throws Made</b>	
Career	--
Season	--
<b>Rebounds</b>	
Career	1 at NC State (11/15/22)
Season	1 at NC State (11/15/22)
<b>Assists</b>	
Career	1 vs. Fla. National (11/10/22)
Season	1 vs. Fla. National (11/10/22)
<b>Blocks</b>	
Career	--
Season	--
<b>Steals</b>	
Career	1 vs. Stony Brook (11/23/22)
Season	1 vs. Stony Brook (11/23/22)

33

## MOHAMED SANOGO



So. | Forward • 6-9, 200

Pittsfield, Mass.

Putnam Science Academy

## OTHER NOTABLES

2022-23

10+ Points	6x
5+ Assists	-
2+ Blocks	9x
5+ Rebounds	9x

## (Career/Season Highs)

<b>Points</b>	
Career	23 at FGCU (12/4/22)
Season	23 at FGCU (12/4/22)
<b>Field Goals</b>	
Career	9 (2x), at UAB (2/4/23)
Season	9 (2x), at UAB (2/4/23)
<b>Field Goal Attempts</b>	
Career	11 at UAB (2/4/23)
Season	11 at UAB (2/4/23)
<b>3-Point Field Goals</b>	
Career	--
Season	--
<b>3-Point Field Goal Attempts</b>	
Career	1 vs. Eastern Wash. (11/27/22)
Season	1 vs. Eastern Wash. (11/27/22)
<b>Free Throws Made</b>	
Career	5 (2x), at FGCU (12/4/22)
Season	5 (2x), at FGCU (12/4/22)
<b>Rebounds</b>	
Career	8 at FGCU (12/4/22)
Season	8 at FGCU (12/4/22)
<b>Assists</b>	
Career	3 (2x), vs. UAB (1/7/23)
Season	3 (2x), vs. UAB (1/7/23)
<b>Blocks</b>	
Career	2 (6x), at UTSA (1/21/23)
Season	2 (6x), at UTSA (1/21/23)
<b>Steals</b>	
Career	1 (9x), vs. FAU (1/11/23)
Season	1 (4x), vs. FAU (1/11/23)

Opponent	Date	GS	MIN	Total FG-FGA	PCT	3-Pointers 3FG-3FGA	PCT	Free throws FT-FTA	PCT	Rebounds OFF DEF TOT	AVG	PF	A	TO	BLK	STL	PTS	AVG
Fla. National	11/10/2022		05:16	0-1	.000	0-0	.000	0-0	.000	0 0	0 0	0 0	1 0	0 0	0 0	0 0	0 0	0 0
at NC State	11/15/2022		03:02	0-0	.000	0-0	.000	0-0	.000	0 1	1 0.5	0 0	0 0	0 0	0 0	0 0	0 0	0 0
Stony Brook	11/23/2022		03:45	0-1	.000	0-1	.000	0-0	.000	0 0	0 0.3	1 0	0 0	0 0	0 0	1 0	0 0	0 0
at Fla. Atlantic	12/17/2022		01:01	0-0	.000	0-0	.000	0-0	.000	0 0	0 0.3	0 0	0 0	0 0	0 0	0 0	0 0	0 0
<b>Totals</b>		<b>0</b>	<b>13:04</b>	<b>0-2</b>	<b>.000</b>	<b>0-1</b>	<b>.000</b>	<b>0-0</b>	<b>.000</b>	<b>0 1</b>	<b>1 0.3</b>	<b>1 1</b>	<b>0 0</b>	<b>1 0</b>	<b>0 0</b>	<b>1 0</b>	<b>0 0</b>	<b>0 0</b>

## Player Averages

Games Played	Minutes/ game	Points/ game	FG Pct	3FG Pct	FT Pct	Rebounds/ game	Assists/ game	Turnovers/ game	Assist/Turnover ratio	Steals/ game	Blocks/ game
4	3.3	0.0	0.0	0.0	0.0	0.3	0.3	0.0	1.0	0.3	0.0

Opponent	Date	GS	MIN	Total FG-FGA	PCT	3-Pointers 3FG-3FGA	PCT	Free throws FT-FTA	PCT	Rebounds OFF DEF TOT	AVG	PF	A	TO	BLK	STL	PTS	AVG
Houston Christian	11/07/2022		11:52	2-2	1.000	0-0	.000	0-2	.000	1 0	1 1.0	3 2	1 2	1 1	4 4	0 0	4 4	0.0
Fla. National	11/10/2022		13:56	3-4	.750	0-0	.000	2-4	.500	1 3	4 2.5	2 1	2 2	0 8	6 6	0 0	8 6	0.0
at NC State	11/15/2022		18:12	4-5	.800	0-0	.000	1-5	.200	0 4	4 3.0	3 0	1 0	1 9	7 7	0 0	9 7	0.0
Bryant	11/19/2022		14:33	0-0	.000	0-0	.000	1-2	.500	1 2	3 3.0	4 1	3 0	0 1	5 5	0 0	1 5	0.0
Stony Brook	11/23/2022		15:05	0-3	.000	0-0	.000	0-0	.000	0 1	1 2.6	4 1	3 2	0 0	4 4	0 0	4 4	0.0
Eastern Wash.	11/27/2022		22:21	4-6	.667	0-1	.000	3-4	.750	0 3	3 2.7	0 0	1 0	1 0	11 5.5	0 0	11 5.5	0.0
Eastern Mich.	11/30/2022		19:33	2-2	1.000	0-0	.000	5-10	.500	2 2	4 2.9	1 0	1 1	0 9	6 6	0 0	9 6	0.0
at FGCU	12/04/2022		30:00	9-10	.900	0-0	.000	5-6	.833	5 3	8 3.5	2 1	0 2	1 23	8.1	0 0	23 8.1	0.0
at Howard	12/13/2022		15:39	2-4	.500	0-0	.000	0-0	.000	1 3	4 3.6	2 1	1 0	0 4	7 7	0 0	4 7	0.0
at Fla. Atlantic	12/17/2022		14:27	5-7	.714	0-0	.000	1-1	1.000	0 4	4 3.6	4 0	1 0	0 11	8.0	0 0	11 8.0	0.0
UIW	12/21/2022	*	27:20	2-2	1.000	0-0	.000	1-3	.333	1 2	3 3.5	3 3	0 2	1 5	7 7	0 0	5 7	0.0
Florida Col.	12/29/2022	*	21:05	0-0	.000	0-0	.000	0-2	.000	0 3	3 3.5	1 0	5 2	1 0	7 7	0 0	7 7	0.0
at North Texas	12/31/2022	*	12:08	1-1	1.000	0-0	.000	0-0	.000	1 1	2 3.4	1 0	3 1	0 2	6 7	0 0	6 7	0.0
Charlotte	01/05/2023	*	25:59	3-3	1.000	0-0	.000	3-3	1.000	0 5	5 3.5	1 0	1 0	0 9	6 9	0 0	9 6	0.0
UAB	01/07/2023	*	29:09	5-6	.833	0-0	.000	0-1	.000	1 4	5 3.6	2 3	0 2	0 10	7.1	0 0	10 7.1	0.0
Fla. Atlantic	01/11/2023	*	29:52	3-3	1.000	0-0	.000	0-0	.000	0 4	4 3.6	3 1	1 2	1 6	7 0	0 0	6 7	0.0
at Western Ky.	01/14/2023	*	26:41	5-8	.625	0-0	.000	0-0	.000	1 2	3 3.6	0 1	1 2	1 10	7.2	0 0	10 7.2	0.0
North Texas	01/16/2023	*	20:48	1-2	.500	0-0	.000	2-2	1.000	0 0	0 3.4	2 0	1 1	0 4	7 0	0 0	4 7	0.0
at UTEP	01/19/2023	*	18:36	1-1	1.000	0-0	.000	0-2	.000	0 2	2 3.3	1 0	5 1	1 2	6 7	0 0	6 7	0.0
at UTSA	01/21/2023	*	20:16	3-5	.600	0-0	.000	0-0	.000	1 6	7 3.5	2 0	0 2	0 6	6 7	0 0	6 7	0.0
Western Ky.	01/26/2023	*	21:51	4-7	.571	0-0	.000	0-0	.000	2 5	7 3.7	1 1	0 1	1 8	6 8	0 0	8 6	0.0
Middle Tenn.	01/28/2023	*	19:44	3-5	.600	0-0	.000	1-2	.500	3 3	6 3.8	4 0	1 2	2 7	6 8	0 0	7 6	0.0
at Charlotte	02/02/2023	*	18:14	2-4	.500	0-0	.000	0-0	.000	3 2	5 3.8	1 1	1 0	0 4	6 7	0 0	4 6	0.0
at UAB	02/04/2023	*	28:28	9-11	.818	0-0	.000	2-3	.667	3 4	7 4.0	1 0	1 0	0 20	7.2	0 0	20 7.2	0.0
Louisiana Tech	02/09/2023	*	23:30	5-5	1.000	0-0	.000	1-3	.333	1 3	4 4.0	1 0	3 1	0 11	7.4	0 0	11 7.4	0.0
Rice	02/11/2023	*	27:05	3-4	.750	0-0	.000	0-0	.000	0 7	7 4.1	1 1	0 2	1 6	7 3	0 0	6 7	0.0
<b>Totals</b>		<b>16</b>	<b>546:24</b>	<b>81-110</b>	<b>.736</b>	<b>0-1</b>	<b>.000</b>	<b>28-55</b>	<b>.509</b>	<b>28 78</b>	<b>106 4.1</b>	<b>50 18</b>	<b>37 30</b>	<b>12 190</b>	<b>7.3</b>	<b>0 0</b>	<b>190 7.3</b>	<b>0.0</b>

## Player Averages

Games Played	Minutes/ game	Points/ game	FG Pct	3FG Pct	FT Pct	Rebounds/ game	Assists/ game	Turnovers/ game	Assist/Turnover ratio	Steals/ game	Blocks/ game
26	21.0	7.3	73.6	0.0	50.9	4.1	0.7	1.4	0.5	0.5	1.2

## CAREER STATISTICS

SEASON	TEAM	GP	GS	MIN	AVG	Field Goals FG-FGA	FG%	3-Point 3FG-3FGA	3FG%	F-Throws FT-FTA	FT%	Rebounds OFF DEF TOT	AVG	PF-FO	A	TO	BLK	STL	PTS	AVG
2022-23	FIU	4-0		13/3.3		0-2	.000	0-1	.000	0-0	.000	0 1	1 0.3	1-0	1 0	0 0	0 0	1 0	0 0	0 0
<b>TOTAL</b>	<b>4-0</b>	<b>13/3.3</b>	<b>0-2</b>	<b>.000</b>	<b>0-1</b>	<b>.000</b>	<b>0-0</b>	<b>.000</b>	<b>0 1</b>	<b>1 0.3</b>	<b>1-0</b>	<b>1 0</b>	<b>0 0</b>	<b>1 0</b>	<b>0 0</b>	<b>1 0</b>	<b>0 0</b>	<b>1 0</b>	<b>0 0</b>	<b>0 0</b>

## CAREER STATISTICS

SEASON	TEAM	GP	GS	MIN	AVG	Field Goals FG-FGA	FG%	3-Point 3FG-3FGA	3FG%	F-Throws FT-FTA	FT%	Rebounds OFF DEF TOT	AVG	PF-FO	A	TO	BLK	STL	PTS	AVG
2021-22	FIU	24-0		161/6.7		14-21	.667	0-0	.000	1-10	.100	8 24	32 1.3	20-1	3 11	5 5	29 1.2			
2022-23	FIU	26-16		546/21.0		81-110	.736	0-1	.000	28-55	.509	28 78	106 4.1	50-0	18 37	30 12	190 7.3			
<b>TOTAL</b>	<b>50-16</b>	<b>707/14.1</b>	<b>95-131</b>	<b>.725</b>	<b>0-1</b>	<b>.000</b>	<b>29-65</b>	<b>.446</b>	<b>36 102</b>	<b>138 2.8</b>	<b>70-1</b>	<b>21 48</b>	<b>35 17</b>	<b>219 4.4</b>	<b>0 0</b>	<b>0 0</b>	<b>0 0</b>	<b>0 0</b>	<b>0 0</b>	<b>0 0</b>

44

SETH PINKNEY



Jr. | Center • 7-1, 200  
Philadelphia, Pa.  
Archbishop Wood Catholic  
Quinnipiac

OTHER NOTABLES	
	2022-23
10+ Points	1x
5+ Assists	-
2+ Blocks	12x
5+ Rebounds	3x

(Career/Season Highs)	
Points	
Career	16 vs. Manhattan (1/8/21)
Season	10 vs. Bryant (11/19/22)
Field Goals	
Career	7 vs. Manhattan (1/8/21)
Season	4 (3x), vs. Eastern Wash. (11/27/22)
Field Goal Attempts	
Career	8 vs. Manhattan (1/8/21)
Season	5 (2x), vs. Eastern Wash. (11/27/22)
3-Point Field Goals	
Career	1 vs. Canisius (2/13/21)
Season	--
3-Point Field Goal Attempts	
Career	1 (3x), vs. Western Ky. (1/22/22)
Season	--
Free Throws Made	
Career	6 at Monmouth (1/16/21)
Season	3 vs. FAU (1/11/23)
Rebounds	
Career	10 vs. Canisius (2/12/21)
Season	6 vs. Fla. National (11/10/22)
Assists	
Career	3 vs. Niagara (1/23/21)
Season	1 (2x), vs. Fla. National (11/10/22)
Blocks	
Career	7 vs. Saint Peter's (3/4/21)
Season	3 vs. Houston Christian (11/7/22)
Steals	
Career	2 vs. Saint Peter's (3/4/21)
Season	1 (5x), vs. Western Ky. (1/27/23)

Opponent	Date	GS	MIN	Total		3-Pointers		Free throws		Rebounds			PF	A	TO	BLK	STL	PTS	AVG	
				FG-FGA	PCT	3FG-3FGA	PCT	FT-FTA	PCT	OFF	DEF	TOT								
Houston Christian	11/07/2022	*	18:13	1-2	.500	0-0	.000	0-2	.000	1	2	3	3.0	0	0	0	3	0	2.0	
Fla. National	11/10/2022	*	15:30	1-1	1.000	0-0	.000	2-3	.667	2	4	6	4.5	2	1	0	0	4	3.0	
at NC State	11/15/2022	*	13:52	2-2	1.000	0-0	.000	1-2	.500	0	4	4	4.3	1	1	0	2	1	5.7	
Bryant	11/19/2022	*	24:15	4-4	1.000	0-0	.000	2-2	1.000	0	5	5	4.5	1	0	1	2	0	10.5	
Stony Brook	11/23/2022	*	19:13	4-5	.800	0-0	.000	1-1	1.000	2	3	5	4.6	0	1	0	1	1	9.6	
Eastern Wash.	11/27/2022	*	18:57	4-5	.800	0-0	.000	1-1	1.000	1	3	4	4.5	4	0	0	2	0	9.6	
Eastern Mich.	11/30/2022	*	17:45	1-1	1.000	0-0	.000	1-2	.500	1	1	2	4.1	3	0	0	0	0	3.6	
at FGCU	12/04/2022	*	07:22	1-1	1.000	0-0	.000	0-0	.000	2	1	3	4.0	1	0	0	0	0	2.5	
at Howard	12/13/2022	*	16:16	1-4	.250	0-0	.000	0-0	.000	0	3	3	3.9	4	0	2	3	0	2.5	
at Fla. Atlantic	12/17/2022	*	13:27	0-0	.000	0-0	.000	0-0	.000	0	3	3	3.8	4	0	2	2	0	4.6	
Florida Col.	12/29/2022		08:25	1-1	1.000	0-0	.000	0-0	.000	0	2	2	3.6	4	0	1	0	1	2.4	
at North Texas	12/31/2022		14:23	1-2	.500	0-0	.000	1-2	.500	2	0	2	3.5	3	0	1	1	0	3.4	
Charlotte	01/05/2023		07:45	1-2	.500	0-0	.000	0-0	.000	0	1	1	3.3	4	0	0	1	0	2.4	
UAB	01/07/2023		15:51	2-2	1.000	0-0	.000	0-0	.000	0	0	0	3.1	1	1	1	2	0	4.1	
Fla. Atlantic	01/11/2023		17:02	1-2	.500	0-0	.000	3-6	.500	1	3	4	3.1	4	0	1	2	0	5.4	
at Western Ky.	01/14/2023		12:59	1-3	.333	0-0	.000	0-0	.000	0	0	0	2.9	3	0	0	2	0	2.4	
North Texas	01/16/2023		17:28	1-1	1.000	0-0	.000	0-0	.000	0	2	2	2.9	1	0	0	3	0	2.9	
at UTEP	01/19/2023		05:40	0-1	.000	0-0	.000	0-0	.000	0	0	0	2.7	4	0	0	0	0	3.7	
at UTSA	01/21/2023		16:59	1-3	.333	0-0	.000	0-0	.000	2	1	3	2.7	1	1	0	2	0	2.6	
Western Ky.	01/26/2023		18:16	1-1	1.000	0-0	.000	0-0	.000	1	1	2	2.7	3	0	1	1	1	2.5	
Middle Tenn.	01/28/2023		13:57	1-1	1.000	0-0	.000	2-2	1.000	0	2	2	2.7	3	0	0	0	0	4.5	
at Charlotte	02/02/2023		20:29	3-3	1.000	0-0	.000	0-0	.000	0	4	4	2.7	1	2	0	0	0	6.3	
at UAB	02/04/2023		13:43	1-1	1.000	0-0	.000	0-0	.000	0	2	2	2.7	2	0	0	2	0	2.6	
Louisiana Tech	02/09/2023		18:13	0-0	.000	0-0	.000	0-1	.000	0	2	2	2.7	2	0	0	2	0	3.4	
Rice	02/11/2023		11:29	1-1	1.000	0-0	.000	0-0	.000	2	0	2	2.6	2	0	1	1	0	2.4	
Totals			10 377:28	35-49	.714	0-0	.000	14-24	.583	17	49	66	2.6	58	7	11	34	5	84	3.4

Player Averages											
Games Played	Minutes/ game	Points/ game	FG Pct	3FG Pct	FT Pct	Rebounds/ game	Assists/ game	Turnovers/ game	Assist/Turnover ratio	Steals/ game	Blocks/ game
25	15.1	3.4	71.4	0.0	58.3	2.6	0.3	0.4	0.6	0.2	1.4

CAREER STATISTICS																				
		Field Goals				3-Point		F-Throws		Rebounds				Scoring						
SEASON	TEAM	GP-GS	MIN/AVG	FG-FGA	FG%	3FG-3FGA	3FG%	FT-FTA	FT%	OFF	DEF	TOT	AVG	PF-FO	A	TO	BLK	STL	PTS	AVG
2019-20	QU	30-1	334/11.1	37-50	.740	0-0	.000	17-32	.531	27	61	88	2.9	42-0	3	15	43	2	91	3.0
2020-21	QU	22-21	508/23.1	63-80	.788	1-1	1.000	48-74	.649	30	76	106	4.8	58-3	10	15	51	12	175	8.0
2021-22	FIU	32-32	549/17.1	57-90	.633	0-2	.000	13-30	.433	39	95	134	4.2	63-1	7	22	38	9	127	4.0
2022-23	FIU	25-10	377/15.1	35-49	.714	0-0	.000	14-24	.583	17	49	66	2.6	58-0	7	11	34	5	84	3.4
TOTAL FOR FIU		57-42	926/16.2	92-139	.662	0-2	.000	27-54	.500	56	144	200	3.5	121-1	14	33	72	14	211	3.7
TOTAL		109-64	1768/16.2	192-269	.714	1-3	.333	92-160	.575	113	281	394	3.6	221-4	27	63	166	28	477	4.4



# 2022-23 COMBINED STATS



## 2022-23 FIU Men's Basketball Combined Team Statistics All games

Page 1/1  
as of Feb 15, 2023

### Game Records

Record	Overall	Home	Away	Neutral
ALL GAMES	13-13	11-5	2-8	0-0
CONFERENCE	7-8	5-3	2-5	0-0
NON-CONFERENCE	6-5	6-2	0-3	0-0

### Score by Periods

Team	1st	2nd	OT	TOT
FIU	892	956	18	1866
Opponents	897	996	19	1912

### Team Box Score

No. Player					Total		3-Point		F-Throw		Rebounds											
		GP-GS	MIN	AVG	FG-FGA	FG%	3FG-3FGA	3FG%	FT-FTA	FT%	OFF	DEF	TOT	AVG	PF	DQ	A	TO	BLK	STL	PTS	AVG
2	JONES, Denver	24-24	793:37	33.1	160-319	.502	48-131	.366	110-130	.846	20	69	89	3.7	41	1	49	76	1	46	478	19.9
4	DEAN, Arturo	26-17	757:22	29.1	129-281	.459	10-47	.213	35-62	.565	29	79	108	4.2	63	1	85	83	7	66	303	11.7
0	GUADARRAMA, Nick	24-24	615:44	25.7	65-166	.392	32-92	.348	14-22	.636	24	76	100	4.2	55	0	45	44	10	23	176	7.3
33	SANOGO, Mohamed	26-16	546:24	21.0	81-110	.736	0-1	.000	28-55	.509	28	78	106	4.1	50	0	18	37	30	12	190	7.3
1	GITTENS, Dashon	24-16	510:59	21.3	66-135	.489	15-46	.326	22-34	.647	16	41	57	2.4	56	2	34	34	6	19	169	7.0
23	KRIVOKAPIC, Petar	26-12	553:43	21.3	51-127	.402	36-96	.375	25-33	.758	13	68	81	3.1	31	0	12	21	4	12	163	6.3
3	HAWKINS, Javaunte	26-9	510:22	19.6	55-154	.357	30-98	.306	14-14	1.000	9	37	46	1.8	26	0	36	23	1	22	154	5.9
21	WILLIAMS JR., John	26-2	330:47	12.7	43-109	.394	3-36	.083	17-30	.567	8	35	43	1.7	25	0	21	25	6	14	106	4.1
44	PINKNEY, Seth	25-10	377:28	15.1	35-49	.714	0-0	.000	14-24	.583	17	49	66	2.6	58	0	7	11	34	5	84	3.4
11	BREWER, Jayden	13-0	63:56	4.9	11-21	.524	0-3	.000	4-7	.571	2	10	12	0.9	4	0	3	6	1	4	26	2.0
12	WILCOX, Dante	11-0	68:57	6.3	4-13	.308	0-2	.000	2-2	1.000	8	6	14	1.3	12	0	3	6	2	1	10	0.9
24	GRANT, Jaden	18-0	107:36	6.0	2-12	.167	0-2	.000	3-4	.750	1	15	16	0.9	8	0	4	5	1	6	7	0.4
25	WILSON, Cameron	4-0	13:04	3.3	0-2	.000	0-1	.000	0-0	.000	0	1	1	0.3	1	0	1	0	0	1	0	0.0
Team											38	47	85					13				
Total		26	5250		702-1498	.469	174-555	.314	288-417	.691	213	611	824	31.7	430	4	318	384	103	231	1866	71.8
Opponents		26	5250		681-1554	.438	231-647	.357	319-434	.735	325	655	980	37.7	399	5	364	425	80	214	1912	73.5

### Team Statistics

	FIU	OPP
<b>Scoring</b>	<b>1866</b>	<b>1912</b>
Points per game	71.8	73.5
Scoring margin	-1.8	-
<b>Field goals-att</b>	<b>702-1498</b>	<b>681-1554</b>
Field goal pct	.469	.438
<b>3 point fg-att</b>	<b>174-555</b>	<b>231-647</b>
3-point FG pct	.314	.357
3-pt FG made per game	6.7	8.9
<b>Free throws-att</b>	<b>288-417</b>	<b>319-434</b>
Free throw pct	.691	.735
F-Throws made per game	11.1	12.3
<b>Rebounds</b>	<b>824</b>	<b>980</b>
Rebounds per game	31.7	37.7
Rebounding margin	-6.0	-
<b>Assists</b>	<b>318</b>	<b>364</b>
Assists per game	12.2	14.0
<b>Turnovers</b>	<b>384</b>	<b>425</b>
Turnovers per game	14.8	16.3
Turnover margin	+1.6	-
Assist/turnover ratio	0.8	0.9
<b>Steals</b>	<b>231</b>	<b>214</b>
Steals per game	8.9	8.2
<b>Blocks</b>	<b>103</b>	<b>80</b>
Blocks per game	4.0	3.1
<b>Winning streak</b>	<b>0</b>	<b>-</b>
Home win streak	0	-
<b>Attendance</b>	<b>16756</b>	<b>35157</b>
Home games-Avg/Game	16-1047	10-3516
Neutral site-Avg/Game	-	0-0

### Team Results

Date	Opponent		Score	Att.
11/07/2022	Houston Christian	W	77-66	1104
11/10/2022	Fla. National	W	95-74	643
11/15/2022	at NC State	L	74-107	9543
11/19/2022	Bryant	L	85-91	573
11/23/2022	Stony Brook	W	83-50	676
11/27/2022	Eastern Wash.	W	90-79	456
11/30/2022	Eastern Mich.	L	68-80	1150
12/04/2022	at FGCU	L	65-74	2033
12/13/2022	at Howard	L	59-71	654
12/17/2022	at Fla. Atlantic	L	53-79	1797
12/21/2022	UIW	W	79-74	718
12/29/2022	Florida Col.	W	69-64	848
12/31/2022	at North Texas	L	57-72	2934
01/05/2023	Charlotte	W	62-60	819
01/07/2023	UAB	Wot	90-87	1152
01/11/2023	Fla. Atlantic	Lot	73-77	2244
01/14/2023	at Western Ky.	L	59-70	4743
01/16/2023	North Texas	L	57-64	1183
01/19/2023	at UTEP	L	61-81	3648
01/21/2023	at UTSA	W	77-72	1414
01/26/2023	Western Ky.	W	78-69	1417
01/28/2023	Middle Tenn.	W	82-74	1311
02/02/2023	at Charlotte	W	57-54	3073
02/04/2023	at UAB	L	72-76	5318
02/09/2023	Louisiana Tech	W	66-62	1170
02/11/2023	Rice	L	78-85	1292

# 2022-23 SEASON/CAREER STATS



## 2022-23 FIU Men's Basketball Season/Career Statistics All games

Page 1/1  
as of Feb 15, 2023

### Summary

Player	Season Statistics										Career Statistics									
	GP-GS	MIN/G	FG%	3FG%	FT%	R/G	A/G	STL	BLK	PTS/G	GP-GS	MIN/G	FG%	3FG%	FT%	R/G	A/G	STL	BLK	PTS/G
BREWER, Jayden	13-0	4.9	.524	.000	.571	0.9	0.2	4	1	2.0	13-0	4.9	.524	.000	.571	0.9	0.2	4	1	2.0
DEAN, Arturo	26-17	29.1	.459	.213	.565	4.2	3.3	66	7	11.7	26-17	29.1	.459	.213	.565	4.2	3.3	66	7	11.7
GITTENS, Dashon	24-16	21.3	.489	.326	.647	2.4	1.4	19	6	7.0	24-16	21.3	.489	.326	.647	2.4	1.4	19	6	7.0
GRANT, Jaden	18-0	6.0	.167	.000	.750	0.9	0.2	6	1	0.4	18-0	6.0	.167	.000	.750	0.9	0.2	6	1	0.4
GUADARRAMA, Nick	24-24	25.7	.392	.348	.636	4.2	1.9	23	10	7.3	120-102	29.5	.444	.349	.672	5.6	2.1	109	53	10.8
HAWKINS, Javaunte	26-9	19.6	.357	.306	1.000	1.8	1.4	22	1	5.9	84-12	17.7	.365	.336	.793	1.3	1.3	60	4	5.8
JONES, Denver	24-24	33.1	.502	.366	.846	3.7	2.0	46	1	19.9	55-31	29.6	.447	.355	.871	3.7	2.2	74	3	15.8
KRIVOKAPIC, Petar	26-12	21.3	.402	.375	.758	3.1	0.5	12	4	6.3	84-13	16.0	.394	.393	.797	2.3	0.6	34	8	4.9
PINKNEY, Seth	25-10	15.1	.714	.000	.583	2.6	0.3	5	34	3.4	109-64	16.2	.714	.333	.575	3.6	0.2	28	166	4.4
SANOGO, Mohamed	26-16	21.0	.736	.000	.509	4.1	0.7	12	30	7.3	50-16	14.1	.725	.000	.446	2.8	0.4	17	35	4.4
WILCOX, Dante	11-0	6.3	.308	.000	1.000	1.3	0.3	1	2	0.9	74-3	10.7	.546	.000	.478	2.5	0.4	19	19	2.4
WILLIAMS JR., John	26-2	12.7	.394	.083	.567	1.7	0.8	14	6	4.1	67-43	26.8	.468	.308	.705	5.7	2.4	57	41	17.1
WILSON, Cameron	4-0	3.3	.000	.000	.000	0.3	0.3	1	0	0.0	4-0	3.3	.000	.000	.000	0.3	0.3	1	0	0.0

### Scoring

Player	Season Statistics									Career Statistics								
	FG-FGA	FG%	3FG-3FGA	3FG%	FT-FTA	FT%	PTS	PTS/G		FG-FGA	FG%	3FG-3FGA	3FG%	FT-FTA	FT%	PTS	PTS/G	
BREWER, Jayden	11-21	.524	0-3	.000	4-7	.571	26	2.0		11-21	.524	0-3	.000	4-7	.571	26	2.0	
DEAN, Arturo	129-281	.459	10-47	.213	35-62	.565	303	11.7		129-281	.459	10-47	.213	35-62	.565	303	11.7	
GITTENS, Dashon	66-135	.489	15-46	.326	22-34	.647	169	7.0		66-135	.489	15-46	.326	22-34	.647	169	7.0	
GRANT, Jaden	2-12	.167	0-2	.000	3-4	.750	7	0.4		2-12	.167	0-2	.000	3-4	.750	7	0.4	
GUADARRAMA, Nick	65-166	.392	32-92	.348	14-22	.636	176	7.3		464-1046	.444	161-461	.349	205-305	.672	1294	10.8	
HAWKINS, Javaunte	55-154	.357	30-98	.306	14-14	1.000	154	5.9		172-471	.365	116-345	.336	23-29	.793	483	5.8	
JONES, Denver	160-319	.502	48-131	.366	110-130	.846	478	19.9		274-613	.447	97-273	.355	222-255	.871	867	15.8	
KRIVOKAPIC, Petar	51-127	.402	36-96	.375	25-33	.758	163	6.3		128-325	.394	95-242	.393	63-79	.797	414	4.9	
PINKNEY, Seth	35-49	.714	0-0	.000	14-24	.583	84	3.4		192-269	.714	1-3	.333	92-160	.575	477	4.4	
SANOGO, Mohamed	81-110	.736	0-1	.000	28-55	.509	190	7.3		95-131	.725	0-1	.000	29-65	.446	219	4.4	
WILCOX, Dante	4-13	.308	0-2	.000	2-2	1.000	10	0.9		77-141	.546	0-8	.000	22-46	.478	176	2.4	
WILLIAMS JR., John	43-109	.394	3-36	.083	17-30	.567	106	4.1		426-910	.468	111-360	.308	186-264	.705	1149	17.1	
WILSON, Cameron	0-2	.000	0-1	.000	0-0	.000	0	0.0		0-2	.000	0-1	.000	0-0	.000	0	0.0	

### Totals

Player	Season Statistics									Career Statistics								
	O-REB	D-REB	TOTAL	PF	FO	A	TO	A/TO		O-REB	D-REB	TOTAL	PF	FO	A	TO	A/TO	
BREWER, Jayden	2	10	12	4	0	3	6	0.5		2	10	12	4	0	3	6	0.5	
DEAN, Arturo	29	79	108	63	1	85	83	1.0		29	79	108	63	1	85	83	1.0	
GITTENS, Dashon	16	41	57	56	2	34	34	1.0		16	41	57	56	2	34	34	1.0	
GRANT, Jaden	1	15	16	8	0	4	5	0.8		1	15	16	8	0	4	5	0.8	
GUADARRAMA, Nick	24	76	100	55	0	45	44	1.0		175	502	677	290	4	257	235	1.1	
HAWKINS, Javaunte	9	37	46	26	0	36	23	1.6		17	88	105	75	0	105	78	1.3	
JONES, Denver	20	69	89	41	1	49	76	0.6		42	162	204	86	1	120	128	0.9	
KRIVOKAPIC, Petar	13	68	81	31	0	12	21	0.6		31	166	197	82	0	49	70	0.7	
PINKNEY, Seth	17	49	66	58	0	7	11	0.6		113	281	394	221	4	27	63	0.4	
SANOGO, Mohamed	28	78	106	50	0	18	37	0.5		36	102	138	70	1	21	48	0.4	
WILCOX, Dante	8	6	14	12	0	3	6	0.5		74	114	188	127	2	33	61	0.5	
WILLIAMS JR., John	8	35	43	25	0	21	25	0.8		90	293	383	128	2	162	168	1.0	
WILSON, Cameron	0	1	1	1	0	1	0	0.0		0	1	1	1	0	1	0	0.0	



## FIU GAME-BY-GAME

## FIU TEAM STATS



**2022-23 FIU Men's Basketball  
Team Game-by-Game  
All games**

Page 1/1  
as of Feb 15, 2023

Opponent	Date	Score	Total		3-Pointers		Free throws		Rebounds				PF	A	TO	BLK	STL	PTS	AVG
			FG-FGA	3PT-3FGA	FT-FTA	PT	OFF	DEF	TOT	AVG									
Houston Christian	11/07/2022	77-66	W	33-66	500	1-16	8-12	66-77	12	25	37	37.0	8	12	14	8	12	77	77.0
at North Carolina State	11/10/2022	78-70	W	36-68	529	3-18	18-26	59-72	59	11	31	42	39.0	22	13	3	9	85	86.0
at NC State	11/12/2022	74-107	L	31-58	338	1-18	27-71	71-111	15	18	33	33.0	18	12	4	7	68	68.0	
Bryant	11/19/2022	85-91	L	29-63	460	11-28	39-93	162-239	69	29	36	35.8	19	18	31	5	85	82.0	
Stony Brook	11/23/2022	83-50	W	31-64	484	14-38	368	7-1	1,000	5	33	38.362	19	23	9	13	83	82.0	
Eastern Wash.	12/01/2022	90-79	W	32-68	513	6-19	316	20-22	909	8	26	34	35.8	19	13	20	5	90	84.0
at FGCU	12/03/2022	78-69	W	31-58	497	11-28	315	15-18	65	13	26	33.0	18	12	4	7	78	78.0	
at Richmond	12/04/2022	65-74	L	26-53	442	4-22	182	9-15	600	13	23	36.533	17	9	13	3	65	69.0	
at Howard	12/13/2022	59-71	L	26-55	354	7-25	280	6-10	600	13	24	37.354	16	11	9	5	59	77.0	
at Fla. Atlantic	12/13/2022	53-79	L	21-50	420	1-9	111	10-14	714	4	22	26.345	16	4	23	2	53	74.0	
at Florida Gulf	12/21/2022	79-74	W	28-54	519	11-28	393	12-19	632	7	21	28.339	17	18	17	3	79	79.0	
at Wake Forest	12/22/2022	65-64	W	26-51	449	11-28	315	12-18	600	13	26	36.533	17	12	8	8	65	74.0	
at North Texas	12/31/2022	57-72	L	22-49	449	6-14	429	17-23	538	12	15	25.333	21	9	16	4	57	73.0	
at Charlotte	01/05/2023	62-60	W	24-51	471	4-17	235	10-12	833	3	26	29.330	14	7	8	3	7	62	72.0
UAB	01/07/2023	90-87	Wot	31-65	477	10-27	370	18-23	783	13	24	37.333	13	22	4	13	90	90.0	
at Atlantic	01/10/2023	73-77	L	28-49	415	1-12	271	11-16	762	8	26	35.334	20	11	7	5	73	73.0	
at Western Ky.	01/13/2023	59-70	L	22-52	365	6-23	261	9-14	611	13	26	36.333	18	9	9	9	59	74.0	
North Texas	01/16/2023	57-64	L	19-40	475	1-26	152-171	6-14	22	28	33.331	15	7	16	6	5	57	71.0	
at UTSA	01/19/2023	61-81	L	21-47	447	8-23	348	11-14	786	9	15	19.323	17	7	16	5	61	71.0	
at UTSA	01/21/2023	77-72	W	28-65	431	11-33	333	11-11	909	9	23	32.323	20	14	6	7	77	77.0	
at Middle Tenn.	01/25/2023	79-69	W	31-60	400	4-5	10	4-6	100	13	26	36.333	19	10	10	10	79	79.0	
at Middle Tenn.	01/28/2023	82-74	W	28-57	491	12-23	522	14-17	824	11	26	37.322	18	13	9	20	82	74.0	
at Charlotte	02/02/2023	57-54	W	24-37	489	4-15	267	7-10	700	7	23	29.320	17	10	11	0	57	71.0	
at UAB	02/04/2023	72-76	L	28-64	438	6-22	273	10-17	588	7	21	28.319	17	14	13	3	7	72	71.0
Louisiana Tech	02/09/2023	66-62	W	22-49	449	4-18	222	18-28	643	8	25	33.319	19	8	14	3	66	71.0	
01/29/2023	78-85	L	22-52	365	6-23	261	9-14	611	13	26	36.333	18	9	9	9	78	78.0		
Total	1866		702-1498	468	174-555	314	288-417	691	213	621	317	430	318	384	103	231	1866	71.0	
Total Opponents	1912		681-1454	468	174-564	357	319-434	735	325	655	337	399	364	105	204	1912	73.5		

### FIU Averages

Games Played	Points/ game	FG Pct	3FG Pct	FT Pct	Rebounds/ game	Assists/ game	Turnovers/ game	Assist/Turnover ratio	Steals/ game	Blocks/ game
26	71.8	46.9	31.4	69.1	31.7	12.2	14.8	0.8	8.9	4.0



**2022-23 FIU Men's Basketball  
Overall Team Statistics  
All games**

Page 1/1  
as of Feb 15, 2023

### Team Statistics

	FIU	OPP
<b>Scoring</b>	<b>1866</b>	<b>1912</b>
Points per game	71.8	73.5
Scoring margin	-1.8	-
<b>Field goals-att</b>	<b>702-1498</b>	<b>681-1554</b>
Field goal pct	.469	.438
<b>3 point fg-att</b>	<b>174-555</b>	<b>231-647</b>
3-point FG pct	.314	.357
3-pt FG made per game	6.7	8.9
<b>Free throws-att</b>	<b>288-417</b>	<b>319-434</b>
Free throw pct	.691	.735
F-Throws made per game	11.1	12.3
<b>Rebounds</b>	<b>824</b>	<b>980</b>
Rebounds per game	31.7	37.7
Rebounding margin	-6.0	-
<b>Assists</b>	<b>318</b>	<b>364</b>
Assists per game	12.2	14.0
<b>Turnovers</b>	<b>384</b>	<b>425</b>
Turnovers per game	14.8	16.3
Turnover margin	+1.6	-
Assist/turnover ratio	0.8	0.9
<b>Steals</b>	<b>231</b>	<b>214</b>
Steals per game	8.9	8.2
<b>Blocks</b>	<b>103</b>	<b>80</b>
Blocks per game	4.0	3.1
<b>Winning streak</b>	<b>0</b>	<b>-</b>
Home win streak	0	-
<b>Attendance</b>	<b>16756</b>	<b>35157</b>
Home games-Avg/Game	16-1047	10-3516
Neutral site-Avg/Game	-	0-0

### Score by Periods

Team	1st	2nd	OT	TOT
FIU	892	956	18	1866
Opponents	897	996	19	1912

## OPPONENT GAME-BY-GAME



**2022-23 FIU Men's Basketball  
Opponents Game-by-Game  
All games**

Page 1/1  
as of Feb 15, 2023

Opponent	Date	Score	Total			3-Pointers			Free throws			Rebounds							
			FG-GA	FT-FT	PTS	3FG-3GA	3PT-FT	PTS	OFF	DEF	TOT	AVG	PF	A	TO	BLK	PTS	AVG	
Houston Christian	11/15/2022	77-66	W	25-44	93-73	12-23	5-22	4-5	800	14	23	37	37.0	11	22	1	66	66.0	
at NC State	11/15/2022	74-107	L	39-66	513	15-23	4-5	4-17	824	14	26	40	38.0	16	21	13	107	82.3	
Bryant	11/15/2022	85-91	L	32-70	457	11-28	39-3	16-18	889	10	32	42	39.0	19	20	6	91	85.4	
Stony Brook	11/23/2022	83-50	W	15-50	300	4-27	296	12-19	632	7	27	34	38.0	8	10	2	50	50.0	
Eastern Michigan	11/23/2022	78-79	L	25-46	81-78	10-23	10-23	20-26	800	14	26	40	38.0	16	21	13	79	78.8	
at FGCU	12/04/2022	65-74	L	30-51	496	10-27	370	14-18	778	10	27	37	36.9	13	15	2	74	74.6	
at U. of Atlantic	12/12/2022	79-79	T	29-46	442	10-27	370	14-18	778	10	27	37	36.9	13	15	2	79	78.8	
at U. of Florida	12/12/2022	79-79	T	29-46	442	10-27	370	14-18	778	10	27	37	36.9	13	15	2	79	78.8	
at U. of Florida	12/12/2022	79-79	T	29-46	442	10-27	370	14-18	778	10	27	37	36.9	13	15	2	79	78.8	
Florida Col.	01/02/2023	69-64	W	25-38	362	8-22	318	14-16	786	10	21	31	36.6	13	10	11	64	64.8	
at Texas Tech	01/02/2023	62-60	W	25-38	362	8-22	318	14-16	786	10	21	31	36.6	13	10	11	60	60.4	
Charlotte	01/05/2023	62-64	W	25-38	362	8-22	318	14-16	786	10	21	31	36.6	13	10	11	64	64.8	
UAB	01/12/2023	90-87	Wt	30-50	500	14-26	250	13-16	813	12	26	38	36.7	20	21	9	87	87.2	
at Western Michigan	01/17/2023	73-77	Lt	30-50	363	39-7	13-33	394	16-20	130	14	30	34	32.2	19	18	5	77	73.3
at Western Michigan	01/17/2023	73-77	Lt	30-50	363	39-7	13-33	394	16-20	130	14	30	34	32.2	19	18	5	77	73.3
North Texas	01/16/2023	57-64	L	23-61	377	8-25	320	14-14	714	18	27	37	37.3	13	12	10	64	64.4	
at UTEP	01/16/2023	61-81	L	32-56	571	6-17	353	11-17	647	12	23	35	37.2	14	16	4	81	74.4	
at UTEP	01/16/2023	77-72	W	32-56	571	6-17	353	11-17	647	12	23	35	37.2	14	16	4	72	72.4	
Western Ky.	02/26/2023	78-69	W	25-49	424	7-22	318	12-14	857	14	22	36	37.8	11	13	17	69	74.3	
at Middle Tenn.	02/26/2023	82-74	W	26-54	481	8-24	333	14-21	667	8	21	29	37.4	20	11	6	74	74.3	
at Charlotte	02/26/2023	57-54	W	17-49	347	4-23	174	16-20	800	10	18	28	37.0	12	7	9	54	54.4	
at Louisiana Tech	02/29/2023	72-66	W	23-43	365	9-31	260	7-13	538	19	27	46	37.7	22	11	2	66	66.3	
Louisiana Tech	02/29/2023	66-62	W	23-43	365	9-31	260	7-13	538	19	27	46	37.7	22	11	2	62	62.3	
Total	02/11/2023	78-85	L	30-61	492	14-32	438	11-18	611	11	26	37	37.7	13	20	2	85	85.3	
at NC State	12/12/2022	79-79	T	29-46	442	10-27	370	14-18	778	10	27	37	36.9	13	15	2	79	78.8	
at U. of Florida	12/12/2022	79-79	T	29-46	442	10-27	370	14-18	778	10	27	37	36.9	13	15	2	79	78.8	
at U. of Florida	12/12/2022	79-79	T	29-46	442	10-27	370	14-18	778	10	27	37	36.9	13	15	2	79	78.8	
at U. of Florida	12/12/2022	79-79	T	29-46	442	10-27	370	14-18	778	10	27	37	36.9	13	15	2	79	78.8	
at U. of Florida	12/12/2022	79-79	T	29-46	442	10-27	370	14-18	778	10	27	37	36.9	13	15	2	79	78.8	
at U. of Florida	12/12/2022	79-79	T	29-46	442	10-27	370	14-18	778	10	27	37	36.9	13	15	2	79	78.8	
at U. of Florida	12/12/2022	79-79	T	29-46	442	10-27	370	14-18	778	10	27	37	36.9	13	15	2	79	78.8	
at U. of Florida	12/12/2022	79-79	T	29-46	442	10-27	370	14-18	778	10	27	37	36.9	13	15	2	79	78.8	
at U. of Florida	12/12/2022	79-79	T	29-46	442	10-27	370	14-18	778	10	27	37	36.9	13	15	2	79	78.8	
at U. of Florida	12/12/2022	79-79	T	29-46	442	10-27	370	14-18	778	10	27	37	36.9	13	15	2	79	78.8	
at U. of Florida	12/12/2022	79-79	T	29-46	442	10-27	370	14-18	778	10	27	37	36.9	13	15	2	79	78.8	
at U. of Florida	12/12/2022	79-79	T	29-46	442	10-27	370	14-18	778	10	27	37	36.9	13	15	2	79	78.8	
at U. of Florida	12/12/2022	79-79	T	29-46	442	10-27	370	14-18	778	10	27	37	36.9	13	15	2	79	78.8	
at U. of Florida	12/12/2022	79-79	T	29-46	442	10-27	370	14-18	778	10	27	37	36.9	13	15	2	79	78.8	
at U. of Florida	12/12/2022	79-79	T	29-46	442	10-27	370	14-18	778	10	27	37	36.9	13	15	2	79	78.8	
at U. of Florida	12/12/2022	79-79	T	29-46	442	10-27	370	14-18	778	10	27	37	36.9	13	15	2	79	78.8	
at U. of Florida	12/12/2022	79-79	T	29-46	442	10-27	370	14-18	778	10	27	37	36.9	13	15	2	79	78.8	
at U. of Florida	12/12/2022	79-79	T	29-46	442	10-27	370	14-18	778	10	27	37	36.9	13	15	2	79	78.8	
at U. of Florida	12/12/2022	79-79	T	29-46	442	10-27	370	14-18	778	10	27	37	36.9	13	15	2	79	78.8	
at U. of Florida	12/12/2022	79-79	T	29-46	442	10-27	370	14-18	778	10	27	37	36.9	13	15	2	79	78.8	
at U. of Florida	12/12/2022	79-79	T	29-46	442	10-27	370	14-18	778	10	27	37	36.9	13	15	2	79	78.8	
at U. of Florida	12/12/2022	79-79	T	29-46	442	10-27	370	14-18	778	10	27	37	36.9	13	15	2	79	78.8	
at U. of Florida	12/12/2022	79-79	T	29-46	442	10-27	370	14-18	778	10	27	37	36.9	13	15	2	79	78.8	
at U. of Florida	12/12/2022	79-79	T	29-46	442	10-27	370	14-18	778	10	27	37	36.9	13	15	2	79	78.8	
at U. of Florida	12/12/2022	79-79	T	29-46	442	10-27	370	14-18	778	10	27	37	36.9	13	15	2	79	78.8	
at U. of Florida	12/12/2022	79-79	T	29-46	442	10-27	370	14-18	778	10	27	37	36.9	13	15	2	79	78.8	
at U. of Florida	12/12/2022	79-79	T	29-46	442	10-27	370	14-18	778	10	27	37	36.9	13	15	2	79	78.8	
at U. of Florida	12/12/2022	79-79	T	29-46	442	10-27	370	14-18	778	10	27	37	36.9	13	15	2	79	78.8	
at U. of Florida	12/12/2022	79-79	T	29-46	442	10-27	370	14-18	778	10	27	37	36.9	13	15	2	79	78.8	
at U. of Florida	12/12/2022	79-79	T	29-46	442	10-27	370	14-18	778	10	27	37	36.9	13	15	2	79	78.8	
at U. of Florida	12/12/2022	79-79	T	29-46	442	10-27	370	14-18	778	10	27	37	36.9	13	15	2	79	78.8	
at U. of Florida	12/12/2022	79-79	T	29-46	442	10-27	370	14-18	778	10	27	37	36.9	13	15	2	79	78.8	
at U. of Florida	12/12/2022	79-79	T	29-46	442	10-27	370	14-18	778	10	27	37	36.9	13	15	2	79	78.8	
at U. of Florida	12/12/2022	79-79	T	29-46	442	10-27	370	14-18	778	10	27	37	36.9	13	15	2	79	78.8	
at U. of Florida	12/12/2022	79-79	T	29-46	442	10-27	370	14-18	778	10	27	37	36.9	13	15	2	79	78.8	
at U. of Florida	12/12/2022	79-79	T	29-46	442	10-27	370	14-18	778	10	27	37	36.9	13	15	2	79	78.8	
at U. of Florida	12/12/2022	79-79	T	29-46	442	10-27	370	14-18	778	10	27	37	36.9	13	15	2	79	78.8	
at U. of Florida	12/12/2022	79-79	T	29-46	442	10-27	370	14-18	778	10	27	37	36.9	13	15	2	79	78.8	
at U. of Florida	12/12/2022	79-79	T	29-46	442	10-27	370	14-18	778	10	27	37	36.9	13	15	2	79	78.8	
at U. of Florida	12/12/2022	79-79	T	29-46	442	10-27	370	14-18	778	10	27	37	36.9	13	15	2	79	78.8	
at U. of Florida	12/12/2022	79-79	T	29-46	442	10-27	370	14-18	778	10	27	37	36.9	13	15	2	79	78.8	
at U. of Florida	12/12/2022	79-79	T	29-46	442	10-27	370	14-18	778	10	27	37	36.9	13	15	2	79	78.8	
at U. of Florida	12/12/2022	79-79	T	29-46	442	10-27	370	14-18	778	10	27	37	36.9	13	15	2	79	78.8	
at U. of Florida	12/12/2022	79-79	T	29-46	442	10-27	370	14-18	778	10	27	37	36.9	13	15	2	79	78.8	
at U. of Florida	12/12/2022	79-79	T	29-46	442	10-27	370	14-18	778	10	27	37	36.9	13	15	2	79	78.8	
at U. of Florida	12/12/2022	79-79	T	29-46	442	10-27	370	14-18	778	10	27	37	36.9	13	15	2	79	78.8	
at U. of Florida	12/12/2022	79-79	T	29-46	442	10-27	370	14-18	778	10	27	37	36.9	13	15	2	79	78.8	
at U. of Florida	12/12/2022	79-79	T	29-46	442	10-27	370	14-18	778	10	27	37	36.9	13	15	2	79	78.8	
at U. of Florida	12/12/2022	79-79	T	29-46	442	10-27	370	14-18	778	10	27	37	36.9	13	15	2	79	78.8	
at U. of Florida	12/12/2022	79-79	T	29-46	442	10-27	370	14-18	778	10	27	37	36.9	13	15	2	79	78.8	
at U. of Florida	12/12/2022	79-79	T	29-46	442	10-27	370	14-18</											

### Opponents Averages

Games Played	Points/game	FG Pct	3FG Pct	FT Pct	Rebounds/game	Assists/game	Turnovers/game	Assist/Turnover ratio	Steals/game	Blocks/game
26	73.5	43.8	35.7	73.5	37.7	14.0	16.3	0.9	8.2	3.1



**2022-23 FIU Men's Basketball  
Season Schedule/Results & Leaders  
All games**

Page 1/2  
as of Feb 15, 2023

### Game Records

Record	Overall	Home	Away	Neutral
ALL GAMES	13-13	11-5	2-8	0-0
CONFERENCE	7-8	5-3	2-5	0-0
NON-CONFERENCE	6-5	6-2	0-3	0-0

### Team Results

Date	Opponent		Score	Att.	High Points	High Rebounds
11/07/2022	Houston Christian	W	77-66	1104	(23) JONES, Denver	(6) DEAN, Arturo
11/10/2022	Fla. National	W	95-74	643	(15) HAWKINS, javaunte	(7) GUADARRAMA, Nick
11/15/2022	at NC State	L	74-107	9543	(19) JONES, Denver	(4) PINKNEY, Seth
						(4) WILLIAMS JR., John
						(4) SANOGO, Mohamed
						(4) DEAN, Arturo
11/19/2022	Bryant	L	85-91	573	(22) JONES, Denver	(6) JONES, Denver
11/23/2022	Stony Brook	W	83-50	676	(26) JONES, Denver	(6) GUADARRAMA, Nick
11/27/2022	Eastern Wash.	W	90-79	456	(17) DEAN, Arturo	(6) JONES, Denver
11/30/2022	Eastern Mich.	L	68-80	1150	(14) DEAN, Arturo	(6) GUADARRAMA, Nick
					(14) GITTENS, Dashon	
12/04/2022	at FGCU	L	65-74	2033	(23) SANOGO, Mohamed	(8) SANOGO, Mohamed
12/13/2022	at Howard	L	59-71	654	(21) JONES, Denver	(6) DEAN, Arturo
12/17/2022	at Fla. Atlantic	L	53-79	1797	(12) JONES, Denver	(4) GUADARRAMA, Nick
						(4) SANOGO, Mohamed
12/21/2022	UIW	W	79-74	718	(20) JONES, Denver	(4) JONES, Denver
12/29/2022	Florida Col.	W	69-64	848	(15) KRIVOKAPIC, Petar	(7) GUADARRAMA, Nick
					(15) GITTENS, Dashon	
12/31/2022	at North Texas	L	57-72	2934	(24) JONES, Denver	(5) GUADARRAMA, Nick
						(5) DEAN, Arturo
01/05/2023	Charlotte	W	62-60	819	(20) JONES, Denver	(8) JONES, Denver
01/07/2023	UAB	Wot	90-87	1152	(29) JONES, Denver	(6) GITTENS, Dashon
01/11/2023	Fla. Atlantic	Lot	73-77	2244	(25) JONES, Denver	(9) KRIVOKAPIC, Petar
01/14/2023	at Western Ky.	L	59-70	4743	(18) DEAN, Arturo	(9) DEAN, Arturo
01/16/2023	North Texas	L	57-64	1183	(19) JONES, Denver	(6) KRIVOKAPIC, Petar
						(6) DEAN, Arturo
01/19/2023	at UTEP	L	61-81	3648	(18) JONES, Denver	(3) KRIVOKAPIC, Petar
						(3) DEAN, Arturo
01/21/2023	at UTSA	W	77-72	1414	(27) JONES, Denver	(7) SANOGO, Mohamed
01/26/2023	Western Ky.	W	78-69	1417	(17) JONES, Denver	(7) SANOGO, Mohamed
01/28/2023	Middle Tenn.	W	82-74	1311	(21) JONES, Denver	(7) JONES, Denver
02/02/2023	at Charlotte	W	57-54	3073	(22) JONES, Denver	(5) GUADARRAMA, Nick
						(5) SANOGO, Mohamed
02/04/2023	at UAB	L	72-76	5318	(22) JONES, Denver	(7) SANOGO, Mohamed
02/09/2023	Louisiana Tech	W	66-62	1170	(21) JONES, Denver	(8) GUADARRAMA, Nick
02/11/2023	Rice	L	78-85	1292	(27) JONES, Denver	(7) SANOGO, Mohamed

### Attendance Summary

	Games	Attend	Avg/Game
--	-------	--------	----------



## FIU GAME HIGHS

POINTS	95	Fla. National (11/10/2022)
	90	UAB (01/07/2023)
	90	Eastern Wash. (11/27/2022)
	85	Bryant (11/19/2022)
	83	Stony Brook (11/23/2022)
FIELD GOALS MADE	36	Fla. National (11/10/2022)
	33	Rice (02/11/2023)
	33	Houston Christian (11/07/2022)
FIELD GOAL ATTEMPTS	68	Fla. National (11/10/2022)
	66	Houston Christian (11/07/2022)
FIELD GOAL PERCENTAGE	.552 (32-58)	Eastern Wash. (11/27/2022)
	.541 (33-61)	Rice (02/11/2023)
3 PT FG MADE	14	Stony Brook (11/23/2022)
	12	Middle Tenn. (01/28/2023)
3 PT FG ATTEMPTS	38	Stony Brook (11/23/2022)
	33	at UTSA (01/21/2023)
3 PT FG PERCENTAGE	.522 (12-23)	Middle Tenn. (01/28/2023)
	.429 (6-14)	at North Texas (12/31/2022)
FREE THROWS MADE	20	Eastern Wash. (11/27/2022)
	18	Louisiana Tech (02/09/2023)
	18	UAB (01/07/2023)
FREE THROW ATTEMPTS	28	Louisiana Tech (02/09/2023)
	24	Eastern Mich. (11/30/2022)
FREE THROW PERCENTAGE	1.000 (7-7)	Stony Brook (11/23/2022)
	.909 (20-22)	Eastern Wash. (11/27/2022)
	.909 (10-11)	at UTSA (01/21/2023)
REBOUNDS	42	Fla. National (11/10/2022)
	38	Stony Brook (11/23/2022)
ASSISTS	23	Stony Brook (11/23/2022)
	22	Fla. National (11/10/2022)
STEALS	14	at UAB (02/04/2023)
	13	at Western Ky. (01/14/2023)
	13	UAB (01/07/2023)
	13	Stony Brook (11/23/2022)
BLOCKED SHOTS	8	Houston Christian (11/07/2022)
	7	at UTSA (01/21/2023)
	7	Fla. Atlantic (01/11/2023)
TURNOVERS	23	at Fla. Atlantic (12/17/2022)
	22	UAB (01/07/2023)
	22	at NC State (11/15/2022)
FOULS	21	at North Texas (12/31/2022)
	20	at UTSA (01/21/2023)
	20	Fla. Atlantic (01/11/2023)

## FIU GAME LOWS

POINTS	53	at Fla. Atlantic (12/17/2022)
	57	at Charlotte (02/02/2023)
	57	North Texas (01/16/2023)
	57	at North Texas (12/31/2022)
	59	at Western Ky. (01/14/2023)
	59	at Howard (12/13/2022)
FIELD GOALS MADE	19	North Texas (01/16/2023)
	21	at UTEP (01/19/2023)
	21	at Fla. Atlantic (12/17/2022)
FIELD GOAL ATTEMPTS	40	North Texas (01/16/2023)
	47	at Charlotte (02/02/2023)
	47	at UTEP (01/19/2023)
FIELD GOAL PERCENTAGE	.354 (23-65)	at Howard (12/13/2022)
	.355 (22-62)	at Western Ky. (01/14/2023)
3 PT FG MADE	1	at Fla. Atlantic (12/17/2022)
	1	Eastern Mich. (11/30/2022)
3 PT FG ATTEMPTS	9	at Fla. Atlantic (12/17/2022)
	14	at North Texas (12/31/2022)
3 PT FG PERCENTAGE	.067 (1-15)	Eastern Mich. (11/30/2022)
	.111 (1-9)	at Fla. Atlantic (12/17/2022)
FREE THROWS MADE	4	Western Ky. (01/26/2023)
	6	at Howard (12/13/2022)
FREE THROW ATTEMPTS	5	Western Ky. (01/26/2023)
	7	Stony Brook (11/23/2022)
FREE THROW PERCENTAGE	.458 (11-24)	Eastern Mich. (11/30/2022)
	.467 (7-15)	at NC State (11/15/2022)
REBOUNDS	19	at UTEP (01/19/2023)
	25	Western Ky. (01/26/2023)
	25	at North Texas (12/31/2022)
ASSISTS	4	at Fla. Atlantic (12/17/2022)
	7	at UTEP (01/19/2023)
	7	North Texas (01/16/2023)
	7	Charlotte (01/05/2023)
STEALS	3	North Texas (01/16/2023)
	3	at North Texas (12/31/2022)
BLOCKED SHOTS	0	at Charlotte (02/02/2023)
	2	Middle Tenn. (01/28/2023)
	2	at Fla. Atlantic (12/17/2022)
TURNOVERS	6	at UTSA (01/21/2023)
	7	Rice (02/11/2023)
FOULS	8	Houston Christian (11/07/2022)
	12	Eastern Mich. (11/30/2022)

## OPPONENT GAME HIGHS

POINTS	107	at NC State (11/15/2022)
	91	Bryant (11/19/2022)
	87	UAB (01/07/2023)
	85	Rice (02/11/2023)
	81	at UTEP (01/19/2023)
FIELD GOALS MADE	39	at NC State (11/15/2022)
	35	UAB (01/07/2023)
FIELD GOAL ATTEMPTS	76	at NC State (11/15/2022)
	70	UAB (01/07/2023)
	70	Bryant (11/19/2022)
FIELD GOAL PERCENTAGE	.571 (32-56)	at UTEP (01/19/2023)
	.513 (39-76)	at NC State (11/15/2022)
3 PT FG MADE	15	at NC State (11/15/2022)
	14	Rice (02/11/2023)
3 PT FG ATTEMPTS	33	Fla. Atlantic (01/11/2023)
	33	at NC State (11/15/2022)
3 PT FG PERCENTAGE	.524 (11-21)	at North Texas (12/31/2022)
	.522 (12-23)	Houston Christian (11/07/2022)
FREE THROWS MADE	16	at Charlotte (02/02/2023)
	16	Bryant (11/19/2022)
FREE THROW ATTEMPTS	21	Middle Tenn. (01/28/2023)
	21	Florida Col. (12/29/2022)
FREE THROW PERCENTAGE	.889 (16-18)	Bryant (11/19/2022)
	.875 (14-16)	at Fla. Atlantic (12/17/2022)
REBOUNDS	52	at UTSA (01/21/2023)
	46	Louisiana Tech (02/09/2023)
	46	at UAB (02/04/2023)
ASSISTS	21	UAB (01/07/2023)
	21	at NC State (11/15/2022)
STEALS	17	at NC State (11/15/2022)
	13	Middle Tenn. (01/28/2023)
BLOCKED SHOTS	9	at Western Ky. (01/14/2023)
	6	North Texas (01/16/2023)
	6	at Howard (12/13/2022)
	6	at FGCU (12/04/2022)
	6	Bryant (11/19/2022)
TURNOVERS	23	Louisiana Tech (02/09/2023)
	22	at UAB (02/04/2023)
	22	Houston Christian (11/07/2022)
FOULS	22	Louisiana Tech (02/09/2023)
	20	Middle Tenn. (01/28/2023)
	20	UAB (01/07/2023)
	20	Eastern Wash. (11/27/2022)

## OPPONENT GAME LOWS

POINTS	50	Stony Brook (11/23/2022)
	54	at Charlotte (02/02/2023)
	60	Charlotte (01/05/2023)
	62	Louisiana Tech (02/09/2023)
	64	North Texas (01/16/2023)
	64	Florida Col. (12/29/2022)
FIELD GOALS MADE	15	Stony Brook (11/23/2022)
	17	at Charlotte (02/02/2023)
FIELD GOAL ATTEMPTS	46	at North Texas (12/31/2022)
	49	at Charlotte (02/02/2023)
	49	at Western Ky. (01/14/2023)
FIELD GOAL PERCENTAGE	.300 (15-50)	Stony Brook (11/23/2022)
	.347 (17-49)	at Charlotte (02/02/2023)
3 PT FG MADE	4	at Charlotte (02/02/2023)
	4	UAB (01/07/2023)
3 PT FG ATTEMPTS	16	at UAB (02/04/2023)
	16	UAB (01/07/2023)
3 PT FG PERCENTAGE	.174 (4-23)	at Charlotte (02/02/2023)
	.241 (7-29)	at Fla. Atlantic (12/17/2022)
FREE THROWS MADE	4	Houston Christian (11/07/2022)
	7	Louisiana Tech (02/09/2023)
FREE THROW ATTEMPTS	5	Houston Christian (11/07/2022)
	13	Louisiana Tech (02/09/2023)
FREE THROW PERCENTAGE	.538 (7-13)	Louisiana Tech (02/09/2023)
	.556 (10-18)	Eastern Wash. (11/27/2022)
REBOUNDS	28	at Charlotte (02/02/2023)
	29	Middle Tenn. (01/28/2023)
ASSISTS	7	at Charlotte (02/02/2023)
	10	Charlotte (01/05/2023)
	10	Florida Col. (12/29/2022)
	10	Stony Brook (11/23/2022)
STEALS	1	Charlotte (01/05/2023)
	3	Stony Brook (11/23/2022)
BLOCKED SHOTS	0	at UTEP (01/19/2023)
	0	Florida Col. (12/29/2022)
TURNOVERS	9	at Charlotte (02/02/2023)
	10	Rice (02/11/2023)
	10	North Texas (01/16/2023)
FOULS	8	Stony Brook (11/23/2022)
	10	at Howard (12/13/2022)



## INDIVIDUAL GAME HIGHS

<b>POINTS</b>	29	Denver Jones vs UAB (01/07/2023)
	27	Denver Jones vs Rice (02/11/2023)
	27	Denver Jones at UTSA (01/21/2023)
	26	Denver Jones vs Stony Brook (11/23/2022)
	25	Denver Jones vs Fla. Atlantic (01/11/2023)
<b>FIELD GOALS MADE</b>	10	Denver Jones vs Rice (02/11/2023)
	10	Denver Jones vs Stony Brook (11/23/2022)
<b>FIELD GOAL ATTEMPTS</b>	18	Denver Jones at UTSA (01/21/2023)
	18	Denver Jones vs North Texas (01/16/2023)
	18	Denver Jones vs Fla. Atlantic (01/11/2023)
	18	Denver Jones vs UAB (01/07/2023)
<b>FIELD GOAL PERCENTAGE (min 5 made)</b>	1.000 (5-5)	Mohamed Sanogo vs Louisiana Tech (02/09/2023)
	.900 (9-10)	Mohamed Sanogo at FGCU (12/04/2022)
<b>3 PT FG MADE</b>	5	Nick Guadarrama vs UAB (01/07/2023)
	5	Javaunte Hawkins vs Fla. National (11/10/2022)
<b>3 PT FG ATTEMPTS</b>	11	Denver Jones at UTSA (01/21/2023)
	10	Javaunte Hawkins vs Fla. National (11/10/2022)
<b>3 PT FG PERCENTAGE (min 2 made)</b>	1.000 (2-2)	Petar Krivokapic vs Middle Tenn. (01/28/2023)
	1.000 (2-2)	Arturo Dean vs Fla. National (11/10/2022)
<b>FREE THROWS MADE</b>	11	Denver Jones vs UAB (01/07/2023)
	9	Denver Jones at UTSA (01/21/2023)
<b>FREE THROW ATTEMPTS</b>	11	Denver Jones vs Louisiana Tech (02/09/2023)
	11	Denver Jones vs UAB (01/07/2023)
<b>FREE THROW PERCENTAGE (min 3 made)</b>	1.000 (11-11)	Denver Jones vs UAB (01/07/2023)
	1.000 (9-9)	Denver Jones at UTSA (01/21/2023)
	1.000 (8-8)	Denver Jones vs Houston Christian (11/07/2022)
	1.000 (7-7)	Denver Jones vs UIW (12/21/2022)
	1.000 (7-7)	Denver Jones vs Eastern Wash. (11/27/2022)
	1.000 (6-6)	Denver Jones vs Rice (02/11/2023)
	1.000 (6-6)	Denver Jones vs Middle Tenn. (01/28/2023)
	1.000 (5-5)	Petar Krivokapic at Western Ky. (01/14/2023)
	1.000 (4-4)	Denver Jones at UTEP (01/19/2023)
	1.000 (4-4)	John Williams Jr. vs Eastern Wash. (11/27/2022)
	1.000 (4-4)	Arturo Dean vs Stony Brook (11/23/2022)
	1.000 (3-3)	Dashon Gittens at UTEP (01/19/2023)
	1.000 (3-3)	Nick Guadarrama vs North Texas (01/16/2023)
	1.000 (3-3)	Petar Krivokapic vs North Texas (01/16/2023)
	1.000 (3-3)	Mohamed Sanogo vs Charlotte (01/05/2023)
	1.000 (3-3)	Dashon Gittens vs Florida Col. (12/29/2022)
	1.000 (3-3)	Arturo Dean vs Eastern Wash. (11/27/2022)
	1.000 (3-3)	Javaunte Hawkins vs Bryant (11/19/2022)
<b>REBOUNDS</b>	9	Arturo Dean at Western Ky. (01/14/2023)
	9	Petar Krivokapic vs Fla. Atlantic (01/11/2023)
	9	Nick Guadarrama vs Stony Brook (11/23/2022)
<b>ASSISTS</b>	7	Arturo Dean vs Middle Tenn. (01/28/2023)
	6	Arturo Dean at UAB (02/04/2023)
	6	Arturo Dean vs Western Ky. (01/26/2023)
	6	Arturo Dean at UTSA (01/21/2023)
	6	Denver Jones vs Eastern Wash. (11/27/2022)
<b>STEALS</b>	5	Arturo Dean vs Louisiana Tech (02/09/2023)
	5	Arturo Dean at Western Ky. (01/14/2023)
	5	Arturo Dean vs Houston Christian (11/07/2022)
<b>BLOCKED SHOTS</b>	3	Seth Pinkney vs North Texas (01/16/2023)
	3	Seth Pinkney at Howard (12/13/2022)
	3	Seth Pinkney vs Houston Christian (11/07/2022)

## INDIVIDUAL OPPONENT GAME HIGHS

<b>POINTS</b>	34	Gabriel Casillas vs Fla. National (11/10/2022)
	28	Quincy Olivari vs Rice (02/11/2023)
	28	Brycen Long vs Houston Christian (11/07/2022)
	27	Brice Williams at Charlotte (02/02/2023)
	26	Emoni Bates vs Eastern Mich. (11/30/2022)
	26	Jarkel Joiner at NC State (11/15/2022)
	26	Casey Morsell at NC State (11/15/2022)
<b>FIELD GOALS MADE</b>	11	Noah Farrakhan vs Eastern Mich. (11/30/2022)
	11	Gabriel Casillas vs Fla. National (11/10/2022)
<b>FIELD GOAL ATTEMPTS</b>	23	Gabriel Casillas vs Fla. National (11/10/2022)
	19	Quincy Olivari vs Rice (02/11/2023)
<b>FIELD GOAL PERCENTAGE (min 5 made)</b>	1.000 (6-6)	Otis Frazier III at UTEP (01/19/2023)
	.857 (6-7)	Jamarion Sharp vs Western Ky. (01/26/2023)
<b>3 PT FG MADE</b>	8	Brycen Long vs Houston Christian (11/07/2022)
	6	Quincy Olivari vs Rice (02/11/2023)
	6	Jarkel Joiner at NC State (11/15/2022)
	6	Casey Morsell at NC State (11/15/2022)
<b>3 PT FG ATTEMPTS</b>	14	Gabriel Casillas vs Fla. National (11/10/2022)
	13	Kaleb Stewart vs Louisiana Tech (02/09/2023)
<b>3 PT FG PERCENTAGE (min 2 made)</b>	1.000 (3-3)	Ledarius Brewer at UAB (02/04/2023)
	1.000 (2-2)	Jon Dos Anjos at UTEP (01/19/2023)
	1.000 (2-2)	Dayvion McKnight at Western Ky. (01/14/2023)
	1.000 (2-2)	Dylan Hayman vs UIW (12/21/2022)
	1.000 (2-2)	LJ Thomas at NC State (11/15/2022)
<b>FREE THROWS MADE</b>	8	Zach Anderson at FGCU (12/04/2022)
	7	Brice Williams at Charlotte (02/02/2023)
	7	Lu'cye Patterson at Charlotte (02/02/2023)
	7	Eric Gaines vs UAB (01/07/2023)
	7	Rubin Jones at North Texas (12/31/2022)
	7	Emoni Bates vs Eastern Mich. (11/30/2022)
	7	Gabriel Casillas vs Fla. National (11/10/2022)
<b>FREE THROW ATTEMPTS</b>	9	Eric Gaines vs UAB (01/07/2023)
	9	Zach Anderson at FGCU (12/04/2022)
<b>FREE THROW PERCENTAGE (min 3 made)</b>	1.000 (7-7)	Brice Williams at Charlotte (02/02/2023)
	1.000 (7-7)	Rubin Jones at North Texas (12/31/2022)
	1.000 (6-6)	Eli Lawrence vs Middle Tenn. (01/28/2023)
	1.000 (4-4)	KJ Buffen at UAB (02/04/2023)
	1.000 (4-4)	Shamar Givance at UTEP (01/19/2023)
	1.000 (4-4)	Kai Huntberry vs North Texas (01/16/2023)
	1.000 (4-4)	Luke Frampton at Western Ky. (01/14/2023)
	1.000 (4-4)	Michael Forrest vs Fla. Atlantic (01/11/2023)
	1.000 (4-4)	Jonathan Cisse vs UIW (12/21/2022)
	1.000 (4-4)	Giancarlo Rosado at Fla. Atlantic (12/17/2022)
	1.000 (4-4)	Shy Odom at Howard (12/13/2022)
	1.000 (4-4)	Isaiah Thompson at FGCU (12/04/2022)
	1.000 (4-4)	Sheriff Gross-Bullock vs Bryant (11/19/2022)
	1.000 (3-3)	Javian Davis at UAB (02/04/2023)
	1.000 (3-3)	Dayvion McKnight vs Western Ky. (01/26/2023)
	1.000 (3-3)	Fallou Diagne at Western Ky. (01/14/2023)
	1.000 (3-3)	Johnell Davis vs Fla. Atlantic (01/11/2023)
	1.000 (3-3)	Taylor Perry at North Texas (12/31/2022)
	1.000 (3-3)	Calvin Finch Jr. vs Florida Col. (12/29/2022)
	1.000 (3-3)	Benjamin Griscti vs UIW (12/21/2022)

## EXTENDED SEASON BOX SCORE



### 2022-23 FIU Men's Basketball Extended Season Box Score All games

Page 1/1  
as of Feb 15, 2023

#### Game Records

Record	Overall	Home	Away	Neutral
ALL GAMES	13-13	11-5	2-8	0-0
CONFERENCE	7-8	5-3	2-5	0-0
NON-CONFERENCE	6-5	6-2	0-3	0-0

#### Team Box Score Extended

No.	Player				Total		3-Point		F-Throw		Rebounds																
		GP-GS	MIN	AVG	FG-FGA	FG%	3FG-3FGA	3FG%	FT-FTA	FT%	OFF	DEF	TOT	AVG	PF	DQ	A	A/G	TO	TO/G	A/TO	BLK	BLK/G	STL	STL/G	PTS	AVG
2	JONES, Denver	24-24	793:37	33.1	160-319	.502	48-131	.366	110-130	.846	20	69	89	3.7	41	1	49	2.04	76	3.17	0.64	1	0.04	46	1.92	478	19.9
4	DEAN, Arturo	26-17	757:22	29.1	129-281	.459	10-47	.213	35-62	.565	29	79	108	4.2	63	1	85	3.27	83	3.19	1.02	7	0.27	66	2.54	303	11.7
0	GUADARRAMA, Nick	24-24	615:44	25.7	65-166	.392	32-92	.348	14-22	.636	24	76	100	4.2	55	0	45	1.88	44	1.83	1.02	10	0.42	23	0.96	176	7.3
33	SANOGO, Mohamed	26-16	546:24	21.0	81-110	.736	0-1	.000	28-55	.509	28	78	106	4.1	50	0	18	0.69	37	1.42	0.49	30	1.15	12	0.46	190	7.3
1	GITTENS, Dashon	24-16	510:59	21.3	66-135	.489	15-46	.326	22-34	.647	16	41	57	2.4	56	2	34	1.42	34	1.42	1.00	6	0.25	19	0.79	169	7.0
23	KRIVOKAPIC, Petar	26-12	553:43	21.3	51-127	.402	36-96	.375	25-33	.758	13	68	81	3.1	31	0	12	0.46	21	0.81	0.57	4	0.15	12	0.46	163	6.3
3	HAWKINS, Javaunte	26-9	510:22	19.6	55-154	.357	30-98	.306	14-14	1.000	9	37	46	1.8	26	0	36	1.38	23	0.88	1.57	1	0.04	22	0.85	154	5.9
21	WILLIAMS JR., John	26-2	330:47	12.7	43-109	.394	3-36	.083	17-30	.567	8	35	43	1.7	25	0	21	0.81	25	0.96	0.84	6	0.23	14	0.54	106	4.1
44	PINKNEY, Seth	25-10	377:28	15.1	35-49	.714	0-0	.000	14-24	.583	17	49	66	2.6	58	0	7	0.28	11	0.44	0.64	34	1.36	5	0.20	84	3.4
11	BREWER, Jayden	13-0	63:56	4.9	11-21	.524	0-3	.000	4-7	.571	2	10	12	0.9	4	0	3	0.23	6	0.46	0.50	1	0.08	4	0.31	26	2.0
12	WILCOX, Dante	11-0	68:57	6.3	4-13	.308	0-2	.000	2-2	1.000	8	6	14	1.3	12	0	3	0.27	6	0.55	0.50	2	0.18	1	0.09	10	0.9
24	GRANT, Jaden	18-0	107:36	6.0	2-12	.167	0-2	.000	3-4	.750	1	15	16	0.9	8	0	4	0.22	5	0.28	0.80	1	0.06	6	0.33	7	0.4
25	WILSON, Cameron	4-0	13:04	3.3	0-2	.000	0-1	.000	0-0	.000	0	1	1	0.3	1	0	1	0.25	0	0.00	1.00	0	0.00	1	0.25	0	0.0
Total		26	5250		702-1498	.469	174-555	.314	288-417	.691	213	611	824	31.7	430	4	318	12.23	384	14.77	0.83	103	3.96	231	8.88	1866	71.8
Opponents		26	5250		681-1554	.438	231-647	.357	319-434	.735	325	655	980	37.7	399	5	364	14.00	425	16.35	0.86	80	3.08	214	8.23	1912	73.5

#### Score by Periods

Team	1st	2nd	OT	TOT
FIU	892	956	18	1866
Opponents	897	996	19	1912



## CATEGORY LEADERS

### Free Throw Attempts

##	Player	G	Att	Att/G
2	Jones, Denver	24	130	5.4
4	Dean, Arturo	26	62	2.4
33	Sanogo, Mohamed	26	55	2.1
1	Gittens, Dashon	24	34	1.4
23	Krivokapic, Petar	26	33	1.3

## Free Throws Made

##	Player	G	Made	Made/G
2	Jones, Denver	24	110	4.6
4	Dean, Arturo	26	35	1.3
33	Sanogo, Mohamed	26	28	1.1
23	Krivokapic, Petar	26	25	1.0
1	Gittens, Dashon	24	22	0.9

## Steals

#	Player	G	Stl	Stl/G
4	Dean, Arturo	26	66	2.5
2	Jones, Denver	24	46	1.9
0	Guadarrama, Nick	24	23	1.0
3	Hawkins, Javaunte	26	22	0.8
1	Gibson, Dattin	24	19	0.8

### Blocked Shots

##	Player	G	Bk	Bk/G
44	Pinkney, Seth	25	34	1.4
33	Sanogo, Mohamed	26	30	1.2
0	Guadarrama, Nick	24	10	0.4
4	Dean, Arturo	26	7	0.3
1	Gittens, Dashon	24	6	0.3

## Minutes

##	Player	G	Min	Min/G
2	Jones, Denver	24	794	33:04
4	Dean, Arturo	26	757	29:08
0	Guadarrama, Nick	24	616	25:39
23	Krivokapic, Petar	26	554	21:18
33	Sanogo, Mohamed	26	546	21:01

## C-USA SEASON / CAREER STATS



### Score by Period

Record	Overall	Home	Away	Neutral	Team	1st	2nd	OT	TOT
ALL GAMES	7-8	5-3	2-5	0-0	FIU	469	535	18	1022
CONFERENCE	7-8	5-3	2-5	0-0	Opponents	531	532	19	1082
NON-CONFERENCE	0-0	0-0	0-0	0-0					

---

[illegible]


### Team Results

Scoring	Flu	Opp	Date	Opponent	Score	Att
Points per game	1052	1082	12/17/2022	at Fla. Atlantic	L	53-79
Scoring margin	68.1	72.1	12/30/2022	at North Texas	L	57-72
Field goal %	379-478	386-478	01/05/2023	Charlotte	W	62-60
Field goal pct	438	440	01/07/2023	UMD	W	90-87
3 point ft att	97-297	121-362	01/10/2023	Fla. Atlantic	Lot	73-77
3 point ft pct	32.7	33.4	01/14/2023	at Western Ky.	L	59-70
3 pt fgd made per game	6.5	8.1	01/16/2023	North Texas	L	57-64
Free throw %	167-228	189-256	01/19/2023	at UTPE	L	61-81
Free throw pct	73.2	73.8	01/21/2023	at UTSA	W	77-72
F-Throws made per game	11.1	12.6	01/26/2023	Western Ky.	W	78-69
Rebound %	442	373	01/28/2023	Middle Tenn.	W	82-74
Rebounds per game	29.5	38.2	02/02/2023	at Charlotte	L	57-54
Rebounding margin	156	221	02/04/2023	at Louisiana Tech	W	66-62
Assists	156	221	02/11/2023	Rice	L	78-85
Assists per game	10.4	14.1				1292
Turnovers	210	230				
Turnovers per game	14.0	15.3				
Turnover margin	-1.3	-				
Assist/turnover ratio	0.7	0.9				
Steals	124	116				
Steals per game	8.3	7.7				
Blocks	59	46				
Blocks per game	3.9	3.1				
Winning streak	0	-				
Home win streak	0	-				
Attendance	10588	22927				
Home games Avg/Game	8-1324	7-3275				
Neutral site Avg/Game		0-0				



## Box Scores - GAME 1 (HOUSTON CHRISTIAN, 77-66)

## GAME 2 (FLORIDA NATIONAL, 95-74)



Official Basketball Box Score - Final

Houston Christian at FIU

11/07/22 Ocean Bank Convocation Center, Miami, Fla.

2022-23 Men's Basketball

Game Time: 7:00 PM

Game Duration: 2:09

Attendance: 1,04

Officials: Kenneth Moreland, Jeffery Johnson, Davis Maxwell

Houston Christian - 66

Record: 0-1

NO. Name	Min	FG M-A	3P M-A	FT M-A	Rebounds OR DR TOT	Fouls PF FD	TP	AS	TO	ST	Blocks BS BA	+/-
4 Bonke Marling	F 27:17	4-12	0-1	0-0	5 3 8	2 0 0	8	0	3	1	1 4	-7
33 Sam Hofman	F 21:34	2-5	1-1	2-2	2 8 10	2 1 7	7	4	2	1	0 0	-1
2 Pierce Bazil	G 36:20	3-11	1-5	0-0	0 1 1	2 1 7	7	4	1	0	0 0	-11
3 Brycen Long	G 35:36	10-13	8-11	0-0	1 2 3	0 1 0	28	1	3	2	0 0	-13
13 Maks Kijarscek	G 37:12	4-12	2-5	1-1	2 4 4	1 3 11	11	3	8	1	0 2	-7
5 Jason Thompson	19:25	1-1	0-0	1-2	0 3 3	1 0 3	3	0	1	0	0 0	-15
0 Zach Iyemmi	11:44	1-5	0-0	0-0	3 2 5	1 2 2	2	0	1	0	0 1	-1
10 Andrew King	10:52	0-5	0-0	0-0	1 1 2	2 0 0	1	3	0	0	1 1	-2
Team					0 1 1	0 0 0	0					
Totals		25-64	12-23	4-5	14 23 37	11 8 66	13	22	5	1	8	-11

Technical Fouls:Long 1<sup>st</sup>16:50

Dead Ball Rebounds:1, 0

FIU - 77

Record: 1-0

NO. Name	Min	FG M-A	3P M-A	FT M-A	Rebounds OR DR TOT	Fouls PF FD	TP	AS	TO	ST	Blocks BS BA	+/-
0 Nick Guadarrama	F 24:00	1-8	0-3	0-0	4 0 4	0 0 2	2	2	1	0	0 0	1 3
44 Seth Pinkney	C 18:13	1-2	0-0	0-2	1 2 3	0 2 2	2	0	0	0	3 0	-5
1 Dashon Gittens	G 10:16	1-3	0-0	0-0	1 1 2	0 1 1	2	0	3	1	0 0	-10
2 Denver Jones	G 27:57	7-8	1-1	8-8	0 5 5	0 5 23	0	3	2	0	0 0	7
3 Javanaugh Hawkins	G 27:03	5-11	1-4	0-0	0 1 1	1 1 11	11	2	2	2	0 0	9
4 Arturo Dean	28:10	9-15	1-3	0-0	0 6 6	2 1 19	3	1	5	1	0 0	24
21 John Williams	24:37	5-9	0-2	0-0	0 4 4	1 0 10	1	1	1	1	0 0	11
12 Dante Wilcox	10:05	0-3	0-0	0-0	2 0 2	0 0 0	0	1	0	0	0 0	7
23 Petar Krivokapic	14:11	1-3	0-2	0-0	1 3 4	1 0 2	0	1	1	0	0 0	7
33 Mohamed Sanogo	11:52	2-2	0-0	0-2	1 0 1	3 1 4	2	1	1	2	0 0	7
11 Jayden Brewer	03:36	1-2	0-1	0-0	0 0 0	0 0 0	2	1	0	0	0 0	-1
Team					2 3 5	0 0 0	0	1				
Totals		33-66	3-16	8-12	12 25 37	8 11 77	12	14	12	8	1	11


Technical Fouls:NONE

Dead Ball Rebounds:2, 0

	HCU	FIU
Biggest lead	17 (1 <sup>st</sup> 6:23)	13 (2 <sup>nd</sup> 2:01)
Best Scoring Run	9 (1 <sup>st</sup> 6:23)	12 (2 <sup>nd</sup> 10:18)
Lead Changes	2	
Times Tied	2	
Time with Lead	26:29	11:10

Points from	HCU	FIU
Turnovers	13	22
Paint	26	58
Second Chance	11	15
Fast Breaks	0	18
Bench	5	37

Period by Period Scoring			
	1st	2nd	TOT
HCU	41	25	66
FIU	32	45	77



Official Basketball Box Score - Final

Fla. National at FIU

11/10/22 Ocean Bank Convocation Center, Miami, Fla.

2022-23 Men's Basketball

Game Time: 7:00 PM

Game Duration: 1:45

Attendance: 543

Officials: Bret Smith, Shane Land, Kyde Mulla

Fla. National - 74

Record: 1-4

NO. Name	Min	FG M-A	3P M-A	FT M-A	Rebounds OR DR TOT	Fouls PF FD	TP	AS	TO	ST	Blocks BS BA	+/-
40 Girardi Cubilan	F 22:46	0-7	0-0	1-2	1 3 4	3 1 1	1	0	2	0	0 0	-22
20 Ryan Sanchez	G 40:00	7-15	4-6	1-2	0 6 6	4 6 19	5	3	2	0	1	-21
42 Jovan De Brito	G 20:00	0-3	0-3	0-0	1 1 2	4 1 0	1	4	1	0	0	-23
45 Matthew Robinson	G 40:00	8-14	2-6	0-0	1 0 1	1 0 18	3	3	2	1	0	-21
50 Gabriel Casillas	G 38:49	11-23	5-14	7-8	6 10 16	4 3 34	2	2	3	0	0	-22
44 Ronald Fernandez	05:36	0-2	0-0	0-0	1 0 1	0 0 0	0	0	0	0	1 0	-5
51 Yasmani Torriente	10:02	1-1	0-0	0-0	0 0 0	0 2 2	0	0	0	0	0 0	-4
54 Nicolas Girardin	03:22	0-0	0-0	0-0	0 0 0	0 1 0	0	0	0	0	0 0	-4
41 Manyiel Wugol	07:47	0-0	0-0	0-0	1 1 2	1 0 0	0	0	0	0	2 0	-5
55 Jesus Rivas	11:38	0-1	0-0	0-2	0 3 3	2 1 0	0	0	2	0	1 1	-6
Team					1 1 2	0 3 0	0	3				
Totals		27-66	11-29	9-14	12 25 37	19 15 74	11	19	8	5	3	-21

Technical Fouls:NONE

Dead Ball Rebounds:1, 1

FIU - 95

Record: 2-0

NO. Name	Min	FG M-A	3P M-A	FT M-A	Rebounds OR DR TOT	Fouls PF FD	TP	AS	TO	ST	Blocks BS BA	+/-
0 Nick Guadarrama	F 17:22	3-6	0-3	0-0	1 6 7	2 0 6	4	1	2	0	0 0	13
44 Seth Pinkney	C 15:30	1-1	0-0	2-3	2 4 6	2 2 4	4	1	0	0	0 0	17
1 Dashon Gittens	G 21:58	2-3	1-1	0-0	0 1 1	1 0 5	3	2	0	0	0 0	20
2 Denver Jones	G 19:46	4-8	1-2	3-4	0 2 2	1 2 12	12	3	1	0	0 0	19
3 Javanaugh Hawkins	G 17:20	5-12	5-10	0-0	0 1 1	0 0 15	3	0	1	0	1 0	10
4 Arturo Dean	22:09	5-8	2-2	2-4	1 3 4	2 4 14	2	4	2	0	1 0	10
33 Mohamed Sanogo	13:56	3-4	0-0	2-4	1 3 4	2 4 8	1	2	0	2	0	-3
21 John Williams Jr.	15:14	5-8	0-3	0-2	1 1 2	0 2 10	2	0	2	0	0 0	15
12 Dante Wilcox	10:40	1-3	0-0	0-0	3 3 6	1 0 2	0	0	0	0	0 0	1 4
23 Petar Krivokapic	18:18	3-7	1-5	0-0	0 4 4	1 1 7	2	0	0	0	0 0	2
11 Jayden Brewer	14:09	3-5	0-0	2-3	0 3 3	2 3 8	0	2	2	1	1 12	
24 Jaden Grant	08:22	1-2	0-0	2-2	0 0 0	1 1 4	0	0	0	0	0 0	-6
25 Cameron Wilson	05:16	0-1	0-0	0-0	0 0 0	0 0 0	0	1	0	0	0 0	-8
Team					2 0 2	0 1 0	0	1				
Totals		36-68	10-26	13-22	11 31 42	15 19 95	22	13	9	3	5	21

Technical Fouls:Williams Jr. 2<sup>nd</sup>13:38


Dead Ball Rebounds:4, 0

	FNU	FIU
Biggest lead	0 (1 <sup>st</sup> 20:00)	31 (2 <sup>nd</sup> 17:51)
Best Scoring Run	9 (2 <sup>nd</sup> 3:22)	11 (1 <sup>st</sup> 17:44)
Lead Changes	0	
Times Tied	0	
Time with Lead	00:00	39:37


Points from Turnovers	FNU	FIU
	10	19
Paint	28	48
Second Chance	9	13
Fast Breaks	6	11
Bench	2	53

Period by Period Scoring			
	1st	2nd	TOT
FNU	25	49	74
FIU	49	46	95

## GAME 6 (EASTERN WASHINGTON, 90-79)

<div>  <div> <div>Official Basketball Box Score - Final</div> <div>Eastern Wash. at FIU</div> <div>2022-23 Men's Basketball</div> </div> </div> <div> <div>Game Date/Time: 02/28/2023 08:00 PM</div> <div>Game Location: Ocean Bank Convocation Center, Miami, Fla.</div> <div>Game Duration: 1:55</div> <div>Attendance: 456</div> </div>																																																																																																																																																																														
<div> <div>Officials: Bret Smith, James Duke, Nick Meyer</div> </div>																																																																																																																																																																														
<div> <div>Eastern Wash. - 79</div> <div>Record: 2-5</div> </div>																																																																																																																																																																														
<div> <table> <tr> <th rowspan="2">NO. Name</th><th rowspan="2">Min</th><th>FG</th><th>3P</th><th>FT</th><th>Rebounds</th><th>Fouls</th><th rowspan="2">TP</th><th rowspan="2">AS</th><th rowspan="2">TO</th><th rowspan="2">ST</th><th>Blocks</th><th rowspan="2">+/-</th></tr> <tr> <th>M/A</th><th>M/A</th><th>M/A</th><th>OR DR TOT</th><th>PF FB</th><th>BS BA</th></tr> <tr> <td>2 Steele Venters</td><td>F 27:36</td><td>7-17</td><td>4-9</td><td>1-1</td><td>2 4 6</td><td>4 1</td><td>19</td><td>1</td><td>3</td><td>3</td><td>1 2</td><td>-16</td></tr> <tr> <td>10 Ethan Price</td><td>F 27:46</td><td>3-5</td><td>0-1</td><td>0-0</td><td>2 1 3</td><td>4 1</td><td>6</td><td>2</td><td>3</td><td>2</td><td>0</td><td>-5</td></tr> <tr> <td>13 Angelo Allegri</td><td>F 31:34</td><td>4-11</td><td>2-7</td><td>5-7</td><td>2 4 6</td><td>3 4</td><td>15</td><td>3</td><td>0</td><td>1</td><td>0 0</td><td>-</td></tr> <tr> <td>1 Tyrese Davis</td><td>G 24:29</td><td>6-11</td><td>2-4</td><td>0-1</td><td>1 2 3 4</td><td>2</td><td>14</td><td>6</td><td>4</td><td>2</td><td>0 1</td><td>-10</td></tr> <tr> <td>5 Deon Stroud</td><td>G 27:52</td><td>4-12</td><td>1-3</td><td>1-3</td><td>0 1 1</td><td>1 2</td><td>10</td><td>2</td><td>0</td><td>0</td><td>1 1</td><td>-10</td></tr> <tr> <td>0 Cedric Coward</td><td>16:25</td><td>1-1</td><td>0-0</td><td>2-2</td><td>3 5 5</td><td>0 2</td><td>4</td><td>2</td><td>1</td><td>0</td><td>0 0</td><td>-1</td></tr> <tr> <td>31 Casey Jones</td><td>14:45</td><td>2-4</td><td>0-0</td><td>0-2</td><td>1 2 3 3</td><td>2 5</td><td>4</td><td>0</td><td>2</td><td>0</td><td>0 1</td><td>-12</td></tr> <tr> <td>32 Dane Erikstrup</td><td>03:43</td><td>0-0</td><td>0-0</td><td>0-0</td><td>0 0 0</td><td>1 0</td><td>0</td><td>0</td><td>2</td><td>1</td><td>0 0</td><td>6</td></tr> <tr> <td>11 Ty Harper</td><td>15:50</td><td>2-3</td><td>2-3</td><td>1-2</td><td>1 2 3</td><td>1 2</td><td>7</td><td>1</td><td>2</td><td>0</td><td>0 0</td><td>-9</td></tr> <tr> <td colspan="2">Team</td><td colspan="2"></td><td colspan="2"></td><td colspan="2"></td><td colspan="2"></td><td colspan="3"></td></tr> <tr> <td colspan="2">Totals</td><td>29-64</td><td>11-27</td><td>10-18</td><td>15 19 34</td><td>20 19</td><td>79</td><td>17</td><td>19</td><td>9</td><td>2 5</td><td>-11</td></tr> </table> </div>													NO. Name	Min	FG	3P	FT	Rebounds	Fouls	TP	AS	TO	ST	Blocks	+/-	M/A	M/A	M/A	OR DR TOT	PF FB	BS BA	2 Steele Venters	F 27:36	7-17	4-9	1-1	2 4 6	4 1	19	1	3	3	1 2	-16	10 Ethan Price	F 27:46	3-5	0-1	0-0	2 1 3	4 1	6	2	3	2	0	-5	13 Angelo Allegri	F 31:34	4-11	2-7	5-7	2 4 6	3 4	15	3	0	1	0 0	-	1 Tyrese Davis	G 24:29	6-11	2-4	0-1	1 2 3 4	2	14	6	4	2	0 1	-10	5 Deon Stroud	G 27:52	4-12	1-3	1-3	0 1 1	1 2	10	2	0	0	1 1	-10	0 Cedric Coward	16:25	1-1	0-0	2-2	3 5 5	0 2	4	2	1	0	0 0	-1	31 Casey Jones	14:45	2-4	0-0	0-2	1 2 3 3	2 5	4	0	2	0	0 1	-12	32 Dane Erikstrup	03:43	0-0	0-0	0-0	0 0 0	1 0	0	0	2	1	0 0	6	11 Ty Harper	15:50	2-3	2-3	1-2	1 2 3	1 2	7	1	2	0	0 0	-9	Team													Totals		29-64	11-27	10-18	15 19 34	20 19	79	17	19	9	2 5	-11
NO. Name	Min	FG	3P	FT	Rebounds	Fouls	TP	AS	TO	ST	Blocks	+/-																																																																																																																																																																		
		M/A	M/A	M/A	OR DR TOT	PF FB					BS BA																																																																																																																																																																			
2 Steele Venters	F 27:36	7-17	4-9	1-1	2 4 6	4 1	19	1	3	3	1 2	-16																																																																																																																																																																		
10 Ethan Price	F 27:46	3-5	0-1	0-0	2 1 3	4 1	6	2	3	2	0	-5																																																																																																																																																																		
13 Angelo Allegri	F 31:34	4-11	2-7	5-7	2 4 6	3 4	15	3	0	1	0 0	-																																																																																																																																																																		
1 Tyrese Davis	G 24:29	6-11	2-4	0-1	1 2 3 4	2	14	6	4	2	0 1	-10																																																																																																																																																																		
5 Deon Stroud	G 27:52	4-12	1-3	1-3	0 1 1	1 2	10	2	0	0	1 1	-10																																																																																																																																																																		
0 Cedric Coward	16:25	1-1	0-0	2-2	3 5 5	0 2	4	2	1	0	0 0	-1																																																																																																																																																																		
31 Casey Jones	14:45	2-4	0-0	0-2	1 2 3 3	2 5	4	0	2	0	0 1	-12																																																																																																																																																																		
32 Dane Erikstrup	03:43	0-0	0-0	0-0	0 0 0	1 0	0	0	2	1	0 0	6																																																																																																																																																																		
11 Ty Harper	15:50	2-3	2-3	1-2	1 2 3	1 2	7	1	2	0	0 0	-9																																																																																																																																																																		
Team																																																																																																																																																																														
Totals		29-64	11-27	10-18	15 19 34	20 19	79	17	19	9	2 5	-11																																																																																																																																																																		
<div> <div>Technical Fouls: NONE</div> </div>																																																																																																																																																																														
<div> <div>FIU - 90</div> <div>Record: 4-2</div> </div>																																																																																																																																																																														
<div> <table> <tr> <th rowspan="2">NO. Name</th><th rowspan="2">Min</th><th>FG</th><th>3P</th><th>FT</th><th>Rebounds</th><th>Fouls</th><th rowspan="2">TP</th><th rowspan="2">AS</th><th rowspan="2">TO</th><th rowspan="2">ST</th><th>Blocks</th><th rowspan="2">+/-</th></tr> <tr> <th>M/A</th><th>M/A</th><th>M/A</th><th>OR DR TOT</th><th>PF FB</th><th>BS BA</th></tr> <tr> <td>44 Seth Pinkney</td><td>C 18:57</td><td>4-5</td><td>0-0</td><td>1-1</td><td>1 3 4</td><td>4 2</td><td>9</td><td>0</td><td>0</td><td>0</td><td>2 0</td><td>-8</td></tr> <tr> <td>1 Dashon Gibbons</td><td>G 21:50</td><td>4-7</td><td>1-2</td><td>2-3</td><td>0 0 0</td><td>4 6</td><td>11</td><td>6</td><td>2</td><td>0</td><td>0 1</td><td>1</td></tr> <tr> <td>2 Denver Jones</td><td>G 34:16</td><td>4-8</td><td>1-4</td><td>7-7</td><td>1 5 6</td><td>3 5</td><td>16</td><td>6</td><td>3</td><td>1 0</td><td>0 14</td><td>-</td></tr> <tr> <td>3 Javante Hawkins</td><td>G 29:08</td><td>4-7</td><td>3-5</td><td>0-0</td><td>1 1 2</td><td>1 0</td><td>11</td><td>0</td><td>3</td><td>1 1</td><td>0 -9</td><td>-</td></tr> <tr> <td>21 John Williams Jr.</td><td>G 27:21</td><td>4-9</td><td>1-2</td><td>4-4</td><td>1 3 4</td><td>2 13</td><td>2</td><td>2</td><td>2</td><td>2 1</td><td>0 27</td><td>-</td></tr> <tr> <td>4 Arturo Dean</td><td>24:57</td><td>7-10</td><td>0-1</td><td>3-3</td><td>0 3 3</td><td>3 3</td><td>17</td><td>2</td><td>6</td><td>3 0</td><td>0 11</td><td>-</td></tr> <tr> <td>23 Petar Krivokapic</td><td>15:39</td><td>0-1</td><td>0-1</td><td>0-0</td><td>4 4 4</td><td>2 0</td><td>0</td><td>1</td><td>0</td><td>0 0</td><td>0 0</td><td>-</td></tr> <tr> <td>33 Mohamed Sanogo</td><td>22:21</td><td>4-6</td><td>0-1</td><td>3-4</td><td>0 3 3</td><td>0 2</td><td>11</td><td>0</td><td>0</td><td>0 1</td><td>0 18</td><td>-</td></tr> <tr> <td>12 Dante Wilcox</td><td>01:57</td><td>0-2</td><td>0-2</td><td>0-0</td><td>0 0 0</td><td>0 0</td><td>0</td><td>0</td><td>0</td><td>0 0</td><td>0 -4</td><td>-</td></tr> <tr> <td>11 Jayden Brewer</td><td>02:03</td><td>0-1</td><td>0-0</td><td>0-0</td><td>0 1 1</td><td>0 0</td><td>0</td><td>0</td><td>1</td><td>0</td><td>0 0</td><td>-3</td></tr> <tr> <td>24 Jaden Grant</td><td>01:31</td><td>1-2</td><td>0-1</td><td>0-0</td><td>0 0 0</td><td>0 0</td><td>0</td><td>2</td><td>0</td><td>1 1</td><td>1 0</td><td>3</td></tr> <tr> <td colspan="2">Team</td><td colspan="2"></td></tr></table></div>	NO. Name	Min	FG	3P	FT	Rebounds	Fouls	TP	AS	TO	ST	Blocks	+/-	M/A	M/A	M/A	OR DR TOT	PF FB	BS BA	44 Seth Pinkney	C 18:57	4-5	0-0	1-1	1 3 4	4 2	9	0	0	0	2 0	-8	1 Dashon Gibbons	G 21:50	4-7	1-2	2-3	0 0 0	4 6	11	6	2	0	0 1	1	2 Denver Jones	G 34:16	4-8	1-4	7-7	1 5 6	3 5	16	6	3	1 0	0 14	-	3 Javante Hawkins	G 29:08	4-7	3-5	0-0	1 1 2	1 0	11	0	3	1 1	0 -9	-	21 John Williams Jr.	G 27:21	4-9	1-2	4-4	1 3 4	2 13	2	2	2	2 1	0 27	-	4 Arturo Dean	24:57	7-10	0-1	3-3	0 3 3	3 3	17	2	6	3 0	0 11	-	23 Petar Krivokapic	15:39	0-1	0-1	0-0	4 4 4	2 0	0	1	0	0 0	0 0	-	33 Mohamed Sanogo	22:21	4-6	0-1	3-4	0 3 3	0 2	11	0	0	0 1	0 18	-	12 Dante Wilcox	01:57	0-2	0-2	0-0	0 0 0	0 0	0	0	0	0 0	0 -4	-	11 Jayden Brewer	02:03	0-1	0-0	0-0	0 1 1	0 0	0	0	1	0	0 0	-3	24 Jaden Grant	01:31	1-2	0-1	0-0	0 0 0	0 0	0	2	0	1 1	1 0	3	Team											
NO. Name			Min	FG	3P	FT	Rebounds					Fouls		TP	AS	TO	ST	Blocks	+/-																																																																																																																																																											
	M/A	M/A		M/A	OR DR TOT	PF FB	BS BA																																																																																																																																																																							
44 Seth Pinkney	C 18:57	4-5	0-0	1-1	1 3 4	4 2	9	0	0	0	2 0	-8																																																																																																																																																																		
1 Dashon Gibbons	G 21:50	4-7	1-2	2-3	0 0 0	4 6	11	6	2	0	0 1	1																																																																																																																																																																		
2 Denver Jones	G 34:16	4-8	1-4	7-7	1 5 6	3 5	16	6	3	1 0	0 14	-																																																																																																																																																																		
3 Javante Hawkins	G 29:08	4-7	3-5	0-0	1 1 2	1 0	11	0	3	1 1	0 -9	-																																																																																																																																																																		
21 John Williams Jr.	G 27:21	4-9	1-2	4-4	1 3 4	2 13	2	2	2	2 1	0 27	-																																																																																																																																																																		
4 Arturo Dean	24:57	7-10	0-1	3-3	0 3 3	3 3	17	2	6	3 0	0 11	-																																																																																																																																																																		
23 Petar Krivokapic	15:39	0-1	0-1	0-0	4 4 4	2 0	0	1	0	0 0	0 0	-																																																																																																																																																																		
33 Mohamed Sanogo	22:21	4-6	0-1	3-4	0 3 3	0 2	11	0	0	0 1	0 18	-																																																																																																																																																																		
12 Dante Wilcox	01:57	0-2	0-2	0-0	0 0 0	0 0	0	0	0	0 0	0 -4	-																																																																																																																																																																		
11 Jayden Brewer	02:03	0-1	0-0	0-0	0 1 1	0 0	0	0	1	0	0 0	-3																																																																																																																																																																		
24 Jaden Grant	01:31	1-2	0-1	0-0	0 0 0	0 0	0	2	0	1 1	1 0	3																																																																																																																																																																		
Team																																																																																																																																																																														

## GAME 8 (AT FGCU, 65-74)


	Official Basketball Box Score - Final																			
	FIU @ FGCU																			
	12/04/22 Alca Arena, Fort Myers, Fla.																			
FIU @ FGCU																				
Officials: Shane Lane, Ben Sirt, Nelson Santiago																				
Game Time: 6:00 PM Game Duration: 1:56 Attendance: 2,033																				
<b>FIU - 65</b> <b>Record: 4-4</b>																				
NO.	Name	Min	FG M-A	3P M-A	FT M-A	Rebounds OR DR TOT	Fouls PF FD	TP	AS	TO	ST	Blocks BS BA	+/-							
0	Nick Guadarrama	F 12:44	1-5	1-3	0-0	0	4	2	0	3	1	2	0	0	-1	-8				
44	Seth Pinkney	C 07:22	1-1	0-0	0-0	2	1	3	1	0	2	0	0	0	0	-6				
1	Dashon Gittens	C 27:45	5-10	2-7	0-2	1	1	2	3	12	0	0	0	0	0	-11				
2	Denver Jones	G 29:11	2-8	1-3	1-2	2	3	5	3	1	0	6	3	3	1	-17				
3	Jarvante Hawkins	G 22:56	1-6	0-4	0-0	0	3	3	1	0	2	1	1	0	0	-14				
4	Arluno Dean	28:41	4-13	0-1	0-0	1	2	3	3	3	8	1	1	2	0	2	1			
21	John Williams Jr.	15:57	1-7	0-3	0-0	0	2	2	1	0	2	2	0	0	0	2	2			
33	Mohamed Sanogo	30:00	9-10	0-0	5-6	5	3	8	2	3	23	1	0	1	2	0	0			
23	Petar Krivokapic	13:11	0-1	0-1	2-2	0	1	1	0	2	2	0	0	0	0	0	4			
24	Janas Grant	05:23	0-0	0-0	0-0	0	0	0	0	1	0	0	0	1	0	0	-1			
11	Jayden Brewer	06:50	2-2	0-0	1-3	0	2	2	0	2	5	0	0	1	0	0	5			
Team						2	1	3	0	0	1									
<b>Totals</b>			26-63	4-22	9-15	13	23	36	17	13	65	9	13	8	3	6	-9			
Technical Fouls:NONE																				
<b>FGCU - 74</b> <b>Record: 7-2</b>																				
NO.	Name	Min	FG M-A	3P M-A	FT M-A	Rebounds OR DR TOT	Fouls PF FD	TP	AS	TO	ST	Blocks BS BA	+/-							
0	Dakota Rivers	F 18:34	2-3	0-1	2-2	2	5	3	1	6	0	0	2	3	0	-16				
10	Zach Anderson	F 36:05	5-13	0-1	8-9	4	9	13	1	7	18	4	0	1	2	2	19			
1	Dahmir Bishop	G 26:10	4-7	1-2	0-1	1	3	4	1	1	9	0	3	1	1	0	14			
2	Caleb Catto	G 36:59	5-9	4-8	0-0	0	4	2	0	14	5	3	4	0	0	11	11			
11	Isaiiah Thompson	G 35:30	1-5	1-4	4-4	0	2	2	5	7	4	3	0	0	0	12	12			
5	Chase Johnston	25:36	4-11	3-10	0-0	0	2	2	3	0	14	1	1	1	0	0	6			
23	Sam Onu	06:15	1-3	0-0	0-2	1	0	1	1	1	2	0	0	1	0	0	2			
12	Franco Miller Jr.	14:51	3-5	1-1	0-0	1	4	5	0	2	7	1	2	0	0	1	-3			
Team																				





## BOX SCORES - GAME 13 (AT NORTH TEXAS, 57-72)\*

## GAME 14 (CHARLOTTE, 62-60)\*



Official Basketball Box Score - Final

FIU at North Texas

12/31/22 Super Plt, Denton

2022-23 Men's Basketball

Game Time: 3:00 PM

Game Duration: 2:05

Attendance: 2,934

Officials: Kevin Mathis, Rodrick Dixon, Alexander Thompson

FIU - 57

Record: 6-7 (0-2)

NO. Name	Min	FG M-A	3P M-A	FT M-A	Rebounds OR DR TOT	Fouls PF FD	TP	AS	TO	ST	Blocks BS BA	+/-	Shooting By Period	
0 Nick Guadarrama	31:04	2-5	1-2	1-2	1 4 5	2 3 6	1	0	0	2	0 1	-1	1st FG%	9-21 42.9%
33 Mohamed Sanogo	12:08	1-1	0-0	0-0	1 1 2	1 0 2	0	3	0	1	0 -9	-9	3PT%	1-6 16.7%
1 Dashon Gittens	18:07	1-2	0-0	0-1	0 2 2	3 3 2	3	2	2	0	0 2	2	FT%	1-2 50%
2 Denver Jones	G 33:17	9-16	3-5	3-4	1 1 2	3 4 24	0	4	1	0	0 -6	-6	2nd FG%	13-28 46.4%
4 Arturo Dean	G 30:00	4-8	0-0	1-2	2 3 5	4 1 9	3	1	0	0	1 -6	-6	3PT%	5-8 62.5%
23 Petar Krivokapic	25:25	3-7	2-4	0-0	0 1 1	0 0 8	0	0	0	0	0 -19	-19	FT%	6-11 54.5%
44 Seth Pinkney	14:23	1-2	0-0	1-2	2 0 2	3 1 3	0	1	0	1	0 3	3	GM FG%	22-49 44.9%
3 Javante Hawkins	11:01	0-3	0-1	0-0	0 0 0	0 0 0	0	0	0	0	0 -19	-19	3PT%	6-14 42.9%
21 John Williams Jr.	10:52	0-3	0-2	1-2	2 0 2	1 1 1	0	2	0	0	0 -11	-11	FT%	7-13 53.8%
12 Dante Wilcox	13:43	1-2	0-0	0-0	1 1 2	4 2 2	2	3	0	0	0 -11	-11	Dead Ball Rebounds: 0, 0	
Team					2 0 2	0 0	0	0						
Totals		22-49	6-14	7-13	12 13 25	21 15 57	9	16	3	4	1 -15	-15		

Record: 11-3 (2-1)

Technical Fouls: Krivokapic 2nd 13:14

North Texas - 72

Record: 11-3 (2-1)


NO. Name	Min	FG M-A	3P M-A	FT M-A	Rebounds OR DR TOT	Fouls PF FD	TP	AS	TO	ST	Blocks BS BA	+/-	Shooting By Period	
1 Aaron Scott	F 28:40	1-1	0-0	0-0	2 6 8	4 0 2	3	2	2	0	0 5	5	1st FG%	11-23 47.8%
33 Abou Ousmane	F 18:20	0-1	0-0	0-0	0 3 3	5 2 0	0	3	0	1	0 0	0	3PT%	7-16 43.8%
4 Tyree Eady	G 25:44	5-9	1-2	0-0	4 2 6	0 1 11	2	1	0	0	0 18	18	FT%	6-8 75%
5 Tylor Perry	G 30:49	6-10	5-9	3-3	0 4 4	1 5 20	1	1	4	0	1 14	14	2nd FG%	12-23 52.2%
10 Kai Huntsberry	G 31:02	6-12	3-5	3-6	1 1 2	1 4 18	3	3	1	0	1 20	20	3PT%	4-5 80.0%
15 Rubin Jones	27:49	2-7	1-2	7-7	0 2 2	1 5 12	3	1	2	0	1 6	6	FT%	9-10 90%
24 Jayden Martinez	14:08	1-2	0-0	0-0	2 0 2	1 2 2	0	1	0	0	0 1	1	GM FG%	23-46 50.0%
23 Matthew Stone	17:56	2-4	1-3	2-2	3 3 6	2 7 1	1	1	0	0	0 -4	-4	3PT%	11-21 52.4%
14 Moulaye Sissoko	05:32	0-0	0-0	0-0	0 0 0	0 0 0	0	0	0	0	0 13	13	FT%	15-18 83.3%
Team					0 0 0	0 0	0	3					Dead Ball Rebounds: 1, 0	
Totals		23-46	11-21	15-18	12 21 33	15 21 72	13	16	9	1	4 15	15		

Technical Fouls: NONE

	FIU	UNT
Biggest lead	0 (1st 20:00)	23 (2nd 5:27)
Best Scoring Run	13 (2nd 2:02)	11 (1st 10:09)
Lead Changes	0	0
Times Tied	0	0
Time with Lead	00:00	39:43

Points from	FIU	UNT
Turnovers	16	25
Paint	22	18
Second Chance	4	13
Fast Breaks	11	11
Bench	14	21

Period by Period Scoring	1st	2nd	TOT
FIU	20	37	57
UNT	35	37	72



Official Basketball Box Score - Final

Charlotte at FIU

01/05/23 Ocean Bank Convocation Center, Miami, Fla.

2022-23 Men's Basketball

Game Time: 7:00 PM

Game Duration: 1:50

Attendance: 919

Officials: Gerry Pollard, Marques Pettigrew, Anthony Eades

Record: 11-4 (2-2)

NO. Name	Min	FG M-A	3P M-A	FT M-A	Rebounds OR DR TOT	Fouls PF FD	TP	AS	TO	ST	Blocks BS BA	+/-	Shooting By Period	
24 Igor Milicic Jr.	F 25:23	2-8	0-4	1-1	2 3 5	2 2 5	1	1	0	1	0 1	1	1st FG%	10-27 37.0%
15 Aly Khalifa	C 29:30	6-8	1-2	2-2	2 2 4	2 2 15	3	3	0	0	0 6	6	3PT%	7-9 77.8%
1 Montre Gipson	G 29:55	5-8	3-4	1-2	0 3 3	0 2 14	0	0	0	0	1 5	5	2nd FG%	11-28 39.3%
12 Jackson Threadgill	G 23:52	2-5	1-2	0-0	0 4 4	2 1 5	2	0	0	0	0 1	1	3PT%	1-9 11.1%
25 Lu'cye Patterson	G 26:46	2-6	0-1	4-5	0 3 3	3 3 8	3	5	0	1	1 4	4	FT%	4-5 80%
5 Isaiah Folkes	11:20	0-2	0-1	0-0	1 0 1	1 0 0	1	0	1	0	0 -6	-6	GM FG%	21-55 38.2%
3 Brice Williams	29:00	4-15	2-7	0-0	2 5 7	1 2 10	0	1	0	0	0 -7	-7	3PT%	7-22 31.8%
11 Daylen Berry	13:44	0-3	0-1	3-4	0 1 1	1 2 3	0	0	0	0	1 -6	-6	FT%	11-14 78.6%
22 Josh Aldrich	10:30	0-0	0-0	0-0	1 0 1	1 0 0	0	0	0	0	0 -5	-5	Dead Ball Rebounds: 1, 3	
Team					2 0 2	0 0	0	1						
Totals		21-55	7-22	11-14	10 21 31	13 14 60	10	11	1	2	3 -2	-2		

Technical Fouls: NONE

Record: 7-7 (1-2)

NO. Name	Min	FG M-A	3P M-A	FT M-A	Rebounds OR DR TOT	Fouls PF FD	TP	AS	TO	ST	Blocks BS BA	+/-	Shooting By Period	
0 Nick Guadarrama	F 17:46	3-9	0-5	0-0	2 2 4	2 2 6	1	0	3	0	0 11	11	1st FG%	12-25 48.0%
33 Mohamed Sanogo	F 25:59	3-3	0-0	3-3	0 5 5	1 2 9	0	1	0	0	0 0	0	3PT%	2-8 25.0%
1 Dashon Gittens	G 13:01	1-2	0-1	0-0	0 2 2	1 0 2	0	1	0	0	0 0	0	FT%	7-8 87.5%
2 Denver Jones	G 37:09	7-13	2-6	4-5	0 8 8	2 4 20	3	0	0	0	1 8	8	2nd FG%	12-26 46.2%
4 Arturo Dean	G 30:36	7-13	0-1	1-2	1 0 1	0 2 15	0	3	2	1	0 -9	-9	3PT%	2-9 22.2%
23 Petar Krivokapic	22:49	1-3	1-1	2-2	0 4 4	1 1 5	0	2	0	1	0 -3	-3	FT%	3-4 75%
3 Javante Hawkins	15:01	1-2	1-2	0-0	0 0 0	0 0 0	3	2	0	0	0 3	3	GM FG%	24-51 47.1%
21 John Williams Jr.	08:09	0-2	0-1	0-0	0 1 1	1 2 0	0	0	0	1	0 -6	-6	3PT%	4-17 23.5%
44 Seth Pinkney	07:45	1-2	0-0	0-0	0 1 1	4 0 2	0	0	0	0	1 8	8	FT%	10-12 83.3%
12 Dante Wilcox	02:13	0-0	0-0	0-0	0 0 0	2 0 0	0	0	0	0	0 -7	-7	Dead Ball Rebounds: 2, 0	
24 Jaden Grant	12:19	0-2	0-0	0-0	0 3 3	0 0 1	0	1	0	1	0 1	1		
Team					0 0 0	0 0	0	1						
Totals		24-51	4-17	10-12	3 26 29	14 13 62	7	8	7	3 2 2	2	2		

Technical Fouls: NONE

	CLT	FIU
Biggest lead	9 (1st 10:35)	6 (2nd 10:13)
Best Scoring Run	9 (2nd 17:22)	11 (1st 3:22)
Lead Changes	5	
Times Tied	13	
Time with Lead	20:07	13:01

Points from	CLT	FIU
Turnovers	11	14
Paint	20	36
Second Chance	8	2
Fast Breaks	0	6
Bench	13	10


Period by Period Scoring			
	1st	2nd	TOT
CLT	33	27	60
FIU	33	29	62





## BOX SCORES - GAME 21 (WESTERN KENTUCKY, 78-69)\*

## GAME 22 (MIDDLE TENNESSEE, 82-74)\*



Official Basketball Box Score - Final

Western Ky. at FIU

01/28/23 Ocean Bank Convocation Center, Miami, Fla.

2022-23 Men's Basketball

Game Time: 7:00 PM

Game Duration: 1:44

Attendance: 1,417

Western Ky. - 69

Record: 11-10 (3-7)

NO. Name	Min	FG M-A	3P M-A	FT M-A	Rebounds OR DR TOT	Fouls PF FD	TP	AS	TO	ST	Blocks BS BA	+/-
3 Jaius Hamilton	F 29:44	3-6	2-4	3-4	3 4 7	3 4	11	1	3	0	0 1	-3
33 Jamarian Sharp	C 29:47	6-7	0-0	3-4	3 3 6	1 3	15	1	0	0	3 0	-12
2 Jordan Rawls	G 35:03	3-9	0-2	1-1	0 0 0	1 2	7	7	3	3	0 0	-5
13 Emmanuel Akot	G 21:52	0-2	0-1	0-0	1 1 2	1 0	0	3	3	0	0 0	-1
20 Dayvion McKnight	G 36:20	9-17	2-3	3-3	0 4 4	1 2	23	1	3	3	0 1	-8
11 Dontale Allen	G 19:57	3-14	3-11	0-0	1 1 2	3 0	9	0	2	1	0 0	-3
24 Tyronne Marshall	16:56	1-3	0-1	2-2	5 1 2	1 1	4	0	2	0	0 0	-4
4 Khristian Lander	06:48	0-1	0-0	0-0	0 1 1	0 2	0	0	1	0	0 0	-10
1 Fallou Diagne	03:33	0-0	0-0	0-0	0 2 2	0 0	0	0	0	0	0 0	0
Team					1 4 5	0	0	0	0	0	0	0
Totals	25:59	7-22	12-14	14-22	36 11 14	69	13	17	7	3	3	-9

Shooting By Period

1st FG% 13-32 40.6%

3PT% 6-15 40.0%

FT% 4-5 80%

2nd FG% 12-27 44.4%

3PT% 1-7 14.3%

FT% 8-9 88.9%

GM FG% 25-59 42.4%

3PT% 7-22 31.8%

FT% 12-14 85.7%

Dead Ball Rebounds: 3.0

Technical Fouls: NONE

FIU - 78

Record: 10-11 (4-6)

NO. Name	Min	FG M-A	3P M-A	FT M-A	Rebounds OR DR TOT	Fouls PF FD	TP	AS	TO	ST	Blocks BS BA	+/-
0 Nick Guadarrama	F 21:13	2-5	1-3	0-0	1 1 2	2 1	5	2	1	0	0 0	9
33 Mohamed Sanogo	F 21:51	4-7	0-0	0 2 5	7 1 0	8	1	0	1	1	1 5	
2 Denver Jones	G 31:47	6-14	3-7	2-2	1 2 3	0 3	17	3	4	2	0 0	8
4 Arturo Dean	G 31:08	6-11	1-3	2-3	2 4 6	3 4	15	6	2	3	0 1	7
23 Petar Krivokapic	G 25:42	3-8	2-6	0-0	0 1 1	1 0	8	0	2	3	0 1	0
1 Dashon Gittens	19:26	4-6	1-2	0-0	0 0 0	0 1	9	1	0	0	1 0	9
44 Seth Pinkney	18:16	1-1	0-0	0-0	1 1 2	3 1	2	0	1	1	1 0	7
3 Javante Hawkins	17:54	6-8	2-3	0-0	0 2 2	3 1	14	1	0	0	0 0	3
21 John Williams Jr.	05:22	0-1	0-1	0-0	0 0 0	0 0	0	0	0	0	0 0	-6
24 Jaden Grant	07:21	0-0	0-0	0-0	0 0 0	1 0	0	1	1	1	0 0	3
Team					0 2 2	0	0	0	0	0	0	0
Totals	32:61	10-25	4-5	7 18	25 14 11	78	15	11	11	3	3	9

Shooting By Period

1st FG% 14-29 48.3%

3PT% 4-12 33.3%

FT% 2-2 100%

2nd FG% 18-32 56.3%

3PT% 6-13 46.2%

FT% 2-3 66.7%

GM FG% 32-61 52.5%

3PT% 10-25 40.0%

FT% 4-5 80.0%


Dead Ball Rebounds: 1.1

Technical Fouls: Sanogo 2nd 7:34

	WKU	FIU
Biggest lead	10 (1st 8:00)	18 (2nd 3:55)
Best Scoring Run	8 (1st 8:00)	10 (1st 5:41)
Lead Changes	3	5
Times Tied	5	3
Time with Lead	22:17	14:36

	WKU	FIU
Points from Turnovers	10	27
Paint	32	40
Second Chance	12	7
Fast Breaks	10	14
Bench	13	25

	1st	2nd	TOT
WKU	36	33	69
FIU	34	44	78



Official Basketball Box Score - Final

Middle Tenn. at FIU

01/28/23 Ocean Bank Convocation Center, Miami, Fla.

2022-23 Men's Basketball

Game Time: 7:00 PM

Game Duration: 2:04

Attendance: 1,311

Middle Tenn. - 74

Record: 13-9 (6-5)

NO. Name	Min	FG M-A	3P M-A	FT M-A	Rebounds OR DR TOT	Fouls PF FD	TP	AS	TO	ST	Blocks BS BA	+/-
2 DeAndre Dishman	F 25:21	2-2	0-0	2-4	1 3 4	2 4	6	3	1	1	0 0	-6
4 Justin Bufford	G 34:10	3-9	1-4	2-2	0 3 3	2 1	9	1	0	2	0 0	-7
5 Eli Lawrence	G 25:33	4-7	2-5	6-6	1 1 2	4 3	16	0	0	3	0 0	-8
12 Teafale Lenard	G 29:04	3-8	1-3	0-0	0 4 4	1 1	7	1	5	4	2 1	0
24 Camryn Weston	G 28:29	5-9	1-4	2-2	2 3 5	3 4	13	3	6	3	0 0	-1
10 Elias King	G 13:33	4-7	2-4	1-2	1 1 2	1 1	11	0	1	0	0 1	-6
13 Trevon Smith	G 03:15	0-0	0-0	0-0	0 1 1	2 0	0	1	0	0	0 0	0
31 Jared Coleman-Jones	G 14:39	4-6	0-0	0 2 2	4 0	8	1	1	0	0	0 0	-2
3 Justin Porter	G 12:40	0-4	0-2	0-1	2 0 2	1 1	0	1	2	0	0 0	-8
1 Tyler Millin	G 13:16	1-2	1-2	1-4	1 1 2	0 3	4	0	0	0	0 0	-2
Team					0 2 2	0	0	0	0	0	0	0
Totals	26:54	8-24	14-21	8 21	29 20	18 74	11	16	13	2 2	-8	

Technical Fouls: NONE

FIU - 82

Record: 11-11 (5-6)

NO. Name	Min	FG M-A	3P M-A	FT M-A	Rebounds OR DR TOT	Fouls PF FD	TP	AS	TO	ST	Blocks BS BA	+/-
0 Nick Guadarrama	F 29:04	4-7	4-7	0-0	1 5 6	3 0	12	0	2	1	0 1	0
33 Mohamed Sanogo	F 19:38	3-5	0-0	1-2	3 3 6	4 2	7	0	1	2	2 0	-1
2 Denver Jones	G 31:02	6-15	3-7	6-6	1 6 7	1 6	21	3	2	1	0 1	-1
4 Arturo Dean	G 33:00	2-6	0-0	2-3	2 4 6	4 2	6	7	7	4	0 0	16
23 Petar Krivokapic	G 19:28	2-5	2-2	0-0	0 1 1	1 0	6	0	0	0	0 0	2
1 Dashon Gittens	G 26:06	5-9	1-3	1-2	3 2 5	0 4	12	1	3	0	0 0	3
44 Seth Pinkney	G 13:57	1-1	0-0	2-2	0 2 2	3 3	4	0	0	0	0 0	11
3 Javante Hawkins	G 19:44	4-6	2-3	2-2	1 0 1	1 2	12	2	3	1	0 0	3
21 John Williams Jr.	G 08:01	1-3	0-1	0-0	0 0 0	1 1	2	0	0	1	0 0	7
Team					0 3 3	0	0	1	0	0	0	0
Totals	28:57	12-23	14-17	11 26	37 18	20 82	13	19	10	2 2	8	

Technical Fouls: NONE

MTSU		FIU	
Biggest lead	4 (1 <sup>st</sup> 16:27)	13 (2 <sup>nd</sup> 17:12)	
Best Scoring Run	8 (2 <sup>nd</sup> 12:39)	10 (2 <sup>nd</sup> 1:56)	
Lead Changes	3		
Times Tied	2		
Time with Lead	03:21	35:02	

Points from Turnovers		MTSU		FIU	
Paint	28	36	30		
Second Chance	9	11			
Fast Breaks	12	8			
Bench	23	30			

Period by Period Scoring			
	1st	2nd	TOT
MTSU	39	35	74
FIU	44	38	82

## BOX SCORES - GAME 23 (AT CHARLOTTE



## BOX SCORES - GAME 25 (LOUISIANA TECH, 66-62)\*

## GAME 26 (RICE, 78-85)\*



Official Basketball Box Score - Final  
**Louisiana Tech at FIU**  
02/09/23 Ocean Bank Convocation Center, Miami, Fla.  
2022-23 Men's Basketball

Game Time: 7:00 PM  
Game Duration: 2:09  
Attendance: 1,170

Officials: Antonio Petty, Olands Pools, Darron George

### Louisiana Tech - 62

Record: 13-11 (6-7)

NO.	Name	Min	FG M-A	3P M-A	FT M-A	Rebounds OR DR TOT	Fouls PF FD	TP	AS	TO	ST	Blocks BS BA	+/-
1	Kenny Hunter	F 20:09	4-5	0-0	0-0	2 2 4	1 0	8	0	2	0	1 0	0
2	Dravon Mangum	F 19:51	0-4	0-2	0-0	2 2 4	5 4	0	0	0	1	0 1	-7
22	Isaiah Crawford	F 30:33	4-9	2-3	1-3	2 4 6	3 3	11	4	6	4	1 0	-7
20	Jordan Crawford	G 22:20	1-6	0-3	0-0	0 3 3	4 2	2	3	3	2	0 1	0
24	Cobe Williams	G 33:17	5-15	2-7	4-6	2 3 5	5 4	16	2	9	2	0 1	-5
4	Kaleb Stewart	30:30	4-13	4-13	1-2	0 4 4	2 2	13	2	0	1	1 0	-2
3	Quandre Bullock	19:23	3-6	0-0	1-2	0 3 3	1 3	7	0	0	0	1 1	-1
5	Terran Williams	05:23	1-2	1-2	0-0	0 1 1	0 0	3	0	1	0	0 0	4
14	Will Allen	11:04	1-2	0-0	0-0	3 0 3	0 1	2	0	0	0	0 0	0
0	Keaston Willis	07:30	0-1	0-1	0-0	0 2 2	1 0	0	0	1	0	0 0	-2
Team						8 3 11		0	0	1			
Totals			23-63	9-31	7-13	19 27 46	22 19	62	11	23	10	4 4	-4

Technical Fouls: NONE

### FIU - 66

Record: 13-12 (7-7)

NO.	Name	Min	FG M-A	3P M-A	FT M-A	Rebounds OR DR TOT	Fouls PF FD	TP	AS	TO	ST	Blocks BS BA	+/-
0	Nick Guadarrama	F 25:00	3-5	2-3	0-0	1 7 8	2 1	8	0	4	0	1 0	11
33	Mohamed Sanogo	F 23:30	5-5	0-0	1-3	1 3 4	1 2	11	0	3	0	1 0	2
2	Denver Jones	G 35:03	7-16	0-6	7-11	1 1 2	2 8	21	3	4	4	0 1	13
4	Arturo Dean	G 30:22	4-9	0-1	2-2	1 4 5	4 3	10	2	4	5	0 1	4
23	Petar Krivokapic	G 23:59	2-3	2-3	6-9	0 2 2	2 4	12	0	0	1	0 0	4
1	Dashon Gittens	22:09	0-4	0-0	2-2	1 2 3	4 1	2	2	1	0	0 2	7
3	Javaunte Hawkins	14:40	1-5	0-4	0-0	2 1 3	2 0	2	1	1	0	0 0	-8
44	Seth Pinkney	18:13	0-0	0-0	0-1	0 2 2	2 2	0	0	0	0	2 0	0
21	John Williams Jr.	03:57	0-1	0-1	0-0	0 0 0	0 0	0	0	0	0	0 0	-9
24	Jaden Grant	03:07	0-1	0-0	0-0	0 0 0	0 1	0	0	0	0	0 0	-4
Team						1 3 4		0	0	1			
Totals			22-49	4-18	18-28	8 25 33	19 22	66	8	18	10	4 4	4

Technical Fouls: NONE

	LATECH	FIU
Biggest lead	11 (1 <sup>st</sup> 8:03)	9 (2 <sup>nd</sup> 10:18)
Best Scoring Run	9 (1 <sup>st</sup> 10:04)	17 (2 <sup>nd</sup> 17:07)
Lead Changes	8	
Times Tied	2	
Time with Lead	15:34	21:31

Points from	LATECH	FIU
Turnovers	17	24
Paint	26	30
Second Chance	12	13
Fast Breaks	4	8
Bench	25	4

Period by Period Scoring	1st	2nd	TOT
LATECH	30	32	62
FIU	28	38	66



Official Basketball Box Score - Final  
**Rice at FIU**  
02/11/23 Ocean Bank Convocation Center, Miami, Fla.  
2022-23 Men's Basketball

Game Time: 7:00 PM  
Game Duration: 1:53  
Attendance: 1,202

Officials: Kevin Mathis, Craig Murley, James Duke

### Rice - 85

Record: 16-9 (7-7)

NO.	Name	Min	FG M-A	3P M-A	FT M-A	Rebounds OR DR TOT	Fouls PF FD	TP	AS	TO	ST	Blocks BS BA	+/-
15	Max Fiedler	F 35:06	6-8	0-0	2-5	4 3 7	2 7	14	2	2	2	1 0	5
2	Mekhi Mason	G 26:38	3-8	1-2	0-0	1 2 3	5 2	7	0	2	0	0 1	5
3	Travis Eevee	G 37:05	7-15	4-10	6-7	1 1 2	1 4	24	3	2	0	1 0	10
4	Quincy Olivari	G 38:40	10-19	6-12	2-4	1 8 9	3 2	28	5	1	1	0 2	6
5	Cameron Sheffield	G 31:12	1-5	1-3	0-0	2 4 6	0 1	3	1	1	1	0 0	3
13	Andrew Akuchie	04:54	1-1	0-0	1-2	0 3 3	1 1	3	0	0	0	0 0	2
23	Alam Husseinovic	09:13	1-4	1-4	0-0	1 2 3	0 0	3	0	0	0	0 0	0
24	Jake Lippert	14:46	1-1	1-1	0-0	0 1 1	1 0	3	1	0	0	0 0	0
10	Mason Jones	02:24	0-0	0-0	0-0	0 0 0	0 1	0	0	1	0	0 0	-6
Team						1 2 3		0	0	1			
Totals			30-61	14-32	11-18	11 26 37	13 18	85	12	10	4	2 3	7

Technical Fouls: NONE

### FIU - 78

Record: 13-13 (7-8)

NO.	Name	Min	FG M-A	3P M-A	FT M-A	Rebounds OR DR TOT	Fouls PF FD	TP	AS	TO	ST	Blocks BS BA	+/-
33	Mohamed Sanogo	F 27:05	3-4	0-0	0-0	0 7 7	1 2	6	1	0	1	2 0	-10
1	Dashon Gittens	G 12:25	1-3	0-1	0-0	0 1 1	5 1	2	0	1	1	0 0	3
2	Denver Jones	G 32:45	10-14	1-4	6-6	1 0 1	5 7	27	2	4	0	0 1	-7
4	Arturo Dean	G 33:32	5-15	0-2	0-0	0 2 2	1 1	10	2	1	2	0 1	-10
23	Petar Krivokapic	G 30:28	2-4	2-4	2-3	0 2 2	1 2	8	0	0	1	0 0	-10
3	Javaunte Hawkins	20:09	3-7	1-3	0-0	0 2 2	1 0	7	3	0	0	0 0	-1
44	Seth Pinkney	11:29	1-1	0-0	0-0	2 0 2	2 0	2	0	1	0	1 0	4
21	John Williams Jr.	22:36	8-11	0-2	0-0	0 3 3	2 0	16	1	0	0	0 0	0
24	Jaden Grant	06:38	0-2	0-0	0-0	0 3 3	0 0	0	0	0	0	0 0	0
11	Jayden Brewer	02:53	0-0	0-0	0-0	0 1 1	0 0	0	0	0	0	0 0	-4
Team						0 2 2		0	0	0			
Totals			33-61	4-16	8-9	3 23 26	18 13	78	9	7	5	3 2	-7

Technical Fouls: NONE

	RICE	FIU
Biggest lead	16 (2 <sup>nd</sup> 8:44)	3 (1 <sup>st</sup> 4:56)
Best Scoring Run	8 (1 <sup>st</sup> 17:55)	11 (2 <sup>nd</sup> 1:59)
Lead Changes	8	
Times Tied	4	
Time with Lead	32:49	04:35

Points from	RICE	FIU
Turnovers	9	16
Paint	26	48
Second Chance	13	6
Fast Breaks	3	12
Bench	9	25

Period by Period Scoring	1st	2nd	TOT
RICE	41	44	85
FIU	40	38	78

## BOX SCORES - GAME 27

## GAME 28