



# 2018-19 FIU PANTHERS MEN'S BASKETBALL GAME NOTES

Primary Contact: Michael Hogan | Phone: (W) 305-348-1496 (C) 813-469-0616 | Email: mihogan@fiu.edu  
Twitter: @FIUHoops | Instagram: FIUAthletics | Facebook: facebook.com/FIUMensBasketball | Web: FIUSports.com

## 2018-19 FIU SCHEDULE/RESULTS

### NOVEMBER

7	Webber International (CUSA TV)	W, 110-84
9	Johnson & Wales (DH) (CUSA TV)	W, 117-47
13	Milwaukee (CUSA TV)	W, 86-83
16	at Fordham ^ (ESPN+)	L, 83-77
17	vs. Columbia ^	W, 98-87
18	vs. Youngstown State ^	W, 102-93
23	Ave Maria (CUSA TV)	W, 104-82
28	at Florida Gulf Coast (ESPN+)	W, 81-80

### DECEMBER

1	at Arkansas (SEC Network Plus)	L, 121-89
13	North Florida (CUSA TV)	W, 102-89
18	USF (CUSA TV)	L, 82-72
20	Florida Memorial (CUSA TV)	W, 108-67
30	at Ohio	L, 68-66

### JANUARY

3	at Middle Tennessee* (ESPN3/ESPN+)	W, 83-76
5	at UAB* (ESPN+)	L, 84-65
10	Charlotte* (CUSA TV)	W, 69-66
12	Old Dominion* (ESPN3/ESPN+)	L, 75-74
17	at WKU* (beIN Sports)	W, 77-76
19	at Marshall* (ESPN3/ESPN+)	7 p.m.
23	at Florida Atlantic* (CUSA TV)	7 p.m.
26	Florida Atlantic* (CUSA TV)	7 p.m.
31	Southern Miss* (CUSA TV)	7 p.m.

### FEBRUARY

2	Louisiana Tech* (ESPN3/ESPN+)	7 p.m.
7	at UTSA* (ESPN3/ESPN+)	8 p.m.
9	at UTEP* (CUSA TV)	9 p.m.
14	Rice* (CUSA TV)	7 p.m.
16	North Texas* (ESPN3/ESPN+)	2 p.m.
23	TBD* \$	TBD
28	TBD* \$	TBA

### MARCH

3	TBD* \$	TBD
6	TBD* \$	TBD
9	TBD* \$	TBD
13	C-USA Tournament First Round #	TBD
14	C-USA Tournament Quarterfinals #	TBD
15	C-USA Tournament Semifinals #	TBD
16	C-USA Tournament Championship #	TBD

^ Johnny Bach Classic Hosted by Fordham University, Bronx, N.Y.

\* Conference USA Game | \$ C-USA Bonus Play (see page 4 for details)

# Conference USA Tournament, Frisco, Texas

All times are Eastern time and are subject to change

## GAME 19 | SAT., JAN. 19 | 7 P.M. | CAM HENDERSON CENTER, HUNTINGTON, W.VA.

### FIU PANTHERS 12-6 (3-2 C-USA)



AT



### MARSHALL THUNDERING HERD 11-6 (4-0 C-USA)

Last Game \_\_\_\_\_ Jan. 17 at WKU, W, 77-76  
Next Game \_\_\_\_\_ Jan. 23 at Florida Atlantic, 7 p.m.  
Head Coach \_\_\_\_\_ Jeremy Ballard  
Alma Mater \_\_\_\_\_ Colgate, 2003  
Career Record \_\_\_\_\_ 12-6 (First season)  
at FIU \_\_\_\_\_ Same

Last Game \_\_\_\_\_ Jan. 17 vs. Florida Atlantic, W, 96-84  
Next Game \_\_\_\_\_ Jan. 21 at WKU, 9 p.m.  
Head Coach \_\_\_\_\_ Dan D'Antoni  
Alma Mater \_\_\_\_\_ Marshall, 1970  
Career Record \_\_\_\_\_ 84-68 (Fifth season)  
at Marshall \_\_\_\_\_ Same

## GAMEDAY INFORMATION

TV/Video \_\_\_\_\_ ESPN+  
\_\_\_\_\_ Jake Griffith (Play-by-play)  
\_\_\_\_\_ Bob Bolen (Analyst)  
Radio \_\_\_\_\_ Marshall IMG Sports Network/FIUSports.com

Live Stats \_\_\_\_\_ FIUSports.com  
Series \_\_\_\_\_ Marshall leads series, 6-1  
Twitter Updates \_\_\_\_\_ @FIUHoops  
Tickets \_\_\_\_\_ Marshall Ticket Office 800-THE-HERD

## QUICK HITS

■ FIU continues its three-game road stretch as it travels to Huntington, West Virginia, to face Marshall on Jan. 19 ... Game time is set for 7 p.m. and can be seen on ESPN+ ... The Panthers look to improve to 13-6 on the year and 4-2 in Conference USA.

■ FIU's 12-6 start is tied for the best 18-game start in program history, joining the 1997-98 squad that also started the season 12-6.

■ FIU comes into the Marshall game following a 77-76 win over WKU on Jan. 17 ... Osasumwen Osaghae led five players in double figures with 16 points to go along with 10 rebounds for his third career double-double.

■ Through Jan 17, Brian Beard, Jr. leads NCAA in steals-per-game (3.3) and total steals (60) ... Osasumwen Osaghae is eighth in the nation in locked shots-per-game (3.4) ... FIU is also fourth in scoring (87.8).


## FIU PROBABLE STARTERS



G | 4 | Sr.

**BRIAN  
BEARD, JR.**

PPG 19.3  
RPG 3.7  
APG 6.4  
SPG 3.3



G | 3 | Jr.

**TREJON  
JACOB**

PPG 11.7  
RPG 4.1  
APG 0.6  
SPG 1.3



G | 5 | Fr.

**ANTONIO  
DAYE, JR.**

PPG 7.8  
RPG 2.9  
APG 2.3  
SPG 1.6



F | 10 | R-Jr.

**DEVON  
ANDREWS**

PPG 13.9  
RPG 5.2  
APG 1.6  
SPG 1.8



C | 34 | Jr.

**OSASUMWEN  
OSAGHAЕ**

PPG 9.1  
RPG 7.9  
BPG 2.8  
SPG 0.7

## FIU QUICK FACTS

## THE UNIVERSITY

City/Zip Code	Miami, Fla./33199
Founded/Opened	1965/1972
Enrollment	56,000
Nickname	Panthers
Arena	Lime Court at FIU Arena
Capacity	5,000
Affiliation	NCAA Division I
Conference	Conference USA
President	Dr. Mark B. Rosenberg
Faculty Representative	Dr. Pete E.C. Markowitz
Exec. Dir. of Sports & Entertainment	Pete Garcia
Senior Woman Administrator	Julie Berg

## BASKETBALL HISTORY

First Year	1981-82
All-Time Record*	420-641 (38th year)
Actual On-Court Record	437-625
All-Time C-USA Record	36-57 (Sixth season)
All-Time Sun Belt Record**	71-162/.307 ('98-'99 - '12-'13)
Actual On-Court Sun Belt	80-160/.333
All-Time TAAC Record	58-48/.547 ('91-'92 - '97-'98)
All-Time Post-Season	18-22 (14-20)***
C-USA Tournament	1-3
Sun Belt Tournament	9-14 (6-14)***
TAAC Tournament	8-5
TAAC Champions	1995
NCAA Tournament	0-1
Years in NCAA Tourn./Last	1/1995
Last NCAA opponent	UCLA
Result	Lost, 92-56, NCAA First Round
Post-Season NIT	N/A
All-Time Division I Record	325-499/.394 (292-499/.369)*
All-Time Division II Record	84-77/.522 ('81-'82 - '86-'87)

\* Vacated 32 wins from 2002-03 to 2005-06 due to NCAA sanctions.

\*\* Vacated nine conference wins from 2003-04 to 2005-06 due to NCAA sanctions.

\*\*\* Vacated three conference tourney wins due to NCAA sanctions.

## COACHING STAFF

Head Coach	Jeremy Ballard
Alma Mater, Year	Colgate '03
Record at FIU (Years)	12-6 (First season)
Career Record (Years)	Same
C-USA Record (Years)	3-2 (First season)
Associate Head Coach	David Cason, Illinois State '96
Assistant Coaches	Jesse Bopp, Plymouth State '07 Joey Rodriguez, VCU '11
Director of Basketball Operations	Mike Oliva, FIU '12, '14
Asst. Dir. Basketball Operations	Zavier Anderson, Clemson '11
Assist Strength & Conditioning	Thomas Carroll, Miami (Fla.) '05

## ATHLETIC MEDIA RELATIONS

Director of Sports Information/Basketball Contact	Michael Hogan
Office Phone	(305) 348-1496
Cell Phone	(813) 469-0616
E-mail	mihogan@fiu.edu

## 2018-19 FIU PANTHERS



► Sitting (L-R): Cordell Veira, Isaiah Banks, Brian Beard, Jr., Antonio Daye, Jr., Cameron Corcoran, Marcus Burwell.  
Standing (L-R): Osasumwen Osaghae, Devon Andrews, Trejon Jacob, Willy Nunez, Jr., Michael Douglas, Phillip Smith, James Ametembe, Elhadji Dieng.

No.	Name	P	Ht.	Wt.	Yr.	Hometown/Previous School/High School
0	Phillip Smith	F/G	6-4	183	Fr.	Potomac, Md./The Bullis School
1	Isaiah Banks	G	6-5	180	So.	Conyers, Ga./Heritage
2	Cordell Veira	G	6-4	190	So.	Etobicoke, Ontario, Canada/John Polanyi Institute
3	Trejon Jacob	G	6-5	175	Jr.	Raleigh, N.C./Seminole State College/Millbrook
4	Brian Beard Jr.	G	5-10	175	Sr.	Rancho Cucamonga, Calif./Chaffey College/Rancho Cucamonga
5	Antonio Daye, Jr.	G	6-1	188	Fr.	Durham, N.C./Ft. Lauderdale (Fla.)
10	Devon Andrews	F	6-6	190	R-Jr.	Lorain, Ohio/Pratt C.C./Kent State/Lorain
15	James Ametembe ^	F	6-5	210	Fr.	Accre, Ghana/Westwood Christian School (Fla.)
20	Willy Nunez Jr.	G	6-6	185	R-Jr.	Orlando, Fla./Indian River State College/Oak Ridge
22	Elhadji Dieng	C	6-11	245	Sr.	Mbour, Senegal/Sheridan College/Canarias Basketball Acad.
31	Michael Douglas	F	6-5	210	Sr.	Sachse, Texas/Sachse
34	Osasumwen Osaghae	F	6-7	250	Jr.	Miami, Fla./Robert Morgan H.S. (Southridge Senior)
55	Cameron Corcoran *	G	6-1	170	So.	Orlando, Fla./UALR/Orlando Christian Prep

\* Must sit 2018-19 out due to NCAA transfer rules | ^ Walk-on

## FIU BASKETBALL STAFF

Head Coach: Jeremy Ballard (Colgate '03) – First season at FIU/First overall as head coach  
Associate Head Coach: David Cason (Illinois State '96) – First season at FIU  
Assistant Coach: Jesse Bopp (Plymouth State, '07) – First season at FIU  
Assistant Coach: Joey Rodriguez (VCU '11) – First season at FIU  
Director of Basketball Operations: Mike Oliva (FIU '12, '14) – Seventh season at FIU  
Assistant Director of Basketball Operations: Xavier Anderson (Clemson '11) – First season at FIU  
Strength and Conditioning: Thomas Carroll (Miami '05)  
Certified Athletic Trainer: Mick Thompson (Indiana '10, FIU '14)

## PRONUNCIATION GUIDE

Isaiah Banks: I-ZAY-uh  
Elhadji Dieng: El-HAH-gee Dang  
Trejon Jacob: TRAY-john  
Willy Nunez: Noon-YEZ  
Osasumwen Osaghae: Oh-SAH-Soo Oh-SAH-Guy  
Cordell Veira: Vee-AIR-uh  
James Ametembe: M-uh-TEP-A  
David Cason: KAY-sahn

## HEAD COACH JEREMY BALLARD | 12-6 CAREER RECORD | 3-2 CONFERENCE USA RECORD



Jeremy Ballard was officially introduced as the ninth head coach in the history of the FIU men's basketball program on April 23, 2018, at a press conference in the Ocean Bank Convocation Center.

Ballard arrives at FIU after serving as associate head coach at VCU in 2017-18. He has spent 14 seasons as an assistant coach at the Division I level with coaching stints at Pitt, Illinois State, VCU, Tulsa and his alma mater Colgate.

As associate head coach at VCU, Ballard was reunited with current VCU head coach Mike Rhoades, who he coached with prior on the staff of former VCU head coach and current Texas head coach Shaka Smart. Ballard's main focus was VCU's defense. The Rams finished 18-15 this past season and advanced to the Atlantic 10 Conference Quarterfinals. Forward Justin Tillman was named All-Atlantic 10 Conference First Team, as well as to the All-Defensive Team.

His most successful stretch came with the Rams from 2012-15. Ballard helped lead VCU to a 79-28 mark and three straight NCAA Tournament appearances during his initial tenure in Richmond from 2012-15. During that time, VCU won at least 26 games each season and finished each season ranked in the Associated Press Top-25. In all, Ballard coached three eventual NBA players at VCU, including Troy Daniels, Briante Weber and Treveon Graham.

At the time of his hiring at FIU, Ballard was the sixth former Smart assistant to become a head coach. Rhoades, Will Wade (LSU), Mike Jones (Radford), Jamion Christian (Mount St. Mary's) and Mike Morrell (UNC Asheville) are the others.

Ballard served as an assistant on Kevin Stallings' Pitt staff during the 2016-17 season, where he coached All-ACC Third Team and USBWA All-District II forward Michael Young and All-ACC Honorable Mention selection Jamel Artis. Young led the ACC in scoring averaging 19.6 points per game. Young went on to sign with the Washington Wizards while Artis signed with the Orlando Magic.

In 2015-16, Ballard helped guide Illinois State to an 18-14 overall record and a 12-6 Missouri Valley Conference mark, which tied for second place and signified ISU's highest league finish and most conference wins since 2007-08. Working primarily with Illinois State's forwards, Ballard helped MiKyle McIntosh earn MVC Most-Improved Team accolades. McIntosh was also a 2016 All-MVC Honorable Mention Team selection.

In 2014-15, Ballard helped VCU to its first Atlantic 10 Conference Tournament title. VCU was ranked as high as No. 10 in the Associated Press Top-25 Poll during that period, and on his watch, the Rams earned five all-conference accolades, including two first-team honors.

During his first year as an assistant with the Rams, Ballard worked closely with shooting guard Troy Daniels, who would set a VCU single-season school record with 124 3-pointers. Daniels has since played for four NBA franchises. He signed a multiyear contract extension with the Memphis Grizzlies in 2016 and currently is with the Phoenix Suns.

Ballard's three seasons on Smart's staff at VCU (2012-15) were preceded by five seasons at Tulsa (2007-12) where he helped guide the Golden Hurricane to 109 victories, including three 20-plus win seasons. Tulsa had nine all-conference honorees, including a first-team selection in each of his final four seasons with the Golden Hurricane. Ballard either recruited or coached three NBA players – Jordan Clarkson, Jerome Jordan and Ben Uzoh – during his time at Tulsa.

In his first season, Tulsa piled up 25 wins and a berth in the Conference USA championship game. The Golden Hurricane eventually won the inaugural College Basketball Invitational Championship and that postseason appearance was followed by back-to-back National Invitation Tournament showings.

Prior to his time with the Golden Hurricane, Ballard was an assistant at his alma mater Colgate University (2004-07). During his time as a student-athlete at Colgate, Ballard won the prestigious ECAC Merit Medal Award twice, becoming only the third player in Colgate history to do so. He twice earned Patriot League Academic Honor Roll recognition and was given the title of the team's best defensive player by the coaching staff during his senior season. Ballard also served as a captain during his senior season.

An Atlanta native, Ballard graduated from Colgate in 2003 with a bachelor's degree in English and a minor in religion. He has a son, Khalif Jamal.

THE BALLARD FILE  
AS HEAD COACH...

Year	School	Record	Postseason
2018-19	FIU	12-6	-
Overall		12-6	-

## BALLARD MILESTONE GAMES

## FIRST GAME AS HEAD COACH

Nov. 8, 2018 vs. Webber International, W, 101-84

## FIRST CAREER HEAD COACHING WIN

Nov. 8, 2018 vs. Webber International, W, 101-84

## FIRST CAREER C-USA GAME AS HEAD COACH

Jan. 3, 2019 at Middle Tennessee, W, 83-76

## FIRST CAREER C-USA WIN

Jan. 3, 2019 at Middle Tennessee, W, 83-76

## AS ASSISTANT COACH...

Year	School	Record	Postseason
2004-05	Colgate	12-16	-
2005-06	Colgate	10-19	-
2006-07	Colgate	10-19	-
2007-08	Tulsa	27-14	CBI Finals
2008-09	Tulsa	27-11	NIT 2nd Rd.
2009-10	Tulsa	23-12	NIT 1st Rd.
2010-11	Tulsa	20-13	-
2011-12	Tulsa	19-14	-
2012-13	VCU	27-9	NCAA 2nd Rd.
2013-14	VCU	26-9	NCAA 1st Rd.
2014-15	VCU	26-10	NCAA 1st Rd.
2015-16	Illinois St.	18-14	-
2016-17	Pitt	16-17	-
2017-18	VCU	18-15	-

## JEREMY BALLARD HEAD COACHING RECORD BREAKDOWN

Year	Overall	Home	Road	Neutral	Conf.	Postseason
2018-19	12-6	7-2	3-4	2-0	3-2	0-0
Totals	12-6	7-2	3-4	2-0	3-2	0-0



## TALE OF THE TAPE

## THE MARSHALL SERIES

Series Record	Marshall leads 6-1
FIU at home	Series ties 1-1
FIU at Marshall	Marshall leads 5-0
FIU at neutral site	0-0
First meeting	Nov. 29, 2010 (L, 88-79)
Last meeting	Feb. 8, 2018 (L, 76-66)
Last FIU win	Feb. 15, 2015 (66-62, ot)
Last Marshall win	Feb. 8, 2018 (76-66)
Current streak	Marshall four wins

## STATISTICAL COMPARISON

FIU		MU
12-6	Overall Record	11-6
45.1	Field Goal%	44.7
29.8	3-Pt. Field Goal%	33.9
63.5	Free Throw%	70.1
45.4	Oppt. Field Goal%	46.8
32.8	Oppt. 3-Pt. Field Goal%	36.8
65.6	Oppt. Free Throw%	71.4
36.7	Rebounding Avg.	32.8
-7.4	Rebounding Margin	-8.4
15.8	Assists/Gm.	15.1
14.4	Turnovers/Gm.	12.8
4.6	Blocks/Gm.	4.7
11.6	Steals/Gm.	9.5
87.8	Points/Gm.	80.5
80.3	Points Allowed/Gm.	80.4

## FIU CAREER STATS VS. MARSHALL

No.	Name	G	Ppg	Rpg	Appg
0	Smith	0	0.0	0.0	0.0
1	Banks	1	0.0	0.0	0.0
2	Veira	1	0.0	1.0	0.0
3	Jacob	1	16.0	8.0	1.0
4	Beard Jr.	1	11.0	5.0	2.0
5	Daye, Jr.	0	0.0	0.0	0.0
10	Andrews	0	0.0	0.0	0.0
15	Ametepe	0	0.0	0.0	0.0
20	Nunez Jr.	0	0.0	0.0	0.0
22	Dieng	0	0.0	0.0	0.0
31	Douglas	3	4.3	1.7	0.3
34	Osaghae	1	1.0	3.0	0.0

## PANTHERS' CAREER STARTS

No.	Name	15-16	16-17	17-18	18-19	Tot	GP
0	Smith	-	-	-	-	-	2
1	Banks	-	-	-	-	-	38
2	Veira	-	-	1	-	1	39
3	Jacob	-	-	29	17	46	49
4	Beard Jr.	-	-	31	18	49	49
5	Daye, Jr.	-	-	-	4	4	18
10	Andrews	-	-	-	17	17	17
15	Ametepe	-	-	-	-	-	7
20	Nunez Jr.	-	-	-	9	9	24
22	Dieng	-	-	19	14	33	39
31	Douglas	-	2	5	-	7	105
34	Osaghae	-	-	1	4	5	46

## FOR TICKET INFORMATION

■ For ticket questions or to purchase tickets, call the Marshall athletics ticket office at 800-THE-HERD.

## UP NEXT FOR FIU

■ FIU closes out its three-game road stretch at Florida Atlantic on Jan. 23, at 7 p.m. ... The Panthers return home for a three-game homestand, beginning on Jan. 26, at 7 p.m. against FAU.

## SCOUTING MARSHALL

■ Marshall comes into its game with FIU with an 11-6 record and a 4-0 mark in Conference USA, following its 96-84 win over Florida Atlantic on Jan. 17, in Huntington.

■ Jon Elmore is one of two players averaging double-figures in the scoring column, netting 19.7 points-per-game ... C.J. Burks is second on the team in scoring, averaging 17.2 points-per-contest ... Jannson Williams is grabbing a team-high 4.8 rebounds-per-game.

## THE SERIES AGAINST THE THUNDERING HERD

■ Marshall leads the all-time series against FIU, 6-1, 5-1 with both schools as members of Conference USA.

■ Their has been one overtime game between FIU and Marshall with that coming on Jan. 15, 2015 with the Panthers coming out on top, 66-62.

## FIU All-Time Against Marshall

Nov. 29, 2010	A	L, 79-88
Jan. 30, 2014	A	L, 60-68 (C-USA)
Jan. 15, 2015	H	W, 66-62 (ot) (C-USA)
Feb. 16, 2015	A	L, 69-87 (C-USA)
Jan. 9, 2016	A	L, 99-81 (C-USA)
Dec. 31, 2016	H	L, 94-70 (C-USA)
Feb. 8, 2018	A	L, 76-66 (C-USA)

## LAST TIME OUT

■ FIU is coming off a thrilling 77-76 come-from-behind win over WKU on Jan 17, in Bowling Green ... Osasumwen Osaghae led five players in double figures with 16 points and 10 rebounds, marking his third double-double of his career ... Antonio Daye, Jr. scored 15 points, including 12 in the second half, and Brian Beard, Jr. had 14 points ... Willy Nunez, Jr. and Devon Andrews chipped in with 12 and 11 points, respectively ... Beard, Jr. got the game-winner with a driving baseline layup with 16 seconds left.

■ The Panthers trailed by as many as 16 points (60-44) with 11:29 left in the game ... The deficit was the largest that FIU has come back from this season for a win, surpassing the 15-point deficit that the Panthers came back from against Florida Gulf Coast ... It was FIU's ninth come-from-behind win of the season.

■ FIU, who has been out rebounded 13 times in 17 games this season, and in its last five-straight coming into the WKU game, held a slight 38-36 rebounding advantage, including an 11-8 margin on the offensive glass ... Those 11 offensive rebounds proved to be critical against the Hilltoppers, leading to 13 second-chance points.

## ROAD WARRIORS

■ FIU is in the midst of an eight-game stretch in which six of the games are on the road ... The stretch began on Dec. 30, at Ohio, with a 68-66 last-second loss, and will conclude on Jan. 23, at Florida Atlantic ... In addition to Ohio, FIU has already played at Middle Tennessee (W, 83-76) on Jan. 3, at UAB (L, 84-65) on Jan. 5, and at WKU (W, 77-76), and against Charlotte (W, 69-66) on Jan. 10, and ODU (L, 75-74) on Jan. 12, in the two lone games at home ... Following Marshall the Panthers will close out the stretch at FAU on Jan. 23.

## FIU WEEKLY MEDIA PLANNER

MON. 14	TUE. 15	WED. 16	THURS. 17	FRI. 18	SAT. 19	SUN. 20
Practice 8-10:30 a.m.	Practice 11:15 a.m.- 1:30 p.m. Travel day	Practice TBA	at WKU 8 p.m. ET	Practice TBA Travel day	at Marshall 7 p.m.	Off day Travel day

## CONFERENCE USA BONUS PLAY FORMAT

Within the format, the 14 Conference USA programs will play each other once and their travel partner twice in the first seven weeks of the conference season. At the end of the seven weeks, teams will be placed in one of three groups based on conference standings through the first 14 games of league action. The teams will be divided into two groups of five (1-5 and 6-10) and a group of four (11-14). During the final three weeks, teams will play within their respective grouping for the last four games of conference play. Home and away games within the groups will be determined by a preset formula.

Once all 18 games have been completed, the top 12 teams based on final league standings will be seeded in the conference tournament. Teams will be guaranteed seeding within their respective group. For example, if a program lands in the second group (6-10), it will seed no higher than six and no lower than 10 in the tournament field.



## FILLING THE BUCKET AT HOME

■ FIU is currently averaging 93.7 points-per-game at home this season ... Prior to their home game against USF on Dec. 18 - an 82-73 loss - the Panthers averaged an impressive 103.6 points-per-game at home ... The Panthers have hit the century mark in five of their nine games at home this season ... On the flip-side, FIU is allowing just 75.2 points-per-game on its home floor.

## FIU COME-FROM-BEHIND WINS

■ FIU's 77-76 come-from-behind win at WKU on Jan. 17, was its ninth of the season, out of its 12 total wins ... The largest deficit that the Panthers have come back from was 16 points against the Hilltoppers, surpassing the 15-point deficit against Florida Gulf Coast on Nov. 28, en route to an 81-80 win.

## FIU's Come-From-Behind Wins in 2018-19

Opponent	Deficit	Final Score
vs. Milwaukee	-6	86-83
vs. Columbia	-10	98-87
vs. Youngstown State	-7	102-93
vs. Ave Maria	-5	104-84
at Florida Gulf Coast	-15	81-80
vs. North Florida	-9	102-89
at Middle Tennessee	-14	83-76
vs. Charlotte	-2	69-66
at WKU	-16	77-76

## PANTHERS STREAK COMES TO AN END ...

■ FIU's 121-89 loss at Arkansas on Dec. 1, snapped the Panthers' four-game winning streak, its longest since the 2015-16 season when it won four-consecutive games against Binghamton (66-49), Florida A&M (64-45), Florida Atlantic (76-59) and WKU (75-72) ... Prior to the 2015-16 season the Panthers won six-straight during the 2013-14 campaign.

## ... AND SO DID THE HOME STREAK

■ FIU's 82-73 loss to USF on Dec. 18, snapped the Panthers' 10-game home winning streak, dating back to their 67-64 win against Rice on Feb. 24, 2018 ... Entering the game against the Bulls, it was the 27th longest streak in the nation ... The Panthers' last loss in the OBCC, prior to Dec. 18, was to Old Dominion, 64-54, on Jan. 18, 2018.

## OT WOES

■ Although FIU has not played any overtime games this season, the Panthers have struggled since the 2015-16 season in extra session games, having lost their last 12-straight overtime games, the longest overtime losing streak in the nation ... Six of the 12 losses have been by three points or less ... **FIU's all-time overtime games are listed on page 12.**

## FIU's Total Overtime Games Since 2015-16

**2015-16:** Three (one double overtime)

**2016-17:** Five (one double overtime)

**2017-18:** Four (one triple overtime)

## FIU AMONG THE NATIONS LEADERS

■ Through games of Jan. 17, FIU is first in the nation in turnovers forced (21.9), turnover margin (+7.5), total steals (209, steals-per-game (11.6 apg), and free-throw attempts (513), and fourth in the nation in scoring (87.8 ppg) ... FIU also ranks among the top-30 in several other categories:

### Team

Turnovers Forced	1st	21.9
Turnover Margin	1st	+7.5
Steals-Per-Game	1st	11.6
Total Steals	1st	209
Free-Throw Attempts	1st	513
Scoring Offense	4th	87.8
Three-Point FGA	9th	527
Free Throws Made	10th	326
Assists-Per-Game	49th	15.9

### Individual

Brian Beard, Jr.	Steals-Per-Game	1st	3.3
	Total Steals	1st	60
	Free-Throw Attempts	6th	143
	Assists-Per-Game	14th	6.4
	Free Throws Made	14th	105
	Total Assists	19th	116
	Total Points	41st	347

### Osasumwen Osaghae

	Blocks-Per-Game	8th	2.8
	Total Blocks	12th	42
	Offensive Rebounds-Per-Game	20th	2.8
Willy Nunez, Jr.	Three-Point FGA	30th	144

## OFF TO A FAST START

■ FIU's 12-6 start is tied for the best 18-game start in program history, joining the 1997-98 squad that also started the season 12-6.

## FIU WHEN ...

Leading at halftime	7-0
Trailing at halftime	5-6
Tied at halftime	0-0
Overtime	0-0
FIU shoots 50% or better from field	6-0
FIU shoots 40-49% from field	4-2
FIU shoots under 40% from field	2-4
Opp. shoots 50% or better from field	2-4
Opp. shoots 40-49% from field	7-2
Opp. shoots under 40% from field	2-0
FIU outrebounds opponent	5-0
Opp. outrebounds FIU	7-6
Tied in rebounds	0-0
FIU records 10 or more steals	8-3
FIU records 15 or more assists	9-2
FIU commits less than 15 turnovers	6-4
FIU commits 15 or more turnovers	6-2
FIU commits less turnovers than opp.	12-5
FIU commits more turnovers than opp.	0-0
FIU shoots 70% or better from the line	4-2
FIU shoots under 70% from the line	8-4
FIU scores 59 points or less	0-0
FIU scores between 60-69 points	1-2
FIU scores between 70-79 points	1-3
FIU scores between 80-89 points	3-1
FIU scores between 90-99 points	1-0
FIU scores more than 100 points	6-0
Two or less Panthers score in double figures	0-3
Three Panthers score in double figures	2-1
Four or more Panthers score in double figures	10-2
FIU plays at Ocean Bank Convocation Center	7-2
FIU plays on the road	3-4
FIU plays at a neutral site	2-0
Playing in November	7-1
Playing in December	2-3
Playing in January	3-2
Playing in February	0-0
Playing in March	0-0
Playing on Saturday	1-3
Playing on Sunday	1-1
Playing on Monday	0-0
Playing on Tuesday	1-1
Playing on Wednesday	2-0
Playing on Thursday	5-0
Playing on Friday	2-1
Playing during the afternoon	2-1
Playing during the evening	10-5
Games decided by three points or less	4-2
Games decided by four to 10 points	2-2
Games decided by 11-20 points	3-1
Games decided by more than 20 points	3-1

## SCORING MARGINS

### Points: Margin of victory

1	2	3	4	5	6	7	8	9	10+
2	-	2	-	-	-	1	-	1	6

### Points: Margin of defeat

1	2	3	4	5	6	7	8	9	10+
-	1	-	-	-	1	-	-	1	3

## 2018-19 FIU STARTING LINEUPS

Forward	Forward/Guard	Guard	Guard	Center	W-L
Andrews	Jacob	Burwell	Beard, Jr.	Dieng	4-1
Andrews	Nunez, Jr.	Burwell	Beard, Jr.	Dieng	1-0
Nunez, Jr.	Jacob	Burwell	Beard, Jr.	Dieng	1-0
Andrews	Jacob	Nunez, Jr.	Beard, Jr.	Dieng	4-3
Andrews	Jacob	Daye, Jr.	Beard, Jr.	Osaghae	2-2

## A LOOK AT CONFERENCE USA

## CONFERENCE USA STANDINGS (THROUGH JAN. 17)

	C-USA	Pct.	Over.	Pct.
Marshall	4-0	1.000	11-6	.647
North Texas	4-1	.800	16-2	.889
UTSA	4-1	.800	10-8	.556
Old Dominion	3-2	.600	13-5	.722
FIU	3-2	.600	12-6	.667
UAB	3-2	.600	11-7	.611
Louisiana Tech	3-3	.500	13-6	.684
Southern Miss	3-3	.500	11-7	.611
Florida Atlantic	2-3	.400	11-7	.611
Rice	2-3	.400	7-11	.389
WKU	1-3	.250	8-9	.471
UTEP	1-4	.200	6-10	.375
Charlotte	1-4	.200	4-12	.250
Middle Tennessee	1-4	.200	4-14	.222

## PRESEASON POLL

1. WKU (8)	8. UAB
2. Marshall (5)	9. Middle Tennessee
3. Old Dominion	10. FIU
4. North Texas	11. UTEP
5. UTSA	12. Florida Atlantic
6. Louisiana Tech	13. Charlotte
7. Southern Miss	14. Rice

## CONFERENCE USA SCHEDULE

## January 19

Louisiana Tech at Charlotte  
 FIU at Marshall  
 Florida Atlantic at WKU  
 UTEP at Middle Tennessee  
 Rice at North Texas  
 Southern Miss at Old Dominion  
 UTSA at UAB

## January 21

Old Dominion at Charlotte  
 Marshall at WKU

## January 23

FIU at Florida Atlantic

## January 24

Charlotte at UTSA  
 Marshall at Louisiana Tech  
 Middle Tennessee at Rice  
 UAB at North Texas  
 Old Dominion at UTEP  
 WKU at Southern Miss

All times are Eastern



## DROPPIN' SOME' C-NOTES

■ FIU's 117 points against Johnson & Wales marked the second-straight game that the Panthers reached the century mark ... The Panthers scored 110 points in the season-opening 110-84 win over Webber International on Nov. 7 ... Prior to this season, the last time that an FIU team hit the 100-point mark in regulation was on Feb. 26, 1998, pouring in 101 points against Centenary in a 101-74 win in the TAAC Tournament ... That was the second of two-straight games where the Panthers scored 100-or-more points ... FIU also did it five days before in a 117-79 win over Troy on Feb. 21, 1998.

■ FIU logged its third 100-plus-point game when it scored 102 points in a 102-93 win over Youngstown State on Nov. 18, and also accomplished the feat in its next outing, against Ave Maria on Nov. 23, in a 104-84 win in the Johnny Bach Classic at Fordham.

■ The Panthers hit the 100-point plateau on Dec. 13, with a 102-89 win against North Florida, and most recently poured in 108 points in a 108-67 win over Florida Memorial on Dec. 20.

■ The Panthers' six 100-point games are tied for the second most in a season in school history, joining the 1982-83 team ... The most 100-point outings in a season for FIU came during the 1997-98 campaign with seven.

## A SEASON'S WORTH IN 20 MINUTES

■ During the 2017-18 season, FIU averaged 70.7 points-per-game, and scored 70-or-more points in 14 of their 32 games ... On Nov. 10, against Johnson & Wales, FIU hit that scoring average from a year ago, however it did it in the first half, leading at the break, 70-27.

■ FIU's first half total was three shy of equaling the school record for points in a half, set against Miami Christian on Dec. 16, 1982, when the Panthers scored 73 points in a 137-54 win ... That game against Miami Christian is the game that FIU still holds records for points in a game and margin of victory (+83).

## WREAKING HAVOC

■ FIU has certainly caused issues for its opponents, defensively, in its 18 games this season, issues that have also led to production on the offensive end.

■ The Panthers have forced its foes into 394 turnovers on the year, for an average of 21.9 per-outing, and have forced their opponents into 20-or-more turnovers in 11 of the 18 games, and better than 30 twice ... In comparison, prior to this season and dating back to the 2012-13 season, FIU had forced its opposition into 20-or-more turnovers in just six games, with the most during that stretch being two, during 2017-18.

■ This season, FIU has benefited from its defense, getting 387 of its 1,581 total points off the opponents' 394 turnovers, or 24.5 percent of its scoring.

## FIU's Points Off Turnovers During 2018-19

Opponent	Oppt. TO	FIU POT
Webber International	26	32
Johnson & Wales	29	34
Milwaukee	22	17
Fordham	11	19
Columbia	14	21
Youngstown State	23	19
Ave Maria	32	43
FGCU	19	20
Arkansas	14	23
North Florida	18	23
USF	33	29
Florida Memorial	25	36
Ohio	23	24
Middle Tennessee	21	21
UAB	16	9
Charlotte	23	23
Old Dominion	21	20
WKU	18	10

## NEW LOOK PANTHERS

■ FIU has eight players returning from last year, including two of the more exciting players in Conference USA - Brian Beard, Jr. and Trejon Jacob - however it also welcomes six new additions to the hardwood, and four new faces calling the shots on the sidelines.

■ The Panthers added three freshman in Phillip Smith, Antonio Daye, Jr., and James Ametepe (walk on), in addition to junior college transfer Devon Andrews ... FIU also welcomed Cameron Corcoran, a transfer from Little Rock, who will sit out the 2018-19 season due to NCAA transfer rules.

■ Jeremy Ballard, the sixth member of the Shaka Smart coaching tree (at the time of his hiring), will walk the sidelines as a head coach for the first time in his career during the 2018-19 campaign ... He has assembled a veteran staff of assistants - Associate Head Coach David Cason (came from FGCU), assistant coaches Jesse Bopp (came from IMG Academy) and Joey Rodriguez (came from VCU) - that also join him in their first seasons at FIU.

## Shaka Smart Coaching Tree

Jeremy Ballard \_\_\_\_\_ FIU  
 Jamion Christian \_\_\_\_\_ Mount St. Mary's, Siena  
 Mike Jones \_\_\_\_\_ Radford  
 Mike Morrell \_\_\_\_\_ UNC Asheville  
 Mike Rhoades \_\_\_\_\_ Rice, VCU  
 Will Wade \_\_\_\_\_ Chattanooga, VCU, LSU

■ A catalyst of VCU's historic 2011 Final Four squad, and one of the most beloved Rams in program history, Joey Rodriguez comes to FIU after serving one season as director of player development at VCU where he worked with Ballard, and former Rice Head Coach Mike Rhoades ... Rodriguez starred for VCU as a point guard from 2007-11 ... Rodriguez was one of the driving forces behind VCU's 2011 march from the NCAA First Four to the Final Four ... He averaged 10.4 points, 5.2 assists and 3.2 rebounds that season, including 9.0 points and 7.7 assists in the Rams' five NCAA Tournament wins, before losing to Butler, 70-62, in the National Semifinals.

### BRIAN BEARD, JR. NOTES

■ Had a banner season during his first year with the Panthers, being named Third Team All-Conference USA and was also selected to the C-USA All-Defensive Team ... Averaged a team-high 16.4 points-per-game for FIU, which was good enough for ninth in Conference USA, and a team-best 2.9 steals-per-outing, which was first in C-USA and fifth in the nation ... He also led the team, and was fifth in C-USA, in assists logging 5.7 per-game.

■ Beard, Jr. set the school single-season records for steals (90) and assists (178) last year ... In addition, his 508 points scored, during 2017-18, was the eighth most scored in a single season at FIU, and the third most scored by a junior ... Netted double figures in 28-of-31 games played, and 20-or-more points nine times.

### Single Season Assists Leaders

1. Brian Beard, Jr. (2017-18)	178
2. Carlos Arroyo (1997-98)	135
3. Benny Valdes (1991-92)	123
4. Ronnie Bryant (1987-88)	119
5. Carlos Arroyo (2000-01)	117

### Single Season Steals Leaders

1. Brian Beard, Jr. (2017-18)	90
2. Carlos Morban (2001-02)	87
3. Jeremy Allen (2011-12)	77
4. Deric Hill (2012-13)	75
5. Bobby Lester (1983-84)	67

■ Beard, Jr. currently leads the team in scoring (19.3 ppg), assists (6.4 apg), and steals-per-game (3.3 spg) ... In addition, he leads Conference USA in steals, is second in assists and fourth in scoring (through Jan. 17).

■ Beard, Jr. has scored double figures in 43 of his 49 games at FIU, including a career-high 36 points against Youngstown State on Nov. 18 ... He also poured in 30 points in the season finale against Southern Miss on March 7, in the Conference USA Tournament first round ... He has netted 20-or-more points in 18 games - and in eight of his last 15 - and 25-or-better in seven.

■ Beard, Jr. has handed out five-or-more assists in 35 games with FIU, and seven-or-better 23 times, including in the last 11 out of 19 games dating back to last year ... He dropped a career-high 10 dimes against Louisiana Tech on Feb. 3, 2017, and equaled that against Columbia on Nov. 17, and Old Dominion on Jan. 12 ... Beard, Jr. has dished out 116 assists in 18 games this year.

■ Beard, Jr. has also recorded 10 games with five-plus steals, equaling his career-high of six, four-times, at USF on Dec. 11, 2017, Hartford on Dec. 22, 2017, Florida Atlantic on Dec. 30, 2017, and at Fordham on Nov. 16, 2018.

■ In netting his career-high of 36 points against Youngstown State on Nov. 18, Beard, Jr. shot 69.2 percent (9-for-13) from the field and was 16-for-20 (80.0 percent) from the free-throw line in the win ... In addition, he dished out seven assists against the Penguins.

■ Beard, Jr. turned in an impressive outing in a loss at Arkansas on Dec. 1, recording 21 points, sharing team-high rebounding honors with eight, dishing out six assists and logging five steals against the Razorbacks.

■ The California native had a solid performance against North Florida on Dec. 13, pouring in a game-high 29 points to go along with a team-high eight rebounds, six assists and four steals ... Beard, Jr. was 9-for-19 (47.4 percent) from the field and 10-of-12 (83.3 percent) from the charity stripe.

■ Beard, Jr. got the Conference USA season off to a rousing start, pouring in a game-high 28 points against Middle Tennessee on Jan. 3 ... In addition to his scoring total, he also handed out seven dimes.

■ Beard, Jr. had a 28-point, 10-assist, four-steal performance versus Old Dominion on Jan. 12 ... It marked Beard, Jr.'s second-career double-double and first of the year.

■ Beard, Jr. has made considerable improvements on his shooting from the free-throw line since the start of the season ... In his first five games, he was shooting just 61.2 percent (30-for-49) from the line, with his best percentage being 75.0 percent (3-for-4) against Johnson & Wales on Nov. 9 ... However, in his last 13 outings, Beard, Jr. is shooting at an 79.8 percent (75-for-94) clip, having hit below 80.0 percent just four times, coming at Florida Gulf Coast (33.3 percent, 1-for-3), at Middle Tennessee (74.1 percent, 5-for-7), at UAB (75.0 percent, 6-for-8) and at home against Old Dominion (75.0 percent, 9-for-12).

## STAT GEEK STATS

### FIU SPLITS: HOME, ROAD & NEUTRAL

Category	Home	Road	Neutral
Record	7-2	3-4	2-0
Field Goal%	46.9	40.7	51.5
3-Pt. Field Goal%	33.9	24.2	33.3
Free Throw%	63.2	63.8	64.3
Oppt. Field Goal%	41.8	50.1	46.4
Oppt. 3-Pt. Field Goal%	31.8	34.1	33.9
Oppt. Free Throw%	65.7	66.7	61.5
Rebounding Avg.	39.9	32.7	36.5
Rebounding Margin	-3.8	-12.6	-5.5
Assists/Gm.	18.0	12.9	16.0
Turnovers/Gm.	15.7	12.9	14.0
Blocks/Gm.	6.1	3.1	2.5
Steals/Gm.	13.4	9.9	9.5
Points/Gm.	93.4	76.9	100.0
Points Allowed/Gm.	75.2	84.0	90.0

### FIU'S LARGEST IN 2018-19

Lead	70 vs. Johnson & Wales (117-47)
Deficit	35 at Arkansas (121-86)
Margin of victory	70 vs. Johnson & Wales (117-47)
Margin of defeat	32 at Arkansas (121-89)
Halftime lead	43 vs. Johnson & Wales (70-27)
Halftime deficit	23 at Arkansas (58-35)
Deficit in win	16 at WKU (60-44)
Halftime deficit in win	9 at WKU (43-34)
Lead in loss	6, 2X last at UAB (8-2)
Halftime lead in loss	-

### MISCELLANEOUS FIU STATISTICS

#### Double Figure Scorers

Brian Beard, Jr.	15
Devon Andrews	13
Trejon Jacob	10
Willy Nunez, Jr.	10
Osasumwen Osaghae	8
Antonio Daye, Jr.	8
Isaiah Banks	5

#### Double-Doubles

Osasumwen Osaghae	3
Brian Beard, Jr.	2
Devon Andrews	1

#### Games Leading (Sharing) Scoring Honors

Brian Beard, Jr.	10
Devon Andrews	3
Trejon Jacob	2 (1)
Osasumwen Osaghae	1 (1)
Willy Nunez, Jr.	1

#### Games Leading (Sharing) Rebounding Honors

Osasumwen Osaghae	7 (1)
Devon Andrews	5
Brian Beard, Jr.	2 (1)
Antonio Daye, Jr.	1
Trejon Jacob	(2)

## BEARD, JR. CLIMBING THE CHARTS; MOVES INTO SECOND ALL-TIME IN CAREER ASSISTS

■ In just 49 career games on the floor for FIU, Brian Beard, Jr. has made his mark in the Panthers' record books ... Beard, Jr. is currently second all-time in school history in career assists (294), surpassing Dwight Stewart (264, 1989-93) against Middle Tennessee on Jan. 3 ... He sits second only to Carlos Arroyo (1997-2001) who finished his career with 459 assists ... Arroyo's total came over four years (100 games).

■ In addition, Beard, Jr. is fourth all-time on FIU's career steals list (150) surpassing Patrick McDonald (147, 1982-86) against Old Dominion on Jan. 12 ... Next up is Dwight Stewart in third place (172, 1988-91).

### FIU All-Time Assists Leaders

1. Carlos Arroyo (1997-01)	459
2. <b>Brian Beard, Jr. (2017-present)</b>	<b>294</b>
3. Dwight Stewart (1988-93)	264
4. Patrick McDonald (1982-86)	256
5. Carlos Morban (2001-04)	227

### FIU All-Time Steals Leaders

1. Carlos Morban (2001-03)	204
2. Carlos Arroyo (1997-01)	177
3. Dwight Stewart (1988-91)	172
4. <b>Brian Beard, Jr. (2017-present)</b>	<b>150</b>
5. Patrick McDonald (1982-86)	147

## BEARD, JR. AMONG THE NATIONS LEADERS

■ Through games of Jan. 17, Brian Beard, Jr. leads NCAA Division I in steals-per-game (3.3) and total steals (60), 14th in assists-per-game (6.4) and 60th in scoring (19.3) ... **More of Beard, Jr.'s national rankings on page 11.**

## BEARD, JR. TABBED C-USA POW

■ Brian Beard, Jr. was named the Conference USA Player of the Week for the week ending, Nov. 18 ... It is the second such honor for Beard, Jr.

■ Beard, Jr. recorded a career week, helping FIU to a 3-1 record, including a 2-1 ledger at the Johnny Bach Classic at Fordham University in the Bronx, New York ... He averaged an impressive 25.8 points-per-game in the four games, to go along with 7.8 assists, 4.0 rebounds and 3.5 steals-per-outing for the Panthers, and also shot 48.3 percent (29-for-60) from the field ... During the Johnny Bach Classic, Beard, Jr. averaged 28.0 points, 8.0 assists and 4.0 steals-per-game.

## DEVON ANDREWS NOTES

■ Devon Andrews is currently second on the team in scoring, averaging 13.9 points-per-game ... He is also second in rebounding, grabbing 5.2 boards-per-outing, and steals, averaging 1.8 per-game ... He is tied for eighth in Conference USA in steals and is 15th in scoring.

■ Devon Andrews had quite a debut in the season-opener against Webber International ... Andrews poured in a career-high 23 points on 9-of-13 (69.2 percent) shooting from the field, including going 2-for-2 from three-point range, and 3-for-5 from the free-throw line (60.0 percent) ... Andrews also had five rebounds, four assists, a blocked shot and a steal, in only 22 minutes.

■ Andrews followed up his debut performance with a 20-point effort against Johnson & Wales on Nov. 9 ... Andrews had a near-perfect night, shooting 8-for-8 from the field, 2-for-2 from behind the three-point arc, and 2-for-4 from the free-throw line, in just 15 minutes.

■ The Ohio native scored a team-high 20 points against UAB on 50.0 percent (5-for-10) shooting from the field and 75.0 percent (9-for-12) from the free-throw line to go along with a team-best seven rebounds.

■ Andrews recorded his first career double-double on Nov. 17, against Columbia when he posted a 17-point, 11-rebound effort ... He fell one-rebound shy of his second double-double with an 11-point, nine-rebound effort at WKU on Jan. 17.

■ Andrews netted 15 points against FGCU on Nov. 28, along with a team-high eight rebounds, a career-high four steals and a career-high tying four assists.

■ Through 17 games played this season, Andrews is shooting 54.4 percent (87-for-160) from the field, 11th in C-USA ... Andrews has shot under 50.0 percent just seven times this season for the Panthers, however those have been over the last 10 games.

## TREJON JACOB NOTES

■ Had an impressive first season for FIU ... Started in 29 of the 31 games he played in ... Was second on the team in scoring, averaging 14.5 points-per-game, and second in rebounding, grabbing 5.0 boards-per-outing.

■ Jacob has netted double figures in 36 of the 49 games he's played in, and 20-plus points nine times, including a men's Ocean Bank Convocation Center record 38 points against Florida Gulf Coast on Dec. 19, 2017 ... He had a season-high 21 points against Ave Maria on Nov. 23, and a 20-point effort at Arkansas on Dec. 1.

## FIU INKS PALM BEACH COUNTY PRODUCT DANTE WILCOX DURING SIGNING PERIOD

FIU Men's Basketball Head Coach Jeremy Ballard announced on Nov. 20, the signing of 6-foot-6, 220-pound guard/forward Dante Wilcox (West Palm Beach, Florida/Oxbridge Academy) to a National Letter of Intent.

"We are thrilled to announce the addition of Dante Wilcox to our FIU Family," said Ballard. "He is first and foremost an extremely high character young man who fits in seamlessly with the culture of our program and university. As a player Dante embodies the core values of what our program is all about: toughness, versatility, competitiveness, and skill level. Dante has the ability to both play and defend multiple positions which is a perfect fit for our position-less system. He possesses an ever-increasing skill level with an appetite for aggressive, physical play that has direct carry over to our style of play. We are also truly excited to add another Florida native who has been so well coached on the high school and AAU levels who comes from an incredibly supportive family. We are really looking forward to what Dante will bring to Panther Nation."

A four-year starter at Oxbridge Academy in Palm Beach County, and a two-year captain, Wilcox was recently named to the Palm Beach Post Preseason Boys Basketball Fab Five.

As a junior, Wilcox helped lead Oxbridge to its third-straight regional finals berth, averaging a team-best 14.1 points-per-game on 59 percent (107-for-182) shooting from the field. In addition, He also recorded 9.8 rebounds, 1.6 assists, 1.4 steals and 1.3 blocked shots-per-game. For his efforts, he was named First Team All-County by the Palm Beach Post.

Wilcox was just as impressive as a sophomore, during the 2016-17 season, averaging 13.6 points-per-game, on 63 percent (144-for-227) shooting from the floor, and grabbing 9.7 rebounds-per-outing. He also averaged 2.0 blocks, 1.9 assists and 1.8 steals-per-game.





■ Jacob had an impressive 20-point performance in the Conference USA opener at Middle Tennessee on Jan. 3 ... Jacob netted 20 points on 6-for-9 (66.7 percent) from the field - all coming from behind the three-point arc - and a perfect 2-for-2 from the charity stripe ... He also shared team-high rebounding honors, grabbing a season-high seven to go along with two steals.

■ Against Charlotte, Jacob recorded a 19-point performance on 8-for-13 (61.5 percent) from the field and 3-for-6 (50.0 percent) from three-point range ... He followed that up against Old Dominion with a 16-point, five-rebound, two-steal performance on Jan. 12.

■ Jacob has been a presence on the boards, grabbing six-or-more rebounds, 13 times while with FIU.

### OSASUMWEN OSAGHAE NOTES

■ Osaghae is a former walk-on who earned a scholarship during the summer of 2018.

■ Is averaging 9.1 points-per-game and leads the team in rebounding, grabbing 7.9 boards-per-game ... His rebounds-per-game average is also fifth in Conference USA, through Jan. 17 ... In addition, Osaghae is shooting 65.1 percent (54-for-83) from the field, tops on the team, and second in C-USA.

■ Osaghae is currently eighth in the nation in blocks, rejecting 2.8 per-contest, 12th in total blocks with 42, and 20th in offensive rebounds-per-game, grabbing 3.4 per-outing.

■ He recorded his first career double-double with a career-high tying 10 points and a career-best 12 rebounds against Johnson & Wales on Nov. 9 ... Was 4-for-6 (66.7 percent) against the Wildcats.

■ Followed up his first career-double-double with his second-straight - in what was the best overall game of his FIU career, against Milwaukee on Nov. 13 ... Scored 10 points and grabbed a career-high 15 rebounds, to go along with four blocked shots ... He took over in the final 10 minutes scoring nine of his 10 points, grabbing six rebounds - including four offensive - and blocking two Milwaukee shots ... None of those points down the stretch were bigger than the three-point play that he converted with 11 seconds left in the game with the score tied at 83-all, and putting FIU up three, for good.

■ Scored a then career-high 14 points on perfect shooting against Youngstown State on Nov. 18 ... Was 6-of-6 from the field and 2-for-2 from the free-throw line.

■ Had an 18-point, seven-rebound, four block and one assist game against North Florida on Dec. 13 ... Osaghae shot 72.7 percent (8-for-11) from the field in the win and was a perfect 2-for-2 from the free-throw line.

■ Had a 13-rebound performance at Ohio on Dec. 30, including six on the offensive glass, the second most of his collegiate career.

■ Had an impressive performance against Charlotte on Jan. 10 ... Scored 13 points on 5-for-6 (83.3 percent) shooting from the field and 3-for-4 (75.0 percent) from the free-throw line ... Osaghae also recorded a career-high seven blocked shots and career-best three steals to go along with seven rebounds.

■ Fell one-point shy of his third career double-double with a nine points to go along with 11 rebounds and six blocked shots against Old Dominion on Jan. 12.

■ Finally got that third-career double-double with a team-high 16 points and game-best 10 rebounds at WKU on Jan. 17 ... Shot 5-for-6 (83.3 percent) from the field and 6-for-10 (60.0 percent) from the free-throw line ... Also blocked shots in the win over the Hilltoppers.

### "O" QUIETLY & QUICKLY MOVING UP THE B.S. CHART

■ Osasumwen Osaghae has quietly moved his way among FIU's all-time blocked shot leaders, however has done so quickly in just 46 career games ... Osaghae is currently fifth all-time in school history on the Panthers' career blocks list, with 76, surpassing Taurance Johnson (74, 2001-04) against WKU on Jan. 17 ... In 15 games played this season, "O" has rejected 42 shots, surpassing the 34 blocks recorded in 31 games (33 in 2017-18) during his first two years.

## ALL-TIME FIU 100-POINT GAMES (100 POINTS SCORED BY FIU)

### 1982-83 (6)

Dec. 16 W 137-54 vs. Miami Christian  
Dec. 28 W 105-91 vs. Missouri Baptist  
Jan. 12 W 110-79 vs. Webber International  
Jan. 15 L 114-107 (OT) vs. Florida Memorial  
Feb. 5 W 127-85 vs. Palm Beach Atlantic  
Feb. 8 W 106-77 vs. Florida Tech

### 1983-84 (1)

Jan. 25 W 105-74 vs. Palm Beach Atlantic

### 1985-86 (1)

Nov. 27 W 100-81 vs. Concordia (N.Y.)

### 1987-88 (1)

Nov. 30 W 113-103 vs. U.S. International

### 1988-89 (3)

Jan. 3 W 109-90 vs. Maryland Eastern Shore  
Feb. 7 W 105-103 (2OT) vs. UCF  
Feb. 11 W 107-89 vs. Northern Illinois

### 1989-90 (1)

Feb. 22 L 137-113 vs. U.S. International

### 1990-91 (1)

Jan. 14 W 106-94 vs. U.S. International

### 1995-96 (1)

Nov. 25 W 123-81 vs. Palm Beach Atlantic

### 1997-98 (7)

Dec. 6 W 101-90 vs. Akron  
Jan. 3 W 106-88 vs. Jacksonville State  
Jan. 17 W 103-80 vs. Campbell  
Jan. 24 W 116-84 vs. Florida Atlantic  
Jan. 31 W 101-80 vs. Stetson  
Feb. 21 W 117-79 vs. Troy  
Feb. 26 W 101-74 vs. Centenary (TAAC)

### 2004-05 (1)

Jan. 30 W 118-114 (5OT) vs. UALR

### 2018-19 (6)

Nov. 7 W 110-84 vs. Webber International  
Nov. 9 W 117-47 vs. Johnson & Wales  
Nov. 18 W 102-93 vs. Youngstown State  
Nov. 23 W 104-82 vs. Ave Maria  
Dec. 13 W 102-89 vs. North Florida  
Dec. 20 W 108-67 vs. Florida Memorial

## 2018-19 FIU HONORS

### BRIAN BEARD, JR.

■ Conference USA Player of the Week (Nov. 19)

**FIU Career Blocked Shots Leaders**

1. Adrian Diaz (2014-16)	192
2. Dwight Stewart (1988-93)	126
3. Russell Hicks (2007-08)	90
4. Tymell Murphy (2012-14)	83
5. <b>Osasumwen Osaghae (2016-present)</b>	<b>76</b>
6. Taurance Johnson (2001-04)	74

**ANTONIO DAYE, JR. NOTES**

■ Antonio Daye, Jr. is averaging 7.8 points-per-game and 2.9 rebounds-per-outing ... Daye, Jr. has come off the bench in 14 games, however has started the last four ... He is also second on the team in assists dishing out 2.3 per-game.

■ Earned his first career start against UAB on Jan. 5, and netted 13 points and grabbed three rebounds ... He followed that up with a 10-point effort while tying his career-high with four assists against Charlotte on Jan. 10.

■ Recorded a career-high 16 points, against Ave Maria on Nov. 23, on 4-for-8 shooting (50.0 percent) from the field and 8-for-11 (72.7 percent) from the free-throw line.

■ Had a 15-point, three-rebound, two-assist effort on Dec. 1, at Arkansas ... Daye, Jr. shot 50.0 percent (5-for-10) from the field and 5-for-10 (50.0 percent) from the line.

■ Posted his fifth-career double-figure performance of his short FIU career, with 11 points at Middle Tennessee on Jan. 3 ... Daye, Jr. was 5-for-7 (71.4 percent) from the field and a perfect 1-for-1 from the line ... Also had three assists, two rebounds and two steals against the Blue Raiders.

■ Was a key contributor in the Panthers come-from-behind win at WKU on Jan. 17 ... Scored 15 points, with 12 coming in the second half against the Hilltoppers ... Shot 50.0 percent (5-for-10) from the field and was 5-for-7 (71.4 percent) from the charity stripe ... Also had three rebounds and two steals.

■ Daye, Jr. only netted four points to go along with three assists and a rebound against Ohio on Dec. 30, however, recorded a career-high five steals against the Bobcats.

**WILLY NUNEZ, JR. NOTES**

■ Is hoping to have an injury-free 2018-19 season after playing in only six games last season ... Logged 26.7 minutes-per-outing for the Panthers, averaging 12.7 points-per-game ... Scored in double figures in four of his six games for FIU, including a career-high 19 points against Florida National on Nov. 29, 2017 ... Also has 18 points against James Madison on Dec. 16, 2017.

■ Has scored double figures in 14 of his 24 games played for FIU, dating back to last season, with seven of those games being 15-or-more points.

■ Poured in a career-high 22 points on Dec. 20, against Florida Memorial ... Was 7-for-14 (50.0 percent) from the field, including 46.2 percent (6-for-13), and a perfect 2-for-2 from the free throw line.

■ Tied his previous career-high with 19 points against Johnson & Wales on Nov. 9 ... Had an impressive shooting performance, hitting for 60.0 percent of his shots from the floor (6-for-10), including 55.6 percent (5-for-9) from behind the three-point arc, and 2-for-2 from the free-throw line.

**ISAIAH BANKS NOTES**

■ Scored a season-high 14 points against Webber International, on Nov. 7, on 7-of-11 shooting from the field (63.6 percent), to go along with five rebounds ... He followed that up with a 12-point, three-rebound, three-steal performance against Johnson & Wales on Nov. 9 ... Shot 66.7 percent (4-for-6) from the field, including 50.0 percent (2-for-4) from three-point range.

■ Banks also posted a 13-point performance against Columbia on Nov. 17, on 6-of-9 (66.7 percent) shooting from the field ... Also had an 11-point, six-rebound performance at Arkansas on Dec. 1, and 10-point performances against North Florida on Dec. 13, and Florida Memorial on Dec. 20.

■ An athletic backcourt player, Banks may be best known for his backboard-shattering dunk that made him an Internet sensation in January 2017 ... The play was ESPN Sportscenter's No. 1 Play of the Day on January 11, in addition to the No. 2 Dunk of the Year – second only to Spartanburg (S.C.) Day School, and current Duke phenomenon, Zion Williamson – and the No. 9 Play of the Year by MaxPreps ... Following his senior campaign, Banks was a first team all-state selection by the Georgia Coaches Association ... He was also named the Georgia-Alabama All-Star Game Slam Dunk Champion.

**FIU PICKED 10TH IN C-USA PRESEASON POLL**

■ The FIU Panthers were picked to finish 10th in the Conference USA preseason poll which was selected by the leagues 14 head coaches.

■ WKU picked up 8-of-14 first place votes claiming the top spot ... Defending Conference USA Tournament champion Marshall, who received five first place votes was picked second, while Old Dominion, North Texas, and UTSA were slated third through fifth, respectively ... Louisiana Tech, Southern Miss, UAB, Middle Tennessee and the Panthers round out the top 10 ... The rest of the C-USA coaches poll is as follows: 11. UTEP, 12. Florida Atlantic, 13. Charlotte, and 14. Rice.

**JOHNNY BACH CLASSIC**

■ FIU's first road trip of the season was a success as the Panthers posted a 2-1 record at the Johnny Bach Classic at Fordham University in the Bronx, New York ... FIU recorded wins over Columbia (98-87) on Nov. 17, and Youngstown State (102-93) on Nov. 18 ... The Panthers dropped the opener to the host Rams, 83-77, on Nov. 16 ... FIU averaged 92.3 points-per-game in the three-day event.

■ Brian Beard, Jr. averaged 28.0 points-per-game, 8.0 assists, 5.0 rebounds and 4.0 steals-per-outing, while shooting 52.3 percent (23-for-44) from the field and 70.0 percent (35-for-50) from the charity stripe ... He logged 20-or-more points in all three contests, including a career-high 36 points against Youngstown State on 69.2 percent (9-of-13) shooting from the field and 16-for-20 (80.0 percent) from the line.

■ Devon Andrews also had a solid weekend in the Bronx, averaging 17.7 points and 7.0 rebounds-per-game in the three games ... He recorded his first career double-double with the Panthers, in their win over Columbia, with a 17-point and career-high 11-rebound performance.

**GETTING SOCIAL WITH THE PANTHERS**

■ Fans are encouraged to follow @FIUHoops on Twitter, and "Like" FIU men's basketball on Facebook ([www.Facebook.com/FIUMensBBall](http://www.Facebook.com/FIUMensBBall)) for the latest Panther basketball news ... Follow all of FIU's 18 athletic teams on Twitter (@FIUAthletics), Facebook (Facebook.com/FIUSports), YouTube (FIUPanthers), and Instagram (FIUathletics).

# BRIAN BEARD, JR. BY THE NUMBERS

Brian Beard, Jr. has made a tremendous impact on the Panthers' program in a short period of time, and is on pace to be one of the schools all-time leaders in career points, assists and steals. Below is where the senior point guard ranks in the career record book and a list of some of his top performances.

## FIU ALL-TIME ASSIST LEADERS

1. Carlos Arroyo (1997-01)	459
2. <b>Brian Beard, Jr. (2017-present)</b>	<b>294</b>
3. Dwight Stewart (1988-93)	264
4. Patrick McDonald (1982-86)	256
5. Carlos Morban (2001-04)	227

## FIU ALL-TIME STEALS LEADERS

1. Carlos Morban (2001-03)	204
2. Carlos Arroyo (1997-01)	177
3. Dwight Stewart (1988-91)	172
4. <b>Brian Beard, Jr. (2017-present)</b>	<b>150</b>
5. Patrick McDonald (1982-86)	147

## CAREER 20-PLUS POINT GAMES (in order by date; career-high in bold)

Dec. 11, 2017 at USF	28
Dec. 19, 2017 vs. Florida Gulf Coast	24
Jan. 11, 2018 at UTSA	20
Jan. 25, 2018 at Rice	22
Jan. 27, 2018 at North Texas	22
Feb. 1, 2018 vs. Southern Miss	23
Feb. 20, 2018 at Florida Atlantic	20

March 3, 2018 at Old Dominion	23
March 7, 2018 vs. Southern Miss (C-USA Tournament)	30
Nov. 11, 2018 vs. Webber International	20
Nov. 16, 2018 at Fordham	22
Nov. 17, 2018 vs. Columbia	26
<b>Nov. 18, 2018 vs. Youngstown State</b>	<b>36</b>
Nov. 28, 2018 at Florida Gulf Coast	21
Dec. 1, 2018 at Arkansas	21
Dec. 13, 2018 vs. North Florida	29
Jan. 3, 2019 at Middle Tennessee	28
Jan. 12, 2019 vs. Old Dominion	28

## CAREER SEVEN-PLUS ASSIST GAMES (in order by date; career-high in bold)

Nov. 10, 2017 vs. Florida Memorial	7
Dec. 16, 2017 vs. James Madison	7
Dec. 19, 2017 vs. Florida Gulf Coast	7
Dec. 30, 2017 vs. Florida Atlantic	8
Jan. 6, 2018 vs. UAB	9
Jan. 11, 2018 at UTSA	8
Jan. 18, 2018 vs. Old Dominion	7
Jan. 20, 2018 vs. Charlotte	8
<b>Feb. 3, 2018 vs. Louisiana Tech</b>	<b>10</b>
Feb. 10, 2018 at WKU	7
Feb. 22, 2018 vs. North Texas	8
Feb. 24, 2018 vs. Rice	7
March 7, 2018 vs. Southern Miss (C-USA Tournament)	7
Nov. 7, 2018 vs. Webber International	9
Nov. 9, 2018 vs. Johnson & Wales	7
Nov. 13, 2018 vs. Milwaukee	7
Nov. 16, 2018 at Fordham	7
<b>Nov. 17, 2018 vs. Columbia</b>	<b>10</b>
Nov. 18, 2018 vs. Youngstown State	7
Jan. 3, 2019 at Middle Tennessee	7
Jan. 10, 2019 vs. Charlotte	7
<b>Jan. 12, 2019 vs. Old Dominion</b>	<b>10</b>

## CAREER FIVE-PLUS STEAL GAMES (in order by date; career-high in bold)

Dec. 2, 2017 vs. South Alabama	5
<b>Dec. 11, 2017 at USF</b>	<b>6</b>
Dec. 19, 2017 vs. Florida Gulf Coast	5
<b>Dec. 22, 2017 vs. Hartford</b>	<b>6</b>
<b>Dec. 30, 2017 vs. Florida Atlantic</b>	<b>6</b>
Feb. 3, 2018 vs. Louisiana Tech	5
<b>Nov. 16, 2018 at Fordham</b>	<b>6</b>
Dec. 1, 2018 at Arkansas	5
Dec. 30, 2018 at Ohio	5
Jan. 10, 2019 vs. Charlotte	5



## BRIAN BEARD, JR. AMONG NCAA DIVISION I LEADERS (TOP 50) ...

**1ST** IN STEALS-PER-GAME (3.3)

**1ST** IN TOTAL STEALS (60)

**6TH** IN FT ATTEMPTS (143)

**10TH** IN TOTAL ASSISTS (116)

**14TH** IN FT MADE (105)

**14TH** IN ASSISTS-PER-GAME (6.4)

**41ST** IN TOTAL POINTS (347)

(THROUGH GAMES OF JAN. 17)

## FIU ALL-TIME IN OVERTIME

■ Overall Record: 24-43

■ Home: 11-16 (FIU Arena: 9-14)

■ Away: 9-20, Neutral: 4-6

Date	W/L	Opponent
Nov. 20, 1981	L	at Augusta 67, FIU 66 (2ot)
Jan. 18, 1982	W	FIU 81, at Florida Memorial 77
Feb. 18, 1982	W	at FIU 81, Florida Tech 73
Jan. 15, 1983	L	at Florida Memorial 114, FIU 107
Dec. 18, 1984	L	Fla. Southern 87, at FIU 84 (2ot)
Dec. 23, 1985	L	Cheyney 54, at FIU 53
Jan. 21, 1986	W	at FIU 79, St. Thomas 78
Dec. 18, 1986	W	at FIU 94, Dartmouth 89
Jan. 16, 1987	W	at FIU 95, UMES 93 (2ot)
Jan. 9, 1989	L	Arkansas State 88, at FIU 77
Feb. 7, 1989	W	FIU 105, at UCF 103 (2ot)
Feb. 25, 1989	L	at Nicholls State 91, FIU 81
Dec. 30, 1991	L	at Louisiana 104, FIU 93 (2ot)
Jan. 23, 1992	L	at SE Louisiana 81, FIU 79
Feb. 8, 1992	W	FIU 68, at Stetson 65
Jan. 14, 1993	W	FIU 69, at Georgia State 68
Feb. 20, 1993	L	at Centenary 84, FIU 81
March 3, 1994	L	Centenary 69, FIU 67
Dec. 10, 1994	L	VCU 76, at FIU 67
Jan. 21, 1995	L	Mercer 86, at FIU 76
March 3, 1995	W	FIU 65, SE La. 64
Feb. 5, 1996	W	at FIU 90, Jacksonville State 88

Feb. 29, 1996	W	FIU 58, Samford 55
Dec. 17, 1998	L	at Illinois-Chicago 78, FIU 70
Feb. 6, 1999	W	at FIU 73, Louisiana Tech 65
Nov. 20, 1999	L	Northern Illinois 98, at FIU 92
Dec. 18, 1999	L	St. Bonaventure 78, FIU 70
Dec. 23, 1999	L	Brigham Young 83, at FIU 75
Dec. 30, 2000	L	at North Texas 70, FIU 68
Jan. 16, 2001	L	at Arkansas State 57, FIU 56
Jan. 10, 2002	W	FIU 79, at North Texas 78
Nov. 26, 2002	W	FIU 68, at Princeton 65
Dec. 28, 2002	L	Duquesne 71, at FIU 68
Jan. 5, 2003	L	North Texas 94, at FIU 91
March 21, 2004	W	at FIU 63, New Orleans 58
Dec. 28, 2004	W	at FIU 74, Ohio 73
Jan. 11, 2005	L	at La Salle 74, FIU 72
Jan. 30, 2005	W	at FIU 118, UALR 114 (5ot)
Nov. 29, 2005	W	at FIU 69, USF 64 (2ot)
Dec. 20, 2005	L	at La Salle 70, FIU 61
Dec. 27, 2005	L	St. Bonaventure 69, FIU 65
Feb. 11, 2006	L	at Arkansas State 85, FIU 84
Feb. 28, 2007	L	at Florida Atlantic 91, FIU 88
Dec. 20, 2008	L	Tennessee-Martin 77, at FIU 76
Feb. 7, 2009	W	at FIU 80, Arkansas State 76
Dec. 20, 2009	W	FIU 80, at North Texas 70
Feb. 11, 2010	L	at South Alabama 69, FIU 65
Jan. 15, 2011	L	at Denver 79, FIU 70
Feb. 3, 2011	W	FIU 81, at Troy 80

Feb. 19, 2011	L	Florida Atlantic 80, at FIU 78
Nov. 14, 2011	W	FIU 79, George Mason
Jan. 14, 2012	L	at Louisiana 87, FIU 81
Feb. 23, 2012	L	Troy 75, FIU 70
Nov. 19, 2013	L	vs. Youngstown State 74, FIU 72
Jan. 2, 2014	L	at Florida A&M 93, FIU 88
Nov. 28, 2014	W	FIU 61, Wright State 59
Jan. 15, 2015	W	FIU 66, Marshall 62
Feb. 12, 2015	W	FIU 73, at Southern Miss 71
Nov. 22, 2015	L	vs. Oral Roberts 76, FIU 70
Dec. 6, 2015	L	vs. FGCU 84, FIU 76
Dec. 19, 2015	L	at Northern Illinois 78, FIU 75 (2ot)
Nov. 18, 2016	L	at South Alabama 69, FIU 64
Nov. 19, 2016	L	vs. Jacksonville 78, FIU 75
Nov. 30, 2016	L	at Elon 84, FIU 81
Jan. 12, 2017	L	at UTEP 88, FIU 87 (2ot)
Feb. 16, 2017	L	at Southern Miss 69, FIU 66
Nov. 12, 2017	L	vs. Stetson 70, FIU 64
Nov. 17, 2017	L	vs. Elon 95, FIU 87 (3ot)
Jan. 4, 2018	L	vs. Middle Tennessee 71, FIU 66
Jan. 27, 2018	L	at North Texas 69, FIU 67

## THE LAST TIME FIU ...

Beat a Top 25 Team	Never	OPP scored 40 or less	11/13/15 vs. Trinity Baptist (39)	20+ turnovers	12/18/18 vs. USF (24)
Beat a Top 10 Team	Never	Consecutive OPP below 40	Never	OPP 25+ turnovers	12/18/18 vs. USF (33)
Beat a Top 5 Team	Never	OPP scored 10 or less in a half	Never	Player 40+ points	Never
Beat a C-USA Team by +20	3/02/14 vs Tulane (73-47)	OPP shot below 30%	11/10/18 vs. Johnson & Wales (26.2) (16-61)	Player 35+ points	11/18/18 vs. Youngstown State (Brian Beard, Jr. 36)
Won in overtime	2/12/15 at Southern Miss (73-71)	Shot 60%+ FG	1/21/17 vs. UAB (65.3%) (32-49)	Player 30+ points	11/18/18 vs. Youngstown State (Brian Beard, Jr. 36)
Lost in overtime	1/27/18 at North Texas (69-67, ot)	Shot 60%+ FG in C-USA	1/21/17 vs. UAB (65.3%) (32-49)	3 players 20+ points	Never
Played double overtime	1/12/16 at UTEP (L. 88-87, 2ot)	Shot 50%+ FG in C-USA	2/18/16 at North Texas (51.8%) (29-56)	2 players 20+ points	1/3/19 at Middle Tennessee (Brian Beard, Jr. 28; Trejon Jacob 20)
Played triple overtime	11/17/17 vs. Elon (95-87, 3ot)	OPP shot 60%+	12/1/18 at Arkansas (60.9%) (42-69)	6+ players 10+ points	12/20/18 vs. Florida Memorial (6)
Came from +10 down to win	1/17/19 at WKU (-16, 60-44)	Shot 70%+ in a half	1/21/17 vs. UAB (75.0%) (18-24)	5+ players 10+ points	1/17/19 at WKU (5)
Won non-conf road/neut game	11/28/18 at FGCU (81-80)	Shot 60%+ in a half	12/20/18 vs. Florida Memorial (61.5%) (24-39)	10 players 10+ minutes	12/20/18 vs. Florida Memorial (10)
Won C-USA road game	1/17/19 at WKU (77-76)	Shot under 30%	1/5/19 at UAB (27.3%)	Player 20+ rebounds	11/30/16 at Elon (Mike Kessens) (23)
Lost at home	1/12/19 vs. Old Dominion (75-74)	Shot 60%+ from 3PT	1/21/17 vs. UAB (75.0%) (6-8)	Player 15+ rebounds	11/13/18 vs. Milwaukee (Osasumwen Osaghae, 15)
Lost non-conf home	12/18/18 vs. USF (82-73)	Shot 50%+ from 3PT	2/3/18 vs. Louisiana Tech (50.0%) (9-17)	Player 10+ assists	1/12/19 vs. Old Dominion (Brian Beard, Jr., 10)
Scored 100+	12/20/18 vs. Florida Memorial (W, 108-67)	Shot 95%+ from FT	Never	Player 5+ steals	1/10/19 vs. Charlotte (Brian Beard, Jr., 5)
Allowed 100+	12/1/18 at Arkansas (L, 121-89)	Shot 85%+ from FT	2/9/17 vs. Rice (88.2%) (15-17)	Player 5+ blocks	1/12/19 vs. Old Dominion (Osasumwen Osaghae, 6)
Scored 90+	11/17/18 vs. Columbia (98-87)	Shot 50% or less from FT	11/28/18 at FGCU (41.7%) (5-12)	Player Triple-Double	3/7/15 vs UAB (Adrian Diaz) (14 pts., 12, rbs., 13, blks.)
Allowed 90+	11/18/18 vs. Youngstown State (W, 102-93)	50+ rebounds	12/20/18 vs. Florida Memorial (50)		
Scored 80+	12/1/18 at Arkansas (L, 121-89)	45+ rebounds	2/27/16 vs. Florida Atlantic (46)		
Scored 80+ in C-USA	3/1/18 at Charlotte (W, 89-83)	20+ offensive rebounds	12/1/18 at Arkansas (20)		
Scored under 50	2/14/15 at LA Tech (42-75)	20 or less rebounds	Never		
Scored under 40	1/16/14 vs ODU (36-52)	OPP less than 20 rebounds	Never		
Scored 60+ in a half	12/20/18 vs. Florida Memorial (62)	15+ steals	12/30/18 at Ohio (18)		
Scored 50+ in a half	12/13/18 vs. North Florida (52)	10+ steals	1/10/19 vs. Charlotte (11)		
Bench scored 50+ points	11/10/18 vs. Johnson & Wales (63)	30+ assists	Never		
OPP scored 45 or less	12/29/15 vs. FAMU (65-45)	20+ assists	11/10/18 vs. Johnson & Wales (26)		
Consecutive OPP below 45	Never	5 or less turnovers	1/13/18 at UTEP (5)		



## FIU CAREER HIGHS

## 0 - PHILLIP SMITH

Points	0
Rebounds	0
Assists	1 vs. Florida Memorial (12/20/18)
Steals	0
Blocked Shots	0
Minutes	4 vs. Florida Memorial (12/20/18)
Field Goals Made	0
Field Goal Attempts	1 vs. Florida Memorial (12/20/18)
Three-Point Field Goals Made	0
Three-Point Field Goals Attempted	1 vs. Florida Memorial (12/20/18)
Free Throws Made	0
Free Throw Attempts	1 vs. Florida Memorial (12/20/18)

## 1 - ISAIAH BANKS

Points:	17 vs. Elon (11/17/17)
Rebounds	6 at Arkansas (12/1/18)
Assists	3 vs. North Florida (12/13/18)
Steals	3, 3X last vs. Columbia (11/17/18)
Blocked Shots	1, 4X last at Arkansas (12/1/18)
Minutes	23, 3X last at Arkansas (12/1/18)
Field Goals Made	7 vs. Webber International (11/7/18)
Field Goal Attempts	11 vs. Webber International (11/7/18)
Three-Point Field Goals Made	4 vs. Elon (11/17/17)
Three-Point Field Goals Attempted	6 vs. Elon (11/17/17)
Free Throws Made	3, 2X last at Arkansas (12/1/18)
Free Throw Attempts	3, 2X last vs. Johnson & Wales (11/9/18)

## 2 - CORDELL VEIRA

Points	9 vs. Concordia-St. Paul (11/19/17)
Rebounds	4, 3X last vs. Johnson & Wales (11/9/18)
Assists	4 vs. Concordia-St. Paul (11/19/17)
Steals	2 vs. Florida Memorial (11/10/17)
Blocked Shots	2 at Florida Gulf Coast (11/28/18)
Minutes	39 vs. Concordia-St. Paul (11/19/17)
Field Goals Made	3 vs. Concordia-St. Paul (11/19/17)
Field Goal Attempts	8 vs. Concordia-St. Paul (11/19/17)
Three-Point Field Goals Made	3 vs. Concordia-St. Paul (11/19/17)
Three-Point Field Goals Attempted	4 vs. Concordia-St. Paul (11/19/17)
Free Throws Made	3 vs. Florida Memorial (12/20/18)
Free Throw Attempts	4, 2X last vs. Florida Memorial (12/20/18)

## 3 - TREJON JACOB

Points	38 vs. Florida Gulf Coast (12/19/17)
Rebounds:	9 vs. Stetson (11/12/17)
Assists	4 vs. Rice (2/24/18)
Steals	4, 2X last at Ohio (12/30/18)
Blocked Shots	2 at Milwaukee (11/18/17)
Minutes	42 vs. Middle Tennessee (1/4/18)
Field Goals Made	13 vs. Florida Gulf Coast (12/19/17)
Field Goal Attempts	21 at Rice (1/25/18)
Three-Point Field Goals Made	7 vs. Florida Gulf Coast (12/19/17)
Three-Point Field Goals Attempted	13, vs. UAB (1/6/18)
Free Throws Made	7, 2X last at Florida Atlantic (2/17/18)
Free Throw Attempts	11 vs. Florida Gulf Coast (12/19/17)

## 4 - BRIAN BEARD, JR.

Points	36 vs. Youngstown State (1/18/18)
Rebounds	8, 3X last vs. North Florida (12/13/18)
Assists	10, 3X last vs. Old Dominion (1/12/19)
Steals	6, 6X last vs. Fordham (11/16/18)
Blocked Shots	1 vs. Florida Memorial (12/20/18)
Minutes	47 vs. Elon (11/17/17)
Field Goals Made	10, 2X last vs. Southern Miss (3/7/18)
Field Goal Attempts	23 at Middle Tennessee (1/3/19)
Three-Point Field Goals Made	5 at Middle Tennessee (1/3/19)
Three-Point Field Goals Attempted	13 at Middle Tennessee (1/3/19)
Free Throws Made	16 vs. Youngstown State (11/18/18)
Free Throw Attempts	20 vs. Youngstown State (11/18/18)

## 5 - ANTONIO DAYE, JR.

Points	16 vs. Ave Maria (11/23/18)
Rebounds	8 vs. Webber International (11/7/18)
Assists	4, 2X last vs. Charlotte (1/10/19)
Steals	5 at Ohio (12/30/18)
Blocked Shots	0
Minutes	34 at UAB (1/5/19)
Field Goals Made	6 vs. Webber International (11/7/18)
Field Goal Attempts	11 vs. Webber International (11/7/18)
Three-Point Field Goals Made	1, 2X last at UAB (1/5/19)
Three-Point Field Goals Attempted	2, 4X last at WKU (1/17/19)
Free Throws Made	8 vs. Ave Maria (11/23/18)
Free Throw Attempts	11 vs. Ave Maria (11/23/18)

## 10 - DEVON ANDREWS

Points	23 vs. Webber International (11/7/18)
Rebounds	11 vs. Columbia (11/17/18)
Assists	4, 3X last at WKU (1/17/19)
Steals	4, 3X last vs. Florida Memorial (12/20/18)
Blocked Shots	2 at Middle Tennessee (1/3/19)
Minutes	32 vs. Old Dominion (1/12/19)
Field Goals Made	9 vs. Webber International (11/7/18)
Field Goal Attempts	13 vs. Webber International (11/7/18)
Three-Point Field Goals Made	2, 4X last vs. Florida Memorial (12/20/18)
Three-Point Field Goals Attempted	7 at Ohio (12/30/18)
Free Throws Made	9 at UAB (1/5/19)
Free Throw Attempts	12 at UAB (1/5/19)

## 15 - JAMES AMETEPE

Points	8 vs. Ave Maria (11/23/18)
Rebounds	5 vs. Ave Maria (11/23/18)
Assists	0
Steals	1 vs. Ave Maria (11/23/18)
Blocked Shots	1 vs. Johnson & Wales (11/7/18)
Minutes	9, 2X last vs. Ave Maria (11/23/18)
Field Goals Made	3 vs. Ave Maria (11/23/18)
Field Goal Attempts	7 vs. Ave Maria (11/23/18)
Three-Point Field Goals Made	0
Three-Point Field Goals Attempted	0
Free Throws Made	2 vs. Ave Maria (11/23/18)
Free Throw Attempts	2 vs. Ave Maria (11/23/18)

## FIU CAREER HIGHS

**20 - WILLY NUNEZ, JR.**

Points	22 vs. Florida Memorial (12/20/18)
Rebounds	7 vs. Webber International (11/7/18)
Assists	3, 2X last vs. Johnson & Wales (11/7/18)
Steals	2, 4X last at WKU (1/17/19)
Blocked Shots	1, 3X last vs. Milwaukee (11/13/18)
Minutes	32 at North Florida (12/13/17)
Field Goals Made	7, 3X last vs. Florida Memorial (12/20/18)
Field Goal Attempts	15 at North Florida (12/13/17)
Three-Point Field Goals Made	6 vs. Florida Memorial (12/20/18)
Three-Point Field Goals Attempted	13 vs. Florida Memorial (12/20/18)
Free Throws Made	4, 3X last vs. USF (12/18/18)
Free Throw Attempts	5, 4X last vs. North Florida (12/13/18)

**22 - ELHADJI DIENG**

Points	8 vs. North Florida (12/13/18)
Rebounds	8 vs. Florida Atlantic (12/30/30)
Assists	1, 5X last vs. Florida Memorial (12/20/18)
Steals	1, 5X last vs. Florida Memorial (12/20/18)
Blocked Shots	2, 4X last vs. Charlotte (1/20/18)
Minutes	22 vs. Stetson (11/12/17)
Field Goals Made	3, 3X last vs. North Florida (12/13/18)
Field Goal Attempts	5, 3X last vs. North Florida (12/13/18)
Three-Point Field Goals Made	0
Three-Point Field Goals Attempted:	0
Free Throws Made	4 at UTSA (1/11/18)
Free Throw Attempts	6 vs. Johnson & Wales (11/7/18)

**31 - MICHAEL DOUGLAS**

Points	19 at UTEP (1/13/18)
Rebounds	10 at UTEP (1/13/18)
Assists	3 vs. Johnson & Wales (11/9/18)
Steals	3, 3X last at North Texas (2/27/18)
Blocked Shots	2, 3X last vs. Johnson & Wales (11/9/18)
Minutes	38, 2X last vs. Southern Miss (3/7/18)
Field Goals Made	8 at UTEP (1/13/18)
Field Goal Attempts	14 at UTEP (1/13/18)
Three-Point Field Goals Made	4, 2X last vs. North Texas (2/22/18)
Three-Point Field Goals Attempted	8 at Old Dominion (3/3/18)
Free Throws Made	7, 2X last vs. FGCU (12/19/17)
Free Throw Attempts	10, 2X last vs. FGCU (12/19/17)

**34 - OSASUMWEN OSAGHAE**

Points	18 vs. North Florida (12/13/18)
Rebounds	15 vs. Milwaukee (11/13/18)
Assists	1, 3X last at WKU (1/17/19)
Steals	3 vs. Charlotte (1/10/19)
Blocked Shots	7 vs. Charlotte (1/10/19)
Minutes	35 vs. Old Dominion (1/12/19)
Field Goals Made	8 vs. North Florida (12/13/18)
Field Goal Attempts	12 at UTSA (1/11/18)
Three-Point Field Goals Made	0
Three-Point Field Goals Attempted	1 vs. Johnson & Wales (11/7/18)
Free Throws Made	6, 2X last at WKU (1/17/19)
Free Throw Attempts	12 at UTSA (1/11/18)

## NOV. 7, 2018 | VS. WEBBER INTERNATIONAL | MIAMI, FLA.

Official Basketball Box Score - Game Totals - Final Statistics  
Webber International vs FIU  
11/07/18 7:00 p.m. at Miami, Fla.

## Webber International 84 - 2-1

#	Player	Total		3-Ptr		Rebounds			PF	TP	A TO Blk Stl			Min
		FG-FGA	FG-FGA	FT-FTA	Off Def Tot	PF	TP	A TO Blk Stl						
03	Tommie Luke	* 5-13	0-2	3-7	1 5 6	3	13	2 4 0 0	0	20				
04	Simon Francis	* 2-10	0-4	2-2	6 5 11	2	6	5 3 1 1	23					
06	Malik Morrow	* 5-11	4-9	0-0	1 4 5	1	14	0 5 0 0	28					
14	Kevin Grace	* 3-8	1-5	5-5	1 4 5	3	12	0 0 0 0	24					
21	Rashawn Etienne	* 2-11	1-6	2-2	3 2 5	2	7	3 4 0 0	26					
00	Orlando Fletcher	* 0-0	0-0	0-0	0 1 1	0	0	0 0 0 0	3					
03	Nicholas Blocker	* 0-1	0-0	1-4	0 2 2	3	1	1 5 0 2	8					
12	Nicholas Toledo	* 1-4	0-1	4-6	0 1 1	3	6	1 1 0 1	19					
20	Nikita Orap	* 0-2	0-0	0-0	0 1 1	1	0	1 0 0 0	7					
22	Herman Robinson	* 1-1	0-0	0-0	0 0 0	2	2	0 1 0 0	6					
24	Garrett Woodmansee	* 5-7	3-5	1-6	0 6 6	1	14	0 0 0 0	13					
23	Jonathan Phillistin	* 2-3	0-1	4-2	1 2 3	1	8	2 2 0 1	16					
33	Georges Darvlien	* 0-3	0-1	1-2	0 2 2	0	1	0 0 0 0	5					
Team					2 2 4									
Totals		26-74	9-36	23-36	15 37 52	22	84	15 26 1 5	200					
FG % 1st Half: 15-39		38.5%	2nd half: 11-25	31.4%	Game: 26-74	35.1%	Deadball							
3FG % 1st Half: 4-22		18.2%	2nd half: 3-14	21.4%	Game: 9-36	25.0%	Rebounds							
FT % 1st Half: 6-10		60.0%	2nd half: 17-26	65.4%	Game: 23-36	63.9%								

## FIU 110 - 1-0

#	Player	Total		3-Ptr		Rebounds			PF	TP	A TO Blk Stl			Min
		FG-FGA	FG-FGA	FT-FTA	Off Def Tot	PF	TP	A TO Blk Stl						
03	JACOB, Trejon	* 7-12	4-7	1-3	0 3 3	2	19	0 1 1 1	19					
04	BEARD, JR., Brian	* 8-15	2-6	2-6	0 6 6	1	20	9 3 0 4	26					
10	ANDREWS, Devon	* 9-13	2-3	4 1 5	1 23	4	3	1 1 22	22					
11	BURWELL, Marcus	* 3-7	0-3	3-4	0 2 2	3	9	1 1 0 2	20					
22	DIENG, Elhadji	* 0-0	0-0	0-1	0 2 2	1	0	1 0 1 0	10					
01	BANKS, Isaiah	* 7-11	0-4	0-4	3 2 5	3	14	1 1 0 1	23					
02	VEIRA, Cordell	* 1-2	0-1	1-2	0 4 4	3	3	1 2 1 1	13					
05	DAYE, JR., Antonio	* 6-11	0-1	2-3	1 7 8	4	14	3 2 0 2	18					
16	AMETEP, James	* 1-2	0-0	0-0	0 0 0	2	2	0 0 0 0	5					
20	NUNEZ, JR., Willy	* 1-7	1-7	1-2	1 6 7	2	4	0 3 1 2	21					
31	DOUGLAS, Michael	* 1-3	0-1	0-0	0 1 1	4	2	1 0 0 0	14					
34	OSAGHAE, Osasumwen	* 0-2	0-0	0-0	2 2 4	4	0	0 1 2 2	9					
Team					2 1 3									
Totals		44-85	9-32	13-30	13 37 50	30	110	21 17 7 16	200					
FG % 1st Half: 22-44		50.0%	2nd half: 22-42	52.4%	Game: 44-85	51.8%	Deadball							
3FG % 1st Half: 5-18		27.8%	2nd half: 4-14	28.6%	Game: 9-32	28.1%	Rebounds							
FT % 1st Half: 8-18		44.4%	2nd half: 5-12	41.7%	Game: 13-30	43.3%								

Officials: Jeff Pott, Brandon Hiers, Antonio Vargas  
Technical fouls: Webber International-None, FIU-None.  
Attendance: 877  
Flagrant 1 Foul on WLU's Blocker at 9:01 (2nd)

Score by periods	1st	2nd	Total
Webber International	42	42	84
FIU	57	53	110

Lost FO - WUWBB 2nd-00:51, FIUW 2nd-00:15.  
Largest lead - WUWBB None, FIUW by 27 2nd-00:16.  
WUWBB led for 00:00. FIUW led for 39:50. Game was tied for 00:00.

Score tied - 0 times.  
Lead changed - 0 times.

## NOV. 9, 2018 | VS. JOHNSON &amp; WALES | MIAMI, FLA.

Official Basketball Box Score - Game Totals - Final Statistics  
Johnson & Wales vs FIU  
11/09/18 7:45 PM at Ocean Bank Convention Center

## Johnson &amp; Wales 47 - 0-3

#	Player	Total		3-Ptr		Rebounds			PF	TP	A TO Blk Stl			Min
		FG-FGA	FG-FGA	FT-FTA	Off Def Tot	PF	TP	A TO Blk Stl						
02	Dwayne Adams	* 2-6	0-0	4-4	0 3 3	2	8	4 7 0 2	27					
03	Michael Stuart	* 3-10	2-7	0-0	0 0 0	1	8	3 0 0 0	35					
04	Jacknecore Joseph	* 0-6	4-3	2-2	4 3 7	3	0	3 0 3 0	120					
20	David Joachim	* 3-5	2-3	0-0	2 2 4	4	8	0 2 0 0	13					
31	Gustav Ling	* 3-6	1-4	0-1	1 4 5	5	7	1 2 2 2	13					
05	Quadian Johnson	* 0-2	0-0	0-0	1 0 1	1	0	0 0 0 0	4					
10	Dylan McHugh	* 2-7	2-7	0-0	1 3 4	0	6	0 0 0 1	28					
11	Sidney Alcona	* 0-5	0-5	0-0	0 3 3	1	0	1 2 0 0	9					
12	Jordan Martin	* 0-2	0-0	0-0	0 0 0	0	1	0 0 0 0	5					
14	Justin Walker	* 1-7	0-2	0-0	0 1 1	1	2	0 0 0 0	16					
21	Sebastian Puig	* 0-1	0-1	0-0	0 0 0	0	0	0 0 0 0	6					
22	William Verrylen	* 0-2	0-0	0-0	1 3 4	2	0	0 1 2 0	18					
23	Tristan Stephens	* 2-2	0-0	1-2	1 3 4	4	5	1 6 0 0	14					
Team					4 1 5									
Totals		16-61	7-33	8-10	13 25 38	25	47	10 29 4 5	200					
FG % 1st Half: 9-32		28.1%	2nd half: 7-29	24.1%	Game: 16-61	26.2%	Deadball							
3FG % 1st Half: 4-16		25.0%	2nd half: 3-17	17.6%	Game: 7-33	21.2%	Rebounds							
FT % 1st Half: 5-6		83.3%	2nd half: 3-4	75.0%	Game: 8-10	80.0%								

## FIU 117 - 2-0

#	Player	Total		3-Ptr		Rebounds			PF	TP	A TO Blk Stl			Min
		FG-FGA	FG-FGA	FT-FTA	Off Def Tot	PF	TP	A TO Blk Stl						
03	JACOB, Trejon	* 2-7	0-4	2-3	2 1 3	1	6	1 2 0 4	17					
04	BEARD, JR., Brian	* 4-8	3-4	3-4	0 3 3	1	14	7 1 0 4	22					
10	ANDREWS, Devon	* 8-8	2-2	4-4	1 1 2	0	20	0 1 0 1	15					
11	BURWELL, Marcus	* 4-11	1-6	1-2	0 3 3	1	10	6 1 0 2	20					
22	DIENG, Elhadji	* 1 1	0 0	2 6	1 1 2	1	4	0 0 0 0	9					
01	BANKS, Isaiah	* 4-6	2-4	2-3	0 3 3	2	12	1 1 0 3	18					
02	VEIRA, Cordell	* 2-4	1-3	0-0	0 4 4	0	5	1 0 1 0	16					
05	DAYE, JR., Antonio	* 4-8	0-1	4-7	2 3 5	3	12	4 3 0 1	20					
16	AMETEP, James	* 1-4	0-0	0-0	1 1 2	0	0	0 1 0 0	9					
20	NUNEZ, JR., Willy	* 6-10	5-9	2-2	0 3 3	0	19	3 0 0 0	19					
31	DOUGLAS, Michael	* 1-5	0-3	1-2	2 2 4	1	3	0 0 2 0	17					
34	OSAGHAE, Osasumwen	* 4-6	0-1	2-4	5 7 12	1	10	0 0 3 0	18					
Team					5 2 7									
Totals		41-78	14-37	21-37	19 34 53	12	117	26 10 7 13	200					
FG % 1st Half: 24-39		61.5%	2nd half: 17-39	43.6%	Game: 41-78	52.6%	Deadball							
3FG % 1st Half: 7-16		43.8%	2nd half: 7-21	33.3%	Game: 14-37	37.8%	Rebounds							
FT % 1st Half: 15-23		65.2%	2nd half: 6-14	42.9%	Game: 21-37	56.8%								

Officials: Kevin Mathis, Josue Nieves, Shane Land  
Technical fouls: Johnson & Wales-None, FIU-None.  
Attendance: 719

Score by periods	1st	2nd	Total
Johnson & Wales	27	20	47
FIU	70	47	117

Lost FO - JWUW 2nd-01:31, FIUW 2nd-01:14.  
Largest lead - JWUW None, FIUW by 70 2nd-01:46.  
JWUW led for 00:00. FIUW led for 39:17. Game was tied for 00:48.

Score tied - 1 time.  
Lead changed - 0 times.

## NOV. 13, 2018 | VS. MILWAUKEE | MIAMI, FLA.

Official Basketball Box Score - Game Totals - Final Statistics  
Milwaukee vs FIU  
11-13-18 7 p.m. at Ocean Bank Convention Center, Miami, FL

## Milwaukee 83 - 0-3

		Total	3-Ptr	Rebounds										
#	Player	FG-FGA	FG-FGA	FT-FTA	Off	Def	Tot	PF	TP	A	TO	Blk	Stl	Min
01	ABRAM, DeAndre	* 5-13	1-5	0-0	2	13	15	1	11	0	3	3	1	34
02	ARTHUR-WILLIAMS, B.	* 0-0	0-0	0-0	0	0	0	2	0	0	0	0	2	3
12	ALLEN, Amir	* 2-2	0-0	1-1	1	2	3	1	5	0	1	1	0	9
13	WRIGHT, Jake	* 3-7	3-7	0-0	0	1	1	2	9	1	4	1	0	38
20	ROY, Darius	* 7-19	2-5	3-4	1	5	6	2	19	5	3	0	2	38
00	BARNES, Bryce	* 2-7	0-0	2-4	1	0	1	3	6	1	4	0	2	23
04	SESSOMS, Wil	* 7-9	0-0	3-5	6	3	9	3	17	0	1	1	1	16
05	WARREN-NEWSOME, C.	* 4-8	0-1	2-3	0	7	7	4	10	5	2	0	1	26
11	JOHNSON, Vance	* 2-5	0-0	2-4	1	2	3	5	6	0	3	0	0	13
25	MADGE, Jamar	* 0-0	0-0	0-0	0	0	0	0	0	0	0	0	0	0+
Team					3	2	5							
Totals		32-70	6-18	13-21	15	35	50	23	83	12	22	6	9	200
FG % 1st Half: 19-41		46.3%	2nd half: 13-29	44.8%	Game: 32-70		45.7%							Deadball
3FG % 1st Half: 5-10		50.0%	2nd half: 1-8	12.5%	Game: 6-18		33.3%							Rebounds
FT % 1st Half: 7-10		70.0%	2nd half: 6-11	54.5%	Game: 13-21		61.9%							2

## NOV. 17, 2018 | VS. COLUMBIA | BRONX, N.Y.

Official Basketball Box Score -- Game Totals -- Final Statistics  
FIU vs Columbia  
11/17/18 6:00 pm at

## FIU 98 • 3-1

#	Player	Total		3-Ptr		Rebounds			PF	TP	A	T	Blk	Stl	Min
		FG-FGA	FG-FGA	FT-FTA	Off Def Tot										
01	Banks,Isaiah	6-9	1-3	0-3	1 0 1	3	13	0	0	0	3	18			
02	Veira,Cordell	1-1	1-1	0-0	0 0 0	0	3	1	1	0	0	6			
03	Jacob,Trejon	4-9	2-6	1-2	0 6 6	0	11	1	2	0	1	27			
04	,Brian Beard Jr	7-17	1-4	11-18	0 6 6	2	26	10	3	0	3	33			
05	Antonio Daye,Jr	0-2	0-0	1-2	2 2 4	2	1	1	3	0	0	15			
10	Andrews,Devon	6-12	1-2	4-4	0 11 11	3	17	2	2	1	2	28			
11	Burwell,Marcus	0-0	0-0	0-0	0 0 0	4	0	0	0	0	0	7			
20	,Wily Nunez Jr	5-12	4-11	1-2	2 3 5	0	15	0	1	0	0	27			
22	Dieng,Elhadji	0-0	0-0	0-0	0 0 0	4	0	0	1	0	0	7			
31	Douglas,Michael	0-1	0-0	0-0	0 0 0	2	0	0	0	0	0	9			
34	Osaghae,Osasumwen	5-6	0-0	2-5	5 4 9	5	12	1	1	3	0	23			
Team					0 0 0										
Totals		34-69	10-27	20-36	10 32 42	25	98	16	14	4	9	200			

FG % 1st Half: 15-29 51.7% 2nd half: 19-40 47.5% Game: 34-69 49.3%  
 3FG % 1st Half: 5-13 38.5% 2nd half: 5-14 35.7% Game: 10-27 37.0%  
 FT % 1st Half: 8-14 57.1% 2nd half: 12-22 54.5% Game: 20-36 55.6%

Deadball  
Rebounds  
10,1

## Columbia 87 • 0-3

#	Player	Total		3-Ptr		Rebounds			PF	TP	A	T	Blk	Stl	Min
		FG-FGA	FG-FGA	FT-FTA	Off Def Tot										
04	Hunter, Rodney	2-3	0-0	2-7	1 6 7	4	6	2	2	1	0	24			
22	Nweke, Ike	2-6	0-0	4-6	2 2 4	1	8	0	1	1	0	21			
15	Stefanini, Gabe	12-17	5-9	4-4	1 3 4	5	33	4	3	0	2	28			
21	Smith, Mike	3-11	0-4	1-2	0 0 0	4	7	4	4	0	3	30			
33	Bibbs, Tai	2-10	1-5	1-2	4 0 4	2	6	1	0	0	0	20			
03	Tape, Patrick	3-4	0-0	5-6	2 4 6	1	11	1	0	1	0	16			
10	Adlesh, Quinton	2-8	2-6	0-0	0 3 3	3	6	3	2	0	0	19			
12	Barba, Peter	0-1	0-1	0-0	0 0 0	1	0	0	0	0	0	8			
13	Brumant, Randy	0-0	0-0	0-0	0 6 6	4	0	2	2	1	0	15			
20	Killingsworth, Jake	2-5	2-2	1-2	0 5 5	2	7	1	0	0	0	17			
32	Ellis, Maka	1-1	1-1	0-0	0 0 0	0	3	0	0	0	0	2			
Team					0 0 0										
Totals		29-66	11-28	18-29	10 29 39	27	87	18	14	4	5	200			

FG % 1st Half: 14-34 41.2% 2nd half: 15-32 46.9% Game: 29-66 43.9%  
 3FG % 1st Half: 6-14 42.9% 2nd half: 5-14 35.7% Game: 11-28 39.3%  
 FT % 1st Half: 7-10 70.0% 2nd half: 11-19 57.9% Game: 18-29 62.1%

Deadball  
Rebounds  
5,2

Officials: Mike Millone, Matt Oblas, Guy Pagano

Technical fouls: FIU-None. Columbia-None.

Attendance: 1834

2018 Johnny Bach Classic

Score by periods	1st	2nd	Total
FIU	43	55	98
Columbia	41	46	87

Points		In	Off	2nd	Fast	Bench
		Paint	T/O	Chance	Break	
FIU		46	21	10	23	98
COL		30	10	9	3	27

Last FG - FIU 2nd-00:34, COL 2nd-02:26.  
 Largest lead - FIU by 11 2nd-00:34, COL by 10 1st-16:42.  
 FIU led for 21:19, COL led for 16:04. Game was tied for 02:37.

Score tied - 5 times.  
 Lead changed - 3 times.

## NOV. 23, 2018 | VS. AVE MARIA | MIAMI, FLA.

Official Basketball Box Score -- Game Totals -- Final Statistics  
Ave Maria vs FIU  
11-23-18 5 p.m. at Ocean Bank Convocation Center, Miami, FL

## Ave Maria 84 • 6-3

#	Player	Total		3-Ptr		Rebounds			PF	TP	A	T	Blk	Stl	Min
		FG-FGA	FG-FGA	FT-FTA	Off Def Tot										
01	GRUIJIC,JOVAN	5-6	1-1	3-4	3 3 6	4	14	1	0	1	0	21			
11	BATES,ROMELLO	8-12	0-1	0-2	2 7 9	1	16	8	7	0	2	38			
15	BEHREND,LEO	4-11	3-7	2-2	1 6 7	3	13	2	5	1	0	23			
20	RICCIO,GIANPAOLO	4-9	3-6	2-3	1 4 5	3	13	1	4	0	1	31			
23	STEEL,JEFFREY	2-5	1-3	1-2	2 2 4	3	6	0	4	0	0	29			
02	BRANKOV,NEMANJA	5-9	0-0	0-0	0 8 8	3	10	1	4	0	0	19			
00	WATTS,CAELAN	1-4	1-2	0-0	0 1 1	4	3	0	1	0	0	13			
22	SULLIVAN, GREENAN	4-7	1-2	0-0	0 2 2	3	9	1	6	0	2	23			
23	MENENDEZ,CHRISTIAN	0-1	0-0	0-0	0 1 1	0	0	0	0	0	0	3			
Team					0 2 2		1								
Totals		33-64	10-22	8-13	9 36 45	24	84	14	32	2	5	200			

FG % 1st Half: 18-28 64.3% 2nd half: 15-36 41.7% Game: 33-64 51.6%  
 3FG % 1st Half: 6-10 60.0% 2nd half: 4-12 33.3% Game: 10-22 45.5%  
 FT % 1st Half: 6-8 75.0% 2nd half: 2-5 40.0% Game: 8-13 61.5%

Deadball  
Rebounds  
2

## FIU 104 • 6-1

#	Player	Total		3-Ptr		Rebounds			PF	TP	A	T	Blk	Stl	Min
		FG-FGA	FG-FGA	FT-FTA	Off Def Tot										
20	NUNEZ, JR., Willy	5-9	4-7	2-2	0 1 1	1	16	2	1	0	2	28			
22	DIENG, Elhadji	3-5	0-0	1-3	2 3 5	4	7	0	1	0	0	11			
03	JACOB, Trejon	8-11	5-7	0-0	1 3 4	1	21	0	0	1	3	24			
04	BEARD, JR., Brian	7-13	0-4	4-4	0 0 0	0	18	6	2	0	3	29			
11	BURWELL, Marcus	2-7	0-3	2-3	1 5 6	0	6	5	2	0	1	23			
01	BANKS, Isaiah	3-7	0-2	0-1	0 0 0	3	6	0	1	0	1	21			
02	VEIRA, Cordell	2-2	0-0	0-0	1 0 1	1	4	0	1	0	0	10			
05	DAYE, JR., Antonio	4-8	0-0	8-11	0 3 3	3	16	3	2	0	4	22			
15	AMETEPE, James	3-7	0-0	2-2	2 3 5	4	8	0	2	0	1	9			
31	DOUGLAS, Michael	1-6	0-2	0-1	0 5 5	3	2	0	2	1	0	23			
Team					0 2 2										
Totals		38-75	9-25	19-27	7 25 32	18	104	16	14	2	15	200			

FG % 1st Half: 19-37 51.4% 2nd half: 19-38 50.0% Game: 38-75 50.7%  
 3FG % 1st Half: 7-14 50.0% 2nd half: 2-11 18.2% Game: 9-25 36.0%  
 FT % 1st Half: 8-13 61.5% 2nd half: 11-14 78.6% Game: 19-27 70.4%

Deadball  
Rebounds  
2

Officials: Bill Jacobson, Josue Nieves, Shane Land

Technical fouls: Ave Maria-None. FIU-None.

Attendance: 545

Score by periods	1st	2nd	Total
Ave Maria	48	36	84
FIU	53	51	104

Points		In	Off	2nd	Fast	Bench
		Paint	T/O	Chance	Break	
AMUM		42	16	12	15	22
FIUM		58	43	8	29	36

Last FG - AMUM 2nd-00:07, FIUM 2nd-00:51.  
 Largest lead - AMUM by 5 1st-16:38, FIUM by 26 2nd-05:16.  
 AMUM led for 08:26, FIUM led for 27:38. Game was tied for 03:36.

Score tied - 8 times.  
 Lead changed - 16 times.

## NOV. 18, 2018 | VS. YOUNGSTOWN STATE | BRONX, N.Y.

Official Basketball Box Score -- Game Totals -- Final Statistics  
Youngstown St. vs FIU  
11-18-18 12:00 pm at

## Youngstown St. 93 • 2-4

#	Player	Total		3-Ptr		Rebounds			PF	TP	A	T	Blk	Stl	Min
		FG-FGA	FG-FGA	FT-FTA	Off	Def	Tot								
23	Olamide Pedersen	f	1-2	0-0	1-4	4	1	5	3	3	0	1	0	0	8
33	Naz Bohannon	f	4-8	0-1	1-2	5	5	10	0	9	4	2	1	0	33
03	Darius Quisenberry	g	8-17	3-8	2-3	0	1	1	5	21	3	4	0	1	30
22	Devin Morgan	g	1-5	0-4	0-0	0	1	1	4	2	0	6	0	0	18
32	Garrett Covington	g	3-5	1-2	2-4	0	4	4	2	9	2	4	0	4	20
00	Antwan Maxwell		1-5	0-2	1-1	0	0	0	2	3	0	0	1	0	10
01	Atiba Taylor		2-3	0-1	0-1	0	2	2	1	4	2	2	0	0	8
02	Jelani Simmons		2-6	1-4	0-0	4	0	4	2	5	2	1	0	1	15
05	Kendale Hampton		0-0	0-0	2-3	1	2	3	3	2	1	1	0	0	9
13	Donel Cathcart		9-14	4-7	5-5	1	3	4	2	27	1	1	0	1	24
21	Noe Anabir		3-4	0-0	0-0	5	1	6	3	6	1	1	0	1	16
31	Michael Akuckie		0-2	0-2	0-0	0	2	2	1	0	0	0	0	0	5
42	Alex Holcombe		1-1	0-0	0-0	0	0	0	0	2	0	0	0	0	4
	Team					2	1	3							
	Totals		35-72	9-31	14-23	22	23	45	28	93	16	23	2	8	200



DEC. 1, 2018 | AT ARKANSAS | FAYETTEVILLE, ARK.

Official Basketball Box Score -- Game Totals -- Final Statistics  
FIU vs Arkansas  
12/01/18 7:00 pm at Fayetteville, Ark. - Bud Walton Arena

FIU 89 • 7-2

#	Player	Total		3-Ptr		Rebounds			PF	TP	A		To	Bk	Stl	Min
		FG-FGA	FG-FGA	FT-FTA	FT-FTA	Off	Def	Tot			A	To				
11	ANDREWS, Devon	1-2	0-1	0-0	0-0	1	2	3	4	4	1	1	0	1	0	16
22	DIENG, Elhadji	1-2	0-0	0-0	0-0	2	1	3	5	2	0	3	1	0	0	11
03	JACOB, Trejon	9-18	2-6	0-1	2	6	8	0	20	2	1	1	0	0	0	36
04	BEARD, JR., Brian	5-15	1-7	10-12	3	5	8	4	21	6	1	0	5	32		
20	NUNEZ, JR., Willy	4-14	3-13	2-2	0	2	2	0	13	0	0	1	0	0	28	
01	BANKS, Isaiah	4-10	0-5	3-7	5	1	6	3	11	1	1	1	0	0	23	
02	VEIRA, Cordell	0-3	0-2	0-0	0	0	0	1	0	2	1	0	1	0	1	10
05	DAYE, JR., Antonio	5-10	0-1	5-10	1	2	3	3	15	2	4	0	0	0	26	
15	AMETEPE, James	1-1	0-0	0-0	0	0	0	2	2	0	0	0	0	0	3	
31	DOUGLAS, Michael	0-3	0-2	1-2	1	3	4	5	1	2	2	0	1	1	15	
Team						5	1	6								
Totals		31-83	6-37	21-34	20	23	43	27	89	16	14	2	8	200		
FG % 1st Half: 10-35		28.6%	2nd half: 21-48	43.8%	Game: 31-83	37.3%										
3FG % 1st Half: 3-18		16.7%	2nd half: 3-19	15.8%	Game: 6-37	16.2%										
FT % 1st Half: 12-17		70.6%	2nd half: 9-17	52.9%	Game: 21-34	61.8%										
															Deadball Rebounds	5.1

Arkansas 121 • 5-1

#	Player	Total		3-Ptr		Rebounds			PF	TP	A		To	Bk	Stl	Min
		FG-FGA	FG-FGA	FT-FTA	FT-FTA	Off	Def	Tot			A	To				
02	Adrio Bailey	4-6	0-0	2-4	0	4	4	5	10	1	0	4	1	23		
10	Daniel Gafford	9-12	0-0	5-8	4	8	12	4	23	0	3	4	1	23		
01	Isaiah Joe	11-14	10-13	2-2	0	2	2	2	34	3	1	0	2	28		
05	Jalen Harris	2-6	0-1	5-6	0	3	3	2	9	10	1	0	0	26		
13	Mason Jones	5-8	2-4	7-9	1	9	10	3	19	3	3	0	1	25		
00	Desi Sills	3-4	0-1	1-2	1	2	3	3	7	5	3	0	1	19		
11	K. Embery-Simpson	3-5	1-3	0-2	0	3	3	1	7	3	2	0	2	18		
15	Jonathan Holmes	0-1	0-1	0-0	0	0	0	0	0	0	0	0	0	3		
22	Gabe Osabuohien	1-4	0-1	1-4	1	4	5	4	3	1	1	1	0	19		
24	Ethan Henderson	1-1	0-0	1-2	0	1	1	0	3	0	0	0	1	4		
25	Jordan Phillips	2-6	0-1	0-0	1	1	2	2	4	0	0	0	0	9		
35	Reggie Chaney	1-2	0-0	0-0	0	0	0	2	2	0	0	2	1	10		
Team						2	3	5								
Totals		42-69	13-25	24-39	10	40	50	28	121	26	14	11	10	200		
FG % 1st Half: 21-38		55.3%	2nd half: 21-31	67.7%	Game: 42-69	60.9%										
3FG % 1st Half: 7-15		46.7%	2nd half: 6-10	60.0%	Game: 13-25	52.0%										
FT % 1st Half: 9-14		64.3%	2nd half: 15-25	60.0%	Game: 24-39	61.5%										
															Deadball Rebounds	8

Officials: Pat Adams, Will Howard, K.B. Burdett Jr.  
Technical fouls: FIU-None. Arkansas-None.  
Attendance: 13763  
Tickets Scanned: 8,920  
Fouled out: FIU #22, Dieng (9:49 2H); #31, Douglas (7:19 2H)  
Arkansas #02, Bailey (5:25 2H)

Score by periods	1st	2nd	Total
FIU	35	54	89
Arkansas	58	63	121

Last FG - FIU 2nd-00:02, AR 2nd-00:18.  
Largest lead - FIU None, AR by 35 2nd-00:18.  
FIU led for 00:00. AR led for 39:52. Game was tied for 00:08.

	In	Off	2nd	Fast	Bench
Points	Paint	T/O	Chance	Break	
FIU	50	21	21	23	29
AR	52	15	12	18	26

Score tied - 0 times.  
Lead changed - 0 times.

DEC. 13, 2018 | VS. NORTH FLORIDA | MIAMI, FLA.

Official Basketball Box Score -- Game Totals -- Final Statistics  
North Florida vs FIU  
12-13-18 7 p.m. at Ocean Bank Convocation Center, Miami, FL

North Florida 89 • 4-7

#	Player	Total		3-Ptr		Rebounds			PF	TP	A		To	Bk	Stl	Min
		FG-FGA	FG-FGA	FT-FTA	FT-FTA	Off	Def	Tot			A	To				
00	HORCHLER, Noah	8-13	0-4	0-1	3	7	10	4	16	1	1	2	1	21		
02	AMINU, Wajid	7-10	0-0	1-1	4	5	9	4	15	1	3	2	0	22		
11	SAMS, Garrett	2-12	0-8	7-8	1	0	1	2	11	1	3	0	3	29		
03	ESCOBAR, JT	9-18	5-13	5-8	1	5	6	4	28	0	2	0	0	33		
10	GANDIA-ROSA, Ivan	0-4	0-2	2-2	2	1	3	3	2	9	4	0	1	27		
04	BALOGUN, Ezekiel	3-5	0-1	0-0	2	1	3	1	6	0	0	0	0	8		
12	BURKHARDT, Ryan	0-0	0-0	0-0	0	0	0	0	0	0	1	0	0	6		
20	COFFEY II, Brian	2-2	1-1	0-0	0	0	0	1	5	1	0	0	1	14		
22	DAY, Trip	3-5	0-1	0-0	1	2	3	2	6	2	4	3	3	18		
23	HENDRICKSEN, Carter	0-4	0-3	0-0	2	0	2	2	0	4	0	1	0	13		
24	COPELAND, Cam	0-0	0-0	0-0	0	0	0	0	0	0	0	0	0	5		
Team						1	1	2								
Totals		34-73	6-33	15-20	17	22	39	23	89	19	18	8	9	200		
FG % 1st Half: 18-37		48.6%	2nd half: 16-36	44.4%	Game: 34-73	46.6%										
3FG % 1st Half: 3-15		20.0%	2nd half: 3-18	16.7%	Game: 6-33	18.2%										
FT % 1st Half: 10-13		76.9%	2nd half: 5-7	71.4%	Game: 15-20	75.0%										
															Deadball Rebounds	3

FIU 102 • 8-2

#	Player	Total		3-Ptr		Rebounds			PF	TP	A		To	Bk	Stl	Min
		FG-FGA	FG-FGA	FT-FTA	FT-FTA	Off	Def	Tot			A	To				
11	ANDREWS, Devon	3-7	1-2	1-2	0	3	3	3	8	2	1	1	4	23		
22	DIENG, Elhadji	3-5	0-0	2-3	3	3	6	2	8	0	1	0	1	14		
03	JACOB, Trejon	4-7	2-3	1-2	0	5	5	1	11	2	2	1	1	24		
04	BEARD, JR., Brian	9-19	1-5	10-12	2	6	8	2	29	6	5	0	4	33		
20	NUNEZ, JR., Willy	3-7	3-6	4-5	0	1	1	0	13	2	1	0	0	25		
01	BANKS, Isaiah	4-8	1-3	1-2	0	1	1	4	10	3	1	0	0	21		
05	DAYE, JR., Antonio	0-3	0-1	0-0	1	0	1	3	0	2	3	0	1	13		
11	BURWELL, Marcus	2-6	1-3	0-0	0	2	2	3	5	2	2	0	2	16		
31	DOUGLAS, Michael	0-0	0-0	0-0	0	2	2	1	0	1	0	0	0	11		
34	OSAGHAE, Osasumwen	8-11	0-0	2-2	7	0	7	0	18	0	0	4	1	20		
Team						4	1	5								
Totals		36-73	9-23	21-28	17	24	41	19	102	20	16	6	14	200		
FG % 1st Half: 16-33		48.5%	2nd half: 20-40	50.0%	Game: 36-73	49.3%										
3FG % 1st Half: 6-13		46.2%	2nd half: 3-10	30.0%	Game: 9-23	39.1%										
FT % 1st Half: 12-17		70.6%	2nd half: 9-11	81.8%	Game: 21-28	75.0%										
															Deadball Rebounds	5

Officials: Roger Ayers, Les Jones, Josue Nieves  
Technical fouls: North Florida-HORCHLER, Noah. FIU-ANDREWS, Devon.  
Attendance: 622

Score by periods	1st	2nd	Total
North Florida	49	40	89
FIU	50	52	102

	In	Off	2nd	Fast	Bench
Points	Paint	T/O	Chance	Break	
UNF	56	21	10	9	17
FIU	54	23	26	13	33

Last FG - UNF 2nd-03:38, FIU 2nd-02:46.  
Largest lead - UNF by 9 2nd-17:29, FIU by 13 2nd-01:10.  
UNF led for 09:14. FIU led for 25:46. Game was tied for 05:00.

Score tied - 10 times.  
Lead changed - 16 times.

DEC. 18, 2018 | VS. USF | MIAMI, FLA.

Official Basketball Box Score -- Game Totals -- Final Statistics  
USF vs FIU  
12-18-18 7 p.m. at Ocean Bank Convocation Center, Miami, FL

USF 82 • 8-2

#	Player	Total		3-Ptr		Rebounds			PF	TP	A		To	Bk	Stl	Min	
		FG-FGA	FG-FGA	FT-FTA	Off	Def	Tot	A			To						
00	COLLINS, David	* 4-8	2-3	6-8	1	3	4	16	0	0	1	22					
03	RIDEAU, Laquancy	* 9-16	4-5	6-12	3	4	7	4	28	9	7	0	5	39			
04	DURR, Michael	* 2-2	0-0	3-7	2	3	5	4	7	1	3	3	2	29			
10	YETNA, Alexis	* 4-7	1-1	0-0	3	10	13	5	9	0	2	0	3	26			
13	BROWN, Justin	* 4-7	3-5	2-2	0	1	1	2	13	2	3	0	2	32			
01	CASTANEDA, Xavier	0-3	0-0	5-8	1	1	2	2	5	1	5	0	2	30			
05	WILLIAMS, Rashun	0-0	0-0	0-0	0	0	0	1	0	0	1	0	0	5			
11	CALLEJA, Mark	0-0	0-0	0-0	0	0	0	0	0	0	0	0	0	0	0+		
20	KIIR, Mayan	1-2	0-0	0-0	0	2	2	4	2	0	3	0	0	7			
34	MARICEVIC, Antun	1-1	0-0	0-0	0	0	0	2	2	0	2	0	0	0	10		
	Team																
	Totals	25-46	10-14	22-37	2	25	37	28	82	13	33	3	15	200			
	FG % 1st Half: 16-28	57.1%	2nd half: 9-18	50.0%	Game: 25-46	54.3%										Deadball	
	3FG % 1st Half: 6-9	66.7%	2nd half: 4-5	80.0%	Game: 10-14	71.4%										Rebounds	
	FT % 1st Half: 3-8	37.5%	2nd half: 19-29	65.5%	Game: 22-37	59.5%										9	

## DEC. 30, 2018 | AT OHIO | ATHENS, OHIO

Official Basketball Box Score -- Game Totals -- Final Statistics

**FIU vs Ohio**  
**12-30-18 2:00 pm at****FIU 66 • 9-4**

#	Player	Total		3-Ptr		Rebounds			PF	TP	A TO Blk Stl				Min
		FG-FGA	FG-FGA	FT-FTA	Off Def Tot										
10	ANDREWS, Devon	f	5-12	0-3	1-2	0	5	5	3	11	0	3	0	2	28
22	DIENG, Elhadji	c	0-1	0-0	0-0	0	1	1	2	0	0	1	0	0	9
03	JACOB, Trejon	g	3-8	0-4	0-2	0	1	1	1	6	0	1	0	4	22
04	BEARD, JR., Brian	g	5-13	1-7	2-2	0	2	2	3	13	6	6	0	5	33
20	NUNEZ, JR., Willy	g	3-10	1-8	1-2	0	1	1	1	8	2	0	0	1	27
01	BANKS, Isaiah	g	0-3	0-3	0-0	0	0	0	1	0	1	1	0	0	7
05	DAYE, JR., Antonio	g	2-3	0-1	0-0	0	1	1	3	4	3	2	0	5	22
11	BURWELL, Marcus	g	3-7	3-7	0-0	0	0	0	2	9	0	1	0	0	14
31	DOUGLAS, Michael	g	3-4	2-3	0-0	0	1	1	2	8	0	0	0	1	13
34	OSAGHAE, Osasumwen	g	3-4	0-0	1-2	6	7	13	2	7	1	0	1	0	25
Team					2	0	2								
Totals			27-66	3-20	6-10	19	27	20	66	13	15	1	18	200	

FG % 1st Half: 11-30 36.7% 2nd ha 27-65 41.5% Deadball Rebounds 2  
 3FG % 1st Half: 6-19 31.6% 2nd ha 7-36 19.4%  
 FT % 1st Half: 3-5 60.0% 2nd ha 5-10 50.0%

**Ohio 68 • 8-4**

#	Player	Total		3-Ptr		Rebounds			PF	TP	A TO Blk Stl				Min
		FG-FGA	FG-FGA	FT-FTA	Off Def Tot										
01	Jason Carter	f	8-11	0-0	3-5	2	7	9	1	19	3	2	0	0	34
45	Doug Taylor	f	6-6	0-0	0-1	2	8	10	4	12	0	3	2	0	27
00	Jason Preston	g	4-5	0-0	3-4	1	2	3	1	11	3	2	0	1	33
04	Tevyion Kirk	g	8-22	0-3	2-3	6	6	9	0	18	2	6	1	1	33
23	Antonio Cowart Jr.	g	0-3	0-2	0-0	0	3	3	2	0	2	3	0	1	27
05	Ben Vander Plas	g	2-5	1-3	0-0	2	3	5	1	5	1	2	0	1	19
10	Connor Murrell	g	0-0	0-0	0-0	0	0	0	1	0	0	1	0	0	3
22	Gavin Block	g	1-5	1-4	0-0	0	2	2	1	3	3	4	0	1	24
Team					1	2	3								
Totals			29-57	2-12	8-13	11	33	44	11	68	14	23	3	5	200

FG % 1st Half: 17-34 50.0% 2nd half: 12-23 52.3% Game: 29-57 50.9% Deadball Rebounds 3  
 3FG % 1st Half: 1-7 14.3% 2nd half: 1-5 20.0% Game: 1-5 20.0%  
 FT % 1st Half: 3-5 60.0% 2nd half: 5-8 62.5% Game: 8-13 61.5%

Officials: Courtney Green, Chris Beaver, Terry Wymer

Technical fouls: FIU-None. Ohio-None.

Attendance: 3451

2018-19 Men's Basketball. Round: 0. FIU vs Ohio. Played at .

Score by periods	1st	2nd	Total
FIU	31	35	66
Ohio	38	30	68

Points	In Paint	Off T/O	2nd Chance	Fast Break	Bench
FIUM	36	24	6	19	28
OHIO	52	19	7	19	8

Last FG - FIUM 2nd-03:06, OHIO 2nd-00:02.  
 Largest lead - FIUM by 3 2nd-03:52, OHIO by 12 2nd-16:52.  
 FIUM led for 05:01, OHIO led for 32:36. Game was tied for 02:23.

Score tied - 1 time.  
 Lead changed - 10 times.

## JAN. 3, 2019 | AT MIDDLE TENNESSEE | MURFREESBORO, TENN.

Official Basketball Box Score -- Game Totals -- Final Statistics

**FIU vs Middle Tennessee**  
**01/03/19 6:30 p.m. at Murfreesboro, TN****FIU 83 • 10-4, 1-0 C-USA**

#	Player	Total		3-Ptr		Rebounds			PF	TP	A TO Blk Stl				Min
		FG-FGA	FG-FGA	FT-FTA	Off Def Tot										
10	ANDREWS, Devon	f	6-11	0-3	0-0	1	1	2	0	12	0	1	2	0	25
22	DIENG, Elhadji	c	1-1	0-0	0-0	0	3	3	3	2	0	0	1	0	9
03	JACOB, Trejon	g	6-9	2-2	0	7	7	2	20	0	3	0	2	27	
04	BEARD, JR., Brian	g	9-23	5-13	5-7	0	1	1	0	28	7	3	0	2	38
20	NUNEZ, JR., Willy	g	0-4	0-3	0-0	0	0	0	0	0	0	0	0	0	8
01	BANKS, Isaiah	g	1-4	0-1	1-1	0	2	2	2	3	0	1	0	1	11
05	DAYE, JR., Antonio	g	5-7	0-1	1-1	0	2	2	4	11	3	1	0	2	29
11	BURWELL, Marcus	g	0-4	0-1	0-0	0	1	1	2	0	3	0	0	0	17
31	DOUGLAS, Michael	g	1-2	1-1	0-0	1	0	1	1	3	0	0	0	0	15
34	OSAGHAE, Osasumwen	g	2-3	0-0	0-0	0	7	7	4	4	1	1	2	0	21
Team					1	4	5								
Totals			31-68	12-32	9-11	3	28	31	18	83	14	10	5	7	200

FG % 1st Half: 12-34 35.3% 2nd half: 19-34 55.9% Game: 31-68 45.6% Deadball Rebounds 0  
 3FG % 1st Half: 5-18 27.8% 2nd half: 7-14 50.0% Game: 12-32 37.5%  
 FT % 1st Half: 2-2 100.0% 2nd half: 7-9 77.8% Game: 9-11 81.8%

**Middle Tennessee 76 • 3-11, 0-1 C-USA**

#	Player	Total		3-Ptr		Rebounds			PF	TP	A TO Blk Stl				Min
		FG-FGA	FG-FGA	FT-FTA	Off Def Tot										
22	SCURRY, Reggie	f	4-9	0-0	0-0	5	1	6	3	8	0	1	1	1	24
25	GAMBLE, Karl	f	6-12	0-1	0-3	5	6	11	3	12	1	2	1	1	28
03	SIMS, Donovan	g	6-13	3-6	2-3	1	8	9	3	17	0	2	0	1	34
10	JOHNSON, Jayce	g	4-10	0-1	6-8	1	5	6	3	14	5	5	0	2	34
05	GREEN, Antonio	g	6-16	3-11	8-9	0	7	7	2	23	0	4	1	2	37
01	FARQUHAR, Junior	g	0-2	0-1	0-0	1	0	1	1	0	2	1	0	0	15
04	HAWTHORNE, James	g	1-2	0-0	0-0	2	8	10	3	2	1	3	0	1	28
Team					0	1	1								
Totals			27-64	6-20	16-23	15	36	51	18	76	9	21	3	8	200

FG % 1st Half: 12-31 38.7% 2nd half: 15-33 45.5% Game: 27-64 42.2% Deadball Rebounds 1  
 3FG % 1st Half: 5-13 38.5% 2nd half: 1-7 14.3% Game: 6-20 30.0%  
 FT % 1st Half: 4-4 100.0% 2nd half: 12-19 63.2% Game: 16-23 69.6%

Officials: Jeb Hartness, Antonio Petty, Raymond Styons

Technical fouls: FIU-None. Middle Tennessee-None.

Attendance: 3307

Score by periods	1st	2nd	Total
FIU	31	52	83
Middle Tennessee	33	43	76

	In	Off	2nd	Fast	
Points	Paint	T/O	Chance	Break	Bench
FIU	36	21	5	8	21
MT	42	7	22	4	2

Last FG - FIU 2nd-01:31, MT 2nd-00:19.  
 Largest lead - FIU by 11 2nd-02:22, MT by 14 2nd-13:58.  
 FIU led for 20:48, MT led for 17:38. Game was tied for 01:34.

Score tied - 2 times.  
 Lead changed - 6 times.

## JAN. 5, 2019 | AT UAB | BIRMINGHAM, ALA.

Official Basketball Box Score -- Game Totals -- Final Statistics

**FIU vs UAB**  
**1/5/19 7:00 PM at Bartow Arena, Birmingham, Ala.****FIU 65 • 10-5, 1-1 C-USA**

#	Player	Total		3-Ptr		Rebounds			PF	TP	A TO Blk Stl				Min
		FG-FGA	FG-FGA	FT-FTA	Off Def Tot										
10	ANDREWS, Devon	f	5-10	1-5	9-12	2	5	7	2	20	2	2	0	3	31
34	OSAGHAE, Osasumwen	f	1-3	0-0	0-2	0	2	2	3	2	0	0	1	0	17
03	JACOB, Trejon	g	1-6	1-5	3-4	0	2	2	1	6	0	1	1	1	25
04	BEARD, JR., Brian	g	1-12	1-6	6-8	0	5	5	3	9	3	0	0	2	32
05	DAYE, JR., Antonio	g	4-9	1-2	4-6	2	1	3	4	13	1	0	0	0	34
01	BANKS, Isaiah	g	1-3	1-3	3-4	0	1	1	1	6	0	2	0	2	10
02	VEIRA, Cordell	g	0-1	0-0	0-0	0	0	0	0	0	0	0	0	0	1
11	BURWELL, Marcus	g	0-2	0-1	0-0	0	1	1	0	0	1	1	0	0	6
15	AMETEP, James	g	0-0	0-0	0-0	0	0	0	0	0	0	0	0	0	1
20	NUNEZ, JR., Willy	g	1-7	1-7	3-3	1	1	2	1	6	0	2	0	0	19
22	DIENG, Elhadji	g	0-0	0-0	0-0	0	0	0	2	0	0	1	0	0	9
31	DOUGLAS, Michael	g	1-2	1-2	0-0	0	0	0	0	3	0	0	0	1	15
Team					4	2	6								
Totals			15-55	7-31	28-39	9	20	29	17	65	7	9	2	9	200

FG % 1st Half: 8-27 29.6% 2nd half: 7-28 25.0% Game: 15-55 27.3% Deadball Rebounds 3  
 3FG % 1st Half: 5-17 29.4% 2nd half: 2-14 14.3% Game: 7-31 22.6%  
 FT % 1st Half: 13-19 68.4% 2nd half: 15-20 75.0% Game: 28-39 71.8%

**UAB 84 • 10-5, 2-0 C-USA**

#	Player	Total	3-Ptr	Rebounds			PF	TP	A	TO	Blk	Stl	Min	
		FG-FGA	FG-FGA	FT-FTA	Off	Def	Total							
05	GUEYE, Makhtar	f 5-6	0-0	2-2	1	5	6	3	12	1	3	0	1	18
23	SULLIVAN, Lewis	f 9-12	1-1	3-4	1	7	8	2	22	1	1	1	1	30
01	BRYANT, Zack	g 3-12	1-6	4-4	0	2	2	3	11	6	2	0	1	33
02	BELL, Jeremiah	g 1-3	1-2	0-0	1	9	10	1	3	4	3	1	0	29
21	PERRY, Jalen	g 5-10	2-5	1-3	2	3	5	3	13	1	2	0	2	29
00	SCOTT-GRAYSON, Tyree	1 3-3	0-2	0-0	0	1	1	2	2	2	0	1	1	11
03	LOVAN, Tavin	7-10	0-0	0-0	3	1	4	0	14	3	0	0	0	19
04	MCCOY, Anderson	0-0	0-0	2-2	0	0	0	2	2	0	0	0	0	2
10	HURTADO, Luis	0-0	0-0	0-0	0	0	0	0	0	0	0	0	0	1
11	PEARSON, Tammell	0-1	0-0	0-0	0	0	0	0	0	0	2	0	0	4
12	BUTLER, J	2-3	0-0	1-2	1	8	9	5	0	0	1	1	0	23
06	BATHURST, Wil	0-0	0-0	0-1	0	0	0	0	0	0	0	0	0	3
32	BERTHAIN, Nolan	0-0	0-0	0-0	0	1	1	0	0	0	0	0	1	1
	Team				1	1	2			1				
	Totals	33-60	5-16	13-18	10	38	48	23	84	18	16	4	6	200

JAN. 12, 2019 | VS. OLD DOMINION | MIAMI, FLA.

Official Basketball Box Score -- Game Totals -- Final Statistics  
**Old Dominion vs FIU**  
01-12-19 7 p.m. at Ocean Bank Convocation Center, Miami, FL

Old Dominion 75 • 12-5, 2-2 C-USA

#	Player	Total		3-Ptr	FT-FTA	Rebounds			PF	TP	A TO Blk			Stl	Min
		FG-FGA	FG-FGA			Off	Def	Tot			A	TO	Blk		
03	STITT, B.J.	* 8-18	3-6	0-0	1 6 7	2	19	1 2 0	1	38					
04	CAVER, Ahmad	* 8-19	4-10	2-3	1 4 5	3	22	2 4 0	0	38					
10	GREEN, Xavier	* 2-6	0-2	0-0	1 3 4	1	4	2 2 0	0	26					
13	CARVER, Aaron	* 3-8	0-3	2-2	7 1 8	4	8	3 2 0	0	30					
25	ROBINSON III, Elbert	* 1-1	0-0	0-0	1 2 3	3	2	0 1 0	0	6					
01	WADE, Jason	1-2	0-0	1-2	1 1 2	3	3	1 2 0	1	10					
02	KITHCART, Justice	3-8	2-4	1-1	2 3 5	2	9	0 1 0	2	19					
22	EZIKPE, Kalu	1-2	0-0	0-0	1 4 5	3	2	0 1 0	1	5					
23	DICKENS, Dajour	2-3	0-0	2-2	1 5 6	2	6	2 2 3	0	28					
Team					0 2 2			4							
Totals		29-67	9-25	8-10	16 31 47	23	75	11 21 3	5	200					

FG % 1st Half: 16-36 44.4% 2nd half: 13-31 41.9% Game: 29-67 43.3% Deadball Rebounds 0,1  
3FG % 1st Half: 8-17 47.1% 2nd half: 1-8 12.5% Game: 9-25 36.0%  
FT % 1st Half: 3-4 75.0% 2nd half: 5-6 83.3% Game: 8-10 80.0%

FIU 74 • 11-6, 2-2 C-USA

#	Player	Total		3-Ptr	FT-FTA	Rebounds			PF	TP	A TO Blk			Stl	Min
		FG-FGA	FG-FGA			Off	Def	Tot			A	TO	Blk		
03	JACOB, Trejon	* 6-11	3-6	1-2	1 4 5	1	16	0 0 1	2	34					
04	BEARD, JR., Brian	* 8-15	3-6	9-12	0 0 0	1	28	10 3 0	4	38					
05	DAYE, JR., Antonio	* 0-5	0-2	0-2	1 2 3	1	0	1 3 0	1	32					
10	ANDREWS, Devon	* 3-9	1-5	2-3	0 2 2	4	9	3 2 1	1	29					
34	OSAGHAE, Osasumwen	* 4-9	0-0	1-5	3 8 11	4	9	0 0 6	0	35					
01	BANKS, Isaiah	0-0	0-0	1-2	0 2 2	0	1	1 2 0	0	5					
20	NUNEZ, JR., Willy	1-3	1-3	0-0	0 0 0	1	3	1 1 0	0	8					
22	DIENG, Elhadji	1-1	0-0	0-0	0 0 0	2	2	0 0 0	0	5					
31	DOUGLAS, Michael	2-3	2-3	0-0	1 3 4	1	6	0 1 0	0	14					
Team					0 3 3			1							
Totals		25-56	10-25	14-26	6 24 30	15	74	16 13 8	8	200					

FG % 1st Half: 13-29 44.8% 2nd half: 12-27 44.4% Game: 25-56 44.6% Deadball Rebounds 5  
3FG % 1st Half: 4-12 33.3% 2nd half: 6-13 46.2% Game: 10-25 40.0%  
FT % 1st Half: 7-13 53.8% 2nd half: 7-13 53.8% Game: 14-26 53.8%

Officials: Clyde Owens, Kyle Regetz, Antonio Vargas  
Technical fouls: Old Dominion-None. FIU-None.  
Attendance: 829

Score by periods	1st	2nd	Total
Old Dominion	43	32	75
FIU	37	37	74

Last FG - ODU 2nd-00:02, FIUM 2nd-03:18.  
Largest lead - ODU by 11 1st-04:03, FIUM by 5 2nd-08:22.  
ODU led for 28:32, FIUM led for 09:22. Game was tied for 02:01.  
Score tied - 5 times.  
Lead changed - 10 times.

Points	In Paint	Off T/O	2nd Chance	Fast Break	Bench
ODU	30	9	12	8	20
FIUM	26	20	2	6	12

JAN. 17, 2019 | AT WKU | BOWLING GREEN, KY.

Official Basketball Box Score -- Game Totals -- Final Statistics  
**FIU vs WKU**  
01/17/19 7 p.m. CT at E.A. Diddle Arena (Bowling Green, Ky.)

FIU 77 • 12-6, 3-2 C-USA

#	Player	Total		3-Ptr	FT-FTA	Rebounds			PF	TP	A TO Blk			Stl	Min
		FG-FGA	FG-FGA			Off	Def	Tot			A	TO	Blk		
10	ANDREWS, Devon	f 3-8	0-2	5-8	2 7 9	4	11	4 4 1	1	25					
34	OSAGHAE, Osasumwen	f 5-6	0-0	6-10	4 6 10	3	16	1 3 2	0	27					
03	JACOB, Trejon	g 0-3	0-2	0-0	1 3 4	1	0	1 0 0	0	17					
04	BEARD, JR., Brian	g 4-11	2-4	4-4	0 2 2	3	14	4 4 0	1	33					
05	DAYE, JR., Antonio	g 5-10	0-2	5-7	0 3 3	1	15	1 2 0	2	27					
01	BANKS, Isaiah	1-5	0-2	1-4	0 2 2	2	3	1 0 1	1	16					
02	VEIRA, Cordell	0-0	0-0	0-0	0 0 0	0	0	0 0 0	0	3					
20	NUNEZ, JR., Willy	3-10	3-10	3-3	2 1 3	2	12	1 0 0	2	26					
22	DIENG, Elhadji	2-2	0-0	0-4	1 1 2	3	4	0 1 1	0	13					
31	DOUGLAS, Michael	1-1	0-0	0-0	0 1 1	2	2	0 0 1	0	13					
Team					1 1 2										
Totals		24-56	5-22	24-40	11 27 38	21	77	13 14 6	7	200					

FG % 1st Half: 11-26 42.3% 2nd half: 13-30 43.3% Game: 24-56 42.9% Deadball Rebounds 9  
3FG % 1st Half: 4-14 28.6% 2nd half: 1-8 12.5% Game: 5-22 22.7%  
FT % 1st Half: 8-17 47.1% 2nd half: 16-23 69.6% Game: 24-40 60.0%

WKU 76 • 8-9, 1-3 C-USA

#	Player	Total		3-Ptr	FT-FTA	Rebounds			PF	TP	A TO Blk			Stl	Min
		FG-FGA	FG-FGA			Off	Def	Tot			A	TO	Blk		
02	SAVAGE, Jared	f 6-14	4-9	3-4	0 9 9	2	19	3 2 0	2	39					
04	ANDERSON, Josh	f 7-9	0-0	3-4	2 4 6	2	17	0 4 2	2	36					
23	BASSEY, Charles	c 3-5	1-1	1-2	1 6 7	4	8	1 2 3	1	24					
11	HOLLINGSWORTH, T.	g 6-17	2-5	0-1	0 0 0	0	14	3 3 1	1	36					
20	BANTON, Dalano	g 2-3	0-1	0-0	1 6 7	2	4	8 4 1	2	31					
00	SMITH, Tolu	1-2	0-0	4-8	2 1 3	3	6	1 2 0	0	7					
01	BEARDEN, Lamonte	2-3	0-0	2-5	1 1 2	4	6	2 1 0	0	10					
05	HORTON, Matt	1-1	0-0	0-0	0 1 1	3	2	0 0 0	0	9					
14	NELSON, Marek	0-0	0-0	0-0	0 0 0	0	0	0 0 0	0	1					
21	OHMER, Jake	0-1	0-1	0-0	0 0 0	2	0	0 0 0	0	7					
Team					1 0 1										
Totals		28-55	7-17	13-24	8 28 36	22	76	18 18 7	8	200					

FG % 1st Half: 16-27 59.3% 2nd half: 12-28 42.9% Game: 28-55 50.9% Deadball Rebounds 3  
3FG % 1st Half: 6-10 60.0% 2nd half: 1-7 14.3% Game: 7-17 41.2%  
FT % 1st Half: 5-12 41.7% 2nd half: 8-12 66.7% Game: 13-24 54.2%

Officials: Kelly Self, James Luckie, Roger Ayers  
Technical fouls: FIU-None. WKU-None.  
Attendance: 5102

Score by periods	1st	2nd	Total
FIU	34	43	77
WKU	43	33	76

Last FG - FIUM 2nd-00:09, WKU 2nd-00:16.  
Largest lead - FIUM by 8 1st-17:44, WKU by 16 2nd-11:29.  
FIUM led for 13:58, WKU led for 25:01. Game was tied for 01:01.  
Score tied - 5 times.  
Lead changed - 8 times.

Points	In Paint	Off T/O	2nd Chance	Fast Break	Bench
FIUM	38	10	13	10	21
WKU	38	13	9	14	14

JAN. 19, 2019 | AT MARSHALL | HUNTINGTON, W.VA.

JAN. 23, 2019 | AT FLORIDA ATLANTIC | BOCA RATON, FLA.



2018-19 FIU Basketball  
FIU Combined Team Statistics (as of Jan 18, 2019)  
All games



RECORD:	OVERALL	HOME	AWAY	NEUTRAL
ALL GAMES	12-6	7-2	3-4	2-0
CONFERENCE	3-2	1-1	2-1	0-0
NON-CONFERENCE	9-4	6-1	1-3	2-0

#	Player	gp-gs	min	avg	Total		3-Point		F-Throw		Rebounds											
					fg-fga	fg%	3fg-fga	3fg%	ft-fa	ft%	off	def	tot	avg	pf	dq	a	to	blk	stl	pts	avg
04	BEARD, JR., Brian	18-18	571	31.7	106-252	.421	30-99	.303	105-143	.734	11	55	66	3.7	42	0	116	56	1	60	347	19.3
10	ANDREWS, Devon	17-17	420	24.7	87-160	.544	14-44	.318	49-73	.671	22	66	88	5.2	40	2	27	30	9	30	237	13.9
03	JACOB, Trejon	18-17	426	23.7	80-166	.482	35-92	.380	15-29	.517	12	61	73	4.1	23	0	11	23	7	24	210	11.7
20	NUNEZ, JR., Willy	18-9	405	22.5	56-163	.344	47-144	.326	31-36	.861	7	35	42	2.3	17	0	16	15	2	12	190	10.6
34	OSAGHAE, Osasumw	15-4	301	20.1	54-83	.651	0-1	.000	29-49	.592	51	68	119	7.9	47	3	4	16	42	10	137	9.1
05	DAYE, JR., Antonio	18-4	419	23.3	47-109	.431	2-19	.105	44-75	.587	10	42	52	2.9	47	1	41	50	0	28	140	7.8
01	BANKS, Isaiah	17-0	257	15.1	43-94	.457	8-44	.182	17-39	.436	14	17	31	1.8	36	0	16	21	2	20	111	6.5
11	BURWELL, Marcus	13-7	229	17.6	28-84	.333	11-48	.229	15-20	.750	6	22	28	2.2	26	0	33	15	1	14	82	6.3
31	DOUGLAS, Michael	18-0	247	13.7	20-50	.400	8-26	.308	5-10	.500	13	25	38	2.1	37	1	7	8	5	5	53	2.9
22	DIENG, Elhadji	18-14	207	11.5	16-27	.593	0-0	.000	10-30	.333	18	23	41	2.3	46	2	4	15	8	2	42	2.3
02	VEIRA, Cordell	9-0	76	8.4	6-15	.400	2-9	.222	4-6	.667	1	10	11	1.2	5	0	7	5	4	2	18	2.0
15	AMETEPE, James	7-0	33	4.7	6-14	.429	0-0	.000	2-2	1.000	3	4	7	1.0	9	0	1	2	1	2	14	2.0
00	SMITH, Phillip	2-0	6	3.0	0-1	.000	0-1	.000	0-1	.000	0	0	0	0.0	3	0	1	0	0	0	0	0.0
Team											34	31	65				3					
Total.....		18	3597		549-1218	.451	157-527	.298	326-513	.635	202	459	661	36.7	378	9	284	259	82	209	1581	87.8
Opponents.....		18	3600		519-1143	.454	134-408	.328	273-416	.656	241	553	794	44.1	398	-	257	394	80	129	1445	80.3

TEAM STATISTICS	FIUM	OPP
SCORING	1581	1445
Points per game	87.8	80.3
Scoring margin	+7.6	-
FIELD GOALS-ATT	549-1218	519-1143
Field goal pct	.451	.454
3 POINT FG-ATT	157-527	134-408
3-point FG pct	.298	.328
3-pt FG made per game	8.7	7.4
FREE THROWS-ATT	326-513	273-416
Free throw pct	.635	.656
F-Throws made per game	18.1	15.2
REBOUNDS	661	794
Rebounds per game	36.7	44.1
Rebounding margin	-7.4	-
ASSISTS	284	257
Assists per game	15.8	14.3
TURNOVERS	259	394
Turnovers per game	14.4	21.9
Turnover margin	+7.5	-
Assist/turnover ratio	1.1	0.7
STEALS	209	129
Steals per game	11.6	7.2
BLOCKS	82	80
Blocks per game	4.6	4.4
ATTENDANCE	6232	33790
Home games-Avg/Game	9-692	7-4548
Neutral site-Avg/Game	-	2-978

Date	Opponent		Score	Att.
11-07-18	WEBBER INTERNATIONAL	w	110-84	877
11-09-18	JOHNSON & WALES	w	117-47	719
11-13-18	MILWAUKEE	w	86-83	773
# 11-16-18	at Fordham	L	77-83	500
# 11-17-18	vs Columbia	w	98-87	1834
# 11-18-18	vs Youngstown St.	w	102-93	123
11-23-18	AVE MARIA	w	104-84	545
11-28-18	at FGCU	w	81-80	2832
12-01-18	at Arkansas	L	89-121	13763
12-13-18	NORTH FLORIDA	w	102-89	622
12-18-18	USF	L	73-82	706
12-20-18	FLORIDA MEMORIAL	w	108-67	437
12-30-18	at Ohio	L	66-68	3451
* 01-03-19	at Middle Tennessee	w	83-76	3307
* 01-05-19	at UAB	L	65-84	2878
* 01-10-19	CHARLOTTE	w	69-66	724
* 01-12-19	OLD DOMINION	L	74-75	829
* 01-17-19	at WKU	w	77-76	5102

\* Conference USA game

# Johnny Bach Classic, Bronx, New York

Score by Periods	1st	2nd	Totals
FIU	740	841	1581
Opponents	727	718	1445





2018-19 FIU Basketball  
FIU Combined Team Statistics (as of Jan 18, 2019)  
Conference games only



RECORD:	OVERALL	HOME	AWAY	NEUTRAL
ALL GAMES	3-2	1-1	2-1	0-0
CONFERENCE	3-2	1-1	2-1	0-0
NON-CONFERENCE	0-0	0-0	0-0	0-0

#	Player	gp-gs	min	avg	Total		3-Point		F-Throw		Rebounds				pf	dq	a	to	blk	stl	pts	avg
					fg-fga	fg%	3fg-fga	3fg%	ft-fa	ft%	off	def	tot	avg								
04	BEARD, JR., Brian	5-5	177	35.4	24-77	.312	12-35	.343	27-36	.750	0	10	10	2.0	8	0	31	13	0	14	87	17.4
03	JACOB, Trejon	5-5	132	26.4	21-42	.500	13-28	.464	6-9	.667	2	20	22	4.4	5	0	2	5	2	6	61	12.2
10	ANDREWS, Devon	5-5	133	26.6	18-42	.429	2-16	.125	19-27	.704	7	21	28	5.6	13	0	10	11	4	5	57	11.4
05	DAYE, JR., Antonio	5-4	153	30.6	17-39	.436	1-8	.125	14-25	.560	3	11	14	2.8	12	0	10	9	0	5	49	9.8
34	OSAGHAE, Osasumw	5-4	123	24.6	17-27	.630	0-0	.000	10-21	.476	10	27	37	7.4	19	1	2	8	18	3	44	8.8
20	NUNEZ, JR., Willy	5-1	82	16.4	8-31	.258	8-29	.276	6-6	1.000	3	4	7	1.4	6	0	2	4	0	3	30	6.0
01	BANKS, Isaiah	5-0	53	10.6	3-15	.200	1-7	.143	10-17	.588	2	9	11	2.2	7	0	3	7	1	4	17	3.4
31	DOUGLAS, Michael	5-0	69	13.8	5-8	.625	4-6	.667	0-0	.000	3	4	7	1.4	8	0	0	1	1	2	14	2.8
22	DIENG, Elhadji	5-1	48	9.6	4-6	.667	0-0	.000	1-6	.167	4	5	9	1.8	12	0	0	4	3	0	9	1.8
11	BURWELL, Marcus	2-0	23	11.5	0-6	.000	0-2	.000	0-0	.000	0	2	2	1.0	2	0	4	1	0	0	0	0.0
00	SMITH, Phillip	1-0	2	2.0	0-0	.000	0-0	.000	0-0	.000	0	0	0	0.0	0	0	0	0	0	0	0	0.0
02	VEIRA, Cordell	2-0	4	2.0	0-1	.000	0-0	.000	0-0	.000	0	0	0	0.0	0	0	0	0	0	0	0	0.0
15	AMETEPE, James	1-0	1	1.0	0-0	.000	0-0	.000	0-0	.000	0	0	0	0.0	0	0	0	0	0	0	0	0.0
Team											7	12	19					1				
Total.....		5	1000		117-294	.398	41-131	.313	93-147	.633	41	125	166	33.2	92	1	64	64	29	42	368	73.6
Opponents.....		5	1000		139-299	.465	32-90	.356	67-100	.670	58	165	223	44.6	105	-	65	99	23	36	377	75.4

TEAM STATISTICS	FIUM	OPP
SCORING	368	377
Points per game	73.6	75.4
Scoring margin	-1.8	-
FIELD GOALS-ATT	117-294	139-299
Field goal pct	.398	.465
3 POINT FG-ATT	41-131	32-90
3-point FG pct	.313	.356
3-pt FG made per game	8.2	6.4
FREE THROWS-ATT	93-147	67-100
Free throw pct	.633	.670
F-Throws made per game	18.6	13.4
REBOUNDS	166	223
Rebounds per game	33.2	44.6
Rebounding margin	-11.4	-
ASSISTS	64	65
Assists per game	12.8	13.0
TURNOVERS	64	99
Turnovers per game	12.8	19.8
Turnover margin	+7.0	-
Assist/turnover ratio	1.0	0.7
STEALS	42	36
Steals per game	8.4	7.2
BLOCKS	29	23
Blocks per game	5.8	4.6
ATTENDANCE	1553	11287
Home games-Avg/Game	2-776	3-3762
Neutral site-Avg/Game	-	0-0

Date	Opponent		Score	Att.
* 01-03-19	at Middle Tennessee	w	83-76	3307
* 01-05-19	at UAB	L	65-84	2878
* 01-10-19	CHARLOTTE	w	69-66	724
* 01-12-19	OLD DOMINION	L	74-75	829
* 01-17-19	at WKU	w	77-76	5102

\* Conference USA game  
# Johnny Bach Classic, Bronx, New York

Score by Periods	1st	2nd	Totals
FIU	170	198	368
Opponents	182	195	377



2018-19 FIU Basketball  
FIU Combined Team Statistics (as of Jan 18, 2019)  
Home games



RECORD:	OVERALL	HOME	AWAY	NEUTRAL
ALL GAMES	7-2	7-2	0-0	0-0
CONFERENCE	1-1	1-1	0-0	0-0
NON-CONFERENCE	6-1	6-1	0-0	0-0

#	Player	gp-gs	min	avg	Total		3-Point		F-Throw		Rebounds				pf	dq	a	to	blk	stl	pts	avg
					fg-fga	fg%	3fg-fga	3fg%	ft-fa	ft%	off	def	tot	avg								
04	BEARD, JR., Brian	9-9	274	30.4	51-119	.429	13-43	.302	42-57	.737	5	22	27	3.0	16	0	62	31	1	32	157	17.4
10	ANDREWS, Devon	8-8	189	23.6	40-68	.588	10-20	.500	21-33	.636	10	23	33	4.1	16	1	13	11	5	14	111	13.9
03	JACOB, Trejon	9-9	206	22.9	45-87	.517	21-47	.447	8-16	.500	8	29	37	4.1	11	0	7	13	6	15	119	13.2
20	NUNEZ, JR., Willy	9-4	190	21.1	31-74	.419	28-66	.424	17-19	.895	1	20	21	2.3	12	0	11	10	2	7	107	11.9
34	OSAGHAE, Osasumw	8-2	156	19.5	31-54	.574	0-1	.000	18-28	.643	34	36	70	8.8	21	1	0	9	31	9	80	10.0
11	BURWELL, Marcus	7-4	146	20.9	20-54	.370	7-30	.233	12-17	.706	4	16	20	2.9	14	0	25	9	1	14	59	8.4
05	DAYE, JR., Antonio	9-2	200	22.2	21-54	.389	0-9	.000	26-45	.578	5	26	31	3.4	23	1	23	29	0	15	68	7.6
01	BANKS, Isaiah	8-0	119	14.9	23-46	.500	3-20	.150	8-18	.444	6	11	17	2.1	15	0	9	10	0	8	57	7.1
02	VEIRA, Cordell	4-0	47	11.8	5-10	.500	1-6	.167	4-6	.667	1	10	11	2.8	4	0	3	3	2	1	15	3.8
31	DOUGLAS, Michael	9-0	129	14.3	12-27	.444	4-14	.286	2-4	.500	7	19	26	2.9	18	0	5	5	3	2	30	3.3
22	DIENG, Elhadji	9-7	110	12.2	9-18	.500	0-0	.000	10-23	.435	13	14	27	3.0	16	0	2	6	3	2	28	3.1
15	AMETEPE, James	4-0	28	7.0	5-13	.385	0-0	.000	2-2	1.000	3	4	7	1.8	7	0	1	2	1	2	12	3.0
00	SMITH, Phillip	2-0	6	3.0	0-1	.000	0-1	.000	0-1	.000	0	0	0	0.0	3	0	1	0	0	0	0	0.0
Team											15	17	32					3				
Total.....		9	1800		293-625	.469	87-257	.339	170-269	.632	112	247	359	39.9	176	3	162	141	55	121	843	93.7
Opponents.....		9	1800		245-586	.418	70-220	.318	117-178	.657	125	268	393	43.7	205	-	118	229	36	70	677	75.2

TEAM STATISTICS	FIUM	OPP
SCORING	843	677
Points per game	93.7	75.2
Scoring margin	+18.4	-
FIELD GOALS-ATT	293-625	245-586
Field goal pct	.469	.418
3 POINT FG-ATT	87-257	70-220
3-point FG pct	.339	.318
3-pt FG made per game	9.7	7.8
FREE THROWS-ATT	170-269	117-178
Free throw pct	.632	.657
F-Throws made per game	18.9	13.0
REBOUNDS	359	393
Rebounds per game	39.9	43.7
Rebounding margin	-3.8	-
ASSISTS	162	118
Assists per game	18.0	13.1
TURNOVERS	141	229
Turnovers per game	15.7	25.4
Turnover margin	+9.8	-
Assist/turnover ratio	1.1	0.5
STEALS	121	70
Steals per game	13.4	7.8
BLOCKS	55	36
Blocks per game	6.1	4.0
ATTENDANCE	6232	0
Home games-Avg/Game	9-692	0-0
Neutral site-Avg/Game	-	0-0

Date	Opponent		Score	Att.
11-07-18	WEBBER INTERNATIONAL	w	110-84	877
11-09-18	JOHNSON & WALES	w	117-47	719
11-13-18	MILWAUKEE	w	86-83	773
11-23-18	AVE MARIA	w	104-84	545
12-13-18	NORTH FLORIDA	w	102-89	622
12-18-18	USF	L	73-82	706
12-20-18	FLORIDA MEMORIAL	w	108-67	437
* 01-10-19	CHARLOTTE	w	69-66	724
* 01-12-19	OLD DOMINION	L	74-75	829

\* Conference USA game

# Johnny Bach Classic, Bronx, New York

Score by Periods	1st	2nd	Totals
FIU	418	425	843
Opponents	348	329	677



2018-19 FIU Basketball  
FIU Combined Team Statistics (as of Jan 18, 2019)  
Away games



RECORD:	OVERALL	HOME	AWAY	NEUTRAL
ALL GAMES	3-4	0-0	3-4	0-0
CONFERENCE	2-1	0-0	2-1	0-0
NON-CONFERENCE	1-3	0-0	1-3	0-0

#	Player	gp-gs	min	avg	Total		3-Point		F-Throw		Rebounds								pts	avg		
					fg-fga	fg%	3fg-fga	3fg%	ft-fa	ft%	off	def	tot	avg	pf	dq	a	to			blk	stl
04	BEARD, JR., Brian	7-7	230	32.9	39-103	.379	14-47	.298	36-48	.750	6	24	30	4.3	21	0	37	20	0	22	128	18.3
10	ANDREWS, Devon	7-7	173	24.7	34-68	.500	3-19	.158	20-28	.714	11	28	39	5.6	21	1	11	16	3	12	91	13.0
03	JACOB, Trejon	7-7	179	25.6	28-65	.431	10-35	.286	6-11	.545	4	25	29	4.1	11	0	3	8	1	8	72	10.3
05	DAYE, JR., Antonio	7-2	179	25.6	24-47	.511	2-10	.200	15-26	.577	3	12	15	2.1	21	0	14	14	0	11	65	9.3
20	NUNEZ, JR., Willy	7-4	165	23.6	17-68	.250	13-60	.217	13-15	.867	4	9	13	1.9	5	0	5	3	0	4	60	8.6
34	OSAGHAE, Osasumw	5-2	99	19.8	12-17	.706	0-0	.000	7-14	.500	10	27	37	7.4	17	1	3	5	7	0	31	6.2
11	BURWELL, Marcus	4-1	62	15.5	8-26	.308	4-16	.250	3-3	1.000	1	3	4	1.0	7	0	6	3	0	0	23	5.8
01	BANKS, Isaiah	7-0	102	14.6	12-35	.343	3-19	.158	8-16	.500	6	6	12	1.7	16	0	5	10	2	8	35	5.0
31	DOUGLAS, Michael	7-0	99	14.1	6-17	.353	4-11	.364	3-6	.500	3	6	9	1.3	14	1	2	3	2	3	19	2.7
22	DIENG, Elhadji	7-5	84	12.0	6-8	.750	0-0	.000	0-7	.000	5	8	13	1.9	23	2	1	7	5	0	12	1.7
15	AMETEPE, James	3-0	5	1.7	1-1	1.000	0-0	.000	0-0	.000	0	0	0	0.0	2	0	0	0	0	0	2	0.7
02	VEIRA, Cordell	4-0	23	5.8	0-4	.000	0-2	.000	0-0	.000	0	0	0	0.0	1	0	3	1	2	1	0	0.0
	Team										17	11	28									
	Total.....	7	1400		187-459	.407	53-219	.242	111-174	.638	70	159	229	32.7	159	5	90	90	22	69	538	76.9
	Opponents.....	7	1400		210-419	.501	44-129	.341	124-186	.667	84	233	317	45.3	138	-	105	128	38	46	588	84.0

TEAM STATISTICS	FIUM	OPP
SCORING	538	588
Points per game	76.9	84.0
Scoring margin	-7.1	-
FIELD GOALS-ATT	187-459	210-419
Field goal pct	.407	.501
3 POINT FG-ATT	53-219	44-129
3-point FG pct	.242	.341
3-pt FG made per game	7.6	6.3
FREE THROWS-ATT	111-174	124-186
Free throw pct	.638	.667
F-Throws made per game	15.9	17.7
REBOUNDS	229	317
Rebounds per game	32.7	45.3
Rebounding margin	-12.6	-
ASSISTS	90	105
Assists per game	12.9	15.0
TURNOVERS	90	128
Turnovers per game	12.9	18.3
Turnover margin	+5.4	-
Assist/turnover ratio	1.0	0.8
STEALS	69	46
Steals per game	9.9	6.6
BLOCKS	22	38
Blocks per game	3.1	5.4
ATTENDANCE	0	31833
Home games-Avg/Game	0-0	7-4548
Neutral site-Avg/Game	-	0-0

Date	Opponent	Score	Att.
# 11-16-18	at Fordham	L 77-83	500
11-28-18	at FGCU	w 81-80	2832
12-01-18	at Arkansas	L 89-121	13763
12-30-18	at Ohio	L 66-68	3451
* 01-03-19	at Middle Tennessee	w 83-76	3307
* 01-05-19	at UAB	L 65-84	2878
* 01-17-19	at WKU	w 77-76	5102

\* Conference USA game  
# Johnny Bach Classic, Bronx, New York

Score by Periods	1st	2nd	Totals
FIU	235	303	538
Opponents	290	298	588



2018-19 FIU Basketball  
FIU Combined Team Statistics (as of Jan 18, 2019)  
Neutral site games



RECORD:	OVERALL	HOME	AWAY	NEUTRAL
ALL GAMES	2-0	0-0	0-0	2-0
CONFERENCE	0-0	0-0	0-0	0-0
NON-CONFERENCE	2-0	0-0	0-0	2-0

#	Player	gp-gs	min	avg	Total		3-Point		F-Throw		Rebounds				pf	dq	a	to	blk	stl	pts	avg
					fg-fga	fg%	3fg-fga	3fg%	ft-fa	ft%	off	def	tot	avg								
04	BEARD, JR., Brian	2-2	67	33.5	16-30	.533	3-9	.333	27-38	.711	0	9	9	4.5	5	0	17	5	0	6	62	31.0
10	ANDREWS, Devon	2-2	58	29.0	13-24	.542	1-5	.200	8-12	.667	1	15	16	8.0	3	0	3	3	1	4	35	17.5
34	OSAGHAE, Osasumw	2-0	46	23.0	11-12	.917	0-0	.000	4-7	.571	7	5	12	6.0	9	1	1	2	4	1	26	13.0
20	NUNEZ, JR., Willy	2-1	50	25.0	8-21	.381	6-18	.333	1-2	.500	2	6	8	4.0	0	0	0	2	0	1	23	11.5
01	BANKS, Isaiah	2-0	36	18.0	8-13	.615	2-5	.400	1-5	.200	2	0	2	1.0	5	0	2	1	0	4	19	9.5
03	JACOB, Trejon	2-1	41	20.5	7-14	.500	4-10	.400	1-2	.500	0	7	7	3.5	1	0	1	2	0	1	19	9.5
05	DAYE, JR., Antonio	2-0	40	20.0	2-8	.250	0-0	.000	3-4	.750	2	4	6	3.0	3	0	4	7	0	2	7	3.5
02	VEIRA, Cordell	1-0	6	6.0	1-1	1.000	1-1	1.000	0-0	.000	0	0	0	0.0	0	0	1	1	0	0	3	3.0
31	DOUGLAS, Michael	2-0	19	9.5	2-6	.333	0-1	.000	0-0	.000	3	0	3	1.5	5	0	0	0	0	0	4	2.0
22	DIENG, Elhadji	2-2	13	6.5	1-1	1.000	0-0	.000	0-0	.000	0	1	1	0.5	7	0	1	2	0	0	2	1.0
11	BURWELL, Marcus	2-2	21	10.5	0-4	.000	0-2	.000	0-0	.000	1	3	4	2.0	5	0	2	3	0	0	0	0.0
Team											2	3	5									
Total.....		2	397		69-134	.515	17-51	.333	45-70	.643	20	53	73	36.5	43	1	32	28	5	19	200	100.0
Opponents.....		2	400		64-138	.464	20-59	.339	32-52	.615	32	52	84	42.0	55	-	34	37	6	13	180	90.0

TEAM STATISTICS	FIUM	OPP
SCORING	200	180
Points per game	100.0	90.0
Scoring margin	+10.0	-
FIELD GOALS-ATT	69-134	64-138
Field goal pct	.515	.464
3 POINT FG-ATT	17-51	20-59
3-point FG pct	.333	.339
3-pt FG made per game	8.5	10.0
FREE THROWS-ATT	45-70	32-52
Free throw pct	.643	.615
F-Throws made per game	22.5	16.0
REBOUNDS	73	84
Rebounds per game	36.5	42.0
Rebounding margin	-5.5	-
ASSISTS	32	34
Assists per game	16.0	17.0
TURNOVERS	28	37
Turnovers per game	14.0	18.5
Turnover margin	+4.5	-
Assist/turnover ratio	1.1	0.9
STEALS	19	13
Steals per game	9.5	6.5
BLOCKS	5	6
Blocks per game	2.5	3.0
ATTENDANCE	0	1957
Home games-Avg/Game	0-0	0-0
Neutral site-Avg/Game	-	2-978

Date	Opponent	Score	Att.
# 11-17-18	vs Columbia	w 98-87	1834
# 11-18-18	vs Youngstown St.	w 102-93	123

\* Conference USA game  
# Johnny Bach Classic, Bronx, New York

Score by Periods	1st	2nd	Totals
FIU	87	113	200
Opponents	89	91	180





2018-19 FIU Basketball  
FIU Combined Team Statistics (as of Jan 18, 2019)  
Last five games



RECORD:	OVERALL	HOME	AWAY	NEUTRAL
ALL GAMES	3-2	1-1	2-1	0-0
CONFERENCE	3-2	1-1	2-1	0-0
NON-CONFERENCE	0-0	0-0	0-0	0-0

#	Player	gp-gs	min	avg	Total		3-Point		F-Throw		Rebounds				pf	dq	a	to	blk	stl	pts	avg
					fg-fga	fg%	3fg-fga	3fg%	ft-fa	ft%	off	def	tot	avg								
04	BEARD, JR., Brian	5-5	177	35.4	24-77	.312	12-35	.343	27-36	.750	0	10	10	2.0	8	0	31	13	0	14	87	17.4
03	JACOB, Trejon	5-5	132	26.4	21-42	.500	13-28	.464	6-9	.667	2	20	22	4.4	5	0	2	5	2	6	61	12.2
10	ANDREWS, Devon	5-5	133	26.6	18-42	.429	2-16	.125	19-27	.704	7	21	28	5.6	13	0	10	11	4	5	57	11.4
05	DAYE, JR., Antonio	5-4	153	30.6	17-39	.436	1-8	.125	14-25	.560	3	11	14	2.8	12	0	10	9	0	5	49	9.8
34	OSAGHAE, Osasumw	5-4	123	24.6	17-27	.630	0-0	.000	10-21	.476	10	27	37	7.4	19	1	2	8	18	3	44	8.8
20	NUNEZ, JR., Willy	5-1	82	16.4	8-31	.258	8-29	.276	6-6	1.000	3	4	7	1.4	6	0	2	4	0	3	30	6.0
01	BANKS, Isaiah	5-0	53	10.6	3-15	.200	1-7	.143	10-17	.588	2	9	11	2.2	7	0	3	7	1	4	17	3.4
31	DOUGLAS, Michael	5-0	69	13.8	5-8	.625	4-6	.667	0-0	.000	3	4	7	1.4	8	0	0	1	1	2	14	2.8
22	DIENG, Elhadji	5-1	48	9.6	4-6	.667	0-0	.000	1-6	.167	4	5	9	1.8	12	0	0	4	3	0	9	1.8
11	BURWELL, Marcus	2-0	23	11.5	0-6	.000	0-2	.000	0-0	.000	0	2	2	1.0	2	0	4	1	0	0	0	0.0
00	SMITH, Phillip	1-0	2	2.0	0-0	.000	0-0	.000	0-0	.000	0	0	0	0.0	0	0	0	0	0	0	0	0.0
02	VEIRA, Cordell	2-0	4	2.0	0-1	.000	0-0	.000	0-0	.000	0	0	0	0.0	0	0	0	0	0	0	0	0.0
15	AMETEPE, James	1-0	1	1.0	0-0	.000	0-0	.000	0-0	.000	0	0	0	0.0	0	0	0	0	0	0	0	0.0
Team											7	12	19					1				
Total.....		5	1000		117-294	.398	41-131	.313	93-147	.633	41	125	166	33.2	92	1	64	64	29	42	368	73.6
Opponents.....		5	1000		139-299	.465	32-90	.356	67-100	.670	58	165	223	44.6	105	-	65	99	23	36	377	75.4

TEAM STATISTICS	FIUM	OPP
SCORING	368	377
Points per game	73.6	75.4
Scoring margin	-1.8	-
FIELD GOALS-ATT	117-294	139-299
Field goal pct	.398	.465
3 POINT FG-ATT	41-131	32-90
3-point FG pct	.313	.356
3-pt FG made per game	8.2	6.4
FREE THROWS-ATT	93-147	67-100
Free throw pct	.633	.670
F-Throws made per game	18.6	13.4
REBOUNDS	166	223
Rebounds per game	33.2	44.6
Rebounding margin	-11.4	-
ASSISTS	64	65
Assists per game	12.8	13.0
TURNOVERS	64	99
Turnovers per game	12.8	19.8
Turnover margin	+7.0	-
Assist/turnover ratio	1.0	0.7
STEALS	42	36
Steals per game	8.4	7.2
BLOCKS	29	23
Blocks per game	5.8	4.6
ATTENDANCE	1553	11287
Home games-Avg/Game	2-776	3-3762
Neutral site-Avg/Game	-	0-0

Date	Opponent		Score	Att.
* 01-03-19	at Middle Tennessee	w	83-76	3307
* 01-05-19	at UAB	L	65-84	2878
* 01-10-19	CHARLOTTE	w	69-66	724
* 01-12-19	OLD DOMINION	L	74-75	829
* 01-17-19	at WKU	w	77-76	5102

\* Conference USA game  
# Johnny Bach Classic, Bronx, New York

Score by Periods	1st	2nd	Totals
FIU	170	198	368
Opponents	182	195	377



2018-19 FIU Basketball  
FIU Team Game-by-Game Comparison (as of Jan 18, 2019)  
All games



Opponent	1st	2nd	Score	Mar	Total FG	FG Pct	3-Pointers	3FG Pct	Free Throws	FT Pct	Rebounds	Assist	T/Over	Block	Steal	Fouls
WEBBER INTERNATIONAL	57/42	53/42	110-84	+26	44-85/26-74	.518/.351	9-32/9-36	.281/.250	13-30/23-36	.433/.639	50/52 (2)	21/15	17/26	7/1	16/5	30/22
JOHNSON & WALES	70/27	47/20	117-47	+70	41-78/16-61	.526/.262	14-37/7-33	.378/.212	21-37/8-10	.568/.800	53/38 +15	26/10	10/29	7/4	15/5	12/25
MILWAUKEE	44/50	42/33	86-83	+3	29-73/32-70	.397/.457	10-35/6-18	.286/.333	18-27/13-21	.667/.619	42/50 (8)	16/12	14/22	6/6	10/9	18/23
Fordham	36/39	41/44	77-83	(6)	27-68/21-51	.397/.412	4-28/5-21	.143/.238	19-28/36-43	.679/.837	31/43 (12)	12/4	11/17	1/4	11/3	33/21
Columbia	43/41	55/46	98-87	+11	34-69/29-66	.493/.439	10-27/11-28	.370/.393	20-36/18-29	.556/.621	42/39 +3	16/18	14/14	4/4	9/5	25/27
Youngstown St.	44/48	58/45	102-93	+9	35-65/35-72	.538/.486	7-24/9-31	.292/.290	25-34/14-23	.735/.609	31/45 (14)	16/16	14/23	1/2	10/8	18/28
AVE MARIA	53/48	51/36	104-84	+20	38-75/33-64	.507/.516	9-25/10-22	.360/.455	19-27/8-13	.704/.615	32/45 (13)	16/14	14/32	2/2	15/5	18/24
FGCU	34/41	47/39	81-80	+1	32-64/30-63	.500/.476	12-33/6-18	.364/.333	5-12/14-26	.417/.538	30/45 (15)	15/16	17/19	5/6	9/6	23/15
Arkansas	35/58	54/63	89-121	(32)	31-83/42-69	.373/.609	6-37/13-25	.162/.520	21-34/24-39	.618/.615	43/50 (7)	16/26	14/14	2/11	8/10	27/28
NORTH FLORIDA	50/49	52/40	102-89	+13	36-73/34-73	.493/.466	9-23/6-33	.391/.182	21-28/15-20	.750/.750	41/39 +2	20/19	16/18	6/8	14/9	19/23
USF	27/41	46/41	73-82	(9)	21-53/25-46	.396/.543	5-23/10-14	.217/.714	26-34/22-37	.765/.595	23/37 (14)	14/13	24/33	3/3	14/15	31/28
FLORIDA MEMORIAL	46/23	62/44	108-67	+41	37-73/28-78	.507/.359	14-36/8-27	.389/.296	20-29/3-6	.690/.500	50/44 +6	19/15	15/25	8/3	18/8	12/18
Ohio	31/38	35/30	66-68	(2)	27-65/29-57	.415/.509	7-36/2-12	.194/.167	5-10/8-13	.500/.615	27/44 (17)	13/14	15/23	1/3	18/5	20/11
Middle Tennessee	31/33	52/43	83-76	+7	31-68/27-64	.456/.422	12-32/6-20	.375/.300	9-11/16-23	.818/.696	31/51 (20)	14/9	10/21	5/3	7/8	18/18
UAB	34/38	31/46	65-84	(19)	15-55/33-60	.273/.550	7-31/5-16	.226/.313	28-39/13-18	.718/.722	29/48 (19)	7/18	9/16	2/4	9/6	17/23
CHARLOTTE	34/25	35/41	69-66	+3	22-59/22-53	.373/.415	7-21/5-12	.333/.417	18-31/17-25	.581/.680	38/41 (3)	14/9	18/23	8/6	11/9	21/19
OLD DOMINION	37/43	37/32	74-75	(1)	25-56/29-67	.446/.433	10-25/9-25	.400/.360	14-26/8-10	.538/.800	30/47 (17)	16/11	13/21	8/3	8/5	15/23
WKU	34/43	43/33	77-76	+1	24-56/28-55	.429/.509	5-22/7-17	.227/.412	24-40/13-24	.600/.542	38/36 +2	13/18	14/18	6/7	7/8	21/22

Note: Game totals are displayed in the format TEAM/OPPONENT for each category



2018-19 FIU Basketball  
FIU Game-by-Game Highs (as of Jan 18, 2019)  
All games



Opponent	Date	Score	Points	Rebounds	Assists	Steals	Blocked shots
WEBBER INTERNATIONAL	11-07-18	110-84	23-ANDREWS, Devon	8-DAYE, JR., Antonio	9-BEARD, JR., Brian	4-BEARD, JR., Brian	2-OSAGHAE, Osasu
JOHNSON & WALES	11-09-18	117-47	20-ANDREWS, Devon	12-OSAGHAE, Osasu	7-BEARD, JR., Brian	4-BEARD, JR., Brian JACOB, Trejon	3-OSAGHAE, Osasu
MILWAUKEE	11-13-18	86-83	19-BEARD, JR., Brian	15-OSAGHAE, Osasu	7-BEARD, JR., Brian	2-ANDREWS, Devon JACOB, Trejon BEARD, JR., Brian	4-OSAGHAE, Osasu
at Fordham	11-16-18	77-83	22-BEARD, JR., Brian	6-BEARD, JR., Brian	7-BEARD, JR., Brian	6-BEARD, JR., Brian	1-OSAGHAE, Osasu
vs Columbia	11-17-18	98-87	26-BEARD, JR., Brian	11-ANDREWS, Devon	10-BEARD, JR., Brian	3-BEARD, JR., Brian BANKS, Isaiah	3-OSAGHAE, Osasu
vs Youngstown St.	11-18-18	102-93	36-BEARD, JR., Brian	5-ANDREWS, Devon	7-BEARD, JR., Brian	3-BEARD, JR., Brian	1-OSAGHAE, Osasu
AVE MARIA	11-23-18	104-84	21-JACOB, Trejon	6-BURWELL, Marcus	6-BEARD, JR., Brian	4-DAYE, JR., Antonio	1-DOUGLAS, Michael JACOB, Trejon
at FGCU	11-28-18	81-80	21-BEARD, JR., Brian	8-ANDREWS, Devon	4-ANDREWS, Devon BEARD, JR., Brian	4-ANDREWS, Devon	2-DIENG, Elhadji VEIRA, Cordell
at Arkansas	12-01-18	89-121	21-BEARD, JR., Brian	8-JACOB, Trejon BEARD, JR., Brian	6-BEARD, JR., Brian	5-BEARD, JR., Brian	1-BANKS, Isaiah DIENG, Elhadji
NORTH FLORIDA	12-13-18	102-89	29-BEARD, JR., Brian	8-BEARD, JR., Brian	6-BEARD, JR., Brian	4-ANDREWS, Devon BEARD, JR., Brian	4-OSAGHAE, Osasu
USF	12-18-18	73-82	13-OSAGHAE, Osasu JACOB, Trejon	5-OSAGHAE, Osasu	5-BURWELL, Marcus	4-BURWELL, Marcus	1-OSAGHAE, Osasu JACOB, Trejon ANDREWS, Devon
FLORIDA MEMORIAL	12-20-18	108-67	22-NUNEZ, JR., Willy	9-OSAGHAE, Osasu	6-BEARD, JR., Brian	4-ANDREWS, Devon	4-OSAGHAE, Osasu
at Ohio	12-30-18	66-68	13-BEARD, JR., Brian	13-OSAGHAE, Osasu	6-BEARD, JR., Brian	5-DAYE, JR., Antonio BEARD, JR., Brian	1-OSAGHAE, Osasu
at Middle Tennessee	01-03-19	83-76	28-BEARD, JR., Brian	7-JACOB, Trejon OSAGHAE, Osasum	7-BEARD, JR., Brian	2-BEARD, JR., Brian JACOB, Trejon DAYE, JR., Antonio	2-OSAGHAE, Osasu ANDREWS, Devon
at UAB	01-05-19	65-84	20-ANDREWS, Devon	7-ANDREWS, Devon	3-BEARD, JR., Brian	3-ANDREWS, Devon	1-JACOB, Trejon OSAGHAE, Osasum
CHARLOTTE	01-10-19	69-66	19-JACOB, Trejon	8-ANDREWS, Devon	7-BEARD, JR., Brian	5-BEARD, JR., Brian	7-OSAGHAE, Osasu
OLD DOMINION	01-12-19	74-75	28-BEARD, JR., Brian	11-OSAGHAE, Osasu	10-BEARD, JR., Brian	4-BEARD, JR., Brian	6-OSAGHAE, Osasu
at WKU	01-17-19	77-76	16-OSAGHAE, Osasu	10-OSAGHAE, Osasu	4-BEARD, JR., Brian ANDREWS, Devon	2-DAYE, JR., Antonio NUNEZ, JR., Willy	2-OSAGHAE, Osasu



2018-19 FIU Basketball  
FIU Team High/Low Analysis (as of Jan 18, 2019)  
All games



FIU - TEAM GAME HIGHS

POINTS	117	JOHNSON & WALES (11-09-18)
	110	WEBBER INTERNATIONAL (11-07-18)
	108	FLORIDA MEMORIAL (12-20-18)
	104	AVE MARIA (11-23-18)
	102	NORTH FLORIDA (12-13-18)
	102	vs Youngstown St. (11-18-18)
FIELD GOALS MADE	44	WEBBER INTERNATIONAL (11-07-18)
	41	JOHNSON & WALES (11-09-18)
FIELD GOAL ATTEMPTS	85	WEBBER INTERNATIONAL (11-07-18)
	83	at Arkansas (12-01-18)
FIELD GOAL PERCENTAGE	.538 (35-65)	vs Youngstown St. (11-18-18)
	.526 (41-78)	JOHNSON & WALES (11-09-18)
3 PT FIELD GOALS MADE	14	FLORIDA MEMORIAL (12-20-18)
	14	JOHNSON & WALES (11-09-18)
3 PT FG ATTEMPTS	37	at Arkansas (12-01-18)
	37	JOHNSON & WALES (11-09-18)
3 PT FG PERCENTAGE	.400 (10-25)	OLD DOMINION (01-12-19)
	.391 (9-23)	NORTH FLORIDA (12-13-18)
FREE THROWS MADE	28	at UAB (01-05-19)
	26	USF (12-18-18)
FREE THROW ATTEMPTS	40	at WKU (01-17-19)
	39	at UAB (01-05-19)
FREE THROW PERCENTAGE	.818 (9-11)	at Middle Tennessee (01-03-19)
	.765 (26-34)	USF (12-18-18)
REBOUNDS	53	JOHNSON & WALES (11-09-18)
	50	FLORIDA MEMORIAL (12-20-18)
	50	WEBBER INTERNATIONAL (11-07-18)
ASSISTS	26	JOHNSON & WALES (11-09-18)
	21	WEBBER INTERNATIONAL (11-07-18)
STEALS	18	at Ohio (12-30-18)
	18	FLORIDA MEMORIAL (12-20-18)
BLOCKED SHOTS	8	OLD DOMINION (01-12-19)
	8	CHARLOTTE (01-10-19)
	8	FLORIDA MEMORIAL (12-20-18)
TURNOVERS	24	USF (12-18-18)
	18	CHARLOTTE (01-10-19)
FOULS	33	at Fordham (11-16-18)
	31	USF (12-18-18)



2018-19 FIU Basketball  
FIU High/Low Analysis (as of Jan 18, 2019)  
All games



Opponent - GAME HIGHS

POINTS	121	at Arkansas (12-01-18)
	93	vs Youngstown St. (11-18-18)
	89	NORTH FLORIDA (12-13-18)
	87	vs Columbia (11-17-18)
	84	at UAB (01-05-19)
	84	AVE MARIA (11-23-18)
	84	WEBBER INTERNATIONAL (11-07-18)
FIELD GOALS MADE	42	at Arkansas (12-01-18)
	35	vs Youngstown St. (11-18-18)
FIELD GOAL ATTEMPTS	78	FLORIDA MEMORIAL (12-20-18)
	74	WEBBER INTERNATIONAL (11-07-18)
FIELD GOAL PERCENTAGE	.609 (42-69)	at Arkansas (12-01-18)
	.550 (33-60)	at UAB (01-05-19)
3 PT FIELD GOALS MADE	13	at Arkansas (12-01-18)
	11	vs Columbia (11-17-18)
3 PT FG ATTEMPTS	36	WEBBER INTERNATIONAL (11-07-18)
	33	NORTH FLORIDA (12-13-18)
	33	JOHNSON & WALES (11-09-18)
3 PT FG PERCENTAGE	.714 (10-14)	USF (12-18-18)
	.520 (13-25)	at Arkansas (12-01-18)
FREE THROWS MADE	36	at Fordham (11-16-18)
	24	at Arkansas (12-01-18)
FREE THROW ATTEMPTS	43	at Fordham (11-16-18)
	39	at Arkansas (12-01-18)
FREE THROW PERCENTAGE	.837 (36-43)	at Fordham (11-16-18)
	.800 (8-10)	OLD DOMINION (01-12-19)
	.800 (8-10)	JOHNSON & WALES (11-09-18)
REBOUNDS	52	WEBBER INTERNATIONAL (11-07-18)
	51	at Middle Tennessee (01-03-19)
ASSISTS	26	at Arkansas (12-01-18)
	19	NORTH FLORIDA (12-13-18)
STEALS	15	USF (12-18-18)
	10	at Arkansas (12-01-18)
BLOCKED SHOTS	11	at Arkansas (12-01-18)
	8	NORTH FLORIDA (12-13-18)
TURNOVERS	33	USF (12-18-18)
	32	AVE MARIA (11-23-18)
FOULS	28	USF (12-18-18)
	28	at Arkansas (12-01-18)
	28	vs Youngstown St. (11-18-18)





2018-19 FIU Basketball  
FIU High/Low Analysis (as of Jan 18, 2019)  
All games



FIU - GAME LOWS

POINTS	65	at UAB (01-05-19)
	66	at Ohio (12-30-18)
	69	CHARLOTTE (01-10-19)
	73	USF (12-18-18)
	74	OLD DOMINION (01-12-19)
FIELD GOALS MADE	15	at UAB (01-05-19)
	21	USF (12-18-18)
FIELD GOAL ATTEMPTS	53	USF (12-18-18)
	55	at UAB (01-05-19)
FIELD GOAL PERCENTAGE	.273 (15-55)	at UAB (01-05-19)
	.373 (22-59)	CHARLOTTE (01-10-19)
3 PT FIELD GOALS MADE	4	at Fordham (11-16-18)
	5	USF (12-18-18)
	5	at WKU (01-17-19)
3 PT FG ATTEMPTS	21	CHARLOTTE (01-10-19)
	22	at WKU (01-17-19)
3 PT FG PERCENTAGE	.143 (4-28)	at Fordham (11-16-18)
	.162 (6-37)	at Arkansas (12-01-18)
FREE THROWS MADE	5	at FGCU (11-28-18)
	5	at Ohio (12-30-18)
FREE THROW ATTEMPTS	10	at Ohio (12-30-18)
	11	at Middle Tennessee (01-03-19)
FREE THROW PERCENTAGE	.417 (5-12)	at FGCU (11-28-18)
	.433 (13-30)	WEBBER INTERNATIONAL (11-07-18)
REBOUNDS	23	USF (12-18-18)
	27	at Ohio (12-30-18)
ASSISTS	7	at UAB (01-05-19)
	12	at Fordham (11-16-18)
STEALS	7	at Middle Tennessee (01-03-19)
	7	at WKU (01-17-19)
BLOCKED SHOTS	1	at Fordham (11-16-18)
	1	vs Youngstown St. (11-18-18)
	1	at Ohio (12-30-18)
TURNOVERS	9	at UAB (01-05-19)
	10	JOHNSON & WALES (11-09-18)
	10	at Middle Tennessee (01-03-19)
FOULS	12	JOHNSON & WALES (11-09-18)
	12	FLORIDA MEMORIAL (12-20-18)



2018-19 FIU Basketball  
FIU High/Low Analysis (as of Jan 18, 2019)  
All games



Opponent - GAME LOWS

POINTS	47	JOHNSON & WALES (11-09-18)
	66	CHARLOTTE (01-10-19)
	67	FLORIDA MEMORIAL (12-20-18)
	68	at Ohio (12-30-18)
	75	OLD DOMINION (01-12-19)
FIELD GOALS MADE	16	JOHNSON & WALES (11-09-18)
	21	at Fordham (11-16-18)
FIELD GOAL ATTEMPTS	46	USF (12-18-18)
	51	at Fordham (11-16-18)
FIELD GOAL PERCENTAGE	.262 (16-61)	JOHNSON & WALES (11-09-18)
	.351 (26-74)	WEBBER INTERNATIONAL (11-07-18)
3 PT FIELD GOALS MADE	2	at Ohio (12-30-18)
	5	at Fordham (11-16-18)
	5	at UAB (01-05-19)
	5	CHARLOTTE (01-10-19)
3 PT FG ATTEMPTS	12	at Ohio (12-30-18)
	12	CHARLOTTE (01-10-19)
3 PT FG PERCENTAGE	.167 (2-12)	at Ohio (12-30-18)
	.182 (6-33)	NORTH FLORIDA (12-13-18)
FREE THROWS MADE	3	FLORIDA MEMORIAL (12-20-18)
	8	JOHNSON & WALES (11-09-18)
	8	AVE MARIA (11-23-18)
	8	at Ohio (12-30-18)
	8	OLD DOMINION (01-12-19)
FREE THROW ATTEMPTS	6	FLORIDA MEMORIAL (12-20-18)
	10	JOHNSON & WALES (11-09-18)
	10	OLD DOMINION (01-12-19)
FREE THROW PERCENTAGE	.500 (3-6)	FLORIDA MEMORIAL (12-20-18)
	.538 (14-26)	at FGCU (11-28-18)
REBOUNDS	36	at WKU (01-17-19)
	37	USF (12-18-18)
ASSISTS	4	at Fordham (11-16-18)
	9	at Middle Tennessee (01-03-19)
	9	CHARLOTTE (01-10-19)
STEALS	3	at Fordham (11-16-18)
	5	WEBBER INTERNATIONAL (11-07-18)
	5	JOHNSON & WALES (11-09-18)
	5	vs Columbia (11-17-18)
	5	AVE MARIA (11-23-18)
	5	at Ohio (12-30-18)
	5	OLD DOMINION (01-12-19)
BLOCKED SHOTS	1	WEBBER INTERNATIONAL (11-07-18)
	2	vs Youngstown St. (11-18-18)
	2	AVE MARIA (11-23-18)
TURNOVERS	14	vs Columbia (11-17-18)
	14	at Arkansas (12-01-18)
FOULS	11	at Ohio (12-30-18)
	15	at FGCU (11-28-18)



2018-19 FIU Basketball  
FIU Player High/Low Analysis (as of Jan 18, 2019)  
All games



FIU - INDIVIDUAL GAME HIGHS

Points	36	BEARD, JR., Brian vs Youngstown St. (11-18-18)
	29	BEARD, JR., Brian vs North Florida (12-13-18)
	28	BEARD, JR., Brian vs Old Dominion (01-12-19)
	28	BEARD, JR., Brian at Middle Tennessee (01-03-19)
	26	BEARD, JR., Brian vs Columbia (11-17-18)
Field Goals Made	9	BEARD, JR., Brian at Middle Tennessee (01-03-19)
	9	BEARD, JR., Brian vs North Florida (12-13-18)
	9	JACOB, Trejon at Arkansas (12-01-18)
	9	BEARD, JR., Brian vs Youngstown St. (11-18-18)
	9	ANDREWS, Devon vs Webber International (11-07-18)
Field Goal Att.	23	BEARD, JR., Brian at Middle Tennessee (01-03-19)
	19	BEARD, JR., Brian vs North Florida (12-13-18)
FG Pct (min 5 made)	1.000 (8-8)	ANDREWS, Devon vs Johnson & Wales (11-09-18)
	1.000 (6-6)	OSAGHAE, Osasumwen vs Youngstown St. (11-18-18)
3-Point FG Made	6	JACOB, Trejon at Middle Tennessee (01-03-19)
	6	NUNEZ, JR., Willy vs Florida Memorial (12-20-18)
3-Point FG Att.	13	BEARD, JR., Brian at Middle Tennessee (01-03-19)
	13	NUNEZ, JR., Willy vs Florida Memorial (12-20-18)
	13	NUNEZ, JR., Willy at Arkansas (12-01-18)
3-Pt FG Pct (min 2 made)	1.000 (2-2)	ANDREWS, Devon vs Johnson & Wales (11-09-18)
	1.000 (2-2)	ANDREWS, Devon vs Webber International (11-07-18)
Free Throws Made	16	BEARD, JR., Brian vs Youngstown St. (11-18-18)
	11	BEARD, JR., Brian vs Columbia (11-17-18)
Free Throw Att.	20	BEARD, JR., Brian vs Youngstown St. (11-18-18)
	18	BEARD, JR., Brian vs Columbia (11-17-18)
FT Pct (min 3 made)	1.000 (4-4)	BEARD, JR., Brian at WKU (01-17-19)
	1.000 (4-4)	NUNEZ, JR., Willy vs USF (12-18-18)
	1.000 (4-4)	BEARD, JR., Brian vs USF (12-18-18)
	1.000 (4-4)	BEARD, JR., Brian vs Ave Maria (11-23-18)
	1.000 (4-4)	ANDREWS, Devon vs Columbia (11-17-18)
	1.000 (3-3)	NUNEZ, JR., Willy at WKU (01-17-19)
	1.000 (3-3)	NUNEZ, JR., Willy at UAB (01-05-19)
	1.000 (3-3)	BURWELL, Marcus at Fordham (11-16-18)
Rebounds	15	OSAGHAE, Osasumwen vs Milwaukee (11-13-18)
	13	OSAGHAE, Osasumwen at Ohio (12-30-18)
Assists	10	BEARD, JR., Brian vs Old Dominion (01-12-19)
	10	BEARD, JR., Brian vs Columbia (11-17-18)
Steals	6	BEARD, JR., Brian at Fordham (11-16-18)
	5	BEARD, JR., Brian vs Charlotte (01-10-19)
	5	DAYE, JR., Antonio at Ohio (12-30-18)
	5	BEARD, JR., Brian at Ohio (12-30-18)
	5	BEARD, JR., Brian at Arkansas (12-01-18)
Blocked Shots	7	OSAGHAE, Osasumwen vs Charlotte (01-10-19)
	6	OSAGHAE, Osasumwen vs Old Dominion (01-12-19)
Turnovers	9	BEARD, JR., Brian vs USF (12-18-18)
	6	BEARD, JR., Brian at Ohio (12-30-18)
	6	DAYE, JR., Antonio vs USF (12-18-18)
Fouls	5	OSAGHAE, Osasumwen vs Charlotte (01-10-19)
	5	ANDREWS, Devon vs USF (12-18-18)
	5	DAYE, JR., Antonio vs USF (12-18-18)
	5	DOUGLAS, Michael at Arkansas (12-01-18)
	5	DIENG, Elhadji at Arkansas (12-01-18)
	5	OSAGHAE, Osasumwen vs Columbia (11-17-18)

	5	OSAGHAE, Osasumwen at Fordham (11-16-18)
	5	DIENG, Elhadji at Fordham (11-16-18)
	5	ANDREWS, Devon at Fordham (11-16-18)
Minutes	38	BEARD, JR., Brian vs Old Dominion (01-12-19)
	38	BEARD, JR., Brian at Middle Tennessee (01-03-19)
	38	BEARD, JR., Brian at Fordham (11-16-18)
	36	BEARD, JR., Brian vs Charlotte (01-10-19)
	36	JACOB, Trejon at Arkansas (12-01-18)



2018-19 FIU Basketball  
FIU Opponent High/Low Analysis (as of Jan 18, 2019)  
All games

OPPONENT INDIVIDUAL GAME HIGHS

Points	34		JOE, Isaiah at Arkansas (12-01-18)
	33		Stefanini, Gabe vs Columbia (11-17-18)
	28		RIDEAU, Laquincy vs USF (12-18-18)
	28		ESCOBAR, JT vs North Florida (12-13-18)
	28		Nick Honor at Fordham (11-16-18)
Field Goals Made	12		Stefanini, Gabe vs Columbia (11-17-18)
	11		JOE, Isaiah at Arkansas (12-01-18)
Field Goal Att.	22		Teyvion Kirk at Ohio (12-30-18)
	19		CAVER, Ahmad vs Old Dominion (01-12-19)
	19		ROY, Darius vs Milwaukee (11-13-18)
FG Pct (min 5 made)	1.000	(6-6)	Doug Taylor at Ohio (12-30-18)
	.833	(5-6)	GUEYE, Makhtar at UAB (01-05-19)
	.833	(5-6)	GRUJICIC,JOVAN vs Ave Maria (11-23-18)
3-Point FG Made	10		JOE, Isaiah at Arkansas (12-01-18)
	5		ESCOBAR, JT vs North Florida (12-13-18)
	5		Stefanini, Gabe vs Columbia (11-17-18)
3-Point FG Att.	13		ESCOBAR, JT vs North Florida (12-13-18)
	13		JOE, Isaiah at Arkansas (12-01-18)
3-Pt FG Pct (min 2 made)	1.000	(2-2)	Killingsworth, Jake vs Columbia (11-17-18)
	.800	(4-5)	RIDEAU, Laquincy vs USF (12-18-18)
Free Throws Made	14		Jesse Bunting at Fordham (11-16-18)
	8		DAVIS, Jon vs Charlotte (01-10-19)
	8		GREEN, Antonio at Middle Tennessee (01-03-19)
Free Throw Att.	14		Jesse Bunting at Fordham (11-16-18)
	12		RIDEAU, Laquincy vs USF (12-18-18)
FT Pct (min 3 made)	1.000	(14-14)	Jesse Bunting at Fordham (11-16-18)
	1.000	(7-7)	Nick Honor at Fordham (11-16-18)
	1.000	(5-5)	Donel Cathcart vs Youngstown St. (11-18-18)
	1.000	(5-5)	Kevin Grace vs Webber International (11-07-18)
	1.000	(4-4)	BRYANT, Zack at UAB (01-05-19)
	1.000	(4-4)	Stefanini, Gabe vs Columbia (11-17-18)
	1.000	(4-4)	Dwayne Adams vs Johnson & Wales (11-09-18)
	1.000	(3-3)	Jacknelson Joseph vs Johnson & Wales (11-09-18)
Rebounds	15		ABRAM, DeAndre vs Milwaukee (11-13-18)
	14		SCOTT Jr, RaySean at FGCU (11-28-18)
Assists	10		HARRIS, Jalen at Arkansas (12-01-18)
	9		RIDEAU, Laquincy vs USF (12-18-18)
	9		GANDIA-ROSA, Ivan vs North Florida (12-13-18)
Steals	5		RIDEAU, Laquincy vs USF (12-18-18)
	4		MERCURIUS, Dinero at FGCU (11-28-18)
	4		Garrett Covington vs Youngstown St. (11-18-18)
Blocked Shots	4		BAILEY, Adrio at Arkansas (12-01-18)
	4		GAFFORD, Daniel at Arkansas (12-01-18)
Turnovers	8		DAVIS, Jon vs Charlotte (01-10-19)
	7		RIDEAU, Laquincy vs USF (12-18-18)
	7		BATES,ROMELLO vs Ave Maria (11-23-18)
	7		Dwayne Adams vs Johnson & Wales (11-09-18)
Fouls	5		YETNA, Alexis vs USF (12-18-18)
	5		BAILEY, Adrio at Arkansas (12-01-18)
	5		Darius Quisenberry vs Youngstown St. (11-18-18)
	5		Stefanini, Gabe vs Columbia (11-17-18)
	5		JOHNSON, Vance vs Milwaukee (11-13-18)
	5		Gustav Ling vs Johnson & Wales (11-09-18)





2018-19 FIU Basketball  
FIU Individual Game-by-Game (as of Jan 18, 2019)  
All games



#00 SMITH, Phillip

Opponent	Date	gs	min	Total		3-Pointers		Free throws		Rebounds				pf	a	t/o	blk	stl	pts	avg
				fg-fga	pct	3fg-fga	pct	ft-fta	pct	off	def	tot	avg							
WEBBER INTERNATIONA	11-07-18		dnp	-	-	-	-	-	-	-	-	-	-	-	-	-	-	-	-	-
JOHNSON & WALES	11-09-18		dnp	-	-	-	-	-	-	-	-	-	-	-	-	-	-	-	-	-
MILWAUKEE	11-13-18		dnp	-	-	-	-	-	-	-	-	-	-	-	-	-	-	-	-	-
AVE MARIA	11-23-18		dnp	-	-	-	-	-	-	-	-	-	-	-	-	-	-	-	-	-
at FGCU	11-28-18		dnp	-	-	-	-	-	-	-	-	-	-	-	-	-	-	-	-	-
at Arkansas	12-01-18		dnp	-	-	-	-	-	-	-	-	-	-	-	-	-	-	-	-	-
NORTH FLORIDA	12-13-18		dnp	-	-	-	-	-	-	-	-	-	-	-	-	-	-	-	-	-
USF	12-18-18		dnp	-	-	-	-	-	-	-	-	-	-	-	-	-	-	-	-	-
FLORIDA MEMORIAL	12-20-18	4		0-1	.000	0-1	.000	0-1	.000	0	0	0	0.0	3	1	0	0	0	0	0.0
at Middle Tennessee	01-03-19		dnp	-	-	-	-	-	-	-	-	-	-	-	-	-	-	-	-	-
at UAB	01-05-19		dnp	-	-	-	-	-	-	-	-	-	-	-	-	-	-	-	-	-
CHARLOTTE	01-10-19	2		0-0	.000	0-0	.000	0-0	.000	0	0	0	0.0	0	0	0	0	0	0	0.0
OLD DOMINION	01-12-19		dnp	-	-	-	-	-	-	-	-	-	-	-	-	-	-	-	-	-
at WKU	01-17-19		dnp	-	-	-	-	-	-	-	-	-	-	-	-	-	-	-	-	-
Totals		0	6	0-1	.000	0-1	.000	0-1	.000	0	0	0	0.0	3	1	0	0	0	0	0.0

Games played: 2  
Minutes/game: 3.0  
FG Pct: 0.0  
3FG Pct: 0.0  
FT Pct: 0.0

Assists/game: 0.5  
Assist/turnover ratio: 99.9

#01 BANKS, Isaiah

Opponent	Date	gs	min	Total		3-Pointers		Free throws		Rebounds				pf	a	t/o	blk	stl	pts	avg
				fg-fga	pct	3fg-fga	pct	ft-fta	pct	off	def	tot	avg							
WEBBER INTERNATIONA	11-07-18	23		7-11	.636	0-4	.000	0-4	.000	3	2	5	5.0	3	1	1	0	1	14	14.0
JOHNSON & WALES	11-09-18	18		4-6	.667	2-4	.500	2-3	.667	0	3	3	4.0	2	1	1	0	3	12	13.0
MILWAUKEE	11-13-18	9		0-4	.000	0-4	.000	0-0	.000	1	0	1	3.0	0	1	1	0	1	0	8.7
at Fordham	11-16-18	15		3-6	.500	1-3	.333	0-0	.000	1	0	1	2.5	4	1	2	0	2	7	8.3
vs Columbia	11-17-18	18		6-9	.667	1-3	.333	0-3	.000	1	0	1	2.2	3	0	0	0	3	13	9.2
vs Youngstown St.	11-18-18	18		2-4	.500	1-2	.500	1-2	.500	1	0	1	2.0	2	2	1	0	1	6	8.7
AVE MARIA	11-23-18	21		3-7	.429	0-2	.000	0-1	.000	0	0	0	1.7	3	0	1	0	1	6	8.3
at FGCU	11-28-18	20		2-4	.500	1-2	.500	0-0	.000	0	0	0	1.5	3	1	3	0	2	5	7.9
at Arkansas	12-01-18	23		4-10	.400	0-5	.000	3-7	.429	5	1	6	2.0	3	1	1	1	0	11	8.2
NORTH FLORIDA	12-13-18	21		4-8	.500	1-3	.333	1-2	.500	0	1	1	1.9	4	3	1	0	0	10	8.4
USF	12-18-18	dnp		-	-	-	-	-	-	-	-	-	-	-	-	-	-	-	-	-
FLORIDA MEMORIAL	12-20-18	11		5-7	.714	0-2	.000	0-0	.000	0	1	1	1.8	1	1	1	0	2	10	8.5
at Ohio	12-30-18	7		0-3	.000	0-3	.000	0-0	.000	0	0	0	1.7	1	1	1	0	0	0	7.8
at Middle Tennessee	01-03-19	11		1-4	.250	0-1	.000	1-1	1.000	0	2	2	1.7	2	0	1	0	1	3	7.5
at UAB	01-05-19	10		1-3	.333	1-3	.333	3-4	.750	0	1	1	1.6	1	0	2	0	2	6	7.4
CHARLOTTE	01-10-19	11		0-3	.000	0-1	.000	4-6	.667	2	2	4	1.8	2	1	2	0	0	4	7.1
OLD DOMINION	01-12-19	5		0-0	.000	0-0	.000	1-2	.500	0	2	2	1.8	0	1	2	0	0	1	6.8
at WKU	01-17-19	16		1-5	.200	0-2	.000	1-4	.250	0	2	2	1.8	2	1	0	1	1	3	6.5
Totals		0	257	43-94	.457	8-44	.182	17-39	.436	14	17	31	1.8	36	16	21	2	20	111	6.5

Games played: 17  
Minutes/game: 15.1  
Points/game: 6.5  
FG Pct: 45.7  
3FG Pct: 18.2  
FT Pct: 43.6

Rebounds/game: 1.8  
Assists/game: 0.9  
Turnovers/game: 1.2  
Assist/turnover ratio: 0.8  
Steals/game: 1.2  
Blocks/game: 0.1



2018-19 FIU Basketball  
FIU Individual Game-by-Game (as of Jan 18, 2019)  
All games

#02 VEIRA, Cordell

Opponent	Date	gs	min	Total		3-Pointers		Free throws		Rebounds				pf	a	t/o	blk	stl	pts	avg
				fg-fga	pct	3fg-fga	pct	ft-fa	pct	off	def	tot	avg							
WEBBER INTERNATIONA	11-07-18		13	1-2	.500	0-1	.000	1-2	.500	0	4	4	4.0	3	1	2	1	1	3	3.0
JOHNSON & WALES	11-09-18		16	2-4	.500	1-3	.333	0-0	.000	0	4	4	4.0	0	1	0	1	0	5	4.0
MILWAUKEE	11-13-18	dnp		-	-	-	-	-	-	-	-	-	-	-	-	-	-	-	-	-
vs Columbia	11-17-18		6	1-1	1.000	1-1	1.000	0-0	.000	0	0	0	2.7	0	1	1	0	0	3	3.7
AVE MARIA	11-23-18		10	2-2	1.000	0-0	.000	0-0	.000	1	0	1	2.3	1	0	1	0	0	4	3.8
at FGCU	11-28-18		9	0-0	.000	0-0	.000	0-0	.000	0	0	0	1.8	0	1	0	2	0	0	3.0
at Arkansas	12-01-18		10	0-3	.000	0-2	.000	0-0	.000	0	0	0	1.5	1	2	1	0	1	0	2.5
NORTH FLORIDA	12-13-18	dnp		-	-	-	-	-	-	-	-	-	-	-	-	-	-	-	-	-
USF	12-18-18	dnp		-	-	-	-	-	-	-	-	-	-	-	-	-	-	-	-	-
FLORIDA MEMORIAL	12-20-18		8	0-2	.000	0-2	.000	3-4	.750	0	2	2	1.6	0	1	0	0	0	3	2.6
at Middle Tennessee	01-03-19	dnp		-	-	-	-	-	-	-	-	-	-	-	-	-	-	-	-	-
at UAB	01-05-19		1	0-1	.000	0-0	.000	0-0	.000	0	0	0	1.4	0	0	0	0	0	0	2.3
CHARLOTTE	01-10-19	dnp		-	-	-	-	-	-	-	-	-	-	-	-	-	-	-	-	-
OLD DOMINION	01-12-19	dnp		-	-	-	-	-	-	-	-	-	-	-	-	-	-	-	-	-
at WKU	01-17-19		3	0-0	.000	0-0	.000	0-0	.000	0	0	0	1.2	0	0	0	0	0	0	2.0
Totals		0	76	6-15	.400	2-9	.222	4-6	.667	1	10	11	1.2	5	7	5	4	2	18	2.0

Games played: 9  
Minutes/game: 8.4  
Points/game: 2.0  
FG Pct: 40.0  
3FG Pct: 22.2  
FT Pct: 66.7

Rebounds/game: 1.2  
Assists/game: 0.8  
Turnovers/game: 0.6  
Assist/turnover ratio: 1.4  
Steals/game: 0.2  
Blocks/game: 0.4

#03 JACOB, Trejon

Opponent	Date	gs	min	Total		3-Pointers		Free throws		Rebounds				pf	a	t/o	blk	stl	pts	avg
				fg-fga	pct	3fg-fga	pct	ft-fa	pct	off	def	tot	avg							
WEBBER INTERNATIONA	11-07-18	*	19	7-12	.583	4-7	.571	1-3	.333	0	3	3	3.0	2	0	1	1	1	19	19.0
JOHNSON & WALES	11-09-18	*	17	2-7	.286	0-4	.000	2-3	.667	2	1	3	3.0	1	1	2	0	4	6	12.5
MILWAUKEE	11-13-18	*	17	2-7	.286	0-3	.000	0-0	.000	1	4	5	3.7	2	1	0	0	2	4	9.7
at Fordham	11-16-18	*	26	3-7	.429	0-3	.000	1-2	.500	0	5	5	4.0	3	0	1	0	0	7	9.0
vs Columbia	11-17-18	*	27	4-9	.444	2-6	.333	1-2	.500	0	6	6	4.4	0	1	2	0	1	11	9.4
vs Youngstown St.	11-18-18		14	3-5	.600	2-4	.500	0-0	.000	0	1	1	3.8	1	0	0	0	0	8	9.2
AVE MARIA	11-23-18	*	24	8-11	.727	5-7	.714	0-0	.000	1	3	4	3.9	1	0	0	1	3	21	10.9
at FGCU	11-28-18	*	26	6-14	.429	1-6	.167	0-0	.000	1	1	2	3.6	3	0	1	0	1	13	11.1
at Arkansas	12-01-18	*	36	9-18	.500	2-6	.333	0-1	.000	2	6	8	4.1	0	2	1	0	0	20	12.1
NORTH FLORIDA	12-13-18	*	24	4-7	.571	2-3	.667	1-2	.500	0	5	5	4.2	1	2	2	1	1	11	12.0
USF	12-18-18	*	24	4-11	.364	2-7	.286	3-4	.750	0	4	4	4.2	3	2	3	1	0	13	12.1
FLORIDA MEMORIAL	12-20-18	*	18	4-8	.500	2-4	.500	0-1	.000	3	1	4	4.2	0	0	4	1	1	10	11.9
at Ohio	12-30-18	*	22	3-8	.375	0-4	.000	0-2	.000	0	1	1	3.9	1	0	1	0	4	6	11.5
at Middle Tennessee	01-03-19	*	27	6-9	.667	6-9	.667	2-2	1.000	0	7	7	4.1	2	0	3	0	2	20	12.1
at UAB	01-05-19	*	25	1-6	.167	1-5	.200	3-4	.750	0	2	2	4.0	1	0	1	1	1	6	11.7
CHARLOTTE	01-10-19	*	29	8-13	.615	3-6	.500	0-1	.000	0	4	4	4.0	0	1	1	0	1	19	12.1
OLD DOMINION	01-12-19	*	34	6-11	.545	3-6	.500	1-2	.500	1	4	5	4.1	1	0	0	1	2	16	12.4
at WKU	01-17-19	*	17	0-3	.000	0-2	.000	0-0	.000	1	3	4	4.1	1	1	0	0	0	0	11.7
Totals		17	426	80-166	.482	35-92	.380	15-29	.517	12	61	73	4.1	23	11	23	7	24	210	11.7

Games played: 18  
Minutes/game: 23.7  
Points/game: 11.7  
FG Pct: 48.2  
3FG Pct: 38.0  
FT Pct: 51.7

Rebounds/game: 4.1  
Assists/game: 0.6  
Turnovers/game: 1.3  
Assist/turnover ratio: 0.5  
Steals/game: 1.3  
Blocks/game: 0.4



2018-19 FIU Basketball  
FIU Individual Game-by-Game (as of Jan 18, 2019)  
All games



#04 BEARD, JR., Brian

Opponent	Date	gs	min	Total		3-Pointers		Free throws		Rebounds				pf	a	t/o	blk	stl	pts	avg	
				fg-fga	pct	3fg-fga	pct	ft-fga	pct	off	def	tot	avg								
WEBBER INTERNATIONAL	11-07-18	*	26	8-15	.533	2-6	.333	2-6	.333	0	6	6	6.0	1	9	3	0	4	20	20.0	
JOHNSON & WALES	11-09-18	*	22	4-8	.500	3-4	.750	3-4	.750	0	3	3	4.5	1	7	1	0	4	14	17.0	
MILWAUKEE	11-13-18	*	35	6-16	.375	1-6	.167	6-9	.667	0	1	1	3.3	3	7	3	0	2	19	17.7	
at Fordham	11-16-18	*	38	7-14	.500	0-3	.000	8-12	.667	1	5	6	4.0	4	7	2	0	6	22	18.8	
vs Columbia	11-17-18	*	33	7-17	.412	1-4	.250	11-18	.611	0	6	6	4.4	2	10	3	0	3	26	20.2	
vs Youngstown St.	11-18-18	*	34	9-13	.692	2-5	.400	16-20	.800	0	3	3	4.2	3	7	2	0	3	36	22.8	
AVE MARIA	11-23-18	*	29	7-13	.538	0-4	.000	4-4	1.000	0	0	0	3.6	0	6	2	0	3	18	22.1	
at FGCU	11-28-18	*	24	8-15	.533	4-7	.571	1-3	.333	2	4	6	3.9	4	4	4	0	1	21	22.0	
at Arkansas	12-01-18	*	32	5-15	.333	1-7	.143	10-12	.833	3	5	8	4.3	4	6	1	0	5	21	21.9	
NORTH FLORIDA	12-13-18	*	33	9-19	.474	1-5	.200	10-12	.833	2	6	8	4.7	2	6	5	0	4	29	22.6	
USF	12-18-18	*	30	0-8	.000	0-2	.000	4-4	1.000	2	2	4	4.6	4	4	9	0	3	4	20.9	
FLORIDA MEMORIAL	12-20-18	*	25	7-9	.778	2-4	.500	1-1	1.000	1	2	3	4.5	3	6	2	1	3	17	20.6	
at Ohio	12-30-18	*	33	5-13	.385	1-7	.143	2-2	1.000	0	2	2	4.3	3	6	6	0	5	13	20.0	
at Middle Tennessee	01-03-19	*	38	9-23	.391	5-13	.385	5-7	.714	0	1	1	4.1	0	7	3	0	2	28	20.6	
at UAB	01-05-19	*	32	1-12	.083	1-6	.167	6-8	.750	0	5	5	4.1	3	3	0	0	2	9	19.8	
CHARLOTTE	01-10-19	*	36	2-16	.125	1-6	.167	3-5	.600	0	2	2	4.0	1	7	3	0	5	8	19.1	
OLD DOMINION	01-12-19	*	38	8-15	.533	3-6	.500	9-12	.750	0	0	0	3.8	1	10	3	0	4	28	19.6	
at WKU	01-17-19	*	33	4-11	.364	2-4	.500	4-4	1.000	0	2	2	3.7	3	4	4	0	1	14	19.3	
Totals			18	571	106-252	.421	30-99	.303	105-143	.734	11	55	66	3.7	42	116	56	1	60	347	19.3

Games played: 18  
Minutes/game: 31.7  
Points/game: 19.3  
FG Pct: 42.1  
3FG Pct: 30.3  
FT Pct: 73.4

Rebounds/game: 3.7  
Assists/game: 6.4  
Turnovers/game: 3.1  
Assist/turnover ratio: 2.1  
Steals/game: 3.3  
Blocks/game: 0.1

#05 DAYE, JR., Antonio

Opponent	Date	gs	min	Total		3-Pointers		Free throws		Rebounds				pf	a	t/o	blk	stl	pts	avg	
				fg-fga	pct	3fg-fga	pct	ft-fga	pct	off	def	tot	avg								
WEBBER INTERNATIONAL	11-07-18		18	6-11	.545	0-1	.000	2-3	.667	1	7	8	8.0	4	3	2	0	2	14	14.0	
JOHNSON & WALES	11-09-18		20	4-8	.500	0-1	.000	4-7	.571	2	3	5	6.5	3	4	3	0	1	12	13.0	
MILWAUKEE	11-13-18		18	1-4	.250	0-1	.000	1-2	.500	0	3	3	5.3	4	3	3	0	1	3	9.7	
at Fordham	11-16-18		18	0-4	.000	0-1	.000	0-2	.000	0	0	0	4.0	3	1	1	0	1	0	7.3	
vs Columbia	11-17-18		15	0-2	.000	0-0	.000	1-2	.500	2	2	4	4.0	2	1	3	0	0	1	6.0	
vs Youngstown St.	11-18-18		25	2-6	.333	0-0	.000	2-2	1.000	0	2	2	3.7	1	3	4	0	2	6	6.0	
AVE MARIA	11-23-18		22	4-8	.500	0-0	.000	8-11	.727	0	3	3	3.6	1	3	2	0	4	16	7.4	
at FGCU	11-28-18		23	3-4	.750	1-2	.500	0-0	.000	0	3	3	3.5	3	3	4	0	1	7	7.4	
at Arkansas	12-01-18		26	5-10	.500	0-1	.000	5-10	.500	1	2	3	3.4	3	2	4	0	0	15	8.2	
NORTH FLORIDA	12-13-18		13	0-3	.000	0-1	.000	0-0	.000	1	0	1	3.2	3	2	3	0	1	0	7.4	
USF	12-18-18		23	3-4	.750	0-0	.000	3-4	.750	0	0	0	2.9	5	1	6	0	3	9	7.5	
FLORIDA MEMORIAL	12-20-18		23	0-3	.000	0-2	.000	4-7	.571	0	5	5	3.1	0	2	4	0	2	4	7.3	
at Ohio	12-30-18		22	2-3	.667	0-1	.000	0-0	.000	0	1	1	2.9	3	3	2	0	5	4	7.0	
at Middle Tennessee	01-03-19		29	5-7	.714	0-1	.000	1-1	1.000	0	2	2	2.9	4	3	1	0	2	11	7.3	
at UAB	01-05-19	*	34	4-9	.444	1-2	.500	4-6	.667	2	1	3	2.9	4	1	0	0	0	13	7.7	
CHARLOTTE	01-10-19	*	31	3-8	.375	0-1	.000	4-9	.444	0	3	3	2.9	2	4	3	0	0	10	7.8	
OLD DOMINION	01-12-19	*	32	0-5	.000	0-2	.000	0-2	.000	1	2	3	2.9	1	1	3	0	1	0	7.4	
at WKU	01-17-19	*	27	5-10	.500	0-2	.000	5-7	.714	0	3	3	2.9	1	1	2	0	2	15	7.8	
Totals			4	419	47-109	.431	2-19	.105	44-75	.587	10	42	52	2.9	47	41	50	0	28	140	7.8

Games played: 18  
Minutes/game: 23.3  
Points/game: 7.8  
FG Pct: 43.1  
3FG Pct: 10.5  
FT Pct: 58.7

Rebounds/game: 2.9  
Assists/game: 2.3  
Turnovers/game: 2.8  
Assist/turnover ratio: 0.8  
Steals/game: 1.6



2018-19 FIU Basketball  
FIU Individual Game-by-Game (as of Jan 18, 2019)  
All games



#10 ANDREWS, Devon

Opponent	Date	gs	min	Total		3-Pointers		Free throws		Rebounds				pf	a	t/o	blk	stl	pts	avg	
				fg-fga	pct	3fg-fga	pct	ft-fga	pct	off	def	tot	avg								
WEBBER INTERNATIONAL	11-07-18	*	22	9-13	.692	2-2	1.000	3-5	.600	4	1	5	5.0	1	4	3	1	1	23	23.0	
JOHNSON & WALES	11-09-18	*	15	8-8	1.000	2-2	1.000	2-4	.500	1	1	2	3.5	0	0	1	0	1	20	21.5	
MILWAUKEE	11-13-18	*	29	6-9	.667	2-3	.667	3-5	.600	0	6	6	4.3	0	0	1	0	2	17	20.0	
at Fordham	11-16-18	*	17	7-9	.778	1-2	.500	3-4	.750	2	3	5	4.5	5	0	1	0	1	18	19.5	
vs Columbia	11-17-18	*	28	6-12	.500	1-2	.500	4-4	1.000	0	11	11	5.8	3	2	2	1	2	17	19.0	
vs Youngstown St.	11-18-18	*	30	7-12	.583	0-3	.000	4-8	.500	1	4	5	5.7	0	1	1	0	2	18	18.8	
AVE MARIA	11-23-18		dnp	-	-	-	-	-	-	-	-	-	-	-	-	-	-	-	-	-	
at FGCU	11-28-18	*	31	6-11	.545	1-3	.333	2-2	1.000	3	5	8	6.0	3	4	4	0	4	15	18.3	
at Arkansas	12-01-18	*	16	2-7	.286	0-1	.000	0-0	.000	1	2	3	5.6	4	1	1	0	1	4	16.5	
NORTH FLORIDA	12-13-18	*	23	3-7	.429	1-2	.500	1-2	.500	0	3	3	5.3	3	2	1	1	4	8	15.6	
USF	12-18-18	*	27	3-8	.375	0-2	.000	4-6	.667	0	1	1	4.9	5	1	1	1	1	10	15.0	
FLORIDA MEMORIAL	12-20-18	*	21	7-10	.700	2-3	.667	3-4	.750	3	3	6	5.0	0	2	0	1	4	19	15.4	
at Ohio	12-30-18	*	28	5-12	.417	0-3	.000	1-2	.500	0	5	5	5.0	3	0	3	0	2	11	15.0	
at Middle Tennessee	01-03-19	*	25	6-11	.545	0-3	.000	0-0	.000	1	1	2	4.8	0	0	1	2	0	12	14.8	
at UAB	01-05-19	*	31	5-10	.500	1-5	.200	9-12	.750	2	5	7	4.9	2	2	2	0	3	20	15.1	
CHARLOTTE	01-10-19	*	23	1-4	.250	0-1	.000	3-4	.750	2	6	8	5.1	3	1	2	0	0	5	14.5	
OLD DOMINION	01-12-19	*	29	3-9	.333	1-5	.200	2-3	.667	0	2	2	4.9	4	3	2	1	1	9	14.1	
at WKU	01-17-19	*	25	3-8	.375	0-2	.000	5-8	.625	2	7	9	5.2	4	4	4	1	1	11	13.9	
Totals			17	420	87-160	.544	14-44	.318	49-73	.671	22	66	88	5.2	40	27	30	9	30	237	13.9

Games played: 17  
Minutes/game: 24.7  
Points/game: 13.9  
FG Pct: 54.4  
3FG Pct: 31.8  
FT Pct: 67.1

Rebounds/game: 5.2  
Assists/game: 1.6  
Turnovers/game: 1.8  
Assist/turnover ratio: 0.9  
Steals/game: 1.8  
Blocks/game: 0.5

#11 BURWELL, Marcus

Opponent	Date	gs	min	Total		3-Pointers		Free throws		Rebounds				pf	a	t/o	blk	stl	pts	avg	
				fg-fga	pct	3fg-fga	pct	ft-fga	pct	off	def	tot	avg								
WEBBER INTERNATIONAL	11-07-18	*	20	3-7	.429	0-3	.000	3-4	.750	0	2	2	2.0	3	1	1	0	2	9	9.0	
JOHNSON & WALES	11-09-18	*	20	4-11	.364	1-6	.167	1-2	.500	0	3	3	2.5	1	6	1	0	2	10	9.5	
MILWAUKEE	11-13-18	*	27	4-8	.500	2-6	.333	2-4	.500	1	1	2	2.3	2	3	2	0	1	12	10.3	
at Fordham	11-16-18	*	25	5-13	.385	1-7	.143	3-3	1.000	1	1	2	2.3	3	2	1	0	0	14	11.3	
vs Columbia	11-17-18	*	7	0-0	.000	0-0	.000	0-0	.000	0	0	0	1.8	4	0	0	0	0	0	9.0	
vs Youngstown St.	11-18-18	*	14	0-4	.000	0-2	.000	0-0	.000	1	3	4	2.2	1	2	3	0	0	0	7.5	
AVE MARIA	11-23-18	*	23	2-7	.286	0-3	.000	2-3	.667	1	5	6	2.7	0	5	2	0	1	6	7.3	
at FGCU	11-28-18		dnp	-	-	-	-	-	-	-	-	-	-	-	-	-	-	-	-	-	
at Arkansas	12-01-18		dnp	-	-	-	-	-	-	-	-	-	-	-	-	-	-	-	-	-	
NORTH FLORIDA	12-13-18		16	2-6	.333	1-3	.333	0-0	.000	0	2	2	2.6	3	2	2	0	2	5	7.0	
USF	12-18-18		23	2-7	.286	1-5	.200	2-2	1.000	0	0	0	2.3	3	5	1	0	4	7	7.0	
FLORIDA MEMORIAL	12-20-18		17	3-8	.375	2-4	.500	2-2	1.000	2	3	5	2.6	2	3	0	1	2	10	7.3	
at Ohio	12-30-18		14	3-7	.429	3-7	.429	0-0	.000	0	0	0	2.4	2	0	1	0	0	9	7.5	
at Middle Tennessee	01-03-19		17	0-4	.000	0-1	.000	0-0	.000	0	1	1	2.3	2	3	0	0	0	0	6.8	
at UAB	01-05-19		6	0-2	.000	0-1	.000	0-0	.000	0	1	1	2.2	0	1	1	0	0	0	6.3	
CHARLOTTE	01-10-19		dnp	-	-	-	-	-	-	-	-	-	-	-	-	-	-	-	-	-	
OLD DOMINION	01-12-19		dnp	-	-	-	-	-	-	-	-	-	-	-	-	-	-	-	-	-	
at WKU	01-17-19		dnp	-	-	-	-	-	-	-	-	-	-	-	-	-	-	-	-	-	
Totals			7	229	28-84	.333	11-48	.229	15-20	.750	6	22	28	2.2	26	33	15	1	14	82	6.3

Games played: 13  
Minutes/game: 17.6  
Points/game: 6.3  
FG Pct: 33.3  
3FG Pct: 22.9  
FT Pct: 75.0

Rebounds/game: 2.2  
Assists/game: 2.5  
Turnovers/game: 1.2  
Assist/turnover ratio: 2.2  
Steals/game: 1.1  
Blocks/game: 0.1



2018-19 FIU Basketball  
FIU Individual Game-by-Game (as of Jan 18, 2019)  
All games

#15 AMETEPÉ, James

Opponent	Date	gs	min	Total		3-Pointers		Free throws		Rebounds				pf	a	t/o	blk	stl	pts	avg
				fg-fga	pct	3fg-fga	pct	ft-fa	pct	off	def	tot	avg							
WEBBER INTERNATIONA	11-07-18		5	1-2	.500	0-0	.000	0-0	.000	0	0	0	0.0	2	0	0	0	0	2	2.0
JOHNSON & WALES	11-09-18		9	1-4	.250	0-0	.000	0-0	.000	1	1	2	1.0	1	0	0	1	0	2	2.0
MILWAUKEE	11-13-18	dnp		-	-	-	-	-	-	-	-	-	-	-	-	-	-	-	-	-
AVE MARIA	11-23-18		9	3-7	.429	0-0	.000	2-2	1.000	2	3	5	2.3	4	0	2	0	1	8	4.0
at FGCU	11-28-18		1	0-0	.000	0-0	.000	0-0	.000	0	0	0	1.8	0	0	0	0	0	0	3.0
at Arkansas	12-01-18		3	1-1	1.000	0-0	.000	0-0	.000	0	0	0	1.4	2	0	0	0	0	2	2.8
NORTH FLORIDA	12-13-18	dnp		-	-	-	-	-	-	-	-	-	-	-	-	-	-	-	-	-
USF	12-18-18	dnp		-	-	-	-	-	-	-	-	-	-	-	-	-	-	-	-	-
FLORIDA MEMORIAL	12-20-18		5	0-0	.000	0-0	.000	0-0	.000	0	0	0	1.2	0	1	0	0	1	0	2.3
at Middle Tennessee	01-03-19	dnp		-	-	-	-	-	-	-	-	-	-	-	-	-	-	-	-	-
at UAB	01-05-19		1	0-0	.000	0-0	.000	0-0	.000	0	0	0	1.0	0	0	0	0	0	0	2.0
CHARLOTTE	01-10-19	dnp		-	-	-	-	-	-	-	-	-	-	-	-	-	-	-	-	-
OLD DOMINION	01-12-19	dnp		-	-	-	-	-	-	-	-	-	-	-	-	-	-	-	-	-
at WKU	01-17-19	dnp		-	-	-	-	-	-	-	-	-	-	-	-	-	-	-	-	-
Totals		0	33	6-14	.429	0-0	.000	2-2	1.000	3	4	7	1.0	9	1	2	1	2	14	2.0

Games played: 7  
Minutes/game: 4.7  
Points/game: 2.0  
FG Pct: 42.9  
FT Pct: 100.0

Rebounds/game: 1.0  
Assists/game: 0.1  
Turnovers/game: 0.3  
Assist/turnover ratio: 0.5  
Steals/game: 0.3  
Blocks/game: 0.1

#20 NUNEZ, JR., Willy

Opponent	Date	gs	min	Total		3-Pointers		Free throws		Rebounds				pf	a	t/o	blk	stl	pts	avg
				fg-fga	pct	3fg-fga	pct	ft-fa	pct	off	def	tot	avg							
WEBBER INTERNATIONA	11-07-18		21	1-7	.143	1-7	.143	1-2	.500	1	6	7	7.0	2	0	3	1	2	4	4.0
JOHNSON & WALES	11-09-18		19	6-10	.600	5-9	.556	2-2	1.000	0	3	3	5.0	0	3	0	0	0	19	11.5
MILWAUKEE	11-13-18		26	3-10	.300	3-8	.375	2-2	1.000	0	3	3	4.3	3	1	1	1	1	11	11.3
at Fordham	11-16-18		30	1-10	.100	1-7	.143	4-5	.800	1	3	4	4.3	0	0	1	0	1	7	10.3
vs Columbia	11-17-18		27	5-12	.417	4-11	.364	1-2	.500	2	3	5	4.4	0	0	1	0	0	15	11.2
vs Youngstown St.	11-18-18	*	23	3-9	.333	2-7	.286	0-0	.000	0	3	3	4.2	0	0	1	0	1	8	10.7
AVE MARIA	11-23-18	*	28	5-9	.556	4-7	.571	2-2	1.000	0	1	1	3.7	1	2	1	0	2	16	11.4
at FGCU	11-28-18	*	27	5-13	.385	4-12	.333	0-0	.000	0	1	1	3.4	1	2	0	0	0	14	11.8
at Arkansas	12-01-18	*	28	4-14	.286	3-13	.231	2-2	1.000	0	2	2	3.2	0	0	0	0	0	13	11.9
NORTH FLORIDA	12-13-18	*	25	3-7	.429	3-6	.500	4-5	.800	0	1	1	3.0	0	2	1	0	0	13	12.0
USF	12-18-18	*	23	2-7	.286	2-7	.286	4-4	1.000	0	3	3	3.0	3	1	1	0	1	10	11.8
FLORIDA MEMORIAL	12-20-18	*	19	7-14	.500	6-13	.462	2-2	1.000	0	1	1	2.8	0	1	1	0	0	22	12.7
at Ohio	12-30-18	*	27	3-10	.300	1-8	.125	1-2	.500	0	1	1	2.7	1	2	0	0	1	8	12.3
at Middle Tennessee	01-03-19	*	8	0-4	.000	0-3	.000	0-0	.000	0	0	0	2.5	0	0	0	0	0	0	11.4
at UAB	01-05-19		19	1-7	.143	1-7	.143	3-3	1.000	1	1	2	2.5	1	0	2	0	0	6	11.1
CHARLOTTE	01-10-19		21	3-7	.429	3-6	.500	0-0	.000	0	2	2	2.4	2	0	1	0	1	9	10.9
OLD DOMINION	01-12-19		8	1-3	.333	1-3	.333	0-0	.000	0	0	0	2.3	1	1	1	0	0	3	10.5
at WKU	01-17-19		26	3-10	.300	3-10	.300	3-3	1.000	2	1	3	2.3	2	1	0	0	2	12	10.6
Totals		9	405	56-163	.344	47-144	.326	31-36	.861	7	35	42	2.3	17	16	15	2	12	190	10.6

Games played: 18  
Minutes/game: 22.5  
Points/game: 10.6  
FG Pct: 34.4  
3FG Pct: 32.6  
FT Pct: 86.1

Rebounds/game: 2.3  
Assists/game: 0.9  
Turnovers/game: 0.8  
Assist/turnover ratio: 1.1  
Steals/game: 0.7  
Blocks/game: 0.1





2018-19 FIU Basketball  
FIU Individual Game-by-Game (as of Jan 18, 2019)  
All games



#22 DIENG, Elhadji

Opponent	Date	gs	min	Total		3-Pointers		Free throws		Rebounds				pf	a	t/o	blk	stl	pts	avg	
				fg-fga	pct	3fg-fga	pct	ft-fga	pct	off	def	tot	avg								
WEBBER INTERNATIONAL	11-07-18	*	10	0-0	.000	0-0	.000	0-1	.000	0	2	2	2.0	1	1	0	1	0	0	0.0	
JOHNSON & WALES	11-09-18	*	9	1-1	1.000	0-0	.000	2-6	.333	1	1	2	2.0	1	0	0	0	0	4	2.0	
MILWAUKEE	11-13-18	*	14	0-0	.000	0-0	.000	2-2	1.000	0	1	1	1.7	1	0	0	1	0	2	2.0	
at Fordham	11-16-18	*	14	0-0	.000	0-0	.000	0-0	.000	1	1	2	1.8	5	1	1	0	0	0	1.5	
vs Columbia	11-17-18	*	7	0-0	.000	0-0	.000	0-0	.000	0	0	0	1.4	4	0	1	0	0	0	1.2	
vs Youngstown St.	11-18-18	*	6	1-1	1.000	0-0	.000	0-0	.000	0	1	1	1.3	3	1	1	0	0	2	1.3	
AVE MARIA	11-23-18	*	11	3-5	.600	0-0	.000	1-3	.333	2	3	5	1.9	4	0	1	0	0	7	2.1	
at FGCU	11-28-18	*	19	2-2	1.000	0-0	.000	0-3	.000	1	1	2	1.9	3	0	0	2	0	4	2.4	
at Arkansas	12-01-18	*	11	1-2	.500	0-0	.000	0-0	.000	2	1	3	2.0	5	0	3	1	0	2	2.3	
NORTH FLORIDA	12-13-18	*	14	3-5	.600	0-0	.000	2-3	.667	3	3	6	2.4	2	0	1	0	1	8	2.9	
USF	12-18-18	*	18	1-2	.500	0-0	.000	1-4	.250	2	1	3	2.5	1	0	1	0	0	3	2.9	
FLORIDA MEMORIAL	12-20-18	*	17	0-2	.000	0-0	.000	1-2	.500	2	2	4	2.6	2	1	1	0	1	1	2.8	
at Ohio	12-30-18	*	9	0-1	.000	0-0	.000	0-0	.000	0	1	1	2.5	2	0	1	0	0	0	2.5	
at Middle Tennessee	01-03-19	*	9	1-1	1.000	0-0	.000	0-0	.000	0	3	3	2.5	3	0	0	1	0	2	2.5	
at UAB	01-05-19		9	0-0	.000	0-0	.000	0-0	.000	0	0	0	2.3	2	0	1	0	0	0	2.3	
CHARLOTTE	01-10-19		12	0-2	.000	0-0	.000	1-2	.500	3	1	4	2.4	2	0	2	1	0	1	2.3	
OLD DOMINION	01-12-19		5	1-1	1.000	0-0	.000	0-0	.000	0	0	0	2.3	2	0	0	0	0	2	2.2	
at WKU	01-17-19		13	2-2	1.000	0-0	.000	0-4	.000	1	1	2	2.3	3	0	1	1	0	4	2.3	
Totals			14	207	16-27	.593	0-0	.000	10-30	.333	18	23	41	2.3	46	4	15	8	2	42	2.3

Games played: 18  
Minutes/game: 11.5  
Points/game: 2.3  
FG Pct: 59.3  
FT Pct: 33.3

Rebounds/game: 2.3  
Assists/game: 0.2  
Turnovers/game: 0.8  
Assist/turnover ratio: 0.3  
Steals/game: 0.1  
Blocks/game: 0.4

#31 DOUGLAS, Michael

Opponent	Date	gs	min	Total		3-Pointers		Free throws		Rebounds				pf	a	t/o	blk	stl	pts	avg	
				fg-fga	pct	3fg-fga	pct	ft-fga	pct	off	def	tot	avg								
WEBBER INTERNATIONAL	11-07-18		14	1-3	.333	0-1	.000	0-0	.000	0	1	1	1.0	4	1	0	0	0	2	2.0	
JOHNSON & WALES	11-09-18		17	1-5	.200	0-3	.000	1-2	.500	2	2	4	2.5	1	3	0	2	0	3	2.5	
MILWAUKEE	11-13-18		8	3-5	.600	2-4	.500	0-0	.000	1	1	2	2.3	1	0	0	0	0	8	4.3	
at Fordham	11-16-18		8	0-4	.000	0-2	.000	0-0	.000	0	0	0	1.8	1	0	0	0	0	0	3.3	
vs Columbia	11-17-18		9	0-1	.000	0-0	.000	0-0	.000	0	0	0	1.4	2	0	0	0	0	0	2.6	
vs Youngstown St.	11-18-18		10	2-5	.400	0-1	.000	0-0	.000	3	0	3	1.7	3	0	0	0	0	4	2.8	
AVE MARIA	11-23-18		23	1-6	.167	0-2	.000	0-1	.000	0	5	5	2.1	3	0	2	1	0	2	2.7	
at FGCU	11-28-18		20	0-1	.000	0-1	.000	2-4	.500	1	1	2	2.1	3	0	1	1	0	2	2.6	
at Arkansas	12-01-18		15	0-3	.000	0-2	.000	1-2	.500	1	3	4	2.3	5	2	2	0	1	1	2.4	
NORTH FLORIDA	12-13-18		11	0-0	.000	0-0	.000	0-0	.000	0	2	2	2.3	1	1	0	0	0	0	2.2	
USF	12-18-18		15	2-2	1.000	0-0	.000	0-0	.000	1	1	2	2.3	3	0	1	0	0	4	2.4	
FLORIDA MEMORIAL	12-20-18		15	2-3	.667	0-1	.000	1-1	1.000	1	4	5	2.5	0	0	1	0	1	5	2.6	
at Ohio	12-30-18		13	3-4	.750	2-3	.667	0-0	.000	0	1	1	2.4	2	0	0	0	1	8	3.0	
at Middle Tennessee	01-03-19		15	1-2	.500	1-1	1.000	0-0	.000	1	0	1	2.3	1	0	0	0	0	3	3.0	
at UAB	01-05-19		15	1-2	.500	1-2	.500	0-0	.000	0	0	0	2.1	0	0	0	0	1	3	3.0	
CHARLOTTE	01-10-19		12	0-0	.000	0-0	.000	0-0	.000	1	0	1	2.1	4	0	0	0	1	0	2.8	
OLD DOMINION	01-12-19		14	2-3	.667	2-3	.667	0-0	.000	1	3	4	2.2	1	0	1	0	0	6	3.0	
at WKU	01-17-19		13	1-1	1.000	0-0	.000	0-0	.000	0	1	1	2.1	2	0	0	1	0	2	2.9	
Totals			0	247	20-50	.400	8-26	.308	5-10	.500	13	25	38	2.1	37	7	8	5	5	53	2.9

Games played: 18  
Minutes/game: 13.7  
Points/game: 2.9  
FG Pct: 40.0  
3FG Pct: 30.8  
FT Pct: 50.0

Rebounds/game: 2.1  
Assists/game: 0.4  
Turnovers/game: 0.4  
Assist/turnover ratio: 0.9  
Steals/game: 0.3  
Blocks/game: 0.3



2018-19 FIU Basketball  
FIU Individual Game-by-Game (as of Jan 18, 2019)  
All games



#34 OSAGHAE, Osasumwen

Opponent	Date	gs	min	Total		3-Pointers		Free throws		Rebounds				pf	a	t/o	blk	stl	pts	avg
				fg-fga	pct	3fg-fga	pct	ft-fa	pct	off	def	tot	avg							
WEBBER INTERNATIONA	11-07-18		9	0-2	.000	0-0	.000	0-0	.000	2	2	4	4.0	4	0	1	2	2	0	0.0
JOHNSON & WALES	11-09-18		18	4-6	.667	0-1	.000	2-4	.500	5	7	12	8.0	1	0	0	3	0	10	5.0
MILWAUKEE	11-13-18		17	4-10	.400	0-0	.000	2-3	.667	8	7	15	10.3	2	0	2	4	0	10	6.7
at Fordham	11-16-18		9	1-1	1.000	0-0	.000	0-0	.000	0	5	5	9.0	5	0	1	1	0	2	5.5
vs Columbia	11-17-18		23	5-6	.833	0-0	.000	2-5	.400	5	4	9	9.0	5	1	1	3	0	12	6.8
vs Youngstown St.	11-18-18		23	6-6	1.000	0-0	.000	2-2	1.000	2	1	3	8.0	4	0	1	1	1	14	8.0
AVE MARIA	11-23-18		dnp	-	-	-	-	-	-	-	-	-	-	-	-	-	-	-	-	-
at FGCU	11-28-18		dnp	-	-	-	-	-	-	-	-	-	-	-	-	-	-	-	-	-
at Arkansas	12-01-18		dnp	-	-	-	-	-	-	-	-	-	-	-	-	-	-	-	-	-
NORTH FLORIDA	12-13-18		20	8-11	.727	0-0	.000	2-2	1.000	7	0	7	7.9	0	0	0	4	1	18	9.4
USF	12-18-18		17	4-4	1.000	0-0	.000	5-6	.833	3	2	5	7.5	4	0	1	1	2	13	9.9
FLORIDA MEMORIAL	12-20-18		17	2-6	.333	0-0	.000	3-4	.750	3	6	9	7.7	1	0	1	4	1	7	9.6
at Ohio	12-30-18		25	3-4	.750	0-0	.000	1-2	.500	6	7	13	8.2	2	1	0	1	0	7	9.3
at Middle Tennessee	01-03-19		21	2-3	.667	0-0	.000	0-0	.000	0	7	7	8.1	4	1	1	2	0	4	8.8
at UAB	01-05-19	*	17	1-3	.333	0-0	.000	0-2	.000	0	2	2	7.6	3	0	0	1	0	2	8.3
CHARLOTTE	01-10-19	*	23	5-6	.833	0-0	.000	3-4	.750	3	4	7	7.5	5	0	4	7	3	13	8.6
OLD DOMINION	01-12-19	*	35	4-9	.444	0-0	.000	1-5	.200	3	8	11	7.8	4	0	0	6	0	9	8.6
at WKU	01-17-19	*	27	5-6	.833	0-0	.000	6-10	.600	4	6	10	7.9	3	1	3	2	0	16	9.1
Totals		4	301	54-83	.651	0-1	.000	29-49	.592	51	68	119	7.9	47	4	16	42	10	137	9.1

Games played: 15  
Minutes/game: 20.1  
Points/game: 9.1  
FG Pct: 65.1  
3FG Pct: 0.0  
FT Pct: 59.2

Rebounds/game: 7.9  
Assists/game: 0.3  
Turnovers/game: 1.1  
Assist/turnover ratio: 0.3  
Steals/game: 0.7  
Blocks/game: 2.8

#TM TEAM

Opponent	Date	gs	min	Total		3-Pointers		Free throws		Rebounds				pf	a	t/o	blk	stl	pts	avg
				fg-fga	pct	3fg-fga	pct	ft-fa	pct	off	def	tot	avg							
WEBBER INTERNATIONA	11-07-18		0	0-0	.000	0-0	.000	0-0	.000	2	1	3	3.0	0	0	0	0	0	0	0.0
JOHNSON & WALES	11-09-18		0	0-0	.000	0-0	.000	0-0	.000	5	2	7	5.0	0	0	1	0	0	0	0.0
MILWAUKEE	11-13-18		0	0-0	.000	0-0	.000	0-0	.000	1	2	3	4.3	0	0	1	0	0	0	0.0
at Fordham	11-16-18		0	0-0	.000	0-0	.000	0-0	.000	1	0	1	3.5	0	0	0	0	0	0	0.0
vs Columbia	11-17-18		0	0-0	.000	0-0	.000	0-0	.000	0	0	0	2.8	0	0	0	0	0	0	0.0
vs Youngstown St.	11-18-18		0	0-0	.000	0-0	.000	0-0	.000	2	3	5	3.2	0	0	0	0	0	0	0.0
AVE MARIA	11-23-18		0	0-0	.000	0-0	.000	0-0	.000	0	2	2	3.0	0	0	0	0	0	0	0.0
at FGCU	11-28-18		0	0-0	.000	0-0	.000	0-0	.000	3	3	6	3.4	0	0	0	0	0	0	0.0
at Arkansas	12-01-18		0	0-0	.000	0-0	.000	0-0	.000	5	1	6	3.7	0	0	0	0	0	0	0.0
NORTH FLORIDA	12-13-18		0	0-0	.000	0-0	.000	0-0	.000	4	1	5	3.8	0	0	0	0	0	0	0.0
USF	12-18-18		0	0-0	.000	0-0	.000	0-0	.000	0	1	1	3.5	0	0	0	0	0	0	0.0
FLORIDA MEMORIAL	12-20-18		0	0-0	.000	0-0	.000	0-0	.000	2	3	5	3.7	0	0	0	0	0	0	0.0
at Ohio	12-30-18		0	0-0	.000	0-0	.000	0-0	.000	2	0	2	3.5	0	0	0	0	0	0	0.0
at Middle Tennessee	01-03-19		0	0-0	.000	0-0	.000	0-0	.000	1	4	5	3.6	0	0	0	0	0	0	0.0
at UAB	01-05-19		0	0-0	.000	0-0	.000	0-0	.000	4	2	6	3.8	0	0	0	0	0	0	0.0
CHARLOTTE	01-10-19		0	0-0	.000	0-0	.000	0-0	.000	1	2	3	3.8	0	0	0	0	0	0	0.0
OLD DOMINION	01-12-19		0	0-0	.000	0-0	.000	0-0	.000	0	3	3	3.7	0	0	1	0	0	0	0.0
at WKU	01-17-19		0	0-0	.000	0-0	.000	0-0	.000	1	1	2	3.6	0	0	0	0	0	0	0.0
Totals		0	0	0-0	.000	0-0	.000	0-0	.000	34	31	65	3.6	0	0	3	0	0	0	0.0

Games played: 18

Rebounds/game: 3.6  
Turnovers/game: 0.2

## FIU TV/RADIO SPOT CHART



**0 PHILLIP SMITH**  
6-4 | 183 | FR. | F/G  
POTOMAC, MD.



**1 ISAIAH BANKS**  
6-5 | 180 | SO. | G  
CONYERS, GA.



**2 CORDELL VIERA**  
6-4 | 190 | SO. | G  
ETOBICOKE, ONT.



**3 TREJON JACOB**  
6-5 | 175 | JR. | G  
RALEIGH, N.C.




**4 BRIAN BEARD JR.**  
5-10 | 175 | SR. | G  
RANCHO CUCAMONGA, CALIF.



**5 ANTONIO DAYE, JR.**  
6-1 | 188 | FR. | G  
DURHAM, N.C.



**10 DEVON ANDREWS**  
6-6 | 190 | R-JR. | F  
LORAIN, OHIO



**15 JAMES AMETEPÉ**  
6-5 | 210 | FR. | F  
ACCRE, GHANA



**20 WILLY NUNEZ JR.**  
6-6 | 185 | R-JR. | G  
ORLANDO, FLA.



**22 ELHADJI DEING**  
6-11 | 245 | SR. | C  
MBOUR, SENEGAL



**31 MICHAEL DOUGLAS**  
6-5 | 210 | GR. | F  
SACHSE, TEXAS



**34 OSASUMWEN OSAGHÆ**  
6-7 | 250 | JR. | F  
MIAMI, FLA.



**55 CAMERON CORCORAN**  
6-1 | 170 | SO. | F  
ORLANDO, FLA.

## FIU BROADCAST NOTES



0

## PHILLIP SMITH

GP/S	PPG	RPG	APG	SPG	BPG	FG%	FT%
18-19	2/-	0.0	0.0	0.5	0.0	.000	.000

- Played his 1st FIU game vs. Florida Memorial (12/20) ... Missed 1st 11 games with a stress fracture (foot).
- Averaged 11.0 ppg, 6.0 rpg, and 2.0 apg at The Bullis School in Potomac, Md.
- In addition to playing basketball at The Bullis School, was also a member of the golf and debate teams.



1

## ISAIAH BANKS

GP/S	PPG	RPG	APG	SPG	BPG	FG%	FT%
18-19	17/0	6.5	1.8	0.9	1.2	45.7	43.6

- 7th on the team in scoring ... Scored double-figures in 6 games this season.
- Has career-high 6 rbdts at Arkansas (12/1), to go along with 11 pts vs. the Razorbacks.
- Had ESPN Sportscenter's No. 1 Play of the Day on Jan. 11, 2017 with his backboard-shattering dunk.



2

## CORDELL VEIRA

GP/S	PPG	RPG	APG	SPG	BPG	FG%	FT%
18-19	9/0	2.0	1.2	0.6	0.2	40.0	66.7

- Tied his career-high with 4 rbdts, 2 times this year ... Had a career-high 2 blks at FGCU (11/28).
- Averaged 19.7 ppg and 8.0 rpg in high school.
- Had a career-high 86 pts in a win following the death of a former childhood friend and teammate.



3

## TREJON JACOB

GP/S	PPG	RPG	APG	SPG	BPG	FG%	FT%
18-19	18/17	11.7	4.1	0.6	1.3	48.2	51.7

- 3rd in scoring ... 20 pts at Arkansas (12/1) and at Middle Tennessee (1/3) ... 12.2 ppg in last 5 games.
- Has scored double-figures in 36-of-49 games played at FIU ... 9 games of 20-or-more pts.
- Set the men's Ocean Bank Convocation Center scoring record with 38 pts vs. FGCU (12/19/17).



4

## BRIAN BEARD JR.

GP/S	PPG	RPG	APG	SPG	BPG	FG%	FT%
18-19	18/18	19.3	3.7	6.4	3.3	42.1	73.4

- 1st in NCAA in steals-per-game, total steals, 11th in total assists, 13th in assists-per-game, thru 1/17.
- Scored double-figures in 43-of-49 games including a career-high 36 vs. Youngstown State (11/18).
- Had 28 pts, 7 asts, 2 stls at Middle Tennessee (1/3) ... 21 pts, 8 rbdts, 6 asts at Arkansas (12/1).



5

## ANTONIO DAYE, JR.

GP/S	PPG	RPG	APG	SPG	BPG	FG%	FT%
18-19	18/4	7.8	2.9	2.3	1.6	43.1	58.7

- Scored 15 pts to go with 3 rbdts, 2 asts at Arkansas (12/1) ... Double figures in 6 of last 12 games.
- 13 pts, 3 rbdts, 1 ast at UAB (1/5) in 1st start ... Had 15 pts, 3 rbdts, 2 stls at WKU (1/17).
- His uncle, Jawad Williams, was a standout on North Carolina's 2005 NCAA Championship team.



10

## DEVON ANDREWS

GP/S	PPG	RPG	APG	SPG	BPG	FG%	FT%
18-19	17/17	13.5	5.2	1.6	1.8	54.4	67.1

- 2nd on FIU in scoring ... Is shooting 54.4% from the field ... 11 pts, 9 rbdts, 4 asts, 1 stl at WKU (1/17).
- Had a career-high 23 pts vs. Webber (11/7) ... 20 pts, team-high 7 rbdts, 3 stls, 2 asts at UAB (1/5).
- Recorded his 1st career double-double vs. Columbia (11/17) with 17 pts, 11 rbdts.



15

## JAMES AMETEPÉ

GP/S	PPG	RPG	APG	SPG	BPG	FG%	FT%
18-19	7/0	2.0	1.0	0.1	0.3	42.9	100.0

WALK-ON

- FIU's lone walk-on, earning a spot during the fall ... Career-high 8 points vs. Ave Maria (11/23).
- Played with countryman - and Purdue signee - Emmanuel Dowuona at Miami's Westwood Christian.
- Is enrolled in the Honors College at FIU and is majoring in biomedical engineering.



20

## WILLY NUNEZ JR.

GP/S	PPG	RPG	APG	SPG	BPG	FG%	FT%
18-19	18/9	10.6	2.3	0.9	0.7	34.4	86.1

- Saw limited action for FIU in 2017-18 due to multiple injuries, yet still averaged 12.7 ppg in 6 games.
- 4th on the team in scoring ... Scored double-figures in 7 of last 12 games.
- Had a career-high with 22 pts vs. Florida Memorial (12/20) ... Career-best 7 rbdts vs. Webber (11/13).



22

## ELHADJI DIENG

GP/S	PPG	RPG	APG	SPG	BPG	FG%	FT%
18-19	18/14	2.3	2.3	0.2	0.1	59.3	33.3

- Had a season and career-high tying 8 pts vs. North Florida (12/13) along with 6 rbdts.
- Graduated on 12/10 with a BA in Liberal Studies with a 3.5 GPA ... Will start on his masters in spring.
- Named to C-USA Commissioner's Honor Roll in 2017-18, for student-athletes with a 3.0 GPA or better.



31

## MICHAEL DOUGLAS

GP/S	PPG	RPG	APG	SPG	BPG	FG%	FT%
18-19	18/0	2.9	2.1	0.4	0.3	40.0	50.0

- Scored a season-high 8 pts vs. Milwaukee (11/13) and equaled that vs. Ohio (12/30).
- Averaged 6.3 ppg on the year, which was 6th on the team, and 3.4 rpg in 2017-18
- Graduated in July of 2018 with a degree in health services admin. ... Working on his master's degree.




34

## OSASUMWEN OSAGHAЕ

GP/S	PPG	RPG	APG	SPG	BPG	FG%	FT%
18-19	15/4	9.1	7.9	0.3	0.7	65.1	59.2

- Leads team in rpg and is 5th in ppg ... 15 blks in last 3 games, including career-high 7 vs. ODU (1/12).
- 10 pts, 15 rbdts, 4 blks vs. Milwaukee (11/13) ... 16 pts, 10 rbdts, 2 blks, 1 ast at WKU (1/17).
- Was a walk-on at FIU his 1st 2 years and was awarded a scholarship during the Summer of 2018.



55

## CAMERON CORCORAN

GP/S	PPG	RPG	APG	SPG	BPG	FG%	FT%
18-19	-/-	-	-	-	-	-	-

- Transferred from Little Rock ... Must sit out the 2018-19 season due to NCAA transfer rules.
- Averaged 6.7 ppg, 0.6 rpg and 0.9 apg in 16.6 mpg for the Trojans.
- Led the team in 3pt-point shooting percentage at 42.6 percent; also shot 42.1 percent from the floor.

## F/G | 6-4 | 183 | FR. | POTOMAC, MD.

## G | 6-5 | 180 | SO. | CONYERS, GA.

## G | 6-4 | 190 | SO. | ETOBICOKE, ONTARIO, CANADA

## G | 6-5 | 175 | JR. | RALEIGH, N.C.

## G | 5-10 | 175 | SR. | RANCHO CUCAMONGA, CALIF.

## G | 6-1 | 188 | FR. | DURHAM, N.C.

## F | 6-6 | 190 | R-JR. | LORAIN, OHIO

## F | 6-5 | 210 | FR. | ACCRE, GHANA

## G | 6-6 | 185 | R-JR. | ORLANDO, FLA.

## C | 6-11 | 245 | SR. | MBOUR, SENEGAL

## F | 6-5 | 210 | SR. | SACHSE, TEXAS

## F | 6-7 | 250 | JR. | MIAMI, FLA.

## G | 6-1 | 170 | SO. | ORLANDO, FLA.