



# 2017-18 @FIUHOOPS GAME NOTES

FIUSports.com



/FIUMensBball



@FIUHoops



fiuathletics

MBB CONTACT: Michael Hogan, Director of Sports Information • Office: (305) 348-1496 • Cell: (813) 469-0616 • Twitter: @mihogan

## FIU vs. MARSHALL

Saturday, February 2, 2018 • 7 p.m. • Ocean Bank Convocation Center • Miami, Florida

### 2017-18 SCHEDULE

Date	Opponent (Television)	Time
N10	Florida Memorial (CUSA.tv)	W, 70-47
N12	Stetson (CUSA.tv)	L, 70-64 (ot)
<b>BLACK &amp; GOLD SHOOTOUT HOSTED BY UW MILWAUKEE</b>		
N17	vs. Elon	L, 95-87 (3ot)
N18	at Milwaukee (CUSA.tv)	L, 66-51
N19	vs. Concordia-St. Paul	W, 77-67
N27	South Carolina (CBSSN)	L, 78-61
N29	Florida National (CUSA.tv)	W, 79-61
D2	South Alabama	W, 87-58
D11	at USF (ESPN3)	W, 65-53
D13	at North Florida (ESPN3)	L, 87-85
D16	James Madison #	L, 76-67
D19	Florida Gulf Coast (CUSA.tv)	W, 91-88
D22	Hartford (CUSA.tv)	L, 79-72
D30	Florida Atlantic * (CUSA.tv)	W, 58-57
J4	Middle Tennessee* (CUSA.tv)	L, 71-66 (ot)
J6	UAB* (CUSA.tv)	L, 75-64
J11	at UTSA * (CUSA.tv)	W, 79-76
J13	at UTEP * (CUSA.tv)	L, 72-68
J18	Old Dominion * (ESPN3)	L, 64-54
J20	Charlotte * (CUSA.tv)	W, 79-59
J25	at Rice * (CUSA.tv)	L, 73-64
J27	at North Texas * (CUSA.tv)	L, 69-67 (ot)
F1	Southern Miss * (CUSA.tv)	W, 76-60
F3	Louisiana Tech * (CUSA.tv)	W, 71-68
F8	at Marshall *	8 p.m.
F10	at WKU * (Fox College Sports)	7 p.m.
F17	at Florida Atlantic * (CUSA.tv)	2 p.m.
F22	North Texas * (CUSA.tv)	7 p.m.
F24	Rice * (CUSA.tv)	7 p.m.
M1	at Charlotte *	7:30 p.m.
M3	at Old Dominion *	7 p.m.

### CONFERENCE USA TOURNAMENT FRISCO, TEXAS

M7	C-USA First Round	TBD
M8	C-USA Quarterfinals (Stadium)	TBD
M9	C-USA Semifinals (Stadium)	TBD
M10	C-USA Championship (CBSSN)	TBD

# Game played at Barry University, Miami Shores, Fla.

\* Conference USA Game

All times are Eastern Time and subject to change

### GAME 25

FIU

PANTHERS



Record 11-13 overall, 5-6 C-USA  
Last Game W, 71-68 vs. Louisiana Tech  
February 3, 2018  
Head Coach Anthony Evans  
Alma Mater St. Thomas Aquinas, 1994  
Career Record 161-183/11th season  
Record at FIU 62-89/Fifth season  
Top Players  
Brian Beard, Jr. (16.4 ppg, 5.6 apg, 3.0 spg)  
Trejon Jacob (14.8 ppg, 4.7 rpg)

MARSHALL

THUNDERING HERD



Record 15-8, 6-4 C-USA  
Last Game W, 74-65 at UTEP  
February 3, 2018  
Head Coach Dan D'Antoni  
Alma Mater Marshall, 1970  
Career Record 63-60/Fourth season  
Record at school Same  
Top Players  
Jon Elmore (22.0 ppg, 6.0 rpg)  
C.J. Burks (21.2 ppg, 4.0 rpg)

GAMEDAY

INFORMATION



TV/Video CUSA.tv  
Mark Martin (Play-by-play)  
Bob Bolen (Color commentator)  
Radio/Audio FIUSports.com  
Live Stats FIUSports.com  
Series Marshall leads series, 5-1  
Twitter @FIUHoops  
Tickets For ticket information, contact the  
Marshall athletic ticket office at  
800-The-Herd (843-4373).

### QUICK HITS






■ The FIU men's basketball team hits the road for what will be one of its most challenging weekends of its Conference USA portion of its schedule, as it heads to Huntington, West Virginia to take on Marshall and to Bowling Green, Kentucky, to battle WKU ... Both teams are currently in the top-four of the C-USA standings ... The two-game stretch begins against the Thundering Herd on Feb. 8, with game time set for 8 p.m. ... The game can be seen on CUSA.tv with Mark Martin and Bob Bolen calling the action.

■ FIU comes into the Marshall game having won its last two games, and three of its last five

■ Thursday's game is the first of three-straight that the Panthers will play on the road - their longest C-USA road stretch of the season - and the first of five games that FIU will play on the road game in its final seven regular season games.

■ Brian Beard, Jr. recorded his first career double-double on Feb. 3, in the Panthers' thrilling win over Louisiana Tech, with a 19-point, career-high 10-assist outing ... Eric Lockett added 15 points, and Trejon Jacob and Michael Douglas chipped in with 13 and 10 points, respectively.

### FIU PROBABLE STARTERS

				
G • 4 • Jr.	G • 3 • So.	G • 5 • Jr.	F • 10 • R-Jr.	C • 22 • R-Jr.
<b>BRIAN BEARD JR.</b>	<b>TREJON JACOB</b>	<b>ERIC LOCKETT</b>	<b>HASSAN HUSSEIN</b>	<b>JAY HARVEY</b>
Points/Gm 16.4	Points/Gm 14.8	Points/Gm 14.2	Points/Gm 6.2	Points/Gm 1.4
Rebounds/Gm 3.7	Rebounds/Gm 4.7	Rebounds/Gm 6.3	Rebounds/Gm 3.6	Rebounds/Gm 2.6
Assists/Gm 5.6	Assists/Gm 0.8	Assists/Gm 3.0	Assists/Gm 0.4	Assists/Gm 0.1
Steals/Gm 3.0	Steals/Gm 1.1	Steals/Gm 1.3	Steals/Gm 0.3	Steals/Gm 0.2

FIUSports.com | @FIUHoops

# FIUGAMENOTES

## QUICK FACTS

### The University

Name of School	FIU
City/Zip Code	Miami, Fla. 33199
Founded/Opened	1965/1972
Enrollment	56,000
Nickname	Panthers
Arena	Lime Court at FIU Arena
Capacity	5,000
Affiliation	NCAA Division I
Conference	Conference USA
President	Dr. Mark B. Rosenberg
Faculty Representative	Dr. Pete E.C. Markowitz
Exec. Dir. of Sports & Entertainment	Pete Garcia
Senior Woman Administrator	Julie Berg
Ticket Office Phone	305-FIU-GAME (348-4263)

### Basketball History

First Year	1981-82
All-Time Record*	406-630 (37th year)
Actual On-Court Record	421-614
All-Time C-USA Record	30-51 (fifth season)
All-Time Sun Belt Record**	71-162/.307 ('98-'99 - '12-'13)
Actual On-Court Sun Belt	80-160/.333
All-Time TAAC Record	58-48/.547 ('91-'92 - '97-'98)
All-Time Post-Season	18-22 (14-20)***
C-USA Tournament	1-2
Sun Belt Tournament	9-14 (6-14)***
TAAC Tournament	8-5
TAAC Champions	1995
NCAA Tournament	0-1
Years in NCAA Tourn./Last	1/1995
Last NCAA opponent	UCLA
Result	Lost, 92-56, NCAA First Round
Post-Season NIT	N/A
All-Time Division I Record	325-499/.394 (292-499/.369)*
All-Time Division II Record	84-77/.522 ('81-'82 - '86-'87)

\* Vacated 32 wins from 2002-03 to 2005-06 due to NCAA sanctions.

\*\* Vacated nine conference wins from 2003-04 to 2005-06 due to NCAA sanctions.

\*\*\* Vacated three conference tourney wins due to NCAA sanctions.

### Coaching Staff

Head Coach	Anthony Evans
Alma Mater, Year	St. Thomas Aquinas '94
Record at FIU (Years)	62-89 (fifth season)
Career Record	161-183 (11th season)
C-USA Record	30-51 (fifth season)
Assistant Coaches	Mike Gillian Spencer Wright Jarrett Lockhart
Director of Basketball Operations	Mike Oliva
Assist. Director of Basketball Operations	Josh Padilla
Assist Strength & Conditioning	Thomas Carroll
Certified Athletic Trainer	Ben McGrath

### Athletic Media Relations

Men's Basketball SID	Michael Hogan
Office Phone	(305) 348-1496
Cell Phone	(813) 469-0616
E-mail	mihogan@fiu.edu
SID Fax	(305) 348-2963
Press Row Phone	(305) 348-3702
Web Site	FIUSports.com
Mailing Address	FIU-Modesto A. Maidique Campus 11200 SW 8 St. FIU Arena, Room 211 Miami, Fla. 33199

## HEAD COACH ANTHONY EVANS



- **Head Coach • St. Thomas Aquinas (N.Y.) (1994)**
- **161-183 Overall (11th Season) • 62-89 at FIU (Fifth Season)**
- **Family • Wife, Kisha; Son, Anthony**
- **Date of Birth • March 25, 1970 in Brooklyn, N.Y.**

- Named the eighth head basketball coach at FIU on April 16, 2013.
- Picked up his first win as the head coach at FIU with a 66-58 victory over Kennesaw State on Nov. 10, 2013. The win also marked the 100th-career victory for Evans.
- During the 2015-16 season, Evans continued to watch over the development of All-Conference USA second team member - and NABC All-District honoree - Adrian Diaz, one of the top defenders in C-USA. Diaz would become the all-time leader in blocked shots at FIU during his senior campaign. In addition, junior college transfer, Donte McGill rose to be one of the top offensive players in the league averaging 16.1 points-per-game, good enough for eighth in C-USA.
- During the 2014-15 campaign, Evans saw two of his players earn All-Conference USA honors. Dennis Mavin earned second team honors while Adrian Diaz was named to the All-C-USA Defensive Team. Diaz finished the year as the league leader in blocked shots per game (3.0 bpg), and was sixth in NCAA Division I in total blocked shots (99) and seventh in blocked shots per game.
- In his first season at the helm, led FIU to a 15-win season. FIU picked up a big 72-61 victory over cross-state rival and 2012 Sweet Sixteen squad Florida Gulf Coast on Dec. 7 at FIU Arena. FIU earned seven Conference USA wins in its inaugural season in the league, including two victories over rival Florida Atlantic.
- Coached Tymell Murphy to a Second-Team All-C-USA honor for his play during the 2013-14 season. Murphy finished the year averaging 16.6 points-per-game (No. 4 in the conference) on 58.6 percent shooting from the floor (No. 4 in the conference; No. 18 nationally).
- During his time with the Spartans, Evans amassed a 99-94 record, including back-to-back, 20-win seasons (26-10 in 2011-12 & 21-12 in 2012-13).
- During the 2012-13 season, led Norfolk State to an undefeated Mid-Eastern Athletic Conference regular season mark (16-0) en route to being named the MEAC Coach of the Year and the team's second-straight post-season berth with an automatic bid to the 2013 National Invitation Tournament (NIT).
- Was finalist for the Ben Jobe Award for the 2012-13 campaign, presented to the top minority coach in Division I basketball. He was also named a finalist for the Hugh Durham Award, presented to the top mid-major coach in Division I, and the Jim Phelan Award, presented to the top Division I coach.
- In 2011-12, took the Spartans to new heights with the program's first-ever Mid-Eastern Athletic Conference (MEAC) title and perhaps the biggest upset in NCAA Tournament history. In the 2012 NCAA Tournament, the Evans-led Spartans knocked off the No. 2 seed Missouri Tigers, 86-84, becoming the fifth No. 15 seed (at the time) to defeat a No. 2 seed.



Click to view Anthony Evans' complete bio at FIUSports.com

### Anthony Evans Career Coaching Record

Year	School	Over.	Conf.	Postseason
2007-08	Norfolk State (MEAC)	16-15	11-5	
2008-09	Norfolk State (MEAC)	13-18	9-7	
2009-10	Norfolk State (MEAC)	11-19	9-7	
2010-11	Norfolk State (MEAC)	12-20	8-8	
2011-12	Norfolk State (MEAC)	26-10	13-3	NCAA 2nd Rd.
2012-13	Norfolk State (MEAC)	21-12	16-0	NIT 1st Rd.
2013-14	FIU (C-USA)	15-16	7-9	
2014-15	FIU (C-USA)	16-17	8-10	
2015-16	FIU (C-USA)	13-19	7-11	
2016-17	FIU (C-USA)	7-24	3-15	
2017-18	FIU (C-USA)	11-13	5-6	
<b>Totals</b>		<b>161-183</b>	<b>96-81</b>	



## THE PANTHERS AT A GLANCE

No.	Name	Ppg.	Rpg.	App.	Notable
0	Josh Stamps	10.7	3.0	1.3	Had 8 pts vs. LA Tech in his first game back after knee surgery; Missed 20-straight games
1	Isaiah Banks	2.4	1.3	0.4	Had a career-high 17 pts, 5 rbs vs. Elon; 6-10 FG, 4-6 3 pt FG; 10 pts vs. FNU
2	Cordell Veira	1.3	1.1	1.0	1st collegiate start vs. CSP, career-high 9 pts, 4 asts; Scored 6 pts, 3 rbs against Elon
3	Trejon Jacob	14.8	4.7	0.8	Career-high 38 pts vs. FGCU; 26 pts, 6 rbs vs. USA; 22 pts, 8 rbs at Rice
4	Brian Beard, Jr.	16.4	3.7	5.6	Career-high 28 pts, 6 asts, 6 stls vs. USF; 24 pts, 7 asts, 6 rbs vs. FGCU; 21.5 pts last 4G
5	Eric Lockett	14.2	6.3	3.0	Career-high 30 pts vs. CHA; 26 pts, 11 rbs at UNT; 50%+ FG in last 9/18G
10	Hassan Hussein	6.2	3.6	0.4	Career-high 19 pts, 9 rbs at UTEP; 18 pts at UNF; 13 pts at USF
20	Willy Nunez, Jr.	12.7	2.3	0.8	Career-high 19 pts vs. FNU; 18 pts vs. JMU; Out for season after foot surgery
21	Kasper Christiansen	2.1	0.5	0.1	Had a career-high 11 pts, 2 rbs, 2 stls vs. UAB; 3 pts at UTEP
22	Elhadji Dieng	1.2	2.1	0.1	Career-high 7 pts, 5 rbs vs. Stetson; 4 pts at UTSA; Career-high 8 rbs vs. FAU
23	Ronald Whitaker	2.1	1.6	0.3	Career-high 9 pts in 13 MP vs. CSP; Tied career-high with 5 rbs vs. Hartford
31	Michael Douglas	6.4	3.6	0.3	Career-high 19 pts, 10 rbs at UTEP; 16 pts, 7 rbs vs. CHA; 12.5 pts, 5.0 rbs in last 2G
32	Jay Harvey	1.4	2.6	0.1	Career-high 4 pts, 5 rbs vs. MT; 4 pts, 3 rbs vs. FAU; Had 2 pts, 4 rbs, 1 blk vs. USC
34	Osasumwen Osaghae	2.8	3.4	0.1	Career-high 10 pts, 7 rbs, 5 blks at UTSA; 10 pts, 4 rbs vs. LA Tech

# FIUGAMENOTES

## QUICK HITS

■ Beard, Jr. leads the Panthers in scoring, averaging 16.4 points-per-game ... He leads four players in double figures in the scoring column for FIU, along with Trejon Jacob (14.8 ppg) and Eric Lockett (14.2 ppg) who are second and third, respectively ... Josh Stamps rounds out the double-digit scorers with a 10.7 point-per-game average.

■ Beard, Jr. was named the C-USA Player of the Week after averaging 21.0 points, 8.5 assists, 4.5 rebounds, and 3.5 steals last week against Southern Miss, and Louisiana Tech.

■ Beard, Jr. is still among the nation's leaders in steals-per-game, averaging 3.0 per-outing, which is good enough for fourth in the nation (through Feb. 5).

## FOR TICKET INFO ...

■ For ticket information, contact the Marshall athletic ticket office at 800-The-Herd (843-4373).

## UP NEXT FOR FIU

■ Following Thursday's game, FIU travels to Bowling Green, Kentucky, to face WKU on Feb. 10 at 7 p.m. ET.

## THE MATCHUP

### SCOUTING MARSHALL

■ Marshall comes into its game with FIU with a 15-8 record and a 6-4 mark in Conference USA following its 74-65 win at UTEP on Feb. 3 ... The win over the Miners snapped a two-game skid for the Thundering Herd ... Marshall is currently in a tie for fourth - with North Texas - in the C-USA standings.

■ Jon Elmore is one of two players on the Marshall roster that is averaging better than 20 points-per-game on the year ... Elmore is netting 22.0 points-per-game, while C.J. Burkes is dropping in 21.2 points-per-outing ... Ajdin Penava is grabbing a team-best 8.7 rebounds-per-contest.

### THE SERIES AGAINST THE THUNDERING HERD

■ Marshall leads the all-time series against FIU, 5-1, and 4-1 with both schools as members of Conference USA.

■ Their has been one overtime game between FIU and Marshall with that coming on Jan. 15, 2015 with the Panthers coming out on top, 66-62.

## TALE OF THE TAPE

### The Marshall Series

Series Record	Marshall leads 5-1
FIU at home	Series ties 1-1
FIU at Marshall	Marshall leads 4-0
FIU at neutral site	0-0
First meeting	Nov. 29, 2010 (L, 88-79)
Last meeting	Dec. 31, 2017 (L, 90-74)
Last FIU win	Feb. 15, 2015 (66-62, ot)
Last Marshall win	Dec. 31, 2017 (90-74)
Current streak	Marshall three wins

### Statistical Comparison

FIU		MU
11-13	Overall Record	15-8
42.7	Field Goal%	46.3
33.2	3-Pt. Field Goal%	34.7
59.0	Free Throw%	76.5
42.8	Oppt. Field Goal%	45.1
33.5	Oppt. 3-Pt. Field Goal%	36.9
66.6	Oppt. Free Throw%	67.6
35.9	Rebounding Avg.	36.0
-4.4	Rebounding Margin	-5.3
11.8	Assists/Gm.	17.3
10.7	Turnovers/Gm.	13.7
3.5	Blocks/Gm.	6.1
7.7	Steals/Gm.	7.4
70.9	Points/Gm.	85.3
70.0	Points Allowed/Gm.	80.7

### FIU Career Stats vs. Marshall

No.	Name	G	Ppg	Rpg	App
0	Stamps	0	0.0	0.0	0.0
1	Banks	0	0.0	0.0	0.0
2	Veira	0	0.0	0.0	0.0
3	Jacob	0	0.0	0.0	0.0
4	Beard Jr.	0	0.0	0.0	0.0
5	Lockett	1	6.0	2.0	4.0
10	Hussein	2	4.0	1.0	0.0
20	Nunez Jr.	0	0.0	0.0	0.0
21	Christiansen	0	0.0	0.0	0.0
22	Dieng	0	0.0	0.0	0.0
23	Whitaker	1	1.0	2.0	0.0
31	Douglas	2	2.0	1.0	0.5
32	Harvey	0	0.0	0.0	0.0
34	Osaghae	0	0.0	0.0	0.0

### Panthers' Career Starts

No.	Name	13-14	14-15	15-16	16-17	17-18	Tot	GP
0	Stamps	-	-	-	-	2	2	3
1	Banks	-	-	-	-	-	-	16
2	Veira	-	-	-	-	1	1	22
3	Jacob	-	-	-	-	22	22	24
4	Beard Jr.	-	-	-	-	23	23	23
5	Lockett	-	-	-	13	24	37	59*
10	Hussein	-	1	0	1	24	25	61
20	Nunez Jr.	-	-	-	-	-	-	6
21	Christiansen	-	-	-	-	-	-	8
22	Dieng	-	-	-	-	19	19	20
23	Whitaker	-	-	-	0	-	0	32
31	Douglas	-	-	0	2	-	2	79
32	Harvey	-	-	-	0	5	5	22
34	Osaghae	-	-	-	0	-	0	23

\* Includes games played at a previous Division I school

### FIU Streaks/Records

2017-18 Overall Record	11-13
FIU at home	8-7
FIU on the road	2-5
Neutral Site	1-1
Won/Loss Streak	Won two games
2016-17 Overall Record	7-24
2016-17 after 25 games	6-19
2016-17 after 26 games	6-20
2016-17 after 27 games	6-21

## 2016-17 @ FIUHOOPS ROSTER

No.	Name	P	Ht.	Wt.	Yr.	Hometown/Previous School/High School
0	Josh Stamps	G	6-5	180	Jr.	Chicago, Ill./Trinity Valley C.C./Curie Metropolitan H.S.
1	Isaiah Banks	G	6-5	180	Fr.	Conyers, Ga./Heritage H.S.
2	Cordell Veira	G	6-4	190	Fr.	Etobicoke, Ontario, Canada/John Polanyi Coll. Inst. (Toronto Basketball Acad.)
3	Trejon Jacob	G	6-5	175	So.	Raleigh, N.C./Seminole State College/Millbrook H.S.
4	Brian Beard Jr.	G	5-10	175	Jr.	Rancho Cucamonga, Calif./ Chaffey College/Rancho Cucamonga H.S.
5	Eric Lockett	G	6-5	200	Jr.	Warner Robins, Ga./Chipola CC/George Mason/Whitefield Academy
10	Hassan Hussein	F	6-9	225	R-Jr.	Lorton, Va./Mt. Zion Prep
20	Willy Nunez Jr.	G	6-6	185	Jr.	Orlando, Fla./Indian River State College/Oak Ridge H.S.
21	Kasper Christiansen	F	6-10	210	Fr.	Frederiksberg, Denmark/Massanutten Military Academy (Va.)
22	Elhadji Dieng	C	6-11	245	Jr.	Mbour, Senegal/Sheridan College/New Mexico JC/Canarias Basketball Acad.
23	Ronald Whitaker	G/F	6-7	205	Sr.	Washington, D.C./SW Tennessee CC/Gulf Coast CC/Riverdale Baptist
31	Michael Douglas	F	6-5	210	Jr.	Sachse, Texas/Sachse
32	Jay Harvey	F	6-9	255	R-Jr.	Chicago, Ill./Shawnee CC/TF North
34	Osasumwen Osaghae	F	6-7	250	So.	Miami, Fla./Robert Morgan H.S. (Southridge Senior H.S.)

**Head Coach:** Anthony Evans (St. Thomas Aquinas '94) - Fifth Season

**Assistant Coach:** Mike Gillian (North Adams State '89) - Fifth Season

**Assistant Coach:** Spencer Wright (Oklahoma Baptist '95) - Third Season

**Assistant Coach:** Jarrett Lockhart (Pittsburgh '00) - First Season

**Director of Basketball Operations:** Mike Oliva (FIU '12, '14)

**Asstant Director Of Basketball Operations:** Mike Oliva (FIU '15)

**Assistant Strength & Conditioning Coach:** Thomas Carroll (Miami '05)

**Certified Athletic Trainer:** Ben McGrath (Capitol '10, UConn '12)

### Pro-Nun-Sce-A-Shuns

Isaiah Banks	I-ZAY-uh
Elhadji Dieng	EI-HAH-gee Dang
Hassan Hussein	HAH-sahn WHO-sane
Trejon Jacob	TRAY-john
Eric Lockett	LOCK-it
Willy Nunez	Noon-YEZ
Osasumwen Osaghae	Oh-SAH-Soo
	Oh-SAH-Guy
Cordell Veira	Vee-AIR-uh

## @ FIUHOOPS WEEKLY MEDIA PLANNER

MON. 5	TUE. 6	WED. 7	THURS. 8	FRI. 9	SAT. 10	SUN. 11
Practice - Arena 4:30-8 p.m.	Practice - Arena 4:30-8 p.m.	Travel Practice - TBA	FIU at Marshall 8 p.m.	Travel Practice - TBA	FIU at WKU 7 p.m.	Off
MON. 12	TUE. 13	WED. 14	THURS. 15	FRI. 16	SAT. 17	SUN. 18
Practice - Arena 4:30-8 p.m.	Practice - Arena 4:30-8 p.m.	Practice - Arena 4:30-8 p.m.	Practice - Arena 4:30-8 p.m.	Travel Practice - TBA	FIU at Florida Atlantic 2 p.m.	Off



# FIUGAMENOTES

## FIU WHEN ...

Leading at halftime	9-4
Trailing at halftime	2-8
Tied at halftime	0-1
Overtime	0-4
FIU shoots 50% or better from field	2-0
FIU shoots 40-49% from field	7-8
FIU shoots under 40% from field	2-5
Opp. shoots 50% or better from field	0-3
Opp. shoots 40-49% from field	5-9
Opp. shoots under 40% from field	6-1
FIU outrebounds opponent	2-5
Opp. outrebounds FIU	8-8
Tied in rebounds	1-0
FIU records 10 or more steals	4-4
FIU records 15 or more assists	3-0
FIU commits less than 15 turnovers	11-9
FIU commits 15 or more turnovers	0-4
FIU commits less turnovers than opp.	11-9
FIU commits more turnovers than opp.	0-3
FIU shoots 70% or better from the line	3-2
FIU shoots under 70% from the line	8-11
FIU scores 59 points or less	1-2
FIU scores between 60-69 points	1-8
FIU scores between 70-79 points	7-1
FIU scores between 80-89 points	1-2
FIU scores between 90-99 points	1-0
FIU scores more than 100 points	0-0
Two or less Panthers score in double figures	2-3
Three Panthers score in double figures	3-6
Four or more Panthers score in double figures	6-4
FIU plays at Ocean Bank Convocation Center/Barry	8-7
FIU plays on the road	2-5
FIU plays at a neutral site	1-1
Playing in November	3-4
Playing in December	4-3
Playing in January	2-6
Playing in February	2-0
Playing in March	0-0
Playing on Saturday	4-5
Playing on Sunday	1-1
Playing on Monday	1-1
Playing on Tuesday	1-0
Playing on Wednesday	1-1
Playing on Thursday	2-3
Playing on Friday	1-2
Playing during the afternoon	1-1
Playing during the evening	10-12
On television	0-1
In-season tournament/classic games	1-2
Postseason tournament games	0-0
Games decided by three points or less	4-2
Games decided by four to 10 points	2-8
Games decided by 11-20 points	3-3
Games decided by more than 20 points	2-0
Wearing white uniforms	4-3
Wearing blue uniforms	2-5
Wearing gold uniforms	5-7

## SCORING MARGINS

Points: Margin of victory

1	2	3	4	5	6	7	8	9	10+
1	0	3	0	0	1	0	0	0	6

Points: Margin of defeat

1	2	3	4	5	6	7	8	9	10+
0	2	0	1	1	1	1	1	2	4

FIU all-time against Marshall:

Nov. 29, 2010	A	L, 79-88
Jan. 30, 2014	A	L, 60-68 (C-USA)
Jan. 15, 2015	H	W, 66-62 (ot) (C-USA)
Feb. 16, 2015	A	L, 69-87 (C-USA)
Jan. 9, 2016	A	L, 99-81 (C-USA)
Dec. 31, 2016	H	L, 94-70 (C-USA)

## LAST TIME OUT AGAINST MARSHALL

■ The Panthers are coming off a 94-70 loss to Marshall on Dec. 31, 2016, in the Conference USA opener for both schools ... FIU placed three players in double figures led by Donte McGill and Elmo Stephen who each scored 16 points apiece in the loss ... Michael Kessens netted 14 points and grabbed a game-high nine rebounds, falling one board shy of his 20th career double-double.

■ The loss to Marshall snapped a four-game winning streak for the Panthers in conference openers dating back to the 2012-13 season, and is the first loss (3-1) for Head Coach Anthony Evans in league lid-lifters in his four years at FIU ... The Panthers are now 11-15 all-time in conference openers.

■ FIU dished out 15 assists against Marshall leading to 25 made field goals ... Those 15 dimes are the second most this season, and come off its season-high of 17 assists against North Florida on Dec. 21.

## SCOUTING WKU

■ WKU comes into this weeks games with a 16-7 record and a, 8-2 record in Conference USA ... WKU is currently tied for second in Conference USA with Old Dominion ... Despite losing its last game at UTSA on Feb. 3, 74-63, the Hilltoppers have won nine of their last 11 games.

■ Darius Thompson leads WKU in scoring, averaging 14.4 points-per-game, while Justin Thompson is second on the team, netting 14.0 points-per-outing and a team-high 9.6 rebounds-per-game.

## THE SERIES AGAINST THE HILLTOPPERS

■ WKU holds a commanding 33-6 lead in the all-time series ... FIU, however, had one win vacated (Feb. 26, 2005, 79-77) due to NCAA sanctions.

■ The Panthers have lost five of their last seven games, against the Hilltoppers, and 13 of their last 16 ... The Blue and Gold last handed WKU a 75-72 loss on Jan. 7, 2016, in Bowling Green, Kentucky ... Prior to the 2015-16 season, FIU's last win was an 87-82 victory on Feb. 16, 2013 at FIU Arena.

FIU all-time against WKU:

Jan. 12, 1999	H	L, 66-71
Feb. 2, 1999	A	W, 57-53
Jan. 8, 2000	H	W, 93-63
Feb. 12, 2000	A	L, 65-73

March 5, 2000	N	L, 60-79
Jan. 27, 2001	H	L, 46-55
Feb. 15, 2001	A	L, 49-69
March 3, 2001	N	L, 51-68
Jan. 2, 2002	H	L, 54-65
Jan. 31, 2002	A	L, 64-66
Jan. 30, 2003	A	L, 43-63
Feb. 19, 2003	H	L, 58-71
March 8, 2003	A	L, 60-71
Jan. 31, 2004	H	L, 42-55
Feb. 28, 2004	A	L, 43-74
Feb. 7, 2005	A	L, 67-83
Feb. 26, 2005	H	W, 79-77 (Vacated)
Jan. 31, 2006	H	L, 61-66
Feb. 25, 2006	A	L, 65-80
Jan. 11, 2007	H	L, 74-86
Feb. 4, 2007	H	L, 64-82
Jan. 12, 2008	A	L, 60-76
Feb. 27, 2008	H	L, 54-69
Jan. 8, 2009	H	W, 81-79
Feb. 21, 2009	A	L, 66-79
March 8, 2009	N	L, 48-66
Jan. 16, 2010	A	L, 64-81
Feb. 27, 2010	H	L, 61-88
Jan. 27, 2011	H	L, 78-81
Feb. 24, 2011	A	L, 73-80
Dec. 31, 2011	A	W, 81-63
Jan. 28, 2012	H	L, 51-61
March 3, 2012	N	L, 63-67
Dec. 27, 2012	A	L, 63-76
Feb. 16, 2013	H	W, 87-82
March 11, 2013	N	L, 63-65
Jan. 17, 2015	H	L, 58-65 (C-USA)
Feb. 28, 2015	A	L, 61-77 (C-USA)
Jan. 7, 2016	A	W, 75-72 (C-USA)
Jan. 2, 2017	H	L, 69-66 (C-USA)

## LAST TIME OUT AGAINST WKU

■ FIU suffered a tough 69-66 loss to WKU on Jan. 2, in Miami ... Donte McGill poured in a game-high 26 points and Michael Kessens netted 17 points in the loss ... McGill and Kessens had 14 and 12 points apiece, respectively, in the second half ... Kessens also grabbed a game-high eight rebounds in the loss, two rebounds shy of recording his 20th career double-double.

■ The Panthers' three-point margin of defeat against the Hilltoppers marked the fifth loss this season by five points or less, and seventh of seven points or less ... In addition, dating back to last season, FIU has dropped 16 of 30 games by six points or less.

■ FIU's 82.4 percent (14-of-17) mark from the free-throw line against WKU marks the fifth time this year that the Panthers have shot 80 percent or better from the charity stripe.

## @FIUHOOPS STARTING LINEUPS (W-L)

Forward	Forward	Forward/Guard	Guard	Guard	W-L
Hussein	Dieng	Stamps	Beard, Jr.	Lockett	1-1
Hussein	Dieng	Jacob	Beard, Jr.	Lockett	5-11
Hussein	Dieng	Jacob	Veira	Lockett	1-0
Hussein	Harvey	Jacob	Beard, Jr.	Lockett	4-1

# FIUGAMENOTES

## LAST TIME OUT

■ Brian Beard, Jr. drained two three-point shots in the final three seconds - scoring the final six points of the game - to lead the FIU men's basketball team to a thrilling 71-68 win over Louisiana Tech at the Ocean Bank Convocation Center on Feb. 3 ... The victory, FIU's second-straight, gives the Panthers' back-to-back C-USA wins for the first time since the 2015-16 season.

■ Beard, Jr. finished with a game-high 19 points and 10 assists for his first career double-double. Eric Lockett chipped in with 15 points, while Trejon Jacob and Michael Douglas added 13 points and 10 points, respectively, in the win.

■ With FIU leading by one, 65-64 and 21 seconds left in the game, Louisiana Tech's Jy'lan Washington hit two free throws to give the Bulldogs the one-point advantage ... On the Panthers' next possession Beard, Jr., who struggled from the field most of the night, missed a jumper with 11 seconds left on the clock ... LA Tech's Oliver Powell got the rebound and was fouled, sending him to the line where he proceeded to hit his two offerings from the charity stripe, and seemingly put the Bulldogs on top for good, 68-65 ... But Beard, Jr. redeemed himself and took the inbounds pass, driving the length of the court where he calmly hit a fade-away trey from the top right corner of the arc to tie the game at 68-all with three seconds left ... The Panthers got the ball back when Washington received the inbounds pass and stepped out of

bounds at mid court with 2.5 seconds left, leading to Beard, Jr.'s buzzer-beating heroics.

## BRIAN BEARD, JR. TABBED C-USA POW

■ Brian Beard, Jr. was named the Conference USA Player of the Week by the league office and CollegeSportsMadness.com for the week ending, Feb. 4, after averaging 21.0 points, 8.5 assists, 4.5 rebounds, and 3.5 steals against against Southern Miss, and Louisiana Tech ... It was Beard, Jr.'s first honor and FIU's first weekly C-USA honor since Adrian Diaz was tabbed on Jan. 4, 2015 ... Diaz won the award three times during the 2015-16 campaign.

## LEARNING ON THE JOB

■ With only six players returning from last year's roster (including Jay Harvey who missed the season with a foot injury), the Panthers return just 23.8 percent of the minutes played during the 2016-17 campaign ... Eric Lockett (795), Hassan Hussein (230), Michael Douglas (355), Ronald Whitaker (122) and Osasumwen Osaghae (12) accounted for 1,514 of FIU's 6,350 minutes played last season.

## FILLING THE VOID

■ The Panthers lost quite a bit of production from last season, both in the scoring column and on the boards ... FIU lost 83.6 percent (1821-of-2178) of its scoring from last season, and 72 percent (758-of-1052) of its rebounding from last season.

## C-USA STANDINGS

(through February 3, 2018)

	C-USA	Pct.	Over.	Pct.
Middle Tennessee	10-1	.909	18-5	.783
Old Dominion	8-2	.800	17-5	.773
WKU	8-2	.800	16-7	.696
Marshall	6-4	.600	15-8	.652
North Texas	6-4	.600	13-10	.565
UAB	6-5	.545	15-9	.625
UTSA	6-5	.545	13-11	.542
Louisiana Tech	5-6	.455	14-10	.583
Southern Miss	5-6	.455	12-12	.500
FIU	5-6	.455	11-13	.458
Florida Atlantic	4-7	.364	10-13	.435
Rice	2-8	.200	5-18	.217
UTEP	2-9	.182	7-16	.304
Charlotte	1-9	.100	5-16	.238

## PRESEASON POLL

1. Middle Tennessee (8)	8. Charlotte
2. UAB (4)	9. UTSA
3. Louisiana Tech (2)	10. Southern Miss
4. Old Dominion	11. North Texas
5. UTEP	12. Florida Atlantic
6. WKU	13. Rice
7. Marshall	14. FIU

## C-USA SCHEDULE

### February 8

Rice at Middle Tennessee	7:30 p.m.
Charlotte at Louisiana Tech	8 p.m.
Old Dominion at Southern Miss	8 p.m.
North Texas at UAB	8 p.m.
FIU at Marshall	8 p.m.
Florida Atlantic at WKU	8:30 p.m.

### February 10

Charlotte at Southern Miss	5:30 p.m.
North Texas at Middle Tennessee	6 p.m.
Old Dominion at Louisiana Tech	7 p.m.
Florida Atlantic at Marshall	7 p.m.
FIU at WKU	7 p.m.
Rice at UAB	8 p.m.
UTSA at UTEP	9 p.m.

### February 15

UTEP at Charlotte	7 p.m.
Marshall at Rice	8 p.m.
Middle Tennessee at Southern Miss	8 p.m.
UAB at Louisiana Tech	9 p.m.
UTSA at Old Dominion	8 p.m.
WKU at North Texas	9 p.m.

### February 17

FIU at Florida Atlantic	2 p.m.
UAB at Southern Miss	5 p.m.
Marshall at North Texas	6 p.m.
Middle Tennessee at Louisiana Tech	7 p.m.
WKU at Rice	7 p.m.
UTEP at Old Dominion	7 p.m.
UTSA at Charlotte	7 p.m.

All times are Eastern

## THE LAST TIME FIU ...

Beat a Top 25 Team	Never
Beat a Top 10 Team	Never
Beat a Top 5 Team	Never
Beat a C-USA Team by +20	3/02/14 vs Tulane (73-47)
Won in overtime	2/12/15 at Southern Miss (73-71)
Lost in overtime	1/27/18 at North Texas (69-67, ot)
Played double overtime	1/12/16 at UTEP (L, 88-87, 2ot)
Played triple overtime	11/17/17 vs. Elon (95-87, 3ot)
Came from +10 down to win	12/19/17 vs. FGCU (91-88, -11)
Won non-conf road/neut game	12/11/17 at USF (65-53)
Won C-USA road game	1/11/18 at UTSA (79-76)
Lost at home	1/18/18 vs. Old Dominion (64-54)
Lost non-conf home	12/22/17 vs. Hartford (79-72)
Scored 100+	1/30/05 vs ULAR (118-114) (5ot)
Allowed 100+	1/30/05 vs ULAR (118-114) (5ot)
Scored 90+	12/19/17 vs. FGCU (91-88)
Allowed 90+	11/17/17 vs. Elon (95-87, 3ot)
Scored 80+	12/13/17 at North Florida (L, 87-85)
Scored 80+ in C-USA	2/4/17 at Charlotte (L, 95-80)
Scored under 50	2/14/15 at LA Tech (42-75)
Scored under 40	1/16/14 vs ODU (36-52)
Scored 60+ in a half	Never
Scored 50+ in a half	2/11/17 vs. North Texas (52)
Bench scored 50+ points	Never
OPP scored 45 or less	12/29/15 vs. FAMU (65-45)
Consecutive OPP below 45	Never
OPP scored 40 or less	11/13/15 vs. Trinity Baptist (39)
Consecutive OPP below 40	Never
OPP scored 10 or less in a half	Never
OPP shot below 30%	11/13/15 vs. Florida Memorial (26.2%) (17-65)
Shot 60%+ FG	1/21/17 vs. UAB (65.3%) (32-49)
Shot 60%+ FG in C-USA	1/21/17 vs. UAB (65.3%) (32-49)
Shot 50%+ FG in C-USA	2/18/16 at North Texas (51.8%) (29-56)
OPP shot 60%+	12/22/17 vs. Hartford (62.0%) (31-50)
Shot 70%+ in a half	1/21/17 vs. UAB (75.0%) (18-24)

Shot under 30%	2/14/15 at Louisiana Tech (27.8%)
Shot 60%+ from 3PT	1/21/17 vs. UAB (75.0%) (6-8)
Shot 50%+ from 3PT	2/3/18 vs. Louisiana Tech (50.0%) (9-17)
Shot 95%+ from FT	Never
Shot 85%+ from FT	2/19/17 vs. Rice (88.2%) (15-17)
Shot 50% or less from FT	1/6/18 vs. UAB (50.0%) (11-22)
50+ rebounds	11/17/17 vs. Elon (53)
45+ rebounds	2/27/16 vs. Florida Atlantic (46)
20+ offensive rebounds	Never
20 or less rebounds	Never
OPP less than 20 rebounds	Never
15+ steals	2/11/17 vs. North Texas (17)
10+ steals	1/18/18 vs. Old Dominion (10)
30+ assists	Never
20+ assists	12/19/17 vs. FGCU (10)
5 or less turnovers	1/13/18 at UTEP (5)
20+ turnovers	12/4/16 at South Carolina (23)
OPP 25+ turnovers	11/12/2017 vs. Florida Memorial (25)
Player 40+ points	Never
Player 35+ points	12/19/17 vs. FGCU (Trejon Jacob, 38)
Player 30+ points	1/20/18 vs Charlotte (Eric Lockett, 30)
3 players 20+ points	Never
2 players 20+ points	1/27/18 at North Texas (Eric Lockett 26; Brian Beard, Jr. 22)
6+ players 10+ points	1/12/17 at UTEP (6)
5+ players 10+ points	1/11/18 at UTSA (5)
10 players 10+ minutes	11/29/12 vs Arkansas State
Player 20+ rebounds	11/30/16 at Elon (Mike Kessens) (23)
Player 15+ rebounds	11/18/16 at South Alabama (Mike Kessens, 17)
Player 10+ assists	3/4/17 at UAB (Eric Nottage, 12)
Player 5+ steals	12/30/17 vs. Florida Atlantic (Brian Beard, Jr.) (6)
Player 5+ blocks	1/25/18 at Rice (Osasumwen Osaghae) (5)
Player Triple-Double	3/7/15 vs UAB (Adrian Diaz) (14 pts., 12, rbs, 13, blks.)

# FIUGAMENOTES

## FIU ALL-TIME IN OT

- Overall Record: 24-43
- Home: 11-16 (FIU Arena: 9-14)
- Away: 9-20, Neutral: 4-6

Date	W/L	Opponent
Nov. 20, 1981	L	at Augusta 67, FIU 66 (2ot)
Jan. 18, 1982	W	FIU 81, at Florida Memorial 77
Feb. 18, 1982	W	at FIU 81, Florida Tech 73
Jan. 15, 1983	L	at Florida Memorial 114, FIU 107
Dec. 18, 1984	L	Fla. Southern 87, at FIU 84 (2ot)
Dec. 23, 1985	L	Cheyney 54, at FIU 53
Jan. 21, 1986	W	at FIU 79, St. Thomas 78
Dec. 18, 1986	W	at FIU 94, Dartmouth 89
Jan. 16, 1987	W	at FIU 95, UMES 93 (2ot)
Jan. 9, 1989	L	Arkansas State 88, at FIU 77
Feb. 7, 1989	W	FIU 105, at UCF 103 (2ot)
Feb. 25, 1989	L	at Nicholls State 91, FIU 81
Dec. 30, 1991	L	at Louisiana 104, FIU 93 (2ot)
Jan. 23, 1992	L	at SE Louisiana 81, FIU 79
Feb. 8, 1992	W	FIU 68, at Stetson 65
Jan. 14, 1993	W	FIU 69, at Georgia State 68
Feb. 20, 1993	L	at Centenary 84, FIU 81
March 3, 1994	L	Centenary 69, FIU 67
Dec. 10, 1994	L	VCU 76, at FIU 67
Jan. 21, 1995	L	Mercer 86, at FIU 76
March 3, 1995	W	FIU 65, SE La. 64
Feb. 5, 1996	W	at FIU 90, Jacksonville State 88
Feb. 29, 1996	W	FIU 58, Samford 55
Dec. 17, 1998	L	at Illinois-Chicago 78, FIU 70
Feb. 6, 1999	W	at FIU 73, Louisiana Tech 65
Nov. 20, 1999	L	Northern Illinois 98, at FIU 92
Dec. 18, 1999	L	St. Bonaventure 78, FIU 70
Dec. 23, 1999	L	Brigham Young 83, at FIU 75
Dec. 30, 2000	L	at North Texas 70, FIU 68
Jan. 16, 2001	L	at Arkansas State 57, FIU 56
Jan. 10, 2002	W	FIU 79, at North Texas 78
Nov. 26, 2002	W	FIU 68, at Princeton 65
Dec. 28, 2002	L	Duquesne 71, at FIU 68
Jan. 5, 2003	L	North Texas 94, at FIU 91
March 21, 2004	W	at FIU 63, New Orleans 58
Dec. 28, 2004	W	at FIU 74, Ohio 73
Jan. 11, 2005	L	at La Salle 74, FIU 72
Jan. 30, 2005	W	at FIU 118, UALR 114 (5ot)
Nov. 29, 2005	W	at FIU 69, USF 64 (2ot)
Dec. 20, 2005	L	at La Salle 70, FIU 61
Dec. 27, 2005	L	St. Bonaventure 69, FIU 65
Feb. 11, 2006	L	at Arkansas State 85, FIU 84
Feb. 28, 2007	L	at Florida Atlantic 91, FIU 88
Dec. 20, 2008	L	Tennessee-Martin 77, at FIU 76
Feb. 7, 2009	W	at FIU 80, Arkansas State 76
Dec. 20, 2009	W	FIU 80, at North Texas 70
Feb. 11, 2010	L	at South Alabama 69, FIU 65
Jan. 15, 2011	L	at Denver 79, FIU 70
Feb. 3, 2011	W	FIU 81, at Troy 80
Feb. 19, 2011	L	Florida Atlantic 80, at FIU 78
Nov. 14, 2011	W	FIU 79, George Mason
Jan. 14, 2012	L	at Louisiana 87, FIU 81
Feb. 23, 2012	L	Troy 75, FIU 70
Nov. 19, 2013	L	vs. Youngstown State 74, FIU 72
Jan. 2, 2014	L	at Florida A&M 93, FIU 88
Nov. 28, 2014	W	FIU 61, Wright State 59
Jan. 15, 2015	W	FIU 66, Marshall 62
Feb. 12, 2015	W	FIU 73, at Southern Miss 71
Nov. 22, 2015	L	vs. Oral Roberts 76, FIU 70
Dec. 6, 2015	L	vs. FGCU 84, FIU 76
Dec. 19, 2015	L	at Northern Illinois 78, FIU 75 (2ot)
Nov. 18, 2016	L	at South Alabama 69, FIU 64
Nov. 19, 2016	L	vs. Jacksonville 78, FIU 75
Nov. 30, 2016	L	at Elon 84, FIU 81
Jan. 12, 2017	L	at UTEP 88, FIU 87 (2ot)
Feb. 16, 2017	L	at Southern Miss 69, FIU 66
Nov. 12, 2017	L	vs. Stetson 70, FIU 64
Nov. 17, 2017	L	vs. Elon 95, FIU 87 (3ot)
Jan. 4, 2018	L	vs. Middle Tennessee 71, FIU 66
Jan. 27, 2018	L	at North Texas 69, FIU 67

## THE IRONMEN

■ Three players on the FIU roster have put in substantial minutes on the floor for the Panthers this season ... Eric Lockett, (36.9 mpg), Brian Beard, Jr. (35.4 mpg), and Trejon Jacob (34.0 mpg) are all averaging at least 34 minutes-per-game this year ... The trio has played 2,517 of the 4,947 minutes played this year, or 50.9 percent.

■ Lockett's 36.9 minutes-per-contest is currently third in Conference USA (through games of Feb. 3) ... He has played 35 or more minutes in 20 of FIU's 24 games, including 44 minutes in an overtime contest at North Texas ... Lockett logged a career-high 50 minutes in a triple-overtime outing in the next game against Elon on Nov. 17.

*Eric Lockett's 40-plus-minute games during 2017-18:*

50	Nov. 17, 2017	vs. Elon
44	Jan. 27, 2018	at North Texas
43	Nov. 12, 2017	Stetson
43	Jan. 4, 2018	Middle Tennessee
40	Dec. 22, 2017	Hartford
40	Feb. 1, 2018	Southern Miss

■ In his last six games, Lockett is averaging 39.0 minutes-per-game and has logged less than 37 minutes once, with that coming at Rice (36) on Jan 25.

■ Beard, Jr. is eighth in C-USA in minutes played-per-game with 35.4 per-outing ... He has played 40-or-more minutes five times this season.

## Miscellaneous FIU Statistics

### Double Figure Scorers

Brian Beard, Jr.	22
Trejon Jacob	19
Eric Lockett	18
Michael Douglas	7
Hassan Hussein	5
Willy Nunez, Jr.	4
Isaiah Banks	2
Osasumwen Osaghae	2
Josh Stamps	1
Trejon Jacob	1
Kasper Christiansen	1

### Double-Doubles

Eric Lockett	4
Michael Douglas	1
Brian Beard, Jr.	1

### Games Leading (Sharing) Scoring Honors

Trejon Jacob	7 (1)
Eric Lockett	7
Brian Beard, Jr.	5 (2)
Hassan Hussein	2 (1)
Michael Douglas	(2)
Jay Harvey	(1)
Oasumwen Osaghae	(1)

### Games Leading (Sharing) Rebounding Honors

Eric Lockett	9 (1)
Trejon Jacob	4
Hassan Hussein	3
Michael Douglas	2 (1)
Jay Harvey	1
Brian Beard, Jr.	1
Elhadji Dieng	1

*Brian Beard, Jr.'s 40-plus-minute games during 2017-18:*

47	Nov. 17, 2017	vs. Elon
45	Jan. 27, 2018	at North Texas
43	Nov. 12, 2017	Stetson
43	Jan. 4, 2018	Middle Tennessee
40	Feb. 3, 2018	Louisiana Tech

■ Jacob has played 35-or-more minutes in 13 of the Panthers 24 games this season including a career-high 42 minutes against Middle Tennessee on Jan. 4, 41 minutes at North Texas on Jan. 27, 40 minutes against Charlotte on Jan. 20, and Stetson on Nov. 12, 39 at Rice on Jan. 25, and 38 against Concordia-St. Paul on Nov. 19.

## STEALING THE SHOW

■ Through games of Feb. 3, FIU is ranked first in Conference USA in steals-per-game, averaging 7.7 per-outing ... So far in their 24 games, the Panthers have recorded fewer than five steals just three times, coming against James Madison (4) on Dec. 16, at UTEP (1) on Jan. 13, and at Rice (4) on Jan. 25.

■ FIU has posted double-digit steals seven times this season, including a season-high 13 in the season opener against Florida Memorial on Nov. 10.

*FIU's double-digit steal games:*

13	Nov. 10, 2017	vs. Florida Memorial
12	Dec. 2, 2017	vs. South Alabama
10	Jan. 18, 2018	vs. Old Dominion
10	Dec. 30, 2017	vs. Florida Atlantic
10	Dec. 19, 2017	vs. Florida Gulf Coast
10	Dec. 13, 2017	at North Florida
10	Nov. 27, 2017	vs. South Carolina

## FIU's Largest in 2017-18

Lead	31 vs. South Alabama (87-56)
Deficit	24 vs. UAB (52-28)
Margin of victory	29 vs. South Alabama (87-58)
Margin of defeat	17 vs. South Carolina (78-61)
Halftime lead	17, 2X last vs. Charlotte (41-24)
Halftime deficit	12 at UTEP (30-18)
Deficit in win	11 vs. Florida Gulf Coast (56-45)
Halftime deficit in win	3 vs. Florida Gulf Coast (43-40)
Lead in loss	13 vs. Elon (61-48)
Halftime lead in loss	6, at North Texas (35-29)

## FIU: Home, Road & Neutral

Category	Home	Road	Neutral
Record	8-7	2-5	1-1
Field Goal%	43.5	41.1	42.4
3-Pt. Field Goal%	35.9	26.6	34.4
Free Throw%	60.0	56.8	58.1
Oppt. Field Goal%	43.2	41.8	42.4
Oppt. 3-Pt. Field Goal%	33.2	33.3	35.8
Oppt. Free Throw%	63.0	70.8	73.8
Rebounding Avg.	34.7	36.9	41.5
Rebounding Margin	-4.2	-5.4	-2.5
Assists/Gm.	12.2	10.8	13.0
Turnovers/Gm.	11.8	8.6	10.0
Blocks/Gm.	3.3	4.0	2.5
Steals/Gm.	8.5	6.4	6.0
Points/Gm.	70.6	68.4	82.0
Points Allowed/Gm.	68.1	70.9	81.0



# FIUGAMENOTES

■ Two players on the Panthers' roster are ranked among the league leaders in steals so far this season through games of Feb. 1 ... Brian Beard, Jr. leads the team and is tops in Conference USA in steals this season, averaging 3.0 take-aways-per-game ... Eric Lockett is recording 1.4 per-game, tied for 14th in C-USA.

■ Beard, Jr. and Lockett are two of five players in Conference USA tied for second in C-USA in steals with six ... Lockett recorded six against Florida Memorial in the season-opener on Nov. 10, and Beard, Jr. did so on Dec. 11, at USF, and in back-to-back games against Hartford on Dec. 22, and Florida Atlantic on Dec. 30.

*Brian Beard, Jr.'s five-plus steal games:*

6	Dec. 30, 2017	vs. Florida Atlantic
6	Dec. 22, 2017	vs. Hartford
6	Dec. 11, 2017	at USF
5	Feb. 3, 2018	Louisiana Tech
5	Dec. 19, 2017	vs. Florida Gulf Coast
5	Dec. 2, 2017	vs. South Alabama

■ Beard, Jr. has recorded 58 steals in the last 16 games (3.6 spg).

## BEARD, JR. ALSO MAKING A NAME NATIONALLY

■ Not only does Brian Beard, Jr. lead the team and Conference USA in steals with his 3.04 thefts-per-game, but he is currently fourth in the nation (through Feb. 5) in steals-per-game behind Jevon Carter (3.29 spg) of West Virginia, Joseph Chartouny (3.27 spg) of Fordham, and Matisse Thybulle of Washington State (3.09 spg).

## DOUBLE DIPPIN'

■ Eric Lockett posted the first three double-doubles of the season for the Panthers ... Lockett recorded his first career double-double against Elon on Nov. 17, with, a then, career-high 21 points and a career-best 13 rebounds in a 87-85 triple-overtime loss ... At USF on Dec. 11, Lockett netted 18 points and 11 rebounds in the Panthers' 65-53 win, and most recently he logged 11 points and 10 rebounds against Middle Tennessee on Jan. 4.

■ Lockett recorded his fourth-career double-double with a 26-point, 11-rebound effort at North Texas on Jan. 27, in a tough 69-67 overtime loss to the Mean Green.

■ Michael Douglas recorded his first career double-double with a 19-point, 10-rebound effort at UTEP on Jan. 13, both career highs.

■ Brian Beard, Jr. netted 19 points and handed out a career-high 10 assists in the Panthers' thrilling 71-68 win over Louisiana Tech on Feb. 3 ... Six of Beard, Jr.'s 19 points came in the final three seconds of the game on two three-point shots, to tie the game with three ticks left, and the game-winner at the buzzer.

## CLOSE BUT NO CIGAR

■ FIU certainly had its share of hard luck games during the 2016-17 season ... Of FIU's 24 losses last season, 10 of FIU's setbacks were by five points or less, with three losses by seven points.

■ Of their 19 losses, during the 2015-16 season, 11 of the Panthers' setbacks were by six points or less ... During FIU's final 12 games of 2015-16, in which it lost 10 games, the Panthers dropped six of the 10 by no more than five points, and five of the losses by four points or less.

■ The Panthers suffered their first heart-breaker of 2017-18, dropping a 70-64 (ot) decision to Stetson on Nov. 12.

■ The Stetson game came one game - and five days - before the Panthers dropped a 95-87 triple-overtime affair to Elon in the first game of the Black & Gold Shootout in Milwaukee on Nov. 17 ... FIU led the Phoenix by 13, 61-48, with just 7:29 left in regulation.

■ FIU also dropped a tough two-point decision, 87-85, at North Florida on Dec. 13 in Jacksonville, and dropped a 71-66 overtime affair at home to Middle Tennessee on Jan. 4.

■ FIU was handed a tough 72-68 loss at UTEP on Jan. 13 ... The Panthers had their opportunities, however could not overcome a 46.7 percent (14-for-30) effort from the line.

■ Most recently, FIU dropped a 69-67 overtime decision at North Texas on Jan. 27 ... The Panthers led by 12 points in the first half and FIU and by seven with just over six minutes left in regulation, however could not close the deal in 40 minutes of play ... After a frantic UNT possession in the final 12.8 seconds of overtime, and the Panthers leading 67-66, the Mean Green's Ryan Woolridge picked up a loose ball rolling on the floor and fed D.J. Draper who drained a deep three-point shot to put North Texas on top for good.

## OT WOES

■ FIU hasn't had much luck in overtime games during the past two-plus seasons ... The Panthers are 0-12 in their last 12 extra session games, with all 12 taking place since the beginning of the 2015-16 season, and 3-16 in their last 19 overtime games.

■ The Panthers are 24-43 all-time in overtime games, including 11-16 at home (9-14 in Ocean Bank Convocation Center) ... FIU has not won an overtime game since, Feb. 12, 2015 when it defeated Southern Miss, 73-71, in Hattiesburg, Mississippi.

■ FIU's 95-87 triple-overtime loss to Elon - its second in as many seasons - was the longest game for FIU since a five-overtime game against UALR (W, 116-114) on Jan. 30, 2005, and the second longest in school history.

■ The Panthers' most recent extra session setback came at the hands of North Texas, 69-67, in Denton.

■ FIU is 0-4 in overtime games during the 2017-18 campaign.

## ISAIAH BANKS NOTES

■ Is averaging 2.4 points- and 1.3 rebounds-per-game.

■ Had the best game of his short collegiate career on Nov. 17 against Elon, netting a career-high 17 points and grabbing a career-best five rebounds.

■ Scored 10 points on 5-for-7 shooting (71.4 percent) from the field against Florida National on Nov. 29.

■ Banks is known for his backboard-shattering dunk that made him an Internet sensation in January 2017 ... The play was ESPN Sportscenter's No. 1 Play of the Day on January 11, in addition to the No. 2 Dunk of the Year - second only to Spartanburg (S.C.) Day School's Zion Williamson - and the No. 9 Play of the Year by MaxPreps.

## BRIAN BEARD, JR. NOTES

■ Beard, Jr. leads the team, and is seventh in Conference USA in scoring, averaging 16.3 points-per-game, and leads the Panthers in assists dishing out 5.5 per-contest, good enough for fifth in C-USA (through games of Feb. 3) ... He has scored in double figures in 22-consecutive games played, after netting just five points against Florida Memorial in the season-opener on Nov. 10.

■ Is averaging 21.5 points-per-game in his last four games ... Has scored less than 20 points once in his last four games, with that coming against Louisiana Tech (19) on Feb. 3.

■ Is tops in Conference USA, and is fourth in the nation (through Feb. 5), in steals-per-game, averaging 3.0 per-contest.

■ Established a career-high for handouts with 10 against LA Tech on Feb. 3, surpassing his previous best of nine against UAB on Jan. 6.

■ Fell one assist shy of equaling his previous career-high when he dished out eight assists at UTSA on Jan. 11 and then again on Jan. 20 against Charlotte.

■ Beard, Jr. is shooting 41.8 percent (123-for-294) from the field this season, and has hit 50 percent or better in eight of the last 18 games, including two 60 percent efforts ... He shot 60.0 percent (6-for-10) against Florida National on Nov. 29, and 66.7 percent (10-for-15) against USF on Dec. 11.

■ Is coming off an epic game against LA Tech on Feb. 3, when he posted his first career-double-double with 19 points and 10 assists in 40 minutes against the Bulldogs ... Beard, Jr. drained two three-point shots in the final three seconds - scoring the final six points of the game - to lead the FIU men's basketball team to a thrilling 71-68 win ... He hit the game-tying trey with 2.7 left, and then, after getting the ball back off a turnover, the game-winner at the buzzer.

## GETTING SOCIAL WITH THE PANTHERS

■ Fans are encouraged to follow @FIUHoops on Twitter, and "Like" FIU men's basketball on Facebook (www.Facebook.com/FIUMensBBall) for the latest Panther basketball news ... Follow all of FIU's 18 athletic teams on Twitter (@FI-

Uathletics), Facebook (Facebook.com/FIUSports), YouTube (FIUPanthers), and Instagram (FIUathletics).



# FIUGAMENOTES

## MEDIA INFORMATION

### Interviews - General

ALL INTERVIEWS, both on the local and national levels with the FIU men's basketball team are coordinated by Michael Hogan, men's basketball media relations contact.

The FIU Athletic Media Relations Department has the right to refuse any interview request. Contacting student-athletes, coaches and staff without permission from the FIU Athletic Media Relations Department is not permissible and may result in revocation of credentials.

### Student-Athlete Interviews

Interviews should be scheduled at least 24 hours in advance through the FIU Media Relations Department (305-348-1496). While several interviews are conducted over the phone, the FIU Athletic Media Relations Department will never give out student-athlete's cell phone numbers or private contact information. In-person interviews will take place, either in the FIU Athletic Media Relations Department (FIU Arena Room 211) or after practice. Please contact the FIU Athletic Media Relations Department for ALL interview requests. Other accommodations can be arranged through the Athletic Media Relations Department.

### Coaches and Staff Interviews

Interviews with Head Coach Anthony Evans must come through the FIU Athletic Media Relations Department. Interviews should be scheduled at least 24 hours in advance. No member of the FIU staff may be interviewed without permission by the FIU Athletic Media Relations Department. Personal numbers of both coaches and staff members will not be given out.

### Covering Practice

All practices are closed to the media, as are walk-throughs, at FIU Arena on the day of all home games. Head Coach Anthony Evans and selected student-athletes will be made available after practice. Media members must contact the FIU Athletic Media Relations Department (Michael Hogan - Men's Basketball Contact) if they wish to attend post-practice or to set up interviews. No interview will be granted without the permission of the FIU Athletic Media Relations Department.

### Pre-Game Interviews

FIU players will not be available for any media activities on game day.

### Post-Game Interviews

The athletic media relations staff at FIU is aware of the importance of media coverage and places great importance on the role of the media insofar as it interacts with their respective duties. To ensure the most workable situation for members of both entities, the following procedures must be observed:

1. The FIU men's basketball program will observe a brief NCAA-prescribed cooling off period before beginning post-game interviews.
2. A post-game press conference will be conducted in Room 272 of FIU Arena with Head Coach Anthony Evans and selected student-athletes.
3. Post-game interviews will NOT be held on the court.

Each visiting team will set its own post-game interview policies and procedures, which will be announced on game day. Check with the opposing media relations staff if you have any further questions.



### THE PANTHERS SHED A LITTLE LIGHT DURING A DIFFICULT TIME

■ The men's basketball team visited and spent time with about 100 special needs evacuees that were housed on FIU's campus due to Hurricane Irma. The evacuees were from the decimated parts of the U.S. Virgin Islands, and were dialysis patients from the areas hardest hit by the hurricane. The players also had a chance to meet and speak with President Luis Guillermo Solís of Costa Rica (inset) who was also visiting with evacuees.

■ Poured in a career-high 28 points in FIU's win at USF on Dec. 11 ... Shot 66.6 percent (10-for-15) from the floor, including 60 percent (3-for-5) from behind the three-point arc, in addition to recording a career-high six steals, six assists and five rebounds in 36 minutes of action.

■ Posted his sixth 20-point outing of the year - and his third straight - on Feb. 1, when he dropped in 23 points on 7-for-14 (50.0 percent) shooting from the field and 70.0 percent (7-for-10) ... Also had 22 points at North Texas at Jan. 27, and 22 points at Rice on Jan. 25, during the stretch.

■ Had 20 points on 6-for-14 (42.9 percent) from the field and 3-for-8 (37.5 percent) from the free-throw line at UTSA on Jan. 11 ... Also had eight assists, four rebounds and one steal against the Roadrunners.

■ Beard, Jr. lit up Florida Gulf Coast on Dec. 19, for 24 points on 8-for-16 (50.0 percent) from the field and 8-for-13 (61.5 percent) from the free-throw line ... Also had seven assists, six rebounds and five steals against FGCU.

■ Logged 14 points on 3-for-7 (42.9 percent) shooting from the field, including 2-for-4 (50.0 percent) from behind the three-point arc, and 6-for-7 (85.7 percent) from the charity stripe against South Carolina on Nov. 27 ... Also had four assists and two steals against the Gamecocks ... Scored eight of his 14 points during the 25-3 run that took FIU from 16 points down (20-4) to South Carolina with 14:25 left in the first half to up by as many as eight (31-23) with 5:26 left in the half ... Included in that was a four-point play that gave the Panthers their first lead of the night, 23-22.

### KASPER CHRISTIANSEN NOTES

■ Is averaging 2.1 points-per-game in eight games this season ... Has played in the last four games - and in five of the last six - after playing in just three of the first 15 contests.

■ Is shooting 33.3 percent (5-for-15) from the field, and 35.7 percent (5-for-14) from behind the three-point arc.

■ Christiansen had the best game of his collegiate career, netting 11 points and grabbing two rebounds in 19 minutes of play, all career-highs, against UAB on Jan. 6 ... Was 3-for-5 from the field (60.0 percent) - all from three-point range - and 2-for-3 (66.7 percent) from the free-throw line.

■ Had a career-high two blocked shots against Old Dominion on Jan. 20.

■ Played two minutes in the opener against Florida Memorial on Nov. 10, and two minutes against Florida National on Nov. 29 ... Also saw limited time in the last two games against Florida National on Nov. 29 - recording his first career blocked shot - and against South Alabama on Dec. 2.

### ELHADJI DIENG NOTES

■ Is currently averaging 1.2 points-per-outing and 2.1 rebounds-per-contest.

■ After scoring just one point and grabbing three rebounds in his FIU debut against Florida Memorial on Nov. 10, Dieng followed that up with a career-high seven points and five rebounds against Stetson on Nov. 12 ... Was 3-for-4 from the field against the Hatters.

■ Grabbed a career-best eight rebounds to lead the Panthers on the glass against Florida Atlantic on Dec. 30 in the Conference USA opener.

■ Grabbed a, then, career-high seven rebounds, and blocked a career-best two shots - for the second-straight game - at USF on Dec. 11.

■ Had two points, two rebounds and a career-high two blocked shots in FIU's win over South Alabama on Dec. 2.



# FIUGAMENOTES

■ Tied his career-high for blocked shots with two against Middle Tennessee on Jan. 4.

## MICHAEL DOUGLAS NOTES

■ Is averaging 6.4 points- and 3.6 rebounds-per-game in 23 games this season ... Has scored in double figures in five of the last 10 games, averaging 10.4 points-per-game during that stretch ... In addition, he has netted 104 points in the last 10 games compared to just 43 points (3.3 ppg) in the first 13 games of the season.

■ Had a big night on Jan. 13, at UTEP, recording his first career double-double with a 19-point, 10-rebound effort against the Miners, both career-bests ... Shot 57.1 percent (8-for-14) from the field, tying his season-high for field goal percentage.

■ Recorded a solid night offensively against Southern Miss on Feb. 1, netting 15 points on 5-for-10 shooting (50.0 percent) from the field, 1-for-2 (50.0 percent) from behind the three-point arc, and a perfect 4-for-4 from the charity stripe.

■ Had 16 points against Concordia-St. Paul on Nov. 19, on 40 percent (4-for-10) shooting from the field and 70 percent (7-for-10) from the charity stripe ... Also recorded a career-best three steals, and grabbed five rebounds, falling two boards shy of equaling his career-high.

■ Had his second-best scoring performance of the season, netting 12 points on 4-for-7 shooting from the field (57.1 percent), 1-for-2 (50 percent) from behind the arc, and a perfect 3-for-3 from the charity stripe against Middle Tennessee on Jan. 4 ... Also grabbed four rebounds against the Blue Raiders.

## JAY HARVEY NOTES

■ Is averaging 1.4 points-per-game and 2.6 rebounds-per-contest

■ Scored a career-high tying four points at North Texas on Jan. 25, to go along with a career-best six rebounds.

## HASSAN HUSSEIN NOTES

■ Is averaging 6.2 points-per-game, good enough for sixth on the team in scoring, and third in rebounding, grabbing 3.6 boards-per-contest.

■ Has shot 50 percent or better from the field in 10 of FIU's 24 games this season, and 60 percent or better in seven games, including a 75 percent night (3-for-4) against Middle Tennessee on Jan. 4 ... Also had a 70 percent effort (7-for-10) against James Madison on Dec. 16 ... In addition, he shot better than 60 percent or better against Concordia-St. Paul (66.7 percent) on Nov. 19, USF (62.5 percent) on Dec. 11, North Florida (66.7 percent) on Dec. 13, at UTEP (60.0 percent) on Jan. 13, and against Southern Miss (66.7 percent) on Feb. 1.

■ Is shooting 45.5 percent (51-for-112) from the field in his last 16 games.

■ Had a career-high 19 points at UTEP on Jan. 13, to go along with a career-best nine rebounds, falling one board shy of his first career double-double ... Was 9-for-15 (60.0 percent) from the field against the Miners.

■ Had a 17-point effort against James Madison on Dec. 16 ... Was 7-for-10 from the field (70 percent) and 3-for-5 (60 percent) to go along with seven rebounds and a career-high two blocked shots.

■ Poured in a team-high 18 points, and a team-high six rebounds against North Florida on Dec. 13 ... Shot 66.7 percent (8-for-12) from the field and a perfect 2-for-2 from the free-throw line ... Also recorded a career-high three steals.

■ Hussein had 13 points at USF on Dec. 11 ... Shot 62.5 percent (5-for-8) from the floor, and 75.0 percent (3-for-4) from the charity stripe.

■ Has started in every game this season after only getting the starting nod twice during his collegiate career prior to this year.

■ Enjoyed his first full season with FIU, during the 2016-17 campaign, after playing in just 14 games his first two years due to injury ... Saw time in 23 games, getting the start in one game.

## TREJON JACOB NOTES

■ Second on the team in scoring, and is 13th in Conference USA (through Feb. 3), averaging 14.8 points-per-game, and is second in rebounding, grabbing 4.7 boards-per-contest.

■ He is shooting 43.4 percent (126-for-290) from the field ... Has shot better than 46 percent from the field in 12 of his 24 games with FIU, and 50 percent or better 11 times, including a career-high 62.5 percent (10-for-16) against South Alabama on Dec. 2.

■ Has shot over 50 percent from the field in seven of the last 15 games for the Panthers.

■ Has scored in double figures in 19 of FIU's 24 games.

■ Had a record-setting night against Florida Gulf Coast, on Dec. 19, pouring in a career-high - and men's Ocean Bank Convocation Center record 38 points on 13-for-19 (68.4 percent) shooting from the field, including 7-for-11 (63.6 percent) from behind the three-point arc, and 5-for-11 (45.5 percent) from the free-throw line ... Also had two rebounds and two steals against the Eagles.

■ Netted, a then, career-high 26 points on Dec. 2, against South Alabama ... Shot 62.5 percent (10-for-16) from the field 4-for-8 (50.0 percent) from three-point range, and a perfect 2-for-2 from the free-throw line ... Also had six rebounds and a career-high two steals against the Jaguars.

■ Recorded the fifth 20-point game of his FIU career on Jan. 25, with a 22-point effort at Rice ... Also had eight rebounds against the Owls, falling one shy of equaling his career-high.

■ Hit on 54.5 percent (6-for-11) of his shots from the field, including 50.0 percent (4-for-8) from behind the three-point arc, en route to his 16 points in the Panthers' win over Charlotte on Jan. 20.

■ Had a 15-point effort against South Carolina on Nov. 27, on 5-for-14 (35.7 percent) shooting from the field.

## ERIC LOCKETT NOTES

■ Is third on the team in scoring, netting 14.2 points-per-game ... Also leads the Panthers on the glass, grabbing 6.3 rebounds-per-outing, and is second on the team in assists dropping 3.0 dimes-per-game.

■ Lockett is currently 18th in Conference USA in scoring and 12th in rebounding (through games of Feb. 3).

■ He is shooting 47.3 percent (131-for-277) from the field, including 37.8 percent (14-for-37) from behind the three-point arc.

■ Is shooting an impressive 46.5 percent (98-for-212) from the field in his last 18 games ... Shot 77.8 percent (7-for-9) from the floor against Hartford on Dec. 22, and 72.7 percent (8-for-11) at USF on Dec. 11, during the stretch.

■ Has scored double-figures in 22 games during his career with FIU, and in 20 of the last 27 games dating back to last season.

■ In addition to his presence offensively, and on the glass, Lockett has been a menace defensively, logging 32 steals (1.3 spg) in FIU's 24 games, including a career-high six against Florida Memorial on Nov. 10 ... His 1.3 steals-per-game average is 14th in Conference USA (through Feb. 3).

■ Recorded a career-high 30-point effort against Charlotte on Jan. 20 ... Lockett was 7-for-12 from the field (58.3 percent) and 1-for-2 (50.0 percent) from behind the three-point arc in 39 minutes of action against the 49ers ... Lockett also hit for 83.3 percent (15-for-18) from the free-throw line.

■ Posted his fourth career double-double, with a 26-point, 11-rebound effort at North Texas on Jan. 27, and an 11-point, 10-rebound performance against Middle Tennessee on Jan. 4.

■ Had an 18-point, 11-rebound performance at USF on Dec. 11 ... Shot 72.7 percent (8-for-11) from the field in the win, to go along with four assists, three blocked shots and a steal.

■ Poured in, a then, career-high 23 points against Milwaukee, on Nov. 18, on 9-for-15 (60.0 percent) shooting from the field, and a perfect 3-for-3 from behind the arc and 2-for-2 from the charity stripe.

■ Had a 21-point effort against South Carolina on Nov. 27 ... Was 9-for-18 (50.0 percent) from the field and 3-for-5 (60.0 percent) from the free-throw line.

■ Scored 21 points against Elon on Nov. 17 ... Also recorded his first career double-double with FIU, grabbing a career-best 13 rebounds against the Phoenix.

## WILLY NUNEZ, JR. NOTES

■ Missed the first five games due to a wrist injury ... Is out for the rest of the season due to foot surgery ... Was averaging 12.7 points- and 2.3 rebounds-per-game in his six outings with FIU, prior to his injury.

# FIUGAMENOTES

■ Played in his first game in the blue and gold on Nov. 27 against South Carolina ... Scored seven points on 3-for-9 (33.3 percent) shooting from the floor, and had two rebounds and two steals in 25 minutes of action.

■ Had an 18-point performance against James Madison on Dec. 16 ... Shot 7-for-14 (50 percent) from the field and 4-for-9 (44.4 percent) from behind the three-point arc.

■ Poured in a career-high 19 points on 7-for-13 shooting (53.8 percent) from the field and 5-for-8 from behind the three-point arc against Florida National on Nov. 29 ... Also dished out three assists and had one rebound in the win.

## OSASUMWEN OSAGHAE NOTES

■ Had a career night at UTSA on Jan. 11, netting 10 points - for his first career double-figure scoring game - to go along with seven rebounds and five blocked shots, also career bests ... His five rejections was the most since former Panther Adrian Diaz swatted a school single-game record 13 against UAB on March 7, 2015.

■ Tied his career-best in the scoring column with 10 points against Southern Miss on Feb. 1 ... Was a perfect 3-for-3 from the field against the Golden Eagles to go along with his four rebounds and one blocked shot.

■ Had a six-rebound, and a career-high tying five-blocked shot performance at Rice on Jan. 25 ... Also grabbed six rebounds against Florida Atlantic on Dec. 30.

■ The walk-on has played the best basketball of his short collegiate career over the past seven games ... Is averaging 5.3 points-, 5.3 rebounds-, and 2.3 blocked shots-per-game during that stretch, compared to netting 2.9 points-, 3.5 boards- and 1.4 blocks-per-outing on the year.

■ Has blocked 17 shots in his last eight games (2.1 bpg).

## JOSH STAMPS NOTES

■ After missing the previous 20 games, following right knee surgery, Josh Stamps made his return to the court on Feb. 3, against Louisiana Tech ... Netted eight points on 3-for-5 (60.0 percent) shooting from the field, including 2-for-3 (66.7 percent) from behind the three-point arc, in 17 minutes against the Bulldogs.

■ Tallied 15 points against Florida Memorial on Nov. 10, shooting 4-of-10 (40 percent) from the field, including 4-of-8 (50 percent) from three-point range, and 3-of-4 (75 percent) from the free-throw line.

■ Had nine points, a career-high five rebounds, and a career-best three assists, against Elon on Nov. 17.

## CORDELL VEIRA NOTES

■ Is averaging 1.3 points-per-game on the year, and third on the team in assists, dishing out 1.0 per-outing.

■ Started his first career game for FIU against Concordia-St. Paul, on Nov. 19, and took full advantage ... Scored a career-high nine points on 3-for-8 (37.5 percent) and 3-for-4 (75.0 percent) from three-point range, and handed out a career-best four assists in the win.

■ Played 14 minutes off the bench in the season-opener against Florida Memorial on Nov. 10 ... Scored six points, handed out two assists and had two steals.


■ Had six points and a career-high five rebounds against Elon on Nov. 17.

## 2017-18 @ FIUHOOPS PANTHERS



**Front Row (L-R):** Brian Beard, Jr., Isaiah Banks, Ronald Whitaker, Eric Lockett, Trejon Jacob, Cordell Veira, Victor Sanchez Riera **Back Row (L-R):** Willy Nunez, Jr., Michael Douglas, Kasper Christiansen, Elhadij Dieng, Jay Harvey, Hassan Hussein, Osasumwen Osaghae (Missing, Josh Stamps).

# @FIUHOOPSPHOTOROSTER



**0** JOSH STAMPS  
6-5 | 180 | JR. | G  
CHICAGO, ILL.



**1** ISAIAH BANKS  
6-5 | 180 | FR. | G  
CONYERS, GA.



**2** CORDELL VEIRA  
6-4 | 190 | FR. | G  
ETIBICOKE, ONTARIO



**3** TREJON JACOB  
6-5 | 175 | SO. | G  
RALEIGH, N.C.



**4** BRIAN BEARD, JR.  
5-10 | 175 | JR. | G  
RANCHO CUCAMONGA, CALIF.



**5** ERIC LOCKETT  
6-5 | 200 | JR. | G  
WARNER ROBINS, GA.



**10** HASSAN HUSSEIN  
6-9 | 225 | R-JR. | F  
LORTON, VA.



**20** WILLY NUNEZ, JR.  
6-6 | 185 | JR. | G  
ORLANDO, FLA.



**21** KASPER CHRISTENSEN  
6-10 | 210 | FR. | F  
FREDERIKSBURG, DENMARK



**22** ELHADJI DIENG  
6-11 | 245 | JR. | C  
MBOUR, SENEGAL



**23** RONALD WHITAKER  
6-7 | 205 | SR. | G/F  
WASHINGTON, D.C.



**31** MICHAEL DOUGLAS  
6-5 | 210 | JR. | F  
SACHSE, TEXAS



**32** JAY HARVEY  
6-9 | 255 | R-JR. | F  
CHICAGO, ILL.



**34** OSASUMWEN OSAGHAE  
6-7 | 250 | SO. | F  
MIAMI, FLA.



# CAREER HIGHS

## 00 - JOSH STAMPS

Points	15, vs. Florida Memorial (11/10/17)
Rebounds	5, vs. Elon (11/17/17)
Assists	3, vs. Elon (11/17/17)
Steals	1, vs. Louisiana Tech (2/3/18)
Blocked Shots	0
Minutes	39, vs. Elon (11/17/17)
Field Goals Made	4, vs. Florida Memorial (11/10/17)
Field Goal Attempts	13, vs. Elon (11/17/17)
Three-Point Field Goals Made	4, vs. Florida Memorial (11/10/17)
Three-Point Field Goals Attempted	11, vs. Elon (11/17/17)
Free Throws Made	3, vs. Florida Memorial (11/10/17)
Free Throw Attempts	4, vs. Florida Memorial (11/10/17)

## 1 - ISAIAH BANKS

Points	17, vs. Elon (11/17/17)
Rebounds	5, vs. Elon (11/17/17)
Assists	2, vs. Florida Memorial (11/10/17)
Steals	1, 4X last vs. Florida National (11/29/17)
Blocked Shots	1, 3X last at UTEP (1/13/17)
Minutes	23, vs. Elon (11/17/17)
Field Goals Made	6, vs. Elon (11/17/17)
Field Goal Attempts	10, vs. Elon (11/17/17)
Three-Point Field Goals Made	4, vs. Elon (11/17/17)
Three-Point Field Goals Attempted	6, vs. Elon (11/17/17)
Free Throws Made:	1, 2X last vs. UAB (1/6/18)
Free Throw Attempts	2, vs. Elon (11/17/17)

## 2 - CORDELL VEIRA

Points	9, vs. Concordia-St. Paul (11/19/17)
Rebounds	4, vs. James Madison (12/16/17)
Assists	4, vs. Concordia-St. Paul (11/19/17)
Steals	2, vs. Florida Memorial (11/10/17)
Blocked Shots	1, 2X last at USF (12/11/17)
Minutes	39, vs. Concordia-St. Paul (11/19/17)
Field Goals Made	3, vs. Concordia-St. Paul (11/19/17)
Field Goal Attempts:	8, vs. Concordia-St. Paul (11/19/17)
Three-Point Field Goals Made	3, vs. Concordia-St. Paul (11/19/17)
Three-Point Field Goals Attempted	4, vs. Concordia-St. Paul (11/19/17)
Free Throws Made	2, vs. Florida Memorial (11/10/17)
Free Throw Attempts	4, vs. Florida Memorial (11/10/17)

## 3 - TREJON JACOB

Points	38, vs. Florida Gulf Coast (12/19/17)
Rebounds	9, vs. Stetson (11/12/17)
Assists	2, 4X last vs. Southern Miss (2/1/18)
Steals	2, 6X last vs. Southern Miss (2/1/18)
Blocked Shots:	2 at Milwaukee (11/18/17)
Minutes	42, vs. Middle Tennessee (1/4/18)
Field Goals Made	13, vs. Florida Gulf Coast (12/19/17)
Field Goal Attempts	21, at Rice (1/25/18)
Three-Point Field Goals Made	7, vs. Florida Gulf Coast (12/19/17)
Three-Point Field Goals Attempted	13, vs. UAB (1/6/18)
Free Throws Made:	7, vs. Concordia-St. Paul (11/19/17)
Free Throw Attempts	11, vs. Florida Gulf Coast (12/19/17)

## 4 - BRIAN BEARD, JR.

Points	28, at USF (12/11/17)
Rebounds	8, vs. Florida Atlantic (12/30/30)
Assists	10, vs. Louisiana Tech (2/3/18)
Steals	6, 3X last vs. Florida Atlantic (12/30/30)
Blocked Shots	0
Minutes	47, vs. Elon (11/17/17)
Field Goals Made	10, at USF (12/11/17)
Field Goal Attempts	18, vs. Elon (11/17/17)
Three-Point Field Goals Made	3, 3X last vs. Louisiana Tech (2/3/18)
Three-Point Field Goals Attempted	8, 3X last at UTSA (1/11/18)
Free Throws Made	8, vs. Florida Gulf Coast (12/19/17)
Free Throw Attempts	13, vs. Florida Gulf Coast (12/19/17)

## 5 - ERIC LOCKETT

Points	30, vs. Charlotte (1/20/18)
Rebounds	13, vs. Elon (11/17/17)
Assists	7, 2X last vs. South Alabama (12/02/17)
Steals	6, vs. Florida Memorial (11/10/17)
Blocked Shots	3, 2X last at USF (12/11/17)
Minutes	50, vs. Elon (11/17/17)
Field Goals Made	11, at North Texas (1/27/18)
Field Goals Attempts	22, vs. Elon (11/17/17)
Three-Point Field Goals Made	3, 2X last at Milwaukee (11/18/17)
Three-Point Field Attempted	5, vs. Elon (11/17/17)
Free Throws Made	15, vs. Charlotte (1/20/18)
Free Throw Attempts	18, vs. Charlotte (1/20/18)

## 10 - HASSAN HUSSEIN

Points	19, at UTEP (1/13/17)
Rebounds	9, at UTEP (1/13/17)
Assists	2, 2 X last at North Florida (12/13/17)
Steals	3, at North Florida (12/13/17)
Blocked Shots	3, vs. James Madison (12/16/17)
Minutes	47, vs. Elon (11/17/17)
Field Goals Made	9, at UTEP (1/13/17)
Field Goal Attempts	15, at UTEP (1/13/17)
Three-Point Field Goals Made	1, at Old Dominion (3/2/17)
Three-Point Field Goals Attempted	1, 8X last at UTEP (1/13/17)
Free Throws Made	4, 2X last vs. South Alabama (12/02/17)
Free Throw Attempts	4, 5X last vs. Hartford (12/22/17)

## 20 - WILLY NUNEZ, JR.

Points	19, vs. Florida National (11/29/17)
Rebounds	5, at North Florida (12/13/17)
Assists	3 vs. Florida National (11/29/17)
Steals	2, vs. South Carolina (11/27/17)
Blocked Shots	1, vs. South Alabama (12/02/17)
Minutes	32, at North Florida (12/13/17)
Field Goals Made	7, 2X vs. James Madison (12/16/17)
Field Goal Attempts	15, at North Florida (12/13/17)
Three-Point Field Goals Made	5, vs. Florida National (11/29/17)
Three-Point Field Goals Attempted	11, vs. South Alabama (12/02/17)
Free Throws Made	3, at North Florida (12/13/17)
Free Throw Attempts	5, 3X last vs. James Madison (12/16/17)

# CAREER HIGHS

## 21 - KASPER CHRISTENSEN

Points	11, vs. UAB (1/6/18)
Rebounds	2, vs. UAB (1/6/18)
Assists	1, vs. UAB (1/6/18)
Steals	2, vs. UAB (1/6/18)
Blocked Shots	2, vs. Old Dominion (1/18/18)
Minutes	19, vs. UAB (1/6/18)
Field Goals Made	3, vs. UAB (1/6/18)
Field Goal Attempts	6, vs. Old Dominion (1/18/18)
Three-Point Field Goals Made	3, vs. UAB (1/6/18)
Three-Point Field Goals Attempted	5, 2X last vs. Old Dominion (1/18/18)
Free Throws Made	2, vs. UAB (1/6/18)
Free Throw Attempts	3, vs. UAB (1/6/18)

## 22 - ELHADJI DIENG

Points	7, vs. Stetson (11/12/17)
Rebounds	8, vs. Florida Atlantic (12/30/30)
Assists	0
Steals	1, 2X last vs. Florida Atlantic (12/30/30)
Blocked Shots	2, 2X last vs. Charlotte (1/20/18)
Minutes	22, vs. Stetson (11/12/17)
Field Goals Made	3, vs. Stetson (11/12/17)
Field Goal Attempts	5, vs. Florida Atlantic (12/30/30)
Three-Point Field Goals Made	0
Three-Point Field Goals Attempted	0
Free Throws Made	4, at UTSA (1/11/18)
Free Throw Attempts	4, at UTSA (1/11/18)

## 23 - RONALD WHITAKER

Points	9, vs. Concordia-St. Paul (11/19/17)
Rebounds	5, 2X vs. Hartford (12/22/17)
Assists	2, vs. Florida National (11/29/17)
Steals	1, 5X last at North Florida (12/13/17)
Blocked Shots	1, 2X last at Milwaukee (11/18/17)
Minutes	17 at FAU (1/7/17)
Field Goals Made	4, vs. Concordia-St. Paul (11/19/17)
Field Goal Attempts	5, 4X last at North Florida (12/13/17)
Three-Point Field Goals Made	1, 2X last vs. Concordia-St. Paul (11/19/17)
Three-Point Field Goals Attempted	2, 2X last at Florida Gulf Coast (12/11/16)
Free Throws Made	5 vs. Florida Memorial (11/11/16)
Free Throw Attempts	6 vs. Florida Memorial (11/11/16)

## 31 - MICHAEL DOUGLAS

Points	19, at UTEP (1/13/17)
Rebounds	10, at UTEP (1/13/17)
Assists	1, 14X last vs. Southern Miss (2/1/18)
Steals	3, 3X last at North Texas (1/27/18)
Blocked Shots	2 vs. Trinity Baptist (11/13/15)
Minutes	32, at UTSA (1/11/18)
Field Goals Made	8, at UTEP (1/13/17)
Field Goal Attempts	14, at UTEP (1/13/17)
Three-Point Field Goals Made	3, 2X last vs. Old Dominion (1/18/18)
Three-Point Field Goals Attempted	7, at Elon (11/30/16)
Free Throws Made	7, vs. Concordia-St. Paul (11/19/17)
Free Throw Attempts	10, vs. Concordia-St. Paul (11/19/17)

## 32 - JAY HARVEY

Points	4, 3X last at North Texas (1/27/18)
Rebounds	6, at North Texas (1/27/18)
Assists	1, 2X last vs. UAB (1/6/18)
Steals	1, 2X vs. Concordia-St. Paul (11/19/17)
Blocked Shots	1, 3X last vs. UAB (1/6/18)
Minutes	28, 2X last at North Texas (1/27/18)
Field Goals Made	2, 2X last vs. Middle Tennessee (1/4/18)
Field Goal Attempts	4, vs. Florida Atlantic (12/30/30)
Three-Point Field Goals Made	0
Three-Point Field Goals Attempted	0
Free Throws Made	2, 2X last at North Texas (1/27/18)
Free Throw Attempts	4, 3X last at North Texas (1/27/18)

## 34 - OSASUMWEN OSAGHAE

Points	10, 2X last vs. Southern Miss (2/1/18)
Rebounds	7, at UTSA (1/11/18)
Assists	1, vs. Charlotte (1/20/18)
Steals	0
Blocked Shots	5, 2X last at Rice (1/25/18)
Minutes	24, at UTSA (1/11/18)
Field Goals Made	3, 2X last vs. Southern Miss (2/1/18)
Field Goal Attempts:	6, at North Texas (1/27/18)
Three-Point Field Goals Made	0
Three-Point Field Goals Attempted	0
Free Throws Made	6, at UTSA (1/11/18)
Free Throw Attempts	12, at UTSA (1/11/18)

# BOX SCORES



## GAME ONE FLORIDA MEMORIAL FIU

NOVEMBER 10, 2017

47  
70

Ocean Bank Convocation Center (731)  
Miami, Fla.

Official Basketball Box Score - Game Totals - Final Statistics  
Florida Memorial vs FIU  
11-10-17 7 p.m. at Ocean Bank Convocation Center, Miami, FL

### Florida Memorial 47 • 1-2

#	Player	Total		3-Ptr		Rebounds		PF	TP	A	TO	Bk	Sl	Min			
		FG	FGA	FG	FGA	FT	FTA										
03	Evens Jacques	1	3	0	2	0	2	2	2	2	3	0	0	22			
20	Eugene Harvey	1	0	0	0	2	2	0	0	3	2	0	0	23			
44	Davon Williams	1	2	1	3	2	4	5	2	7	0	2	0	17			
05	Travis Mitchell	0	3	0	3	2	4	1	5	0	2	3	0	24			
23	Omar Outar	0	4	3	7	0	1	1	3	11	0	2	0	18			
00	Roddy Romain	1	4	0	0	2	2	4	3	3	0	3	0	11			
10	Kase Carrera	1	5	0	1	2	2	3	0	3	2	5	0	22			
11	Tyrese Mapp	2	4	1	2	3	5	8	4	6	0	4	1	24			
14	Eric Manigault	2	3	0	1	2	2	0	1	1	6	0	0	11			
24	Kameron Jimenez-Fox	1	3	1	2	0	1	2	3	3	0	2	0	19			
42	Jonas Perkins	1	1	0	0	1	1	1	2	0	1	0	0	9			
Team		2		3		5		1		1		1		9			
Totals		15	45	6	21	11	19	12	27	39	22	47	7	25	0	4	200

FG % 1st Half: 10-22 45.5% 2nd half: 5-23 21.7% Game: 15-45 33.3% Deadball  
3FG % 1st Half: 0-13 0.0% 2nd half: 0-0 0.0% Game: 0-21 0.0% Rebounds  
FT % 1st Half: 5-8 62.5% 2nd half: 6-11 54.5% Game: 11-19 57.9%

### FIU 70 • 1-0

#	Player	Total		3-Ptr		Rebounds		PF	TP	A	TO	Bk	Sl	Min	
		FG	FGA	FG	FGA	FT	FTA								
10	HUSSEIN, Hassan	1	2	0	1	0	0	1	4	5	2	4	0	0	23
22	DIENG, Elhadji	0	1	0	0	2	1	3	2	1	0	2	0	0	18
00	STAMPS, Josh	4	10	4	8	3	4	2	4	0	15	1	3	0	22
04	BEARD JR., Brian	0	2	0	2	1	2	3	5	7	2	0	1	1	26
06	LOCKETT, Eric	4	7	1	1	2	1	5	6	3	10	2	1	0	21
01	BANKS, Isaiah	1	3	0	1	0	0	0	1	2	2	0	0	1	12
02	VEIRA, Cordell	2	2	0	0	2	4	0	0	6	2	1	0	2	14
03	JACOB, Trejon	7	13	4	7	0	1	2	3	1	18	1	0	0	28
20	NUNEZ JR., Willy	0	0	0	0	0	1	1	0	0	0	0	0	0	6
31	CHRISTENSEN, Kasper	0	0	0	0	0	0	0	1	0	0	0	0	0	2
23	WHITTAKER, Ronald	1	3	0	0	1	2	3	0	1	0	2	3	0	6
01	DOUGLAS, Michael	1	4	1	4	0	3	3	2	4	0	1	0	2	19
34	OSAGHAE, Osasunmwem	1	1	0	0	0	0	0	2	0	0	0	1	0	9
Team		2		2		4		2		4		2		200	
Totals		25	55	10	24	10	23	19	70	15	11	1	13	0	200

FG % 1st Half: 12-31 38.7% 2nd half: 13-24 54.2% Game: 25-55 45.5% Deadball  
3FG % 1st Half: 4-13 30.8% 2nd half: 6-11 54.5% Game: 10-24 41.7% Rebounds  
FT % 1st Half: 7-13 53.8% 2nd half: 3-10 30.0% Game: 10-23 43.5%

Officials: Nick Fieldberger, Shane Land, Antonio Vargas  
Technical fouls: Florida Memorial-None, FIU-None.  
Attendance: 731

Score by periods	1st	2nd	OT	Total
Florida Memorial	31	16	0	47
FIU	35	35	0	70

Last FG - FIU by 07:25, FIU by 06:37.  
Largest lead - FIU by 9 1st-15:38, FIU by 28 2nd-06:04.  
FIU led for 12:20, FIU led for 24:39. Game was tied for 02:41.

Score tied - 4 times.  
Lead changed - 9 times.



## GAME THREE FIU ELON

NOVEMBER 17, 2017

87  
95 (3OT)

UWM Panther Arena (TBA)  
Milwaukee, Wis.

Official Basketball Box Score - Game Totals - Final Statistics  
FIU vs Elon  
11/17/17 5:30 p.m. at UWM Panther Arena (Milwaukee, Wis.)

### FIU 87 • 1-2

#	Player	Total		3-Ptr		Rebounds		PF	TP	A	TO	Bk	Sl		
		FG	FGA	FG	FGA	FT	FTA								
10	HUSSEIN, Hassan	1	4	0	1	0	2	6	8	4	8	2	2	0	0
22	DIENG, Elhadji	f	0	0	0	0	0	0	0	1	0	0	0	0	0
00	STAMPS, Josh	g	3	13	3	11	0	2	3	5	1	9	2	0	0
04	BEARD JR., Brian	g	0	5	1	8	5	12	0	6	6	3	16	4	5
06	LOCKETT, Eric	g	0	9	2	2	5	1	2	11	13	2	21	0	3
01	BANKS, Isaiah		6	10	4	6	1	2	3	2	5	17	1	0	0
02	VEIRA, Cordell		2	3	2	2	0	0	3	3	2	6	2	1	0
03	JACOB, Trejon		5	9	0	4	0	0	5	5	2	10	1	0	0
01	DOUGLAS, Michael		0	0	0	0	0	1	1	0	0	0	0	0	1
32	HARVEY, Jay		0	1	0	0	0	0	2	2	0	0	0	0	0
Team			2	3	2	3	5	2	5	2	0	0	0	0	0
Totals			14	84	12	37	7	15	42	53	19	87	13	13	2

FG % 1st Half: 17-33 51.5% 2nd half: 9-30 30.0% OT: 8-21 38.1% Game: 34-84 40.5% Deadball  
3FG % 1st Half: 7-18 38.9% 2nd half: 3-11 27.3% OT: 2-8 25.0% Game: 12-37 32.4% Rebounds  
FT % 1st Half: 2-3 66.7% 2nd half: 2-6 33.3% OT: 3-6 50.0% Game: 7-15 46.7%

### Elon 95 • 2-2

#		Total		3-Ptr		Rebounds		PF	TP	A	TO	Bk	Sl	
#	Player	FG	FGA	FG	FGA	FT	FTA							
00	Dawkins, Brian	f	7-15	2-5	1-1	2	8	10	2	17	1	1	0	1
41	Seibring, Tyler		4-10	2-5	0	2	8	10	3	10	3	1	2	1
02	Thompson, Dmitri	a	1-7	1-3	4-6	1	7	8	5	7	2	1	0	0
13	Swoope, Darnan		7-20	5-15	7-9	0	2	4	26	6	3	2	2	50
22	Santa Ana, Steven		8-13	3-6	2	1	7	8	0	21	1	1	0	0
03	Fuller, Seth		0-3	0-2	0	0	0	0	0	0	0	0	0	5
10	Kundrotas, Karolis		0-1	0-0	0-0	0	5	5	1	0	0	1	0	0
20	Eberhardt, Sheldon		5-9	0-2	4	4	1	4	5	1	14	2	2	0
33	Wright, Simon		0-0	0-0	0-0	0	0	0	0	2	1	0	0	5
Team						0	3	3						
Totals			32	78	13	38	18	24	7	44	51	16	95	275

FG % 1st Half: 14-30 46.7% 2nd half: 9-29 31.0% OT: 9-19 47.4% Game: 32-78 41.0% Deadball  
3FG % 1st Half: 7-16 43.8% 2nd half: 4-14 28.6% OT: 2-8 25.0% Game: 13-38 34.2% Rebounds  
FT % 1st Half: 4-6 66.7% 2nd half: 5-9 55.6% OT: 9-9 100.0% Game: 18-24 75.0%

Officials: John Floyd, Steven Horvath, Ryan Corbett  
Technical fouls: FIU-None, Elon-None.  
Attendance: 1313

Score by periods	1st	2nd	OT	OT2	OT3	Total
FIU	43	23	9	4	8	87
Elon	39	27	9	4	15	95

Last FG - FIU 07:40:20, ELON 07:40:32.  
Largest lead - FIU by 13 2nd-04:16, ELON by 9 07:00:23.  
FIU led for 30:45, ELON led for 11:46. Game was tied for 04:27.

Score tied - 9 times.  
Lead changed - 18 times.



## GAME TWO STETSON FIU

NOVEMBER 12, 2017

70  
64 (OT)

Ocean Bank Convocation Center (605)  
Miami, Fla.

Official Basketball Box Score - Game Totals - Final Statistics  
Stetson vs FIU  
11-12-17 7 p.m. at Ocean Bank Convocation Center, Miami, FL

### Stetson 70 • 2-0

#	Player	Total		3-Ptr		Rebounds		PF	TP	A	TO	Bk	Sl	Min	
		FG	FGA	FG	FGA	FT	FTA								
03	GLASFORD, B.J.	1	7-13	2-6	1-3	2	4	6	3	17	1	1	0	1	30
05	RIVERA, Angel	1	1-9	1-6	4-4	1	5	6	4	7	8	3	0	2	38
14	DENNIS, Larry	1	2-7	0-0	1-4	0	3	3	2	5	0	0	1	0	21
23	YIOLA, Abayomi	1	5-10	0-0	1-2	3	3	6	4	11	0	1	1	0	33
30	DOYLE, Luke	1	4-8	2-5	3-4	0	3	3	4	13	0	0	0	2	35
00	JONES, Christopher	2	3-3	0-1	0-3	0	0	0	4	2	1	1	0	1	13
02	MATTHEWS, Keith	1	1-6	0-1	0-2	1	2	3	0	2	0	1	0	1	7
04	McKEITHON, Raine	0	3-3	0-2	0-0	0	0	0	3	0	0	1	0	1	14
04	MYLES, Dwayne	3	5-0	0-0	5-7	1	6	7	3	11	0	2	0	1	34
10	ANINYE, Kenny	0	2-2	0-1	0-0	0	1	1	0	0	0	0	0	0	5
Team						4	2	6							

FG % 1st Half: 10-30 33.3% 2nd half: 12-30 40.0%



# BOX SCORES



**GAME FIVE**  
**CONCORDIA-ST. PAUL**  
**FIU**  
**NOVEMBER 19, 2017**  
**67**  
**77**  
**UWM Panther Arena (1,013)**  
**Milwaukee, Wis.**

Official Basketball Box Score -- Game Totals -- Final Statistics  
Concordia-St. Paul vs FIU  
11/19/17 1 p.m. at Milwaukee, Wis. (UWM Panther Arena)

Concordia-St. Paul 67 • 1-3

#	Player	Total		3-Ptr		Rebounds		PF	TP	A	T	Bk	Stl	Min
		FG	FGA	FT	FTA	Off	Def							
32	Keefe, Max	2-2	1-1	2-3	1	1	2	3	7	0	0	0	0	16
33	Brown, Ted	4-6	0-0	2-2	1	4	5	2	10	1	5	0	0	25
02	Ward, Avon	6-16	2-5	0-0	4	8	12	4	14	1	5	0	1	40
02	Newsome, Ahmad	3-6	0-0	2-2	1	3	4	3	8	1	1	0	1	33
23	Matthews, Bryndan	6-13	2-5	2-2	0	3	3	4	16	4	1	0	1	37
01	McRoy, Brandon	1-5	1-3	4-7	1	1	2	2	7	5	0	0	0	19
22	Wisenberg, Evan	0-2	0-1	0-0	1	3	4	1	0	1	0	0	0	14
35	Carlson, Cody	2-4	0-0	1-2	0	3	3	1	5	0	0	0	0	16
Team		0	2	2	0	2	2							
Totals		24-54	6-15	13-18	9	28	37	20	67	13	12	0	3	200

FG % 1st Half: 10-23 34.3% 2nd half: 14-25 56.0% Games: 24-54 44.4%  
3FG % 1st Half: 2-7 28.6% 2nd half: 4-8 50.0% Games: 6-15 40.0%  
FT % 1st Half: 5-7 71.4% 2nd half: 8-11 72.7% Games: 13-18 72.2%

FIU 77 • 2-3

#	Player	Total		3-Ptr		Rebounds		PF	TP	A	T	Bk	Stl	Min
		FG	FGA	FT	FTA	Off	Def							
10	HUSSEIN, Hassan	2-3	0-0	1-2	0	3	4	4	5	1	1	1	0	19
22	DIENG, Elhadji	1-1	0-0	0	0	0	0	3	2	0	0	1	0	7
02	VEIRA, Cordell	3-8	3-4	0-0	0	2	2	0	9	4	1	1	0	39
03	JACOB, Trejon	6-13	4-9	7-8	1	3	4	2	23	1	2	0	0	38
06	LOCKETT, Eric	3-11	0-3	3-5	1	6	7	0	9	7	2	0	0	32
01	BANKS, Isaiah	1-3	0-2	0	0	3	1	2	0	0	0	0	1	13
23	WHITAKER, Ronald	4-5	1-1	0	2	0	2	1	9	0	0	0	0	13
31	DOUGLAS, Michael	4-10	1-5	7-10	1	4	5	2	16	0	0	0	3	28
32	HARVEY, Jay	1-1	0-0	0-1	1	0	1	3	2	0	1	0	1	11
Team		2	1	3										
Totals		25-55	9-24	18-28	8	22	30	16	77	13	7	3	7	200

FG % 1st Half: 13-27 48.1% 2nd half: 12-28 42.9% Games: 25-55 45.3%  
3FG % 1st Half: 5-14 35.7% 2nd half: 4-10 40.0% Games: 9-24 37.5%  
FT % 1st Half: 6-9 66.7% 2nd half: 12-19 63.2% Games: 18-28 64.3%

Officials: Marc Morales, Jesse Joseph, Luke Chitum  
Technical fouls: Concordia-St. Paul-None, FIU-None.

Score by periods	1st	2nd	Total
Concordia-St. Paul	27	40	67
FIU	37	40	77

Last FG - CSP 2nd-00:47, FIU 2nd-03:46.  
Largest lead - CSP None, FIU by 15 2nd-09:42.  
CSP led for 00:00, FIU led for 39:16. Game was tied for 00:44.

Points  
CSP 30  
FIU 22

In  
Paint 20  
22

Off  
T/O 6  
15

2nd  
Chance 6  
12

Fast  
Break 2  
2

Bench  
2  
25

Score tied - 1 time.  
Lead changed - 0 times.



**GAME SIX**  
**SOUTH CAROLINA**  
**FIU**  
**NOVEMBER 27, 2017**  
**78**  
**61**  
**Ocean Bank Convocation Center (1,335)**  
**Miami, Fla.**

Official Basketball Box Score -- Game Totals -- Final Statistics  
South Carolina vs FIU  
11/27/17 7:00 p.m. at Ocean Bank Convocation Ctr (Miami, Fla.)

South Carolina 78 • 5-1

#	Player	Total		3-Ptr		Rebounds		PF	TP	A	T	Bk	Stl	Min
		FG	FGA	FT	FTA	Off	Def							
02	GRAVETT, Hassani	3-5	1-2	0-0	3	7	10	1	7	7	1	0	1	28
05	BOOKER, Frank	4-8	4-8	0-0	1	3	4	0	12	4	0	1	3	34
30	MINAYA, Justin	5-11	3-6	0-0	1	3	4	3	13	2	1	0	1	36
21	KOTSAR, Malik	8-13	0-1	0-1	3	3	6	1	16	6	1	1	3	33
30	SILVA, Chris	10-13	0-0	6-10	3	7	10	4	26	1	4	1	0	29
00	BEATTY, David	0-1	0-1	0-0	0	0	0	0	0	0	0	0	0	4
01	HOLDEN, Kory	0-3	0-2	0-1	0	0	0	1	0	2	2	0	0	12
12	GUEYE, Khadim	0-0	0-0	0-0	1	0	1	2	0	0	2	0	0	7
13	HAASE, Felipe	2-5	0-1	0-0	0	1	1	2	4	0	5	0	0	9
14	FAMOUKE DOUMBIA, I.	0-0	0-0	0-0	0	0	0	0	0	0	0	0	0	1
31	MYERS, Wesley	0-2	0-1	0-0	0	1	1	1	0	0	1	0	0	7
Team		1	2	3										
Totals		32-61	8-22	6-12	13	27	40	15	78	22	19	3	8	200

FG % 1st Half: 15-26 57.7% 2nd half: 17-35 48.6% Games: 32-61 52.3%  
3FG % 1st Half: 3-9 33.3% 2nd half: 5-14 35.7% Games: 8-22 36.4%  
FT % 1st Half: 5-9 55.6% 2nd half: 1-3 33.3% Games: 6-12 50.0%

FIU 61 • 2-4

#	Player	Total		3-Ptr		Rebounds		PF	TP	A	T	Bk	Stl	Min
		FG	FGA	FT	FTA	Off	Def							
03	JACOB, Trejon	5-14	1-6	4-6	0	2	2	0	15	0	3	0	1	35
04	BEARD JR., Brian	3-7	2-4	6-7	0	1	1	4	14	4	4	0	2	28
06	LOCKETT, Eric	9-18	0-1	3-5	1	4	5	1	21	3	0	3	3	39
10	HUSSEIN, Hassan	0-1	0-0	0	0	2	2	0	0	0	1	0	0	13
22	DIENG, Elhadji	0-0	0-0	0	0	1	1	2	0	0	1	0	0	4
01	BANKS, Isaiah	1-1	0-0	0-1	0	0	0	2	0	1	0	1	0	6
02	VEIRA, Cordell	0-2	0-1	0	0	1	2	3	1	0	1	3	0	12
29	NUNEZ JR., Willy	3-9	1-5	0	1	1	1	7	0	1	1	0	2	25
23	WHITAKER, Ronald	0-0	0-0	0-0	0	0	0	3	0	0	0	0	0	1
31	DOUGLAS, Michael	0-0	0-0	0-0	0	0	0	0	0	0	0	0	0	2
32	HARVEY, Jay	1-1	0-0	0-0	3	1	4	2	2	0	2	1	0	28
33	OSAGHAE, Osasumwen	0-0	0-0	0-2	1	2	3	2	0	0	1	0	0	7
Team		1	2											
Totals		22-53	4-17	13-21	8	17	25	18	61	8	17	6	10	200

FG % 1st Half: 14-28 50.0% 2nd half: 8-25 32.0% Games: 22-53 41.3%  
3FG % 1st Half: 4-9 44.4% 2nd half: 0-8 0.0% Games: 4-17 23.5%  
FT % 1st Half: 4-8 50.0% 2nd half: 9-13 69.2% Games: 13-21 61.9%

Officials: Tony Greene, Steven Anderson, RB Chyrum  
Technical fouls: South Carolina-None, FIU-None.

Attendance: 1323

Score by periods	1st	2nd	Total
South Carolina	38	40	78
FIU	36	25	61

Last FG - SC 2nd-01:09, FIU 2nd-03:20.  
Largest lead - SC by 32 2nd-04:45, FIU by 3 1st-05:26.  
SC led for 31:13, FIU led for 07:09. Game was tied for 01:44.

Points	In	Off	2nd	Fast	Bench
SC	42	25	12	18	11
FIU	30	18	4	11	4

Score tied - 2 times.  
Lead changed - 2 times.



**GAME SEVEN**  
**FLORIDA NATIONAL**  
**FIU**  
**NOVEMBER 29, 2017**  
**61**  
**79**  
**Ocean Bank Convocation Center (683)**  
**Miami, Fla.**

Official Basketball Box Score -- Game Totals -- Final Statistics  
Florida National vs FIU  
11-29-17 7 p.m. at Ocean Bank Convocation Center, Miami, FL

Florida National 61 • 7-4

#	Player	Total		3-Ptr		Rebounds		PF	TP	A	T	Bk	Stl	Min
		FG	FGA	FT	FTA	Off	Def							
32	JEFF, Godsway	0-1	0-0	0-0	3	4	7	2	0	1	0	0	0	13
33	CANTINOL, Jesse	2-3	0-0	1-1	4	4	8	1	5	2	1	3	0	21
02	BENITEZ, Jesse	0-8	0-1	1-5	0	2	3	5	2	1	0	0	0	19
01	HALL, Christopher	3-8	2-5	0-1	0	1	1	4	1	3	0	0	0	26
23	JOHNSON, Terence	4-14	1-5	3-4	0	4	4	0	12	0	1	0	0	29
01	ROSIER, Iverson	0-1	0-1	1-2	0	1	1	0	1	3	0	0	1	9
02	ANGUDA, Christian	4-9	0-0	3-4	0	2	7	10	2	4	0	2	0	16
04	HALL, Quantavis	0-1	0-1	0	0	0	0	1	0	0	1	0	0	4
11	SANTOS, Kenneth	2-6	2-6	2-2	1	2	3	2	8	1	1	0	0	14
12	BARTLEY, Ketrick	1-4	1-1	0-2	0	1	1	3	0	3	0	0	1	18
36	KOTY, Karl	3-3	1-1	0-0	0	1	1	0	3	0	0	0	0	9
37	SKOKNIC, Davor	2-2	2-2	0-1	0	1	1	1	4	0	0	0	0	14
34	BLANCHETT, Ryan	0-3	0-0	0	2	3	5	0	0	0	0	0	0	8
Team		3	1	4										
Totals		21-63	9-24	10-22	15	29	44	19	61	11	18	3	4	200

FG % 1st Half: 12-31 38.7% 2nd half: 9-32 28.1% Games: 21-63 33.3%  
3FG % 1st Half: 4-10 40.0% 2nd half: 3-14 21.4% Games: 7-24 29.2%  
FT % 1st Half: 3-8 37.5% 2nd half: 7-14 50.0% Games: 10-22 45.5%

FIU 79 • 3-4

#	Player	Total		3-Ptr		Rebounds		PF	TP	A	T	Bk	Stl	Min
		FG	FGA	FT	FTA	Off	Def							
10	HUSSEIN, Hassan	0	2-0	0	1-2	0	0	0	1	1	0	1	0	8
02	HARVEY, Jay	0	0-0	0	0	0	0	3	0	0	0	0	0	11
03	JACOB, Trejon	4	8-8	2-4	1-3	0	4	4	0	11	1	1	0	26
04	BEARD JR., Brian	6	10-10	0-2	3-6	0	1	1	2	15	4	4	0	25
06	LOCKETT, Eric	8	13-13	1-3	3-3	0	7	7	3	20	3	1	1	25
01	BANKS, Isaiah	5	7-7	0-2	0-0	0	1	1	2	10	0	1	1	16
02	VEIRA, Cordell	1	1-3	0-1	1-2	0	3	3	2	3	2	0	0	15
05	NUNEZ JR., Wiley	7	13-15	5-8	0-0	0	1	0	2	19	3	1	0	28
07	CHRISTENSEN, Kasper	0	0-0	0-0	0-0	0	0	0	0	0	0	0	0	1
02	DIENG, Elhadji	0	0-1	0-0	0-0	0	1	0	1	0	0	0	0	2
03	WHYTEATER, Ronald	0	0-0	0-0	0-0	0	0	0	3	0	2	0	0	17
21	COULAS, Michael	0	0-1	0-0	0-0	0	0	0	0	0	0	0	0	1
04	OSAGAEVA, Oshasammern Team	0	0-0	0-0	0-0	0	3	3	1	0	1	2	0	11
							2	4	6					
		74	123	57	124	0	20	20	20	45	2	6	2	200

# BOX SCORES



## GAME 9

DECEMBER 11, 2017

FIU  
USF

65  
53

USF Sun Dome (2,040)  
Tampa, Fla.

Official Basketball Box Score - Game Totals - Final Statistics

FIU vs USF

12/11/17 7:03 p.m. at Tampa, Fla. (Sun Dome)

#	Player	Total		3-Ptr		Rebounds		PF	TP	A	TO	BLK	STL	Min
		FG	FGA	FG	FGA	FT	FTA							
10	HUSSEIN, Hassan	5	8	0	0	3	4	1	2	3	1	0	0	29
22	DIENG, Elhadji	0	0	0	0	2	5	7	5	4	0	0	2	17
03	JACOB, Trejon	1	10	0	3	2	2	0	4	4	2	0	0	26
04	BEARD JR., Brian	10	15	3	5	5	8	0	5	2	28	6	4	36
06	LOCKETT, Eric	8	11	1	1	4	3	8	11	1	18	4	2	31
02	VEIRA, Cordell	0	1	0	0	0	2	2	0	0	1	0	1	4
20	NUNEZ JR., Willy	0	9	0	4	2	2	0	2	0	0	0	0	25
23	WHITAKER, Ronald	0	0	0	0	0	0	0	0	0	0	0	0	1
31	DOUGLAS, Michael	0	0	0	0	0	1	1	2	0	0	0	0	3
32	HARVEY, Jay	0	2	0	0	0	1	1	2	4	0	2	0	17
34	OSAGHAE, Osasunwen	0	0	0	0	0	0	0	1	0	0	1	1	0
Team		2	1	3										
Totals		24	59	4	13	13	22	9	31	40	17	65	13	11

FG % 1st Half: 11-33	33.3%	2nd half: 13-26	50.0%	Game: 24-59	40.7%	Deadball	
3FG % 1st Half: 1-7	14.3%	2nd half: 4-13	30.8%	Game: 4-13	30.8%	Rebounds	9
FT % 1st Half: 1-4	25.0%	2nd half: 12-18	66.7%	Game: 13-22	59.1%		

USF 53 • 4-6

#	Player	Total		3-Ptr		Rebounds		PF	TP	A	TO	BLK	STL	Min
		FG	FGA	FG	FGA	FT	FTA							
21	DA SILVA, Tulio	3	11	0	0	0	1	5	12	17	2	6	2	3
41	CEKIC, Nikola	2	4	0	0	0	2	2	2	1	4	0	1	1
00	JIGGETT, Stephen	3	14	3	7	1	2	0	1	1	4	10	2	1
02	SAMUEL, Terrence	3	6	0	1	4	2	7	9	2	9	4	5	0
04	BANKS, Payton	0	8	0	5	5	5	0	1	1	5	5	1	0
01	MANDERSON, Isaiah	6	8	0	0	1	1	3	4	1	12	3	1	0
06	MARTIN, Malik	1	3	0	0	0	1	3	4	0	2	0	0	4
13	BROWN, Justin	2	6	1	3	0	0	3	0	3	1	5	0	0
34	BEARD, Henry	0	0	0	0	0	0	0	0	0	0	0	0	1
Team		1	3	4										
Totals		20	60	4	16	9	14	13	32	45	16	53	12	18

FG % 1st Half: 10-31	32.3%	2nd half: 10-29	34.5%	Game: 20-60	33.3%	Deadball	
3FG % 1st Half: 1-5	20.0%	2nd half: 2-11	27.3%	Game: 4-16	25.0%	Rebounds	1
FT % 1st Half: 4-7	57.1%	2nd half: 5-7	71.4%	Game: 9-14	64.3%		

Officials: John Higgins, Rick Randall, Ron Groover  
Technical fouls: FIU-None, USF-None.  
Attendance: 2040

Score by periods	1st	2nd	Total
FIU	24	41	65
USF	25	28	53

Lost FG - FIU 2nd-00:15, USF 2nd-01:02.  
Largest lead - FIU by 13 2nd-14:15, USF by 4 1st-13:26.  
FIU led for 25:12, USF led for 09:37. Game was tied for 04:11.

Points	In	Off	2nd	Fast	Bench
FIU	34	18	9	5	19
USF	28	12	9	5	13

Score tied - 5 times.  
Lead changed - 5 times.



## GAME 10

DECEMBER 13, 2017

FIU  
NORTH FLORIDA

85  
87

UNF Arena (1,479)  
Jacksonville, Fla.

Official Basketball Box Score - Game Totals - Final Statistics

FIU vs North Florida

12-13-17 7:00 PM at Jacksonville, Fla. | UNF Arena

FIU NS • 5-5

#	Player	Total		3-Ptr		Rebounds		PF	TP	A	TO	BLK	STL	Min
		FG	FGA	FG	FGA	FT	FTA							
10	HUSSEIN, Hassan	8	12	0	0	2	2	3	6	3	18	2	3	1
22	DIENG, Elhadji	1	3	0	0	0	0	1	1	2	0	2	0	0
03	JACOB, Trejon	6	11	1	4	1	2	1	4	5	1	14	1	1
04	BEARD JR., Brian	6	12	1	3	3	4	0	4	4	16	1	1	0
06	LOCKETT, Eric	5	12	0	1	1	2	2	2	4	2	11	6	1
01	BANKS, Isaiah	0	0	0	0	0	0	0	0	0	0	0	0	0
02	VEIRA, Cordell	0	2	0	1	0	0	0	0	0	1	0	0	0
20	NUNEZ JR., Willy	6	15	1	7	3	5	2	3	5	3	16	1	1
23	WHITAKER, Ronald	3	5	0	0	1	3	4	4	6	0	0	0	1
31	DOUGLAS, Michael	1	2	0	0	0	2	1	0	1	1	2	0	0
32	HARVEY, Jay	0	1	0	0	0	0	1	0	1	0	0	0	0
Team		0	4	4										
Totals		36	75	3	16	10	17	12	24	36	19	85	11	7

FG % 1st Half: 17-39	43.6%	2nd half: 19-36	52.8%	Game: 36-75	48.0%	Deadball	
3FG % 1st Half: 3-11	27.3%	2nd half: 6-5	8.0%	Game: 9-16	18.8%	Rebounds	9
FT % 1st Half: 3-7	42.9%	2nd half: 7-10	70.0%	Game: 10-17	58.8%		

North Florida 87 • 5-7

#	Player	Total		3-Ptr		Rebounds		PF	TP	A	TO	BLK	STL	Min
		FG	FGA	FG	FGA	FT	FTA							
00	HORCHLER, Noah	4	9	1	2	1	3	3	11	14	1	10	2	1
02	AMINU, Wajid	4	6	0	0	2	4	1	7	8	5	10	4	3
03	ESCOBAR, JT	1	8	1	7	0	0	0	0	1	3	1	2	0
11	SAMS, Garrett	4	6	3	4	1	1	0	1	1	0	12	0	3
21	GANDIA-ROSA, Ivan	5	13	2	12	1	3	4	2	24	5	4	0	0
10	BLOUNT, Osborn	3	8	1	5	2	2	1	1	2	9	1	4	0
32	BURKHARDT, Ryan	2	3	2	3	0	0	1	1	1	6	1	0	0
22	DAY, Trip	6	6	1	1	0	1	2	2	4	1	13	0	1
Team		1	4	5										
Totals		29	59	11	30	18	23	9	30	39	13	87	14	18

FG % 1st Half: 17-32	53.1%	2nd half: 12-27	44.4%	Game: 29-59	49.2%	Deadball	
3FG % 1st Half: 7-17	41.2%	2nd half: 4-13	30.8%	Game: 11-30	36.7%	Rebounds	2
FT % 1st Half: 6-9	66.7%	2nd half: 12-14	85.7%	Game: 18-23	76.9%		

Officials: Lee Conell | Steven Anderson | Marc Elard  
Technical fouls: FIU-None, North Florida-None.  
Attendance: 1479

Score by periods	1st	2nd	Total
FIU	40	45	85
North Florida	47	40	87

Lost FG - FIU 2nd-00:50, UNF 2nd-01:22.  
Largest lead - FIU by 3 2nd-09:48, UNF by 9 1st-00:36.  
FIU led for 21:26, UNF led for 12:59. Game was tied for 05:36.

Points	In	Off	2nd	Fast	Bench
FIU	34	18	9	5	19
UNF	34	18	9	5	13

Score tied - 9 times.  
Lead changed - 5 times.



## GAME 11

DECEMBER 16, 2017

JAMES MADISON  
FIU

76  
67

Barry University Health & Sports Center (620)  
Miami Shores, Fla.

Official Basketball Box Score - Game Totals - Final Statistics

FIU vs JMU

12-16-17 7:30 p.m. at Barry University, Miami Shores, Fla.

JMU 76 • 4-8

#	Player	Total		3-Ptr		Rebounds		PF	TP	A	TO	BLK	STL	Min
		FG	FGA	FG	FGA	FT	FTA							
03	Mosley, Stuckey	7	14	4	6	10	10	0	3	3	3	28	0	2
04	McLean, Joey	2	6	1	2	4	4	0	0	3	9	0	2	0
06	Banks, Darius	7	10	1	3	1	2	1	3	4	3	16	0	2
11	Jacobs, Zach	2	4	1	1	0	0	2	3	5	0	1	0	0
23	Snowden, Ramone	2	6	1	1	0	1	2	4	6	2	5	3	0
01	Lewis, Matt	2	4	0	2	4	4	0	3	3	2	8	1	0
10	Jones, Greg	0	1	0	1	0	0	0	0	1	0	1	0	0
12	Phillips, DeVelle	0	4	0	0	2	4	1	6	7	4	2	1	4
21	Smith, Cameron	1	1	0	0	1	2	3	0	1	2	3	0	1
24	Wilson, Dwight	0	1	0	0	0	2	2	0	0	0	1	0	0
Team		1	1	2										
Totals		23	51	8	16	22	27	7	26	33	20	76	13	16

FG % 1st Half: 13-32	40.6%	2nd half: 10-19	52.6%	Game: 23-51	45.1%	Deadball	
3FG % 1st Half: 4-11	36.4%	2nd half: 4-5	80.0%	Game: 8-16	50.0%	Rebounds	2
FT % 1st Half: 5-9	55.6%	2nd half: 17-18	94.4%	Game: 22-27	81.5%		

FIU 67 • 5-6

#	Player	Total		3-Ptr		Rebounds		PF	TP	A	TO	BLK	STL	Min
---	--------	-------	--	-------	--	----------	--	----	----	---	----	-----	-----	-----

# BOX SCORES



## GAME 13 HARTFORD FIU

DECEMBER 22, 2017

79  
72

Ocean Bank Convocation Center (497)  
Miami, Fla.

Official Basketball Box Score - Game Totals - Final Statistics

Hartford vs FIU  
12/22/17 7:00 p.m. at Ocean Bank Convocation Center (Miami, FL)

Hartford 79 - 6-7

#	Player	Total FG-FGA	3-PT FG-FGA	FT-FTA	Rebounds OFF DEF TOT	PF	TP	A	T	BK	SL	Min
06	Carroll, John	7-10	0-0	3-5	2 8 10	2	17	6	4	1	0	35
12	Dunne, Jason	6-9	3-6	0-0	0 3 3	1	15	3	2	0	0	39
18	Lyndy, JR.	3-10	1-5	7-8	0 4 4	2	14	0	0	0	2	39
22	Weatherington, Travi	6-8	3-5	0-0	0 0 0	2	15	1	3	0	0	31
44	Atitia, Hassan	4-5	0-0	0-0	2 3 5	4	8	0	0	1	0	14
04	Blagojevic, George	5-6	0-1	0-2	1 5 6	2	10	4	2	0	1	25
11	Ramirez, Andrew	0-0	0-0	0-0	0 0 0	0	0	1	0	0	0	2
18	Hobbs, Jack	0-2	0-2	0-0	0 1 1	0	0	1	1	0	0	11
20	Twynman, Max	0-0	0-0	0-0	0 0 0	1	0	1	0	0	0	4
	Team				0 0 0							
	<b>Totals</b>	<b>31-50</b>	<b>7-19</b>	<b>10-15</b>	<b>5 24 29</b>	<b>14</b>	<b>70</b>	<b>15</b>	<b>15</b>	<b>2</b>	<b>3</b>	<b>200</b>

FG % 1st Half: 15-24 62.5% 2nd half: 16-26 61.5% Games: 31-50 62.0% Deadball Rebounds 2  
3FG % 1st Half: 7-9 77.8% 2nd half: 4-11 36.4% Games: 7-19 36.8%  
FT % 1st Half: 1-2 50.0% 2nd half: 9-13 69.2% Games: 10-15 66.7%

FIU 72 - 6-7

#	Player	Total FG-FGA	3-PT FG-FGA	FT-FTA	Rebounds OFF DEF TOT	PF	TP	A	T	BK	SL	Min
03	JACOB, Trejon	7-17	4-8	2-2	2 0 2	0	20	0	1	0	0	35
04	BEARD JR., Brian	6-15	1-4	4-4	0 1 1	3	17	4	3	0	6	38
06	LOCKETT, Eric	7-9	1-2	1-3	1 5 6	5	16	6	4	0	2	40
10	HUSSEIN, Hassan	2-8	0-0	2-4	2 5 7	4	6	0	1	0	0	29
22	DIENG, Elhadji	0-1	0-0	0-2	1 1 2	1	0	0	0	0	0	5
01	BANKS, Isaiah	1-1	1-1	0-0	0 0 0	1	3	1	0	0	0	11
02	VEIRA, Cordell	0-0	0-0	0-0	0 0 0	0	0	0	0	0	0	2
23	WHITAKER, Ronald	2-4	0-1	0-0	1 4 5	2	4	0	1	1	0	15
31	DOUGLAS, Michael	0-1	0-1	0-0	0 1 1	1	0	0	1	0	0	11
32	HARVEY, Jay	0-0	0-0	0-0	0 0 0	0	0	0	1	0	1	5
34	OSAGHAE, Osasumwen	2-2	0-0	2-2	2 0 2	1	6	0	0	0	0	9
	Team				2 0 2							
	<b>Totals</b>	<b>27-58</b>	<b>7-17</b>	<b>11-17</b>	<b>11 17 28</b>	<b>18</b>	<b>72</b>	<b>11</b>	<b>12</b>	<b>1</b>	<b>9</b>	<b>200</b>

FG % 1st Half: 13-27 48.1% 2nd half: 14-31 45.2% Games: 27-58 46.6% Deadball Rebounds 2  
3FG % 1st Half: 4-9 44.4% 2nd half: 3-8 37.5% Games: 7-17 41.2%  
FT % 1st Half: 4-9 44.4% 2nd half: 7-8 87.5% Games: 11-17 64.7%

Officials: James Hicks, Andrew Watson, Duke Edhall  
Technical fouls: Hartford-None. FIU-None.  
Attendance: 497

Score by periods	1st	2nd	Total
Hartford	34	45	79
FIU	34	38	72

Last FG - HARTFORD 2nd-01:35, FIU 2nd-00:36.  
Largest lead - HARTFORD by 12 2nd-08:05, FIU by 6 1st-04:22.  
HARTFORD led for 20:45, FIU led for 18:36. Game was tied for 03:59.

Score tied - 5 times.  
Lead changed - 10 times.



## GAME 15 MIDDLE TENNESSEE FIU

JANUARY 4, 2018

71  
66 (OT)

Ocean Bank Convocation Center (468)  
Miami, Fla.

Official Basketball Box Score - Game Totals - Final Statistics

Middle Tennessee vs FIU  
01-04-18 7 p.m. at Ocean Bank Convocation Center, Miami, FL

Middle Tennessee 71 - 10-4, 2-0 C-USA

#	Player	Total FG-FGA	3-PT FG-FGA	FT-FTA	Rebounds OFF DEF TOT	PF	TP	A	T	BK	SL	Min
00	DIXON, Tyrick	0-4	0-2	0-0	1 3 4	3	0	2	2	0	2	31
05	KINGS, Nick	5-10	0-1	7-11	6 6 12	2	17	2	4	0	2	42
13	SIMPSON, Edward	1-2	1-2	0-0	0 1 1	3	3	1	0	1	0	26
20	POTTS, Giddy	9-15	3-6	4-4	0 3 3	4	25	1	0	2	1	43
26	GAMBLE, Karl	0-3	0-0	0-0	1 2 3	0	0	0	1	0	1	13
01	WALTERS, Brandon	5-10	0-0	2-4	4 3 7	5	12	1	3	0	1	31
02	JOHNSON, Anthony	0-1	0-0	0-0	1 0 1	1	0	0	0	0	0	3
03	SIMS, Donovan	0-0	0-0	0-0	0 0 0	0	0	0	0	0	0	2
04	HAWTHORNE, James	0-2	0-1	0-0	1 0 1	0	0	0	1	0	0	3
12	SHELTON-SZMIDT, Th.	0-2	0-0	0-0	0 0 0	0	0	0	0	0	0	0
31	SIMPSON, David	6-8	0-2	2-5	2 3 5	2	14	2	1	1	2	28
	Team				1 2 3							
	<b>Totals</b>	<b>26-63</b>	<b>4-14</b>	<b>15-24</b>	<b>15 23 38</b>	<b>20</b>	<b>71</b>	<b>11</b>	<b>13</b>	<b>3</b>	<b>10</b>	<b>225</b>

FG % 1st Half: 7-32 21.9% 2nd half: 19-24 79.2% OT: 4-7 57.1% Games: 26-63 41.3% Deadball Rebounds 3  
3FG % 1st Half: 3-9 33.3% 2nd half: 1-5 20.0% OT: 0-0 0.0% Games: 4-14 28.6%  
FT % 1st Half: 5-8 62.5% 2nd half: 5-10 50.0% OT: 5-6 83.3% Games: 15-24 62.5%

FIU 66 - 7-8, 1-1 C-USA

#	Player	Total FG-FGA	3-PT FG-FGA	FT-FTA	Rebounds OFF DEF TOT	PF	TP	A	T	BK	SL	Min
03	JACOB, Trejon	6-15	2-6	2-2	1 5 6	3	16	0	1	0	2	42
04	BEARD JR., Brian	4-11	0-3	6-12	1 1 2	1	14	3	5	0	3	43
06	LOCKETT, Eric	5-14	0-1	1-2	1 9 10	3	11	1	2	0	0	43
10	HUSSEIN, Hassan	3-4	0-0	0-0	0 4 4	0	6	1	2	2	0	17
22	DIENG, Elhadji	0-0	0-0	1-2	0 1 1	1	4	1	3	2	0	20
02	VEIRA, Cordell	0-0	0-0	0-0	0 0 0	0	0	0	0	0	0	2
23	WHITAKER, Ronald	1-1	0-0	0-2	1 1 2	2	1	0	0	0	0	0
31	DOUGLAS, Michael	4-7	1-2	3-3	1 3 4	2	12	1	1	0	0	28
32	HARVEY, Jay	2-3	0-0	0-2	4 1 5	4	4	0	2	0	0	22
34	OSAGHAE, Osasumwen	0-1	0-0	0-0	0 2 2	0	0	0	1	0	0	2
	Team				4 2 6							
	<b>Totals</b>	<b>25-56</b>	<b>3-12</b>	<b>13-25</b>	<b>13 29 42</b>	<b>19</b>	<b>66</b>	<b>8</b>	<b>17</b>	<b>4</b>	<b>5</b>	<b>225</b>

FG % 1st Half: 11-32 34.4% 2nd half: 12-19 63.2% OT: 2-5 40.0% Games: 25-56 44.6% Deadball Rebounds 7  
3FG % 1st Half: 1-7 14.3% 2nd half: 2-4 50.0% OT: 0-1 0.0% Games: 3-12 25.0%  
FT % 1st Half: 3-5 60.0% 2nd half: 6-14 42.9% OT: 4-6 66.7% Games: 13-25 52.0%

Officials: James Luckin, Ray Nark, Charles Poole  
Technical fouls: Middle Tennessee-None. FIU-None.  
Attendance: 468

Score by periods	1st	2nd	OT	Total
Middle Tennessee	22	36	13	71
FIU	26	32	8	66

Last FG - MT 01-00:54, FIU 01-00:14.  
Largest lead - MT by 5 01-00:54, FIU by 9 2nd-18:31.  
MT led for 12:07, FIU led for 26:00. Game was tied for 06:53.

Score tied - 10 times.  
Lead changed - 9 times.



## GAME 14 FLORIDA ATLANTIC FIU

DECEMBER 30, 2018

57  
58

Ocean Bank Convocation Center (589)  
Miami, Fla.

Official Basketball Box Score - Game Totals - Final Statistics

Florida Atlantic vs FIU  
12-30-17 7 p.m. at Ocean Bank Convocation Center, Miami, FL

Florida Atlantic 57 - 6-7, 0-1 C-USA

#	Player	Total FG-FGA	3-PT FG-FGA	FT-FTA	Rebounds OFF DEF TOT	PF	TP	A	T	BK	SL	Min
03	Adger, Anthony	3-6	0-1	2-3	0 1 1	4	8	5	3	0	2	29
05	Pfister, William	2-6	0-0	0-0	4 12 16	3	4	1	0	0	0	32
14	Troutman, Gardarius	4-11	3-9	1-2	0 2 2	0	12	0	1	0	0	32
15	Ingram, Jallyn	5-15	1-2	1-1	1 4 5	3	12	3	7	3	0	38
30	Delph, Ronald	3-8	0-0	1-1	0 4 4	4	7	1	1	2	0	14
01	Perry, J'Quan	0-1	0-1	0-0	0 4 4	0	0	0	1	0	0	8
02	Massey, Justin	4-15	1-7	3-4	1 5 6	2	12	1	1	0	0	33
10	Brown, Devorcius	1-3	0-0	0-0	1 0 1	1	2	0	0	0	0	11
32	Smith, Amir	0-0	0-0	0-0	0 0 0	0	0	0	0	0	0	3
	Team				2 2 4							
	<b>Totals</b>	<b>22-65</b>	<b>5-20</b>	<b>8-11</b>	<b>9 34 43</b>	<b>17</b>	<b>57</b>	<b>11</b>	<b>14</b>	<b>5</b>	<b>2</b>	<b>200</b>

FG % 1st Half: 9-32 28.1% 2nd half: 13-33 39.4% Games: 22-65 33.8% Deadball Rebounds 2  
3FG % 1st Half: 1-8 12.5% 2nd half: 4-12 33.3% Games: 5-20 25.0%  
FT % 1st Half: 6-7 85.7% 2nd half: 2-4 50.0% Games: 8-11 72.7%

FIU 58 - 7-7, 1-0 C-USA

#	Player	Total FG-FGA	3-PT FG-FGA	FT-FTA	Rebounds OFF DEF TOT	PF	TP	A	T	BK	SL	Min
03	JACOB, Trejon	6-11	2-4	3-4	0 5 5	3	17	1	0	0	1	30
04	BEARD JR., Brian	5-16	1-3	5-7	1 3 4	1	16	8	3	0	6	37
06	LOCKETT, Eric	1-10	0-1	1-2	1 5 6	2	3	7	0	1	1	35
10	HUSSEIN, Hassan	1-5	0-0	0-0	1 2 3	2	2	0	1	0	0	8
22	DIENG, Elhadji	2-5	0-0	0-1	3 5 8	3	4	0	0	1	1	18
01	BANKS, Isaiah	0-3	0-1	0-0	1 1 2	0	0	0	0	0	0	5
02	VEIRA, Cordell	0-0	0-0	0-0	0 1 1	0	0	0	1	0	0	5
31	DOUGLAS, Michael	3-6	1-2	2-2	0 5 5	0	9	0	0	0	1	32
32	HARVEY, Jay	2-4	0-0	0-0	1 2 3	1	4	0	0	0	0	12
34	OSAGHAE, Osasumwen	0-1	0-0	3-4	2 4 6	3	3	0	1	1	0	10
	Team				1 2 3							
	<b>Totals</b>	<b>20-61</b>	<b>4-11</b>	<b>14-20</b>	<b>11 35 46</b>	<b>15</b>	<b>58</b>	<b>12</b>	<b>13</b>	<b>2</b>	<b>10</b>	<b>200</b>

FG % 1st Half: 10-28 35.7% 2nd half: 10-33 30.3% Games: 20-61 32.8% Deadball Rebounds 2  
3FG % 1st Half: 2-6 33.3% 2nd half: 2-5 40.0% Games: 4-11 36.4%  
FT % 1st Half: 7-10 70.0% 2nd half: 7-10 70.0% Games: 14-20 70.0%

Officials: Zlatan Stead, Jose Carrion, Chance Moore  
Technical fouls: Florida Atlantic-None. FIU-None.  
Attendance: 589

Score by periods	1st	2nd	Total
Florida Atlantic	25	32	57
FIU	29	29	58

Last FG - FIU 2nd-01:17, FIU 2nd-02:30.  
Largest lead - FIU by 8 2nd-06:46, FIU by 9 2nd-16:15.  
FIU led for 07:02, FIU led for 29:06. Game was tied for 03:53.

Score tied - 7 times.  
Lead changed - 9 times.



## GAME 16 UAB FIU

JANUARY 6, 2018

75  
64

Ocean Bank Convocation Center (515)  
Miami, Fla.

Official Basketball Box Score - Game Totals - Final Statistics

UAB vs FIU  
01-06-18 7 p.m. at Ocean Bank Convocation Center, Miami, FL

UAB



# BOX SCORES



## GAME 17 FIU UTSA

JANUARY 11, 2018

79  
76

UTSA Convocation Center (1.218)  
San Antonio, Texas

Official Basketball Box Score - Game Totals - Final Statistics  
FIU vs UTSA  
1/11/18 7:06 PM at San Antonio, Texas (Convocation Center)

FIU 79 = 8-9, 2-2 C-USA

#	Player	Total		3-Ptr		Rebounds		PF	TP	A	TO	BLK	STL	Min
		FG	FGA	FT	FTA	Off	Def							
10	HUSSEIN, Hassan	1-6	0-0	0-0	0-0	2	2	2	2	1	0	1	0	14
22	DIENG, Elhadji	0-0	0-0	4-4	0-0	1	3	4	0	0	0	0	0	10
03	JACOB, Trejon	6-11	3-6	1-5	1-5	6	3	16	0	0	1	1	1	34
04	BEARD JR., Brian	6-14	3-8	5-8	0-4	4	4	20	8	5	0	1	0	36
05	LOCKETT, Eric	7-16	1-1	0-0	3-6	9	3	15	1	4	0	1	1	38
01	BANKS, Isaiah	0-0	0-0	0-0	0-0	0	0	0	0	0	0	0	0	0
02	VEIRA, Cordell	1-3	0-1	0-2	0-2	2	2	2	2	0	0	0	0	18
31	DOUGLAS, Michael	3-6	2-3	2-2	0-4	3	10	1	1	0	3	3	2	32
34	OSAGHAE, Osasumwen	2-2	0-0	6-12	2-5	7	0	10	0	1	5	0	0	24
Team						0	3	3						
Totals		26-58	9-19	18-33	6-32	38	20	79	13	11	7	6	200	
FG % 1st Half: 14-30		46.7%	2nd half: 12-28	42.9%	Games: 26-58	44.8%	Rebounds		3-Ptr		FT % 1st Half: 7-12		58.3%	
3FG % 1st Half: 12-19		63.2%	2nd half: 6-14	42.9%	Games: 18-33	54.5%	2nd half: 6-14		42.9%		FT % 1st Half: 12-19		63.2%	

UTSA 76 = 9-9, 2-3 C-USA

#	Player	FG	FGA	3-Ptr	FT	FTA	Off	Def	TP	PF	A	TO	BLK	STL	Min
03	FROHNIEN, Byron	f	3-6	0-0	2-3	3	8	11	1	8	0	2	1	3	28
25	ALLEN, Nick		3-8	1-3	0-0	2	3	5	4	7	1	1	0	0	20
05	DE NICOLAIO, Giovanni		4-6	2-2	0-0	1	2	3	2	10	2	1	0	1	33
22	WALLACE, Keaton		0-7	0-4	5-5	3	3	4	3	5	1	2	0	0	18
05	WILLBORN III, George	g	5-10	1-1	4-7	1	6	7	15	1	1	1	1	1	26
01	LYLE, Dean		1-3	1-3	0-0	0	3	3	1	3	0	1	0	0	15
02	JACOBSON, Jhivwan		5-15	3-11	9-11	0	3	3	1	22	3	3	0	0	32
11	KARRER, Austin		0-0	0-0	0-0	0	2	2	1	0	0	2	0	0	10
31	RAMLAL, Kendall		0-0	0-0	1-2	0	0	0	2	1	0	0	0	0	2
32	RINGHOLT, James		0-0	0-0	0-0	0	0	0	0	1	0	0	0	0	2
41	VAN ROY, Toby		2-4	0-2	1-2	0	2	2	4	5	2	1	1	0	14
Team							1	0	1						
Totals			23-59	8-26	22-30	9	32	41	24	76	18	14	3	5	200
FG % 1st Half: 12-31		38.7%	2nd half: 11-28	39.3%	Games: 23-59	39.0%	Rebounds		3-Ptr		FT % 1st Half: 4-15		26.7%		
3FG % 1st Half: 4-15		26.7%	2nd half: 4-11	36.4%	Games: 8-26	30.8%	2nd half: 4-11		36.4%		FT % 1st Half: 4-15		26.7%		
FT % 1st Half: 9-13		69.2%	2nd half: 13-17	76.5%	Games: 22-30	73.3%	2nd half: 13-17		76.5%		FT % 1st Half: 9-13		69.2%		

Officials: Rick Crawford, Brent Hampton, Mike Stuart  
Technical fouls: FIU None, UTSA None.  
Attendance: 1218

Score by periods		1st	2nd	Total
FIU		47	32	79
UTSA		37	39	76

Last FG - FIU 2nd-01:43, UTSA 2nd-00:00.  
Largest lead - FIU by 12 1st-11:52, UTSA by 4 1st-35:11.  
FIU led for 36:07, UTSA led for 03:18. Game was tied for 05:52.

Score tied - 0 times.  
Lead changed - 3 times.



## GAME 19 OLD DOMINION FIU

JANUARY 18, 2018

64  
54

Ocean Bank Convocation Center (1.681)  
Miami, Fla.

Official Basketball Box Score - Game Totals - Final Statistics  
Old Dominion vs FIU  
01-18-18 7 p.m. at Ocean Bank Convocation Center, Miami, FL

Old Dominion 64 = 14-4, 5-1 C-USA

#	Player	Total		3-Ptr		Rebounds		PF	TP	A	TO	BLK	STL	Min
		FG	FGA	FT	FTA	Off	Def							
03	STITH, B.J.	3-10	0-4	2-4	0-6	6	3	8	1	4	0	0	35	
04	CAVER, Ahmed	5-15	2-7	0-0	0-3	3	2	12	9	2	1	1	40	
12	HAYNES, Randy	6-8	4-5	2-2	0-6	6	4	18	0	1	0	1	29	
15	PORTER, Trey	4-8	0-0	7-13	2-4	6	0	15	0	2	0	0	28	
26	STITH, Brandon	0-3	0-0	1-2	3-7	10	2	1	4	6	2	0	35	
00	GODWIN, Marquis	1-1	1-1	0-0	0-0	0	0	3	0	0	0	0	2	
00	GREEN, Xavier	1-4	1-3	0-0	0-0	3	3	0	0	0	0	0	14	
13	CARVER, Aaron	2-2	0-0	0-3	4-3	7	1	4	0	0	1	2	17	
Team						3	2	5						
Totals		22-51	8-20	12-24	12-31	43	15	64	14	15	4	4	200	
FG % 1st Half: 9-27		33.3%	2nd half: 13-24	54.2%	Games: 22-51	43.1%	Rebounds		3-Ptr		FT % 1st Half: 5-13		38.5%	
3FG % 1st Half: 5-13		38.5%	2nd half: 3-7	42.9%	Games: 8-20	40.0%	2nd half: 3-7		42.9%		FT % 1st Half: 5-13		38.5%	
FT % 1st Half: 5-12		41.7%	2nd half: 7-12	58.3%	Games: 12-24	50.0%	2nd half: 7-12		58.3%		FT % 1st Half: 5-12		41.7%	

FIU 54 = 8-11, 2-4 C-USA

#	Player	Total	3-Ptr	Rebounds	Off	Def	PF	TP	A	TO	BLK	STL	Min	
		FG	FGA	FT	FTA									
03	JACOB, Trejon	2-12	2-9	1-5	1-1	2	2	7	2	2	0	1	33	
04	BEARD JR., Brian	6-15	2-7	2-2	1-3	4	1	16	7	3	0	3	37	
05	LOCKETT, Eric	4-7	0-0	2-3	1-7	8	3	10	4	3	0	1	38	
10	HUSSEIN, Hassan	1-5	0-0	0-0	1-1	2	0	2	0	1	0	0	11	
22	DIENG, Elhadji	0-1	0-0	0-2	2-1	3	2	0	0	1	0	1	9	
02	VEIRA, Cordell	0-0	0-0	0-0	0-0	0	0	0	0	0	0	0	3	
21	CHRISTENSEN, Kasper	1-6	1-5	0-0	0-1	1	1	3	0	0	2	1	15	
31	DOUGLAS, Michael	3-7	3-4	0-0	4-8	3	9	1	1	0	2	2	24	
32	HARVEY, Jay	1-2	0-0	1-4	3-0	3	4	3	0	1	0	0	14	
34	OSAGHAE, Osasumwen	2-2	0-0	0-0	0-4	3	4	0	0	0	4	1	16	
	Team				0	3	3							
Totals		20-57	8-25	6-16	13-25	38	19	54	14	13	6	10	200	
FG % 1st Half: 10-29		34.5%	2nd half: 10-28	35.7%	Games: 20-57	35.1%	Rebounds		3-Ptr		FT % 1st Half: 4-13		30.8%	
3FG % 1st Half: 4-13		30.8%	2nd half: 4-12	33.3%	Games: 8-25	32.0%	2nd half: 4-12		33.3%		FT % 1st Half: 4-13		30.8%	
FT % 1st Half: 4-13		30.8%	2nd half: 2-3	66.7%	Games: 6-16	37.5%	2nd half: 2-3		66.7%		FT % 1st Half: 4-13		30.8%	

Officials: Tom Eades, Brent Smith, Jeffery Anderson  
Technical fouls: Old Dominion None, FIU None.  
Attendance: 1681

Score by periods		1st	2nd	Total
Old Dominion		28	36	64
FIU		28	26	54

Last FG - ODU 2nd-02:11, FIU 2nd-00:30.  
Largest lead - ODU by 24 2nd-05:46, FIU by 4 1st-06:49.  
ODU led for 21:05, FIU led for 14:18. Game was tied for 04:37.

Score tied - 4 times.  
Lead changed - 4 times.



## GAME 18 FIU UTEP

JANUARY 13, 2018

68  
72

Don Haskins Center (6.074)  
El Paso, Texas

Official Basketball Box Score - Game Totals - Final Statistics  
FIU vs UTEP  
01/13/18 7 p.m. at El Paso, Texas (Don Haskins Center)

FIU 68 = 8-10, 2-3 C-USA

#	Player	FG	FGA	FT	FTA	Off	Def	TP	A	TO	BLK	STL	Min
10	HUSSEIN, Hassan	9-15	0-1	3-2	4-5	9	1	19	0	1	0	0	26
22	DIENG, Elhadji	0-0	0-0	0-0	0-0	0	0	2	0	0	0	0	7
03	JACOB, Trejon	0-5	0-4	1-4	2-3	5	1	1	2	1	0	0	35
04	BEARD JR., Brian	3-9	0-4	7-10	0-4	4	13	6	0	0	0	0	36
05	LOCKETT, Eric	2-9	0-2	4-6	1-4	5	8	5	1	0	1	1	37
01	BANKS, Isaiah	0-2	0-1	0-0	0-0	0	0	1	0	0	0	1	5
02	VEIRA, Cordell	1-2	1-2	0-1	0-0	0	0	0	0	0	0	0	7
21	CHRISTENSEN, Kasper	1-1	1-1	0-0	0-0	0	0	1	3	0	0	0	1
23	WHITAKER, Ronald	0-1	0-1	0-0	0-1	1	0	0	0	0	0	0	2
31	DOUGLAS, Michael	8-14	2-5	1-5	2-8	10	4	19	1	0	0	0	29
32	HARVEY, Jay	0-0	0-0	0-0	0-0	0	0	0	0	0	0	0	1
34	OSAGHAE, Osasumwen	1-2	0-0	0-0	3-6	3	2	0	1	0	0	0	14
	Team					0	0						
Totals		25-60	4-21	14-30	12-28	40	22	68	14	5	1	1	200

# BOX SCORES



## GAME 21 FIU RICE

JANUARY 25, 2018

64  
73

Tudor Fieldhouse (1,485)  
Houston, Texas

Official Basketball Box Score -- Game Totals -- Final Statistics  
FIU vs Rice  
01/25/18 7 p.m. at Houston, Texas (Tudor Fieldhouse)

FIU 64 • 9-12, 3-5 C-USA

#	Player	Total		3-Pr		Rebounds		PF	TP	A	TO	Bk	Stl	Min			
		FG	F-GA	FG	F-TA	Off	Def										
10	HUSSEIN, Hassan	4	10	0	0	1	2	3	4	8	0	0	0	17			
22	DIENG, Elnadi	0	2	0	0	0	0	0	1	0	0	0	0	5			
03	JACOB, Trejon	7	21	5	12	3	1	7	8	4	22	1	2	0	39		
04	BEARD JR., Brian	9	16	1	5	3	4	0	4	1	22	5	1	0	39		
05	LOCKETT, Eric	2	6	0	1	1	2	1	4	5	3	5	1	2	0	1	36
01	BANKS, Isaiah	0	0	0	0	0	1	1	0	0	0	0	0	0	0	3	
02	VEIRA, Cordell	0	2	0	1	0	0	0	0	0	0	0	0	0	0	3	
21	CHRISTENSEN, Kasper	0	1	0	1	0	0	0	0	2	0	0	0	0	0	6	
31	DOUGLAS, Michael	1	7	0	2	0	2	4	2	2	1	1	0	1	23		
02	HARVEY, Jay	1	1	0	0	0	2	1	3	2	2	0	0	0	4		
34	OSAGHAE, Osasumwen	1	3	0	0	1	5	6	4	3	0	0	5	0	22		
Team																	
Totals		25	69	6	22	8	11	10	28	38	23	64	8	6	5	4	200

FG % 1st Half: 11-31 35.5% 2nd half: 14-38 36.8% Game: 25-69 36.2%  
3FG % 1st Half: 2-11 18.2% 2nd half: 4-11 36.4% Game: 6-22 27.3%  
FT % 1st Half: 4-6 66.7% 2nd half: 4-5 80.0% Game: 6-22 72.7%

Rice 73 • 5-16, 2-6 C-USA

#	Player	Total		3-Ptr		Rebounds		PF	TP	A	TO	Bk	Stl	Min		
		FG	F-GA	FG	F-TA	Off	Def									
13	OSBORNE, Malik	5	10	3	5	1	4	5	3	16	2	2	0	0	30	
14	HUNTER, Najja	1	7	0	2	0	3	5	0	2	0	1	1	1	18	
00	CASHAW, Connor	2	8	0	1	8	13	1	12	7	0	0	1	34		
09	ADAMS, Ake	3	7	2	4	4	0	3	3	12	2	3	0	0	27	
15	MENCY, Bishop	4	8	3	7	1	4	2	1	0	12	1	0	1	34	
10	MARTIN, Robert	4	7	0	2	0	1	3	4	2	8	1	0	0	19	
11	LESTER, Miles	0	2	0	1	0	1	0	1	0	0	3	1	0	13	
30	MEYER, Austin	4	6	0	0	1	2	6	8	3	9	0	4	3	20	
35	HARRISON, Tim	1	3	0	1	0	0	3	3	0	2	0	1	0	5	
	Team					1	2									
Totals		24	58	8	23	17	28	13	35	48	12	73	16	12	5	2

FG % 1st Half: 12-30 40.0% 2nd half: 12-28 42.9% Game: 24-58 41.4%  
3FG % 1st Half: 3-12 25.0% 2nd half: 5-11 45.5% Game: 8-23 34.8%  
FT % 1st Half: 5-7 71.4% 2nd half: 12-21 57.1% Game: 17-28 60.7%

Officials: Ray Natik, Raymond Stynes, Keith Kimble  
Technical fouls: FIU-None, Rice-None.  
Attendance: 1485

Score by periods		1st	2nd	Total
FIU		28	36	64
RICE		32	41	73

Last FG - FIU 2nd-00:09, RICE 2nd-00:57.  
Largest lead - FIU by 8 1st-17:52, RICE by 11 2nd-00:50.  
FIU led for 11:31. RICE led for 23:49. Game was tied for 04:40.

Score tied - 7 times.  
Lead changed - 11 times.



## GAME 23 SOUTHERN MISS FIU

FEBRUARY 1, 2018

70  
76

Ocean Bank Convocation Center (1,263)  
Miami, Fla.

Official Basketball Box Score -- Game Totals -- Final Statistics  
Southern Miss vs FIU  
02-01-18 7 p.m. at Ocean Bank Convocation Center, Miami, FL

Southern Miss 70 • 11-12, 4-6 C-USA

#	Player	Total		3-Ptr		Rebounds		PF	TP	A	TO	Bk	Stl	Min			
		FG	F-GA	FG	F-TA	Off	Def										
00	MAGEE, Dominic	5	13	0	6	1	2	7	2	11	2	2	1	0	33		
01	EDWARDS, Cortez	7	10	3	3	0	2	5	6	4	17	2	3	0	1	39	
05	GRIFFIN, Tyree	6	15	2	6	3	7	3	2	5	3	17	11	4	0	1	38
12	ROWE, Tim	3	6	1	2	0	0	1	1	0	7	0	0	1	1	12	
20	HOLLAND, Kevin	1	6	1	4	0	0	1	1	2	3	1	0	0	2	35	
02	RICHARDSON, D'Angelo	0	0	0	0	0	1	1	4	0	0	1	1	0	2	9	
11	DRAINE, LaDarius	4	7	3	6	0	0	1	4	5	4	11	1	1	1	0	18
15	DAVIS, Eddie	1	2	0	0	0	0	1	1	2	2	0	0	0	0	10	
21	HAMPTON, Anfernee	1	2	0	0	0	0	1	1	2	1	2	1	0	0	0	6
Team																	
Totals		28	61	10	27	4	11	10	23	33	22	70	18	11	3	7	200

FG % 1st Half: 11-26 42.3% 2nd half: 17-35 48.6% Game: 28-61 45.9%  
3FG % 1st Half: 3-10 30.0% 2nd half: 7-17 41.2% Game: 10-27 37.0%  
FT % 1st Half: 3-6 50.0% 2nd half: 1-5 20.0% Game: 4-11 36.4%

FIU 76 • 10-13, 4-6 C-USA

#	Player	Total		3-Ptr		Rebounds		PF	TP	A	TO	Bk	Stl	Min	
		FG	F-GA	FG	F-TA	Off	Def								
03	JACOB, Trejon	4	11	2-7	1-2	0	8	8	4	11	2	1	0	2	39
04	BEARD JR., Brian	7	14	2-6	7-10	0	7	7	0	23	7	2	0	2	33
05	LOCKETT, Eric	4	10	0-1	1-2	1	2	5	9	1	2	0	9	1	40
10	HUSSEIN, Hassan	2	3	0-0	4-5	0	3	3	1	8	1	3	1	0	23
32	HARVEY, Jay	0	1	0-0	0-2	3	3	1	0	0	0	0	0	0	15
02	VEIRA, Cordell	0	1	0-0	0-0	0	0	0	1	0	0	0	0	0	12
31	DOUGLAS, Michael	5	10	1-2	4-3	0	3	3	15	1	0	0	0	1	23
34	OSAGHAE, Osasumwen	3	3	0-0	4-10	2	2	4	1	10	0	1	1	0	9
	Team					3	1	4							
Totals		25-53	5-16	21-35	11	26	37	11	76	12	9	2	6	200	

FG % 1st Half: 13-31 41.9% 2nd half: 12-22 54.5% Game: 25-53 47.2%  
3FG % 1st Half: 2-9 22.2% 2nd half: 3-7 42.9% Game: 5-16 31.3%  
FT % 1st Half: 3-6 50.0% 2nd half: 18-29 62.1% Game: 21-35 60.0%

Officials: Patrick Adams, Rick Crawford, Bert Smith  
Technical fouls: Southern Miss-None, FIU-None.  
Attendance: 1263

Score by periods		1st	2nd	Total
Southern Miss		28	42	70
FIU		31	45	76

Last FG - USM 2nd-00:04, FIU 2nd-03:33.  
Largest lead - USM by 5 1st-18:18, FIU by 13 2nd-17:38.  
USM led for 05:23. FIU led for 28:57. Game was tied for 05:40.

Score tied - 3 times.  
Lead changed - 5 times.



## GAME 22 FIU NORTH TEXAS

JANUARY 27, 2018

67  
69 (OT)

UNT Coliseum - The Super Pit (2,096)  
Denton, Texas

Official Basketball Box Score -- Game Totals -- Final Statistics  
FIU vs North Texas  
01-27-18 5:00 p.m. at Denton, TX (The Super Pit)

FIU 67 • 9-13, 3-6 C-USA

#	Player	Total		3-Ptr		Rebounds		PF	TP	A	TO	Bk	Stl	Min	
		FG-FG%	FG-FG%	FT-FTA	Off	Def									
10	HUSSEIN, Hassan	1	0-1	0-0	0	2	2	2	0	1	0	0	0	17	
32	HARVEY, Jay	1	1-3	0-0	2	4	2	6	3	4	0	0	0	28	
03	JACOB, Trejon	9	0-6	0-3	2-2	0	5	2	4	1	1	1	2	41	
04	BEARD JR., Brian	8	8-17	2-7	4-8	0	3	3	22	4	6	0	2	45	
05	LOCKETT, Eric	9	11-21	1-2	3-4	5	6	11	3	26	3	1	1	44	
02	VEIRA, Cordell	0	0-0	0-0	0-0	0	0	0	0	0	0	0	0	1	4
31	DOUGLAS, Michael	2	2-11	0-6	1-2	1	2	1	2	3	5	0	0	3	29
34	OSAGHAE, Osasumwen	3	3-6	0-0	0-0	4	0	4	5	6	0	1	0	0	17
Team						1	2	3				1	0		
Totals			26-65	3-18	12-20	15	22	37	22	67	8	11	2	8	225

FG % 1st Half: 13-23 56.5% 2nd half: 10-36 27.8% OT: 3-6 50.0% Game: 26-65 40.0%  
3FG % 1st Half: 2-8 25.0% 2nd half: 1-9 11.1% OT: 0-1 0.0% Game: 3-18 16.7%  
FT % 1st Half: 7-12 58.3% 2nd half: 5-8 62.5% OT: 0-0 0.0% Game: 12-20 60.0%  
3

North Texas 69 • 12-10, 5-4 C-USA

#	Player	Total		3-Ptr		Rebounds		PF	TP	A	TO	Bk	Stl	Min
		FG-FG%	FT-FT%	Off	Def	Total								
20	ARIKAWA, Tope	f 1-4	0-0	2-4	3	3	6	2	4	1	2	1	0	26
24	SIMMONS, Zachary	f 4-7	0-0	0-0	5	7	12	5	8	0	5	3	0	24
00	WOOLRIDGE, Ryan	g 7-10	0-0	7-11	0	5	5	0	21	6	4	0	0	45
01	LAWSON, A.J.	g 2-7	0-0	4-4	1	3	4	1	8	1	3	0	1	29
03	SMART, Roosevelt	g 4-13	4-10	4-4	0	3	3	2	16	0	2	0	0	35
23	HOLSTON, Allante	0-0	0-0	1-2	1	1	0	1	0	0	0	0	0	7
02	MILLER, Michael	0-1	0-0	0-0	1	0	1	0	0	0	0	0	0	3
50	TEMARA, Shane	1-5	0-3	0-0	1	1	2	0	2	3	0	0	0	18
55	DRAPER, DJ	3-7	3-7	0-0	1	3	4	3	9	2	2	0	3	31
	Team				3	2	5							
Totals		22-54	7-20	18-25	14	29	43	14	69	10	20	7	4	224



2017-18 FIU Basketball  
FIU Combined Team Statistics (as of Feb 03, 2018)  
All games



RECORD:	OVERALL	HOME	AWAY	NEUTRAL
ALL GAMES	11-13	8-7	2-5	1-1
CONFERENCE	5-6	4-3	1-3	0-0
NON-CONFERENCE	6-7	4-4	1-2	1-1

#	Player	gp-gs	min	avg	Total		3-Point		F-Throw		Rebounds				pf	dq	a	to	blk	stl	pts	avg
					fg-fga	fg%	3fg-fga	3fg%	ft-fa	ft%	off	def	tot	avg								
04	BEARD JR., Brian	23-23	815	35.4	123-294	.418	28-107	.262	104-162	.642	6	80	86	3.7	57	1	129	71	0	70	378	16.4
03	JACOB, Trejon	24-22	817	34.0	126-290	.434	56-153	.366	46-77	.597	18	95	113	4.7	43	0	18	26	6	26	354	14.8
05	LOCKETT, Eric	24-24	885	36.9	131-277	.473	14-37	.378	65-91	.714	28	122	150	6.3	58	2	73	48	11	32	341	14.2
20	NUNEZ JR., Willy	6-0	160	26.7	28-72	.389	15-43	.349	5-14	.357	5	9	14	2.3	10	0	5	5	1	3	76	12.7
00	STAMPS, Josh	3-2	78	26.0	10-28	.357	9-22	.409	3-4	.750	4	5	9	3.0	2	0	4	5	0	1	32	10.7
31	DOUGLAS, Michael	23-0	462	20.1	48-124	.387	19-55	.345	32-49	.653	23	60	83	3.6	48	2	7	11	1	21	147	6.4
10	HUSSEIN, Hassan	24-24	472	19.7	61-143	.427	0-5	.000	27-36	.750	24	63	87	3.6	52	0	9	28	12	8	149	6.2
34	OSAGHAE, Osasumw	19-0	226	11.9	18-31	.581	0-0	.000	18-36	.500	19	46	65	3.4	34	1	1	10	26	2	54	2.8
01	BANKS, Isaiah	16-0	135	8.4	16-34	.471	5-16	.313	2-5	.400	8	12	20	1.3	11	0	6	5	3	4	39	2.4
23	WHITAKER, Ronald	14-0	111	7.9	14-27	.519	1-6	.167	1-4	.250	9	13	22	1.6	20	0	4	7	3	3	30	2.1
21	CHRISTENSEN, Kasp	8-0	49	6.1	5-15	.333	5-14	.357	2-3	.667	0	4	4	0.5	7	0	1	1	3	3	17	2.1
32	HARVEY, Jay	22-5	334	15.2	12-32	.375	0-0	.000	7-25	.280	32	25	57	2.6	45	1	2	13	4	3	31	1.4
02	VEIRA, Cordell	23-1	202	8.8	10-38	.263	6-18	.333	5-16	.313	3	22	25	1.1	16	0	23	9	2	6	31	1.3
22	DIENG, Elhadji	20-19	201	10.1	8-24	.333	0-0	.000	7-27	.259	16	26	42	2.1	39	0	1	6	11	3	23	1.2
Team											37	48	85					12				
Total.....		24	4947		610-1429	.427	158-476	.332	324-549	.590	232	630	862	35.9	442	7	283	257	83	185	1702	70.9
Opponents.....		24	4954		593-1387	.428	176-525	.335	317-476	.666	251	717	968	40.3	431	-	316	363	83	109	1679	70.0

TEAM STATISTICS	FIU	OPP
SCORING	1702	1679
Points per game	70.9	70.0
Scoring margin	+1.0	-
FIELD GOALS-ATT	610-1429	593-1387
Field goal pct	.427	.428
3 POINT FG-ATT	158-476	176-525
3-point FG pct	.332	.335
3-pt FG made per game	6.6	7.3
FREE THROWS-ATT	324-549	317-476
Free throw pct	.590	.666
F-Throws made per game	13.5	13.2
REBOUNDS	862	968
Rebounds per game	35.9	40.3
Rebounding margin	-4.4	-
ASSISTS	283	316
Assists per game	11.8	13.2
TURNOVERS	257	363
Turnovers per game	10.7	15.1
Turnover margin	+4.4	-
Assist/turnover ratio	1.1	0.9
STEALS	185	109
Steals per game	7.7	4.5
BLOCKS	83	83
Blocks per game	3.5	3.5
ATTENDANCE	14807	16718
Home games-Avg/Game	15-987	7-2244
Neutral site-Avg/Game	-	2-506

Date	Opponent		Score	Att.
11-10-17	FLORIDA MEMORIAL	W	70-47	731
11-12-17	STETSON	Lot	64-70	605
\$ 11-17-17	vs Elon	Lo3	87-95	0
\$ 11-18-17	at Milwaukee	L	51-66	1313
\$ 11-19-17	vs Concordia-St. Paul	W	77-67	1013
11-27-17	SOUTH CAROLINA	L	61-78	1335
11-29-17	FLORIDA NATIONAL	W	79-61	683
12-02-17	SOUTH ALABAMA	W	87-58	653
12-11-17	at USF	W	65-53	2040
12-13-17	at North Florida	L	85-87	1479
12-16-17	JMU	L	67-76	620
12-19-17	FGCU	W	91-88	509
12-22-17	HARTFORD	L	72-79	497
* 12-30-17	FLORIDA ATLANTIC	W	58-57	589
* 01-04-18	MIDDLE TENNESSEE	Lot	66-71	468
* 01-06-18	UAB	L	64-75	515
* 01-11-18	at UTSA	W	79-76	1218
* 01-13-18	at UTEP	L	68-72	6074
* 01-18-18	OLD DOMINION	L	54-64	1681
* 01-20-18	CHARLOTTE	W	79-59	2195
* 01-25-18	at Rice	L	64-73	1485
* 01-27-18	at North Texas	Lot	67-69	2096
* 02-01-18	SOUTHERN MISS	W	76-70	1263
* 02-03-18	LOUISIANA TECH	W	71-68	2463

\$ Black & Gold Shootout, Milwaukee, Wisconsin  
\* Conference USA Game

Score by Periods	1st	2nd	OT	OT2	OT3	Totals
FIU	811	848	31	4	8	1702
Opponents	769	846	44	4	16	1679





2017-18 FIU Basketball  
FIU Combined Team Statistics (as of Feb 03, 2018)  
CUSA games only



RECORD:	OVERALL	HOME	AWAY	NEUTRAL
ALL GAMES	5-6	4-3	1-3	0-0
CONFERENCE	5-6	4-3	1-3	0-0
NON-CONFERENCE	0-0	0-0	0-0	0-0

#	Player	gp-gs	min	avg	Total		3-Point		F-Throw		Rebounds				pf	dq	a	to	blk	stl	pts	avg
					fg-fga	fg%	3fg-fga	3fg%	ft-fa	ft%	off	def	tot	avg								
04	BEARD JR., Brian	11-11	409	37.2	64-148	.432	17-53	.321	51-76	.671	3	40	43	3.9	20	0	75	31	0	30	196	17.8
03	JACOB, Trejon	11-11	407	37.0	48-129	.372	26-77	.338	18-32	.563	11	48	59	5.4	25	0	10	10	3	12	140	12.7
05	LOCKETT, Eric	11-11	404	36.7	50-122	.410	3-14	.214	33-46	.717	14	52	66	6.0	29	1	26	27	1	10	136	12.4
31	DOUGLAS, Michael	11-0	300	27.3	40-92	.435	16-38	.421	17-22	.773	17	40	57	5.2	31	2	7	5	0	13	113	10.3
00	STAMPS, Josh	1-0	17	17.0	3-5	.600	2-3	.667	0-0	.000	0	0	0	0.0	1	0	0	0	0	1	8	8.0
10	HUSSEIN, Hassan	11-11	167	15.2	23-62	.371	0-1	.000	7-9	.778	9	23	32	2.9	16	0	3	11	4	2	53	4.8
34	OSAGHAE, Osasumw	11-0	170	15.5	14-26	.538	0-0	.000	14-30	.467	15	36	51	4.6	24	1	1	8	20	1	42	3.8
21	CHRISTENSEN, Kasp	5-0	44	8.8	5-14	.357	5-13	.385	2-3	.667	0	4	4	0.8	6	0	1	1	2	3	17	3.4
32	HARVEY, Jay	10-3	139	13.9	9-21	.429	0-0	.000	4-16	.250	23	9	32	3.2	20	0	1	4	2	0	22	2.2
22	DIENG, Elhadji	8-8	88	11.0	2-9	.222	0-0	.000	5-16	.313	5	11	16	2.0	18	0	0	4	5	2	9	1.1
23	WHITAKER, Ronald	2-0	8	4.0	1-2	.500	0-1	.000	0-2	.000	1	2	3	1.5	2	0	1	0	0	0	2	1.0
01	BANKS, Isaiah	5-0	30	6.0	1-8	.125	0-4	.000	1-1	1.000	3	3	6	1.2	1	0	1	3	1	0	3	0.6
02	VEIRA, Cordell	10-0	67	6.7	2-10	.200	1-4	.250	0-4	.000	0	4	4	0.4	4	0	4	2	0	2	5	0.5
Team											14	19	33				5					
Total.....		11	2250		262-648	.404	70-208	.337	152-257	.591	115	291	406	36.9	197	4	130	111	38	76	746	67.8
Opponents.....		11	2249		268-636	.421	70-227	.308	148-220	.673	122	326	448	40.7	194	-	136	150	43	48	754	68.5

TEAM STATISTICS	FIU	OPP
SCORING	746	754
Points per game	67.8	68.5
Scoring margin	-0.7	-
FIELD GOALS-ATT	262-648	268-636
Field goal pct	.404	.421
3 POINT FG-ATT	70-208	70-227
3-point FG pct	.337	.308
3-pt FG made per game	6.4	6.4
FREE THROWS-ATT	152-257	148-220
Free throw pct	.591	.673
F-Throws made per game	13.8	13.5
REBOUNDS	406	448
Rebounds per game	36.9	40.7
Rebounding margin	-3.8	-
ASSISTS	130	136
Assists per game	11.8	12.4
TURNOVERS	111	150
Turnovers per game	10.1	13.6
Turnover margin	+3.5	-
Assist/turnover ratio	1.2	0.9
STEALS	76	48
Steals per game	6.9	4.4
BLOCKS	38	43
Blocks per game	3.5	3.9
ATTENDANCE	9174	10873
Home games-Avg/Game	7-1311	4-2718
Neutral site-Avg/Game	-	0-0

Date	Opponent		Score	Att.
* 12-30-17	FLORIDA ATLANTIC	W	58-57	589
* 01-04-18	MIDDLE TENNESSEE	Lot	66-71	468
* 01-06-18	UAB	L	64-75	515
* 01-11-18	at UTSA	W	79-76	1218
* 01-13-18	at UTEP	L	68-72	6074
* 01-18-18	OLD DOMINION	L	54-64	1681
* 01-20-18	CHARLOTTE	W	79-59	2195
* 01-25-18	at Rice	L	64-73	1485
* 01-27-18	at North Texas	Lot	67-69	2096
* 02-01-18	SOUTHERN MISS	W	76-70	1263
* 02-03-18	LOUISIANA TECH	W	71-68	2463

\$ Black & Gold Shootout, Milwaukee, Wisconsin

\* Conference USA Game

Score by Periods	1st	2nd	OT	Totals
FIU	342	390	14	746
Opponents	329	404	21	754



2017-18 FIU Basketball  
FIU Combined Team Statistics (as of Feb 04, 2018)  
Non-conference games



RECORD:	OVERALL	HOME	AWAY	NEUTRAL
ALL GAMES	6-7	4-4	1-2	1-1
CONFERENCE	0-0	0-0	0-0	0-0
NON-CONFERENCE	6-7	4-4	1-2	1-1

#	Player	gp-gs	min	avg	Total		3-Point		F-Throw		Rebounds				pf	dq	a	to	blk	stl	pts	avg
					fg-fga	fg%	3fg-fga	3fg%	ft-fa	ft%	off	def	tot	avg								
03	JACOB, Trejon	13-11	410	31.5	78-161	.484	30-76	.395	28-45	.622	7	47	54	4.2	18	0	8	16	3	14	214	16.5
05	LOCKETT, Eric	13-13	481	37.0	81-155	.523	11-23	.478	32-45	.711	14	70	84	6.5	29	1	47	21	10	22	205	15.8
04	BEARD JR., Brian	12-12	406	33.8	59-146	.404	11-54	.204	53-86	.616	3	40	43	3.6	37	1	54	40	0	40	182	15.2
20	NUNEZ JR., Willy	6-0	160	26.7	28-72	.389	15-43	.349	5-14	.357	5	9	14	2.3	10	0	5	5	1	3	76	12.7
00	STAMPS, Josh	2-2	61	30.5	7-23	.304	7-19	.368	3-4	.750	4	5	9	4.5	1	0	4	5	0	0	24	12.0
10	HUSSEIN, Hassan	13-13	305	23.5	38-81	.469	0-4	.000	20-27	.741	15	40	55	4.2	36	0	6	17	8	6	96	7.4
01	BANKS, Isaiah	11-0	105	9.5	15-26	.577	5-12	.417	1-4	.250	5	9	14	1.3	10	0	5	2	2	4	36	3.3
31	DOUGLAS, Michael	12-0	162	13.5	8-32	.250	3-17	.176	15-27	.556	6	20	26	2.2	17	0	0	6	1	8	34	2.8
23	WHITAKER, Ronald	12-0	103	8.6	13-25	.520	1-5	.200	1-2	.500	8	11	19	1.6	18	0	3	7	3	3	28	2.3
02	VEIRA, Cordell	13-1	135	10.4	8-28	.286	5-14	.357	5-12	.417	3	18	21	1.6	12	0	19	7	2	4	26	2.0
34	OSAGHAE, Osasumw	8-0	56	7.0	4-5	.800	0-0	.000	4-6	.667	4	10	14	1.8	10	0	0	2	6	1	12	1.5
22	DIENG, Elhadji	12-11	113	9.4	6-15	.400	0-0	.000	2-11	.182	11	15	26	2.2	21	0	1	2	6	1	14	1.2
32	HARVEY, Jay	12-2	195	16.3	3-11	.273	0-0	.000	3-9	.333	9	16	25	2.1	25	1	1	9	2	3	9	0.8
21	CHRISTENSEN, Kasp	3-0	5	1.7	0-1	.000	0-1	.000	0-0	.000	0	0	0	0.0	1	0	0	0	1	0	0	0.0
Team											23	29	52					7				
Total.....		13	2697		348-781	.446	88-268	.328	172-292	.589	117	339	456	35.1	245	3	153	146	45	109	956	73.5
Opponents.....		13	2705		325-751	.433	106-298	.356	169-256	.660	129	391	520	40.0	237	-	180	213	40	61	925	71.2

TEAM STATISTICS	FIU	OPP	Date	Opponent	Score	Att.
SCORING	956	925	11-10-17	FLORIDA MEMORIAL	W 70-47	731
Points per game	73.5	71.2	11-12-17	STETSON	Lot 64-70	605
Scoring margin	+2.4	-	\$ 11-17-17	vs Elon	Lo3 87-95	0
FIELD GOALS-ATT	348-781	325-751	\$ 11-18-17	at Milwaukee	L 51-66	1313
Field goal pct	.446	.433	\$ 11-19-17	vs Concordia-St. Paul	W 77-67	1013
3 POINT FG-ATT	88-268	106-298	11-27-17	SOUTH CAROLINA	L 61-78	1335
3-point FG pct	.328	.356	11-29-17	FLORIDA NATIONAL	W 79-61	683
3-pt FG made per game	6.8	8.2	12-02-17	SOUTH ALABAMA	W 87-58	653
FREE THROWS-ATT	172-292	169-256	12-11-17	at USF	W 65-53	2040
Free throw pct	.589	.660	12-13-17	at North Florida	L 85-87	1479
F-Throws made per game	13.2	13.0	12-16-17	JMU	L 67-76	620
REBOUNDS	456	520	12-19-17	FGCU	W 91-88	509
Rebounds per game	35.1	40.0	12-22-17	HARTFORD	L 72-79	497
Rebounding margin	-4.9	-				
ASSISTS	153	180				
Assists per game	11.8	13.8				
TURNOVERS	146	213				
Turnovers per game	11.2	16.4				
Turnover margin	+5.2	-				
Assist/turnover ratio	1.0	0.8				
STEALS	109	61				
Steals per game	8.4	4.7				
BLOCKS	45	40				
Blocks per game	3.5	3.1				
ATTENDANCE	5633	5845				
Home games-Avg/Game	8-704	3-1611				
Neutral site-Avg/Game	-	2-506				

\$ Black & Gold Shootout, Milwaukee, Wisconsin

\* Conference USA Game

Score by Periods	1st	2nd	OT	OT2	OT3	Totals
FIU	469	458	17	4	8	956
Opponents	440	442	23	4	16	925



2017-18 FIU Basketball  
FIU Combined Team Statistics (as of Feb 04, 2018)  
Home games



RECORD:	OVERALL	HOME	AWAY	NEUTRAL
ALL GAMES	8-7	8-7	0-0	0-0
CONFERENCE	4-3	4-3	0-0	0-0
NON-CONFERENCE	4-4	4-4	0-0	0-0

#	Player	gp-gs	min	avg	Total		3-Point		F-Throw		Rebounds				pf	dq	a	to	blk	stl	pts	avg
					fg-fga	fg%	3fg-fga	3fg%	ft-fa	ft%	off	def	tot	avg								
03	JACOB, Trejon	15-14	509	33.9	90-195	.462	42-105	.400	27-47	.574	12	55	67	4.5	25	0	8	18	2	16	249	16.6
04	BEARD JR., Brian	15-15	515	34.3	72-179	.402	16-61	.262	68-101	.673	6	47	53	3.5	36	1	93	47	0	51	228	15.2
20	NUNEZ JR., Willy	4-0	103	25.8	22-48	.458	14-32	.438	0-7	.000	3	4	7	1.8	7	0	4	3	1	3	58	14.5
05	LOCKETT, Eric	15-15	537	35.8	75-154	.487	6-18	.333	49-65	.754	10	72	82	5.5	35	1	44	29	5	25	205	13.7
00	STAMPS, Josh	2-1	39	19.5	7-15	.467	6-11	.545	3-4	.750	2	2	4	2.0	1	0	1	3	0	1	23	11.5
31	DOUGLAS, Michael	14-0	281	20.1	28-68	.412	14-31	.452	21-28	.750	14	38	52	3.7	26	1	4	8	1	10	91	6.5
10	HUSSEIN, Hassan	15-15	261	17.4	28-77	.364	0-3	.000	20-26	.769	13	36	49	3.3	29	0	3	18	8	3	76	5.1
34	OSAGHAE, Osasumw	13-0	142	10.9	11-18	.611	0-0	.000	11-22	.500	8	32	40	3.1	21	0	1	6	15	2	33	2.5
21	CHRISTENSEN, Kasp	6-0	42	7.0	4-13	.308	4-12	.333	2-3	.667	0	4	4	0.7	4	0	1	1	3	3	14	2.3
01	BANKS, Isaiah	9-0	80	8.9	9-18	.500	1-7	.143	1-3	.333	5	6	11	1.2	7	0	5	5	2	3	20	2.2
32	HARVEY, Jay	14-4	231	16.5	9-23	.391	0-0	.000	5-20	.250	22	15	37	2.6	30	1	2	9	3	1	23	1.6
23	WHITAKER, Ronald	9-0	65	7.2	6-13	.462	0-3	.000	1-4	.250	5	7	12	1.3	15	0	4	7	2	2	13	1.4
22	DIENG, Elhadji	12-11	136	11.3	6-15	.400	0-0	.000	3-19	.158	13	17	30	2.5	23	0	1	6	8	3	15	1.3
02	VEIRA, Cordell	14-0	106	7.6	3-14	.214	0-4	.000	5-11	.455	3	11	14	1.0	10	0	12	6	0	5	11	0.8
Team											28	31	59					11				
Total.....		15	3047		370-850	.435	103-287	.359	216-360	.600	144	377	521	34.7	269	4	183	177	50	128	1059	70.6
Opponents.....		15	3055		371-858	.432	107-322	.332	172-273	.630	162	422	584	38.9	280	-	204	236	49	78	1021	68.1

TEAM STATISTICS	FIU	OPP
SCORING	1059	1021
Points per game	70.6	68.1
Scoring margin	+2.5	-
FIELD GOALS-ATT	370-850	371-858
Field goal pct	.435	.432
3 POINT FG-ATT	103-287	107-322
3-point FG pct	.359	.332
3-pt FG made per game	6.9	7.1
FREE THROWS-ATT	216-360	172-273
Free throw pct	.600	.630
F-Throws made per game	14.4	11.5
REBOUNDS	521	584
Rebounds per game	34.7	38.9
Rebounding margin	-4.2	-
ASSISTS	183	204
Assists per game	12.2	13.6
TURNOVERS	177	236
Turnovers per game	11.8	15.7
Turnover margin	+3.9	-
Assist/turnover ratio	1.0	0.9
STEALS	128	78
Steals per game	8.5	5.2
BLOCKS	50	49
Blocks per game	3.3	3.3
ATTENDANCE	14807	0
Home games-Avg/Game	15-987	0-0
Neutral site-Avg/Game	-	0-0

Date	Opponent		Score	Att.
11-10-17	FLORIDA MEMORIAL	W	70-47	731
11-12-17	STETSON	Lot	64-70	605
11-27-17	SOUTH CAROLINA	L	61-78	1335
11-29-17	FLORIDA NATIONAL	W	79-61	683
12-02-17	SOUTH ALABAMA	W	87-58	653
12-16-17	JMU	L	67-76	620
12-19-17	FGCU	W	91-88	509
12-22-17	HARTFORD	L	72-79	497
* 12-30-17	FLORIDA ATLANTIC	W	58-57	589
* 01-04-18	MIDDLE TENNESSEE	Lot	66-71	468
* 01-06-18	UAB	L	64-75	515
* 01-18-18	OLD DOMINION	L	54-64	1681
* 01-20-18	CHARLOTTE	W	79-59	2195
* 02-01-18	SOUTHERN MISS	W	76-70	1263
* 02-03-18	LOUISIANA TECH	W	71-68	2463

\$ Black & Gold Shootout, Milwaukee, Wisconsin

\* Conference USA Game

Score by Periods	1st	2nd	OT	Totals
FIU	510	533	16	1059
Opponents	472	522	27	1021



2017-18 FIU Basketball  
FIU Combined Team Statistics (as of Feb 04, 2018)  
Away games



RECORD:	OVERALL	HOME	AWAY	NEUTRAL
ALL GAMES	2-5	0-0	2-5	0-0
CONFERENCE	1-3	0-0	1-3	0-0
NON-CONFERENCE	1-2	0-0	1-2	0-0

#	Player	gp-gs	min	avg	Total		3-Point		F-Throw		Rebounds				pf	dq	a	to	blk	stl	pts	avg
					fg-fga	fg%	3fg-fga	3fg%	ft-fa	ft%	off	def	tot	avg								
04	BEARD JR., Brian	7-7	253	36.1	46-97	.474	11-38	.289	31-49	.633	0	27	27	3.9	18	0	32	19	0	16	134	19.1
05	LOCKETT, Eric	7-7	266	38.0	44-90	.489	6-11	.545	12-20	.600	15	33	48	6.9	21	1	22	14	4	7	106	15.1
03	JACOB, Trejon	7-7	245	35.0	25-73	.342	10-35	.286	12-22	.545	5	32	37	5.3	14	0	8	6	4	8	72	10.3
20	NUNEZ JR., Willy	2-0	57	28.5	6-24	.250	1-11	.091	5-7	.714	2	5	7	3.5	3	0	1	2	0	0	18	9.0
10	HUSSEIN, Hassan	7-7	145	20.7	27-55	.491	0-1	.000	6-8	.750	9	18	27	3.9	15	0	3	7	3	4	60	8.6
31	DOUGLAS, Michael	7-0	143	20.4	16-46	.348	4-19	.211	4-11	.364	8	17	25	3.6	20	1	3	3	0	7	40	5.7
34	OSAGHAE, Osasumw	6-0	84	14.0	7-13	.538	0-0	.000	7-14	.500	11	14	25	4.2	13	1	0	4	11	0	21	3.5
23	WHITAKER, Ronald	4-0	33	8.3	4-9	.444	0-2	.000	0-0	.000	2	6	8	2.0	4	0	0	0	1	1	8	2.0
21	CHRISTENSEN, Kasp	2-0	7	3.5	1-2	.500	1-2	.500	0-0	.000	0	0	0	0.0	3	0	0	0	0	0	3	1.5
22	DIENG, Elhadji	6-6	49	8.2	1-8	.125	0-0	.000	4-8	.500	3	9	12	2.0	12	0	0	0	2	0	6	1.0
32	HARVEY, Jay	6-1	75	12.5	2-7	.286	0-0	.000	2-4	.500	9	8	17	2.8	10	0	0	3	1	1	6	1.0
02	VEIRA, Cordell	7-0	49	7.0	2-13	.154	1-8	.125	0-3	.000	0	6	6	0.9	4	0	5	1	1	1	5	0.7
01	BANKS, Isaiah	5-0	19	3.8	0-3	.000	0-1	.000	0-0	.000	0	1	1	0.2	1	0	0	0	1	0	0	0.0
Team											5	13	18					1				
Total.....		7	1425		181-440	.411	34-128	.266	83-146	.568	69	189	258	36.9	138	3	74	60	28	45	479	68.4
Opponents.....		7	1424		166-397	.418	50-150	.333	114-161	.708	73	223	296	42.3	115	-	82	102	30	24	496	70.9

TEAM STATISTICS	FIU	OPP
SCORING	479	496
Points per game	68.4	70.9
Scoring margin	-2.4	-
FIELD GOALS-ATT	181-440	166-397
Field goal pct	.411	.418
3 POINT FG-ATT	34-128	50-150
3-point FG pct	.266	.333
3-pt FG made per game	4.9	7.1
FREE THROWS-ATT	83-146	114-161
Free throw pct	.568	.708
F-Throws made per game	11.9	16.3
REBOUNDS	258	296
Rebounds per game	36.9	42.3
Rebounding margin	-5.4	-
ASSISTS	74	82
Assists per game	10.6	11.7
TURNOVERS	60	102
Turnovers per game	8.6	14.6
Turnover margin	+6.0	-
Assist/turnover ratio	1.2	0.8
STEALS	45	24
Steals per game	6.4	3.4
BLOCKS	28	30
Blocks per game	4.0	4.3
ATTENDANCE	0	15705
Home games-Avg/Game	0-0	7-2244
Neutral site-Avg/Game	-	0-0

Date	Opponent		Score	Att.
\$ 11-18-17	at Milwaukee	L	51-66	1313
12-11-17	at USF	W	65-53	2040
12-13-17	at North Florida	L	85-87	1479
* 01-11-18	at UTSA	W	79-76	1218
* 01-13-18	at UTEP	L	68-72	6074
* 01-25-18	at Rice	L	64-73	1485
* 01-27-18	at North Texas	Lot	67-69	2096

\$ Black & Gold Shootout, Milwaukee, Wisconsin

\* Conference USA Game

Score by Periods	1st	2nd	OT	Totals
FIU	221	252	6	479
Opponents	231	257	8	496





2017-18 FIU Basketball  
FIU Combined Team Statistics (as of Feb 04, 2018)  
Neutral site games



RECORD:	OVERALL	HOME	AWAY	NEUTRAL
ALL GAMES	1-1	0-0	0-0	1-1
CONFERENCE	0-0	0-0	0-0	0-0
NON-CONFERENCE	1-1	0-0	0-0	1-1

#	Player	gp-gs	min	avg	Total		3-Point		F-Throw		Rebounds				pf	dq	a	to	blk	stl	pts	avg
					fg-fga	fg%	3fg-fga	3fg%	ft-fa	ft%	off	def	tot	avg								
03	JACOB, Trejon	2-1	63	31.5	11-22	.500	4-13	.308	7-8	.875	1	8	9	4.5	4	0	2	2	0	2	33	16.5
04	BEARD JR., Brian	1-1	47	47.0	5-18	.278	1-8	.125	5-12	.417	0	6	6	6.0	3	0	4	5	0	3	16	16.0
05	LOCKETT, Eric	2-2	82	41.0	12-33	.364	2-8	.250	4-6	.667	3	17	20	10.0	2	0	7	5	2	0	30	15.0
01	BANKS, Isaiah	2-0	36	18.0	7-13	.538	4-8	.500	1-2	.500	3	5	8	4.0	3	0	1	0	0	1	19	9.5
23	WHITAKER, Ronald	1-0	13	13.0	4-5	.800	1-1	1.000	0-0	.000	2	0	2	2.0	1	0	0	0	0	0	9	9.0
00	STAMPS, Josh	1-1	39	39.0	3-13	.231	3-11	.273	0-0	.000	2	3	5	5.0	1	0	3	2	0	0	9	9.0
31	DOUGLAS, Michael	2-0	38	19.0	4-10	.400	1-5	.200	7-10	.700	1	5	6	3.0	2	0	0	0	0	4	16	8.0
02	VEIRA, Cordell	2-1	47	23.5	5-11	.455	5-6	.833	0-2	.000	0	5	5	2.5	2	0	6	2	1	0	15	7.5
10	HUSSEIN, Hassan	2-2	66	33.0	6-11	.545	0-1	.000	1-2	.500	2	9	11	5.5	8	0	3	3	1	1	13	6.5
32	HARVEY, Jay	2-0	28	14.0	1-2	.500	0-0	.000	0-1	.000	1	2	3	1.5	5	0	0	1	0	1	2	1.0
22	DIENG, Elhadji	2-2	16	8.0	1-1	1.000	0-0	.000	0-0	.000	0	0	0	0.0	4	0	0	0	1	0	2	1.0
Team											4	4	8									
Total.....		2	475		59-139	.424	21-61	.344	25-43	.581	19	64	83	41.5	35	0	26	20	5	12	164	82.0
Opponents.....		2	475		56-132	.424	19-53	.358	31-42	.738	16	72	88	44.0	36	-	30	25	4	7	162	81.0

TEAM STATISTICS	FIU	OPP
SCORING	164	162
Points per game	82.0	81.0
Scoring margin	+1.0	-
FIELD GOALS-ATT	59-139	56-132
Field goal pct	.424	.424
3 POINT FG-ATT	21-61	19-53
3-point FG pct	.344	.358
3-pt FG made per game	10.5	9.5
FREE THROWS-ATT	25-43	31-42
Free throw pct	.581	.738
F-Throws made per game	12.5	15.5
REBOUNDS	83	88
Rebounds per game	41.5	44.0
Rebounding margin	-2.5	-
ASSISTS	26	30
Assists per game	13.0	15.0
TURNOVERS	20	25
Turnovers per game	10.0	12.5
Turnover margin	+2.5	-
Assist/turnover ratio	1.3	1.2
STEALS	12	7
Steals per game	6.0	3.5
BLOCKS	5	4
Blocks per game	2.5	2.0
ATTENDANCE	0	1013
Home games-Avg/Game	0-0	0-0
Neutral site-Avg/Game	-	2-506

Date	Opponent	Score	Att.
\$ 11-17-17	vs Elon	Lo3 87-95	0
\$ 11-19-17	vs Concordia-St. Paul	w 77-67	1013

\$ Black & Gold Shootout, Milwaukee, Wisconsin  
\* Conference USA Game

Score by Periods	1st	2nd	OT	OT2	OT3	Totals
FIU	80	63	9	4	8	164
Opponents	66	67	9	4	16	162



2017-18 FIU Basketball  
FIU Combined Team Statistics (as of Feb 04, 2018)  
Last five games



RECORD:	OVERALL	HOME	AWAY	NEUTRAL
ALL GAMES	3-2	3-0	0-2	0-0
CONFERENCE	3-2	3-0	0-2	0-0
NON-CONFERENCE	0-0	0-0	0-0	0-0

#	Player	gp-gs	min	avg	Total		3-Point		F-Throw		Rebounds				pf	dq	a	to	blk	stl	pts	avg
					fg-fga	fg%	3fg-fga	3fg%	ft-fa	ft%	off	def	tot	avg								
04	BEARD JR., Brian	5-5	192	38.4	35-73	.479	9-25	.360	22-33	.667	0	21	21	4.2	5	0	34	12	0	13	101	20.2
05	LOCKETT, Eric	5-5	196	39.2	29-61	.475	2-8	.250	25-33	.758	7	21	28	5.6	10	0	12	7	1	4	85	17.0
03	JACOB, Trejon	5-5	188	37.6	23-59	.390	13-35	.371	7-8	.875	4	28	32	6.4	12	0	5	6	2	7	66	13.2
31	DOUGLAS, Michael	5-0	138	27.6	17-46	.370	5-17	.294	9-10	.900	9	13	22	4.4	14	1	2	2	0	7	48	9.6
00	STAMPS, Josh	1-0	17	17.0	3-5	.600	2-3	.667	0-0	.000	0	0	0	0.0	1	0	0	0	0	1	8	8.0
34	OSAGHAE, Osasumw	5-0	86	17.2	9-17	.529	0-0	.000	5-12	.417	8	14	22	4.4	15	1	1	4	8	0	23	4.6
10	HUSSEIN, Hassan	5-5	78	15.6	6-23	.261	0-0	.000	6-7	.857	3	9	12	2.4	10	0	1	5	1	2	18	3.6
32	HARVEY, Jay	5-3	77	15.4	3-10	.300	0-0	.000	2-6	.333	12	5	17	3.4	10	0	0	0	1	0	8	1.6
01	BANKS, Isaiah	1-0	3	3.0	0-0	.000	0-0	.000	0-0	.000	0	1	1	1.0	0	0	0	0	0	0	0	0.0
22	DIENG, Elhadji	2-2	15	7.5	0-2	.000	0-0	.000	0-2	.000	0	3	3	1.5	3	0	0	0	2	0	0	0.0
21	CHRISTENSEN, Kasp	2-0	9	4.5	0-2	.000	0-2	.000	0-0	.000	0	1	1	0.5	2	0	0	0	0	0	0	0.0
02	VEIRA, Cordell	4-0	26	6.5	0-3	.000	0-1	.000	0-0	.000	0	0	0	0.0	2	0	0	0	0	1	0	0.0
Team											7	7	14					3				
Total.....		5	1025		125-301	.415	31-91	.341	76-111	.685	50	123	173	34.6	84	2	55	39	15	35	357	71.4
Opponents.....		5	1024		121-283	.428	37-112	.330	60-89	.674	56	143	199	39.8	78	-	69	72	20	18	339	67.8

TEAM STATISTICS	FIU	OPP
SCORING	357	339
Points per game	71.4	67.8
Scoring margin	+3.6	-
FIELD GOALS-ATT	125-301	121-283
Field goal pct	.415	.428
3 POINT FG-ATT	31-91	37-112
3-point FG pct	.341	.330
3-pt FG made per game	6.2	7.4
FREE THROWS-ATT	76-111	60-89
Free throw pct	.685	.674
F-Throws made per game	15.2	12.0
REBOUNDS	173	199
Rebounds per game	34.6	39.8
Rebounding margin	-5.2	-
ASSISTS	55	69
Assists per game	11.0	13.8
TURNOVERS	39	72
Turnovers per game	7.8	14.4
Turnover margin	+6.6	-
Assist/turnover ratio	1.4	1.0
STEALS	35	18
Steals per game	7.0	3.6
BLOCKS	15	20
Blocks per game	3.0	4.0
ATTENDANCE	5921	3581
Home games-Avg/Game	3-1974	2-1790
Neutral site-Avg/Game	-	0-0

Date	Opponent		Score	Att.
* 01-20-18	CHARLOTTE	w	79-59	2195
* 01-25-18	at Rice	L	64-73	1485
* 01-27-18	at North Texas	Lot	67-69	2096
* 02-01-18	SOUTHERN MISS	w	76-70	1263
* 02-03-18	LOUISIANA TECH	w	71-68	2463

\$ Black & Gold Shootout, Milwaukee, Wisconsin

\* Conference USA Game

Score by Periods	1st	2nd	OT	Totals
FIU	168	183	6	357
Opponents	145	186	8	339



2017-18 FIU Basketball  
FIU Team Game-by-Game Comparison (as of Feb 04, 2018)  
All games



Opponent	1st	2nd	Score	Mar	Total FG	FG Pct	3-Pointers	3FG Pct	Free Throws	FT Pct	Rebounds	Assist	T/Over	Block	Steal	Fouls
FLORIDA MEMORIAL	35/31	35/16	70-47	+23	25-55/15-45	.455/.333	10-24/6-21	.417/.286	10-23/11-19	.435/.579	32/39 (7)	15/7	11/25	1/0	13/4	19/22
STETSON	29/27	27/29	64-70	(6)	21-57/25-66	.368/.379	4-20/5-22	.200/.227	18-27/15-26	.667/.577	47/44 +3	5/11	16/10	4/3	6/7	26/24
Elon	43/39	23/27	87-95	(8)	34-84/32-78	.405/.410	12-37/13-38	.324/.342	7-15/18-24	.467/.750	53/51 +2	13/17	13/13	2/4	5/4	19/16
Milwaukee	29/31	22/35	51-66	(15)	19-54/24-50	.352/.480	5-19/9-17	.263/.529	8-13/9-11	.615/.818	29/37 (8)	7/13	9/13	5/3	7/5	15/14
Concordia-St. Paul	37/27	40/40	77-67	+10	25-55/24-54	.455/.444	9-24/6-15	.375/.400	18-28/13-18	.643/.722	30/37 (7)	13/13	7/12	3/0	7/3	16/20
SOUTH CAROLINA	36/38	25/40	61-78	(17)	22-53/32-61	.415/.525	4-17/8-22	.235/.364	13-21/6-12	.619/.500	25/40 (15)	8/22	17/19	6/3	10/8	18/15
FLORIDA NATIONAL	44/31	35/30	79-61	+18	31-59/21-63	.525/.333	8-21/9-24	.381/.375	9-17/10-22	.529/.455	35/44 (9)	15/11	12/18	6/3	7/4	20/19
SOUTH ALABAMA	49/32	38/26	87-58	+29	32-66/20-53	.485/.377	10-25/9-26	.400/.346	13-23/9-18	.565/.500	39/39 -	18/15	2/17	5/8	12/1	18/15
USF	24/25	41/28	65-53	+12	24-59/20-60	.407/.333	4-13/4-16	.308/.250	13-22/9-14	.591/.643	40/45 (5)	13/12	11/18	7/5	9/4	17/16
North Florida	40/47	45/40	85-87	(2)	36-75/29-59	.480/.492	3-16/11-30	.188/.367	10-17/18-23	.588/.783	36/39 (3)	11/14	7/18	1/1	10/3	19/13
JMU	29/35	38/41	67-76	(9)	25-54/23-51	.463/.451	4-18/8-16	.222/.500	13-23/22-27	.565/.815	34/33 +1	12/13	18/16	2/4	4/10	20/20
FGCU	40/43	51/45	91-88	+3	27-52/29-61	.519/.475	8-17/11-32	.471/.344	29-46/19-27	.630/.704	28/43 (15)	12/17	11/19	2/4	10/5	20/29
HARTFORD	34/34	38/45	72-79	(7)	27-58/31-50	.466/.620	7-17/7-19	.412/.368	11-17/10-15	.647/.667	28/29 (1)	11/15	12/15	1/2	9/3	18/14
FLORIDA ATLANTIC	29/25	29/32	58-57	+1	20-61/22-65	.328/.338	4-11/5-20	.364/.250	14-20/8-11	.700/.727	46/43 +3	12/11	13/14	2/5	10/2	15/17
MIDDLE TENNESSEE	26/22	32/36	66-71	(5)	25-56/26-63	.446/.413	3-12/4-14	.250/.286	13-25/15-24	.520/.625	42/38 +4	8/11	17/13	4/3	5/10	19/20
UAB	26/42	38/33	64-75	(11)	21-55/30-58	.382/.517	11-29/5-17	.379/.294	11-22/10-12	.500/.833	29/41 (12)	14/14	13/15	3/2	9/8	18/18
UTSA	47/37	32/39	79-76	+3	26-58/23-59	.448/.390	9-19/8-26	.474/.308	18-33/22-30	.545/.733	38/41 (3)	13/10	11/14	7/3	6/5	20/24
UTEP	18/30	50/42	68-72	(4)	25-60/24-57	.417/.421	4-21/3-18	.190/.167	14-30/21-30	.467/.700	40/43 (3)	14/7	5/7	1/6	1/1	22/22
OLD DOMINION	28/28	26/36	54-64	(10)	20-57/22-51	.351/.431	8-25/8-20	.320/.400	6-16/12-24	.375/.500	38/43 (5)	14/14	13/15	6/4	10/4	19/15
CHARLOTTE	41/24	38/35	79-59	+20	26-55/22-53	.473/.415	8-18/6-20	.444/.300	19-25/9-12	.760/.750	31/34 (3)	14/9	7/16	4/2	8/2	14/15
Rice	28/32	36/41	64-73	(9)	25-69/24-58	.362/.414	6-22/8-23	.273/.348	8-11/17-28	.727/.607	38/48 (10)	8/16	6/12	5/5	4/2	23/12
North Texas	35/29	26/32	67-69	(2)	26-65/22-54	.400/.407	3-18/7-20	.167/.350	12-20/18-25	.600/.720	37/43 (6)	8/10	11/20	2/7	8/4	22/14
SOUTHERN MISS	31/28	45/42	76-70	+6	25-53/28-61	.472/.459	5-16/10-27	.313/.370	21-35/4-11	.600/.364	37/33 +4	12/18	9/11	2/3	6/7	11/22
LOUISIANA TECH	33/32	38/36	71-68	+3	23-59/25-57	.390/.439	9-17/6-22	.529/.273	16-20/12-13	.800/.923	30/41 (11)	13/16	6/13	2/3	9/3	14/15

Note: Game totals are displayed in the format TEAM/OPPONENT for each category



2017-18 FIU Basketball  
FIU Game-by-Game Highs (as of Feb 04, 2018)  
All games



Opponent	Date	Score	Points	Rebounds	Assists	Steals	Blocked shots
FLORIDA MEMORIAL	11-10-17	70-47	18-JACOB, Trejon	6-LOCKETT, Eric HUSSEIN, Hassan	7-BEARD JR., Brian	6-LOCKETT, Eric	1-OSAGHAE, Osasu
STETSON	11-12-17	64-70	19-LOCKETT, Eric	9-JACOB, Trejon	3-BEARD JR., Brian	3-LOCKETT, Eric	1-BANKS, Isaiah WHITAKER, Ronald HUSSEIN, Hassan LOCKETT, Eric
vs Elon	11-17-17	87-95	21-LOCKETT, Eric	13-LOCKETT, Eric	4-BEARD JR., Brian	3-BEARD JR., Brian	2-LOCKETT, Eric
at Milwaukee	11-18-17	51-66	23-LOCKETT, Eric	5-HARVEY, Jay	2-LOCKETT, Eric VEIRA, Cordell BEARD JR., Brian	3-BEARD JR., Brian	2-JACOB, Trejon
vs Concordia-St. Paul	11-19-17	77-67	23-JACOB, Trejon	7-LOCKETT, Eric	7-LOCKETT, Eric	3-DOUGLAS, Michael	1-DIENG, Elhadji HUSSEIN, Hassan VEIRA, Cordell
SOUTH CAROLINA	11-27-17	61-78	21-LOCKETT, Eric	5-LOCKETT, Eric	4-BEARD JR., Brian	3-LOCKETT, Eric	3-LOCKETT, Eric
FLORIDA NATIONAL	11-29-17	79-61	20-LOCKETT, Eric	7-LOCKETT, Eric	4-BEARD JR., Brian	2-BEARD JR., Brian	2-OSAGHAE, Osasu
SOUTH ALABAMA	12-02-17	87-58	26-JACOB, Trejon	6-JACOB, Trejon	7-LOCKETT, Eric	5-BEARD JR., Brian	2-DIENG, Elhadji
at USF	12-11-17	65-53	28-BEARD JR., Brian	11-LOCKETT, Eric	6-BEARD JR., Brian	6-BEARD JR., Brian	3-LOCKETT, Eric
at North Florida	12-13-17	85-87	18-HUSSEIN, Hassan	6-HUSSEIN, Hassan	6-LOCKETT, Eric	4-BEARD JR., Brian	1-HUSSEIN, Hassan
JMU	12-16-17	67-76	18-NUNEZ JR., Willy	7-HUSSEIN, Hassan	7-BEARD JR., Brian	2-BEARD JR., Brian	2-HUSSEIN, Hassan
FGCU	12-19-17	91-88	38-JACOB, Trejon	6-BEARD JR., Brian	7-BEARD JR., Brian	5-BEARD JR., Brian	1-DOUGLAS, Michael OSAGHAE, Osasum
HARTFORD	12-22-17	72-79	20-JACOB, Trejon	7-HUSSEIN, Hassan	6-LOCKETT, Eric	6-BEARD JR., Brian	1-WHITAKER, Ronal
FLORIDA ATLANTIC	12-30-17	58-57	17-JACOB, Trejon	8-DIENG, Elhadji	8-BEARD JR., Brian	6-BEARD JR., Brian	1-OSAGHAE, Osasu DIENG, Elhadji
MIDDLE TENNESSEE	01-04-18	66-71	16-JACOB, Trejon	10-LOCKETT, Eric	3-BEARD JR., Brian	3-BEARD JR., Brian	2-DIENG, Elhadji HUSSEIN, Hassan
UAB	01-06-18	64-75	17-JACOB, Trejon	4-DOUGLAS, Michael BEARD JR., Brian HARVEY, Jay OSAGHAE, Osasum	9-BEARD JR., Brian	4-BEARD JR., Brian	2-OSAGHAE, Osasu
at UTSA	01-11-18	79-76	20-BEARD JR., Brian	9-LOCKETT, Eric	8-BEARD JR., Brian	3-DOUGLAS, Michael	5-OSAGHAE, Osasu
at UTEP	01-13-18	68-72	19-HUSSEIN, Hassan DOUGLAS, Michael	10-DOUGLAS, Micha	6-BEARD JR., Brian	1-LOCKETT, Eric	1-BANKS, Isaiah
OLD DOMINION	01-18-18	54-64	16-BEARD JR., Brian	8-DOUGLAS, Michael LOCKETT, Eric	7-BEARD JR., Brian	3-BEARD JR., Brian	4-OSAGHAE, Osasu
CHARLOTTE	01-20-18	79-59	30-LOCKETT, Eric	7-DOUGLAS, Michael	8-BEARD JR., Brian	4-BEARD JR., Brian	2-DIENG, Elhadji
at Rice	01-25-18	64-73	22-BEARD JR., Brian JACOB, Trejon	8-JACOB, Trejon	5-BEARD JR., Brian	1-LOCKETT, Eric HUSSEIN, Hassan DOUGLAS, Michael JACOB, Trejon	5-OSAGHAE, Osasu
at North Texas	01-27-18	67-69	26-LOCKETT, Eric	11-LOCKETT, Eric	4-BEARD JR., Brian	3-DOUGLAS, Michael	1-LOCKETT, Eric JACOB, Trejon
SOUTHERN MISS	02-01-18	76-70	23-BEARD JR., Brian	8-JACOB, Trejon	7-BEARD JR., Brian	2-BEARD JR., Brian JACOB, Trejon	1-HUSSEIN, Hassan OSAGHAE, Osasum
LOUISIANA TECH	02-03-18	71-68	19-BEARD JR., Brian	6-JACOB, Trejon	10-BEARD JR., Brian	5-BEARD JR., Brian	1-HARVEY, Jay OSAGHAE, Osasum





2017-18 FIU Basketball  
FIU Team High/Low Analysis (as of Feb 04, 2018)  
All games



FIU - TEAM GAME HIGHS

POINTS	91	FGCU (12-19-17)
	87	SOUTH ALABAMA (12-02-17)
	87	vs Elon (11-17-17)
	85	at North Florida (12-13-17)
	79	CHARLOTTE (01-20-18)
	79	at UTSA (01-11-18)
	79	FLORIDA NATIONAL (11-29-17)
FIELD GOALS MADE	36	at North Florida (12-13-17)
	34	vs Elon (11-17-17)
FIELD GOAL ATTEMPTS	84	vs Elon (11-17-17)
	75	at North Florida (12-13-17)
FIELD GOAL PERCENTAGE	.525 (31-59)	FLORIDA NATIONAL (11-29-17)
	.519 (27-52)	FGCU (12-19-17)
3 PT FIELD GOALS MADE	12	vs Elon (11-17-17)
	11	UAB (01-06-18)
3 PT FG ATTEMPTS	37	vs Elon (11-17-17)
	29	UAB (01-06-18)
3 PT FG PERCENTAGE	.529 (9-17)	LOUISIANA TECH (02-03-18)
	.474 (9-19)	at UTSA (01-11-18)
FREE THROWS MADE	29	FGCU (12-19-17)
	21	SOUTHERN MISS (02-01-18)
FREE THROW ATTEMPTS	46	FGCU (12-19-17)
	35	SOUTHERN MISS (02-01-18)
FREE THROW PERCENTAGE	.800 (16-20)	LOUISIANA TECH (02-03-18)
	.760 (19-25)	CHARLOTTE (01-20-18)
REBOUNDS	53	vs Elon (11-17-17)
	47	STETSON (11-12-17)
ASSISTS	18	SOUTH ALABAMA (12-02-17)
	15	FLORIDA NATIONAL (11-29-17)
	15	FLORIDA MEMORIAL (11-10-17)
STEALS	13	FLORIDA MEMORIAL (11-10-17)
	12	SOUTH ALABAMA (12-02-17)
BLOCKED SHOTS	7	at UTSA (01-11-18)
	7	at USF (12-11-17)
TURNOVERS	18	JMU (12-16-17)
	17	MIDDLE TENNESSEE (01-04-18)
	17	SOUTH CAROLINA (11-27-17)
FOULS	26	STETSON (11-12-17)
	23	at Rice (01-25-18)



2017-18 FIU Basketball  
FIU High/Low Analysis (as of Feb 04, 2018)  
All games



Opponent - GAME HIGHS

POINTS	95	vs Elon (11-17-17)
	88	FGCU (12-19-17)
	87	at North Florida (12-13-17)
	79	HARTFORD (12-22-17)
	78	SOUTH CAROLINA (11-27-17)
FIELD GOALS MADE	32	SOUTH CAROLINA (11-27-17)
	32	vs Elon (11-17-17)
FIELD GOAL ATTEMPTS	78	vs Elon (11-17-17)
	66	STETSON (11-12-17)
FIELD GOAL PERCENTAGE	.620 (31-50)	HARTFORD (12-22-17)
	.525 (32-61)	SOUTH CAROLINA (11-27-17)
3 PT FIELD GOALS MADE	13	vs Elon (11-17-17)
	11	FGCU (12-19-17)
	11	at North Florida (12-13-17)
3 PT FG ATTEMPTS	38	vs Elon (11-17-17)
	32	FGCU (12-19-17)
3 PT FG PERCENTAGE	.529 (9-17)	at Milwaukee (11-18-17)
	.500 (8-16)	JMU (12-16-17)
FREE THROWS MADE	22	at UTSA (01-11-18)
	22	JMU (12-16-17)
FREE THROW ATTEMPTS	30	at UTEP (01-13-18)
	30	at UTSA (01-11-18)
FREE THROW PERCENTAGE	.923 (12-13)	LOUISIANA TECH (02-03-18)
	.833 (10-12)	UAB (01-06-18)
REBOUNDS	51	vs Elon (11-17-17)
	48	at Rice (01-25-18)
ASSISTS	22	SOUTH CAROLINA (11-27-17)
	18	SOUTHERN MISS (02-01-18)
STEALS	10	MIDDLE TENNESSEE (01-04-18)
	10	JMU (12-16-17)
BLOCKED SHOTS	8	SOUTH ALABAMA (12-02-17)
	7	at North Texas (01-27-18)
TURNOVERS	25	FLORIDA MEMORIAL (11-10-17)
	20	at North Texas (01-27-18)
FOULS	29	FGCU (12-19-17)
	24	at UTSA (01-11-18)
	24	STETSON (11-12-17)



2017-18 FIU Basketball  
FIU High/Low Analysis (as of Feb 04, 2018)  
All games



FIU - GAME LOWS

POINTS	51	at Milwaukee (11-18-17)
	54	OLD DOMINION (01-18-18)
	58	FLORIDA ATLANTIC (12-30-17)
	61	SOUTH CAROLINA (11-27-17)
	64	STETSON (11-12-17)
	64	UAB (01-06-18)
	64	at Rice (01-25-18)
FIELD GOALS MADE	19	at Milwaukee (11-18-17)
	20	FLORIDA ATLANTIC (12-30-17)
	20	OLD DOMINION (01-18-18)
FIELD GOAL ATTEMPTS	52	FGCU (12-19-17)
	53	SOUTH CAROLINA (11-27-17)
	53	SOUTHERN MISS (02-01-18)
FIELD GOAL PERCENTAGE	.328 (20-61)	FLORIDA ATLANTIC (12-30-17)
	.351 (20-57)	OLD DOMINION (01-18-18)
3 PT FIELD GOALS MADE	3	at North Florida (12-13-17)
	3	MIDDLE TENNESSEE (01-04-18)
	3	at North Texas (01-27-18)
3 PT FG ATTEMPTS	11	FLORIDA ATLANTIC (12-30-17)
	12	MIDDLE TENNESSEE (01-04-18)
3 PT FG PERCENTAGE	.167 (3-18)	at North Texas (01-27-18)
	.188 (3-16)	at North Florida (12-13-17)
FREE THROWS MADE	6	OLD DOMINION (01-18-18)
	7	vs Elon (11-17-17)
FREE THROW ATTEMPTS	11	at Rice (01-25-18)
	13	at Milwaukee (11-18-17)
FREE THROW PERCENTAGE	.375 (6-16)	OLD DOMINION (01-18-18)
	.435 (10-23)	FLORIDA MEMORIAL (11-10-17)
REBOUNDS	25	SOUTH CAROLINA (11-27-17)
	28	FGCU (12-19-17)
	28	HARTFORD (12-22-17)
ASSISTS	5	STETSON (11-12-17)
	7	at Milwaukee (11-18-17)
STEALS	1	at UTEP (01-13-18)
	4	JMU (12-16-17)
	4	at Rice (01-25-18)
BLOCKED SHOTS	1	FLORIDA MEMORIAL (11-10-17)
	1	at North Florida (12-13-17)
	1	HARTFORD (12-22-17)
	1	at UTEP (01-13-18)
TURNOVERS	2	SOUTH ALABAMA (12-02-17)
	5	at UTEP (01-13-18)
FOULS	11	SOUTHERN MISS (02-01-18)
	14	CHARLOTTE (01-20-18)
	14	LOUISIANA TECH (02-03-18)



2017-18 FIU Basketball  
FIU High/Low Analysis (as of Feb 04, 2018)  
All games



Opponent - GAME LOWS

POINTS	47	FLORIDA MEMORIAL (11-10-17)
	53	at USF (12-11-17)
	57	FLORIDA ATLANTIC (12-30-17)
	58	SOUTH ALABAMA (12-02-17)
	59	CHARLOTTE (01-20-18)
FIELD GOALS MADE	15	FLORIDA MEMORIAL (11-10-17)
	20	SOUTH ALABAMA (12-02-17)
	20	at USF (12-11-17)
FIELD GOAL ATTEMPTS	45	FLORIDA MEMORIAL (11-10-17)
	50	at Milwaukee (11-18-17)
	50	HARTFORD (12-22-17)
FIELD GOAL PERCENTAGE	.333 (15-45)	FLORIDA MEMORIAL (11-10-17)
	.333 (20-60)	at USF (12-11-17)
	.333 (21-63)	FLORIDA NATIONAL (11-29-17)
3 PT FIELD GOALS MADE	3	at UTEP (01-13-18)
	4	at USF (12-11-17)
	4	MIDDLE TENNESSEE (01-04-18)
3 PT FG ATTEMPTS	14	MIDDLE TENNESSEE (01-04-18)
	15	vs Concordia-St. Paul (11-19-17)
3 PT FG PERCENTAGE	.167 (3-18)	at UTEP (01-13-18)
	.227 (5-22)	STETSON (11-12-17)
FREE THROWS MADE	4	SOUTHERN MISS (02-01-18)
	6	SOUTH CAROLINA (11-27-17)
FREE THROW ATTEMPTS	11	at Milwaukee (11-18-17)
	11	FLORIDA ATLANTIC (12-30-17)
	11	SOUTHERN MISS (02-01-18)
FREE THROW PERCENTAGE	.364 (4-11)	SOUTHERN MISS (02-01-18)
	.455 (10-22)	FLORIDA NATIONAL (11-29-17)
REBOUNDS	29	HARTFORD (12-22-17)
	33	JMU (12-16-17)
	33	SOUTHERN MISS (02-01-18)
ASSISTS	7	FLORIDA MEMORIAL (11-10-17)
	7	at UTEP (01-13-18)
STEALS	1	SOUTH ALABAMA (12-02-17)
	1	at UTEP (01-13-18)
BLOCKED SHOTS	0	FLORIDA MEMORIAL (11-10-17)
	0	vs Concordia-St. Paul (11-19-17)
TURNOVERS	7	at UTEP (01-13-18)
	10	STETSON (11-12-17)
FOULS	12	at Rice (01-25-18)
	13	at North Florida (12-13-17)





2017-18 FIU Basketball  
FIU Player High/Low Analysis (as of Feb 04, 2018)  
All games



FIU - INDIVIDUAL GAME HIGHS

Points	38	JACOB, Trejon vs FGCU (12-19-17)
	30	LOCKETT, Eric vs Charlotte (01-20-18)
	28	BEARD JR., Brian at USF (12-11-17)
	26	LOCKETT, Eric at North Texas (01-27-18)
	26	JACOB, Trejon vs South Alabama (12-02-17)
Field Goals Made	13	JACOB, Trejon vs FGCU (12-19-17)
	11	LOCKETT, Eric at North Texas (01-27-18)
Field Goal Att.	22	LOCKETT, Eric vs Elon (11-17-17)
	21	LOCKETT, Eric at North Texas (01-27-18)
	21	JACOB, Trejon at Rice (01-25-18)
FG Pct (min 5 made)	.778 (7-9)	LOCKETT, Eric vs Hartford (12-22-17)
	.727 (8-11)	LOCKETT, Eric at USF (12-11-17)
3-Point FG Made	7	JACOB, Trejon vs FGCU (12-19-17)
	5	JACOB, Trejon at Rice (01-25-18)
	5	NUNEZ JR., Willy vs Florida National (11-29-17)
3-Point FG Att.	13	JACOB, Trejon vs UAB (01-06-18)
	12	JACOB, Trejon at Rice (01-25-18)
3-Pt FG Pct (min 2 made)	1.000 (3-3)	LOCKETT, Eric at Milwaukee (11-18-17)
	1.000 (2-2)	VEIRA, Cordell vs Elon (11-17-17)
Free Throws Made	15	LOCKETT, Eric vs Charlotte (01-20-18)
	8	BEARD JR., Brian vs FGCU (12-19-17)
Free Throw Att.	18	LOCKETT, Eric vs Charlotte (01-20-18)
	13	BEARD JR., Brian vs FGCU (12-19-17)
FT Pct (min 3 made)	1.000 (6-6)	LOCKETT, Eric vs FGCU (12-19-17)
	1.000 (4-4)	DOUGLAS, Michael vs Southern Miss (02-01-18)
	1.000 (4-4)	DIENG, Elhadji at UTSA (01-11-18)
	1.000 (4-4)	BEARD JR., Brian vs UAB (01-06-18)
	1.000 (4-4)	BEARD JR., Brian vs Hartford (12-22-17)
	1.000 (4-4)	HUSSEIN, Hassan vs South Alabama (12-02-17)
	1.000 (4-4)	HUSSEIN, Hassan vs Stetson (11-12-17)
	1.000 (3-3)	JACOB, Trejon at Rice (01-25-18)
	1.000 (3-3)	DOUGLAS, Michael vs Middle Tennessee (01-04-18)
	1.000 (3-3)	LOCKETT, Eric vs Florida National (11-29-17)
Rebounds	13	LOCKETT, Eric vs Elon (11-17-17)
	11	LOCKETT, Eric at North Texas (01-27-18)
	11	LOCKETT, Eric at USF (12-11-17)
Assists	10	BEARD JR., Brian vs Louisiana Tech (02-03-18)
	9	BEARD JR., Brian vs UAB (01-06-18)
Steals	6	BEARD JR., Brian vs Florida Atlantic (12-30-17)
	6	BEARD JR., Brian vs Hartford (12-22-17)
	6	BEARD JR., Brian at USF (12-11-17)
	6	LOCKETT, Eric vs Florida Memorial (11-10-17)
Blocked Shots	5	OSAGHAE, Osasumwen at Rice (01-25-18)
	5	OSAGHAE, Osasumwen at UTSA (01-11-18)
Turnovers	7	LOCKETT, Eric vs Florida Atlantic (12-30-17)
	7	BEARD JR., Brian vs Stetson (11-12-17)
Fouls	5	OSAGHAE, Osasumwen at North Texas (01-27-18)
	5	DOUGLAS, Michael at North Texas (01-27-18)
	5	LOCKETT, Eric at UTEP (01-13-18)
	5	DOUGLAS, Michael vs UAB (01-06-18)
	5	LOCKETT, Eric vs Hartford (12-22-17)
	5	HARVEY, Jay vs South Alabama (12-02-17)
	5	BEARD JR., Brian vs Stetson (11-12-17)

Minutes	50	LOCKETT, Eric vs Elon (11-17-17)
	47	BEARD JR., Brian vs Elon (11-17-17)
	47	HUSSEIN, Hassan vs Elon (11-17-17)
	45	BEARD JR., Brian at North Texas (01-27-18)
	44	LOCKETT, Eric at North Texas (01-27-18)



2017-18 FIU Basketball  
FIU Opponent High/Low Analysis (as of Feb 04, 2018)  
All games

OPPONENT INDIVIDUAL GAME HIGHS

Points	28		Mosley, Stuckey vs JMU (12-16-17)
	26		SILVA, Chris vs South Carolina (11-27-17)
	26		Swoope,Dainan vs Elon (11-17-17)
	25		POTTS, Giddy vs Middle Tennessee (01-04-18)
	24		GOODWIN, Brandon vs FGCU (12-19-17)
	24		GANDIA-ROSA, Ivan at North Florida (12-13-17)
Field Goals Made	10		SILVA, Chris vs South Carolina (11-27-17)
	9		POTTS, Giddy vs Middle Tennessee (01-04-18)
Field Goal Att.	20		Swoope,Dainan vs Elon (11-17-17)
	16		DAVIS, Jon vs Charlotte (01-20-18)
	16		OSBORNE, Isiah at UTEP (01-13-18)
	16		KING, Nick vs Middle Tennessee (01-04-18)
	16		Ward, Avan vs Concordia-St. Paul (11-19-17)
FG Pct (min 5 made)	1.000	(6-6)	DAY, Trip at North Florida (12-13-17)
	.833	(5-6)	Blagojevic, George vs Hartford (12-22-17)
3-Point FG Made	5		TERRELL, Christian vs FGCU (12-19-17)
	5		Swoope,Dainan vs Elon (11-17-17)
3-Point FG Att.	15		Swoope,Dainan vs Elon (11-17-17)
	11		JACKSON, Jhivvan at UTSA (01-11-18)
	11		TERRELL, Christian vs FGCU (12-19-17)
3-Pt FG Pct (min 2 made)	1.000	(3-3)	EDWARDS,Cortez vs Southern Miss (02-01-18)
	1.000	(2-2)	DE NICOLAO, Giovanni at UTSA (01-11-18)
	1.000	(2-2)	SKOKNIC, Petar vs Florida National (11-29-17)
Free Throws Made	12		GANDIA-ROSA, Ivan at North Florida (12-13-17)
	10		Mosley, Stuckey vs JMU (12-16-17)
Free Throw Att.	13		CASHAW, Connor at Rice (01-25-18)
	13		PORTER, Trey vs Old Dominion (01-18-18)
FT Pct (min 3 made)	1.000	(12-12)	GANDIA-ROSA, Ivan at North Florida (12-13-17)
	1.000	(10-10)	Mosley, Stuckey vs JMU (12-16-17)
	1.000	(6-6)	POWELL, Oliver vs Louisiana Tech (02-03-18)
	1.000	(5-5)	WALLACE, Keaton at UTSA (01-11-18)
	1.000	(5-5)	BANKS, Payton at USF (12-11-17)
	1.000	(4-4)	LAWSON, A.J. at North Texas (01-27-18)
	1.000	(4-4)	SMART, Roosevelt at North Texas (01-27-18)
	1.000	(4-4)	ADAMS, Ako at Rice (01-25-18)
	1.000	(4-4)	POTTS, Giddy vs Middle Tennessee (01-04-18)
	1.000	(4-4)	JOHNSON, Zach vs FGCU (12-19-17)
	1.000	(4-4)	Lewis, Matt vs JMU (12-16-17)
	1.000	(4-4)	McLean, Joey vs JMU (12-16-17)
	1.000	(4-4)	STULL, Brock at Milwaukee (11-18-17)
	1.000	(4-4)	Eberhardt,Sheldon vs Elon (11-17-17)
	1.000	(4-4)	RIVERA, Angel vs Stetson (11-12-17)
	1.000	(3-3)	BOYKINS, Jacobi vs Louisiana Tech (02-03-18)
	1.000	(3-3)	PRAHL, Brett at Milwaukee (11-18-17)
Rebounds	17		DA SILVA, Tulio at USF (12-11-17)
	16		Pfister, William vs Florida Atlantic (12-30-17)
Assists	11		GRIFFIN,Tyree vs Southern Miss (02-01-18)
	9		CAVER, Ahmad vs Old Dominion (01-18-18)
Steals	3		DRAPER, DJ at North Texas (01-27-18)
	3		FROHNEN, Byron at UTSA (01-11-18)
	3		Mosley, Stuckey vs JMU (12-16-17)
	3		BOOKER, Frank vs South Carolina (11-27-17)
	3		KOTSAR, Maik vs South Carolina (11-27-17)

Blocked Shots	4	WADE, Trey at UTEP (01-13-18)
	4	Phillips, DeVelle vs JMU (12-16-17)
	4	MARTIN, Malik at USF (12-11-17)
Turnovers	7	Ingram, Jailyn vs Florida Atlantic (12-30-17)
	7	BANKS, Payton at USF (12-11-17)
Fouls	5	SIMMONS, Zachary at North Texas (01-27-18)
	5	AJUKWA, Austin vs Charlotte (01-20-18)
	5	WILLMS, Matt at UTEP (01-13-18)
	5	WILLBORN III, George at UTSA (01-11-18)
	5	WALTERS, Brandon vs Middle Tennessee (01-04-18)
	5	JOHNSON, Zach vs FGCU (12-19-17)
	5	GILMORE, Michael vs FGCU (12-19-17)
	5	AMINU, Wajid at North Florida (12-13-17)
	5	BANKS, Payton at USF (12-11-17)
	5	Thompson,Dmitri vs Elon (11-17-17)





2017-18 FIU Basketball  
FIU Individual Game-by-Game (as of Feb 04, 2018)  
All games



#00 STAMPS, Josh

Opponent	Date	gs	min	Total		3-Pointers		Free throws		Rebounds				pf	a	t/o	blk	stl	pts	avg
				fg-fga	pct	3fg-fga	pct	ft-fta	pct	off	def	tot	avg							
FLORIDA MEMORIAL	11-10-17	*	22	4-10	.400	4-8	.500	3-4	.750	2	2	4	4.0	0	1	3	0	0	15	15.0
STETSON	11-12-17	dnp		-	-	-	-	-	-	-	-	-	-	-	-	-	-	-	-	-
vs Elon	11-17-17	*	39	3-13	.231	3-11	.273	0-0	.000	2	3	5	4.5	1	3	2	0	0	9	12.0
at Milwaukee	11-18-17	dnp		-	-	-	-	-	-	-	-	-	-	-	-	-	-	-	-	-
vs Concordia-St. Paul	11-19-17	dnp		-	-	-	-	-	-	-	-	-	-	-	-	-	-	-	-	-
SOUTH CAROLINA	11-27-17	dnp		-	-	-	-	-	-	-	-	-	-	-	-	-	-	-	-	-
FLORIDA NATIONAL	11-29-17	dnp		-	-	-	-	-	-	-	-	-	-	-	-	-	-	-	-	-
SOUTH ALABAMA	12-02-17	dnp		-	-	-	-	-	-	-	-	-	-	-	-	-	-	-	-	-
at USF	12-11-17	dnp		-	-	-	-	-	-	-	-	-	-	-	-	-	-	-	-	-
at North Florida	12-13-17	dnp		-	-	-	-	-	-	-	-	-	-	-	-	-	-	-	-	-
JMU	12-16-17	dnp		-	-	-	-	-	-	-	-	-	-	-	-	-	-	-	-	-
FGCU	12-19-17	dnp		-	-	-	-	-	-	-	-	-	-	-	-	-	-	-	-	-
HARTFORD	12-22-17	dnp		-	-	-	-	-	-	-	-	-	-	-	-	-	-	-	-	-
FLORIDA ATLANTIC	12-30-17	dnp		-	-	-	-	-	-	-	-	-	-	-	-	-	-	-	-	-
MIDDLE TENNESSEE	01-04-18	dnp		-	-	-	-	-	-	-	-	-	-	-	-	-	-	-	-	-
UAB	01-06-18	dnp		-	-	-	-	-	-	-	-	-	-	-	-	-	-	-	-	-
at UTSA	01-11-18	dnp		-	-	-	-	-	-	-	-	-	-	-	-	-	-	-	-	-
at UTEP	01-13-18	dnp		-	-	-	-	-	-	-	-	-	-	-	-	-	-	-	-	-
OLD DOMINION	01-18-18	dnp		-	-	-	-	-	-	-	-	-	-	-	-	-	-	-	-	-
CHARLOTTE	01-20-18	dnp		-	-	-	-	-	-	-	-	-	-	-	-	-	-	-	-	-
at Rice	01-25-18	dnp		-	-	-	-	-	-	-	-	-	-	-	-	-	-	-	-	-
at North Texas	01-27-18	dnp		-	-	-	-	-	-	-	-	-	-	-	-	-	-	-	-	-
SOUTHERN MISS	02-01-18	dnp		-	-	-	-	-	-	-	-	-	-	-	-	-	-	-	-	-
LOUISIANA TECH	02-03-18		17	3-5	.600	2-3	.667	0-0	.000	0	0	0	3.0	1	0	0	0	1	8	10.7
Totals		2	78	10-28	.357	9-22	.409	3-4	.750	4	5	9	3.0	2	4	5	0	1	32	10.7

Games played: 3  
Minutes/game: 26.0  
Points/game: 10.7  
FG Pct: 35.7  
3FG Pct: 40.9  
FT Pct: 75.0

Rebounds/game: 3.0  
Assists/game: 1.3  
Turnovers/game: 1.7  
Assist/turnover ratio: 0.8  
Steals/game: 0.3



2017-18 FIU Basketball  
FIU Individual Game-by-Game (as of Feb 04, 2018)  
All games



#01 BANKS, Isaiah

Opponent	Date	gs	min	Total		3-Pointers		Free throws		Rebounds				pf	a	t/o	blk	stl	pts	avg
				fg-fga	pct	3fg-fga	pct	ft-fa	pct	off	def	tot	avg							
FLORIDA MEMORIAL	11-10-17		12	1-3	.333	0-1	.000	0-1	.000	0	0	0	0.0	1	2	0	0	1	2	2.0
STETSON	11-12-17		7	0-0	.000	0-0	.000	0-0	.000	0	2	2	1.0	1	0	0	1	0	0	1.0
vs Elon	11-17-17		23	6-10	.600	4-6	.667	1-2	.500	3	2	5	2.3	2	1	0	0	0	17	6.3
at Milwaukee	11-18-17		11	0-1	.000	0-0	.000	0-0	.000	0	0	0	1.8	0	0	0	0	0	0	4.8
vs Concordia-St. Paul	11-19-17		13	1-3	.333	0-2	.000	0-0	.000	0	3	3	2.0	1	0	0	0	1	2	4.2
SOUTH CAROLINA	11-27-17		6	1-1	1.000	0-0	.000	0-1	.000	0	0	0	1.7	2	0	1	0	1	2	3.8
FLORIDA NATIONAL	11-29-17		16	5-7	.714	0-2	.000	0-0	.000	0	1	1	1.6	2	0	1	1	1	10	4.7
SOUTH ALABAMA	12-02-17		3	0-0	.000	0-0	.000	0-0	.000	2	1	3	1.8	0	1	0	0	0	0	4.1
at USF	12-11-17	dnp		-	-	-	-	-	-	-	-	-	-	-	-	-	-	-	-	-
at North Florida	12-13-17		0	0-0	.000	0-0	.000	0-0	.000	0	0	0	1.6	0	0	0	0	0	0	3.7
JMU	12-16-17	dnp		-	-	-	-	-	-	-	-	-	-	-	-	-	-	-	-	-
FGCU	12-19-17		3	0-0	.000	0-0	.000	0-0	.000	0	0	0	1.4	0	0	0	0	0	0	3.3
HARTFORD	12-22-17		11	1-1	1.000	1-1	1.000	0-0	.000	0	0	0	1.3	1	1	0	0	0	3	3.3
FLORIDA ATLANTIC	12-30-17		5	0-3	.000	0-1	.000	0-0	.000	1	1	2	1.3	0	0	0	0	0	0	3.0
MIDDLE TENNESSEE	01-04-18	dnp		-	-	-	-	-	-	-	-	-	-	-	-	-	-	-	-	-
UAB	01-06-18		17	1-3	.333	0-2	.000	1-1	1.000	2	1	3	1.5	0	1	3	0	0	3	3.0
at UTSA	01-11-18		0	0-0	.000	0-0	.000	0-0	.000	0	0	0	1.4	0	0	0	0	0	0	2.8
at UTEP	01-13-18		5	0-2	.000	0-1	.000	0-0	.000	0	0	0	1.3	1	0	0	1	0	0	2.6
OLD DOMINION	01-18-18	dnp		-	-	-	-	-	-	-	-	-	-	-	-	-	-	-	-	-
CHARLOTTE	01-20-18	dnp		-	-	-	-	-	-	-	-	-	-	-	-	-	-	-	-	-
at Rice	01-25-18		3	0-0	.000	0-0	.000	0-0	.000	0	1	1	1.3	0	0	0	0	0	0	2.4
at North Texas	01-27-18	dnp		-	-	-	-	-	-	-	-	-	-	-	-	-	-	-	-	-
SOUTHERN MISS	02-01-18	dnp		-	-	-	-	-	-	-	-	-	-	-	-	-	-	-	-	-
LOUISIANA TECH	02-03-18	dnp		-	-	-	-	-	-	-	-	-	-	-	-	-	-	-	-	-
Totals		0	135	16-34	.471	5-16	.313	2-5	.400	8	12	20	1.3	11	6	5	3	4	39	2.4

Games played: 16  
Minutes/game: 8.4  
Points/game: 2.4  
FG Pct: 47.1  
3FG Pct: 31.3  
FT Pct: 40.0

Rebounds/game: 1.3  
Assists/game: 0.4  
Turnovers/game: 0.3  
Assist/turnover ratio: 1.2  
Steals/game: 0.3  
Blocks/game: 0.2



2017-18 FIU Basketball  
FIU Individual Game-by-Game (as of Feb 04, 2018)  
All games

#02 VEIRA, Cordell

Opponent	Date	gs	min	Total		3-Pointers		Free throws		Rebounds				pf	a	t/o	blk	stl	pts	avg
				fg-fga	pct	3fg-fga	pct	ft-fa	pct	off	def	tot	avg							
FLORIDA MEMORIAL	11-10-17		14	2-2	1.000	0-0	.000	2-4	.500	0	0	0	0.0	0	2	1	0	2	6	6.0
STETSON	11-12-17		2	0-0	.000	0-0	.000	0-0	.000	0	1	1	0.5	1	0	0	0	0	0	3.0
vs Elon	11-17-17		8	2-3	.667	2-2	1.000	0-0	.000	0	3	3	1.3	2	2	1	0	0	6	4.0
at Milwaukee	11-18-17		9	0-3	.000	0-3	.000	0-0	.000	0	2	2	1.5	1	2	0	0	0	0	3.0
vs Concordia-St. Paul	11-19-17 *		39	3-8	.375	3-4	.750	0-2	.000	0	2	2	1.6	0	4	1	1	0	9	4.2
SOUTH CAROLINA	11-27-17		12	0-2	.000	0-1	.000	0-0	.000	1	2	3	1.8	1	1	3	0	1	0	3.5
FLORIDA NATIONAL	11-29-17		15	1-3	.333	0-1	.000	1-2	.500	0	3	3	2.0	2	2	0	0	1	3	3.4
SOUTH ALABAMA	12-02-17		11	0-2	.000	0-0	.000	0-0	.000	0	1	1	1.9	0	1	0	0	0	0	3.0
at USF	12-11-17		4	0-1	.000	0-0	.000	0-0	.000	0	2	2	1.9	0	1	0	1	0	0	2.7
at North Florida	12-13-17		4	0-2	.000	0-1	.000	0-0	.000	0	0	0	1.7	1	0	0	0	0	0	2.4
JMU	12-16-17		10	0-1	.000	0-1	.000	1-2	.500	2	2	4	1.9	1	3	1	0	0	1	2.3
FGCU	12-19-17		5	0-1	.000	0-1	.000	1-2	.500	0	0	0	1.8	3	1	0	0	0	1	2.2
HARTFORD	12-22-17		2	0-0	.000	0-0	.000	0-0	.000	0	0	0	1.6	0	0	0	0	0	0	2.0
FLORIDA ATLANTIC	12-30-17		5	0-0	.000	0-0	.000	0-0	.000	0	1	1	1.6	0	0	1	0	0	0	1.9
MIDDLE TENNESSEE	01-04-18		2	0-0	.000	0-0	.000	0-0	.000	0	0	0	1.5	0	1	0	0	0	0	1.7
UAB	01-06-18		6	0-2	.000	0-0	.000	0-1	.000	0	1	1	1.4	0	1	0	0	1	0	1.6
at UTSA	01-11-18		18	1-3	.333	0-1	.000	0-2	.000	0	2	2	1.5	2	2	0	0	0	2	1.6
at UTEP	01-13-18		7	1-2	.500	1-2	.500	0-1	.000	0	0	0	1.4	0	0	1	0	0	3	1.7
OLD DOMINION	01-18-18		3	0-0	.000	0-0	.000	0-0	.000	0	0	0	1.3	0	0	0	0	0	0	1.6
CHARLOTTE	01-20-18		7	0-0	.000	0-0	.000	0-0	.000	0	0	0	1.3	1	0	0	0	0	0	1.6
at Rice	01-25-18		3	0-2	.000	0-1	.000	0-0	.000	0	0	0	1.2	0	0	0	0	0	0	1.5
at North Texas	01-27-18		4	0-0	.000	0-0	.000	0-0	.000	0	0	0	1.1	0	0	0	0	1	0	1.4
SOUTHERN MISS	02-01-18		12	0-1	.000	0-0	.000	0-0	.000	0	0	0	1.1	1	0	0	0	0	0	1.3
LOUISIANA TECH	02-03-18		dnp	-	-	-	-	-	-	-	-	-	-	-	-	-	-	-	-	-
Totals		1	202	10-38	.263	6-18	.333	5-16	.313	3	22	25	1.1	16	23	9	2	6	31	1.3

Games played: 23  
Minutes/game: 8.8  
Points/game: 1.3  
FG Pct: 26.3  
3FG Pct: 33.3  
FT Pct: 31.3

Rebounds/game: 1.1  
Assists/game: 1.0  
Turnovers/game: 0.4  
Assist/turnover ratio: 2.6  
Steals/game: 0.3  
Blocks/game: 0.1



2017-18 FIU Basketball  
FIU Individual Game-by-Game (as of Feb 04, 2018)  
All games

#03 JACOB, Trejon

Opponent	Date	gs	min	Total		3-Pointers		Free throws		Rebounds				pf	a	t/o	blk	stl	pts	avg	
				fg-fga	pct	3fg-fga	pct	ft-fa	pct	off	def	tot	avg								
FLORIDA MEMORIAL	11-10-17		28	7-13	.538	4-7	.571	0-2	.000	1	2	3	3.0	1	1	0	0	0	18	18.0	
STETSON	11-12-17	*	40	6-14	.429	2-7	.286	1-2	.500	1	8	9	6.0	4	0	3	0	1	15	16.5	
vs Elon	11-17-17		25	5-9	.556	0-4	.000	0-0	.000	0	5	5	5.7	2	1	0	0	1	10	14.3	
at Milwaukee	11-18-17	*	34	4-9	.444	1-3	.333	2-4	.500	0	4	4	5.3	1	1	1	2	1	11	13.5	
vs Concordia-St. Paul	11-19-17	*	38	6-13	.462	4-9	.444	7-8	.875	1	3	4	5.0	2	1	2	0	1	23	15.4	
SOUTH CAROLINA	11-27-17	*	35	5-14	.357	1-6	.167	4-6	.667	0	2	2	4.5	0	0	3	0	1	15	15.3	
FLORIDA NATIONAL	11-29-17	*	26	4-8	.500	2-4	.500	1-3	.333	0	4	4	4.4	0	1	1	0	1	11	14.7	
SOUTH ALABAMA	12-02-17	*	30	10-16	.625	4-8	.500	2-2	1.000	0	6	6	4.6	0	0	0	1	2	26	16.1	
at USF	12-11-17	*	26	1-10	.100	0-3	.000	2-2	1.000	0	4	4	4.6	2	2	0	0	2	4	14.8	
at North Florida	12-13-17	*	36	6-11	.545	1-4	.250	1-2	.500	1	4	5	4.6	1	1	1	0	1	14	14.7	
JMU	12-16-17	*	23	4-8	.500	0-2	.000	1-1	1.000	1	3	4	4.5	2	0	0	0	1	9	14.2	
FGCU	12-19-17	*	34	13-19	.684	7-11	.636	5-11	.455	0	2	2	4.3	3	0	4	0	2	38	16.2	
HARTFORD	12-22-17	*	35	7-17	.412	4-8	.500	2-2	1.000	2	0	2	4.2	0	0	1	0	0	20	16.5	
FLORIDA ATLANTIC	12-30-17	*	38	6-11	.545	2-4	.500	3-4	.750	0	5	5	4.2	3	1	0	0	1	17	16.5	
MIDDLE TENNESSEE	01-04-18	*	42	6-15	.400	2-6	.333	2-2	1.000	1	5	6	4.3	3	0	1	0	2	16	16.5	
UAB	01-06-18	*	37	5-16	.313	4-13	.308	3-4	.750	2	1	3	4.3	1	0	0	0	0	17	16.5	
at UTSA	01-11-18	*	34	6-11	.545	3-6	.500	1-5	.200	1	5	6	4.4	3	0	0	1	1	16	16.5	
at UTEP	01-13-18	*	35	0-5	.000	0-4	.000	1-4	.250	2	3	5	4.4	1	2	1	0	0	1	15.6	
OLD DOMINION	01-18-18	*	33	2-12	.167	2-9	.222	1-5	.200	1	1	2	4.3	2	2	2	0	1	7	15.2	
CHARLOTTE	01-20-18	*	40	6-11	.545	4-8	.500	0-0	.000	2	3	5	4.3	0	1	1	1	1	16	15.2	
at Rice	01-25-18	*	39	7-21	.333	5-12	.417	3-3	1.000	1	7	8	4.5	4	1	2	0	1	22	15.5	
at North Texas	01-27-18	*	41	1-6	.167	0-3	.000	2-2	1.000	0	5	5	4.5	2	1	1	1	2	4	15.0	
SOUTHERN MISS	02-01-18	*	39	4-11	.364	2-7	.286	1-2	.500	0	8	8	4.7	4	2	1	0	2	11	14.8	
LOUISIANA TECH	02-03-18	*	29	5-10	.500	2-5	.400	1-1	1.000	1	5	6	4.7	2	0	1	0	1	13	14.8	
Totals			22	817	126-290	.434	56-153	.366	46-77	.597	18	95	113	4.7	43	18	26	6	26	354	14.8

Games played: 24  
Minutes/game: 34.0  
Points/game: 14.8  
FG Pct: 43.4  
3FG Pct: 36.6  
FT Pct: 59.7

Rebounds/game: 4.7  
Assists/game: 0.8  
Turnovers/game: 1.1  
Assist/turnover ratio: 0.7  
Steals/game: 1.1  
Blocks/game: 0.3





2017-18 FIU Basketball  
FIU Individual Game-by-Game (as of Feb 04, 2018)  
All games

#04 BEARD JR., Brian

Opponent	Date	gs	min	Total		3-Pointers		Free throws		Rebounds				pf	a	t/o	blk	stl	pts	avg	
				fg-fga	pct	3fg-fga	pct	ft-fta	pct	off	def	tot	avg								
FLORIDA MEMORIAL	11-10-17	*	26	2-5	.400	0-2	.000	1-4	.250	0	2	2	2.0	3	7	2	0	1	5	5.0	
STETSON	11-12-17	*	43	2-13	.154	1-8	.125	5-8	.625	1	3	4	3.0	5	3	7	0	1	10	7.5	
vs Elon	11-17-17	*	47	5-18	.278	1-8	.125	5-12	.417	0	6	6	4.0	3	4	5	0	3	16	10.3	
at Milwaukee	11-18-17	*	32	4-14	.286	1-6	.167	4-7	.571	0	3	3	3.8	1	2	2	0	3	13	11.0	
vs Concordia-St. Paul	11-19-17		dnp	-	-	-	-	-	-	-	-	-	-	-	-	-	-	-	-	-	
SOUTH CAROLINA	11-27-17	*	28	3-7	.429	2-4	.500	6-7	.857	0	1	1	3.2	4	4	4	0	2	14	11.6	
FLORIDA NATIONAL	11-29-17	*	25	6-10	.600	0-2	.000	3-6	.500	0	1	1	2.8	2	4	4	0	2	15	12.2	
SOUTH ALABAMA	12-02-17	*	32	4-11	.364	1-4	.250	5-6	.833	1	4	5	3.1	2	5	0	0	5	14	12.4	
at USF	12-11-17	*	36	10-15	.667	3-5	.600	5-8	.625	0	5	5	3.4	2	6	4	0	6	28	14.4	
at North Florida	12-13-17	*	35	6-12	.500	1-3	.333	3-4	.750	0	4	4	3.4	4	1	1	0	4	16	14.6	
JMU	12-16-17	*	29	3-10	.300	0-5	.000	4-7	.571	0	5	5	3.6	4	7	6	0	2	10	14.1	
FGCU	12-19-17	*	35	8-16	.500	0-3	.000	8-13	.615	1	5	6	3.8	4	7	2	0	5	24	15.0	
HARTFORD	12-22-17	*	38	6-15	.400	1-4	.250	4-4	1.000	0	1	1	3.6	3	4	3	0	6	17	15.2	
FLORIDA ATLANTIC	12-30-17	*	37	5-16	.313	1-3	.333	5-7	.714	1	3	4	3.6	1	8	3	0	6	16	15.2	
MIDDLE TENNESSEE	01-04-18	*	43	4-11	.364	0-3	.000	6-12	.500	1	1	2	3.5	1	3	5	0	3	14	15.1	
UAB	01-06-18	*	34	5-10	.500	2-3	.667	4-4	1.000	0	4	4	3.5	4	9	3	0	4	16	15.2	
at UTSA	01-11-18	*	30	6-14	.429	3-8	.375	5-8	.625	0	4	4	3.6	4	8	5	0	1	20	15.5	
at UTEP	01-13-18	*	36	3-9	.333	0-4	.000	7-10	.700	0	4	4	3.6	4	6	0	0	0	13	15.4	
OLD DOMINION	01-18-18	*	37	6-15	.400	2-7	.286	2-2	1.000	1	3	4	3.6	1	7	3	0	3	16	15.4	
CHARLOTTE	01-20-18	*	35	6-12	.500	1-3	.333	2-3	.667	0	5	5	3.7	1	8	1	0	4	15	15.4	
at Rice	01-25-18	*	39	9-16	.563	1-5	.200	3-4	.750	0	4	4	3.7	1	5	1	0	0	22	15.7	
at North Texas	01-27-18	*	45	8-17	.471	2-7	.286	4-8	.500	0	3	3	3.7	2	4	6	0	2	22	16.0	
SOUTHERN MISS	02-01-18	*	33	7-14	.500	2-6	.333	7-10	.700	0	7	7	3.8	0	7	2	0	2	23	16.3	
LOUISIANA TECH	02-03-18	*	40	5-14	.357	3-4	.750	6-8	.750	0	2	2	3.7	1	10	2	0	5	19	16.4	
Totals			23	815	123-294	.418	28-107	.262	104-162	.642	6	80	86	3.7	57	129	71	0	70	378	16.4

Games played: 23  
Minutes/game: 35.4  
Points/game: 16.4  
FG Pct: 41.8  
3FG Pct: 26.2  
FT Pct: 64.2

Rebounds/game: 3.7  
Assists/game: 5.6  
Turnovers/game: 3.1  
Assist/turnover ratio: 1.8  
Steals/game: 3.0



2017-18 FIU Basketball  
FIU Individual Game-by-Game (as of Feb 04, 2018)  
All games

#05 LOCKETT, Eric

Opponent	Date	gs	min	Total		3-Pointers		Free throws		Rebounds				pf	a	t/o	blk	stl	pts	avg	
				fg-fga	pct	3fg-fga	pct	ft-fa	pct	off	def	tot	avg								
FLORIDA MEMORIAL	11-10-17	*	21	4-7	.571	1-1	1.000	1-2	.500	1	5	6	6.0	3	2	1	0	6	10	10.0	
STETSON	11-12-17	*	43	6-10	.600	0-0	.000	7-8	.875	1	7	8	7.0	3	2	1	1	3	19	14.5	
vs Elon	11-17-17	*	50	9-22	.409	2-5	.400	1-1	1.000	2	11	13	9.0	2	0	3	2	0	21	16.7	
at Milwaukee	11-18-17	*	35	9-15	.600	3-3	1.000	2-2	1.000	0	3	3	7.5	4	2	3	0	2	23	18.3	
vs Concordia-St. Paul	11-19-17	*	32	3-11	.273	0-3	.000	3-5	.600	1	6	7	7.4	0	7	2	0	0	9	16.4	
SOUTH CAROLINA	11-27-17	*	39	9-18	.500	0-1	.000	3-5	.600	1	4	5	7.0	1	3	0	3	3	21	17.2	
FLORIDA NATIONAL	11-29-17	*	32	8-13	.615	1-3	.333	3-3	1.000	0	7	7	7.0	3	3	1	1	0	20	17.6	
SOUTH ALABAMA	12-02-17	*	36	7-12	.583	1-1	1.000	1-2	.500	0	5	5	6.8	2	7	1	0	1	16	17.4	
at USF	12-11-17	*	38	8-11	.727	1-1	1.000	1-4	.250	3	8	11	7.2	1	4	2	3	1	18	17.4	
at North Florida	12-13-17	*	38	5-12	.417	0-1	.000	1-2	.500	2	2	4	6.9	2	6	1	0	1	11	16.8	
JMU	12-16-17	*	39	4-8	.500	0-1	.000	2-2	1.000	0	4	4	6.6	2	1	1	0	1	10	16.2	
FGCU	12-19-17	*	38	2-7	.286	1-1	1.000	6-6	1.000	2	3	5	6.5	1	4	1	0	2	11	15.8	
HARTFORD	12-22-17	*	40	7-9	.778	1-2	.500	1-3	.333	1	5	6	6.5	5	6	4	0	2	16	15.8	
FLORIDA ATLANTIC	12-30-17	*	35	1-10	.100	0-1	.000	1-2	.500	1	5	6	6.4	2	3	7	0	1	3	14.9	
MIDDLE TENNESSEE	01-04-18	*	43	5-14	.357	0-1	.000	1-2	.500	1	9	10	6.7	3	1	2	0	0	11	14.6	
UAB	01-06-18	*	17	2-5	.400	0-1	.000	0-0	.000	0	0	0	6.3	3	0	3	0	2	4	13.9	
at UTSA	01-11-18	*	38	7-16	.438	1-1	1.000	0-0	.000	3	6	9	6.4	3	1	4	0	1	15	14.0	
at UTEP	01-13-18	*	37	2-9	.222	0-2	.000	4-6	.667	1	4	5	6.3	5	5	1	0	1	8	13.7	
OLD DOMINION	01-18-18	*	38	4-7	.571	0-0	.000	2-3	.667	1	7	8	6.4	3	4	3	0	1	10	13.5	
CHARLOTTE	01-20-18	*	39	7-12	.583	1-2	.500	15-18	.833	1	2	3	6.3	2	4	2	0	2	30	14.3	
at Rice	01-25-18	*	36	2-6	.333	0-1	.000	1-2	.500	1	4	5	6.2	3	1	2	0	1	5	13.9	
at North Texas	01-27-18	*	44	11-21	.524	1-2	.500	3-4	.750	5	6	11	6.4	3	3	1	1	0	26	14.4	
SOUTHERN MISS	02-01-18	*	40	4-10	.400	0-1	.000	1-2	.500	0	5	5	6.3	0	1	2	0	1	9	14.2	
LOUISIANA TECH	02-03-18	*	37	5-12	.417	0-2	.000	5-7	.714	0	4	4	6.3	2	3	0	0	0	15	14.2	
Totals			24	885	131-277	.473	14-37	.378	65-91	.714	28	122	150	6.3	58	73	48	11	32	341	14.2

Games played: 24  
Minutes/game: 36.9  
Points/game: 14.2  
FG Pct: 47.3  
3FG Pct: 37.8  
FT Pct: 71.4

Rebounds/game: 6.3  
Assists/game: 3.0  
Turnovers/game: 2.0  
Assist/turnover ratio: 1.5  
Steals/game: 1.3  
Blocks/game: 0.5



2017-18 FIU Basketball  
FIU Individual Game-by-Game (as of Feb 04, 2018)  
All games

#10 HUSSEIN, Hassan

Opponent	Date	gs	min	Total		3-Pointers		Free throws		Rebounds				pf	a	t/o	blk	stl	pts	avg	
				fg-fga	pct	3fg-fga	pct	ft-fa	pct	off	def	tot	avg								
FLORIDA MEMORIAL	11-10-17	*	23	2-6	.333	0-1	.000	0-0	.000	1	5	6	6.0	2	0	0	0	0	4	4.0	
STETSON	11-12-17	*	27	2-8	.250	0-1	.000	4-4	1.000	1	3	4	5.0	4	0	1	1	0	8	6.0	
vs Elon	11-17-17	*	47	4-8	.500	0-1	.000	0-0	.000	2	6	8	6.0	4	2	2	0	0	8	6.7	
at Milwaukee	11-18-17	*	13	0-3	.000	0-0	.000	0-0	.000	0	2	2	5.0	2	0	1	1	0	0	5.0	
vs Concordia-St. Paul	11-19-17	*	19	2-3	.667	0-0	.000	1-2	.500	0	3	3	4.6	4	1	1	1	1	5	5.0	
SOUTH CAROLINA	11-27-17	*	13	0-1	.000	0-0	.000	0-0	.000	0	2	2	4.2	0	0	1	0	0	0	4.2	
FLORIDA NATIONAL	11-29-17	*	8	0-2	.000	0-0	.000	1-2	.500	0	0	0	3.6	1	0	1	1	0	1	3.7	
SOUTH ALABAMA	12-02-17	*	19	4-7	.571	0-0	.000	4-4	1.000	2	2	4	3.6	4	1	1	1	2	12	4.8	
at USF	12-11-17	*	29	5-8	.625	0-0	.000	3-4	.750	1	2	3	3.6	1	0	1	0	0	13	5.7	
at North Florida	12-13-17	*	26	8-12	.667	0-0	.000	2-2	1.000	3	3	6	3.8	3	2	3	1	3	18	6.9	
JMU	12-16-17	*	31	7-10	.700	0-0	.000	3-5	.600	3	4	7	4.1	3	0	3	2	0	17	7.8	
FGCU	12-19-17	*	21	2-5	.400	0-1	.000	0-0	.000	0	3	3	4.0	4	0	1	0	0	4	7.5	
HARTFORD	12-22-17	*	29	2-8	.250	0-0	.000	2-4	.500	2	5	7	4.2	4	0	1	0	0	6	7.4	
FLORIDA ATLANTIC	12-30-17	*	8	1-5	.200	0-0	.000	0-0	.000	1	2	3	4.1	2	0	1	0	0	2	7.0	
MIDDLE TENNESSEE	01-04-18	*	17	3-4	.750	0-0	.000	0-0	.000	0	4	4	4.1	0	1	2	2	0	6	6.9	
UAB	01-06-18	*	13	2-4	.500	0-0	.000	0-0	.000	0	0	0	3.9	1	0	1	0	0	4	6.8	
at UTSA	01-11-18	*	14	1-6	.167	0-0	.000	0-0	.000	0	2	2	3.8	2	1	0	1	0	2	6.5	
at UTEP	01-13-18	*	26	9-15	.600	0-1	.000	1-2	.500	4	5	9	4.1	1	0	1	0	0	19	7.2	
OLD DOMINION	01-18-18	*	11	1-5	.200	0-0	.000	0-0	.000	1	1	2	3.9	0	0	1	0	0	2	6.9	
CHARLOTTE	01-20-18	*	8	0-4	.000	0-0	.000	0-0	.000	0	1	1	3.8	1	0	0	0	1	0	6.6	
at Rice	01-25-18	*	20	4-10	.400	0-0	.000	0-0	.000	1	2	3	3.8	4	0	0	0	1	8	6.6	
at North Texas	01-27-18	*	17	0-1	.000	0-0	.000	0-0	.000	0	2	2	3.7	2	0	1	0	0	0	6.3	
SOUTHERN MISS	02-01-18	*	23	2-3	.667	0-0	.000	4-5	.800	0	3	3	3.7	1	1	3	1	0	8	6.4	
LOUISIANA TECH	02-03-18	*	10	0-5	.000	0-0	.000	2-2	1.000	2	1	3	3.6	2	0	1	0	0	2	6.2	
Totals			24	472	61-143	.427	0-5	.000	27-36	.750	24	63	87	3.6	52	9	28	12	8	149	6.2

Games played: 24  
Minutes/game: 19.7  
Points/game: 6.2  
FG Pct: 42.7  
3FG Pct: 0.0  
FT Pct: 75.0

Rebounds/game: 3.6  
Assists/game: 0.4  
Turnovers/game: 1.2  
Assist/turnover ratio: 0.3  
Steals/game: 0.3  
Blocks/game: 0.5



2017-18 FIU Basketball  
FIU Individual Game-by-Game (as of Feb 04, 2018)  
All games

#20 NUNEZ JR., Willy

Opponent	Date	gs	min	Total		3-Pointers		Free throws		Rebounds				pf	a	t/o	blk	stl	pts	avg
				fg-fga	pct	3fg-fga	pct	ft-fta	pct	off	def	tot	avg							
FLORIDA MEMORIAL	11-10-17		dnp	-	-	-	-	-	-	-	-	-	-	-	-	-	-	-	-	-
STETSON	11-12-17		dnp	-	-	-	-	-	-	-	-	-	-	-	-	-	-	-	-	-
vs Elon	11-17-17		dnp	-	-	-	-	-	-	-	-	-	-	-	-	-	-	-	-	-
at Milwaukee	11-18-17		dnp	-	-	-	-	-	-	-	-	-	-	-	-	-	-	-	-	-
vs Concordia-St. Paul	11-19-17		dnp	-	-	-	-	-	-	-	-	-	-	-	-	-	-	-	-	-
SOUTH CAROLINA	11-27-17	25		3-9	.333	1-5	.200	0-0	.000	1	1	2	2.0	1	0	1	0	2	7	7.0
FLORIDA NATIONAL	11-29-17	28		7-13	.538	5-8	.625	0-0	.000	1	0	1	1.5	2	3	1	0	0	19	13.0
SOUTH ALABAMA	12-02-17	23		5-12	.417	4-10	.400	0-5	.000	1	2	3	2.0	2	1	0	1	1	14	13.3
at USF	12-11-17	25		0-9	.000	0-4	.000	2-2	1.000	0	2	2	2.0	0	0	1	0	0	2	10.5
at North Florida	12-13-17	32		6-15	.400	1-7	.143	3-5	.600	2	3	5	2.6	3	1	1	0	0	16	11.6
JMU	12-16-17	27		7-14	.500	4-9	.444	0-2	.000	0	1	1	2.3	2	0	1	0	0	18	12.7
FGCU	12-19-17		dnp	-	-	-	-	-	-	-	-	-	-	-	-	-	-	-	-	-
HARTFORD	12-22-17		dnp	-	-	-	-	-	-	-	-	-	-	-	-	-	-	-	-	-
FLORIDA ATLANTIC	12-30-17		dnp	-	-	-	-	-	-	-	-	-	-	-	-	-	-	-	-	-
MIDDLE TENNESSEE	01-04-18		dnp	-	-	-	-	-	-	-	-	-	-	-	-	-	-	-	-	-
UAB	01-06-18		dnp	-	-	-	-	-	-	-	-	-	-	-	-	-	-	-	-	-
at UTSA	01-11-18		dnp	-	-	-	-	-	-	-	-	-	-	-	-	-	-	-	-	-
at UTEP	01-13-18		dnp	-	-	-	-	-	-	-	-	-	-	-	-	-	-	-	-	-
OLD DOMINION	01-18-18		dnp	-	-	-	-	-	-	-	-	-	-	-	-	-	-	-	-	-
CHARLOTTE	01-20-18		dnp	-	-	-	-	-	-	-	-	-	-	-	-	-	-	-	-	-
at Rice	01-25-18		dnp	-	-	-	-	-	-	-	-	-	-	-	-	-	-	-	-	-
at North Texas	01-27-18		dnp	-	-	-	-	-	-	-	-	-	-	-	-	-	-	-	-	-
SOUTHERN MISS	02-01-18		dnp	-	-	-	-	-	-	-	-	-	-	-	-	-	-	-	-	-
LOUISIANA TECH	02-03-18		dnp	-	-	-	-	-	-	-	-	-	-	-	-	-	-	-	-	-
Totals		0	160	28-72	.389	15-43	.349	5-14	.357	5	9	14	2.3	10	5	5	1	3	76	12.7

Games played: 6  
Minutes/game: 26.7  
Points/game: 12.7  
FG Pct: 38.9  
3FG Pct: 34.9  
FT Pct: 35.7

Rebounds/game: 2.3  
Assists/game: 0.8  
Turnovers/game: 0.8  
Assist/turnover ratio: 1.0  
Steals/game: 0.5  
Blocks/game: 0.2





2017-18 FIU Basketball  
FIU Individual Game-by-Game (as of Feb 04, 2018)  
All games

#21 CHRISTENSEN, Kasper

Opponent	Date	gs	min	Total		3-Pointers		Free throws		Rebounds				pf	a	t/o	blk	stl	pts	avg
				fg-fga	pct	3fg-fga	pct	ft-fa	pct	off	def	tot	avg							
FLORIDA MEMORIAL	11-10-17		2	0-0	.000	0-0	.000	0-0	.000	0	0	0	0.0	1	0	0	0	0	0	0.0
STETSON	11-12-17		dnp	-	-	-	-	-	-	-	-	-	-	-	-	-	-	-	-	-
vs Elon	11-17-17		dnp	-	-	-	-	-	-	-	-	-	-	-	-	-	-	-	-	-
at Milwaukee	11-18-17		dnp	-	-	-	-	-	-	-	-	-	-	-	-	-	-	-	-	-
vs Concordia-St. Paul	11-19-17		dnp	-	-	-	-	-	-	-	-	-	-	-	-	-	-	-	-	-
SOUTH CAROLINA	11-27-17		dnp	-	-	-	-	-	-	-	-	-	-	-	-	-	-	-	-	-
FLORIDA NATIONAL	11-29-17		2	0-0	.000	0-0	.000	0-0	.000	0	0	0	0.0	0	0	0	1	0	0	0.0
SOUTH ALABAMA	12-02-17		1	0-1	.000	0-1	.000	0-0	.000	0	0	0	0.0	0	0	0	0	0	0	0.0
at USF	12-11-17		dnp	-	-	-	-	-	-	-	-	-	-	-	-	-	-	-	-	-
at North Florida	12-13-17		dnp	-	-	-	-	-	-	-	-	-	-	-	-	-	-	-	-	-
JMU	12-16-17		dnp	-	-	-	-	-	-	-	-	-	-	-	-	-	-	-	-	-
FGCU	12-19-17		dnp	-	-	-	-	-	-	-	-	-	-	-	-	-	-	-	-	-
HARTFORD	12-22-17		dnp	-	-	-	-	-	-	-	-	-	-	-	-	-	-	-	-	-
FLORIDA ATLANTIC	12-30-17		dnp	-	-	-	-	-	-	-	-	-	-	-	-	-	-	-	-	-
MIDDLE TENNESSEE	01-04-18		dnp	-	-	-	-	-	-	-	-	-	-	-	-	-	-	-	-	-
UAB	01-06-18		19	3-5	.600	3-5	.600	2-3	.667	0	2	2	0.5	2	1	1	0	2	11	2.8
at UTSA	01-11-18		dnp	-	-	-	-	-	-	-	-	-	-	-	-	-	-	-	-	-
at UTEP	01-13-18		1	1-1	1.000	1-1	1.000	0-0	.000	0	0	0	0.4	1	0	0	0	0	3	2.8
OLD DOMINION	01-18-18		15	1-6	.167	1-5	.200	0-0	.000	0	1	1	0.5	1	0	0	2	1	3	2.8
CHARLOTTE	01-20-18		3	0-1	.000	0-1	.000	0-0	.000	0	1	1	0.6	0	0	0	0	0	0	2.4
at Rice	01-25-18		6	0-1	.000	0-1	.000	0-0	.000	0	0	0	0.5	2	0	0	0	0	0	2.1
at North Texas	01-27-18		dnp	-	-	-	-	-	-	-	-	-	-	-	-	-	-	-	-	-
SOUTHERN MISS	02-01-18		dnp	-	-	-	-	-	-	-	-	-	-	-	-	-	-	-	-	-
LOUISIANA TECH	02-03-18		dnp	-	-	-	-	-	-	-	-	-	-	-	-	-	-	-	-	-
Totals		0	49	5-15	.333	5-14	.357	2-3	.667	0	4	4	0.5	7	1	1	3	3	17	2.1

Games played: 8  
Minutes/game: 6.1  
Points/game: 2.1  
FG Pct: 33.3  
3FG Pct: 35.7  
FT Pct: 66.7

Rebounds/game: 0.5  
Assists/game: 0.1  
Turnovers/game: 0.1  
Assist/turnover ratio: 1.0  
Steals/game: 0.4  
Blocks/game: 0.4



2017-18 FIU Basketball  
FIU Individual Game-by-Game (as of Feb 04, 2018)  
All games

#22 DIENG, Elhadji

Opponent	Date	gs	min	Total		3-Pointers		Free throws		Rebounds				pf	a	t/o	blk	stl	pts	avg	
				fg-fga	pct	3fg-fga	pct	ft-fga	pct	off	def	tot	avg								
FLORIDA MEMORIAL	11-10-17	*	18	0-1	.000	0-0	.000	1-2	.500	2	1	3	3.0	2	0	2	0	1	1	1.0	
STETSON	11-12-17	*	22	3-4	.750	0-0	.000	1-3	.333	3	2	5	4.0	2	0	0	0	0	7	4.0	
vs Elon	11-17-17	*	9	0-0	.000	0-0	.000	0-0	.000	0	0	0	2.7	1	0	0	0	0	0	2.7	
at Milwaukee	11-18-17	*	7	0-0	.000	0-0	.000	0-0	.000	0	2	2	2.5	2	0	0	0	0	0	2.0	
vs Concordia-St. Paul	11-19-17	*	7	1-1	1.000	0-0	.000	0-0	.000	0	0	0	2.0	3	0	0	1	0	2	2.0	
SOUTH CAROLINA	11-27-17	*	4	0-0	.000	0-0	.000	0-0	.000	0	1	1	1.8	2	0	0	1	0	0	1.7	
FLORIDA NATIONAL	11-29-17		2	0-1	.000	0-0	.000	0-0	.000	1	0	1	1.7	0	0	0	0	0	0	1.4	
SOUTH ALABAMA	12-02-17	*	15	1-1	1.000	0-0	.000	0-2	.000	0	2	2	1.8	2	0	0	2	0	2	1.5	
at USF	12-11-17	*	17	0-3	.000	0-0	.000	0-2	.000	2	5	7	2.3	4	0	0	2	0	0	1.3	
at North Florida	12-13-17	*	3	1-3	.333	0-0	.000	0-0	.000	1	1	2	2.3	0	0	0	0	0	2	1.4	
JMU	12-16-17	*	4	0-0	.000	0-0	.000	0-0	.000	1	0	1	2.2	2	1	0	0	0	0	1.3	
FGCU	12-19-17		dnp	-	-	-	-	-	-	-	-	-	-	-	-	-	-	-	-	-	
HARTFORD	12-22-17	*	5	0-1	.000	0-0	.000	0-2	.000	1	1	2	2.2	1	0	0	0	0	0	1.2	
FLORIDA ATLANTIC	12-30-17	*	18	2-5	.400	0-0	.000	0-1	.000	3	5	8	2.6	3	0	0	1	1	4	1.4	
MIDDLE TENNESSEE	01-04-18	*	20	0-0	.000	0-0	.000	1-2	.500	0	1	1	2.5	4	0	3	2	0	1	1.4	
UAB	01-06-18	*	9	0-1	.000	0-0	.000	0-3	.000	0	0	0	2.3	1	0	0	0	0	0	1.3	
at UTSA	01-11-18	*	10	0-0	.000	0-0	.000	4-4	1.000	0	1	1	2.3	3	0	0	0	0	4	1.4	
at UTEP	01-13-18	*	7	0-0	.000	0-0	.000	0-2	.000	0	0	0	2.1	2	0	0	0	0	0	1.4	
OLD DOMINION	01-18-18	*	9	0-1	.000	0-0	.000	0-2	.000	2	1	3	2.2	2	0	1	0	1	0	1.3	
CHARLOTTE	01-20-18	*	10	0-0	.000	0-0	.000	0-2	.000	0	3	3	2.2	2	0	0	2	0	0	1.2	
at Rice	01-25-18	*	5	0-2	.000	0-0	.000	0-0	.000	0	0	0	2.1	1	0	0	0	0	0	1.2	
at North Texas	01-27-18		dnp	-	-	-	-	-	-	-	-	-	-	-	-	-	-	-	-	-	
SOUTHERN MISS	02-01-18		dnp	-	-	-	-	-	-	-	-	-	-	-	-	-	-	-	-	-	
LOUISIANA TECH	02-03-18		dnp	-	-	-	-	-	-	-	-	-	-	-	-	-	-	-	-	-	
Totals			19	201	8-24	.333	0-0	.000	7-27	.259	16	26	42	2.1	39	1	6	11	3	23	1.2

Games played: 20  
Minutes/game: 10.1  
Points/game: 1.2  
FG Pct: 33.3  
FT Pct: 25.9

Rebounds/game: 2.1  
Assists/game: 0.1  
Turnovers/game: 0.3  
Assist/turnover ratio: 0.2  
Steals/game: 0.2  
Blocks/game: 0.6



2017-18 FIU Basketball  
FIU Individual Game-by-Game (as of Feb 04, 2018)  
All games

#23 WHITAKER, Ronald

Opponent	Date	gs	min	Total		3-Pointers		Free throws		Rebounds				pf	a	t/o	blk	stl	pts	avg
				fg-fga	pct	3fg-fga	pct	ft-fa	pct	off	def	tot	avg							
FLORIDA MEMORIAL	11-10-17		6	1-3	.333	0-0	.000	1-2	.500	1	0	1	1.0	2	0	1	0	0	3	3.0
STETSON	11-12-17		6	1-3	.333	0-1	.000	0-0	.000	1	0	1	1.0	0	0	1	1	0	2	2.5
vs Elon	11-17-17		dnp	-	-	-	-	-	-	-	-	-	-	-	-	-	-	-	-	-
at Milwaukee	11-18-17		14	1-3	.333	0-1	.000	0-0	.000	1	2	3	1.7	0	0	0	1	0	2	2.3
vs Concordia-St. Paul	11-19-17		13	4-5	.800	1-1	1.000	0-0	.000	2	0	2	1.8	1	0	0	0	0	9	4.0
SOUTH CAROLINA	11-27-17		1	0-0	.000	0-0	.000	0-0	.000	0	0	0	1.4	3	0	0	0	0	0	3.2
FLORIDA NATIONAL	11-29-17		7	0-0	.000	0-0	.000	0-0	.000	0	0	0	1.2	3	2	0	0	1	0	2.7
SOUTH ALABAMA	12-02-17		10	1-2	.500	0-1	.000	0-0	.000	0	2	2	1.3	1	1	0	0	1	2	2.6
at USF	12-11-17		1	0-0	.000	0-0	.000	0-0	.000	0	0	0	1.1	0	0	0	0	0	0	2.3
at North Florida	12-13-17		16	3-5	.600	0-0	.000	0-0	.000	1	3	4	1.4	4	0	0	0	1	6	2.7
JMU	12-16-17		9	0-0	.000	0-0	.000	0-0	.000	1	0	1	1.4	1	0	3	0	0	0	2.4
FGCU	12-19-17		5	0-0	.000	0-0	.000	0-0	.000	0	0	0	1.3	1	0	1	0	0	0	2.2
HARTFORD	12-22-17		15	2-4	.500	0-1	.000	0-0	.000	1	4	5	1.6	2	0	1	1	0	4	2.3
FLORIDA ATLANTIC	12-30-17		dnp	-	-	-	-	-	-	-	-	-	-	-	-	-	-	-	-	-
MIDDLE TENNESSEE	01-04-18		6	1-1	1.000	0-0	.000	0-2	.000	1	1	2	1.6	2	1	0	0	0	2	2.3
UAB	01-06-18		dnp	-	-	-	-	-	-	-	-	-	-	-	-	-	-	-	-	-
at UTSA	01-11-18		dnp	-	-	-	-	-	-	-	-	-	-	-	-	-	-	-	-	-
at UTEP	01-13-18		2	0-1	.000	0-1	.000	0-0	.000	0	1	1	1.6	0	0	0	0	0	0	2.1
OLD DOMINION	01-18-18		dnp	-	-	-	-	-	-	-	-	-	-	-	-	-	-	-	-	-
CHARLOTTE	01-20-18		dnp	-	-	-	-	-	-	-	-	-	-	-	-	-	-	-	-	-
at Rice	01-25-18		dnp	-	-	-	-	-	-	-	-	-	-	-	-	-	-	-	-	-
at North Texas	01-27-18		dnp	-	-	-	-	-	-	-	-	-	-	-	-	-	-	-	-	-
SOUTHERN MISS	02-01-18		dnp	-	-	-	-	-	-	-	-	-	-	-	-	-	-	-	-	-
LOUISIANA TECH	02-03-18		dnp	-	-	-	-	-	-	-	-	-	-	-	-	-	-	-	-	-
Totals			0	111	14-27	.519	1-6	.167	1-4	.250	9	13	22	1.6	20	4	7	3	30	2.1

Games played: 14  
Minutes/game: 7.9  
Points/game: 2.1  
FG Pct: 51.9  
3FG Pct: 16.7  
FT Pct: 25.0

Rebounds/game: 1.6  
Assists/game: 0.3  
Turnovers/game: 0.5  
Assist/turnover ratio: 0.6  
Steals/game: 0.2  
Blocks/game: 0.2



2017-18 FIU Basketball  
FIU Individual Game-by-Game (as of Feb 04, 2018)  
All games

#31 DOUGLAS, Michael

Opponent	Date	gs	min	Total		3-Pointers		Free throws		Rebounds				pf	a	t/o	blk	stl	pts	avg
				fg-fga	pct	3fg-fga	pct	ft-fa	pct	off	def	tot	avg							
FLORIDA MEMORIAL	11-10-17		19	1-4	.250	1-4	.250	1-2	.500	0	3	3	3.0	2	0	1	0	2	4	4.0
STETSON	11-12-17		22	1-5	.200	1-3	.333	0-2	.000	1	1	2	2.5	4	0	2	0	1	3	3.5
vs Elon	11-17-17		10	0-0	.000	0-0	.000	0-0	.000	0	1	1	2.0	0	0	0	0	1	0	2.3
at Milwaukee	11-18-17		19	1-6	.167	0-3	.000	0-0	.000	2	0	2	2.0	3	0	1	0	0	2	2.3
vs Concordia-St. Paul	11-19-17		28	4-10	.400	1-5	.200	7-10	.700	1	4	5	2.6	2	0	0	0	3	16	5.0
SOUTH CAROLINA	11-27-17		2	0-0	.000	0-0	.000	0-0	.000	0	0	0	2.2	0	0	0	0	0	0	4.2
FLORIDA NATIONAL	11-29-17		17	0-1	.000	0-1	.000	0-1	.000	1	5	6	2.7	1	0	0	0	1	0	3.6
SOUTH ALABAMA	12-02-17		dnp	-	-	-	-	-	-	-	-	-	-	-	-	-	-	-	-	-
at USF	12-11-17		3	0-0	.000	0-0	.000	0-0	.000	0	1	1	2.5	2	0	0	0	0	0	3.1
at North Florida	12-13-17		8	1-2	.500	0-0	.000	0-2	.000	1	0	1	2.3	1	0	0	0	0	2	3.0
JMU	12-16-17		3	0-1	.000	0-0	.000	0-0	.000	0	0	0	2.1	0	0	1	0	0	0	2.7
FGCU	12-19-17		20	0-2	.000	0-0	.000	7-10	.700	0	4	4	2.3	1	0	0	1	0	7	3.1
HARTFORD	12-22-17		11	0-1	.000	0-1	.000	0-0	.000	0	1	1	2.2	1	0	1	0	0	0	2.8
FLORIDA ATLANTIC	12-30-17		32	3-6	.500	1-2	.500	2-2	1.000	0	5	5	2.4	0	0	0	0	1	9	3.3
MIDDLE TENNESSEE	01-04-18		28	4-7	.571	1-2	.500	3-3	1.000	1	3	4	2.5	2	1	1	0	0	12	3.9
UAB	01-06-18		17	2-6	.333	2-5	.400	0-0	.000	1	3	4	2.6	5	1	0	0	0	6	4.1
at UTSA	01-11-18		32	3-6	.500	2-3	.667	2-2	1.000	0	4	4	2.7	3	1	1	0	3	10	4.4
at UTEP	01-13-18		29	8-14	.571	2-5	.400	1-5	.200	2	8	10	3.1	4	1	0	0	0	19	5.3
OLD DOMINION	01-18-18		24	3-7	.429	3-4	.750	0-0	.000	4	4	8	3.4	3	1	1	0	2	9	5.5
CHARLOTTE	01-20-18		30	6-12	.500	2-4	.500	2-2	1.000	3	4	7	3.6	2	0	1	0	0	16	6.1
at Rice	01-25-18		23	1-7	.143	0-2	.000	0-0	.000	2	2	4	3.6	2	1	1	0	1	2	5.9
at North Texas	01-27-18		29	2-11	.182	0-6	.000	1-2	.500	1	2	3	3.6	5	0	0	0	3	5	5.8
SOUTHERN MISS	02-01-18		23	5-10	.500	1-2	.500	4-4	1.000	3	0	3	3.5	3	1	0	0	1	15	6.2
LOUISIANA TECH	02-03-18		33	3-6	.500	2-3	.667	2-2	1.000	0	5	5	3.6	2	0	0	0	2	10	6.4
Totals		0	462	48-124	.387	19-55	.345	32-49	.653	23	60	83	3.6	48	7	11	1	21	147	6.4

Games played: 23  
Minutes/game: 20.1  
Points/game: 6.4  
FG Pct: 38.7  
3FG Pct: 34.5  
FT Pct: 65.3

Rebounds/game: 3.6  
Assists/game: 0.3  
Turnovers/game: 0.5  
Assist/turnover ratio: 0.6  
Steals/game: 0.9  
Blocks/game: 0.0



2017-18 FIU Basketball  
FIU Individual Game-by-Game (as of Feb 04, 2018)  
All games

#32 HARVEY, Jay

Opponent	Date	gs	min	Total		3-Pointers		Free throws		Rebounds				pf	a	t/o	blk	stl	pts	avg
				fg-fga	pct	3fg-fga	pct	ft-fa	pct	off	def	tot	avg							
FLORIDA MEMORIAL	11-10-17		dnp	-	-	-	-	-	-	-	-	-	-	-	-	-	-	-	-	-
STETSON	11-12-17		10	0-0	.000	0-0	.000	0-0	.000	0	2	2	2.0	2	0	0	0	0	0	0.0
vs Elon	11-17-17		17	0-1	.000	0-0	.000	0-0	.000	0	2	2	2.0	2	0	0	0	0	0	0.0
at Milwaukee	11-18-17		23	0-0	.000	0-0	.000	0-0	.000	1	4	5	3.0	1	0	1	1	1	0	0.0
vs Concordia-St. Paul	11-19-17		11	1-1	1.000	0-0	.000	0-1	.000	1	0	1	2.5	3	0	1	0	1	2	0.5
SOUTH CAROLINA	11-27-17		28	1-1	1.000	0-0	.000	0-0	.000	3	1	4	2.8	2	0	2	1	0	2	0.8
FLORIDA NATIONAL	11-29-17	*	11	0-0	.000	0-0	.000	0-0	.000	0	0	0	2.3	3	0	0	0	0	0	0.7
SOUTH ALABAMA	12-02-17		19	0-2	.000	0-0	.000	1-2	.500	1	3	4	2.6	5	1	0	0	0	1	0.7
at USF	12-11-17		17	0-2	.000	0-0	.000	0-0	.000	1	1	2	2.5	4	0	2	0	0	0	0.6
at North Florida	12-13-17		2	0-1	.000	0-0	.000	0-0	.000	1	0	1	2.3	0	0	0	0	0	0	0.6
JMU	12-16-17		25	0-2	.000	0-0	.000	2-4	.500	0	3	3	2.4	3	0	1	0	0	2	0.7
FGCU	12-19-17	*	27	1-1	1.000	0-0	.000	0-2	.000	1	0	1	2.3	0	0	1	0	0	2	0.8
HARTFORD	12-22-17		5	0-0	.000	0-0	.000	0-0	.000	0	0	0	2.1	0	0	1	0	1	0	0.8
FLORIDA ATLANTIC	12-30-17		12	2-4	.500	0-0	.000	0-0	.000	1	2	3	2.2	1	0	0	0	0	4	1.0
MIDDLE TENNESSEE	01-04-18		22	2-3	.667	0-0	.000	0-2	.000	4	1	5	2.4	4	0	2	0	0	4	1.2
UAB	01-06-18		13	1-2	.500	0-0	.000	1-4	.250	3	1	4	2.5	1	1	1	1	0	3	1.3
at UTSA	01-11-18		dnp	-	-	-	-	-	-	-	-	-	-	-	-	-	-	-	-	-
at UTEP	01-13-18		1	0-0	.000	0-0	.000	0-0	.000	0	0	0	2.3	0	0	0	0	0	0	1.3
OLD DOMINION	01-18-18		14	1-2	.500	0-0	.000	1-4	.250	3	0	3	2.4	4	0	1	0	0	3	1.4
CHARLOTTE	01-20-18		5	0-0	.000	0-0	.000	0-0	.000	0	0	0	2.2	1	0	0	0	0	0	1.3
at Rice	01-25-18		4	1-1	1.000	0-0	.000	0-0	.000	2	1	3	2.3	2	0	0	0	0	2	1.3
at North Texas	01-27-18	*	28	1-3	.333	0-0	.000	2-4	.500	4	2	6	2.5	3	0	0	0	0	4	1.5
SOUTHERN MISS	02-01-18	*	15	0-1	.000	0-0	.000	0-2	.000	3	0	3	2.5	1	0	0	0	0	0	1.4
LOUISIANA TECH	02-03-18	*	25	1-5	.200	0-0	.000	0-0	.000	3	2	5	2.6	3	0	0	1	0	2	1.4
Totals		5	334	12-32	.375	0-0	.000	7-25	.280	32	25	57	2.6	45	2	13	4	3	31	1.4

Games played: 22  
Minutes/game: 15.2  
Points/game: 1.4  
FG Pct: 37.5  
FT Pct: 28.0

Rebounds/game: 2.6  
Assists/game: 0.1  
Turnovers/game: 0.6  
Assist/turnover ratio: 0.2  
Steals/game: 0.1  
Blocks/game: 0.2





2017-18 FIU Basketball  
FIU Individual Game-by-Game (as of Feb 04, 2018)  
All games

#34 OSAGHAE, Osasumwen

Opponent	Date	gs	min	Total		3-Pointers		Free throws		Rebounds				pf	a	t/o	blk	stl	pts	avg
				fg-fga	pct	3fg-fga	pct	ft-fa	pct	off	def	tot	avg							
FLORIDA MEMORIAL	11-10-17		9	1-1	1.000	0-0	.000	0-0	.000	0	0	0	0.0	2	0	0	1	0	2	2.0
STETSON	11-12-17		dnp	-	-	-	-	-	-	-	-	-	-	-	-	-	-	-	-	-
vs Elon	11-17-17		dnp	-	-	-	-	-	-	-	-	-	-	-	-	-	-	-	-	-
at Milwaukee	11-18-17		3	0-0	.000	0-0	.000	0-0	.000	1	1	2	1.0	0	0	0	0	0	0	1.0
vs Concordia-St. Paul	11-19-17		dnp	-	-	-	-	-	-	-	-	-	-	-	-	-	-	-	-	-
SOUTH CAROLINA	11-27-17		7	0-0	.000	0-0	.000	0-2	.000	1	2	3	1.7	2	0	0	1	0	0	0.7
FLORIDA NATIONAL	11-29-17		11	0-1	.000	0-0	.000	0-0	.000	0	5	5	2.5	1	0	1	2	0	0	0.5
SOUTH ALABAMA	12-02-17		1	0-0	.000	0-0	.000	0-0	.000	0	0	0	2.0	0	0	0	0	0	0	0.4
at USF	12-11-17		4	0-0	.000	0-0	.000	0-0	.000	0	0	0	1.7	1	0	1	1	0	0	0.3
at North Florida	12-13-17		dnp	-	-	-	-	-	-	-	-	-	-	-	-	-	-	-	-	-
JMU	12-16-17		dnp	-	-	-	-	-	-	-	-	-	-	-	-	-	-	-	-	-
FGCU	12-19-17		12	1-1	1.000	0-0	.000	2-2	1.000	0	2	2	1.7	3	0	0	1	1	4	0.9
HARTFORD	12-22-17		9	2-2	1.000	0-0	.000	2-2	1.000	2	0	2	1.8	1	0	0	0	0	6	1.5
FLORIDA ATLANTIC	12-30-17		10	0-1	.000	0-0	.000	3-4	.750	2	4	6	2.2	3	0	1	1	0	3	1.7
MIDDLE TENNESSEE	01-04-18		2	0-1	.000	0-0	.000	0-0	.000	0	2	2	2.2	0	0	1	0	0	0	1.5
UAB	01-06-18		18	0-1	.000	0-0	.000	0-2	.000	0	4	4	2.4	0	0	0	2	0	0	1.4
at UTSA	01-11-18		24	2-2	1.000	0-0	.000	6-12	.500	2	5	7	2.8	0	0	1	5	0	10	2.1
at UTEP	01-13-18		14	1-2	.500	0-0	.000	0-0	.000	3	3	6	3.0	3	0	1	0	0	2	2.1
OLD DOMINION	01-18-18		16	2-2	1.000	0-0	.000	0-0	.000	0	4	4	3.1	3	0	0	4	1	4	2.2
CHARLOTTE	01-20-18		23	1-3	.333	0-0	.000	0-0	.000	1	5	6	3.3	4	1	1	1	0	2	2.2
at Rice	01-25-18		22	1-3	.333	0-0	.000	1-2	.500	1	5	6	3.4	4	0	0	5	0	3	2.3
at North Texas	01-27-18		17	3-6	.500	0-0	.000	0-0	.000	4	0	4	3.5	5	0	1	0	0	6	2.5
SOUTHERN MISS	02-01-18		15	3-3	1.000	0-0	.000	4-10	.400	2	2	4	3.5	1	0	1	1	0	10	2.9
LOUISIANA TECH	02-03-18		9	1-2	.500	0-0	.000	0-0	.000	0	2	2	3.4	1	0	1	1	0	2	2.8
Totals		0	226	18-31	.581	0-0	.000	18-36	.500	19	46	65	3.4	34	1	10	26	2	54	2.8

Games played: 19  
Minutes/game: 11.9  
Points/game: 2.8  
FG Pct: 58.1  
FT Pct: 50.0

Rebounds/game: 3.4  
Assists/game: 0.1  
Turnovers/game: 0.5  
Assist/turnover ratio: 0.1  
Steals/game: 0.1  
Blocks/game: 1.4



2017-18 FIU Basketball  
FIU Individual Game-by-Game (as of Feb 04, 2018)  
All games

#TM TEAM

Opponent	Date	gs	min	Total		3-Pointers		Free throws		Rebounds				pf	a	t/o	blk	stl	pts	avg
				fg-fga	pct	3fg-fga	pct	ft-fa	pct	off	def	tot	avg							
FLORIDA MEMORIAL	11-10-17		0	0-0	.000	0-0	.000	0-0	.000	2	2	4	4.0	0	0	0	0	0	0	0.0
STETSON	11-12-17		0	0-0	.000	0-0	.000	0-0	.000	3	6	9	6.5	0	0	1	0	0	0	0.0
vs Elon	11-17-17		0	0-0	.000	0-0	.000	0-0	.000	2	3	5	6.0	0	0	0	0	0	0	0.0
at Milwaukee	11-18-17		0	0-0	.000	0-0	.000	0-0	.000	0	1	1	4.8	0	0	0	0	0	0	0.0
vs Concordia-St. Paul	11-19-17		0	0-0	.000	0-0	.000	0-0	.000	2	1	3	4.4	0	0	0	0	0	0	0.0
SOUTH CAROLINA	11-27-17		0	0-0	.000	0-0	.000	0-0	.000	1	1	2	4.0	0	0	2	0	0	0	0.0
FLORIDA NATIONAL	11-29-17		0	0-0	.000	0-0	.000	0-0	.000	2	4	6	4.3	0	0	2	0	0	0	0.0
SOUTH ALABAMA	12-02-17		0	0-0	.000	0-0	.000	0-0	.000	2	2	4	4.3	0	0	0	0	0	0	0.0
at USF	12-11-17		0	0-0	.000	0-0	.000	0-0	.000	2	1	3	4.1	0	0	0	0	0	0	0.0
at North Florida	12-13-17		0	0-0	.000	0-0	.000	0-0	.000	0	4	4	4.1	0	0	0	0	0	0	0.0
JMU	12-16-17		0	0-0	.000	0-0	.000	0-0	.000	2	2	4	4.1	0	0	1	0	0	0	0.0
FGCU	12-19-17		0	0-0	.000	0-0	.000	0-0	.000	3	2	5	4.2	0	0	1	0	0	0	0.0
HARTFORD	12-22-17		0	0-0	.000	0-0	.000	0-0	.000	2	0	2	4.0	0	0	0	0	0	0	0.0
FLORIDA ATLANTIC	12-30-17		0	0-0	.000	0-0	.000	0-0	.000	1	2	3	3.9	0	0	0	0	0	0	0.0
MIDDLE TENNESSEE	01-04-18		0	0-0	.000	0-0	.000	0-0	.000	4	2	6	4.1	0	0	0	0	0	0	0.0
UAB	01-06-18		0	0-0	.000	0-0	.000	0-0	.000	2	2	4	4.1	0	0	1	0	0	0	0.0
at UTSA	01-11-18		0	0-0	.000	0-0	.000	0-0	.000	0	3	3	4.0	0	0	0	0	0	0	0.0
at UTEP	01-13-18		0	0-0	.000	0-0	.000	0-0	.000	0	0	0	3.8	0	0	0	0	0	0	0.0
OLD DOMINION	01-18-18		0	0-0	.000	0-0	.000	0-0	.000	0	3	3	3.7	0	0	1	0	0	0	0.0
CHARLOTTE	01-20-18		0	0-0	.000	0-0	.000	0-0	.000	0	0	0	3.6	0	0	1	0	0	0	0.0
at Rice	01-25-18		0	0-0	.000	0-0	.000	0-0	.000	2	2	4	3.6	0	0	0	0	0	0	0.0
at North Texas	01-27-18		0	0-0	.000	0-0	.000	0-0	.000	1	2	3	3.5	0	0	1	0	0	0	0.0
SOUTHERN MISS	02-01-18		0	0-0	.000	0-0	.000	0-0	.000	3	1	4	3.6	0	0	0	0	0	0	0.0
LOUISIANA TECH	02-03-18		0	0-0	.000	0-0	.000	0-0	.000	1	2	3	3.5	0	0	1	0	0	0	0.0
Totals			0	0	0-0	.000	0-0	.000	.000	37	48	85	3.5	0	0	12	0	0	0	0.0

Games played: 24

Rebounds/game: 3.5

Turnovers/game: 0.5