



2017-18 @FIUHOOPS GAME NOTES

FIUSports.com



/FIUMensBball



@FIUHoops



fiuathletics

MBB CONTACT: Michael Hogan, Director of Sports Information • Office: (305) 348-1496 • Cell: (813) 469-0616 • Twitter: @mihogan

FIU vs. MIDDLE TENNESSEE

Thursday, January 4, 2018 • 7 p.m. • Ocean Bank Convocation Center • Miami, Florida

2017-18 SCHEDULE

Date	Opponent (Television)	Time
N10	Florida Memorial (CUSA.tv)	W, 70-47
N12	Stetson (CUSA.tv)	L, 70-64 (ot)
BLACK & GOLD SHOOTOUT HOSTED BY UW MILWAUKEE		
N17	vs. Elon	L, 95-87 (3ot)
N18	at Milwaukee (CUSA.tv)	L, 66-51
N19	vs. Concordia-St. Paul	W, 77-67
N27	South Carolina (CBSSN)	L, 78-61
N29	Florida National (CUSA.tv)	W, 79-61
D2	South Alabama	W, 87-58
D11	at USF (ESPN3)	W, 65-53
D13	at North Florida (ESPN3)	L, 87-85
D16	James Madison #	L, 76-67
D19	Florida Gulf Coast (CUSA.tv)	W, 91-88
D22	Hartford (CUSA.tv)	L, 79-72
D30	Florida Atlantic * (CUSA.tv)	W, 58-57
J4	Middle Tennessee* (CUSA.tv)	7 p.m.
J6	UAB* (CUSA.tv)	7 p.m.
J11	at UTSA *	8 p.m.
J13	at UTEP *	9 p.m.
J18	Old Dominion * (ESPN3)	7 p.m.
J20	Charlotte * (CUSA.tv)	7 p.m.
J25	at Rice *	8 p.m.
J27	at North Texas *	6 p.m.
F1	Southern Miss * (CUSA.tv)	7 p.m.
F3	Louisiana Tech * (CUSA.tv)	7 p.m.
F8	at Marshall *	8 p.m.
F10	at WKU * (Fox College Sports)	7 p.m.
F17	at Florida Atlantic *	2 p.m.
F22	North Texas * (CUSA.tv)	7 p.m.
F24	Rice * (CUSA.tv)	7 p.m.
M1	at Charlotte *	7:30 p.m.
M3	at Old Dominion *	7 p.m.

CONFERENCE USA TOURNAMENT FRISCO, TEXAS

M7	C-USA First Round	TBD
M8	C-USA Quarterfinals (Stadium)	TBD
M9	C-USA Semifinals (Stadium)	TBD
M10	C-USA Championship (CBSSN)	TBD

Game played at Barry University, Miami Shores, Fla.

* Conference USA Game

All times are Eastern Time and subject to change

GAME 15

FIU

PANTHERS



Record 7-7 overall, 1-0 C-USA
Last Game W, 58-57 vs. Florida Atlantic
December 30, 2017
Head Coach Anthony Evans
Alma Mater St. Thomas Aquinas, 1994
Career Record 157-177/11th season
Record at FIU 58-83/Fifth season
Top Players
Trejon Jacob (16.5 ppg, 4.2 rpg)
Brian Beard, Jr. (15.2 ppg, 4.8 apg, 3.5 spg)

MIDDLE TENNESSEE

BLUE RAIDERS



Record 9-4 overall, 1-0 C-USA
Last Game W, 63-60 at UAB
December 30, 2017
Head Coach Kermit Davis
Alma Mater Mississippi State, 1982
Career Record 453-259/23rd season
Record at school 316-184/16th season
Top Players
Nick King (23.8 ppg, 7.1 rpg)
Giddy Potts (12.8 ppg, 4.2 rpg)

GAMEDAY INFORMATION



TV/Video CUSA.tv
A.J. Ricketts (Play-by-play)
Radio/Audio FIUSports.com
Live Stats FIUSports.com
Series Middle Tennessee leads, 29-8
Twitter @FIUHoops
Tickets For ticket information, contact the
FIU athletic ticket office at
305-FIU-GAME (348-4263).

QUICK HITS

■ The FIU men's basketball team returns to the hardwood for its first game of 2018 as it faces Middle Tennessee on Thursday, Jan. 4 ... Tipoff is slated for 7 p.m. and will be broadcast on CUSA.tv with A.J. Ricketts calling the action ... The game is the first of two over a three-day stretch to begin the first regular weekend of Conference USA play.






■ Thursday's game against the Blue Raiders is the second of three-straight C-USA games that FIU will play at home to begin league competition.

■ The Panthers look to go 2-0 to start C-USA play for the first time since 2015-16 when they defeated FAU (76-59) and WKU (75-72) to begin league play.

■ The Panthers hope to end a four-game losing streak against Middle Tennessee after being swept the previous two seasons.

■ The game against the Blue Raiders is the eighth of nine home games that FIU will play during an 11-game stretch that started on Nov. 27, against South Carolina ... Following Thursday's contest the Panthers will take on UAB on Jan. 6, at 7 p.m. to close out the season-long six-game stretch.

FIU PROBABLE STARTERS

				
G • 4 • Jr.	G • 3 • So.	G • 5 • Jr.	F • 10 • R-Jr.	C • 22 • Jr.
BRIAN BEARD JR.	TREJON JACOB	ERIC LOCKETT	HASSAN HUSSEIN	ELHADJI DIENG
Points/Gm 15.2	Points/Gm 16.5	Points/Gm 14.9	Points/Gm 7.0	Points/Gm 1.4
Rebounds/Gm 3.6	Rebounds/Gm 4.2	Rebounds/Gm 6.4	Rebounds/Gm 4.1	Rebounds/Gm 2.6
Assists/Gm 4.8	Assists/Gm 0.6	Assists/Gm 3.6	Assists/Gm 0.4	Assists/Gm 0.1
Steals/Gm 3.5	Steals/Gm 1.1	Steals/Gm 1.6	Steals/Gm 0.4	Steals/Gm 0.2

FIUSports.com | @FIUHoops

FIUGAMENOTES

QUICK FACTS

The University

Name of School	FIU
City/Zip Code	Miami, Fla. 33199
Founded/Opened	1965/1972
Enrollment	56,000
Nickname	Panthers
Arena	Lime Court at FIU Arena
Capacity	5,000
Affiliation	NCAA Division I
Conference	Conference USA
President	Dr. Mark B. Rosenberg
Faculty Representative	Dr. Pete E.C. Markowitz
Exec. Dir. of Sports & Entertainment	Pete Garcia
Senior Woman Administrator	Julie Berg
Ticket Office Phone	305-FIU-GAME (348-4263)

Basketball History

First Year	1981-82
All-Time Record*	402-624 (37th year)
Actual On-Court Record	417-608
All-Time C-USA Record	26-45 (fifth season)
All-Time Sun Belt Record**	71-162/.307 ('98-'99 - '12-'13)
Actual On-Court Sun Belt	80-160/.333
All-Time TAAC Record	58-48/.547 ('91-'92 - '97-'98)
All-Time Post-Season	18-22 (14-20)***
C-USA Tournament	1-2
Sun Belt Tournament	9-14 (6-14)***
TAAC Tournament	8-5
TAAC Champions	1995
NCAA Tournament	0-1
Years in NCAA Tourn./Last	1/1995
Last NCAA opponent	UCLA
Result	Lost, 92-56, NCAA First Round
Post-Season NIT	N/A
All-Time Division I Record	325-499/.394 (292-499/.369)*
All-Time Division II Record	84-77/.522 ('81-'82 - '86-'87)

* Vacated 32 wins from 2002-03 to 2005-06 due to NCAA sanctions.

** Vacated nine conference wins from 2003-04 to 2005-06 due to NCAA sanctions.

*** Vacated three conference tourney wins due to NCAA sanctions.

Coaching Staff

Head Coach	Anthony Evans
Alma Mater, Year	St. Thomas Aquinas '94
Record at FIU (Years)	58-83 (fifth season)
Career Record	157-177 (11th season)
C-USA Record	26-45 (third season)
Assistant Coaches	Mike Gillian Spencer Wright Jarrett Lockhart
Director of Basketball Operations	Mike Oliva
Assist. Director of Basketball Operations	Josh Padilla
Assist Strength & Conditioning	Thomas Carroll
Certified Athletic Trainer	Ben McGrath

Athletic Media Relations

Men's Basketball SID	Michael Hogan
Office Phone	(305) 348-1496
Cell Phone	(813) 469-0616
E-mail	mihogan@fiu.edu
SID Fax	(305) 348-2963
Press Row Phone	(305) 348-3702
Web Site	FIUSports.com
Mailing Address	FIU-Modesto A. Maidique Campus 11200 SW 8 St. FIU Arena, Room 211 Miami, Fla. 33199

HEAD COACH ANTHONY EVANS



- **Head Coach • St. Thomas Aquinas (N.Y.) (1994)**
- **157-177 Overall (11th Season) • 58-83 at FIU (Fifth Season)**
- **Family • Wife, Kisha; Son, Anthony**
- **Date of Birth • March 25, 1970 in Brooklyn, N.Y.**

- Named the eighth head basketball coach at FIU on April 16, 2013.
- Picked up his first win as the head coach at FIU with a 66-58 victory over Kennesaw State on Nov. 10, 2013. The win also marked the 100th-career victory for Evans.
- During the 2015-16 season, Evans continued to watch over the development of All-Conference USA second team member - and NABC All-District honoree - Adrian Diaz, one of the top defenders in C-USA. Diaz would become the all-time leader in blocked shots at FIU during his senior campaign. In addition, junior college transfer, Donte McGill rose to be one of the top offensive players in the league averaging 16.1 points-per-game, good enough for eighth in C-USA.
- During the 2014-15 campaign, Evans saw two of his players earn All-Conference USA honors. Dennis Mavin earned second team honors while Adrian Diaz was named to the All-C-USA Defensive Team. Diaz finished the year as the league leader in blocked shots per game (3.0 bpg), and was sixth in NCAA Division I in total blocked shots (99) and seventh in blocked shots per game.
- In his first season at the helm, led FIU to a 15-win season. FIU picked up a big 72-61 victory over cross-state rival and 2012 Sweet Sixteen squad Florida Gulf Coast on Dec. 7 at FIU Arena. FIU earned seven Conference USA wins in its inaugural season in the league, including two victories over rival Florida Atlantic.
- Coached Tymell Murphy to a Second-Team All-C-USA honor for his play during the 2013-14 season. Murphy finished the year averaging 16.6 points-per-game (No. 4 in the conference) on 58.6 percent shooting from the floor (No. 4 in the conference; No. 18 nationally).
- During his time with the Spartans, Evans amassed a 99-94 record, including back-to-back, 20-win seasons (26-10 in 2011-12 & 21-12 in 2012-13).
- During the 2012-13 season, led Norfolk State to an undefeated Mid-Eastern Athletic Conference regular season mark (16-0) en route to being named the MEAC Coach of the Year and the team's second-straight post-season berth with an automatic bid to the 2013 National Invitation Tournament (NIT).
- Was finalist for the Ben Jobe Award for the 2012-13 campaign, presented to the top minority coach in Division I basketball. He was also named a finalist for the Hugh Durham Award, presented to the top mid-major coach in Division I, and the Jim Phelan Award, presented to the top Division I coach.
- In 2011-12, took the Spartans to new heights with the program's first-ever Mid-Eastern Athletic Conference (MEAC) title and perhaps the biggest upset in NCAA Tournament history. In the 2012 NCAA Tournament, the Evans-led Spartans knocked off the No. 2 seed Missouri Tigers, 86-84, becoming the fifth No. 15 seed (at the time) to defeat a No. 2 seed.



Click to view Anthony Evans' complete bio at FIUSports.com

Anthony Evans Career Coaching Record

Year	School	Over.	Conf.	Postseason
2007-08	Norfolk State (MEAC)	16-15	11-5	
2008-09	Norfolk State (MEAC)	13-18	9-7	
2009-10	Norfolk State (MEAC)	11-19	9-7	
2010-11	Norfolk State (MEAC)	12-20	8-8	
2011-12	Norfolk State (MEAC)	26-10	13-3	NCAA 2nd Rd.
2012-13	Norfolk State (MEAC)	21-12	16-0	NIT 1st Rd.
2013-14	FIU (C-USA)	15-16	7-9	
2014-15	FIU (C-USA)	16-17	8-10	
2015-16	FIU (C-USA)	13-19	7-11	
2016-17	FIU (C-USA)	7-24	2-15	
2017-18	FIU (C-USA)	7-7	1-0	
Totals		157-177	92-75	



THE PANTHERS AT A GLANCE

No.	Name	Ppg.	Rpg.	App.	Notable
0	Josh Stamps	12.0	4.5	2.0	Scored 15 pts on 4-10 shooting from the field against FMU; Was 4-8 3 pt. FG
1	Isaiah Banks	3.00	1.3	0.4	Had a career-high 17 pts, 5 rbs vs. Elon; 6-10 FG, 4-6 3 pt FG; 10 pts vs. FNU
2	Cordell Veira	1.9	1.6	1.4	1st collegiate start vs. CSP; career-high 9 pts, 4 asts; Scored 6 pts, 3 rbs against Elon
3	Trejon Jacob	16.5	4.2	0.6	Career-high 38 pts vs. FGCU; 26 pts, 6 rbs vs. USA; 15 pts vs. USC; 25 ppg in last 3G
4	Brian Beard, Jr.	15.2	3.6	4.8	Career-high 28 pts, 6 asts, 6 stls vs. USF; 24 pts, 7 asts, 6 rbs vs. FGCU; 17 stls in last 3G
5	Eric Lockett	14.9	6.4	3.6	Career-high 23 vs. UWM; 21 pts, 13 rbs vs. Elon; 21 vs. USC; 50%+ FG in last 6/8G
10	Hassan Hussein	7.0	4.1	0.4	Career-high 18 pts at UNF; 13 pts at USF; 14.3 ppg, 52.7% FG in last 7G
20	Willy Nunez, Jr.	12.7	2.3	0.8	Career-high 19 pts vs. FNU; 18 pts vs. JMU; 7 pts, 2 rbs vs. USC; 10-plus pts in 4/5G
21	Kasper Christiansen	0.0	0.0	0.0	Native of Denmark; Had 1 blk against USA
22	Elhadji Dieng	1.4	2.6	0.1	Career-high 7 pts, 5 rbs vs. Stetson; Career-high 8 rbs vs. FAU
23	Ronald Whitaker	2.3	1.6	0.3	Career-high 9 pts in 19 MP vs. CSP; Tied career-high with 5 rbs vs. Hartford
31	Michael Douglas	3.3	2.4	0.0	Career-high 16 pts, 5 rbs vs. CSP; also a career-best 3 stls; 9 pts, 5 rbs vs. FAU
32	Jay Harvey	1.0	2.2	0.1	Career-high 4 pts, 6 rbs vs. FAU; Had 2 pts, 4 rbs, 1 blk vs. USC
34	Osasumwen Osaghae	1.7	2.2	0.0	Career-high 6 rbs vs. FAU; Averaging 4.3 pts, 3.3 rbs in his last 3G

FIU GAMES NOTES

QUICK HITS

■ Trejon Jacob led two players in double figures for the Panthers, with 17 points in its recent 58-57 win over FAU on Dec. 30 ... Brian Beard, Jr. added 16 points in the victory.

■ Trejon Jacob leads five players in double figures in the scoring column for FIU, averaging 16.5 points per game, while Brian Beard, Jr. (15.2 ppg) and Eric Lockett (14.9 ppg) are each netting right at 15 points-per-outing ... Willy Nunez, Jr. and Josh Stamps round out the double-digit scorers with a 12.7 and 12.0 point-per-game averages, respectively.

FOR TICKET INFO ...

■ For ticket questions, or to purchase tickets for FIU home games, please visit FIUSports.com or call 305-FIU-GAME.

UP NEXT FOR FIU

■ The Panthers will close out their season-long six-game home stand on Saturday, Jan. 6, at 7 p.m. when it faces UAB at the Ocean Bank Convocation Center.

THE MATCHUP

■ FIU will embark on its first Conference USA road trip of the season - and the first of two swing trips to Texas - when it travels to play UTSA on Jan. 11 (8 p.m. ET) and UTEP on Jan. 13 (9 p.m. ET).

SCOUTING MIDDLE TENNESSEE

■ Middle Tennessee comes into its game with FIU with a 9-4 overall record, and a 1-0 record in Conference USA play following a close 63-60 win at UAB on Dec. 30 in its league opener ... The Blue Raiders snapped a two-game losing streak and have won only two of their last five games after starting the season 7-1 ... Those seven wins included victories over Vanderbilt (66-63) on Dec. 6, and Mississippi (77-58) on Dec. 9.

■ Nick King leads three players in double figures for MT, averaging 23.8 points-per-game and a team-high 7.1 rebounds-per-outing ... Giddy Potts and Brandon Walters round out the double-digit scorers, netting 12.8 and 10.8 points-per-game, respectively.

TALE OF THE TAPE

The Middle Tennessee Series

Series Record	Middle Tennessee leads, 29-8
FIU at home	Middle Tennessee leads, 15-4
FIU at MT	Middle Tennessee leads, 13-3
FIU at neutral site	Series tied, 1-1
First meeting	Jan. 7, 1991 (L, 86-72)
Last meeting	March 2, 2017 (L, 70-67)
Last FIU win	March 5, 2015 (59-54)
Last MT win	March 2, 2017 (70-67)
Current streak	Middle Tennessee, four wins

Statistical Comparison

FIU		MT
7-7	Overall Record	9-4
43.7	Field Goal%	46.5
33.0	3-Pt. Field Goal%	35.9
59.6	Free Throw%	75.8
42.5	Oppt. Field Goal%	44.2
34.9	Oppt. 3-Pt. Field Goal%	33.2
66.3	Oppt. Free Throw%	73.1
35.9	Rebounding Avg.	34.0
-4.4	Rebounding Margin	+3.3
11.8	Assists/Gm.	14.7
11.4	Turnovers/Gm.	12.3
3.4	Blocks/Gm.	2.2
8.4	Steals/Gm.	6.4
72.4	Points/Gm.	76.2
70.1	Points Allowed/Gm.	69.1

FIU Career Stats vs. Middle Tennessee

No.	Name	G	Ppg	Rpg	Apq
0	Stamps	0	0.0	0.0	0.0
1	Banks	0	0.0	0.0	0.0
2	Veira	0	0.0	0.0	0.0
3	Jacob	0	0.0	0.0	0.0
4	Beard Jr.	0	0.0	0.0	0.0
5	Lockett	2	1.5	3.0	0.0
10	Hussein	4	1.2	0.5	0.0
20	Nunez Jr.	0	0.0	0.0	0.0
21	Christiansen	0	0.0	0.0	0.0
22	Dieng	0	0.0	0.0	0.0
23	Whitaker	0	0.0	0.0	0.0
31	Douglas	4	1.7	1.0	0.0
32	Harvey	0	0.0	0.0	0.0
34	Osaghae	1	0.0	1.0	0.0

Panthers' Career Starts

No.	Name	13-14	14-15	15-16	16-17	17-18	Tot	GP
0	Stamps	-	-	-	-	2	2	2
1	Banks	-	-	-	-	-	-	12
2	Veira	-	-	-	-	1	1	13
3	Jacob	-	-	-	-	12	12	14
4	Beard Jr.	-	-	-	-	13	13	13
5	Lockett	-	-	-	13	14	27	49*
10	Hussein	-	1	0	1	14	15	51
20	Nunez Jr.	-	-	-	-	-	-	6
21	Christiansen	-	-	-	-	-	-	3
22	Dieng	-	-	-	-	12	12	13
23	Whitaker	-	-	-	0	-	0	30
31	Douglas	-	-	0	2	-	2	69
32	Harvey	-	-	-	0	2	2	13
34	Osaghae	-	-	-	0	-	0	13

* Includes games played at a previous Division I school

FIU Streaks/Records

2017-18 Overall Record	7-7
FIU at home	4-4
FIU on the road	1-2
Neutral Site	1-1
Won/Loss Streak	Won one game
2016-17 Overall Record	7-24
2016-17 after 15 games	4-11
2016-17 after 16 games	4-12
2016-17 after 17 games	4-13

2016-17 @ FIUHOOPS ROSTER

No.	Name	P	Ht.	Wt.	Yr.	Hometown/Previous School/High School
0	Josh Stamps	G	6-5	180	Jr.	Chicago, Ill./Trinity Valley C.C./Curie Metropolitan H.S.
1	Isaiah Banks	G	6-5	180	Fr.	Conyers, Ga./Heritage H.S.
2	Cordell Veira	G	6-4	190	Fr.	Etobicoke, Ontario, Canada/John Polanyi Coll. Inst. (Toronto Basketball Acad.)
3	Trejon Jacob	G	6-5	175	So.	Raleigh, N.C./Seminole State College/Millbrook H.S.
4	Brian Beard Jr.	G	5-10	175	Jr.	Los Angeles, Calif./Chaffey College/Rancho Cucamonga H.S.
5	Eric Lockett	G	6-5	200	Jr.	Warner Robins, Ga./Chipola CC/George Mason/Whitefield Academy
10	Hassan Hussein	F	6-9	225	R-Jr.	Lorton, Va./Mt. Zion Prep
20	Willy Nunez Jr.	G	6-6	185	Jr.	Orlando, Fla./Indian River State College/Oak Ridge H.S.
21	Kasper Christiansen	F	6-10	210	Fr.	Frederiksberg, Denmark/Massanutten Military Academy (Va.)
22	Elhadji Dieng	C	6-11	245	Jr.	Mbour, Senegal/Sheridan College/New Mexico JC/Canarias Basketball Acad.
23	Ronald Whitaker	G/F	6-7	205	Sr.	Washington, D.C./SW Tennessee CC/Gulf Coast CC/Riverdale Baptist
31	Michael Douglas	F	6-5	210	Jr.	Sachse, Texas/Sachse
32	Jay Harvey	F	6-9	255	R-Jr.	Chicago, Ill./Shawnee CC/TF North
34	Osasumwen Osaghae	F	6-7	250	So.	Miami, Fla./Robert Morgan H.S. (Southridge Senior H.S.)

Head Coach: Anthony Evans (St. Thomas Aquinas '94) - Fifth Season

Assistant Coach: Mike Gillian (North Adams State '89) - Fifth Season

Assistant Coach: Spencer Wright (Oklahoma Baptist '95) - Third Season

Assistant Coach: Jarrett Lockhart (Pittsburgh '00) - First Season

Director of Basketball Operations: Mike Oliva (FIU '12, '14)

Asstant Director Of Basketball Operations: Mike Oliva (FIU '15)

Assistant Strength & Conditioning Coach: Thomas Carroll (Miami '05)

Certified Athletic Trainer: Ben McGrath (Capitol '10, UConn '12)

Pro-Nun-See-A-Shuns

Isaiah Banks	I-ZAY-uh
Elhadji Dieng	EI-HAH-gee Dang
Hassan Hussein	HAH-sahn WHO-sane
Trejon Jacob	TRAY-john
Eric Lockett	LOCK-it
Willy Nunez	Noon-YEZ
Osasumwen Osaghae	Oh-SAH-Soo
	Oh-SAH-Guy
Cordell Veira	Vee-AIR-uh

@ FIUHOOPS WEEKLY MEDIA PLANNER

MON. 1	TUE. 2	WED. 3	THURS. 4	FRI. 5	SAT. 6	SUN. 7
Practice - Arena 12-4 p.m.	Practice - Arena 12-4 p.m.	Practice - Arena 12-4 p.m.	FIU vs. Middle Tennessee, 7 p.m.	Practice - Arena 4:30-8 p.m.	FIU vs. UAB, 7 p.m.	Off
MON. 8	TUE. 9	WED. 10	THURS. 11	FRI. 12	SAT. 13	SUN. 14
Practice - Arena 4:30-8 p.m.	Practice - TBA Travel to Texas	Practice - TBA	FIU at UTSA, 8 p.m. ET	Travel to El Paso Practice - TBA	FIU at UTEP, 9 p.m. ET	Travel to Miami Off

FIUGAMENOTES

FIU WHEN ...

Leading at halftime	5-2
Trailing at halftime	2-4
Tied at halftime	0-1
Overtime	0-2
FIU shoots 50% or better from field	2-0
FIU shoots 40-49% from field	4-5
FIU shoots under 40% from field	1-2
Opp. shoots 50% or better from field	0-2
Opp. shoots 40-49% from field	2-4
Opp. shoots under 40% from field	5-1
FIU outrebounds opponent	1-4
Opp. outrebounds FIU	5-3
Tied in rebounds	1-0
FIU records 10 or more steals	4-2
FIU records 15 or more assists	3-0
FIU commits less than 15 turnovers	7-4
FIU commits 15 or more turnovers	0-3
FIU commits less turnovers than opp.	7-4
FIU commits more turnovers than opp.	0-2
FIU shoots 70% or better from the line	1-1
FIU shoots under 70% from the line	6-6
FIU scores 59 points or less	1-1
FIU scores between 60-69 points	1-3
FIU scores between 70-79 points	3-1
FIU scores between 80-89 points	1-2
FIU scores between 90-99 points	1-0
FIU scores more than 100 points	0-0
Two or less Panthers score in double figures	2-0
Three Panthers score in double figures	3-4
Four or more Panthers score in double figures	2-3
FIU plays at Ocean Bank Convocation Center/Barry	5-4
FIU plays on the road	1-2
FIU plays at a neutral site	1-1
Playing in November	3-4
Playing in December	4-3
Playing in January	0-0
Playing in February	0-0
Playing in March	0-0
Playing on Saturday	2-2
Playing on Sunday	1-1
Playing on Monday	1-1
Playing on Tuesday	1-0
Playing on Wednesday	1-1
Playing on Thursday	0-0
Playing on Friday	1-2
Playing during the afternoon	1-0
Playing during the evening	6-7
On television	0-1
In-season tournament/classic games	1-2
Postseason tournament games	0-0
Games decided by three points or less	2-1
Games decided by four to 10 points	1-4
Games decided by 11-20 points	2-2
Games decided by more than 20 points	2-0
Wearing white uniforms	2-1
Wearing blue uniforms	1-3
Wearing gold uniforms	4-4

SCORING MARGINS

Points: Margin of victory

1	2	3	4	5	6	7	8	9	10+
1	0	1	0	0	0	0	0	0	5

Points: Margin of defeat

1	2	3	4	5	6	7	8	9	10+
0	1	0	0	0	1	1	1	1	2

THE SERIES AGAINST THE BLUE RAIDERS

■ The Blue Raiders hold a commanding 29-8 lead on FIU in the all-time series ... Middle Tennessee has won 14 of its last 16 games against the Panthers ... FIU last defeated Middle Tennessee, 59-54, on March 5, 2015 in Miami.

FIU all-time against Middle Tennessee:

Jan. 7, 1991	A	L, 72-86
Feb. 2, 1991	H	L, 77-94
Jan. 11, 2001	A	W, 61-59 (Sun Belt)
Feb. 3, 2001	H	W, 66-61 (Sun Belt)
Jan. 5, 2002	H	W, 67-60 (Sun Belt)
Feb. 2, 2002	A	L, 69-71 (Sun Belt)
Feb. 1, 2003	A	L, 58-60 (Sun Belt)
Feb. 22, 2003	H	L, 70-80 (Sun Belt)
Feb. 7, 2004	H	L, 53-54 (Sun Belt)
March 1, 2004	A	L, 42-60 (Sun Belt)
Feb. 5, 2005	A	L, 69-82 (Sun Belt)
Feb. 28, 2005	H	L, 81-91 (Sun Belt)
Feb. 4, 2006	H	L, 64-66 (Sun Belt)
Feb. 27, 2006	A	L, 58-82 (Sun Belt)
Dec. 31, 2006	H	L, 46-60 (Sun Belt)
Feb. 15, 2007	A	W, 69-67 (Sun Belt)
Dec. 18, 2007	A	L, 63-72 (Sun Belt)
Feb. 9, 2008	H	W, 66-60 (Sun Belt)
Jan. 10, 2009	A	L, 63-68 (Sun Belt)
Feb. 26, 2009	H	L, 66-71 (Sun Belt)
Jan. 14, 2010	A	W, 65-58 (Sun Belt)
Feb. 25, 2010	H	L, 71-74 (Sun Belt)
Jan. 29, 2011	H	L, 70-79 (Sun Belt)
Feb. 12, 2011	A	L, 68-80 (Sun Belt)
March 6, 2011	N	L, 38-73
Dec. 29, 2011	A	L, 66-71 (Sun Belt)
Jan. 12, 2012	H	L, 59-70 (Sun Belt)
Dec. 29, 2012	A	L, 52-69 (Sun Belt)
Jan. 31, 2013	H	L, 64-66 (Sun Belt)
March 10, 2013	N	W, 61-57
Feb. 8, 2014	H	L, 68-70 (C-USA)
Jan. 8, 2015	A	L, 52-65 (C-USA)
March 5, 2015	H	W, 59-54 (C-USA)
Feb. 6, 2016	A	L, 67-66 (C-USA)
March 5, 2016	H	L, 61-58 (C-USA)
Jan. 19, 2017	H	L, 65-52 (C-USA)
March 2, 2017	A	L, 70-67 (C-USA)

■ There has never been an overtime game played between FIU and Middle Tennessee during the all-time series.

LAST TIME OUT AGAINST MT

■ FIU suffered a tough 70-67 loss to Middle Tennessee on March 2, 2017 in Murfreesboro ... Eric Nottage led the Panthers with a game-high 28 points, while Elmo Stephen and Michael Kessens added 16 and 12 points, respectively, in the loss ... Stephen also grabbed eight rebounds ... FIU led by as many as 19 points in the setback, holding a 20-1 advantage just 6:55 into the game.

■ The Blue Raiders swept the Panthers during the 2016-17 season series, defeating FIU, 65-52, on Jan. 19, in the first meeting of the year.

SCOUTING UAB

■ UAB comes into this week's games with a 9-5 record and an 0-1 slate in Conference USA, following its 63-60 loss to Middle Tennessee on Dec. 30, in Birmingham ... The loss snapped the Blazers' four-game winning streak and is only their second setback in their last eight games.

■ Chris Cokely (16.8 ppg) and Zack Bryant (13.7 ppg) are the only two players on the UAB roster averaging double figures, however five other players: Nate Darling (9.9 ppg), William Lee (9.5 ppg), Jalen Perry (9.3 ppg), Lewis Sullivan (8.4 ppg) and Nick Norton (8.2 ppg) are all averaging better than eight points-per-outing ... Cokely is also grabbing a team-high 9.4 rebounds-per-game this season.

THE SERIES AGAINST THE BLAZERS

■ FIU comes into its game with UAB holding a slight 4-3 lead in the all-time series, dating back to the 2013-14 season ... The Panthers have won the last two games, and three of the last five.

FIU all-time against UAB:

Feb. 6, 2014	H	W, 78-73 (C-USA)
Jan. 10, 2015	A	L, 53-70 (C-USA)
March 7, 2015	H	W, 70-66 (C-USA)
Feb. 4, 2016	A	L, 74-69 (C-USA)
March 3, 2016	H	L, 61-58 (C-USA)
Jan. 21, 2017	H	W, 94-85 (C-USA)
March 4, 2017	A	W, 68-56 (C-USA)

LAST TIME OUT AGAINST UAB

■ The FIU men's basketball team played the role of spoiler on March 4, 2017 against UAB, even if it was just spoiling Senior Night for the Blazers' five players that were honored prior to the game ... The Panthers handed UAB a 68-56 loss in front of nearly 4,000 stunned fans at Bartow Arena, sweeping the season series.

@FIUHOOPS STARTING LINEUPS (W-L)

Forward	Forward	Forward/Guard	Guard	Guard	W-L
Hussein	Dieng	Stamps	Beard, Jr.	Lockett	1-1
Hussein	Dieng	Jacob	Beard, Jr.	Lockett	3-6
Hussein	Dieng	Jacob	Veira	Lockett	1-0
Hussein	Harvey	Jacob	Beard, Jr.	Lockett	2-0

FIUGAMENOTES

■ One group of seniors whose night wasn't spoiled were FIU's, who helped to spearhead the Panthers' impressive victory ... Graduate student Michael Kessens recorded his first double-double since Feb. 2, at Old Dominion with 14 points and a game-high 11 rebounds ... It was his ninth double-double of the season and the 22nd of his career ... Anthony Boswell also found his way into double figures with 11 points ... Eric Nottage didn't reach double digits in the scoring column, however he dished out a career-high 12 assists – while only turning the ball over once – to go along with seven rebounds.

■ Elmo Stephen was also a factor in the win with nine points, all coming from behind the three-point arc and in crucial situations.

■ In the first meeting of the season, the Panthers snapped a six-game losing streak with a 94-85 win over the Blazers in Miami.

LAST TIME OUT

■ The FIU men's basketball team went 4-for-5 from the free-throw line in the final 1:42, including the tying and go-ahead attempts from the charity stripe by Brian Beard, Jr. with 56 seconds remaining, to pull out a thrilling 58-57 win over rival Florida Atlantic in the Conference USA opener for both schools.

■ Trejon Jacob led the way with a game-high 17 points, while Beard, Jr. added 16 points, to account for 33 of the Panthers' 58 points in the win ... The next highest scorer was Michael Douglas with nine points ... Elhadji Dieng grabbed a team- and career-high eight rebounds.

■ The game wasn't pretty from an offensive standpoint, with FIU shooting 32.8 percent (20-for-61) and FAU hitting just 33.8 percent (22-for-65), however the Panthers shot a season-high 70 percent (14-for-20) from the free-throw line on the night.

LEARNING ON THE JOB

■ With only six players returning from last year's roster (including Jay Harvey who missed the season with a foot injury), the Panthers return just 23.8 percent of the minutes played during the 2016-17 campaign ... Eric Lockett (795), Hassan Hussein (230), Michael Douglas (355), Ronald Whitaker (122) and Osasumwen Osaghae (12) accounted for 1,514 of FIU's 6,350 minutes played last season.

FILLING THE VOID

■ The Panthers lost quite a bit of production from last season, both in the scoring column and on the boards ... FIU lost 83.6 percent (1821-of-2178) of its scoring from last season, and 72 percent (758-of-1052) of its rebounding from last season.

C-USA STANDINGS

(through December 30, 2017)

	C-USA	Pct.	Over.	Pct.
Marshall	2-0	1.000	11-4	.733
WKU	2-0	1.000	10-5	.667
North Texas	2-0	1.000	9-6	.600
Old Dominion	1-0	1.000	10-3	.769
Middle Tennessee	1-0	1.000	9-4	.692
FIU	1-0	1.000	7-7	.500
UTSA	1-1	.500	8-7	.533
UTEP	1-1	.500	6-8	.429
UAB	0-1	.000	9-5	.643
Florida Atlantic	0-1	.000	6-7	.462
Charlotte	0-1	.000	4-8	.333
Louisiana Tech	0-2	.000	9-6	.600
Southern Miss	0-2	.000	7-8	.467
Rice	0-2	.000	3-12	.200

PRESEASON POLL

1. Middle Tennessee (8)	8. Charlotte
2. UAB (4)	9. UTSA
3. Louisiana Tech (2)	10. Southern Miss
4. Old Dominion	11. North Texas
5. UTEP	12. Florida Atlantic
6. WKU	13. Rice
7. Marshall	14. FIU

C-USA SCHEDULE

January 4

UAB at Florida Atlantic	7 p.m.
Middle Tennessee at FIU	7 p.m.
UTSA at Louisiana Tech	7:30 p.m.
UTEP at Southern Miss	8 p.m.
Old Dominion at Rice	8 p.m.
Charlotte at North Texas	8 p.m.

January 6

Charlotte at Rice	3 p.m.
UTSA at Southern Miss	5 p.m.
Middle Tennessee at Florida Atlantic	5 p.m.
Old Dominion at North Texas	6 p.m.
UTEP at Louisiana Tech	7 p.m.
UAB at FIU	7 p.m.
WKU at Marshall	7 p.m.

January 11

Marshall at Charlotte	7 p.m.
FIU at UTSA	8 p.m.
WKU at Old Dominion	8 p.m.
Southern Miss at UAB	8 p.m.
Florida Atlantic at UTEP	9 p.m.
Louisiana Tech at Middle Tennessee	9 p.m.

January 13

Florida Atlantic at UTSA	3 p.m.
North Texas at Rice	3 p.m.
Louisiana Tech at UAB	5 p.m.
Marshall at Old Dominion	7 p.m.
Southern Miss at Middle Tennessee	7 p.m.
WKU at Charlotte	7 p.m.
FIU at UTEP	9 p.m.

January 18

Old Dominion at FIU	7 p.m.
Charlotte at Florida Atlantic	7 p.m.
North Texas at Louisiana Tech	7:30 p.m.
Rice at Southern Miss	8 p.m.
Middle Tennessee at Marshall	8 p.m.
UAB at WKU	9 p.m.

All times are Eastern time

THE LAST TIME FIU ...

Beat a Top 25 Team	Never
Beat a Top 10 Team	Never
Beat a Top 5 Team	Never
Beat a C-USA Team by +20	3/02/14 vs Tulane (73-47)
Won in overtime	2/12/15 at Southern Miss (73-71)
Lost in overtime	11/17/17 vs. Elon (95-87, 3ot)
Played double overtime	1/12/16 at UTEP (L, 88-87, 2ot)
Played triple overtime	11/17/17 vs. Elon (95-87, 3ot)
Came from +10 down to win	12/19/17 vs. FGCU (91-88, -11)
Won non-conf road/neut game	12/11/17 at USF (65-53)
Won C-USA road game	2/23/16 at FAU (71-63)
Lost at home	12/22/17 vs. Hartford (79-72)
Lost non-conf home	12/22/17 vs. Hartford (79-72)
Scored 100+	1/30/05 vs ULAR (118-114) (5ot)
Allowed 100+	1/30/05 vs ULAR (118-114) (5ot)
Scored 90+	12/19/17 vs. FGCU (91-88)
Allowed 90+	11/17/17 vs. Elon (95-87, 3ot)
Scored 80+	12/13/17 at North Florida (L, 87-85)
Scored 80+ in C-USA	2/4/17 at Charlotte (L, 95-80)
Scored under 50	2/14/15 at LA Tech (42-75)
Scored under 40	1/16/14 vs ODU (36-52)
Scored 60+ in a half	Never
Scored 50+ in a half	2/11/17 vs. North Texas (52)
Bench scored 50+ points	Never
OPP scored 45 or less	12/29/15 vs. FAMU (65-45)
Consecutive OPP below 45	Never
OPP scored 40 or less	11/13/15 vs. Trinity Baptist (39)
Consecutive OPP below 40	Never
OPP scored 10 or less in a half	Never
OPP shot below 30%	11/13/15 vs. Florida Memorial (26.2%) (17-65)
Shot 60%+ FG	1/21/17 vs. UAB (65.3%) (32-49)
Shot 60%+ FG in C-USA	1/21/17 vs. UAB (65.3%) (32-49)
Shot 50%+ FG in C-USA	2/18/16 at North Texas (51.8%) (29-56)
OPP shot 60%+	12/22/17 vs. Hartford (62.0%) (31-50)
Shot 70%+ in a half	1/21/17 vs. UAB (75.0%) (18-24)

Shot under 30%	2/14/15 at Louisiana Tech (27.8%)
Shot 60%+ from 3PT	1/21/17 vs. UAB (75.0%) (6-8)
Shot 50%+ from 3PT	11/23/16 vs. Ave Maria (52.2%) (12-23)
Shot 95%+ from FT	Never
Shot 85%+ from FT	2/9/17 vs. Rice (88.2%) (15-17)
Shot 50% or less from FT	11/17/17 vs. Elon (46.7%) (7-15)
50+ rebounds	11/17/17 vs. Elon (53)
45+ rebounds	2/27/16 vs. Florida Atlantic (46)
20+ offensive rebounds	Never
20 or less rebounds	Never
OPP less than 20 rebounds	Never
15+ steals	2/11/17 vs. North Texas (17)
10+ steals	12/30/17 vs. Florida Atlantic (10)
30+ assists	Never
20+ assists	12/19/17 vs. FGCU (10)
5 or less turnovers	12/2/17 vs. South Alabama (1)
20+ turnovers	12/4/16 at South Carolina (23)
OPP 25+ turnovers	11/12/2017 vs. Florida Memorial (25)
Player 40+ points	Never
Player 35+ points	12/19/17 vs. FGCU (Trejon Jacob, 38)
Player 30+ points	2/11/17 vs North Texas (Elmo Stephen, 34)
3 players 20+ points	Never
2 players 20+ points	12/19/17 vs. FGCU (Trejon Jacob 38; Brian Beard, Jr. 24)
6+ players 10+ points	1/12/17 at UTEP (6)
5+ players 10+ points	12/13/17 at North Florida (5)
10 players 10+ minutes	11/29/12 vs Arkansas State
Player 20+ rebounds	11/30/16 at Elon (Mike Kessens) (23)
Player 15+ rebounds	11/18/16 at South Alabama (Mike Kessens, 17)
Player 10+ assists	Never
Player 5+ steals	12/11/17 at USF (Brian Beard, Jr.) (6)
Player 5+ blocks	3/7/15 vs UAB (Adrian Diaz) (13)
Player Triple-Double	3/7/15 vs UAB (Adrian Diaz) (14 pts., 12, rbs, 13, blks.)

FIUGAMENOTES

FIU ALL-TIME IN OT

- Overall Record: 24-41
- Home: 11-15 (FIU Arena: 9-13)
- Away: 9-18, Neutral: 4-6

Date	W/L	Opponent
Nov. 20, 1981	L	at Augusta 67, FIU 66 (2ot)
Jan. 18, 1982	W	FIU 81, at Florida Memorial 77
Feb. 18, 1982	W	at FIU 81, Florida Tech 73
Jan. 15, 1983	L	at Florida Memorial 114, FIU 107
Dec. 18, 1984	L	Fla. Southern 87, at FIU 84 (2ot)
Dec. 23, 1985	L	Cheyney 54, at FIU 53
Jan. 21, 1986	W	at FIU 79, St. Thomas 78
Dec. 18, 1986	W	at FIU 94, Dartmouth 89
Jan. 16, 1987	W	at FIU 95, UMES 93 (2ot)
Jan. 9, 1989	L	Arkansas State 88, at FIU 77
Feb. 7, 1989	W	FIU 105, at UCF 103 (2ot)
Feb. 25, 1989	L	at Nicholls State 91, FIU 81
Dec. 30, 1991	L	at Louisiana 104, FIU 93 (2ot)
Jan. 23, 1992	L	at SE Louisiana 81, FIU 79
Feb 8, 1992	W	FIU 68, at Stetson 65
Jan. 14, 1993	W	FIU 69, at Georgia State 68
Feb. 20, 1993	L	at Centenary 84, FIU 81
March 3, 1994	L	Centenary 69, FIU 67
Dec. 10, 1994	L	VCU 76, at FIU 67
Jan. 21, 1995	L	Mercer 86, at FIU 76
March 3, 1995	W	FIU 65, SE La. 64
Feb. 5, 1996	W	at FIU 90, Jacksonville State 88
Feb. 29, 1996	W	FIU 58, Samford 55
Dec. 17, 1998	L	at Illinois-Chicago 78, FIU 70
Feb. 6, 1999	W	at Louisiana 104, FIU 93 (2ot)
Nov. 20, 1999	L	Northern Illinois 98, at FIU 92
Dec. 18, 1999	L	St. Bonaventure 78, FIU 70
Dec. 23, 1999	L	Brigham Young 83, at FIU 75
Dec. 30, 2000	L	at North Texas 70, FIU 68
Jan. 16, 2001	L	at Arkansas State 57, FIU 56
Jan.10, 2002	W	FIU 79, at North Texas 78
Nov. 26, 2002	W	FIU 68, at Princeton 65
Dec. 28, 2002	L	Duquesne 71, at FIU 68
Jan. 5, 2003	L	North Texas 94, at FIU 91
March 21, 2004	W	at FIU 63, New Orleans 58
Dec. 28, 2004	W	at FIU 74, Ohio 73
Jan. 11, 2005	L	at La Salle 74, FIU 72
Jan. 30, 2005	W	at FIU 118, UALR 114 (5ot)
Nov.29, 2005	W	at FIU 69, USF 64 (2ot)
Dec. 20, 2005	L	at La Salle 70, FIU 61
Dec. 27, 2005	L	St. Bonaventure 69, FIU 65
Feb. 11, 2006	L	at Arkansas State 85, FIU 84
Feb. 28, 2007	L	at Florida Atlantic 91, FIU 88
Dec. 20, 2008	L	Tennessee-Martin 77, at FIU 76
Feb 7, 2009	W	at FIU 80, Arkansas State 76
Dec. 20, 2009	W	FIU 80, at North Texas 70
Feb. 11, 2010	L	at South Alabama 69, FIU 65
Jan. 15, 2011	L	at Denver 79, FIU 70
Feb. 3, 2011	W	FIU 81, at Troy 80
Feb. 19, 2011	L	Florida Atlantic 80, at FIU 78
Nov. 14, 2011	W	FIU 79, George Mason
Jan. 14, 2012	L	at Louisiana 87, FIU 81
Feb. 23, 2012	L	Troy 75, FIU 70
Nov. 19, 2013	L	vs. Youngstown State 74, FIU 72
Jan. 2, 2014	L	at Florida A&M 93, FIU 88
Nov. 28, 2014	W	FIU 61, Wright State 59
Jan. 15, 2015	W	FIU 66, Marshall 62
Feb. 12, 2015	W	FIU 73, at Southern Miss 71
Nov. 22, 2015	L	vs. Oral Roberts 76, FIU 70
Dec. 6, 2015	L	vs. FGCU 84, FIU 76
Dec.19, 2015	L	at Northern Illinois 78, FIU 75 (2ot)
Nov. 18, 2016	L	at South Alabama 69, FIU 64
Nov. 19, 2016	L	vs. Jacksonville 78, FIU 75
Nov. 30, 2016	L	at Elon 84, FIU 81
Jan. 12, 2017	L	at UTEP 88, FIU 87 (2ot)
Feb. 16, 2017	L	at Southern Miss 69, FIU 66
Nov. 12, 2017	L	vs. Stetson 70, FIU 64
Nov. 17, 2017	L	vs. Elon 95, FIU 87 (3ot)

THE IRONMEN

■ Three players on the FIU roster have put in substantial minutes on the floor for the Panthers this season ... Eric Lockett, (36.9 mpg), Brian Beard, Jr. (34.1 mpg), and Trejon Jacob (32.0 mpg) are all averaging at least 32 minutes-per-game this year.

■ Lockett's 36.9 minutes-per-contest is currently third in Conference USA (through games of Dec. 30) ... He has played 35 or more minutes in 11 of FIU's 14 games, including 43 minutes in an overtime affair against Stetson on Nov. 12, and a career-high 50 minutes in a triple-overtime outing in the next game against Elon on Nov. 17.

■ Beard, Jr. is ninth in C-USA in minutes played-per-game with 34.1 per-outing ... He has played 40-plus minutes twice against Stetson (43) on Nov. 12 and a career-high against Elon (47) on Nov. 17 ... In addition, he played 38 minutes against Hartford on Dec. 22, 37 minutes against Florida Atlantic on Dec. 30, 36 minutes at USF on Dec. 11, and 35 minutes in the next game at North Florida on Dec. 13.

■ Jacob has played 35-or-more minutes in six of the Panthers 14 games this season including a career-high 40 minutes against Stetson on Nov. 12, and 38 against Concordia-St. Paul on Nov. 19.

STEALING THE SHOW

■ Through games of Dec. 30, FIU is ranked first in Conference USA in steals-per-game, averaging 8.5 per-outing ... So far in their 15 games, the Panthers have recorded fewer than five steals just once, with that coming against James Madison (4) on Dec. 16.

■ FIU has posted double-digit steals six times this season, including a season-high 13 in the season opener against Florida Memorial on Nov. 10.

FIU's double-digit steal games:

13	Nov. 10, 2017	vs. Florida Memorial
12	Dec. 2, 2017	vs. South Alabama
10	Dec. 30, 2017	vs. Florida Atlantic
10	Dec. 19, 2017	vs. Florida Gulf Coast
10	Dec. 13, 2017	at North Florida
10	Nov. 27, 2017	vs. South Carolina

■ FIU is averaging nine steals-per-game in its last nine games.

■ Two players on the Panthers' roster are ranked among the league leaders in steals so far this season through games of Dec. 30 ... Brian Beard, Jr. leads the team and is tops in Conference USA in steals this season, averaging 3.5 take-aways-per-game ... Eric Lockett is recording 1.6 per-game, 11th in C-USA.

■ Beard, Jr. and Lockett are two of four players in Conference USA tied for the single-game season-high in C-USA in steals with six ... Lockett set the bar against Florida Memorial in the season-opener on Nov. 10, and Beard, Jr. did so on Dec. 11, at USF, and in back-to-back games against Hartford on Dec. 22, and Florida Atlantic on Dec. 30.

FIU's Largest in 2017-18

Lead	31 vs. South Alabama (87-56)
Deficit	22 vs. South Carolina (62-40)
Margin of victory	29 vs. South Alabama (87-58)
Margin of defeat	17 vs. South Carolina (78-61)
Halftime lead	17 vs. South Alabama (49-32)
Halftime deficit	7 at North Florida (47-40)
Deficit in win	11 vs. Florida Gulf Coast (56-45)
Halftime deficit in win	3 vs. Florida Gulf Coast (43-40)
Lead in loss	13 vs. Elon (61-48)
Halftime lead in loss	4, 2X last vs. Elon (43-39)

FIU: Home, Road & Neutral

Category	Home	Road	Neutral
Record	5-4	1-2	1-1
Field Goal%	44.7	42.0	42.4
3-Pt. Field Goal%	34.7	25.0	34.4
Free Throw%	59.9	59.6	58.1
Oppt. Field Goal%	42.3	43.2	42.4
Oppt. 3-Pt. Field Goal%	33.7	38.1	35.8
Oppt. Free Throw%	62.1	75.0	73.8
Rebounding Avg.	34.9	35.0	41.5
Rebounding Margin	-4.4	-5.3	-2.5
Assists/Gm.	12.0	10.3	13.0
Turnovers/Gm.	12.4	9.0	10.0
Blocks/Gm.	3.2	4.3	2.5
Steals/Gm.	9.0	8.7	6.0
Points/Gm.	72.1	67.0	82.0
Points Allowed/Gm.	68.2	68.7	81.0

Miscellaneous FIU Statistics

Double Figure Scorers

Eric Lockett	12
Trejon Jacob	12
Brian Beard, Jr.	12
Hassan Hussein	4
Willy Nunez, Jr.	4
Isaiah Banks	2
Josh Stamps	1
Trejon Jacob	1
Michael Douglas	1

Double-Doubles

Eric Lockett	2
--------------	---

Games Leading (Sharing) Scoring Honors

Trejon Jacob	6
Eric Lockett	5
Hassan Hussein	2
Brian Beard, Jr.	1

Games Leading (Sharing) Rebounding Honors

Eric Lockett	6
Hassan Hussein	3
Trejon Jacob	2
Jay Harvey	1
Brian Beard, Jr.	1
Elhadji Dieng	1

FIUGAMENOTES

■ Beard, Jr. has recorded 34 steals in the last seven games (4.8 spg) against South Alabama (5) on Dec. 2, USF (6) on Dec. 11, North Florida (4) on Dec. 13, James Madison (2) on Dec. 16, Florida Gulf Coast (5) on Dec. 19, and Hartford (6) on Dec. 22.

Brian Beard, Jr.'s five-plus steal games:

6	Dec. 30, 2017	vs. Florida Atlantic
6	Dec. 22, 2017	vs. Hartford
6	Dec. 11, 2017	at USF
5	Dec. 19, 2017	vs. Florida Gulf Coast
5	Dec. 2, 2017	vs. South Alabama

BEARD, JR. MAKING A NAME NATIONALLY

■ Not only does Brian Beard, Jr. lead the team and Conference USA in steals with his 3.54 thefts-per-game, but he is a currently tied for second in the nation in steals-per-game with Joseph Chartouny of Fordham ... Jevon Carter of West Virginia leads the nation in steals, averaging 3.71 per-game.

DOUBLE DIPPIN'

■ Eric Lockett posted the first two double-doubles of the season for the Panthers ... Lockett recorded his first career double-double against Elon on Nov. 17, with, a then, career-high 21 points and a career-best 13 rebounds in a 87-85 triple-overtime loss ... At USF on Dec. 11, Lockett netted 18 points and 11 rebounds in the Panthers' 65-53 win,

CLOSE BUT NO CIGAR

■ FIU certainly had its share of hard luck games during the 2016-17 season ... Of FIU's 24 losses last season, 10 of FIU's setbacks were by five points or less, with three losses by seven points.

■ Of their 19 losses, during the 2015-16 season, 11 of the Panthers' setbacks were by six points or less ... During FIU's final 12 games of 2015-16, in which it lost 10 games, the Panthers dropped six of the 10 by no more than five points, and five of the losses by four points or less.

■ The Panthers suffered their first heart-breaker of 2017-18, dropping a 70-64 (ot) decision to Stetson on Nov. 12.

■ The Stetson game came one game - and five days - before the Panthers dropped a 95-87 triple-overtime affair to Elon in the first game of the Black & Gold Shootout in Milwaukee on Nov. 17 ... FIU led the Phoenix by 13, 61-48, with just 7:29 left in regulation.

■ Most recently, FIU dropped a tough two-point decision, 87-85, at North Florida on Dec. 13 in Jacksonville.

OT WOES

■ FIU hasn't had much luck in overtime games during the past two-plus seasons ... The Panthers are 0-10 in their last 10 extra session games, with all 10 taking place since the beginning of the 2015-16 season, and 3-14 in their last 17 overtime games.

■ The Panthers are 24-41 all-time in overtime games, including 11-15 at home (9-13 in Ocean Bank Convocation Center) ... FIU has not won an overtime game since, Feb. 12, 2015 when it defeated Southern Miss, 73-71, in Hattiesburg, Mississippi.

■ FIU's 95-87 triple-overtime loss to Elon - its second in as many seasons - was the longest game for FIU since a five-overtime game against UALR (W, 116-114) on Jan. 30, 2005, and the second longest in school history.

A LOOK AT THE 2017-18 NON-CON SCHEDULE

■ FIU's 31-game schedule features 16 homes games at Ocean Bank Convocation Center, with eight of those games coming against non-conference foes ... In addition, FIU will once again take on non-conference in-state rivals Stetson, USF, North Florida and Florida Gulf Coast, and will play in the Black & Gold Shootout hosted by the University of Wisconsin Milwaukee ... The highlight of the non-conference slate will be when Southeastern Conference foe South Carolina - and Head Coach Frank Martin a 1993 graduate of FIU and Miami native - visits the OBCC to face the Panthers on Nov. 27.

ISAIAH BANKS NOTES

■ Is averaging 3.0 points- and 1.3 rebounds-per-game.

■ Had the best game of his short collegiate career on Nov. 17 against Elon, netting a career-high 17 points and grabbing a career-best five rebounds.

■ Scored 10 points on 5-for-7 shooting (71.4 percent) from the field against Florida National on Nov. 29.

■ Banks is known for his backboard-shattering dunk that made him an Internet sensation in January 2017 ... The play was ESPN Sportscenter's No. 1 Play of the Day on January 11, in addition to the No. 2 Dunk of the Year - second only to Spartanburg (S.C.) Day School's Zion Williamson - and the No. 9 Play of the Year by MaxPreps.

BRIAN BEARD, JR. NOTES

■ Beard, Jr. is second on the team in scoring, averaging 15.2 points-per-game, and leads the Panthers in assists dishing out 4.8 per-contest, good enough for sixth in Conference USA (through games of Dec. 30) ... He has scored in double figures in 12-consecutive games played.

■ Has dished out no fewer than four assists in 10 of the 14 games he has played in ... Established a career-high for handouts with eight against Florida Atlantic on Dec. 30 ... Had seven against James Madison on Dec. 16, and dropped seven dimes against Florida Memorial in the season-opener on Nov. 10.

■ Is averaging 6.5 assists-per-game in his last four games.

■ Is tops in Conference USA, and tied for second in the nation, in steals-per-game, averaging 3.54 per-contest.

■ Beard, Jr. is shooting 39.5 percent (64-for-162) from the field this season, and has hit 50 percent or better in four of the last eight games, including two 60 percent efforts ... He shot 60.0 percent (6-for-10) against Florida National on Nov. 29, and 66.7 percent (10-for-15) against USF on Dec. 11.

■ Poured in a career-high 28 points in FIU's win at USF on Dec. 11 ... Shot 66.6 percent (10-for-15) from the floor, including 60 percent (3-for-5) from behind the three-point arc, in addition to recording a career-high six steals, six assists and five rebounds in 36 minutes of action.

■ Posted his second 20-point outing of the season on Dec. 19 against Florida Gulf Coast ... Beard, Jr. lit up the Eagles for 24 points on 8-for-16 (50.0 percent) from the field and 8-for-13 (61.5 percent) from the free-throw line ... Also had seven assists, six rebounds and five steals against FGCU.

■ Logged 14 points on 3-for-7 (42.9 percent) shooting from the field, including 2-for-4 (50.0 percent) from behind the three-point arc, and 6-for-7 (85.7 percent) from the charity stripe against South Carolina on Nov. 27 ... Also had four assists and two steals against the Gamecocks ... Scored eight of his 14 points during the 25-3 run that took FIU from 16 points down (20-4) to South Carolina with 14:25 left in the first half to up by as many as eight (31-23) with 5:26 left in the half ... Included in that was a four-point play that gave the Panthers their first lead of the night, 23-22.

■ Poured in 16 points and grabbed a career-best six rebounds against Elon on Nov. 17 ... Also handed out four assists and had three steals.

KASPER CHRISTENSEN NOTES

■ Played two minutes in the opener against Florida Memorial on Nov. 10, and two minutes against Florida National on Nov. 29 ... Also saw limited time in the last two games against Florida National on Nov. 29 - recording his first career blocked shot - and against South Alabama on Dec. 2.

ELHADJI DIENG NOTES

■ Is currently averaging 1.4 points-per-outing and 2.6 rebounds-per-contest.

■ After scoring just one point and grabbing three rebounds in his FIU debut against Florida Memorial on Nov. 10, Dieng followed that up with a career-high seven points and five rebounds against Stetson on Nov. 12 ... Was 3-for-4 from the field against the Hatters.

GETTING SOCIAL WITH THE PANTHERS

■ Fans are encouraged to follow @FIUHoops on Twitter, and "Like" FIU men's basketball on Facebook (www.Facebook.com/FIUMensBBall) for the latest Panther basketball news ... Follow all of FIU's 18 athletic teams on Twitter (@FI-

Uathletics), Facebook (Facebook.com/FIUSports), YouTube (FIUPanthers), and Instagram (FIUathletics).



FIUGAMENOTES

MEDIA INFORMATION

Interviews - General

ALL INTERVIEWS, both on the local and national levels with the FIU men's basketball team are coordinated by Michael Hogan, men's basketball media relations contact.

The FIU Athletic Media Relations Department has the right to refuse any interview request. Contacting student-athletes, coaches and staff without permission from the FIU Athletic Media Relations Department is not permissible and may result in revocation of credentials.

Student-Athlete Interviews

Interviews should be scheduled at least 24 hours in advance through the FIU Media Relations Department (305-348-1496). While several interviews are conducted over the phone, the FIU Athletic Media Relations Department will never give out student-athlete's cell phone numbers or private contact information. In-person interviews will take place, either in the FIU Athletic Media Relations Department (FIU Arena Room 211) or after practice. Please contact the FIU Athletic Media Relations Department for ALL interview requests. Other accommodations can be arranged through the Athletic Media Relations Department.

Coaches and Staff Interviews

Interviews with Head Coach Anthony Evans must come through the FIU Athletic Media Relations Department. Interviews should be scheduled at least 24 hours in advance. No member of the FIU staff may be interviewed without permission by the FIU Athletic Media Relations Department. Personal numbers of both coaches and staff members will not be given out.

Covering Practice

All practices are closed to the media, as are walk-throughs, at FIU Arena on the day of all home games. Head Coach Anthony Evans and selected student-athletes will be made available after practice. Media members must contact the FIU Athletic Media Relations Department (Michael Hogan - Men's Basketball Contact) if they wish to attend post-practice or to set up interviews. No interview will be granted without the permission of the FIU Athletic Media Relations Department.

Pre-Game Interviews

FIU players will not be available for any media activities on game day.

Post-Game Interviews

The athletic media relations staff at FIU is aware of the importance of media coverage and places great importance on the role of the media insofar as it interacts with their respective duties. To ensure the most workable situation for members of both entities, the following procedures must be observed:

1. The FIU men's basketball program will observe a brief NCAA-prescribed cooling off period before beginning post-game interviews.
2. A post-game press conference will be conducted in Room 272 of FIU Arena with Head Coach Anthony Evans and selected student-athletes.
3. Post-game interviews will NOT be held on the court.

Each visiting team will set its own post-game interview policies and procedures, which will be announced on game day. Check with the opposing media relations staff if you have any further questions.



THE PANTHERS SHED A LITTLE LIGHT DURING A DIFFICULT TIME

■ The men's basketball team visited and spent time with about 100 special needs evacuees that were housed on FIU's campus due to Hurricane Irma. The evacuees were from the decimated parts of the U.S. Virgin Islands, and were dialysis patients from the areas hardest hit by the hurricane. The players also had a chance to meet and speak with President Luis Guillermo Solís of Costa Rica (inset) who was also visiting with evacuees.

■ Grabbed a career-best eight rebounds to lead the Panthers on the glass against Florida Atlantic on Dec. 30 in the Conference USA opener.

■ Grabbed a, then, career-high seven rebounds, and blocked a career-best two shots - for the second-straight game - at USF on Dec. 11.

■ Had two points, two rebounds and a career-high two blocked shots in FIU's win over South Alabama on Dec. 2.

MICHAEL DOUGLAS NOTES

■ Is averaging 3.3 points- and 2.4 rebounds-per-game in 13 games this season.

■ Poured in a career-high 16 points against Concordia-St. Paul on Nov. 19, on 40 percent (4-for-10) shooting from the field and 70 percent (7-for-10) from the charity stripe ... Also recorded a career-best three steals, and grabbed five rebounds, falling two boards shy of equaling his career-high.

■ Had his second-best scoring performance of the season, netting seven points on 7-for-10 (70.0 percent) shooting from the free-throw line against Florida Gulf Coast on Dec. 19 ... Also grabbed four rebounds against the Eagles.

■ Fell one rebound shy of equaling his career-high for rebounds, grabbing six against Florida National on Nov. 29.

HASSAN HUSSEIN NOTES

■ Is averaging 7.0 points-per-game, good enough for sixth on the team in scoring, and tied for third in rebounding, grabbing 4.1 boards-per-contest.

■ Has shot better than 50 percent from the field in six of FIU's 14 games this season, and 60 percent or better in four games, including a 70 percent effort (7-for-10) against James Madison on Dec. 16 ... Also shot better than 60 percent against Concordia-St. Paul (66.7 percent) on Nov. 19, USF (62.5 percent) on Dec. 11, and North Florida (66.7 percent) on Dec. 13.

■ Is shooting 52.7 percent (29-for-55) from the field in his last seven games, and is averaging 10.3 points-per-game during that same stretch.

■ Is averaging 5.5 rebounds-per-game in his last five.

■ Had a 17-point effort against James Madison on Dec. 16 ... Was 7-for-10 from the field (70 percent) and 3-for-5 (60 percent) to go along with seven rebounds and a career-high two blocked shots.

■ Poured in a team- and career-high 18 points, and a team-high six rebounds against North Florida on Dec. 13 ... Shot 66.7 percent (8-for-12) from the field and a perfect 2-for-2 from the free-throw line ... Also recorded a career-high three steals.

■ Hussein tied, a then, career-high with 13 points at USF on Dec. 11 ... Shot 62.5 percent (5-for-8) from the floor, and 75.0 percent (3-for-4) from the charity stripe.

■ Scored eight points against Elon on Nov. 17 ... Also netted eight against Stetson on Nov 12 ... Recorded a career-high eight rebounds against Elon.

■ Has started in every game this season after only getting the starting nod twice prior to this year.

FIUGAMENOTES

■ Enjoyed his first full season with FIU after playing in just 14 games his first two years due to injury ... Saw time in 23 games, getting the start in one game.

TREJON JACOB NOTES

■ Leads the team in scoring, and is ninth in Conference USA (through Dec. 30), averaging 16.5 points-per-game, and is second in rebounding, grabbing 4.2 boards-per-outing.

■ He is shooting 48.8 percent (84-for-172) from the field ... Has shot better than 46 percent from the field in nine of his 14 games with FIU, and 50 percent or better eight times, including a career-high 62.5 percent (10-for-16) against South Alabama on Dec. 2.

■ Has shot over 50 percent from the field in four of the last five games for the Panthers.

■ Has scored in double figures in 12 of FIU's 14 games.

■ Is averaging 25.0 points-per-game in his last three outings against Florida Gulf Coast (38), Hartford (20) and Florida Atlantic (17).

■ Had a record-setting night against Florida Gulf Coast, on Dec. 19, pouring in a career-high - and men's Ocean Bank Convocation Center record 38 points on 13-for-19 (68.4 percent) shooting from the field, including 7-for-11 (63.6 percent) from behind the three-point arc, and 5-for-11 (45.5 percent) from the free-throw line ... Also had two rebounds and two steals against the Eagles.

■ Netted, a then, career-high 26 points on Dec. 2, against South Alabama ... Shot 62.5 percent (10-for-16) from the field 4-for-8 (50.0 percent) from three-point range, and a perfect 2-for-2 from the free-throw line ... Also had six rebounds and a career-high two steals against the Jaguars.

■ Had a 15-point effort against South Carolina on Nov. 27, on 5-for-14 (35.7 percent) shooting from the field.

ERIC LOCKETT NOTES

■ Is third on the team in scoring, netting 14.9 points-per-game ... Also leads the Panthers on the glass, grabbing 6.4 rebounds-per-outing, and is second on the team in assists dropping 3.6 dimes-per-game.

■ Lockett is currently 13th in Conference USA in scoring and 11th in rebounding (through games of Dec. 30).

■ He is shooting 49.7 percent (82-for-165) from the field, including 45.8 percent (11-for-24) from behind the three-point arc.

■ Is shooting an impressive 51.0 percent (51-for-100) from the field in his last nine games, including 77.8 percent (7-for-9) from the floor against Hartford on Dec. 22, and 72.7 percent (8-for-11) at USF on Dec. 11.

■ Has scored double-figures in 16 games during his career with FIU, and in 14 of the last 17 games dating back to last season.

■ In addition to his presence offensively, and on the glass, Lockett has been a menace defensively, logging 23 steals (1.6 spg) in FIU's 14 games, including a career-high six against Florida Memorial on Nov. 10 ... His 1.6 steals-per-game average is 11th in Conference USA (through Dec. 30).

■ Has logged four 20-plus point games in four of his last 10 outings, including two of the last seven games.

■ Had an 18-point, 11-rebound performance at USF on Dec. 11 ... Shot 72.7 percent (8-for-11) from the field in the win, to go along with four assists, three blocked shots and a steal.

■ Poured in a career-high 23 points against Milwaukee, on Nov. 18, on 9-for-15 (60.0 percent) shooting from the field, and a perfect 3-for-3 from behind the arc and 2-for-2 from the charity stripe.

■ Had a 21-point effort against South Carolina on Nov. 27 ... Was 9-for-18 (50.0 percent) from the field and 3-for-5 (60.0 percent) from the free-throw line.

■ Scored 21 points against Elon on Nov. 17 ... Also recorded his first career double-double with FIU, grabbing a career-best 13 rebounds against the Phoenix.

■ Had 16 points, grabbed five rebounds and tied his career-high with seven assists against South Alabama on Dec. 2 ... Was 7-for-13 from the field (53.8 percent) in the win.

WILLY NUNEZ, JR. NOTES

■ Missed the first five games due to a wrist injury ... Is averaging 12.7 points- and 2.3 rebounds-per-game in his six outings with FIU.

■ Played in his first game in the blue and gold on Nov. 27 against South Carolina ... Scored seven points on 3-for-9 (33.3 percent) shooting from the floor, and had two rebounds and two steals in 25 minutes of action.

■ Is coming off an 18-point performance against James Madison on Dec. 16 ... Shot 7-for-14 (50 percent) from the field and 4-for-9 (44.4 percent) from behind the three-point arc in the loss.

■ Has a 16-point and career-high five-rebound performance against North Florida on Dec. 13.

■ Poured in a career-high 19 points on 7-for-13 shooting (53.8 percent) from the field and 5-for-8 from behind the three-point arc against Florida National on Nov. 29 ... Also dished out three assists and had one rebound in the win.

■ Recorded his second-straight double-figure scoring outing with 14 points against South Alabama on Dec. 2, to go along with three rebounds ... Shot 41.7 percent (5-for-12) from the field against the Jaguars.

OSASUMWEN OSAGHAE NOTES

■ Scored a career-high six points while grabbing two rebounds against Hartford on Dec. 22.

■ Grabbed a career-best six rebounds against Florida Atlantic on Dec. 30.

■ Has played the best basketball of his short collegiate career over the past three games ... Is averaging 4.3 points- and 3.3 rebounds-per-game during that stretch, compared to netting 1.7 points- and 2.2 boards-per-outing on the year.

JOSH STAMPS NOTES

■ Tallied 15 points against Florida Memorial on Nov. 10, shooting 4-of-10 (40 percent) from the field, including 4-of-8 (50 percent) from three-point range, and 3-of-4 (75 percent) from the free-throw line.

■ Had nine points, a career-high five rebounds, and a career-best three assists, against Elon on Nov. 17.

CORDELL VEIRA NOTES

■ Is averaging 1.9 points-per-game on the year, and third on the team in assists, dishing out 1.4 per-outing.

■ Started his first career game for FIU against Concordia-St. Paul, on Nov. 19, and took full advantage ... Scored a career-high nine points on 3-for-8 (37.5 percent) and 3-for-4 (75.0 percent) from three-point range, and handed out a career-best four assists in the win.

■ Played 14 minutes off the bench in the season-opener against Florida Memorial on Nov. 10 ... Scored six points, handed out two assists and had two steals.

■ Had six points and a career-high five rebounds against Elon on Nov. 17.

RONALD WHITAKER NOTES


■ Averaging 2.3 points-per-game in 12 outings for FIU.

■ Tied his career-high with five rebounds against Hartford on Dec. 22, to go along with four points.


■ Scored a career-high nine points on 4-for-5 shooting (80.0 percent) against Concordia-St. Paul on Nov. 19.

■ Averaged 1.7 points-per-game during 2016-17.

@FIUHOOPSPHOTOROSTER




0 JOSH STAMPS
6-5 | 180 | JR. | G
CHICAGO, ILL.




1 ISAIAH BANKS
6-5 | 180 | FR. | G
CONYERS, GA.




2 CORDELL VEIRA
6-4 | 190 | FR. | G
ETIBICOKE, ONTARIO



3 TREJON JACOB
6-5 | 175 | SO. | G
RALEIGH, N.C.



4 BRIAN BEARD, JR.
5-10 | 175 | JR. | G
RANCHO CUCAMONGA, CALIF.



5 ERIC LOCKETT
6-5 | 200 | JR. | G
WARNER ROBINS, GA.




10 HASSAN HUSSEIN
6-9 | 225 | R-JR. | F
LORTON, VA.




20 WILLY NUNEZ, JR.
6-6 | 185 | JR. | G
ORLANDO, FLA.



21 KASPER CHRISTENSEN
6-10 | 210 | FR. | F
FREDERIKSBURG, DENMARK




22 ELHADJI DIENG
6-11 | 245 | JR. | C
MBOUR, SENEGAL



23 RONALD WHITAKER
6-7 | 205 | SR. | G/F
WASHINGTON, D.C.



31 MICHAEL DOUGLAS
6-5 | 210 | JR. | F
SACHSE, TEXAS



32 JAY HARVEY
6-9 | 255 | R-JR. | F
CHICAGO, ILL.



34 OSASUMWEN OSAGHARE
6-7 | 250 | SO. | F
MIAMI, FLA.

CAREER HIGHS

00 - JOSH STAMPS

Points	15, vs. Florida Memorial (11/10/17)
Rebounds	5, vs. Elon (11/17/17)
Assists	3, vs. Elon (11/17/17)
Steals	0
Blocked Shots	0
Minutes	39, vs. Elon (11/17/17)
Field Goals Made	4, vs. Florida Memorial (11/10/17)
Field Goal Attempts	13, vs. Elon (11/17/17)
Three-Point Field Goals Made	4, vs. Florida Memorial (11/10/17)
Three-Point Field Goals Attempted	11, vs. Elon (11/17/17)
Free Throws Made	3, vs. Florida Memorial (11/10/17)
Free Throw Attempts	4, vs. Florida Memorial (11/10/17)

1 - ISAIAH BANKS

Points	17, vs. Elon (11/17/17)
Rebounds	5, vs. Elon (11/17/17)
Assists	2, vs. Florida Memorial (11/10/17)
Steals	1, 4X last vs. Florida National (11/29/17)
Blocked Shots	1, 2X vs. Florida National (11/29/17)
Minutes	23, vs. Elon (11/17/17)
Field Goals Made	6, vs. Elon (11/17/17)
Field Goal Attempts	10, vs. Elon (11/17/17)
Three-Point Field Goals Made	4, vs. Elon (11/17/17)
Three-Point Field Goals Attempted	6, vs. Elon (11/17/17)
Free Throws Made:	1, vs. Elon (11/17/17)
Free Throw Attempts	2, vs. Elon (11/17/17)

2 - CORDELL VEIRA

Points	9, vs. Concordia-St. Paul (11/19/17)
Rebounds	4, vs. James Madison (12/16/17)
Assists	4, vs. Concordia-St. Paul (11/19/17)
Steals	2, vs. Florida Memorial (11/10/17)
Blocked Shots	1, 2X last at USF (12/11/17)
Minutes	39, vs. Concordia-St. Paul (11/19/17)
Field Goals Made	3, vs. Concordia-St. Paul (11/19/17)
Field Goal Attempts:	8, vs. Concordia-St. Paul (11/19/17)
Three-Point Field Goals Made	3, vs. Concordia-St. Paul (11/19/17)
Three-Point Field Goals Attempted	4, vs. Concordia-St. Paul (11/19/17)
Free Throws Made	2, vs. Florida Memorial (11/10/17)
Free Throw Attempts	4, vs. Florida Memorial (11/10/17)

3 - TREJON JACOB

Points	38, vs. Florida Gulf Coast (12/19/17)
Rebounds	9, vs. Stetson (11/12/17)
Assists	2, at USF (12/11/17)
Steals	2, 3X last vs. Florida Gulf Coast (12/19/17)
Blocked Shots:	2 at Milwaukee (11/18/17)
Minutes	40, vs. Stetson (11/12/17)
Field Goals Made	13, vs. Florida Gulf Coast (12/19/17)
Field Goal Attempts	19, vs. Florida Gulf Coast (12/19/17)
Three-Point Field Goals Made	7, vs. Florida Gulf Coast (12/19/17)
Three-Point Field Goals Attempted	11, vs. Florida Gulf Coast (12/19/17)
Free Throws Made:	7, vs. Concordia-St. Paul (11/19/17)
Free Throw Attempts	11, vs. Florida Gulf Coast (12/19/17)

4 - BRIAN BEARD, JR.

Points	28, at USF (12/11/17)
Rebounds	6, 2X last vs. Florida Gulf Coast (12/19/17)
Assists	7, 2X vs. James Madison (12/16/17)
Steals	6, 2X last vs. Hartford (12/22/17)
Blocked Shots	0
Minutes	47, vs. Elon (11/17/17)
Field Goals Made	10, at USF (12/11/17)
Field Goal Attempts	18, vs. Elon (11/17/17)
Three-Point Field Goals Made	3, at USF (12/11/17)
Three-Point Field Goals Attempted	8, 2X last vs. Elon (11/17/17)
Free Throws Made	8, vs. Florida Gulf Coast (12/19/17)
Free Throw Attempts	13, vs. Florida Gulf Coast (12/19/17)

5 - ERIC LOCKETT

Points	23, at Milwaukee (11/18/17)
Rebounds	13, vs. Elon (11/17/17)
Assists	7, 2X last vs. South Alabama (12/02/17)
Steals	6, vs. Florida Memorial (11/10/17)
Blocked Shots	3, 2X last at USF (12/11/17)
Minutes	50, vs. Elon (11/17/17)
Field Goals Made	9, 3X last vs. South Carolina (11/27/17)
Field Goals Attempts	22, vs. Elon (11/17/17)
Three-Point Field Goals Made	3, 2X last at Milwaukee (11/18/17)
Three-Point Field Attempted	5, vs. Elon (11/17/17)
Free Throws Made	7, vs. Stetson (11/12/17)
Free Throw Attempts	8, two times last vs. Stetson (11/12/17)

10 - HASSAN HUSSEIN

Points	18, at North Florida (12/13/17)
Rebounds	8, vs. Elon (11/17/17)
Assists	2, 2 X last at North Florida (12/13/17)
Steals	3, at North Florida (12/13/17)
Blocked Shots	3, vs. James Madison (12/16/17)
Minutes	47, vs. Elon (11/17/17)
Field Goals Made	8, at North Florida (12/13/17)
Field Goal Attempts	12, at North Florida (12/13/17)
Three-Point Field Goals Made	1, at Old Dominion (3/2/17)
Three-Point Field Goals Attempted	1, 7X last vs. Elon (11/17/17)
Free Throws Made	4, 2X last vs. South Alabama (12/02/17)
Free Throw Attempts	4, 5X last vs. Hartford (12/22/17)

20 - WILLY NUNEZ, JR.

Points	19, vs. Florida National (11/29/17)
Rebounds	5, at North Florida (12/13/17)
Assists	3 vs. Florida National (11/29/17)
Steals	2, vs. South Carolina (11/27/17)
Blocked Shots	1, vs. South Alabama (12/02/17)
Minutes	32, at North Florida (12/13/17)
Field Goals Made	7, 2X vs. James Madison (12/16/17)
Field Goal Attempts	15, at North Florida (12/13/17)
Three-Point Field Goals Made	5, vs. Florida National (11/29/17)
Three-Point Field Goals Attempted	11, vs. South Alabama (12/02/17)
Free Throws Made	3, at North Florida (12/13/17)
Free Throw Attempts	5, 3X last vs. James Madison (12/16/17)

CAREER HIGHS

21 - KASPER CHRISTENSEN

Points	0
Rebounds	0
Assists	0
Steals	0
Blocked Shots	1 vs. Florida National (11/29/17)
Minutes	2, 2X last vs. Florida National (11/29/17)
Field Goals Made	0
Field Goal Attempts	1, vs. South Alabama (12/02/17)
Three-Point Field Goals Made	0
Three-Point Field Goals Attempted	1, vs. South Alabama (12/02/17)
Free Throws Made	0
Free Throw Attempts	0

22 - ELHADJI DIENG

Points	7, vs. Stetson (11/12/17)
Rebounds	7, at USF (12/11/17)
Assists	0
Steals	1, vs. Florida Memorial (11/10/17)
Blocked Shots	2, at USF (12/11/17)
Minutes	22, vs. Stetson (11/12/17)
Field Goals Made	3, vs. Stetson (11/12/17)
Field Goal Attempts	4, vs. Stetson (11/12/17)
Three-Point Field Goals Made	0
Three-Point Field Goals Attempted	0
Free Throws Made	1, 2X last vs. Stetson (11/12/17)
Free Throw Attempts	3, vs. Stetson (11/12/17)

23 - RONALD WHITAKER

Points	9, vs. Concordia-St. Paul (11/19/17)
Rebounds	5, 2X vs. Hartford (12/22/17)
Assists	2, vs. Florida National (11/29/17)
Steals	1, 5X last at North Florida (12/13/17)
Blocked Shots	1, 2X last at Milwaukee (11/18/17)
Minutes	17 at FAU (1/7/17)
Field Goals Made	4, vs. Concordia-St. Paul (11/19/17)
Field Goal Attempts	5, 4X last at North Florida (12/13/17)
Three-Point Field Goals Made	1, 2X last vs. Concordia-St. Paul (11/19/17)
Three-Point Field Goals Attempted	2, 2X last at Florida Gulf Coast (12/11/16)
Free Throws Made	5 vs. Florida Memorial (11/11/16)
Free Throw Attempts	6 vs. Florida Memorial (11/11/16)

31 - MICHAEL DOUGLAS

Points	16, vs. Concordia-St. Paul (11/19/17)
Rebounds	7 vs. James Madison (11/20/15)
Assists	1, 8X last vs. North Texas (2/11/17)
Steals	3, vs. Concordia-St. Paul (11/19/17)
Blocked Shots	2 vs. Trinity Baptist (11/13/15)
Minutes	28, vs. Concordia-St. Paul (11/19/17)
Field Goals Made	4, 2X vs. Concordia-St. Paul (11/19/17)
Field Goal Attempts	10, vs. Concordia-St. Paul (11/19/17)
Three-Point Field Goals Made	3 at Elon (11/30/16)
Three-Point Field Goals Attempted	7 at Elon (11/30/16)
Free Throws Made	7, vs. Concordia-St. Paul (11/19/17)
Free Throw Attempts	10, vs. Concordia-St. Paul (11/19/17)

32 - JAY HARVEY

Points	2, 2X last vs. South Carolina (11/27/17)
Rebounds	5, at Milwaukee (11/18/17)
Assists	1, vs. South Alabama (12/02/17)
Steals	1, 2X vs. Concordia-St. Paul (11/19/17)
Blocked Shots	1, 2X last vs. South Carolina (11/27/17)
Minutes	28, vs. South Carolina (11/27/17)
Field Goals Made	1, 3X last vs. Florida Gulf Coast (12/19/17)
Field Goal Attempts	2, vs. South Alabama (12/02/17)
Three-Point Field Goals Made	0
Three-Point Field Goals Attempted	0
Free Throws Made	2, vs. James Madison (12/16/17)
Free Throw Attempts	4, vs. James Madison (12/16/17)

34 - OSASUMWEN OSAGHAE

Points	6, vs. Hartford (12/22/17)
Rebounds	5, vs. Florida National (11/29/17)
Assists	0
Steals	0
Blocked Shots	2, vs. Florida National (11/29/17)
Minutes	11, vs. Florida National (11/29/17)
Field Goals Made	2, 2X last vs. Hartford (12/22/17)
Field Goal Attempts:	3, vs. UTEP (2/25/17)
Three-Point Field Goals Made	0
Three-Point Field Goals Attempted	0
Free Throws Made	2, vs. Hartford (12/22/17)
Free Throw Attempts	2, 3X last vs. Hartford (12/22/17)

BOX SCORES



GAME ONE FLORIDA MEMORIAL FIU

NOVEMBER 10, 2017

47
70

Ocean Bank Convocation Center (731)
Miami, Fla.

Official Basketball Box Score -- Game Totals -- Final Statistics
Florida Memorial vs FIU
11-10-17 7 p.m. at Ocean Bank Convocation Center, Miami, FL

Florida Memorial 47 • 1-2

#	Player	Total		3-Ptr		Rebounds		PF	TP	A	TO	Bk	Stl	Min			
		FG	FGA	FG	FGA	FT	FTA										
03	Evens Jacques	1	3	0	2	0	2	2	2	2	3	0	0	22			
30	Eugene Harvey	1	0	0	0	2	2	0	0	0	0	0	0	23			
44	Davon Williams	1	2	1	3	2	4	5	2	7	0	2	0	17			
23	Travis Mitchell	0	3	0	3	2	4	5	6	0	2	3	2	0	14		
03	Omar Outar	4	8	3	7	0	0	1	1	3	11	0	2	0	28		
00	Roddy Romain	1	4	0	0	1	2	2	4	3	0	3	0	1	11		
10	Kase Carrera	1	5	0	1	1	2	1	2	3	0	3	2	5	0	22	
11	Tyrese Mapp	2	4	1	2	1	3	5	8	4	6	0	4	0	1	24	
14	Eric Manigault	2	3	0	1	2	2	0	1	1	6	0	0	0	1	11	
24	Kameron Jimenez-Fox	1	3	1	2	0	1	2	3	3	0	2	0	0	1	19	
42	Jonas Perkins	1	1	0	0	1	1	1	2	0	1	1	0	0	1	9	
Team						2		3		5							
Totals		15	45	6	21	11	19	12	27	39	22	47	7	25	0	4	200

FG % 1st Half: 10-22 45.5% 2nd half: 5-23 21.7% Game: 15-45 33.3% Deadball Rebounds 4
3FG % 1st Half: 6-13 46.2% 2nd half: 0-8 0.0% Game: 6-21 28.6%
FT % 1st Half: 5-8 62.5% 2nd half: 6-11 54.5% Game: 11-19 57.9%

FIU 70 • 1-0

#	Player	Total		3-Ptr		Rebounds		PF	TP	A	TO	Bk	Stl	Min			
		FG	FGA	FG	FGA	FT	FTA								Off	Def	
11	HUSSEIN, Hassan	1	2	0	1	0	0	1	4	5	2	4	0	0	23		
22	DIENG, Elhadji	1	0	0	0	1	2	1	3	2	1	0	2	0	18		
00	STAMPS, Josh	4	10	4	8	3	4	2	4	0	15	1	3	0	22		
04	BEARD JR., Brian	2	5	0	2	1	4	0	2	3	5	7	2	0	1	26	
05	LOCKETT, Eric	4	7	1	1	1	2	1	5	6	3	10	2	1	0	6	21
01	BANKS, Isaijah	1	3	0	1	0	0	0	0	1	2	0	0	0	1	12	
02	VEIRA, Cordell	2	2	0	0	2	4	0	0	0	0	2	1	0	0	2	14
03	JACOB, Trejon	7	13	4	7	0	1	2	3	1	18	1	0	0	0	0	28
20	NUNEZ JR., Willy	0	0	0	0	0	0	1	1	0	0	0	0	0	0	0	2
21	CHRISTENSEN, Kasper	0	0	0	0	0	0	0	0	1	0	0	0	0	0	0	2
23	WHITAKER, Ronald	1	3	0	0	1	0	1	2	3	0	1	0	0	0	6	6
31	DOUGLAS, Michael	1	4	1	4	1	2	3	3	2	4	0	1	0	2	19	
34	OSAGHAE, Osasumwen	1	1	0	0	0	0	0	0	2	2	0	0	1	0	9	
Team							2	4	2	2	0	0	1	0	0	0	0
Totals		25	55	10	24	10	23	19	70	15	11	1	13	30	0	0	200

FG % 1st Half: 12-31 38.7% 2nd half: 13-24 54.2% Game: 25-55 45.5% Deadball Rebounds 6
3FG % 1st Half: 4-13 30.8% 2nd half: 6-11 54.5% Game: 10-24 41.7%
FT % 1st Half: 7-13 53.8% 2nd half: 3-10 30.0% Game: 10-23 43.5%

Officials: Mick Fieldblender, Shane Land, Antonio Vargas
Technical fouls: Florida Memorial-None, FIU-None.
Attendance: 731

Score by periods	1st	2nd	Total
Florida Memorial	31	16	47
FIU	35	35	70

Last FG - FIU 2nd 00:25, FIU 2nd 03:37.
Largest lead - FIU 15-15, FIU by 28 2nd 06:04.
FIU led for 12:20. FIU led for 24:39. Game was tied for 02:41.

Score tied - 4 times.
Lead changed - 5 times.



GAME THREE FIU ELON

NOVEMBER 17, 2017

87
95 (3OT)

UWM Panther Arena (TBA)
Milwaukee, Wis.

Official Basketball Box Score -- Game Totals -- Final Statistics
FIU vs Elon
11/17/17 5:30 p.m. at UWM Panther Arena (Milwaukee, Wis.)

FIU 87 • 1-2

#	Player	Total		3-Ptr		Rebounds		PF	TP	A	TO	Bk	Stl	Min		
		FG	FGA	FG	FGA	FT	FTA									
10	HUSSEIN, Hassan	f	4-8	0-1	0-0	0	2	6	8	4	2	2	0	0	47	
22	DIENG, Elhadji	f	0-0	0-0	0-0	0	0	0	1	0	0	0	0	0	9	
00	STAMPS, Josh	g	3-11	3-11	0-2	3-3	5	1	9	3	1	9	3	2	0	39
04	BEARD JR., Brian	g	5-18	1-8	5-12	0	6	6	3	16	4	5	0	3	37	
05	LOCKETT, Eric	g	9-22	2-5	1-1	2	11	13	2	21	0	3	2	2	50	
01	BANKS, Isiah		6-10	4-6	1-2	3	2	5	2	17	1	0	0	0	23	
02	VEIRA, Cordell		2-3	2-2	0-0	0	3	3	2	6	2	1	0	0	8	
03	JACOB, Trejon		5-9	0-4	0-0	0	5	5	2	10	1	0	0	1	25	
31	DOUGLAS, Michael		0-0	0-0	0-0	0	1	1	0	0	0	0	0	1	10	
32	HARVEY, Jay		0-1	0-0	0-0	0	2	2	0	0	0	0	0	0	17	
Team							2		3							
Totals			34-84	12-37	7-15	11	42	53	19	87	13	13	2	5	275	

FG % 1st Half: 17-33 51.5% 2nd half: 9-30 30.0% OT: 8-21 38.1% Game: 34-84 40.5% Deadball Rebounds 3
3FG % 1st Half: 7-18 38.9% 2nd half: 3-11 27.3% OT: 2-8 25.0% Game: 12-37 32.4%
FT % 1st Half: 2-3 66.7% 2nd half: 2-6 33.3% OT: 3-6 50.0% Game: 7-15 46.7%

Elon 95 • 2-2

#	Player	Total		3-Ptr		Rebounds		PF	TP	A	TO	Bk	Stl	Min		
		FG	FGA	FG	FGA	FT	FTA									
00	Dawkins, Brian	7	15	2	5	1	1	2	8	10	2	1	1	0	43	
41	Seibring, Tyler	4	10	2	5	0	0	2	8	10	3	10	3	1	2	50
02	Thompson, Dmitri	1	7	1	3	4	6	1	7	8	5	7	2	1	0	38
13	Swoope, Dainan	7	20	5	15	7	9	0	2	2	4	26	6	3	2	50
22	Santa Ana, Steven	8	13	3	6	2	4	1	7	8	0	21	1	1	0	50
03	Fuller, Seth	0	3	0	2	0	0	0	0	0	0	0	2	0	0	5
10	Kundrotas, Karolis	0	1	0	0	0	0	5	5	1	0	0	1	0	0	12
20	Eberhardt, Sheldon	5	9	0	2	4	4	1	4	5	1	14	2	2	0	22
33	Wright, Simon	0	0	0	0	0	0	0	0	0	0	2	1	0	0	5
	Team															
Totals		32	78	13	38	18	24	7	44	51	16	95	17	13	4	275

FG % 1st Half: 14-30 46.7% 2nd half: 9-29 31.0% OT: 9-19 47.4% Game: 32-78 41.0% Deadball Rebounds 3
3FG % 1st Half: 7-16 43.8% 2nd half: 4-14 28.6% OT: 2-8 25.0% Game: 13-38 34.2%
FT % 1st Half: 4-4 66.7% 2nd half: 5-9 55.6% OT: 9-9 100.0% Game: 18-24 75.0%

Officials: John Floyd, Steve Honacki, Ryan Corbett
Technical fouls: FIU-None, Elon-None.
Attendance: 11
Elon #2 Dmitri Thompson fouled out 0:06 remaining in regulation

Score by periods	1st	2nd	OT	OT2	OT3	Total
FIU	43	23	9	4	8	87
Elon	39	27	9	4	16	95

Last FG - FIU OT3-00:20, ELON OT3-00:33.
Largest lead - FIU by 13 2nd-14:16, ELON by 9 OT3-00:23.
FIU led for 38:43. ELON led for 11:46. Game was tied for 04:27.

Score tied - 9 times.
Lead changed - 18 times.



GAME TWO STETSON FIU

NOVEMBER 12, 2017

70
64 (OT)

Ocean Bank Convocation Center (605)
Miami, Fla.

Official Basketball Box Score -- Game Totals -- Final Statistics
Stetson vs FIU
11-12-17 7 p.m. at Ocean Bank Convocation Center, Miami, FL

Stetson 70 • 2-0

#	Player	Total		3-Ptr		Rebounds		PF	TP	A	TO	Bk	Stl	Min			
		FG	FGA	FG	FGA	FT	FTA										
09	GLASFORD, B.I.	2	13	2	4	1	3	2	4	6	3	17	1	1	0	30	
05	RIVERA, Angel	1	9	1	6	4	4	1	5	6	4	7	8	3	0	38	
14	DENNIS, Larry	2	7	0	0	1	4	0	3	3	2	5	0	0	1	0	21
03	YIOLA, Abayomi	5	10	0	0	1	2	3	6	4	11	0	1	1	0	33	
30	DOYLE, Luke	4	8	2	5	3	4	0	3	3	4	13	0	0	0	2	35
00	JONES, Christiann	2	3	0	1	0	0	3	3	0	4	2	1	1	0	0	13
02	MATTHEWS, Keith	1	6	0	1	0	2	1	2	3	0	2	0	1	0	1	7
02	McKEYTHON, Raine	0	3	0	0	0	0	0	0	0	3	0	0	1	0	0	14
04	MYLES, Dwayne	3	5	0	0	5	7	1	6	7	3	11	0	2	0	1	34
10	ANINYE, Kenny	0	2	0	1	0	0	0	1	1	0	0	0	0	0	0	5
Team																	
Totals		25	66	5	22	15	26	12	32	44	24	70	11	10	3	7	230

FG % 1st Half: 10-30 33.3% 2nd half: 12-30 40.0% OT: 3-6 50.0% Game: 25-66 37.9% Deadball Rebounds 6
3FG % 1st Half: 1-9 11.1% 2nd half: 4-13 30.8% OT: 0-0 0.0% Game: 5-22 22.7%
FT % 1st Half: 6-13 46.2% 2nd half: 1-3 33.3% OT: 0-0 0.0% Game: 15-26 57.7%

FIU 64 • 1-1

#	Player	Total		3-Ptr		Rebounds		PF	TP	A	TO	Bk	Stl
---	--------	-------	--	-------	--	----------	--	----	----	---	----	----	-----

BOX SCORES



GAME FIVE CONCORDIA-ST. PAUL FIU

NOVEMBER 19, 2017

67
77

UWM Panther Arena (1,013)
Milwaukee, Wis.

Official Basketball Box Score -- Game Totals -- Final Statistics
Concordia-St. Paul vs FIU
11/19/17 1 p.m. at Milwaukee, Wis. (UWM Panther Arena)

Concordia-St. Paul 67 • 1-3

#	Player	Total		3-Ptr		Rebounds		PF	TP	A	T	Bk	Stl	Min
		FG-FGA	FG-FGA	FT-FTA	FT-FTA	Off Def Tot	Off Def Tot							
32	Keefe, Max	r	2-2	1-1	2-3	1 1 2	3 7	0	0	0	0	0	0	16
33	Brown, Ted	c	4-6	0-0	2-2	1 4 5	2 10	1	5	0	0	0	0	25
00	Ward, Avan	g	6-16	2-5	0-0	4 8 12	4 14	1	5	0	1	0	1	40
02	Newsome, Ahmad	g	3-6	0-0	2-2	1 3 4	3 8	1	1	0	1	0	0	33
23	Matthews, Bryndan	g	6-13	2-5	2-2	0 3 3	4 16	4	1	0	1	0	1	37
01	McRoy, Brandon		1-5	1-3	4-7	1 1 2	2 7	5	0	0	0	0	0	19
22	Wesenberg, Evan		0-2	0-1	0-0	1 3 4	1 0	1	0	0	0	0	0	14
35	Carlson, Cody		2-4	0-0	1-2	0 3 3	1 5	0	0	0	0	0	0	16
Team			0	2	2									
Totals			24-54	6-15	13-18	9 28 37	20 67	13	12	0	3	200		

FG % 1st Half: 10-29 34.5% 2nd half: 14-25 56.0% Game: 24-54 44.4%
3FG % 1st Half: 2-7 28.6% 2nd half: 4-8 50.0% Game: 6-15 40.0%
FT % 1st Half: 5-7 71.4% 2nd half: 8-11 72.7% Game: 13-18 72.2%

Deadball
Rebounds
4,1

FIU 77 • 2-3

#	Player	Total		3-Ptr		Rebounds		PF	TP	A	T	Bk	Stl	Min
		FG-FGA	FG-FGA	FT-FTA	FT-FTA	Off Def Tot	Off Def Tot							
10	HUSSEIN, Hassan	r	2-3	0-0	1-2	0 3 3	4 5	1	1	1	1	0	1	19
22	DIENG, Elhadji	c	1-1	0-0	0-0	0 0 0	3 2	0	0	0	1	0	7	7
02	VEIRA, Cordell	g	3-8	3-4	0-0	0 2 2	0 9	4	1	1	0	0	0	39
03	JACOB, Trejon	g	6-13	4-9	7-8	1 3 4	2 23	1	2	0	1	0	0	38
05	LOCKETT, Eric	g	3-11	0-3	3-5	1 6 7	0 9	7	2	0	0	1	0	32
01	BANKS, Isiah		1-3	0-2	0-0	0 3 3	1 2	0	0	0	1	0	1	13
23	WHITAKER, Ronald		4-5	1-1	0 2 0	2 4 6	9 0	0	0	0	0	0	0	13
01	DOUGLAS, Michael		4-10	1-5	7-10	1 4 5	2 16	0	0	0	0	0	0	28
32	HARVEY, Jay		1-1	0-0	0-1	1 0 1	3 2	0	1	0	1	0	1	11
Team			2	1	3									
Totals			25-55	9-24	18-28	8 22 30	16 77	13	7	3	7	200		

FG % 1st Half: 13-27 48.1% 2nd half: 12-28 42.9% Game: 25-55 45.5%
3FG % 1st Half: 5-14 35.7% 2nd half: 4-10 40.0% Game: 9-24 37.5%
FT % 1st Half: 6-9 66.7% 2nd half: 12-19 63.2% Game: 18-28 64.3%

Deadball
Rebounds
3

Officials: Matt Morales, Jesse Joseph, Luke Chittum
Technical fouls: Concordia-St. Paul-None. FIU-None.
Attendance: 67

Score by periods	1st	2nd	Total
Concordia-St. Paul	27	40	67
FIU	37	40	77

Points	In	Off	2nd	Fast	Bench
CSP	30	6	6	2	12
FIU	22	13	12	7	29

Last FG - CSP 2nd-00:47, FIU 2nd-03:45.
Largest lead - CSP None, FIU by 16 2nd-09:42.
CSP led for 00:00. FIU led for 39:16. Game was tied for 00:44.

Score tied - 1 time.
Lead changed - 0 times.



GAME SEVEN FLORIDA NATIONAL FIU

NOVEMBER 29, 2017

61
79

Ocean Bank Convocation Center (683)
Miami, Fla.

Official Basketball Box Score -- Game Totals -- Final Statistics
Florida National vs FIU
11-29-17 7 p.m. at Ocean Bank Convocation Center, Miami, FL

Florida National 61 • 7-4

#	Player	Total		3-Ptr		Rebounds		PF	TP	A	T	Bk	Stl	Min
		FG-FGA	FG-FGA	FT-FTA	FT-FTA	Off Def Tot	Off Def Tot							
32	JEFF, Godsway	r	0-1	0-0	0-0	3 4 7	2 0	0	1	0	0	0	0	13
33	CANTINOL, Jessy	r	2-3	0-0	1-1	4 4 8	1 5	2	1	3	0	0	0	21
03	BENITEZ, Jose	g	2-8	0-1	1-5	2 2 3	3 5	2	1	0	0	0	0	19
21	HALL, Christopher	g	3-8	2-6	0-1	2 3 5	4 8	1	3	0	0	0	0	26
23	JOHNSON, Terence	a	4-14	1-5	3-4	0 4 4	0 12	0	1	0	0	0	0	29
01	ROSIER, Ivonor		0-1	0-1	1-2	0 1 1	0 1	3	0	0	0	1	0	9
02	ANGLADA, Christian		4-0	0-0	2-4	0 2 2	2 10	2	4	0	0	0	0	16
04	HALL, Quantavis		0-1	0-0	0-0	0 0 0	1 0	0	1	0	0	0	0	4
11	SANTOS, Kenneth		2-6	2-6	2 2 2	1 3 3	2 8	1	1	0	0	0	0	14
02	BARTLEY, Ketrick		1-4	1-1	0-2	0 1 1	3 3	0	3	0	0	1	0	18
15	KOTT, Karol		1-3	1-1	0-0	0 1 1	0 3	0	0	0	0	0	0	9
22	SKOKNIC, Petar		2-2	2-2	0-1	0 1 1	1 6	0	0	0	0	0	0	14
34	BLANCHETT, Ryan		0-3	0-0	0-0	2 3 5	0 0	0	0	0	0	0	0	8
Team			3	1	4									
Totals			21-63	9-24	10-22	15 29 44	19 61	11	18	3	4	200		

FG % 1st Half: 12-31 38.7% 2nd half: 9-32 28.1% Game: 21-63 33.3%
3FG % 1st Half: 4-10 40.0% 2nd half: 5-14 35.7% Game: 9-24 37.5%
FT % 1st Half: 3-8 37.5% 2nd half: 7-14 50.0% Game: 10-22 45.5%

Deadball
Rebounds
8

FIU 79 • 3-4

#	Player	Total		3-Ptr		Rebounds		PF	TP	A	T	Bk	Stl	Min
		FG-FGA	FG-FGA	FT-FTA	FT-FTA	Off Def Tot	Off Def Tot							
10	HUSSEIN, Hassan	r	0-2	0-0	1-2	0 0 0	1 1	0	1	1	0	0	0	8
32	HARVEY, Jay	r	0-0	0-0	0 0 0	3 0	0	0	0	0	0	0	0	11
03	JACOB, Trejon	g	4-8	2-4	1-3	0 4 4	0 11	1	1	0	1	0	0	26
04	BEARD JR., Brian	g	6-10	0-2	3-6	0 1 1	2 15	4	4	0	2	0	0	25
05	LOCKETT, Eric	g	8-13	1-3	3-0	7 7 7	3 20	3	1	1	0	0	0	32
01	BANKS, Isiah		0-0	0-0	0 0 0	1 1 1	0 10	1	1	1	0	0	0	16
02	VEIRA, Cordell		1-3	0-1	1-2	0 3 3	2 3	2	0	0	0	1	0	15
20	NUNEZ JR., Willy		7-13	5-8	0-0	1 0 1	2 19	3	1	0	0	0	0	28
21	CHRISTENSEN, Kasper		0-0	0-0	0-0	0 0 0	0 0	0	0	1	0	0	0	2
22	DIENG, Elhadji		0-1	0-0	0-0	1 0 1	0 0	0	0	0	0	0	0	2
23	WHITAKER, Ronald		0-0	0-0	0-0	0 0 0	0 0	0	0	0	0	0	0	2
01	DOUGLAS, Michael		0-1	0-1	0 0 0	1 5 6	1 0	0	0	0	0	1	0	17
34	OSAGHAE, Osasumwen		0-1	0-0	0-0	0 5 5	1 0	0	1	2	0	1	0	11
Team			2	4	6									
Totals			31-59	8-21	9-17	5 30 35	20 79	15	12	6	7	200		

FG % 1st Half: 17-33 51.5% 2nd half: 14-26 53.8% Game: 31-59 52.5%
3FG % 1st Half: 6-13 46.2% 2nd half: 2-8 25.0% Game: 10-26 38.5%
FT % 1st Half: 4-5 80.0% 2nd half: 5-12 41.7% Game: 9-17 52.9%

Deadball
Rebounds
3

Officials: Antinio Perry, Shane Land, Brandon Hiers
Technical fouls: Florida National-None. FIU-None.
Attendance: 683

Score by periods	1st	2nd	Total
Florida National	31	30	61
FIU	44	35	79

Points	In	Off	2nd	Fast	Bench
FIU	44	15	0	2	31
FIU	44	15	0	2	31

Last FG - FIU 2nd-01:17, FIU 2nd-02:31.
Largest lead - FIU by 2 1st-16:13, FIU by 28 2nd-04:41.
FIU led for 01:42. FIU led for 38:06. Game was tied for 00:10.

Score tied - 1 time.
Lead changed - 6 times.



GAME SIX SOUTH CAROLINA FIU

NOVEMBER 27, 2017

78
61

Ocean Bank Convocation Center (1,335)
Miami, Fla.

Official Basketball Box Score -- Game Totals -- Final Statistics
South Carolina vs FIU
11/27/17 7:00 p.m. at Ocean Bank Convocation Ctr (Miami, Fla.)

South Carolina 78 • 5-1

#	Player	Total		3-Ptr		Rebounds		PF	TP	A	T	Bk	Stl	Min
		FG-FGA	FG-FGA	FT-FTA	FT-FTA	Off Def Tot	Off Def Tot							
02	GRAVETT, Hassanl	r	3-5	1-2	0-0	3 7 10	1 7	7	1	0	0	1	0	28
05	BOOKER, Frank	r	4-8	4-8	0-0	1 3 4	0 12	4	0	1	0	1	0	34
10	MINAYA, Justin	r	5-11	3-6	0-0	1 3 4	3 13	2	1	0	1	0	1	36
21	KOTSAR, Malik		8-13	0-1	0-1	3 3 6	1 16	6	1	1	0	1	0	33
30	SILVA, Chris		10-13	0-0	6-10	3 7 10	4 26	1	4	1	0	0	0	29
00	BEATTY, David		0-1	0-1	0-0	0 0 0	0 0	0	0	0	0	0	0	4
01	HOLDEN, Kory		0-3	0-2	0-1	0 0 0	1 0	0	2	0	0	0	0	12
12	GUJUEY, Khadim		0-0	0-0	0-0	1 0 1	2 0	0	2	0	0	0	0	7
13	HAASE, Felipe		2-5	0-1	0-0	0 1 1	2 4	0	5	0	0	0	0	9
14	FAMOUKE DOUMBIA, I.		0-0	0-0	0-0	0 0 0	0 0	0	0	0	0	0	0	1
15	MYERS, Wesley		0-2	0-1	0-0	0 1 1	1 0	0	0	1	0	0	0	7
Team			0	2	3									
Totals			32-61	8-22	6-12	13 27 40	15 78	22	19	3	8	200		

FG % 1st Half: 15-26 57.7% 2nd half: 17-35 48.6% Game: 32-61 52.5%
3FG % 1st Half: 3-8 37.5% 2nd half: 5-14 35.7% Game: 8-22 36.4%
FT % 1st Half: 5-9 55.6% 2nd half: 1-3 33.3% Game: 6-12 50.0%

Deadball
Rebounds
5

FIU 61 • 2-4

||
||
||

BOX SCORES



GAME NINE

FIU
USF

DECEMBER 11, 2017

65
53

USF Sun Dome (2,040)
Tampa, Fla.

Official Basketball Box Score -- Game Totals -- Final Statistics
FIU vs USF
12/11/17 7:03 p.m. at Tampa, Fla. (Sun Dome)

#	Player	Total		3-Ptr	Rebounds			PF	TP	A	TO	Blk	Stl	Min
		FG-FGA	FG-FGA		FT-FTA	Off	Def							
10	HUSSEIN, Hassan	r	5-8	0-0	3-4	1	2	3	1	13	0	1	0	29
22	DIENG, Elhadji	c	0-3	0-0	0-2	2	5	7	4	0	0	2	0	17
03	JACOB, Trejon	g	1-10	0-3	2-2	0	4	4	2	4	2	0	0	26
04	BEARD JR., Brian	g	10-15	3-5	5-8	0	5	5	2	28	6	4	0	36
05	LOCKETT, Eric	g	8-11	1-1	1-4	3	8	11	1	18	4	2	3	38
02	VEIRA, Cordell	g	0-1	0-0	0-0	0	2	2	0	0	1	0	1	4
20	NUNEZ JR., Willy	g	0-9	0-4	2-2	0	2	2	0	2	0	1	0	25
23	WHITAKER, Ronald	g	0-0	0-0	0-0	0	0	0	0	0	0	0	0	1
31	DOUGLAS, Michael	g	0-0	0-0	0-0	0	1	1	2	0	0	0	0	3
32	HARVEY, Jay	g	0-2	0-0	0-0	1	2	4	0	0	2	0	0	17
34	OSAGHAE, Osasumwen	g	0-0	0-0	0-0	0	0	0	1	0	0	1	1	0
Team						2		1		3				
Totals		24-59		4-13		13-22		9		31		40		17 65 13 11 7 9 200

FG % 1st Half: 11-33 33.3% 2nd half: 13-26 50.0% Game: 24-59 40.7%
3FG % 1st Half: 1-7 14.3% 2nd half: 3-6 50.0% Game: 4-13 30.8%
FT % 1st Half: 1-4 25.0% 2nd half: 12-18 66.7% Game: 13-22 59.1%

USF 53 • 4-6

#	Player	Total		3-Ptr	Rebounds			PF	TP	A	TO	Blk	Stl	Min
		FG-FGA	FG-FGA		FT-FTA	Off	Def							
21	DA SILVA, Tullio	r	3-11	0-0	0-1	5	12	17	2	6	2	3	0	27
41	SCEKIC, Nikola	c	2-4	0-0	0-1	0	2	2	1	4	0	1	0	11
00	JIGGETTS, Stephan	g	3-14	3-7	1-2	0	1	1	4	10	2	1	0	31
02	SAMUEL, Terrence	g	3-6	0-1	3-4	2	7	9	2	9	4	5	0	32
04	BANKS, Payton	g	0-8	0-5	5-5	0	1	1	5	5	1	7	0	34
01	MANDERSON, Isaiah	g	6-8	0-0	0-1	1	3	4	1	12	3	1	0	22
05	MARTIN, Malik	g	1-3	0-0	0-0	1	3	4	0	2	0	0	4	20
13	BROWN, Justin	g	2-6	1-3	0-0	3	0	3	1	5	0	0	0	22
14	BEARD, Henry	g	0-0	0-0	0-0	0	0	0	0	0	0	0	0	1
Team						1		3		4				
Totals		20-60		4-16		9-14		13		32		45		16 53 12 18 5 4 200

FG % 1st Half: 10-31 32.3% 2nd half: 10-29 34.5% Game: 20-60 33.3%
3FG % 1st Half: 1-5 20.0% 2nd half: 3-11 27.3% Game: 4-16 25.0%
FT % 1st Half: 4-7 57.1% 2nd half: 5-7 71.4% Game: 9-14 64.3%

Officials: John Higgins, Rick Randall, Ron Groover
Technical fouls: FIU-None. USF-None.
Attendance: 2040

Score by periods	1st	2nd	Total
FIU	24	41	65
USF	25	28	53

Last FG - FIU 2nd-00:13, USF 2nd-01:02.
Largest lead - FIU by 13 2nd-14:15, USF by 4 1st-13:26.
FIU led for 26:12. USF led for 09:37. Game was tied for 04:11.

Score tied - 3 times.
Lead changed - 8 times.



GAME 11

JAMES MADISON
FIU

DECEMBER 16, 2017

76
67

Barry University Health & Sports Center (620)
Miami Shores, Fla.

Official Basketball Box Score -- Game Totals -- Final Statistics
JMU vs FIU
12-16-17 7:30 p.m. at Barry University, Miami Shores, Fla.

JMU 76 • 4-8

#	Player	Total		3-Ptr	Rebounds			PF	TP	A	TO	Blk	Stl	Min
		FG-FGA	FG-FGA		FT-FTA	Off	Def							
03	Mosley, Stuckey	-	7-14	4-6	10-10	0	3	3	3	28	0	2	0	34
04	McLean, Joey	-	2-6	1-2	4-4	0	0	0	3	9	0	2	0	24
05	Banks, Darius	-	7-10	1-3	1-2	1	3	4	3	16	0	2	0	35
11	Jacobs, Zach	-	2-4	1-1	0-0	2	3	5	0	5	1	0	0	9
23	Snowden, Ramone	-	2-6	1-1	0-1	2	4	6	2	5	7	3	0	35
01	Lewis, Matt	-	2-4	0-2	4-4	0	3	3	2	8	4	1	0	27
10	Jones, Greg	-	0-1	0-1	0-0	0	0	0	1	0	0	1	0	4
12	Phillips, DeVelle	-	0-4	0-0	2-4	1	4	7	4	21	1	4	1	18
21	Smith, Cameron	-	1-1	0-0	1-2	0	1	1	2	3	0	1	0	12
24	Wilson, Dwight	-	0-1	0-0	0-0	0	2	2	0	0	0	1	0	2
Team						1		2		2				
Totals		23-51		8-16		22-27		7		26		33		20 76 13 16 4 10 200

FG % 1st Half: 13-32 40.6% 2nd half: 10-19 52.6% Game: 23-51 45.1%
3FG % 1st Half: 4-11 36.4% 2nd half: 4-5 80.0% Game: 8-16 50.0%
FT % 1st Half: 5-9 55.6% 2nd half: 17-18 94.4% Game: 22-27 81.5%

FIU 67 • 5-6

#	Player	Total		3-Ptr	Rebounds			PF	TP	A	TO	Blk	Stl	Min
		FG-FGA	FG-FGA		FT-FTA	Off	Def							
03	JACOB, Trejon	-	4-8	0-2	1-1	1	3	4	2	9	0	0	0	23
04	BEARD JR., Brian	-	3-10	0-5	4-7	0	5	5	4	10	7	6	0	29
05	LOCKETT, Eric	-	4-8	0-1	2-2	0	4	2	10	1	1	0	1	39
10	HUSSEIN, Hassan	-	7-10	0-0	3-5	3	4	7	3	17	0	3	2	31
22	DIENG, Elhadji	-	0-0	0-0	0-0	0	1	0	2	0	1	0	0	4
02	VEIRA, Cordell	-	0-1	0-1	1-2	2	2	4	1	1	3	1	0	10
20	NUNEZ JR., Willy	-	7-14	4-9	0-2	0	1	1	2	18	0	1	0	27
23	WHITAKER, Ronald	-	0-0	0-0	0-0	1	0	1	1	0	0	3	0	9
31	DOUGLAS, Michael	-	0-1	0-0	0-0	0	0	0	0	0	0	1	0	3
32	HARVEY, Jay	-	0-2	0-0	2-4	0	3	3	2	0	1	0	0	25
Team						2		4		1				
Totals		25-54		4-18		13-23		10		24		34		20 67 12 18 2 4 200

FG % 1st Half: 13-24 54.2% 2nd half: 12-30 40.0% Game: 25-54 46.3%
3FG % 1st Half: 0-3 0.0% 2nd half: 4-15 26.7% Game: 4-18 22.2%
FT % 1st Half: 3-9 33.3% 2nd half: 10-14 71.4% Game: 13-23 56.5%

Officials: Ed Crenshaw, Tyler Kumpf, Clyde Owens
Technical fouls: JMU-None. FIU-None.
Attendance: 620

Score by periods	1st	2nd	Total
JMU	35	41	76
FIU	29	38	67

Last FG - JMU 2nd-01:06, FIU 2nd-00:14.
Largest lead - JMU by 11 1st-02:01, FIU by 5 2nd-13:18.
JMU led for 28:55. FIU led for 07:47. Game was tied for 03:18.

Score tied - 6 times.
Lead changed - 8 times.



GAME 10

FIU
NORTH FLORIDA

DECEMBER 13, 2017

85
87

UNF Arena (1,479)
Jacksonville, Fla.

Official Basketball Box Score -- Game Totals -- Final Statistics
FIU vs North Florida
12-13-17 7:00 PM at Jacksonville, Fla. | UNF Arena

FIU 85 • 5-5

#	Player	Total		3-Ptr	Rebounds			PF	TP	A	TO	Blk	Stl	Min
		FG-FGA	FG-FGA		FT-FTA	Off	Def							
10	HUSSEIN, Hassan	r	8-12	0-0	2-2	3	3	6	3	18	2	3	1	3
22	DIENG, Elhadji	c	1-3	0-0	0-0	1	1	2	0	2	0	0	0	3
03	JACOB, Trejon	g	6-11	1-4	1-2	1	4	5	1	14	1	1	0	1
04	BEARD JR., Brian	g	6-12	1-3	3-4	0	4	4	4	16	1	1	0	4
05	LOCKETT, Eric	g	5-12	0-1	1-2	2	2	4	2	11	6	1	0	1
01	BANKS, Isaiah	g	0-0	0-0	0-0	0	0	0	0	0	0	0	0	0
02	VEIRA, Cordell	g	0-2	0-1	0-0	0	0	0	0	1	0	0	0	4
20	NUNEZ JR., Willy	g	6-15	1-7	3-5	2	3	5	3	16	1	1	0	32
23	WHITAKER, Ronald	g	3-5	0-0	0-0	1	3	4	4	6	0	0	0	1
31	DOUGLAS, Michael	g	1-2	0-0	0-2	1	0	1	1	2	0	0	0	8
32	HARVEY, Jay	g	0-1	0-0	0-0	1	0	1	0	0	0	0	0	2
Team						0		4						
Totals		36-75		3-16		10-17		12		24		36		19 85 11 7 1 10 200

FG % 1st Half: 17-39 43.6% 2nd half: 19-36 52.8% Game: 36-75 48.0%
3FG % 1st Half: 3-11 27.3% 2nd half: 0-5 0.0% Game: 3-16 18.8%
FT % 1st Half: 3-7 42.9% 2nd half: 7-10 70.0% Game: 10-17 58.8%

North Florida 87 • 5-7

#	Player	Total		3-Ptr	Rebounds			PF	TP	A	TO	Blk
---	--------	-------	--	-------	----------	--	--	----	----	---	----	-----

BOX SCORES



GAME 13	DECEMBER 22, 2017
HARTFORD	79
FIU	72
Ocean Bank Convocation Center (497)	
Miami, Fla.	

Official Basketball Box Score - Game Totals - Final Statistics

Hartford vs FIU
12/22/17 7:00 p.m. at Ocean Bank Convocation Center (Miami, FL)

Hartford 79 • 6-7

#	Player	Total			3-Ptr			Rebounds			PF			A TO Blk Stl			Min
		FG	FGA	FT	FG	FGA	FT	Off	Def	Tot	PF	TP	A	TO	Blk	Stl	
05	Carroll, John	7	10	0	0	3	5	2	8	10	2	17	6	4	1	0	35
12	Dunne, Jason	6	9	3	6	0	0	0	3	3	1	15	3	2	0	0	39
13	Lynch, J.R.	3	10	1	5	7	8	0	4	4	2	14	0	0	0	2	39
22	Weatherington, Travi	6	8	3	5	0	0	0	0	0	2	15	1	3	0	0	31
44	Attia, Hassan	4	5	0	0	0	0	2	3	5	4	8	0	0	1	0	14
04	Blagojevic, George	5	6	0	1	0	2	1	5	6	2	10	4	2	0	1	25
11	Ramirez, Andrew	0	0	0	0	0	0	0	0	0	0	0	0	1	0	0	2
15	Hobbs, Jack	0	2	0	2	0	0	0	1	1	0	0	1	1	0	0	11
20	Twyman, Max	0	0	0	0	0	0	0	0	0	1	0	0	1	0	0	4
Team		31-50			7-19			10-15			5 24 29			14 79 15 15 2 3			200
Totals		31-50			7-19			10-15			5 24 29			14 79 15 15 2 3			200

FG % 1st Half: 15-24 62.5% 2nd half: 16-26 61.5% Game: 31-50 62.0%
3FG % 1st Half: 3-8 37.5% 2nd half: 4-11 36.4% Game: 7-19 36.8%
FT % 1st Half: 1-2 50.0% 2nd half: 9-13 69.2% Game: 10-15 66.7%

FIU 72 • 6-7

#	Player	Total			3-Ptr			Rebounds			PF			A TO Blk Stl			Min
		FG	FGA	FT	FG	FGA	FT	Off	Def	Tot	PF	TP	A	TO	Blk	Stl	
03	JACOB, Trejon	7	17	4	8	2	2	2	0	2	0	20	0	1	0	0	35
04	BEARD JR., Brian	6	15	1	4	4	4	0	1	1	3	17	4	3	0	6	38
05	LOCKETT, Eric	7	9	1	2	1	3	1	5	6	5	16	6	4	0	2	40
10	HUSSEIN, Hassan	2	8	0	0	2	4	2	5	7	4	6	0	1	0	0	29
22	DIENG, Elhadji	0	1	0	0	2	1	1	1	2	1	0	0	0	0	0	5
01	BANKS, Isalah	1	1	1	1	0	0	0	0	0	1	3	1	0	0	0	11
02	VEIRA, Cordell	0	0	0	0	0	0	0	0	0	0	0	0	0	0	0	2
23	WHITAKER, Ronald	2	4	0	1	0	0	1	4	5	2	4	0	1	1	0	15
31	DOUGLAS, Michael	0	1	0	1	0	0	0	1	1	1	0	0	1	0	0	11
32	HARVEY, Jay	0	0	0	0	0	0	0	0	0	0	0	0	1	0	1	5
34	OSAGHAE, Osasumwen	2	2	0	0	2	2	2	0	2	1	6	0	0	0	0	9
Team		27-58			7-17			11-17			11 17 28			18 72 11 12 1 9			200
Totals		27-58			7-17			11-17			11 17 28			18 72 11 12 1 9			200

FG % 1st Half: 13-27 48.1% 2nd half: 14-31 45.2% Game: 27-58 46.6%
3FG % 1st Half: 4-9 44.4% 2nd half: 3-8 37.5% Game: 7-17 41.2%
FT % 1st Half: 4-9 44.4% 2nd half: 7-8 87.5% Game: 11-17 64.7%

Officials: James Hicks, Andrew Walton, Duke Edsall
Technical fouls: Hartford-None. FIU-None.
Attendance: 497

Score by periods	1st	2nd	Total
Hartford	34	45	79
FIU	34	38	72

Last FG - HARTFORD 2nd-01:35. FIU 2nd-00:36.
Largest lead - HARTFORD by 13 2nd-05:05. FIU by 6 1st-04:22.
HARTFORD led for 20:45. FIU led for 15:36. Game was tied for 03:39.

Score tied - 6 times.
Lead changed - 10 times.



GAME 14	DECEMBER 30, 2018
FLORIDA ATLANTIC	57
FIU	58
Ocean Bank Convocation Center (589)	
Miami, Fla.	

Official Basketball Box Score - Game Totals - Final Statistics

Florida Atlantic vs FIU
12-30-17 7 p.m. at Ocean Bank Convocation Center, Miami, FL

Florida Atlantic 57 • 6-7, 0-1 C-USA

#	Player	Total			3-Ptr			Rebounds			PF			A TO Blk Stl			Min
		FG	FGA	FT	FG	FGA	FT	Off	Def	Tot	PF	TP	A	TO	Blk	Stl	
03	Adger, Anthony	3	6	0	1	2	3	0	1	1	4	8	5	3	0	2	29
05	Pfister, William	2	6	0	0	0	0	4	12	16	3	4	1	0	0	0	32
14	Troutman, Gerdarius	4	11	3	9	1	2	0	2	2	0	12	0	1	0	0	32
15	Ingram, Jaielyn	5	15	1	2	1	1	1	4	5	3	12	3	7	3	0	38
33	Delph, Ronald	3	8	0	0	1	1	0	4	4	4	7	1	1	2	0	14
01	Perry, Je'Quan	0	1	0	1	0	0	0	4	4	0	0	0	1	0	0	8
02	Massey, Justin	4	15	1	7	3	4	1	5	6	2	12	1	1	0	0	33
10	Brown, Devorious	1	3	0	0	0	0	1	0	1	1	2	0	0	0	0	11
32	Smith, Amir	0	0	0	0	0	0	0	0	0	0	0	0	0	0	0	3
Team		22-65			5-20			8-11			9 34 43			17 57 11 14 5 2			200
Totals		22-65			5-20			8-11			9 34 43			17 57 11 14 5 2			200

FG % 1st Half: 9-32 28.1% 2nd half: 13-33 39.4% Game: 22-65 33.8%
3FG % 1st Half: 1-8 12.5% 2nd half: 4-12 33.3% Game: 5-20 25.0%
FT % 1st Half: 6-7 85.7% 2nd half: 2-4 50.0% Game: 8-11 72.7%

FIU 58 • 7-7, 1-0 C-USA

#	Player	Total			3-Ptr			Rebounds			PF			A TO Blk Stl			Min
		FG	FGA	FT	FG	FGA	FT	Off	Def	Tot	PF	TP	A	TO	Blk	Stl	
03	JACOB, Trejon	6	11	2	4	3	4	0	5	5	3	17	1	0	0	1	38
04	BEARD JR., Brian	5	16	1	3	5	7	1	3	4	1	16	8	3	0	6	37
05	LOCKETT, Eric	1	10	0	1	1	2	1	5	6	2	3	3	7	0	1	35
10	HUSSEIN, Hassan	1	5	0	0	0	1	2	3	5	2	2	0	1	0	0	8
22	DIENG, Elhadji	2	5	0	0	0	1	3	5	8	3	4	0	0	1	1	18
01	BANKS, Isalah	0	3	0	1	0	0	1	1	2	0	0	0	0	0	0	5
02	VEIRA, Cordell	0	0	0	0	0	0	0	1	1	0	0	0	1	0	0	5
31	DOUGLAS, Michael	3	6	1	2	2	2	0	5	5	0	9	0	0	0	1	32
32	HARVEY, Jay	2	4	0	0	0	0	1	2	3	1	4	0	0	0	0	12
34	OSAGHAE, Osasumwen	0	1	0	0	3	4	2	4	6	3	3	0	1	1	0	10
Team		20-61			4-11			14-20			11 35 46			15 58 12 13 2 10			200
Totals		20-61			4-11			14-20			11 35 46			15 58 12 13 2 10			200

FG % 1st Half: 10-28 35.7% 2nd half: 10-33 30.3% Game: 20-61 32.8%
3FG % 1st Half: 2-6 33.3% 2nd half: 2-5 40.0% Game: 4-11 36.4%
FT % 1st Half: 7-10 70.0% 2nd half: 7-10 70.0% Game: 14-20 70.0%

Officials: Zelton Steed, Jose Carrion, Chance Moore
Technical fouls: Florida Atlantic-None. FIU-None.

Attendance: 589

Score by periods	1st	2nd	Total
Florida Atlantic	25	32	57
FIU	29	29	58

Last FG - FAU 2nd-01:17. FIU 2nd-02:30.
Largest lead - FAU by 3 2nd-05:48. FIU by 9 2nd-16:15.
FAU led for 07:02. FIU led for 29:05. Game was tied for 03:53.

Score tied - 7 times.
Lead changed - 9 times.

GAME 15	JANUARY 4, 2018
MIDDLE TENNESSEE	7 P.M.
FIU	
Ocean Bank Convocation Center	
Miami, Fla.	

GAME 16	JANUARY 6, 2018
UAB	7 P.M.
FIU	
Ocean Bank Convocation Center	
Miami, Fla.	



2017-18 FIU Basketball
FIU Combined Team Statistics (as of Dec 30, 2017)
All games



RECORD:	OVERALL	HOME	AWAY	NEUTRAL
ALL GAMES	7-7	5-4	1-2	1-1
CONFERENCE	1-0	1-0	0-0	0-0
NON-CONFERENCE	6-7	4-4	1-2	1-1

#	Player	gp-gs	min	avg	Total		3-Point		F-Throw		Rebounds				pf	dq	a	to	blk	stl	pts	avg
					fg-fga	fg%	3fg-fga	3fg%	ft-fa	ft%	off	def	tot	avg								
03	JACOB, Trejon	14-12	448	32.0	84-172	.488	32-80	.400	31-49	.633	7	52	59	4.2	21	0	9	16	3	15	231	16.5
04	BEARD JR., Brian	13-13	443	34.1	64-162	.395	12-57	.211	58-93	.624	4	43	47	3.6	38	1	62	43	0	46	198	15.2
05	LOCKETT, Eric	14-14	516	36.9	82-165	.497	11-24	.458	33-47	.702	15	75	90	6.4	31	1	50	28	10	23	208	14.9
20	NUNEZ JR., Willy	6-0	160	26.7	28-72	.389	15-43	.349	5-14	.357	5	9	14	2.3	10	0	5	5	1	3	76	12.7
00	STAMPS, Josh	2-2	61	30.5	7-23	.304	7-19	.368	3-4	.750	4	5	9	4.5	1	0	4	5	0	0	24	12.0
10	HUSSEIN, Hassan	14-14	313	22.4	39-86	.453	0-4	.000	20-27	.741	16	42	58	4.1	38	0	6	18	8	6	98	7.0
31	DOUGLAS, Michael	13-0	194	14.9	11-38	.289	4-19	.211	17-29	.586	6	25	31	2.4	17	0	0	6	1	9	43	3.3
01	BANKS, Isaiah	12-0	110	9.2	15-29	.517	5-13	.385	1-4	.250	6	10	16	1.3	10	0	5	2	2	4	36	3.0
23	WHITAKER, Ronald	12-0	103	8.6	13-25	.520	1-5	.200	1-2	.500	8	11	19	1.6	18	0	3	7	3	3	28	2.3
02	VEIRA, Cordell	14-1	140	10.0	8-28	.286	5-14	.357	5-12	.417	3	19	22	1.6	12	0	19	8	2	4	26	1.9
34	OSAGHAE, Osasumw	9-0	66	7.3	4-6	.667	0-0	.000	7-10	.700	6	14	20	2.2	13	0	0	3	7	1	15	1.7
22	DIENG, Elhadji	13-12	131	10.1	8-20	.400	0-0	.000	2-12	.167	14	20	34	2.6	24	0	1	2	7	2	18	1.4
32	HARVEY, Jay	13-2	207	15.9	5-15	.333	0-0	.000	3-9	.333	10	18	28	2.2	26	1	1	9	2	3	13	1.0
21	CHRISTENSEN, Kasp	3-0	5	1.7	0-1	.000	0-1	.000	0-0	.000	0	0	0	0.0	1	0	0	0	1	0	0	0.0
Team											24	31	55				7					
Total.....		14	2897		368-842	.437	92-279	.330	186-312	.596	128	374	502	35.9	260	3	165	159	47	119	1014	72.4
Opponents.....		14	2905		347-816	.425	111-318	.349	177-267	.663	138	425	563	40.2	254	-	191	227	45	63	982	70.1

TEAM STATISTICS	FIU	OPP
SCORING	1014	982
Points per game	72.4	70.1
Scoring margin	+2.3	-
FIELD GOALS-ATT	368-842	347-816
Field goal pct	.437	.425
3 POINT FG-ATT	92-279	111-318
3-point FG pct	.330	.349
3-pt FG made per game	6.6	7.9
FREE THROWS-ATT	186-312	177-267
Free throw pct	.596	.663
F-Throws made per game	13.3	12.6
REBOUNDS	502	563
Rebounds per game	35.9	40.2
Rebounding margin	-4.4	-
ASSISTS	165	191
Assists per game	11.8	13.6
TURNOVERS	159	227
Turnovers per game	11.4	16.2
Turnover margin	+4.9	-
Assist/turnover ratio	1.0	0.8
STEALS	119	63
Steals per game	8.5	4.5
BLOCKS	47	45
Blocks per game	3.4	3.2
ATTENDANCE	6222	5845
Home games-Avg/Game	9-691	3-1611
Neutral site-Avg/Game	-	2-506

Date	Opponent		Score	Att.
11-10-17	FLORIDA MEMORIAL	W	70-47	731
11-12-17	STETSON	Lo	64-70	605
\$ 11-17-17	vs Elon	Lo3	87-95	0
\$ 11-18-17	at Milwaukee	L	51-66	1313
\$ 11-19-17	vs Concordia-St. Paul	W	77-67	1013
11-27-17	SOUTH CAROLINA	L	61-78	1335
11-29-17	FLORIDA NATIONAL	W	79-61	683
12-02-17	SOUTH ALABAMA	W	87-58	653
12-11-17	at USF	W	65-53	2040
12-13-17	at North Florida	L	85-87	1479
12-16-17	JMU	L	67-76	620
12-19-17	FGCU	W	91-88	509
12-22-17	HARTFORD	L	72-79	497
* 12-30-17	FLORIDA ATLANTIC	W	58-57	589

\$ Black & Gold Shootout, Milwaukee, Wisconsin
* Conference USA Game

Score by Periods	1st	2nd	OT	OT2	OT3	Totals
FIU	498	487	17	4	8	1014
Opponents	465	474	23	4	16	982



2017-18 FIU Basketball
FIU Combined Team Statistics (as of Dec 30, 2017)
Conference games only



RECORD:	OVERALL	HOME	AWAY	NEUTRAL
ALL GAMES	1-0	1-0	0-0	0-0
CONFERENCE	1-0	1-0	0-0	0-0
NON-CONFERENCE	0-0	0-0	0-0	0-0

##	Player	gp-gs	min	avg	Total		3-Point		F-Throw		Rebounds				pf	dq	a	to	blk	stl	pts	avg
					fg-fga	fg%	3fg-fga	3fg%	ft-fa	ft%	off	def	tot	avg								
03	JACOB, Trejon	1-1	38	38.0	6-11	.545	2-4	.500	3-4	.750	0	5	5	5.0	3	0	1	0	0	1	17	17.0
04	BEARD JR., Brian	1-1	37	37.0	5-16	.313	1-3	.333	5-7	.714	1	3	4	4.0	1	0	8	3	0	6	16	16.0
31	DOUGLAS, Michael	1-0	32	32.0	3-6	.500	1-2	.500	2-2	1.000	0	5	5	5.0	0	0	0	0	0	1	9	9.0
32	HARVEY, Jay	1-0	12	12.0	2-4	.500	0-0	.000	0-0	.000	1	2	3	3.0	1	0	0	0	0	0	4	4.0
22	DIENG, Elhadji	1-1	18	18.0	2-5	.400	0-0	.000	0-1	.000	3	5	8	8.0	3	0	0	0	1	1	4	4.0
05	LOCKETT, Eric	1-1	35	35.0	1-10	.100	0-1	.000	1-2	.500	1	5	6	6.0	2	0	3	7	0	1	3	3.0
34	OSAGHAE, Osasumw	1-0	10	10.0	0-1	.000	0-0	.000	3-4	.750	2	4	6	6.0	3	0	0	1	1	0	3	3.0
10	HUSSEIN, Hassan	1-1	8	8.0	1-5	.200	0-0	.000	0-0	.000	1	2	3	3.0	2	0	0	1	0	0	2	2.0
02	VEIRA, Cordell	1-0	5	5.0	0-0	.000	0-0	.000	0-0	.000	0	1	1	1.0	0	0	0	1	0	0	0	0.0
01	BANKS, Isaiah	1-0	5	5.0	0-3	.000	0-1	.000	0-0	.000	1	1	2	2.0	0	0	0	0	0	0	0	0.0
Team											1	2	3									
Total.....		1	200		20-61	.328	4-11	.364	14-20	.700	11	35	46	46.0	15	0	12	13	2	10	58	58.0
Opponents.....		1	200		22-65	.338	5-20	.250	8-11	.727	9	34	43	43.0	17	-	11	14	5	2	57	57.0

TEAM STATISTICS	FIU	OPP
SCORING	58	57
Points per game	58.0	57.0
Scoring margin	+1.0	-
FIELD GOALS-ATT	20-61	22-65
Field goal pct	.328	.338
3 POINT FG-ATT	4-11	5-20
3-point FG pct	.364	.250
3-pt FG made per game	4.0	5.0
FREE THROWS-ATT	14-20	8-11
Free throw pct	.700	.727
F-Throws made per game	14.0	8.0
REBOUNDS	46	43
Rebounds per game	46.0	43.0
Rebounding margin	+3.0	-
ASSISTS	12	11
Assists per game	12.0	11.0
TURNOVERS	13	14
Turnovers per game	13.0	14.0
Turnover margin	+1.0	-
Assist/turnover ratio	0.9	0.8
STEALS	10	2
Steals per game	10.0	2.0
BLOCKS	2	5
Blocks per game	2.0	5.0
ATTENDANCE	589	0
Home games-Avg/Game	1-589	0-0
Neutral site-Avg/Game	-	0-0

Date	Opponent	Score	Att.
* 12-30-17	FLORIDA ATLANTIC	w 58-57	589

\$ Black & Gold Shootout, Milwaukee, Wisconsin
* Conference USA Game

Score by Periods	1st	2nd	Totals
FIU	29	29	58
Opponents	25	32	57



2017-18 FIU Basketball
FIU Combined Team Statistics (as of Dec 30, 2017)
Non-conference games



RECORD:	OVERALL	HOME	AWAY	NEUTRAL
ALL GAMES	6-7	4-4	1-2	1-1
CONFERENCE	0-0	0-0	0-0	0-0
NON-CONFERENCE	6-7	4-4	1-2	1-1

#	Player	gp-gs	min	avg	Total		3-Point		F-Throw		Rebounds						a	to	blk	stl	pts	avg
					fg-fga	fg%	3fg-fga	3fg%	ft-fa	ft%	off	def	tot	avg	pf	dq						
03	JACOB, Trejon	13-11	410	31.5	78-161	.484	30-76	.395	28-45	.622	7	47	54	4.2	18	0	8	16	3	14	214	16.5
05	LOCKETT, Eric	13-13	481	37.0	81-155	.523	11-23	.478	32-45	.711	14	70	84	6.5	29	1	47	21	10	22	205	15.8
04	BEARD JR., Brian	12-12	406	33.8	59-146	.404	11-54	.204	53-86	.616	3	40	43	3.6	37	1	54	40	0	40	182	15.2
20	NUNEZ JR., Willy	6-0	160	26.7	28-72	.389	15-43	.349	5-14	.357	5	9	14	2.3	10	0	5	5	1	3	76	12.7
00	STAMPS, Josh	2-2	61	30.5	7-23	.304	7-19	.368	3-4	.750	4	5	9	4.5	1	0	4	5	0	0	24	12.0
10	HUSSEIN, Hassan	13-13	305	23.5	38-81	.469	0-4	.000	20-27	.741	15	40	55	4.2	36	0	6	17	8	6	96	7.4
01	BANKS, Isaiah	11-0	105	9.5	15-26	.577	5-12	.417	1-4	.250	5	9	14	1.3	10	0	5	2	2	4	36	3.3
31	DOUGLAS, Michael	12-0	162	13.5	8-32	.250	3-17	.176	15-27	.556	6	20	26	2.2	17	0	0	6	1	8	34	2.8
23	WHITAKER, Ronald	12-0	103	8.6	13-25	.520	1-5	.200	1-2	.500	8	11	19	1.6	18	0	3	7	3	3	28	2.3
02	VEIRA, Cordell	13-1	135	10.4	8-28	.286	5-14	.357	5-12	.417	3	18	21	1.6	12	0	19	7	2	4	26	2.0
34	OSAGHAE, Osasumw	8-0	56	7.0	4-5	.800	0-0	.000	4-6	.667	4	10	14	1.8	10	0	0	2	6	1	12	1.5
22	DIENG, Elhadji	12-11	113	9.4	6-15	.400	0-0	.000	2-11	.182	11	15	26	2.2	21	0	1	2	6	1	14	1.2
32	HARVEY, Jay	12-2	195	16.3	3-11	.273	0-0	.000	3-9	.333	9	16	25	2.1	25	1	1	9	2	3	9	0.8
21	CHRISTENSEN, Kasp	3-0	5	1.7	0-1	.000	0-1	.000	0-0	.000	0	0	0	0.0	1	0	0	0	1	0	0	0.0
Team											23	29	52					7				
Total.....		13	2697		348-781	.446	88-268	.328	172-292	.589	117	339	456	35.1	245	3	153	146	45	109	956	73.5
Opponents.....		13	2705		325-751	.433	106-298	.356	169-256	.660	129	391	520	40.0	237	-	180	213	40	61	925	71.2

TEAM STATISTICS	FIU	OPP
SCORING	956	925
Points per game	73.5	71.2
Scoring margin	+2.4	-
FIELD GOALS-ATT	348-781	325-751
Field goal pct	.446	.433
3 POINT FG-ATT	88-268	106-298
3-point FG pct	.328	.356
3-pt FG made per game	6.8	8.2
FREE THROWS-ATT	172-292	169-256
Free throw pct	.589	.660
F-Throws made per game	13.2	13.0
REBOUNDS	456	520
Rebounds per game	35.1	40.0
Rebounding margin	-4.9	-
ASSISTS	153	180
Assists per game	11.8	13.8
TURNOVERS	146	213
Turnovers per game	11.2	16.4
Turnover margin	+5.2	-
Assist/turnover ratio	1.0	0.8
STEALS	109	61
Steals per game	8.4	4.7
BLOCKS	45	40
Blocks per game	3.5	3.1
ATTENDANCE	5633	5845
Home games-Avg/Game	8-704	3-1611
Neutral site-Avg/Game	-	2-506

Date	Opponent		Score	Att.
11-10-17	FLORIDA MEMORIAL	W	70-47	731
11-12-17	STETSON	Lo	64-70	605
\$ 11-17-17	vs Elon	Lo3	87-95	0
\$ 11-18-17	at Milwaukee	L	51-66	1313
\$ 11-19-17	vs Concordia-St. Paul	W	77-67	1013
11-27-17	SOUTH CAROLINA	L	61-78	1335
11-29-17	FLORIDA NATIONAL	W	79-61	683
12-02-17	SOUTH ALABAMA	W	87-58	653
12-11-17	at USF	W	65-53	2040
12-13-17	at North Florida	L	85-87	1479
12-16-17	JMU	L	67-76	620
12-19-17	FGCU	W	91-88	509
12-22-17	HARTFORD	L	72-79	497

\$ Black & Gold Shootout, Milwaukee, Wisconsin

* Conference USA Game

Score by Periods	1st	2nd	OT	OT2	OT3	Totals
FIU	469	458	17	4	8	956
Opponents	440	442	23	4	16	925



2017-18 FIU Basketball
FIU Combined Team Statistics (as of Dec 30, 2017)
Home games



RECORD:	OVERALL	HOME	AWAY	NEUTRAL
ALL GAMES	5-4	5-4	0-0	0-0
CONFERENCE	1-0	1-0	0-0	0-0
NON-CONFERENCE	4-4	4-4	0-0	0-0

#	Player	gp-gs	min	avg	Total		3-Point		F-Throw		Rebounds				pf	dq	a	to	blk	stl	pts	avg
					fg-fga	fg%	3fg-fga	3fg%	ft-fa	ft%	off	def	tot	avg								
03	JACOB, Trejon	9-8	289	32.1	62-120	.517	26-57	.456	19-33	.576	5	32	37	4.1	13	0	3	12	1	9	169	18.8
00	STAMPS, Josh	1-1	22	22.0	4-10	.400	4-8	.500	3-4	.750	2	2	4	4.0	0	0	1	3	0	0	15	15.0
20	NUNEZ JR., Willy	4-0	103	25.8	22-48	.458	14-32	.438	0-7	.000	3	4	7	1.8	7	0	4	3	1	3	58	14.5
05	LOCKETT, Eric	9-9	323	35.9	48-94	.511	5-11	.455	25-33	.758	7	45	52	5.8	22	1	31	17	5	19	126	14.0
04	BEARD JR., Brian	9-9	293	32.6	39-103	.379	6-35	.171	41-62	.661	4	25	29	3.2	28	1	49	31	0	30	125	13.9
10	HUSSEIN, Hassan	9-9	179	19.9	20-52	.385	0-3	.000	14-19	.737	10	26	36	4.0	24	0	1	10	5	2	54	6.0
31	DOUGLAS, Michael	8-0	126	15.8	5-20	.250	3-11	.273	10-17	.588	2	19	21	2.6	9	0	0	5	1	5	23	2.9
34	OSAGHAE, Osasumw	7-0	59	8.4	4-6	.667	0-0	.000	7-10	.700	5	13	18	2.6	12	0	0	2	6	1	15	2.1
01	BANKS, Isaiah	8-0	63	7.9	8-15	.533	1-5	.200	0-2	.000	3	5	8	1.0	7	0	4	2	2	3	17	2.1
22	DIENG, Elhadji	8-7	88	11.0	6-13	.462	0-0	.000	2-10	.200	11	12	23	2.9	14	0	1	2	4	2	14	1.8
23	WHITAKER, Ronald	8-0	59	7.4	5-12	.417	0-3	.000	1-2	.500	4	6	10	1.3	13	0	3	7	2	2	11	1.4
32	HARVEY, Jay	8-2	137	17.1	4-10	.400	0-0	.000	3-8	.375	6	11	17	2.1	16	1	1	5	1	1	11	1.4
02	VEIRA, Cordell	9-0	76	8.4	3-11	.273	0-4	.000	5-10	.500	3	10	13	1.4	8	0	10	6	0	4	11	1.2
21	CHRISTENSEN, Kasp	3-0	5	1.7	0-1	.000	0-1	.000	0-0	.000	0	0	0	0.0	1	0	0	0	1	0	0	0.0
Team											18	21	39					7				
Total.....		9	1822		230-515	.447	59-170	.347	130-217	.599	83	231	314	34.9	174	3	108	112	29	81	649	72.1
Opponents.....		9	1830		218-515	.423	68-202	.337	110-177	.621	96	258	354	39.3	175	-	122	153	32	44	614	68.2

TEAM STATISTICS	FIU	OPP
SCORING	649	614
Points per game	72.1	68.2
Scoring margin	+3.9	-
FIELD GOALS-ATT	230-515	218-515
Field goal pct	.447	.423
3 POINT FG-ATT	59-170	68-202
3-point FG pct	.347	.337
3-pt FG made per game	6.6	7.6
FREE THROWS-ATT	130-217	110-177
Free throw pct	.599	.621
F-Throws made per game	14.4	12.2
REBOUNDS	314	354
Rebounds per game	34.9	39.3
Rebounding margin	-4.4	-
ASSISTS	108	122
Assists per game	12.0	13.6
TURNOVERS	112	153
Turnovers per game	12.4	17.0
Turnover margin	+4.6	-
Assist/turnover ratio	1.0	0.8
STEALS	81	44
Steals per game	9.0	4.9
BLOCKS	29	32
Blocks per game	3.2	3.6
ATTENDANCE	6222	0
Home games-Avg/Game	9-691	0-0
Neutral site-Avg/Game	-	0-0

Date	Opponent		Score	Att.
11-10-17	FLORIDA MEMORIAL	W	70-47	731
11-12-17	STETSON	Lot	64-70	605
11-27-17	SOUTH CAROLINA	L	61-78	1335
11-29-17	FLORIDA NATIONAL	W	79-61	683
12-02-17	SOUTH ALABAMA	W	87-58	653
12-16-17	JMU	L	67-76	620
12-19-17	FGCU	W	91-88	509
12-22-17	HARTFORD	L	72-79	497
* 12-30-17	FLORIDA ATLANTIC	W	58-57	589

\$ Black & Gold Shootout, Milwaukee, Wisconsin

* Conference USA Game

Score by Periods	1st	2nd	OT	Totals
FIU	325	316	8	649
Opponents	296	304	14	614



2017-18 FIU Basketball
FIU Combined Team Statistics (as of Dec 30, 2017)
Away games



RECORD:	OVERALL	HOME	AWAY	NEUTRAL
ALL GAMES	1-2	0-0	1-2	0-0
CONFERENCE	0-0	0-0	0-0	0-0
NON-CONFERENCE	1-2	0-0	1-2	0-0

#	Player	gp-gs	min	avg	Total		3-Point		F-Throw		Rebounds				pf	dq	a	to	blk	stl	pts	avg
					fg-fga	fg%	3fg-fga	3fg%	ft-fta	ft%	off	def	tot	avg								
04	BEARD JR., Brian	3-3	103	34.3	20-41	.488	5-14	.357	12-19	.632	0	12	12	4.0	7	0	9	7	0	13	57	19.0
05	LOCKETT, Eric	3-3	111	37.0	22-38	.579	4-5	.800	4-8	.500	5	13	18	6.0	7	0	12	6	3	4	52	17.3
10	HUSSEIN, Hassan	3-3	68	22.7	13-23	.565	0-0	.000	5-6	.833	4	7	11	3.7	6	0	2	5	2	3	31	10.3
03	JACOB, Trejon	3-3	96	32.0	11-30	.367	2-10	.200	5-8	.625	1	12	13	4.3	4	0	4	2	2	4	29	9.7
20	NUNEZ JR., Willy	2-0	57	28.5	6-24	.250	1-11	.091	5-7	.714	2	5	7	3.5	3	0	1	2	0	0	18	9.0
23	WHITAKER, Ronald	3-0	31	10.3	4-8	.500	0-1	.000	0-0	.000	2	5	7	2.3	4	0	0	0	1	1	8	2.7
31	DOUGLAS, Michael	3-0	30	10.0	2-8	.250	0-3	.000	0-2	.000	3	1	4	1.3	6	0	0	1	0	0	4	1.3
22	DIENG, Elhadji	3-3	27	9.0	1-6	.167	0-0	.000	0-2	.000	3	8	11	3.7	6	0	0	0	2	0	2	0.7
02	VEIRA, Cordell	3-0	17	5.7	0-6	.000	0-4	.000	0-0	.000	0	4	4	1.3	2	0	3	0	1	0	0	0.0
32	HARVEY, Jay	3-0	42	14.0	0-3	.000	0-0	.000	0-0	.000	3	5	8	2.7	5	0	0	3	1	1	0	0.0
34	OSAGHAE, Osasumw	2-0	7	3.5	0-0	.000	0-0	.000	0-0	.000	1	1	2	1.0	1	0	0	1	1	0	0	0.0
01	BANKS, Isaiah	2-0	11	5.5	0-1	.000	0-0	.000	0-0	.000	0	0	0	0.0	0	0	0	0	0	0	0	0.0
Team											2	6	8									
Total.....		3	600		79-188	.420	12-48	.250	31-52	.596	26	79	105	35.0	51	0	31	27	13	26	201	67.0
Opponents.....		3	600		73-169	.432	24-63	.381	36-48	.750	26	95	121	40.3	43	-	39	49	9	12	206	68.7

TEAM STATISTICS	FIU	OPP
SCORING	201	206
Points per game	67.0	68.7
Scoring margin	-1.7	-
FIELD GOALS-ATT	79-188	73-169
Field goal pct	.420	.432
3 POINT FG-ATT	12-48	24-63
3-point FG pct	.250	.381
3-pt FG made per game	4.0	8.0
FREE THROWS-ATT	31-52	36-48
Free throw pct	.596	.750
F-Throws made per game	10.3	12.0
REBOUNDS	105	121
Rebounds per game	35.0	40.3
Rebounding margin	-5.3	-
ASSISTS	31	39
Assists per game	10.3	13.0
TURNOVERS	27	49
Turnovers per game	9.0	16.3
Turnover margin	+7.3	-
Assist/turnover ratio	1.1	0.8
STEALS	26	12
Steals per game	8.7	4.0
BLOCKS	13	9
Blocks per game	4.3	3.0
ATTENDANCE	0	4832
Home games-Avg/Game	0-0	3-1611
Neutral site-Avg/Game	-	0-0

Date	Opponent		Score	Att.
\$ 11-18-17	at Milwaukee	L	51-66	1313
12-11-17	at USF	W	65-53	2040
12-13-17	at North Florida	L	85-87	1479

\$ Black & Gold Shootout, Milwaukee, Wisconsin
* Conference USA Game

Score by Periods	1st	2nd	Totals
FIU	93	108	201
Opponents	103	103	206



2017-18 FIU Basketball
FIU Combined Team Statistics (as of Dec 30, 2017)
Neutral site games



RECORD:	OVERALL	HOME	AWAY	NEUTRAL
ALL GAMES	1-1	0-0	0-0	1-1
CONFERENCE	0-0	0-0	0-0	0-0
NON-CONFERENCE	1-1	0-0	0-0	1-1

#	Player	gp-gs	min	avg	Total		3-Point		F-Throw		Rebounds				pf	dq	a	to	blk	stl	pts	avg
					fg-fga	fg%	3fg-fga	3fg%	ft-fa	ft%	off	def	tot	avg								
03	JACOB, Trejon	2-1	63	31.5	11-22	.500	4-13	.308	7-8	.875	1	8	9	4.5	4	0	2	2	0	2	33	16.5
04	BEARD JR., Brian	1-1	47	47.0	5-18	.278	1-8	.125	5-12	.417	0	6	6	6.0	3	0	4	5	0	3	16	16.0
05	LOCKETT, Eric	2-2	82	41.0	12-33	.364	2-8	.250	4-6	.667	3	17	20	10.0	2	0	7	5	2	0	30	15.0
01	BANKS, Isaiah	2-0	36	18.0	7-13	.538	4-8	.500	1-2	.500	3	5	8	4.0	3	0	1	0	0	1	19	9.5
23	WHITAKER, Ronald	1-0	13	13.0	4-5	.800	1-1	1.000	0-0	.000	2	0	2	2.0	1	0	0	0	0	0	9	9.0
00	STAMPS, Josh	1-1	39	39.0	3-13	.231	3-11	.273	0-0	.000	2	3	5	5.0	1	0	3	2	0	0	9	9.0
31	DOUGLAS, Michael	2-0	38	19.0	4-10	.400	1-5	.200	7-10	.700	1	5	6	3.0	2	0	0	0	0	4	16	8.0
02	VEIRA, Cordell	2-1	47	23.5	5-11	.455	5-6	.833	0-2	.000	0	5	5	2.5	2	0	6	2	1	0	15	7.5
10	HUSSEIN, Hassan	2-2	66	33.0	6-11	.545	0-1	.000	1-2	.500	2	9	11	5.5	8	0	3	3	1	1	13	6.5
32	HARVEY, Jay	2-0	28	14.0	1-2	.500	0-0	.000	0-1	.000	1	2	3	1.5	5	0	0	1	0	1	2	1.0
22	DIENG, Elhadji	2-2	16	8.0	1-1	1.000	0-0	.000	0-0	.000	0	0	0	0.0	4	0	0	0	1	0	2	1.0
Team											4	4	8									
Total.....		2	475		59-139	.424	21-61	.344	25-43	.581	19	64	83	41.5	35	0	26	20	5	12	164	82.0
Opponents.....		2	475		56-132	.424	19-53	.358	31-42	.738	16	72	88	44.0	36	-	30	25	4	7	162	81.0

TEAM STATISTICS	FIU	OPP
SCORING	164	162
Points per game	82.0	81.0
Scoring margin	+1.0	-
FIELD GOALS-ATT	59-139	56-132
Field goal pct	.424	.424
3 POINT FG-ATT	21-61	19-53
3-point FG pct	.344	.358
3-pt FG made per game	10.5	9.5
FREE THROWS-ATT	25-43	31-42
Free throw pct	.581	.738
F-Throws made per game	12.5	15.5
REBOUNDS	83	88
Rebounds per game	41.5	44.0
Rebounding margin	-2.5	-
ASSISTS	26	30
Assists per game	13.0	15.0
TURNOVERS	20	25
Turnovers per game	10.0	12.5
Turnover margin	+2.5	-
Assist/turnover ratio	1.3	1.2
STEALS	12	7
Steals per game	6.0	3.5
BLOCKS	5	4
Blocks per game	2.5	2.0
ATTENDANCE	0	1013
Home games-Avg/Game	0-0	0-0
Neutral site-Avg/Game	-	2-506

Date	Opponent	Score	Att.
\$ 11-17-17	vs Elon	Lo3 87-95	0
\$ 11-19-17	vs Concordia-St. Paul	w 77-67	1013

\$ Black & Gold Shootout, Milwaukee, Wisconsin
* Conference USA Game

Score by Periods	1st	2nd	OT	OT2	OT3	Totals
FIU	80	63	9	4	8	164
Opponents	66	67	9	4	16	162



2017-18 FIU Basketball
FIU Combined Team Statistics (as of Dec 30, 2017)
Last five games



RECORD:	OVERALL	HOME	AWAY	NEUTRAL
ALL GAMES	2-3	2-2	0-1	0-0
CONFERENCE	1-0	1-0	0-0	0-0
NON-CONFERENCE	1-3	1-2	0-1	0-0

#	Player	gp-gs	min	avg	Total		3-Point		F-Throw		Rebounds								a	to	blk	stl	pts	avg
					fg-fga	fg%	3fg-fga	3fg%	ft-fa	ft%	off	def	tot	avg	pf	dq								
03	JACOB, Trejon	5-5	166	33.2	36-66	.545	14-29	.483	12-20	.600	4	14	18	3.6	9	0	2	6	0	5	98	19.6		
20	NUNEZ JR., Willy	2-0	59	29.5	13-29	.448	5-16	.313	3-7	.429	2	4	6	3.0	5	0	1	2	0	0	34	17.0		
04	BEARD JR., Brian	5-5	174	34.8	28-69	.406	3-18	.167	24-35	.686	2	18	20	4.0	16	0	27	15	0	23	83	16.6		
05	LOCKETT, Eric	5-5	190	38.0	19-46	.413	2-6	.333	11-15	.733	6	19	25	5.0	12	1	20	14	0	7	51	10.2		
10	HUSSEIN, Hassan	5-5	115	23.0	20-40	.500	0-1	.000	7-11	.636	9	17	26	5.2	16	0	2	9	3	3	47	9.4		
34	OSAGHAE, Osasumw	3-0	31	10.3	3-4	.750	0-0	.000	7-8	.875	4	6	10	3.3	7	0	0	1	2	1	13	4.3		
31	DOUGLAS, Michael	5-0	74	14.8	4-12	.333	1-3	.333	9-14	.643	1	10	11	2.2	3	0	0	2	1	1	18	3.6		
23	WHITAKER, Ronald	4-0	45	11.3	5-9	.556	0-1	.000	0-0	.000	3	7	10	2.5	8	0	0	5	1	1	10	2.5		
32	HARVEY, Jay	5-1	71	14.2	3-8	.375	0-0	.000	2-6	.333	3	5	8	1.6	4	0	0	3	0	1	8	1.6		
22	DIENG, Elhadji	4-4	30	7.5	3-9	.333	0-0	.000	0-3	.000	6	7	13	3.3	6	0	1	0	1	1	6	1.5		
01	BANKS, Isaiah	4-0	19	4.8	1-4	.250	1-2	.500	0-0	.000	1	1	2	0.5	1	0	1	0	0	0	3	0.8		
02	VEIRA, Cordell	5-0	26	5.2	0-4	.000	0-3	.000	2-4	.500	2	3	5	1.0	5	0	4	2	0	0	2	0.4		
	Team										8	10	18				2							
	Total.....	5	1000		135-300	.450	26-79	.329	77-123	.626	51	121	172	34.4	92	1	58	61	8	43	373	74.6		
	Opponents.....	5	1000		134-286	.469	42-117	.359	77-103	.748	43	144	187	37.4	93	-	70	82	16	23	387	77.4		

TEAM STATISTICS	FIU	OPP
SCORING	373	387
Points per game	74.6	77.4
Scoring margin	-2.8	-
FIELD GOALS-ATT	135-300	134-286
Field goal pct	.450	.469
3 POINT FG-ATT	26-79	42-117
3-point FG pct	.329	.359
3-pt FG made per game	5.2	8.4
FREE THROWS-ATT	77-123	77-103
Free throw pct	.626	.748
F-Throws made per game	15.4	15.4
REBOUNDS	172	187
Rebounds per game	34.4	37.4
Rebounding margin	-3.0	-
ASSISTS	58	70
Assists per game	11.6	14.0
TURNOVERS	61	82
Turnovers per game	12.2	16.4
Turnover margin	+4.2	-
Assist/turnover ratio	1.0	0.9
STEALS	43	23
Steals per game	8.6	4.6
BLOCKS	8	16
Blocks per game	1.6	3.2
ATTENDANCE	2215	1479
Home games-Avg/Game	4-554	1-1479
Neutral site-Avg/Game	-	0-0

Date	Opponent		Score	Att.
12-13-17	at North Florida	L	85-87	1479
12-16-17	JMU	L	67-76	620
12-19-17	FGCU	W	91-88	509
12-22-17	HARTFORD	L	72-79	497
* 12-30-17	FLORIDA ATLANTIC	W	58-57	589

\$ Black & Gold Shootout, Milwaukee, Wisconsin

* Conference USA Game

Score by Periods	1st	2nd	Totals
FIU	172	201	373
Opponents	184	203	387



2017-18 FIU Basketball
FIU Team Game-by-Game Comparison (as of Dec 30, 2017)
All games



Opponent	1st	2nd	Score	Mar	Total FG	FG Pct	3-Pointers	3FG Pct	Free Throws	FT Pct	Rebounds	Assist	T/Over	Block	Steal	Fouls
FLORIDA MEMORIAL	35/31	35/16	70-47	+23	25-55/15-45	.455/.333	10-24/6-21	.417/.286	10-23/11-19	.435/.579	32/39 (7)	15/7	11/25	1/0	13/4	19/22
STETSON	29/27	27/29	64-70	(6)	21-57/25-66	.368/.379	4-20/5-22	.200/.227	18-27/15-26	.667/.577	47/44 +3	5/11	16/10	4/3	6/7	26/24
Elon	43/39	23/27	87-95	(8)	34-84/32-78	.405/.410	12-37/13-38	.324/.342	7-15/18-24	.467/.750	53/51 +2	13/17	13/13	2/4	5/4	19/16
Milwaukee	29/31	22/35	51-66	(15)	19-54/24-50	.352/.480	5-19/9-17	.263/.529	8-13/9-11	.615/.818	29/37 (8)	7/13	9/13	5/3	7/5	15/14
Concordia-St. Paul	37/27	40/40	77-67	+10	25-55/24-54	.455/.444	9-24/6-15	.375/.400	18-28/13-18	.643/.722	30/37 (7)	13/13	7/12	3/0	7/3	16/20
SOUTH CAROLINA	36/38	25/40	61-78	(17)	22-53/32-61	.415/.525	4-17/8-22	.235/.364	13-21/6-12	.619/.500	25/40 (15)	8/22	17/19	6/3	10/8	18/15
FLORIDA NATIONAL	44/31	35/30	79-61	+18	31-59/21-63	.525/.333	8-21/9-24	.381/.375	9-17/10-22	.529/.455	35/44 (9)	15/11	12/18	6/3	7/4	20/19
SOUTH ALABAMA	49/32	38/26	87-58	+29	32-66/20-53	.485/.377	10-25/9-26	.400/.346	13-23/9-18	.565/.500	39/39 -	18/15	2/17	5/8	12/1	18/15
USF	24/25	41/28	65-53	+12	24-59/20-60	.407/.333	4-13/4-16	.308/.250	13-22/9-14	.591/.643	40/45 (5)	13/12	11/18	7/5	9/4	17/16
North Florida	40/47	45/40	85-87	(2)	36-75/29-59	.480/.492	3-16/11-30	.188/.367	10-17/18-23	.588/.783	36/39 (3)	11/14	7/18	1/1	10/3	19/13
JMU	29/35	38/41	67-76	(9)	25-54/23-51	.463/.451	4-18/8-16	.222/.500	13-23/22-27	.565/.815	34/33 +1	12/13	18/16	2/4	4/10	20/20
FGCU	40/43	51/45	91-88	+3	27-52/29-61	.519/.475	8-17/11-32	.471/.344	29-46/19-27	.630/.704	28/43 (15)	12/17	11/19	2/4	10/5	20/29
HARTFORD	34/34	38/45	72-79	(7)	27-58/31-50	.466/.620	7-17/7-19	.412/.368	11-17/10-15	.647/.667	28/29 (1)	11/15	12/15	1/2	9/3	18/14
FLORIDA ATLANTIC	29/25	29/32	58-57	+1	20-61/22-65	.328/.338	4-11/5-20	.364/.250	14-20/8-11	.700/.727	46/43 +3	12/11	13/14	2/5	10/2	15/17

Note: Game totals are displayed in the format TEAM/OPPONENT for each category



2017-18 FIU Basketball
FIU Game-by-Game Highs (as of Dec 30, 2017)
All games



Opponent	Date	Score	Points	Rebounds	Assists	Steals	Blocked shots
FLORIDA MEMORIAL	11-10-17	70-47	18-JACOB, Trejon	6-LOCKETT, Eric HUSSEIN, Hassan	7-BEARD JR., Brian	6-LOCKETT, Eric	1-OSAGHAE, Osasu
STETSON	11-12-17	64-70	19-LOCKETT, Eric	9-JACOB, Trejon	3-BEARD JR., Brian	3-LOCKETT, Eric	1-BANKS, Isaiah WHITAKER, Ronald HUSSEIN, Hassan LOCKETT, Eric
vs Elon at Milwaukee	11-17-17	87-95	21-LOCKETT, Eric	13-LOCKETT, Eric	4-BEARD JR., Brian	3-BEARD JR., Brian	2-LOCKETT, Eric
	11-18-17	51-66	23-LOCKETT, Eric	5-HARVEY, Jay	2-LOCKETT, Eric VEIRA, Cordell BEARD JR., Brian	3-BEARD JR., Brian	2-JACOB, Trejon
vs Concordia-St. Paul	11-19-17	77-67	23-JACOB, Trejon	7-LOCKETT, Eric	7-LOCKETT, Eric	3-DOUGLAS, Michael	1-DIENG, Elhadji HUSSEIN, Hassan VEIRA, Cordell
SOUTH CAROLINA	11-27-17	61-78	21-LOCKETT, Eric	5-LOCKETT, Eric	4-BEARD JR., Brian	3-LOCKETT, Eric	3-LOCKETT, Eric
FLORIDA NATIONAL	11-29-17	79-61	20-LOCKETT, Eric	7-LOCKETT, Eric	4-BEARD JR., Brian	2-BEARD JR., Brian	2-OSAGHAE, Osasu
SOUTH ALABAMA	12-02-17	87-58	26-JACOB, Trejon	6-JACOB, Trejon	7-LOCKETT, Eric	5-BEARD JR., Brian	2-DIENG, Elhadji
at USF	12-11-17	65-53	28-BEARD JR., Brian	11-LOCKETT, Eric	6-BEARD JR., Brian	6-BEARD JR., Brian	3-LOCKETT, Eric
at North Florida	12-13-17	85-87	18-HUSSEIN, Hassan	6-HUSSEIN, Hassan	6-LOCKETT, Eric	4-BEARD JR., Brian	1-HUSSEIN, Hassan
JMU	12-16-17	67-76	18-NUNEZ JR., Willy	7-HUSSEIN, Hassan	7-BEARD JR., Brian	2-BEARD JR., Brian	2-HUSSEIN, Hassan
FGCU	12-19-17	91-88	38-JACOB, Trejon	6-BEARD JR., Brian	7-BEARD JR., Brian	5-BEARD JR., Brian	1-DOUGLAS, Michael OSAGHAE, Osasum
HARTFORD	12-22-17	72-79	20-JACOB, Trejon	7-HUSSEIN, Hassan	6-LOCKETT, Eric	6-BEARD JR., Brian	1-WHITAKER, Ronal
FLORIDA ATLANTIC	12-30-17	58-57	17-JACOB, Trejon	8-DIENG, Elhadji	8-BEARD JR., Brian	6-BEARD JR., Brian	1-OSAGHAE, Osasu DIENG, Elhadji



2017-18 FIU Basketball
FIU Team High/Low Analysis (as of Dec 30, 2017)
All games



FIU - TEAM GAME HIGHS

POINTS	91	FGCU (12-19-17)
	87	SOUTH ALABAMA (12-02-17)
	87	vs Elon (11-17-17)
	85	at North Florida (12-13-17)
	79	FLORIDA NATIONAL (11-29-17)
FIELD GOALS MADE	36	at North Florida (12-13-17)
	34	vs Elon (11-17-17)
FIELD GOAL ATTEMPTS	84	vs Elon (11-17-17)
	75	at North Florida (12-13-17)
FIELD GOAL PERCENTAGE	.525 (31-59)	FLORIDA NATIONAL (11-29-17)
	.519 (27-52)	FGCU (12-19-17)
3 PT FIELD GOALS MADE	12	vs Elon (11-17-17)
	10	SOUTH ALABAMA (12-02-17)
	10	FLORIDA MEMORIAL (11-10-17)
3 PT FG ATTEMPTS	37	vs Elon (11-17-17)
	25	SOUTH ALABAMA (12-02-17)
3 PT FG PERCENTAGE	.471 (8-17)	FGCU (12-19-17)
	.417 (10-24)	FLORIDA MEMORIAL (11-10-17)
FREE THROWS MADE	29	FGCU (12-19-17)
	18	vs Concordia-St. Paul (11-19-17)
	18	STETSON (11-12-17)
FREE THROW ATTEMPTS	46	FGCU (12-19-17)
	28	vs Concordia-St. Paul (11-19-17)
FREE THROW PERCENTAGE	.700 (14-20)	FLORIDA ATLANTIC (12-30-17)
	.667 (18-27)	STETSON (11-12-17)
REBOUNDS	53	vs Elon (11-17-17)
	47	STETSON (11-12-17)
ASSISTS	18	SOUTH ALABAMA (12-02-17)
	15	FLORIDA NATIONAL (11-29-17)
	15	FLORIDA MEMORIAL (11-10-17)
STEALS	13	FLORIDA MEMORIAL (11-10-17)
	12	SOUTH ALABAMA (12-02-17)
BLOCKED SHOTS	7	at USF (12-11-17)
	6	FLORIDA NATIONAL (11-29-17)
	6	SOUTH CAROLINA (11-27-17)
TURNOVERS	18	JMU (12-16-17)
	17	SOUTH CAROLINA (11-27-17)
FOULS	26	STETSON (11-12-17)
	20	FGCU (12-19-17)
	20	JMU (12-16-17)
	20	FLORIDA NATIONAL (11-29-17)



2017-18 FIU Basketball
FIU High/Low Analysis (as of Dec 30, 2017)
All games



Opponent - GAME HIGHS

POINTS	95	vs Elon (11-17-17)
	88	FGCU (12-19-17)
	87	at North Florida (12-13-17)
	79	HARTFORD (12-22-17)
	78	SOUTH CAROLINA (11-27-17)
FIELD GOALS MADE	32	SOUTH CAROLINA (11-27-17)
	32	vs Elon (11-17-17)
FIELD GOAL ATTEMPTS	78	vs Elon (11-17-17)
	66	STETSON (11-12-17)
FIELD GOAL PERCENTAGE	.620 (31-50)	HARTFORD (12-22-17)
	.525 (32-61)	SOUTH CAROLINA (11-27-17)
3 PT FIELD GOALS MADE	13	vs Elon (11-17-17)
	11	FGCU (12-19-17)
	11	at North Florida (12-13-17)
3 PT FG ATTEMPTS	38	vs Elon (11-17-17)
	32	FGCU (12-19-17)
3 PT FG PERCENTAGE	.529 (9-17)	at Milwaukee (11-18-17)
	.500 (8-16)	JMU (12-16-17)
FREE THROWS MADE	22	JMU (12-16-17)
	19	FGCU (12-19-17)
FREE THROW ATTEMPTS	27	FGCU (12-19-17)
	27	JMU (12-16-17)
FREE THROW PERCENTAGE	.818 (9-11)	at Milwaukee (11-18-17)
	.815 (22-27)	JMU (12-16-17)
REBOUNDS	51	vs Elon (11-17-17)
	45	at USF (12-11-17)
ASSISTS	22	SOUTH CAROLINA (11-27-17)
	17	FGCU (12-19-17)
	17	vs Elon (11-17-17)
STEALS	10	JMU (12-16-17)
	8	SOUTH CAROLINA (11-27-17)
BLOCKED SHOTS	8	SOUTH ALABAMA (12-02-17)
	5	FLORIDA ATLANTIC (12-30-17)
	5	at USF (12-11-17)
TURNOVERS	25	FLORIDA MEMORIAL (11-10-17)
	19	FGCU (12-19-17)
	19	SOUTH CAROLINA (11-27-17)
FOULS	29	FGCU (12-19-17)
	24	STETSON (11-12-17)



2017-18 FIU Basketball
FIU High/Low Analysis (as of Dec 30, 2017)
All games



FIU - GAME LOWS

POINTS	51	at Milwaukee (11-18-17)
	58	FLORIDA ATLANTIC (12-30-17)
	61	SOUTH CAROLINA (11-27-17)
	64	STETSON (11-12-17)
	65	at USF (12-11-17)
FIELD GOALS MADE	19	at Milwaukee (11-18-17)
	20	FLORIDA ATLANTIC (12-30-17)
FIELD GOAL ATTEMPTS	52	FGCU (12-19-17)
	53	SOUTH CAROLINA (11-27-17)
FIELD GOAL PERCENTAGE	.328 (20-61)	FLORIDA ATLANTIC (12-30-17)
	.352 (19-54)	at Milwaukee (11-18-17)
3 PT FIELD GOALS MADE	3	at North Florida (12-13-17)
	4	STETSON (11-12-17)
	4	SOUTH CAROLINA (11-27-17)
	4	at USF (12-11-17)
	4	JMU (12-16-17)
	4	FLORIDA ATLANTIC (12-30-17)
3 PT FG ATTEMPTS	11	FLORIDA ATLANTIC (12-30-17)
	13	at USF (12-11-17)
3 PT FG PERCENTAGE	.188 (3-16)	at North Florida (12-13-17)
	.200 (4-20)	STETSON (11-12-17)
FREE THROWS MADE	7	vs Elon (11-17-17)
	8	at Milwaukee (11-18-17)
FREE THROW ATTEMPTS	13	at Milwaukee (11-18-17)
	15	vs Elon (11-17-17)
FREE THROW PERCENTAGE	.435 (10-23)	FLORIDA MEMORIAL (11-10-17)
	.467 (7-15)	vs Elon (11-17-17)
REBOUNDS	25	SOUTH CAROLINA (11-27-17)
	28	FGCU (12-19-17)
	28	HARTFORD (12-22-17)
ASSISTS	5	STETSON (11-12-17)
	7	at Milwaukee (11-18-17)
STEALS	4	JMU (12-16-17)
	5	vs Elon (11-17-17)
BLOCKED SHOTS	1	FLORIDA MEMORIAL (11-10-17)
	1	at North Florida (12-13-17)
	1	HARTFORD (12-22-17)
TURNOVERS	2	SOUTH ALABAMA (12-02-17)
	7	vs Concordia-St. Paul (11-19-17)
	7	at North Florida (12-13-17)
FOULS	15	at Milwaukee (11-18-17)
	15	FLORIDA ATLANTIC (12-30-17)



2017-18 FIU Basketball
FIU High/Low Analysis (as of Dec 30, 2017)
All games



Opponent - GAME LOWS

POINTS	47	FLORIDA MEMORIAL (11-10-17)
	53	at USF (12-11-17)
	57	FLORIDA ATLANTIC (12-30-17)
	58	SOUTH ALABAMA (12-02-17)
	61	FLORIDA NATIONAL (11-29-17)
FIELD GOALS MADE	15	FLORIDA MEMORIAL (11-10-17)
	20	SOUTH ALABAMA (12-02-17)
	20	at USF (12-11-17)
FIELD GOAL ATTEMPTS	45	FLORIDA MEMORIAL (11-10-17)
	50	at Milwaukee (11-18-17)
	50	HARTFORD (12-22-17)
FIELD GOAL PERCENTAGE	.333 (15-45)	FLORIDA MEMORIAL (11-10-17)
	.333 (20-60)	at USF (12-11-17)
	.333 (21-63)	FLORIDA NATIONAL (11-29-17)
3 PT FIELD GOALS MADE	4	at USF (12-11-17)
	5	STETSON (11-12-17)
	5	FLORIDA ATLANTIC (12-30-17)
3 PT FG ATTEMPTS	15	vs Concordia-St. Paul (11-19-17)
	16	at USF (12-11-17)
	16	JMU (12-16-17)
3 PT FG PERCENTAGE	.227 (5-22)	STETSON (11-12-17)
	.250 (4-16)	at USF (12-11-17)
	.250 (5-20)	FLORIDA ATLANTIC (12-30-17)
FREE THROWS MADE	6	SOUTH CAROLINA (11-27-17)
	8	FLORIDA ATLANTIC (12-30-17)
FREE THROW ATTEMPTS	11	at Milwaukee (11-18-17)
	11	FLORIDA ATLANTIC (12-30-17)
FREE THROW PERCENTAGE	.455 (10-22)	FLORIDA NATIONAL (11-29-17)
	.500 (6-12)	SOUTH CAROLINA (11-27-17)
	.500 (9-18)	SOUTH ALABAMA (12-02-17)
REBOUNDS	29	HARTFORD (12-22-17)
	33	JMU (12-16-17)
ASSISTS	7	FLORIDA MEMORIAL (11-10-17)
	11	STETSON (11-12-17)
	11	FLORIDA NATIONAL (11-29-17)
	11	FLORIDA ATLANTIC (12-30-17)
STEALS	1	SOUTH ALABAMA (12-02-17)
	2	FLORIDA ATLANTIC (12-30-17)
BLOCKED SHOTS	0	FLORIDA MEMORIAL (11-10-17)
	0	vs Concordia-St. Paul (11-19-17)
TURNOVERS	10	STETSON (11-12-17)
	12	vs Concordia-St. Paul (11-19-17)
FOULS	13	at North Florida (12-13-17)
	14	at Milwaukee (11-18-17)
	14	HARTFORD (12-22-17)



2017-18 FIU Basketball
FIU Player High/Low Analysis (as of Dec 30, 2017)
All games



FIU - INDIVIDUAL GAME HIGHS

Points	38	JACOB, Trejon vs FGCU (12-19-17)
	28	BEARD JR., Brian at USF (12-11-17)
	26	JACOB, Trejon vs South Alabama (12-02-17)
	24	BEARD JR., Brian vs FGCU (12-19-17)
	23	JACOB, Trejon vs Concordia-St. Paul (11-19-17)
	23	LOCKETT, Eric at Milwaukee (11-18-17)
Field Goals Made	13	JACOB, Trejon vs FGCU (12-19-17)
	10	BEARD JR., Brian at USF (12-11-17)
	10	JACOB, Trejon vs South Alabama (12-02-17)
Field Goal Att.	22	LOCKETT, Eric vs Elon (11-17-17)
	19	JACOB, Trejon vs FGCU (12-19-17)
FG Pct (min 5 made)	.778 (7-9)	LOCKETT, Eric vs Hartford (12-22-17)
	.727 (8-11)	LOCKETT, Eric at USF (12-11-17)
3-Point FG Made	7	JACOB, Trejon vs FGCU (12-19-17)
	5	NUNEZ JR., Willy vs Florida National (11-29-17)
3-Point FG Att.	11	JACOB, Trejon vs FGCU (12-19-17)
	11	STAMPS, Josh vs Elon (11-17-17)
3-Pt FG Pct (min 2 made)	1.000 (3-3)	LOCKETT, Eric at Milwaukee (11-18-17)
	1.000 (2-2)	VEIRA, Cordell vs Elon (11-17-17)
Free Throws Made	8	BEARD JR., Brian vs FGCU (12-19-17)
	7	DOUGLAS, Michael vs FGCU (12-19-17)
	7	JACOB, Trejon vs Concordia-St. Paul (11-19-17)
	7	DOUGLAS, Michael vs Concordia-St. Paul (11-19-17)
	7	LOCKETT, Eric vs Stetson (11-12-17)
Free Throw Att.	13	BEARD JR., Brian vs FGCU (12-19-17)
	12	BEARD JR., Brian vs Elon (11-17-17)
FT Pct (min 3 made)	1.000 (6-6)	LOCKETT, Eric vs FGCU (12-19-17)
	1.000 (4-4)	BEARD JR., Brian vs Hartford (12-22-17)
	1.000 (4-4)	HUSSEIN, Hassan vs South Alabama (12-02-17)
	1.000 (4-4)	HUSSEIN, Hassan vs Stetson (11-12-17)
	1.000 (3-3)	LOCKETT, Eric vs Florida National (11-29-17)
Rebounds	13	LOCKETT, Eric vs Elon (11-17-17)
	11	LOCKETT, Eric at USF (12-11-17)
Assists	8	BEARD JR., Brian vs Florida Atlantic (12-30-17)
	7	BEARD JR., Brian vs FGCU (12-19-17)
	7	BEARD JR., Brian vs JMU (12-16-17)
	7	LOCKETT, Eric vs South Alabama (12-02-17)
	7	LOCKETT, Eric vs Concordia-St. Paul (11-19-17)
	7	BEARD JR., Brian vs Florida Memorial (11-10-17)
Steals	6	BEARD JR., Brian vs Florida Atlantic (12-30-17)
	6	BEARD JR., Brian vs Hartford (12-22-17)
	6	BEARD JR., Brian at USF (12-11-17)
	6	LOCKETT, Eric vs Florida Memorial (11-10-17)
Blocked Shots	3	LOCKETT, Eric at USF (12-11-17)
	3	LOCKETT, Eric vs South Carolina (11-27-17)
Turnovers	7	LOCKETT, Eric vs Florida Atlantic (12-30-17)
	7	BEARD JR., Brian vs Stetson (11-12-17)
Fouls	5	LOCKETT, Eric vs Hartford (12-22-17)
	5	HARVEY, Jay vs South Alabama (12-02-17)
	5	BEARD JR., Brian vs Stetson (11-12-17)
Minutes	50	LOCKETT, Eric vs Elon (11-17-17)
	47	HUSSEIN, Hassan vs Elon (11-17-17)
	47	BEARD JR., Brian vs Elon (11-17-17)

43	LOCKETT, Eric vs Stetson (11-12-17)
43	BEARD JR., Brian vs Stetson (11-12-17)



2017-18 FIU Basketball
FIU Opponent High/Low Analysis (as of Dec 30, 2017)
All games

OPPONENT INDIVIDUAL GAME HIGHS

Points	28		Mosley, Stuckey vs JMU (12-16-17)
	26		SILVA, Chris vs South Carolina (11-27-17)
	26		Swoope,Dainan vs Elon (11-17-17)
	24		GOODWIN, Brandon vs FGCU (12-19-17)
	24		GANDIA-ROSA, Ivan at North Florida (12-13-17)
Field Goals Made	10		SILVA, Chris vs South Carolina (11-27-17)
	8		GOODWIN, Brandon vs FGCU (12-19-17)
	8		KOTSAR, Maik vs South Carolina (11-27-17)
	8		Santa Ana,Steven vs Elon (11-17-17)
Field Goal Att.	20		Swoope,Dainan vs Elon (11-17-17)
	16		Ward, Avan vs Concordia-St. Paul (11-19-17)
FG Pct (min 5 made)	1.000	(6-6)	DAY, Trip at North Florida (12-13-17)
	.833	(5-6)	Blagojevic, George vs Hartford (12-22-17)
3-Point FG Made	5		TERRELL, Christian vs FGCU (12-19-17)
	5		Swoope,Dainan vs Elon (11-17-17)
3-Point FG Att.	15		Swoope,Dainan vs Elon (11-17-17)
	11		TERRELL, Christian vs FGCU (12-19-17)
3-Pt FG Pct (min 2 made)	1.000	(2-2)	SKOKNIC, Petar vs Florida National (11-29-17)
	.750	(3-4)	SAMS, Garrett at North Florida (12-13-17)
	.750	(3-4)	Lee, Dederick vs South Alabama (12-02-17)
Free Throws Made	12		GANDIA-ROSA, Ivan at North Florida (12-13-17)
	10		Mosley, Stuckey vs JMU (12-16-17)
Free Throw Att.	12		GANDIA-ROSA, Ivan at North Florida (12-13-17)
	10		GOODWIN, Brandon vs FGCU (12-19-17)
	10		Mosley, Stuckey vs JMU (12-16-17)
	10		SILVA, Chris vs South Carolina (11-27-17)
FT Pct (min 3 made)	1.000	(12-12)	GANDIA-ROSA, Ivan at North Florida (12-13-17)
	1.000	(10-10)	Mosley, Stuckey vs JMU (12-16-17)
	1.000	(5-5)	BANKS, Payton at USF (12-11-17)
	1.000	(4-4)	JOHNSON, Zach vs FGCU (12-19-17)
	1.000	(4-4)	Lewis, Matt vs JMU (12-16-17)
	1.000	(4-4)	McLean, Joey vs JMU (12-16-17)
	1.000	(4-4)	STULL, Brock at Milwaukee (11-18-17)
	1.000	(4-4)	Eberhardt,Sheldon vs Elon (11-17-17)
	1.000	(4-4)	RIVERA, Angel vs Stetson (11-12-17)
	1.000	(3-3)	PRAHL, Brett at Milwaukee (11-18-17)
Rebounds	17		DA SILVA, Tulio at USF (12-11-17)
	16		Pfister, William vs Florida Atlantic (12-30-17)
Assists	8		GOODWIN, Brandon vs FGCU (12-19-17)
	8		RIVERA, Angel vs Stetson (11-12-17)
Steals	3		Mosley, Stuckey vs JMU (12-16-17)
	3		BOOKER, Frank vs South Carolina (11-27-17)
	3		KOTSAR, Maik vs South Carolina (11-27-17)
Blocked Shots	4		Phillips, DeVelle vs JMU (12-16-17)
	4		MARTIN, Malik at USF (12-11-17)
Turnovers	7		Ingram, Jailyn vs Florida Atlantic (12-30-17)
	7		BANKS, Payton at USF (12-11-17)
Fouls	5		GILMORE, Michael vs FGCU (12-19-17)
	5		JOHNSON, Zach vs FGCU (12-19-17)
	5		AMINU, Wajid at North Florida (12-13-17)
	5		BANKS, Payton at USF (12-11-17)
	5		Thompson,Dmitri vs Elon (11-17-17)



2017-18 FIU Basketball
FIU Individual Game-by-Game (as of Dec 30, 2017)
All games



#00 STAMPS, Josh

Opponent	Date	gs	min	Total		3-Pointers		Free throws		Rebounds				pf	a	t/o	blk	stl	pts	avg
				fg-fga	pct	3fg-fga	pct	ft-fa	pct	off	def	tot	avg							
FLORIDA MEMORIAL	11-10-17	*	22	4-10	.400	4-8	.500	3-4	.750	2	2	4	4.0	0	1	3	0	0	15	15.0
STETSON	11-12-17		dnp	-	-	-	-	-	-	-	-	-	-	-	-	-	-	-	-	-
vs Elon	11-17-17	*	39	3-13	.231	3-11	.273	0-0	.000	2	3	5	4.5	1	3	2	0	0	9	12.0
at Milwaukee	11-18-17		dnp	-	-	-	-	-	-	-	-	-	-	-	-	-	-	-	-	-
vs Concordia-St. Paul	11-19-17		dnp	-	-	-	-	-	-	-	-	-	-	-	-	-	-	-	-	-
SOUTH CAROLINA	11-27-17		dnp	-	-	-	-	-	-	-	-	-	-	-	-	-	-	-	-	-
FLORIDA NATIONAL	11-29-17		dnp	-	-	-	-	-	-	-	-	-	-	-	-	-	-	-	-	-
SOUTH ALABAMA	12-02-17		dnp	-	-	-	-	-	-	-	-	-	-	-	-	-	-	-	-	-
at USF	12-11-17		dnp	-	-	-	-	-	-	-	-	-	-	-	-	-	-	-	-	-
at North Florida	12-13-17		dnp	-	-	-	-	-	-	-	-	-	-	-	-	-	-	-	-	-
JMU	12-16-17		dnp	-	-	-	-	-	-	-	-	-	-	-	-	-	-	-	-	-
FGCU	12-19-17		dnp	-	-	-	-	-	-	-	-	-	-	-	-	-	-	-	-	-
HARTFORD	12-22-17		dnp	-	-	-	-	-	-	-	-	-	-	-	-	-	-	-	-	-
FLORIDA ATLANTIC	12-30-17		dnp	-	-	-	-	-	-	-	-	-	-	-	-	-	-	-	-	-
Totals		2	61	7-23	.304	7-19	.368	3-4	.750	4	5	9	4.5	1	4	5	0	0	24	12.0

Games played: 2
Minutes/game: 30.5
Points/game: 12.0
FG Pct: 30.4
3FG Pct: 36.8
FT Pct: 75.0

Rebounds/game: 4.5
Assists/game: 2.0
Turnovers/game: 2.5
Assist/turnover ratio: 0.8

#01 BANKS, Isaiah

Opponent	Date	gs	min	Total		3-Pointers		Free throws		Rebounds				pf	a	t/o	blk	stl	pts	avg
				fg-fga	pct	3fg-fga	pct	ft-fa	pct	off	def	tot	avg							
FLORIDA MEMORIAL	11-10-17		12	1-3	.333	0-1	.000	0-1	.000	0	0	0	0.0	1	2	0	0	1	2	2.0
STETSON	11-12-17		7	0-0	.000	0-0	.000	0-0	.000	0	2	2	1.0	1	0	0	1	0	0	1.0
vs Elon	11-17-17		23	6-10	.600	4-6	.667	1-2	.500	3	2	5	2.3	2	1	0	0	0	17	6.3
at Milwaukee	11-18-17		11	0-1	.000	0-0	.000	0-0	.000	0	0	0	1.8	0	0	0	0	0	0	4.8
vs Concordia-St. Paul	11-19-17		13	1-3	.333	0-2	.000	0-0	.000	0	3	3	2.0	1	0	0	0	1	2	4.2
SOUTH CAROLINA	11-27-17		6	1-1	1.000	0-0	.000	0-1	.000	0	0	0	1.7	2	0	1	0	1	2	3.8
FLORIDA NATIONAL	11-29-17		16	5-7	.714	0-2	.000	0-0	.000	0	1	1	1.6	2	0	1	1	1	10	4.7
SOUTH ALABAMA	12-02-17		3	0-0	.000	0-0	.000	0-0	.000	2	1	3	1.8	0	1	0	0	0	0	4.1
at USF	12-11-17		dnp	-	-	-	-	-	-	-	-	-	-	-	-	-	-	-	-	-
at North Florida	12-13-17		0	0-0	.000	0-0	.000	0-0	.000	0	0	0	1.6	0	0	0	0	0	0	3.7
JMU	12-16-17		dnp	-	-	-	-	-	-	-	-	-	-	-	-	-	-	-	-	-
FGCU	12-19-17		3	0-0	.000	0-0	.000	0-0	.000	0	0	0	1.4	0	0	0	0	0	0	3.3
HARTFORD	12-22-17		11	1-1	1.000	1-1	1.000	0-0	.000	0	0	0	1.3	1	1	0	0	0	3	3.3
FLORIDA ATLANTIC	12-30-17		5	0-3	.000	0-1	.000	0-0	.000	1	1	2	1.3	0	0	0	0	0	0	3.0
Totals		0	110	15-29	.517	5-13	.385	1-4	.250	6	10	16	1.3	10	5	2	2	4	36	3.0

Games played: 12
Minutes/game: 9.2
Points/game: 3.0
FG Pct: 51.7
3FG Pct: 38.5
FT Pct: 25.0

Rebounds/game: 1.3
Assists/game: 0.4
Turnovers/game: 0.2
Assist/turnover ratio: 2.5
Steals/game: 0.3
Blocks/game: 0.2



2017-18 FIU Basketball
FIU Individual Game-by-Game (as of Dec 30, 2017)
All games



#02 VEIRA, Cordell

Opponent	Date	gs	min	Total		3-Pointers		Free throws		Rebounds				pf	a	t/o	blk	stl	pts	avg
				fg-fga	pct	3fg-fga	pct	ft-fa	pct	off	def	tot	avg							
FLORIDA MEMORIAL	11-10-17		14	2-2	1.000	0-0	.000	2-4	.500	0	0	0	0.0	0	2	1	0	2	6	6.0
STETSON	11-12-17		2	0-0	.000	0-0	.000	0-0	.000	0	1	1	0.5	1	0	0	0	0	0	3.0
vs Elon	11-17-17		8	2-3	.667	2-2	1.000	0-0	.000	0	3	3	1.3	2	2	1	0	0	6	4.0
at Milwaukee	11-18-17		9	0-3	.000	0-3	.000	0-0	.000	0	2	2	1.5	1	2	0	0	0	0	3.0
vs Concordia-St. Paul	11-19-17	*	39	3-8	.375	3-4	.750	0-2	.000	0	2	2	1.6	0	4	1	1	0	9	4.2
SOUTH CAROLINA	11-27-17		12	0-2	.000	0-1	.000	0-0	.000	1	2	3	1.8	1	1	3	0	1	0	3.5
FLORIDA NATIONAL	11-29-17		15	1-3	.333	0-1	.000	1-2	.500	0	3	3	2.0	2	2	0	0	1	3	3.4
SOUTH ALABAMA	12-02-17		11	0-2	.000	0-0	.000	0-0	.000	0	1	1	1.9	0	1	0	0	0	0	3.0
at USF	12-11-17		4	0-1	.000	0-0	.000	0-0	.000	0	2	2	1.9	0	1	0	1	0	0	2.7
at North Florida	12-13-17		4	0-2	.000	0-1	.000	0-0	.000	0	0	0	1.7	1	0	0	0	0	0	2.4
JMU	12-16-17		10	0-1	.000	0-1	.000	1-2	.500	2	2	4	1.9	1	3	1	0	0	1	2.3
FGCU	12-19-17		5	0-1	.000	0-1	.000	1-2	.500	0	0	0	1.8	3	1	0	0	0	1	2.2
HARTFORD	12-22-17		2	0-0	.000	0-0	.000	0-0	.000	0	0	0	1.6	0	0	0	0	0	0	2.0
FLORIDA ATLANTIC	12-30-17		5	0-0	.000	0-0	.000	0-0	.000	0	1	1	1.6	0	0	1	0	0	0	1.9
Totals		1	140	8-28	.286	5-14	.357	5-12	.417	3	19	22	1.6	12	19	8	2	4	26	1.9

Games played: 14
Minutes/game: 10.0
Points/game: 1.9
FG Pct: 28.6
3FG Pct: 35.7
FT Pct: 41.7

Rebounds/game: 1.6
Assists/game: 1.4
Turnovers/game: 0.6
Assist/turnover ratio: 2.4
Steals/game: 0.3
Blocks/game: 0.1

#03 JACOB, Trejon

Opponent	Date	gs	min	Total		3-Pointers		Free throws		Rebounds				pf	a	t/o	blk	stl	pts	avg
				fg-fga	pct	3fg-fga	pct	ft-fa	pct	off	def	tot	avg							
FLORIDA MEMORIAL	11-10-17		28	7-13	.538	4-7	.571	0-2	.000	1	2	3	3.0	1	1	0	0	0	18	18.0
STETSON	11-12-17	*	40	6-14	.429	2-7	.286	1-2	.500	1	8	9	6.0	4	0	3	0	1	15	16.5
vs Elon	11-17-17		25	5-9	.556	0-4	.000	0-0	.000	0	5	5	5.7	2	1	0	0	1	10	14.3
at Milwaukee	11-18-17	*	34	4-9	.444	1-3	.333	2-4	.500	0	4	4	5.3	1	1	1	2	1	11	13.5
vs Concordia-St. Paul	11-19-17	*	38	6-13	.462	4-9	.444	7-8	.875	1	3	4	5.0	2	1	2	0	1	23	15.4
SOUTH CAROLINA	11-27-17	*	35	5-14	.357	1-6	.167	4-6	.667	0	2	2	4.5	0	0	3	0	1	15	15.3
FLORIDA NATIONAL	11-29-17	*	26	4-8	.500	2-4	.500	1-3	.333	0	4	4	4.4	0	1	1	0	1	11	14.7
SOUTH ALABAMA	12-02-17	*	30	10-16	.625	4-8	.500	2-2	1.000	0	6	6	4.6	0	0	0	1	2	26	16.1
at USF	12-11-17	*	26	1-10	.100	0-3	.000	2-2	1.000	0	4	4	4.6	2	2	0	0	2	4	14.8
at North Florida	12-13-17	*	36	6-11	.545	1-4	.250	1-2	.500	1	4	5	4.6	1	1	1	0	1	14	14.7
JMU	12-16-17	*	23	4-8	.500	0-2	.000	1-1	1.000	1	3	4	4.5	2	0	0	0	1	9	14.2
FGCU	12-19-17	*	34	13-19	.684	7-11	.636	5-11	.455	0	2	2	4.3	3	0	4	0	2	38	16.2
HARTFORD	12-22-17	*	35	7-17	.412	4-8	.500	2-2	1.000	2	0	2	4.2	0	0	1	0	0	20	16.5
FLORIDA ATLANTIC	12-30-17	*	38	6-11	.545	2-4	.500	3-4	.750	0	5	5	4.2	3	1	0	0	1	17	16.5
Totals		12	448	84-172	.488	32-80	.400	31-49	.633	7	52	59	4.2	21	9	16	3	15	231	16.5

Games played: 14
Minutes/game: 32.0
Points/game: 16.5
FG Pct: 48.8
3FG Pct: 40.0
FT Pct: 63.3

Rebounds/game: 4.2
Assists/game: 0.6
Turnovers/game: 1.1
Assist/turnover ratio: 0.6
Steals/game: 1.1
Blocks/game: 0.2



2017-18 FIU Basketball
FIU Individual Game-by-Game (as of Dec 30, 2017)
All games

#04 BEARD JR., Brian

Opponent	Date	gs	min	Total		3-Pointers		Free throws		Rebounds				pf	a	t/o	blk	stl	pts	avg	
				fg-fga	pct	3fg-fga	pct	ft-fa	pct	off	def	tot	avg								
FLORIDA MEMORIAL	11-10-17	*	26	2-5	.400	0-2	.000	1-4	.250	0	2	2	2.0	3	7	2	0	1	5	5.0	
STETSON	11-12-17	*	43	2-13	.154	1-8	.125	5-8	.625	1	3	4	3.0	5	3	7	0	1	10	7.5	
vs Elon	11-17-17	*	47	5-18	.278	1-8	.125	5-12	.417	0	6	6	4.0	3	4	5	0	3	16	10.3	
at Milwaukee	11-18-17	*	32	4-14	.286	1-6	.167	4-7	.571	0	3	3	3.8	1	2	2	0	3	13	11.0	
vs Concordia-St. Paul	11-19-17	dnp		-	-	-	-	-	-	-	-	-	-	-	-	-	-	-	-	-	
SOUTH CAROLINA	11-27-17	*	28	3-7	.429	2-4	.500	6-7	.857	0	1	1	3.2	4	4	4	0	2	14	11.6	
FLORIDA NATIONAL	11-29-17	*	25	6-10	.600	0-2	.000	3-6	.500	0	1	1	2.8	2	4	4	0	2	15	12.2	
SOUTH ALABAMA	12-02-17	*	32	4-11	.364	1-4	.250	5-6	.833	1	4	5	3.1	2	5	0	0	5	14	12.4	
at USF	12-11-17	*	36	10-15	.667	3-5	.600	5-8	.625	0	5	5	3.4	2	6	4	0	6	28	14.4	
at North Florida	12-13-17	*	35	6-12	.500	1-3	.333	3-4	.750	0	4	4	3.4	4	1	1	0	4	16	14.6	
JMU	12-16-17	*	29	3-10	.300	0-5	.000	4-7	.571	0	5	5	3.6	4	7	6	0	2	10	14.1	
FGCU	12-19-17	*	35	8-16	.500	0-3	.000	8-13	.615	1	5	6	3.8	4	7	2	0	5	24	15.0	
HARTFORD	12-22-17	*	38	6-15	.400	1-4	.250	4-4	1.000	0	1	1	3.6	3	4	3	0	6	17	15.2	
FLORIDA ATLANTIC	12-30-17	*	37	5-16	.313	1-3	.333	5-7	.714	1	3	4	3.6	1	8	3	0	6	16	15.2	
Totals			13	443	64-162	.395	12-57	.211	58-93	.624	4	43	47	3.6	38	62	43	0	46	198	15.2

Games played: 13
Minutes/game: 34.1
Points/game: 15.2
FG Pct: 39.5
3FG Pct: 21.1
FT Pct: 62.4

Rebounds/game: 3.6
Assists/game: 4.8
Turnovers/game: 3.3
Assist/turnover ratio: 1.4
Steals/game: 3.5

#05 LOCKETT, Eric

Opponent	Date	gs	min	Total		3-Pointers		Free throws		Rebounds				pf	a	t/o	blk	stl	pts	avg
				fg-fga	pct	3fg-fga	pct	ft-fa	pct	off	def	tot	avg							
FLORIDA MEMORIAL	11-10-17	*	21	4-7	.571	1-1	1.000	1-2	.500	1	5	6	6.0	3	2	1	0	6	10	10.0
STETSON	11-12-17	*	43	6-10	.600	0-0	.000	7-8	.875	1	7	8	7.0	3	2	1	1	3	19	14.5
vs Elon	11-17-17	*	50	9-22	.409	2-5	.400	1-1	1.000	2	11	13	9.0	2	0	3	2	0	21	16.7
at Milwaukee	11-18-17	*	35	9-15	.600	3-3	1.000	2-2	1.000	0	3	3	7.5	4	2	3	0	2	23	18.3
vs Concordia-St. Paul	11-19-17	*	32	3-11	.273	0-3	.000	3-5	.600	1	6	7	7.4	0	7	2	0	0	9	16.4
SOUTH CAROLINA	11-27-17	*	39	9-18	.500	0-1	.000	3-5	.600	1	4	5	7.0	1	3	0	3	3	21	17.2
FLORIDA NATIONAL	11-29-17	*	32	8-13	.615	1-3	.333	3-3	1.000	0	7	7	7.0	3	3	1	1	0	20	17.6
SOUTH ALABAMA	12-02-17	*	36	7-12	.583	1-1	1.000	1-2	.500	0	5	5	6.8	2	7	1	0	1	16	17.4
at USF	12-11-17	*	38	8-11	.727	1-1	1.000	1-4	.250	3	8	11	7.2	1	4	2	3	1	18	17.4
at North Florida	12-13-17	*	38	5-12	.417	0-1	.000	1-2	.500	2	2	4	6.9	2	6	1	0	1	11	16.8
JMU	12-16-17	*	39	4-8	.500	0-1	.000	2-2	1.000	0	4	4	6.6	2	1	1	0	1	10	16.2
FGCU	12-19-17	*	38	2-7	.286	1-1	1.000	6-6	1.000	2	3	5	6.5	1	4	1	0	2	11	15.8
HARTFORD	12-22-17	*	40	7-9	.778	1-2	.500	1-3	.333	1	5	6	6.5	5	6	4	0	2	16	15.8
FLORIDA ATLANTIC	12-30-17	*	35	1-10	.100	0-1	.000	1-2	.500	1	5	6	6.4	2	3	7	0	1	3	14.9
Totals			14	516	82-165	.497	11-24	.458	33-47	.702	15	75	90	6.4	31	50	28	10	208	14.9

Games played: 14
Minutes/game: 36.9
Points/game: 14.9
FG Pct: 49.7
3FG Pct: 45.8
FT Pct: 70.2

Rebounds/game: 6.4
Assists/game: 3.6
Turnovers/game: 2.0
Assist/turnover ratio: 1.8
Steals/game: 1.6
Blocks/game: 0.7



2017-18 FIU Basketball
FIU Individual Game-by-Game (as of Dec 30, 2017)
All games

#10 HUSSEIN, Hassan

Opponent	Date	gs	min	Total		3-Pointers		Free throws		Rebounds				pf	a	t/o	blk	stl	pts	avg	
				fg-fga	pct	3fg-fga	pct	ft-fa	pct	off	def	tot	avg								
FLORIDA MEMORIAL	11-10-17	*	23	2-6	.333	0-1	.000	0-0	.000	1	5	6	6.0	2	0	0	0	0	4	4.0	
STETSON	11-12-17	*	27	2-8	.250	0-1	.000	4-4	1.000	1	3	4	5.0	4	0	1	1	0	8	6.0	
vs Elon	11-17-17	*	47	4-8	.500	0-1	.000	0-0	.000	2	6	8	6.0	4	2	2	0	0	8	6.7	
at Milwaukee	11-18-17	*	13	0-3	.000	0-0	.000	0-0	.000	0	2	2	5.0	2	0	1	1	0	0	5.0	
vs Concordia-St. Paul	11-19-17	*	19	2-3	.667	0-0	.000	1-2	.500	0	3	3	4.6	4	1	1	1	1	5	5.0	
SOUTH CAROLINA	11-27-17	*	13	0-1	.000	0-0	.000	0-0	.000	0	2	2	4.2	0	0	1	0	0	0	4.2	
FLORIDA NATIONAL	11-29-17	*	8	0-2	.000	0-0	.000	1-2	.500	0	0	0	3.6	1	0	1	1	0	1	3.7	
SOUTH ALABAMA	12-02-17	*	19	4-7	.571	0-0	.000	4-4	1.000	2	2	4	3.6	4	1	1	1	2	12	4.8	
at USF	12-11-17	*	29	5-8	.625	0-0	.000	3-4	.750	1	2	3	3.6	1	0	1	0	0	13	5.7	
at North Florida	12-13-17	*	26	8-12	.667	0-0	.000	2-2	1.000	3	3	6	3.8	3	2	3	1	3	18	6.9	
JMU	12-16-17	*	31	7-10	.700	0-0	.000	3-5	.600	3	4	7	4.1	3	0	3	2	0	17	7.8	
FGCU	12-19-17	*	21	2-5	.400	0-1	.000	0-0	.000	0	3	3	4.0	4	0	1	0	0	4	7.5	
HARTFORD	12-22-17	*	29	2-8	.250	0-0	.000	2-4	.500	2	5	7	4.2	4	0	1	0	0	6	7.4	
FLORIDA ATLANTIC	12-30-17	*	8	1-5	.200	0-0	.000	0-0	.000	1	2	3	4.1	2	0	1	0	0	2	7.0	
Totals			14	313	39-86	.453	0-4	.000	20-27	.741	16	42	58	4.1	38	6	18	8	6	98	7.0

Games played: 14
Minutes/game: 22.4
Points/game: 7.0
FG Pct: 45.3
3FG Pct: 0.0
FT Pct: 74.1

Rebounds/game: 4.1
Assists/game: 0.4
Turnovers/game: 1.3
Assist/turnover ratio: 0.3
Steals/game: 0.4
Blocks/game: 0.6

#20 NUNEZ JR., Willy

Opponent	Date	gs	min	Total		3-Pointers		Free throws		Rebounds				pf	a	t/o	blk	stl	pts	avg	
				fg-fga	pct	3fg-fga	pct	ft-fa	pct	off	def	tot	avg								
FLORIDA MEMORIAL	11-10-17		dnp	-	-	-	-	-	-	-	-	-	-	-	-	-	-	-	-		
STETSON	11-12-17		dnp	-	-	-	-	-	-	-	-	-	-	-	-	-	-	-	-		
vs Elon	11-17-17		dnp	-	-	-	-	-	-	-	-	-	-	-	-	-	-	-	-		
at Milwaukee	11-18-17		dnp	-	-	-	-	-	-	-	-	-	-	-	-	-	-	-	-		
vs Concordia-St. Paul	11-19-17		dnp	-	-	-	-	-	-	-	-	-	-	-	-	-	-	-	-		
SOUTH CAROLINA	11-27-17		25	3-9	.333	1-5	.200	0-0	.000	1	1	2	2.0	1	0	1	0	2	7	7.0	
FLORIDA NATIONAL	11-29-17		28	7-13	.538	5-8	.625	0-0	.000	1	0	1	1.5	2	3	1	0	0	19	13.0	
SOUTH ALABAMA	12-02-17		23	5-12	.417	4-10	.400	0-5	.000	1	2	3	2.0	2	1	0	1	1	14	13.3	
at USF	12-11-17		25	0-9	.000	0-4	.000	2-2	1.000	0	2	2	2.0	0	0	1	0	0	2	10.5	
at North Florida	12-13-17		32	6-15	.400	1-7	.143	3-5	.600	2	3	5	2.6	3	1	1	0	0	16	11.6	
JMU	12-16-17		27	7-14	.500	4-9	.444	0-2	.000	0	1	1	2.3	2	0	1	0	0	18	12.7	
FGCU	12-19-17		dnp	-	-	-	-	-	-	-	-	-	-	-	-	-	-	-	-	-	
HARTFORD	12-22-17		dnp	-	-	-	-	-	-	-	-	-	-	-	-	-	-	-	-	-	
FLORIDA ATLANTIC	12-30-17		dnp	-	-	-	-	-	-	-	-	-	-	-	-	-	-	-	-	-	
Totals			0	160	28-72	.389	15-43	.349	5-14	.357	5	9	14	2.3	10	5	5	1	3	76	12.7

Games played: 6
Minutes/game: 26.7
Points/game: 12.7
FG Pct: 38.9
3FG Pct: 34.9
FT Pct: 35.7

Rebounds/game: 2.3
Assists/game: 0.8
Turnovers/game: 0.8
Assist/turnover ratio: 1.0
Steals/game: 0.5
Blocks/game: 0.2



2017-18 FIU Basketball
FIU Individual Game-by-Game (as of Dec 30, 2017)
All games



#21 CHRISTENSEN, Kasper

Opponent	Date	gs	min	Total		3-Pointers		Free throws		Rebounds				pf	a	t/o	blk	stl	pts	avg
				fg-fga	pct	3fg-fga	pct	ft-fta	pct	off	def	tot	avg							
FLORIDA MEMORIAL	11-10-17		2	0-0	.000	0-0	.000	0-0	.000	0	0	0	0.0	1	0	0	0	0	0	0.0
STETSON	11-12-17		dnp	-	-	-	-	-	-	-	-	-	-	-	-	-	-	-	-	-
vs Elon	11-17-17		dnp	-	-	-	-	-	-	-	-	-	-	-	-	-	-	-	-	-
at Milwaukee	11-18-17		dnp	-	-	-	-	-	-	-	-	-	-	-	-	-	-	-	-	-
vs Concordia-St. Paul	11-19-17		dnp	-	-	-	-	-	-	-	-	-	-	-	-	-	-	-	-	-
SOUTH CAROLINA	11-27-17		dnp	-	-	-	-	-	-	-	-	-	-	-	-	-	-	-	-	-
FLORIDA NATIONAL	11-29-17		2	0-0	.000	0-0	.000	0-0	.000	0	0	0	0.0	0	0	0	1	0	0	0.0
SOUTH ALABAMA	12-02-17		1	0-1	.000	0-1	.000	0-0	.000	0	0	0	0.0	0	0	0	0	0	0	0.0
at USF	12-11-17		dnp	-	-	-	-	-	-	-	-	-	-	-	-	-	-	-	-	-
at North Florida	12-13-17		dnp	-	-	-	-	-	-	-	-	-	-	-	-	-	-	-	-	-
JMU	12-16-17		dnp	-	-	-	-	-	-	-	-	-	-	-	-	-	-	-	-	-
FGCU	12-19-17		dnp	-	-	-	-	-	-	-	-	-	-	-	-	-	-	-	-	-
HARTFORD	12-22-17		dnp	-	-	-	-	-	-	-	-	-	-	-	-	-	-	-	-	-
FLORIDA ATLANTIC	12-30-17		dnp	-	-	-	-	-	-	-	-	-	-	-	-	-	-	-	-	-
Totals		0	5	0-1	.000	0-1	.000	0-0	.000	0	0	0	0.0	1	0	0	1	0	0	0.0

Games played: 3
Minutes/game: 1.7
FG Pct: 0.0
3FG Pct: 0.0

Blocks/game: 0.3

#22 DIENG, Elhadji

Opponent	Date	gs	min	Total		3-Pointers		Free throws		Rebounds				pf	a	t/o	blk	stl	pts	avg
				fg-fga	pct	3fg-fga	pct	ft-fta	pct	off	def	tot	avg							
FLORIDA MEMORIAL	11-10-17	*	18	0-1	.000	0-0	.000	1-2	.500	2	1	3	3.0	2	0	2	0	1	1	1.0
STETSON	11-12-17	*	22	3-4	.750	0-0	.000	1-3	.333	3	2	5	4.0	2	0	0	0	0	7	4.0
vs Elon	11-17-17	*	9	0-0	.000	0-0	.000	0-0	.000	0	0	0	2.7	1	0	0	0	0	0	2.7
at Milwaukee	11-18-17	*	7	0-0	.000	0-0	.000	0-0	.000	0	2	2	2.5	2	0	0	0	0	0	2.0
vs Concordia-St. Paul	11-19-17	*	7	1-1	1.000	0-0	.000	0-0	.000	0	0	0	2.0	3	0	0	1	0	2	2.0
SOUTH CAROLINA	11-27-17	*	4	0-0	.000	0-0	.000	0-0	.000	0	1	1	1.8	2	0	0	1	0	0	1.7
FLORIDA NATIONAL	11-29-17		2	0-1	.000	0-0	.000	0-0	.000	1	0	1	1.7	0	0	0	0	0	0	1.4
SOUTH ALABAMA	12-02-17	*	15	1-1	1.000	0-0	.000	0-2	.000	0	2	2	1.8	2	0	0	2	0	2	1.5
at USF	12-11-17	*	17	0-3	.000	0-0	.000	0-2	.000	2	5	7	2.3	4	0	0	2	0	0	1.3
at North Florida	12-13-17	*	3	1-3	.333	0-0	.000	0-0	.000	1	1	2	2.3	0	0	0	0	0	2	1.4
JMU	12-16-17	*	4	0-0	.000	0-0	.000	0-0	.000	1	0	1	2.2	2	1	0	0	0	0	1.3
FGCU	12-19-17		dnp	-	-	-	-	-	-	-	-	-	-	-	-	-	-	-	-	-
HARTFORD	12-22-17	*	5	0-1	.000	0-0	.000	0-2	.000	1	1	2	2.2	1	0	0	0	0	0	1.2
FLORIDA ATLANTIC	12-30-17	*	18	2-5	.400	0-0	.000	0-1	.000	3	5	8	2.6	3	0	0	1	1	4	1.4
Totals		12	131	8-20	.400	0-0	.000	2-12	.167	14	20	34	2.6	24	1	2	7	2	18	1.4

Games played: 13
Minutes/game: 10.1
Points/game: 1.4
FG Pct: 40.0
FT Pct: 16.7

Rebounds/game: 2.6
Assists/game: 0.1
Turnovers/game: 0.2
Assist/turnover ratio: 0.5
Steals/game: 0.2
Blocks/game: 0.5



2017-18 FIU Basketball
FIU Individual Game-by-Game (as of Dec 30, 2017)
All games



#23 WHITAKER, Ronald

Opponent	Date	gs	min	Total		3-Pointers		Free throws		Rebounds				pf	a	t/o	blk	stl	pts	avg
				fg-fga	pct	3fg-fga	pct	ft-fa	pct	off	def	tot	avg							
FLORIDA MEMORIAL	11-10-17		6	1-3	.333	0-0	.000	1-2	.500	1	0	1	1.0	2	0	1	0	0	3	3.0
STETSON	11-12-17		6	1-3	.333	0-1	.000	0-0	.000	1	0	1	1.0	0	0	1	1	0	2	2.5
vs Elon	11-17-17		dnp	-	-	-	-	-	-	-	-	-	-	-	-	-	-	-	-	-
at Milwaukee	11-18-17		14	1-3	.333	0-1	.000	0-0	.000	1	2	3	1.7	0	0	0	1	0	2	2.3
vs Concordia-St. Paul	11-19-17		13	4-5	.800	1-1	1.000	0-0	.000	2	0	2	1.8	1	0	0	0	0	9	4.0
SOUTH CAROLINA	11-27-17		1	0-0	.000	0-0	.000	0-0	.000	0	0	0	1.4	3	0	0	0	0	0	3.2
FLORIDA NATIONAL	11-29-17		7	0-0	.000	0-0	.000	0-0	.000	0	0	0	1.2	3	2	0	0	1	0	2.7
SOUTH ALABAMA	12-02-17		10	1-2	.500	0-1	.000	0-0	.000	0	2	2	1.3	1	1	0	0	1	2	2.6
at USF	12-11-17		1	0-0	.000	0-0	.000	0-0	.000	0	0	0	1.1	0	0	0	0	0	0	2.3
at North Florida	12-13-17		16	3-5	.600	0-0	.000	0-0	.000	1	3	4	1.4	4	0	0	0	1	6	2.7
JMU	12-16-17		9	0-0	.000	0-0	.000	0-0	.000	1	0	1	1.4	1	0	3	0	0	0	2.4
FGCU	12-19-17		5	0-0	.000	0-0	.000	0-0	.000	0	0	0	1.3	1	0	1	0	0	0	2.2
HARTFORD	12-22-17		15	2-4	.500	0-1	.000	0-0	.000	1	4	5	1.6	2	0	1	1	0	4	2.3
FLORIDA ATLANTIC	12-30-17		dnp	-	-	-	-	-	-	-	-	-	-	-	-	-	-	-	-	-
Totals		0	103	13-25	.520	1-5	.200	1-2	.500	8	11	19	1.6	18	3	7	3	3	28	2.3

Games played: 12
Minutes/game: 8.6
Points/game: 2.3
FG Pct: 52.0
3FG Pct: 20.0
FT Pct: 50.0

Rebounds/game: 1.6
Assists/game: 0.3
Turnovers/game: 0.6
Assist/turnover ratio: 0.4
Steals/game: 0.3
Blocks/game: 0.3

#31 DOUGLAS, Michael

Opponent	Date	gs	min	Total		3-Pointers		Free throws		Rebounds				pf	a	t/o	blk	stl	pts	avg
				fg-fga	pct	3fg-fga	pct	ft-fa	pct	off	def	tot	avg							
FLORIDA MEMORIAL	11-10-17		19	1-4	.250	1-4	.250	1-2	.500	0	3	3	3.0	2	0	1	0	2	4	4.0
STETSON	11-12-17		22	1-5	.200	1-3	.333	0-2	.000	1	1	2	2.5	4	0	2	0	1	3	3.5
vs Elon	11-17-17		10	0-0	.000	0-0	.000	0-0	.000	0	1	1	2.0	0	0	0	0	1	0	2.3
at Milwaukee	11-18-17		19	1-6	.167	0-3	.000	0-0	.000	2	0	2	2.0	3	0	1	0	0	2	2.3
vs Concordia-St. Paul	11-19-17		28	4-10	.400	1-5	.200	7-10	.700	1	4	5	2.6	2	0	0	0	3	16	5.0
SOUTH CAROLINA	11-27-17		2	0-0	.000	0-0	.000	0-0	.000	0	0	0	2.2	0	0	0	0	0	0	4.2
FLORIDA NATIONAL	11-29-17		17	0-1	.000	0-1	.000	0-1	.000	1	5	6	2.7	1	0	0	0	1	0	3.6
SOUTH ALABAMA	12-02-17		dnp	-	-	-	-	-	-	-	-	-	-	-	-	-	-	-	-	-
at USF	12-11-17		3	0-0	.000	0-0	.000	0-0	.000	0	1	1	2.5	2	0	0	0	0	0	3.1
at North Florida	12-13-17		8	1-2	.500	0-0	.000	0-2	.000	1	0	1	2.3	1	0	0	0	0	2	3.0
JMU	12-16-17		3	0-1	.000	0-0	.000	0-0	.000	0	0	0	2.1	0	0	1	0	0	0	2.7
FGCU	12-19-17		20	0-2	.000	0-0	.000	7-10	.700	0	4	4	2.3	1	0	0	1	0	7	3.1
HARTFORD	12-22-17		11	0-1	.000	0-1	.000	0-0	.000	0	1	1	2.2	1	0	1	0	0	0	2.8
FLORIDA ATLANTIC	12-30-17		32	3-6	.500	1-2	.500	2-2	1.000	0	5	5	2.4	0	0	0	0	1	9	3.3
Totals		0	194	11-38	.289	4-19	.211	17-29	.586	6	25	31	2.4	17	0	6	1	9	43	3.3

Games played: 13
Minutes/game: 14.9
Points/game: 3.3
FG Pct: 28.9
3FG Pct: 21.1
FT Pct: 58.6

Rebounds/game: 2.4
Turnovers/game: 0.5
Steals/game: 0.7
Blocks/game: 0.1



2017-18 FIU Basketball
FIU Individual Game-by-Game (as of Dec 30, 2017)
All games

#32 HARVEY, Jay

Opponent	Date	gs	min	Total		3-Pointers		Free throws		Rebounds				pf	a	t/o	blk	stl	pts	avg
				fg-fga	pct	3fg-fga	pct	ft-fa	pct	off	def	tot	avg							
FLORIDA MEMORIAL	11-10-17		dnp	-	-	-	-	-	-	-	-	-	-	-	-	-	-	-	-	-
STETSON	11-12-17		10	0-0	.000	0-0	.000	0-0	.000	0	2	2	2.0	2	0	0	0	0	0	0.0
vs Elon	11-17-17		17	0-1	.000	0-0	.000	0-0	.000	0	2	2	2.0	2	0	0	0	0	0	0.0
at Milwaukee	11-18-17		23	0-0	.000	0-0	.000	0-0	.000	1	4	5	3.0	1	0	1	1	1	0	0.0
vs Concordia-St. Paul	11-19-17		11	1-1	1.000	0-0	.000	0-1	.000	1	0	1	2.5	3	0	1	0	1	2	0.5
SOUTH CAROLINA	11-27-17		28	1-1	1.000	0-0	.000	0-0	.000	3	1	4	2.8	2	0	2	1	0	2	0.8
FLORIDA NATIONAL	11-29-17	*	11	0-0	.000	0-0	.000	0-0	.000	0	0	0	2.3	3	0	0	0	0	0	0.7
SOUTH ALABAMA	12-02-17		19	0-2	.000	0-0	.000	1-2	.500	1	3	4	2.6	5	1	0	0	0	1	0.7
at USF	12-11-17		17	0-2	.000	0-0	.000	0-0	.000	1	1	2	2.5	4	0	2	0	0	0	0.6
at North Florida	12-13-17		2	0-1	.000	0-0	.000	0-0	.000	1	0	1	2.3	0	0	0	0	0	0	0.6
JMU	12-16-17		25	0-2	.000	0-0	.000	2-4	.500	0	3	3	2.4	3	0	1	0	0	2	0.7
FGCU	12-19-17	*	27	1-1	1.000	0-0	.000	0-2	.000	1	0	1	2.3	0	0	1	0	0	2	0.8
HARTFORD	12-22-17		5	0-0	.000	0-0	.000	0-0	.000	0	0	0	2.1	0	0	1	0	1	0	0.8
FLORIDA ATLANTIC	12-30-17		12	2-4	.500	0-0	.000	0-0	.000	1	2	3	2.2	1	0	0	0	0	4	1.0
Totals		2	207	5-15	.333	0-0	.000	3-9	.333	10	18	28	2.2	26	1	9	2	3	13	1.0

Games played: 13
Minutes/game: 15.9
Points/game: 1.0
FG Pct: 33.3
FT Pct: 33.3

Rebounds/game: 2.2
Assists/game: 0.1
Turnovers/game: 0.7
Assist/turnover ratio: 0.1
Steals/game: 0.2
Blocks/game: 0.2

#34 OSAGHAE, Osasumwen

Opponent	Date	gs	min	Total		3-Pointers		Free throws		Rebounds				pf	a	t/o	blk	stl	pts	avg
				fg-fga	pct	3fg-fga	pct	ft-fa	pct	off	def	tot	avg							
FLORIDA MEMORIAL	11-10-17		9	1-1	1.000	0-0	.000	0-0	.000	0	0	0	0.0	2	0	0	1	0	2	2.0
STETSON	11-12-17		dnp	-	-	-	-	-	-	-	-	-	-	-	-	-	-	-	-	-
vs Elon	11-17-17		dnp	-	-	-	-	-	-	-	-	-	-	-	-	-	-	-	-	-
at Milwaukee	11-18-17		3	0-0	.000	0-0	.000	0-0	.000	1	1	2	1.0	0	0	0	0	0	0	1.0
vs Concordia-St. Paul	11-19-17		dnp	-	-	-	-	-	-	-	-	-	-	-	-	-	-	-	-	-
SOUTH CAROLINA	11-27-17		7	0-0	.000	0-0	.000	0-2	.000	1	2	3	1.7	2	0	0	1	0	0	0.7
FLORIDA NATIONAL	11-29-17		11	0-1	.000	0-0	.000	0-0	.000	0	5	5	2.5	1	0	1	2	0	0	0.5
SOUTH ALABAMA	12-02-17		1	0-0	.000	0-0	.000	0-0	.000	0	0	0	2.0	0	0	0	0	0	0	0.4
at USF	12-11-17		4	0-0	.000	0-0	.000	0-0	.000	0	0	0	1.7	1	0	1	1	0	0	0.3
at North Florida	12-13-17		dnp	-	-	-	-	-	-	-	-	-	-	-	-	-	-	-	-	-
JMU	12-16-17		dnp	-	-	-	-	-	-	-	-	-	-	-	-	-	-	-	-	-
FGCU	12-19-17		12	1-1	1.000	0-0	.000	2-2	1.000	0	2	2	1.7	3	0	0	1	1	4	0.9
HARTFORD	12-22-17		9	2-2	1.000	0-0	.000	2-2	1.000	2	0	2	1.8	1	0	0	0	0	6	1.5
FLORIDA ATLANTIC	12-30-17		10	0-1	.000	0-0	.000	3-4	.750	2	4	6	2.2	3	0	1	1	0	3	1.7
Totals		0	66	4-6	.667	0-0	.000	7-10	.700	6	14	20	2.2	13	0	3	7	1	15	1.7

Games played: 9
Minutes/game: 7.3
Points/game: 1.7
FG Pct: 66.7
FT Pct: 70.0

Rebounds/game: 2.2
Turnovers/game: 0.3
Steals/game: 0.1
Blocks/game: 0.8



2017-18 FIU Basketball
FIU Individual Game-by-Game (as of Dec 30, 2017)
All games

#TM TEAM

Opponent	Date	gs	min	Total		3-Pointers		Free throws		Rebounds				pf	a	t/o	blk	stl	pts	avg
				fg-fga	pct	3fg-fga	pct	ft-fa	pct	off	def	tot	avg							
FLORIDA MEMORIAL	11-10-17		0	0-0	.000	0-0	.000	0-0	.000	2	2	4	4.0	0	0	0	0	0	0	0.0
STETSON	11-12-17		0	0-0	.000	0-0	.000	0-0	.000	3	6	9	6.5	0	0	1	0	0	0	0.0
vs Elon	11-17-17		0	0-0	.000	0-0	.000	0-0	.000	2	3	5	6.0	0	0	0	0	0	0	0.0
at Milwaukee	11-18-17		0	0-0	.000	0-0	.000	0-0	.000	0	1	1	4.8	0	0	0	0	0	0	0.0
vs Concordia-St. Paul	11-19-17		0	0-0	.000	0-0	.000	0-0	.000	2	1	3	4.4	0	0	0	0	0	0	0.0
SOUTH CAROLINA	11-27-17		0	0-0	.000	0-0	.000	0-0	.000	1	1	2	4.0	0	0	2	0	0	0	0.0
FLORIDA NATIONAL	11-29-17		0	0-0	.000	0-0	.000	0-0	.000	2	4	6	4.3	0	0	2	0	0	0	0.0
SOUTH ALABAMA	12-02-17		0	0-0	.000	0-0	.000	0-0	.000	2	2	4	4.3	0	0	0	0	0	0	0.0
at USF	12-11-17		0	0-0	.000	0-0	.000	0-0	.000	2	1	3	4.1	0	0	0	0	0	0	0.0
at North Florida	12-13-17		0	0-0	.000	0-0	.000	0-0	.000	0	4	4	4.1	0	0	0	0	0	0	0.0
JMU	12-16-17		0	0-0	.000	0-0	.000	0-0	.000	2	2	4	4.1	0	0	1	0	0	0	0.0
FGCU	12-19-17		0	0-0	.000	0-0	.000	0-0	.000	3	2	5	4.2	0	0	1	0	0	0	0.0
HARTFORD	12-22-17		0	0-0	.000	0-0	.000	0-0	.000	2	0	2	4.0	0	0	0	0	0	0	0.0
FLORIDA ATLANTIC	12-30-17		0	0-0	.000	0-0	.000	0-0	.000	1	2	3	3.9	0	0	0	0	0	0	0.0
Totals		0	0	0-0	.000	0-0	.000	0-0	.000	24	31	55	3.9	0	0	7	0	0	0	0.0

Games played: 14

Rebounds/game: 3.9

Turnovers/game: 0.5