



# 2016-17 @FIUHOOPS GAME NOTES

FIUSports.com



/FIUMensBball



@FIUHoops



fiuathletics

MBB CONTACT: Michael Hogan, Director of Sports Information • Office: (305) 348-1496 • Cell: (813) 469-0616 • Twitter: @mihogan

## FIU vs. UTEP

Thursday, January 12, 2017 • 9 p.m. (ET) • Don Haskins Center • El Paso, Texas • C-USA TV

### 2016-17 SCHEDULE

Date	(Ranking) Opponent (TV)	Time/Result
N11	Florida Memorial (CUSA TV)	W, 76-57
N14	at Stetson (ESPN3)	L, 82-67

#### RED DIAMOND ROUNDBALL CLASSIC MOBILE, ALABAMA

N18	at South Alabama	L, 69-64 (ot)
N19	vs. Jacksonville	L, 78-75 (ot)
N20	vs. Youngstown State	L, 78-73

N23	Ave Maria (CUSA TV)	W, 89-72
N27	Binghamton (CUSA TV)	W, 74-57
N30	at Elon	L, 84-81 (ot)

D4	at No. 20/23 South Carolina (SECN+)	L, 70-54
D11	at Florida Gulf Coast (ESPN3)	L, 82-63
D15	Georgia Southern (CUSA TV)	L, 75-68
D17	Northern Illinois (CUSA TV)	L, 60-53
D21	North Florida (CUSA TV)	W, 78-54
D31	Marshall * (CUSA TV)	L, 94-70

J2	Western Kentucky * (FCS)	L, 69-66
J7	at Florida Atlantic * (ASN)	L, 73-64
J12	at UTEP *	9 p.m.
J14	at UTSA * (Spectrum Sports)	4 p.m.
J19	Middle Tennessee * (CUSA TV)	7 p.m.
J21	UAB * (CUSA TV)	7 p.m.
J26	Florida Atlantic * (CUSA TV)	7 p.m.

F2	at Old Dominion *	7 p.m.
F4	at Charlotte *	7 p.m.
F9	Rice * (CUSA TV)	7 p.m.
F11	North Texas * (CUSA TV)	7 p.m.
F16	at Southern Miss *	8 p.m.
F18	at Louisiana Tech *	7 p.m.
F23	UTSA * (CUSA TV)	7 p.m.
F25	UTEP * (CUSA TV)	7 p.m.

M2	at Middle Tennessee * (ESPN3)	7:30 p.m.
M4	at UAB * (College Insiders)	8 p.m.

#### CONFERENCE USA TOURNAMENT

##### BIRMINGHAM, ALA.

M8	C-USA First Round (College Insiders)	TBD
M9	C-USA Quarterfinals (ASN)	TBD
M10	C-USA Semifinals (CBSSN)	TBD
M11	C-USA Championship (CBSSN)	TBD

\* Conference USA Game

All times are Eastern Time and subject to change  
Ranking is Associated Press/USA Today

CUSA TV (Conference USA Television) | SECN+ (SEC Network Plus/WatchESPN) | FCS (Fox College Sports) | ASN (American Sports Network) | CBSSN (CBS Sports Network) | Spectrum Sports (San Antonio)

### GAME 17

#### FIU

##### PANTHERS

Record 4-12, 0-3 C-USA  
Last Game L, 73-64 vs. FAU  
January 7, 2017

Head Coach Anthony Evans  
Alma Mater St. Thomas Aquinas, 1994  
Career Record 147-158/10th season  
Record at FIU 48-64/Fourth season  
Top Players

Donte McGill (18.8 ppg, 43.8% FG)

Michael Kessens (14.1 ppg, 10.1 rpg)



#### UTEP

##### MINERS

Record 2-13, 0-3 C-USA  
Last Game L, 73-65 at Southern Miss  
January 7, 2017

Head Coach Tim Floyd  
Alma Mater Louisiana Tech, 1977  
Career Record 452-270/23rd season  
Record at school 124-90/Seventh season  
Top Players

Omega Harris (17.4 ppg, 46.4 FG%)

Dominic Artis (15.1 ppg, 6.5 rpg)



#### GAMEDAY INFORMATION

TV/Video UTEPathletics.com  
Radio/Audio UTEPathletics.com  
Live Stats FIUSports.com  
Series UTEP leads series, 7-1  
Twitter @FIUHoops  
Tickets For ticket information, contact the UTEP athletic ticket office at (915) 747-6150.

### QUICK HITS






■ The Panthers continue their three-game road stretch on Jan. 12 when they travel to El Paso, Texas to face UTEP ... Tipoff at the Don Haskins Center is scheduled for 9 p.m. (ET) ... This will be FIU's only trip to the Lone Star State after making two Texas swing trips during the 2015-16 campaign (UTSA/UTEP and North Texas/Rice) ... The Panthers will complete their trek through the Southwest on Jan. 14 when they head to San Antonio to face UTSA at 4 p.m. (ET).

■ The Panthers are coming off a 73-64 loss to Florida Atlantic on Jan. 7 in Boca Raton ... The loss snapped a six-game winning streak in the series for FIU against the Owls ... Michael Kessens paced the way with 21 points and 11 re-

bounds, both game-highs, marking his seventh double-double of the season, and the 20th of his collegiate career ... Eric Nottage scored 11 points.

■ McGill leads the team in scoring through 16 games this season, averaging 18.8 points-per-contest ... Kessens is averaging a double-double, netting 14.1 points-per-game, good enough for second on the team, and a team-high 10.1 rebounds-per-outing ... His rebounding average is tops in Conference USA and 25th in NCAA Division I (through games of Jan. 10) ... Eric Nottage is third in scoring, averaging 9.8 points-per-game.

### FIU PROBABLE STARTERS

				
G • 2 • Sr.	G • 11 • Sr.	G • 4 • So.	F • 24 • Jr.	F • 0 • Gr.
<b>DONTE MCGILL</b>	<b>ANTHONY BOSWELL</b>	<b>KIMAR WILLIAMS</b>	<b>CAMERON SMITH</b>	<b>MICHAEL KESSENS</b>
Points/Gm 18.8	Points/Gm 3.1	Points/Gm 6.3	Points/Gm 2.5	Points/Gm 14.1
Rebounds/Gm 3.7	Rebounds/Gm 1.4	Rebounds/Gm 2.7	Rebounds/Gm 2.9	Rebounds/Gm 10.1
Assists/Gm 1.1	Assists/Gm 0.4	Assists/Gm 2.8	Blocks/Gm 0.9	Assists/Gm 1.2
Steals/Gm 0.7	Steals/Gm 0.5	Steals/Gm 1.1	Steals/Gm 0.3	Steals/Gm 0.5

FIUSports.com | @FIUHoops

# THE FIU PANTHERS

## QUICK FACTS

### The University

Name of School	FIU
City/Zip Code	Miami, Fla. 33199
Founded/Opened	1965/1972
Enrollment	56,000
Nickname	Panthers
Arena	Lime Court at FIU Arena
Capacity	5,000
Affiliation	NCAA Division I
Conference	Conference USA
President	Dr. Mark B. Rosenberg
Faculty Representative	Dr. Pete E.C. Markowitz
Exec. Dir. of Sports & Entertainment	Pete Garcia
Senior Woman Administrator	Julie Berg
Ticket Office Phone	305-FIU-GAME (348-4263)

### Basketball History

First Year	1981-82
All-Time Record*	392-605/.393 (36th year)
Actual On-Court Record	408-589/.409
All-Time C-USA Record	22-33/.400 (fourth season)
All-Time Sun Belt Record**	71-160/.307 ('98-'99 - '12-'13)
Actual On-Court Sun Belt	80-160/.333
All-Time TAAC Record	58-48/.547 ('91-'92 - '97-'98)
All-Time Post-Season	18-22 (.455)***
C-USA Tournament	1-2
Sun Belt Tournament	9-14 (.643)***
TAAC Tournament	8-5
TAAC Champions	1995
NCAA Tournament	0-1
Years in NCAA Tourn./Last	1/1995
Last NCAA opponent	UCLA
Result	Lost, 92-56, NCAA First Round
Post-Season NIT	N/A
All-Time Division I Record	325-499/.394 (292-499/.369)*
All-Time Division II Record	84-77/.522 ('81-'82 - '86-'87)

\* Vacated 32 wins from 2002-03 to 2005-06 due to NCAA sanctions.

\*\* Vacated nine conference wins from 2003-04 to 2005-06 due to NCAA sanctions.

\*\*\* Vacated three conference tourney wins due to NCAA sanctions.

### Coaching Staff

Head Coach	Anthony Evans
Alma Mater, Year	St. Thomas Aquinas '94
Record at FIU (Years)	48-64 (fourth season)
Career Record	147-158 (10th season)
C-USA Record	22-33 (third season)
Assistant Coaches	Mike Gillian Spencer Wright Eric Pastrana
Director of Basketball Operations	Jarrett Lockhart
Assist. Director of Basketball Operations	Mike Oliva
Assist Strength & Conditioning	Thomas Carroll
Certified Athletic Trainer	Ben McGrath

### Athletic Media Relations

Men's Basketball SID	Michael Hogan
Office Phone	(305) 348-1496
Cell Phone	(813) 469-0616
E-mail	mihogan@fiu.edu
SID Fax	(305) 348-2963
Press Row Phone	(305) 348-3702
Web Site	FIUSports.com
Mailing Address	FIU-Modesto A. Maidique Campus 11200 SW 8 St. FIU Arena, Room 211 Miami, Fla. 33199

## HEAD COACH ANTHONY EVANS



- **Head Coach • St. Thomas Aquinas (N.Y.) (1994)**
- **147-158 (.482) Overall (10th Season) • 48-64 (.428) at FIU (Fourth Season)**
- **Family • Wife, Kisha; Son, Anthony**
- **Date of Birth • March 25, 1970 in Brooklyn, N.Y.**

- Named the eighth head basketball coach at FIU on April 16, 2013.
- Picked up his first win as the head coach at FIU with a 66-58 victory over Kennesaw State on Nov. 10, 2013. The win also marked the 100th-career victory for Evans.
- During the 2015-16 season, Evans continued to watch over the development of All-Conference USA second team member - and NABC All-District honoree Adrian Diaz, one of the top defenders in C-USA. Diaz would become the all-time leader in blocked shots at FIU during his senior campaign. In addition, junior college transfer, Donte McGill rose to be one of the top offensive players in the league averaging 16.1 points-per-game, good enough for eighth in C-USA.
- During the 2014-15 campaign, Evans saw two of his players earn All-Conference USA honors. Dennis Mavin earned second team honors while Adrian Diaz was named to the All-C-USA Defensive Team. Diaz finished the year as the league leader in blocked shots per game (3.0 bpg), and was sixth in NCAA Division I in total blocked shots (99) and seventh in blocked shots per game.
- In his first season at the helm, led FIU to a 15-win season. FIU picked up a big 72-61 victory over cross-state rival and 2012 Sweet Sixteen squad Florida Gulf Coast on Dec. 7 at FIU Arena. FIU earned seven Conference USA wins in its inaugural season in the league, including two victories over rival Florida Atlantic.
- Coached Tylmell Murphy to a Second-Team All-C-USA honor for his play during the 2013-14 season. Murphy finished the year averaging 16.6 points-per-game (No. 4 in the conference) on 58.6 percent shooting from the floor (No. 4 in the conference; No. 18 nationally).
- During his time with the Spartans, Evans amassed a 99-94 record, including back-to-back, 20-win seasons (26-10 in 2011-12 & 21-12 in 2012-13).
- During the 2012-13 season, led Norfolk State to an undefeated Mid-Eastern Athletic Conference regular season mark (16-0) en route to being named the MEAC Coach of the Year and the team's second-straight post-season berth with an automatic bid to the 2013 National Invitation Tournament (NIT).
- Was finalist for the Ben Jobe Award for the 2012-13 campaign, presented to the top minority coach in Division I basketball. He was also named a finalist for the Hugh Durham Award, presented to the top mid-major coach in Division I, and the Jim Phelan Award, presented to the top Division I coach.
- In 2011-12, took the Spartans to new heights with the program's first-ever Mid-Eastern Athletic Conference (MEAC) title and perhaps the biggest upset in NCAA Tournament history. In the 2012 NCAA Tournament, the Evans-led Spartans knocked off the No. 2 seed Missouri Tigers, 86-84, becoming the fifth No. 15 seed (at the time) to defeat a No. 2 seed.



Click to view Anthony Evans' complete bio at FIUSports.com

### Anthony Evans Career Coaching Record

Year	School	Over.	Conf.	Postseason
2007-08	Norfolk State (MEAC)	16-15	11-5	
2008-09	Norfolk State (MEAC)	13-18	9-7	
2009-10	Norfolk State (MEAC)	11-19	9-7	
2010-11	Norfolk State (MEAC)	12-20	8-8	
2011-12	Norfolk State (MEAC)	26-10	13-3	NCAA 2nd Rd.
2012-13	Norfolk State (MEAC)	21-12	16-0	NIT 1st Rd.
2013-14	FIU (C-USA)	15-16	7-9	
2014-15	FIU (C-USA)	16-17	8-10	
2015-16	FIU (C-USA)	13-17	7-10	
2016-17	FIU (C-USA)	4-12	0-3	
<b>Totals</b>		<b>147-158</b>	<b>88-62</b>	



## THE PANTHERS AT A GLANCE

No.	Name	Ppg.	Rpg.	App.	Notable
0	Michael Kessens	14.1	10.1	1.2	21 pts, 11 rbs at FAU; 14 pts, 10 rbs at South Carolina; 17 pts, FIU record 23 rbs at Elon
1	Elmo Stephen	7.2	2.0	0.9	Career-high 20 pts, 7 rbs vs. Ave Maria; 15 pts, 71.4% FG vs. UNF; 13 ppg in last 3 GP
2	Donte McGill	18.8	3.7	1.1	27 pts at Elon; 25 pts at FGCU; 8 20-plus-point games in '16-17
4	Kimar Williams	6.3	2.7	2.8	Career-high 15 pts vs. GSU; 8 pts, 4 rbs, 4 asts, 8 rbs, 7 asts vs. Northern Illinois
5	Eric Lockett	4.4	2.7	2.1	Scored a career-high 12 pts, 5 rbs at Stetson; 8 pts, 2 rbs, 2 stls at FAU
10	Hassan Hussein	1.8	1.1	0.0	Season-high 6 pts, 3 rbs, 16 MP vs. Northern Illinois; 4 pts, 2 rbs, 1 blk, 1 stl vs. UNF
11	Anthony Boswell	3.1	1.4	0.4	10 pts, 4 rbs at South Carolina; 9 pts, 2 asts vs. Northern Illinois
12	Eric Nottage	9.8	4.5	2.1	Career-high 20 pts at Stetson, South Carolina; 18 pts at South Alabama; 16 pts, 9 rbs at Elon
20	Richard Bivens	3.2	2.7	0.0	Career-high 13 pts vs. Ave Maria; Started 6-of-10 GP
23	Ronald Whitaker	2.2	1.3	0.0	Scored a career-high tying 5 pts at FGCU; 4 pts, career-high 5 rbs at FAU
24	Cameron Smith	2.5	2.9	0.1	6 pts, 6 rbs, 1 blk, 1 stl vs. UNF; 4 pts, 8 rbs, 1 blk, 1 stl at South Carolina
31	Michael Douglas	3.0	1.1	0.3	11 pts at Elon; 8 pts vs. UNF; 6 pts vs. GSU; 6 pts, 4 rbs at FAU
32	Jay Harvey	0.0	0.0	0.0	Has played just three years of organized basketball; Transfer from Shawnee CC
34	Osasumwen Osaghae	0.0	0.0	0.0	Played in his first collegiate game against UNF; FIU's lone freshman newcomer

# GAMEDAY INFO

## QUICK HITS

■ Anthony Evans is in his fourth season as head coach of the Panthers, and his 10th season overall ... FIU's game against Georgia Southern on Dec. 15 was Evans' 300th of his head coaching career.

## UP NEXT FOR FIU

■ Following Thursday's game with the Miners, FIU will travel to San Antonio to face UTSA on Jan. 14 at 4 p.m. (ET)

■ The Panthers don't return home until Jan. 19, when they face defending Conference USA Tournament champion Middle Tennessee (7 p.m.) and then UAB on Jan. 21 (7 p.m.).

## SCOUTING UTEP

■ UTEP comes into its game with FIU with a 2-13 record and an 0-3 mark in Conference USA play ... The Miners have dropped their last 12 straight after starting the season winning two out of their first three games ... UTEP is coming off a 73-65 loss at Southern Miss on Jan. 7 in Hattiesburg, Mississippi.

## THE MATCHUP

■ Thursday's game will be the first home game for the Miners since Dec. 22 against UC Irvine ... UTEP has played its first three Conference USA games on the road, at UTSA (L, 67-55) on Jan. 1, at Louisiana Tech (L, 64-44) on Jan. 5 and most recently at Southern Miss.

■ Omega Harris leads the team in scoring, averaging 17.4 points-per-game on the year, while Dominic Artis and Matt Williams are netting 15.1 and 10.1 points-per-game, respectively ... Artis is also the team leader in rebounds, grabbing 6.5 per contest.

## THE SERIES AGAINST THE MINERS

■ UTEP comes into Thursday's game with FIU holding a commanding 7-1 series lead, dating back to the 1998-99 season ... The Panthers are 0-3 at home, 1-2 in El Paso, and 0-2 in neutral site games with those contests taking place over the last two seasons in the Conference USA Tournament.

## TALE OF THE TAPE

### The UTEP Series

Series Record	UTEP leads series, 7-1
FIU at home	UTEP leads series, 3-0
FIU at UTEP	UTEP leads series, 2-1
FIU at neutral site	UTEP leads series, 2-0
First meeting	Dec. 20, 1998 (L, 76-73)
Last meeting	March 9, 2016 (L, 84-77)
Last FIU win	Jan. 23, 2016 (79-69)
Last UTEP win	March 9, 2016 (84-77)
Current streak	UTEP, two wins

## Statistical Comparison

FIU		UTEP
4-12	Overall Record	2-13
45.1	Field Goal%	44.8
32.0	3-Pt. Field Goal%	33.9
73.1	Free Throw%	65.1
45.8	Oppt. Field Goal%	45.4
36.4	Oppt. 3-Pt. Field Goal%	38.3
67.9	Oppt. Free Throw%	69.3
36.4	Rebounding Avg.	33.1
+5.6	Rebounding Margin	-1.5
10.6	Assists/Gm.	14.9
14.3	Turnovers/Gm.	15.3
2.3	Blocks/Gm.	3.6
5.5	Steals/Gm.	5.5
69.7	Points/Gm.	67.1
72.1	Points Allowed/Gm.	72.9

## 2016-17 @ FIUHOOPS ROSTER

No.	Name	P	Ht.	Wt.	Yr.	Hometown/Previous School/High School
0	Michael Kessens	F	6-9	225	Gr.	Nyon, Switzerland/Alabama/Longwood/Lyce Europe Robert Schumann
1	Elmo Stephen	F	6-7	210	Sr.	Auburndale, Fla./Tallahassee CC/Auburndale
2	Donte McGill	G	6-3	190	Sr.	Newark, Del./Vincennes/Goldey-Beacom/Mont Clare Academy
4	Kimar Williams	G	6-1	175	So.	Philadelphia, Pa./Constitution
5	Eric Lockett	G	6-5	200	So.	Warner Robins, Ga./Chipola CC/George Mason/Whitefield Acad
10	Hassan Hussein	F	6-9	225	R-So.	Lorton, Va./Mt. Zion Prep
11	Anthony Boswell	G	6-6	187	Sr.	Bronx, N.Y./St. Patrick (N.J.)
12	Eric Nottage	G	6-2	185	Sr.	Miami, Fla./Tallahassee CC/Miami Northwestern
20	Richard Bivens	F	6-9	185	Jr.	Bakersfield, Calif./East Los Angeles CC/Ridgeview
23	Ronald Whitaker	G/F	6-7	205	Jr.	Washington, D.C./SW Tennessee CC/Riverdale Baptist
24	Cameron Smith	F	6-7	220	Jr.	Tallahassee, Fla./Tallahassee CC/Leon
31	Michael Douglas	F	6-5	210	So.	Sachse, Texas/Sachse
32	Jay Harvey	F	6-9	255	Jr.	Chicago, Ill./Shawnee CC/TF North
34	Osasumwen Osaghae	F	6-7	250	Fr.	Miami, Fla. (Robert Morgan H.S. {Southridge Senior H.S.})

**Head Coach:** Anthony Evans (St. Thomas Aquinas '94) - Fourth Season

**Assistant Coach:** Mike Gillian (North Adams State '89) - Fourth Season

**Assistant Coach:** Spencer Wright (Oklahoma Baptist '95) - Second Season

**Assistant Coach:** Erik Pastrana (Florida State '07) - First Season

**Director of Basketball Operations:** Jarrett Lockhart (Pittsburgh '00)

**Assistant Director Of Basketball Operations:** Mike Oliva (FIU '12, '14)

**Assistant Strength & Conditioning Coach:** Thomas Carroll (Miami '05)

**Certified Athletic Trainer:** Ben McGrath (Capitol '10, UConn '12)

### Pro-Nun-See-A-Shuns

Richard Bivens	BIV-ins
Anthony Boswell	BOZ-well
Hassan Hussein	HAH-sahn WHO-sane
Michael Kessens	KESS-ins
Eric Lockett	LOCK-it
Osasumwen Osaghae	Oh-SAH-soo
	Oh-SAH-guy
Kimar Williams	Ka-MAR

## FIU Career Stats vs. UTEP

No.	Name	G	Ppg	Rpg	App
0	Kessens	0	0.0	0.0	0.0
1	Stephen	3	10.7	3.0	0.0
2	McGill	3	18.7	5.3	2.0
4	Williams	3	4.3	3.3	3.7
5	Lockett	0	0.0	0.0	0.0
10	Hussein	2	3.5	1.0	0.0
11	Boswell	6	3.0	0.7	1.0
12	Nottage	3	3.3	4.7	3.7
20	Bivens	0	0.0	0.0	0.0
23	Whitaker	0	0.0	0.0	0.0
24	Smith	3	2.7	2.0	0.0
31	Douglas	3	0.0	1.0	0.0
32	Harvey	0	0.0	0.0	0.0
34	Osaghae	0	0.0	0.0	0.0

## Panthers' Career Starts

No.	Name	12-13	13-14	14-15	15-16	16-17	Tot	GP
0	Kessens	33*	-	10*	21*	15	79	113*
1	Stephen	-	-	-	0	2	2	37
2	McGill	-	-	-	28	15	43	46
4	Williams	-	-	-	22	14	36	48
5	Lockett	-	-	-	-	4	4	21*
10	Hussein	-	-	1	0	0	1	22
11	Boswell	-	11	3	32	8	54	106
12	Nottage	-	-	-	10	6	16	48
20	Bivens	-	-	-	-	6	6	10
23	Whitaker	-	-	-	-	0	0	10
24	Smith	-	-	-	2	10	11	43
31	Douglas	-	-	-	0	0	0	41
32	Harvey	-	-	-	-	0	0	0
34	Osaghae	-	-	-	-	0	0	1

\* Includes games played at a previous Division I school

## @ FIUHOOPS WEEKLY MEDIA PLANNER

MON. 9	TUE. 10	WED. 11	THURS. 12	FRI. 13	SAT. 14	SUN. 15
Classes begin Practice 4:30 p.m.	Practice 4:30 p.m.	Travel to El Paso Practice TBA	Practice 11 a.m. FIU at UTEP, 9 p.m. ET	Travel to San Antonio Practice TBA	FIU at UTSA, 4 p.m. ET	Travel to Miami Off
MON. 16	TUE. 17	WED. 18	THURS. 19	FRI. 20	SAT. 21	SUN. 22
Martin Luther King Day Practice, 4:30 p.m.	Practice, 4:30 p.m.	Practice, 4:30 p.m.	FIU vs. Middle Tennessee, 7 p.m.	Practice, 4:30 p.m.	FIU vs. UAB, 7 p.m.	Off

## FIU Streaks/Records

2016-17 Overall Record	4-12
FIU at home	4-4
FIU on the Road	0-6
Neutral Site	0-2
Won/Loss Streak	Lost three games
2015-16 Overall Record	13-19
2015-16 after 16 games	8-8
2015-16 after 17 games	9-8
2015-16 after 18 games	9-9



# TEAM NOTES

## FIU WHEN ...

Leading at halftime	3-1
Trailing at halftime	0-8
Tied at halftime	1-3
Overtime	0-3
FIU shoots 50% or better from field	4-1
FIU shoots 40-49% from field	0-6
FIU shoots under 40% from field	0-5
Opp. shoots 50% or better from field	0-5
Opp. shoots 40-49% from field	2-5
Opp. shoots under 40% from field	2-2
FIU outrebounds opponent	4-9
Opp. outrebounds FIU	0-2
Tied in rebounds	0-1
FIU records 10 or more steals	0-0
FIU records 15 or more assists	1-1
FIU commits less than 15 turnovers	2-6
FIU commits 15 or more turnovers	2-5
FIU commits less turnovers than opp.	2-3
FIU commits more turnovers than opp.	2-9
FIU shoots 70% or better from the line	2-8
FIU shoots under 70% from the line	2-4
FIU scores 59 points or less	0-2
FIU scores between 60-69 points	0-6
FIU scores between 70-79 points	3-3
FIU scores between 80-89 points	1-1
FIU scores between 90-99 points	0-0
FIU scores more than 100 points	0-0
Two or less Panthers score in double figures	1-5
Three Panthers score in double figures	0-4
Four or more Panthers score in double figures	3-3
FIU plays at Lime Court at FIU Arena	4-4
FIU plays on the road	0-6
FIU plays at a neutral site	0-2
Playing in November	3-5
Playing in December	1-5
Playing in January	0-2
Playing in February	0-0
Playing in March	0-0
Playing on Saturday	0-4
Playing on Sunday	1-3
Playing on Monday	0-2
Playing on Tuesday	0-0
Playing on Wednesday	2-1
Playing on Thursday	0-1
Playing on Friday	1-1
Playing during the afternoon	0-6
Playing during the evening	4-6
On television	0-2
In-season tournament/classic games	0-3
Postseason tournament games	0-0
Games decided by three points or less	0-3
Games decided by four to 10 points	0-5
Games decided by 11-20 points	3-3
Games decided by more than 20 points	1-1
Wearing white uniforms	3-3
Wearing blue uniforms	0-6
Wearing gold uniforms	1-3

## SCORING MARGINS

### Points: Margin of victory

1	2	3	4	5	6	7	8	9	10+
0	0	0	0	0	0	0	0	0	4

### Points: Margin of defeat

1	2	3	4	5	6	7	8	9	10+
0	0	3	0	2	0	2	0	1	4

## FIU all-time against UTEP:

Dec. 20, 1998	A	L, 73-76
Jan. 2, 2000	H	L, 81-88
Feb. 15, 2014	A	L, 71-84 (C-USA)
Feb. 7, 2015	H	L, 64-67 (C-USA)
March 12, 2015	N	L, 71-83 (C-USA)
Jan. 23, 2015	A	W, 79-69 (C-USA)
Feb. 11, 2016	H	L, 84-74 (C-USA)
March 9, 2016	N	L, 85-77 (C-USA)

## LAST YEAR AGAINST UTEP

■ FIU dropped two of three games during the 2015-16 season against UTEP ... The Panthers defeated the Miners in the first meeting of the season, 79-68, for their first-ever win against UTEP on Jan. 23 ... The Miners won the final two meetings of the season, 84-74, on Feb. 11 in Miami and 85-77 on March 9 in the Conference USA Tournament.

### In the first meeting ...

■ FIU pulled off a thrilling 79-69 win at UTEP on Jan. 23, 2016 to complete a sweep of the Lone Star state ... The Panthers defeated UTSA, 72-56, just one game prior on Jan. 21.

■ FIU led for all but 3:15 of the game, and by as many as 21 points - 64-43 with 10:43 left in the game - before the Miners staged a furious comeback to cut the lead to three, 70-67 with 2:48 left ... Eric Nottage, however, stopped the bleeding and ended a four-plus minute scoring drought, hitting his only field goal of the game, a three-point shot, with 2:22 left in the game to put the Panthers up 73-67.

■ Adrian Diaz led three FIU players in double-digits with 20 points on 7-of-10 shooting from the field and 6-of-8 from the free throw line ... Daviyon Draper chipped in 17 points and 10 rebounds for his fifth double-double of the season - and second-straight - and the sixth of his career ... Donte McGill also added 16 points on 8-of-13 shooting in the win.

■ The Panthers shot an impressive 53.4 percent (31-of-58) from the field - their second best shooting performance of the season (Louisiana Tech, 56.9 percent, 33-of-58) - which included hitting at a 44.4 percent (8-of-18) clip from three-point range.

### In the second meeting ...

■ FIU dropped a tough 84-74 loss to UTEP on Feb. 11 ... The setback marked the Panthers' fifth-straight loss.

■ Elmo Stephen scored a career-high tying 18 points to lead four Panthers in double figures ... Donte McGill chipped in with 16 points and Adrian Diaz and Daviyon Draper added 12 points apiece ... Draper also led the team on the glass grabbing seven rebounds.

■ The Panthers shot 49.1 percent (26-of-53) from the field, but, were snake bit from the free throw line hitting just 46.9 percent (15-of-32) of their shots.

### In the Conference USA Tournament ...

■ The FIU men's basketball team's season came to a close as the No. 11 seeded Panthers dropped a hard-fought 85-77 contest to No. 6 seed UTEP in the second round of the Conference USA Tournament at Legacy Arena in Birmingham, Alabama.

■ The Panthers got its offensive production during the night from the same trio that has been pacing the way all season long ... Donte McGill poured in 24 points while Daviyon Draper chipped in 17 points and Adrian Diaz added 14 points and a game-high 11 rebounds for his ninth double-double of the season, and the 15th of his career.

■ FIU shot 42.1 percent (24-of-57) from the field on the night and 75 percent (21-of-28) from the free-throw line ... The Panthers also dominated the boards outrebounding UTEP, 43-24, including 21-7 on the offensive glass which led to 25 second chance points ... Unfortunately, FIU committed 17 turnovers leading to 30 Miners' points in the game.

## SCOUTING UTSA

■ UTSA begins the week with a 7-9 record and a 2-1 mark in Conference USA play ... The Roadrunners already surpassed their win total posted last season (5-27) ... UTSA has won four of its last five and five of its last seven games after starting the season 2-7.

■ Jeff Beverly leads two players in double figures in the scoring column, averaging 15.0 points-per-game and Nick Billingsley is scoring 11.1 points-per-contest ... Byron Frohnen, who is third on the team in scoring at an 8.2 point-per-game clip, is also the team's top rebounder, grabbing 6.7 boards-per-contest.

## THE SERIES AGAINST THE ROADRUNNERS

■ FIU and UTSA have met just six times all-time, with the Panthers leading the all-time series, 4-2 ... The Panthers are 1-2 in the all-time series at home, however FIU won both of its games in San Antonio ... FIU is 1-0 in neutral site games ... The Panthers are winners of their last three-straight against the Roadrunners.

## @ FIUHOOPS STARTING LINEUPS (W-L)

Forward	Forward	Forward/Guard	Guard	Guard	W-L
Kessens	Smith	Stephen	Williams	McGill	1-0
Kessens	Smith	Lockett	Williams	McGill	0-2
Kessens	Bivens	Nottage	Williams	McGill	0-3
Smith	Bivens	Boswell	Williams	McGill	1-0
Kessens	Bivens	Boswell	Williams	McGill	1-1
Kessens	Smith	Boswell	Williams	Nottage	0-1
Kessens	Stephen	Lockett	Nottage	McGill	0-1
Kessens	Smith	Lockett	Nottage	McGill	0-1
Kessens	Smith	Boswell	Williams	McGill	1-3

# TEAM NOTES

## FIU all-time against UTSA:

Nov. 17, 2001	H	L, 65-71
Feb. 13, 2014	A	W, 80-72 (C-USA)
Feb. 5, 2015	H	L, 63-74 (C-USA)
March 11, 2015	N	W, 57-54 (C-USA)
Jan. 21, 2016	A	W, 72-56 (C-USA)
Feb. 13, 2016	H	W, 79-65 (C-USA)

## LAST YEAR AGAINST UTSA

■ FIU swept the season series with UTSA last year with a 72-56 win in San Antonio on Jan. 23 and a 79-65 victory in Miami on Feb. 13.

### In the first meeting ...

■ FIU got its Texas swing off on a positive note with a 72-56 victory over UTSA on Jan. 23 in San Antonio ... The win was the Panthers' sixth in their last eight games.

■ Donte McGill led three players in double figures with a game-high 23 points, while Adrian Diaz and Daviyon Draper added 12 and 11 points, respectively ... Draper also grabbed a game-high 12 rebounds for his fourth double-double of the season, and the fifth of his career ... All 10 of the Panthers' players found the scoring column.

■ FIU shot 43.9 percent (25-of-57) from the field in the win, and outrebounded the Roadrunners, 44-32, including 11-7 on the offensive glass ... The Panthers' 11 offensive boards led to 14 second chance points.

### In the second meeting ...

■ FIU snapped its five-game losing streak on Feb. 13 with a 79-65 win over UTSA in Miami ... In addition, the victory also snapped the Panthers' four-game home-losing streak ... FIU's last home win, prior to UTSA, was an 88-74 win over Louisiana Tech on Jan. 14.

■ Donte McGill scored a team-high 20 points, while Daviyon Draper and Adrian Diaz chipped in with 18 and 17 points, respectively ... Diaz also grabbed a game-high nine rebounds in the win ...

■ The Panthers shot 57.7 percent (30-of-52) from the field on the night, including a blistering 60 percent (15-of-25) from the floor in the second half.

## C-USA STANDINGS

(Through Jan. 7, 2016)

	C-USA	Pct.	Over.	Pct.
Marshall	4-0	1.000	11-6	.647
Middle Tennessee	3-0	1.000	13-3	.813
Old Dominion	3-1	.750	10-6	.625
WKU	3-1	.750	9-8	.529
Louisiana Tech	2-1	.667	10-6	.625
UAB	2-1	.667	9-7	.563
UTSA	2-1	.667	7-9	.438
Southern Miss	2-1	.667	5-10	.333
Florida Atlantic	1-2	.333	5-9	.357
Rice	1-3	.250	11-6	.647
Charlotte	1-3	.250	7-8	.467
FIU	0-3	.000	4-12	.250
UTEP	0-3	.000	2-13	.133
North Texas	0-4	.000	6-10	.375

## PRESEASON POLL

1. UAB (10)	8. Charlotte
2. Middle Tennessee (4)	9. Rice
3. WKU	10. North Texas
4. Marshall	11. FIU
5. Old Dominion	12. Florida Atlantic
6. UTEP	13. Southern Miss
7. Louisiana Tech	14. UTSA

## C-USA SCHEDULE

### January 12

Louisiana Tech at Charlotte	7 p.m.
Southern Miss at Old Dominion	7 p.m.
Florida Atlantic at UTSA	8 p.m.
Marshall at Middle Tennessee	8 p.m.
WKU at UAB	8 p.m.
FIU at UTEP	9 p.m.

### January 14

Marshall at UAB	2 p.m.
North Texas at Rice	3 p.m.
FIU at UTSA	4 p.m.
Louisiana Tech at Old Dominion	6 p.m.
Southern Miss at Charlotte	7 p.m.
WKU at Middle Tennessee	8 p.m.
Florida Atlantic at UTEP	9 p.m.

### January 19

Middle Tennessee at FIU	7 p.m.
Rice at Louisiana Tech	7:30 p.m.
UAB at Florida Atlantic	8 p.m.
North Texas at Southern Miss	8 p.m.

### January 21

Rice at Southern Miss	5 p.m.
WKU at Marshall	6 p.m.
Middle Tennessee at Florida Atlantic	7 p.m.
UAB at FIU	7 p.m.
North Texas at Louisiana Tech	7 p.m.
Old Dominion at Charlotte	8 p.m.
UTSA at UTEP	9 p.m.

All times are Eastern

## THE LAST TIME FIU ...

Beat a Top 25 Team	Never
Beat a Top 10 Team	Never
Beat a Top 5 Team	Never
Beat a C-USA Team by +20	3/02/14 vs Tulane (73-47)
Won in overtime	2/12/15 at Southern Miss (73-71)
Lost in overtime	11/30/16 at Elon (84-81, ot)
Played Double overtime	12/19/15 at Northern Illinois (75-78, 2ot)
Came from +10 down to win	1/7/16 at WKU (75-72, -11)
Won non-conf road/neut game	12/22/15 at Binghamton (66-49)
Won C-USA road game	2/23/16 at FAU (71-63)
Lost at home	1/2/16 vs. WKU (69-66)
Lost non-conf home	12/17/16 vs. Northern Illinois (60-53)
Scored 100+	1/30/05 vs ULAR (118-114) (5ot)
Allowed 100+	1/30/05 vs ULAR (118-114) (5ot)
Scored 90+	11/12/13 at Warren Wilson (93-56)
Allowed 90+	12/31/16 vs. Marshall (94-70)
Scored 80+	11/30/16 at Elon (L, 84-81 ot)
Scored 80+ in C-USA	1/14/16 vs. LA Tech (88-74)
Scored under 50	2/14/15 at LA Tech (42-75)
Scored under 40	1/16/14 vs ODU (36-52)
Scored 60+ in a half	Never
Scored 50+ in a half	1/14/16 vs. LA Tech (52)
Bench scored 50+ points	Never
OPP scored 45 or less	12/29/15 vs. FAMU (65-45)
Consecutive OPP below 45	Never
OPP scored 40 or less	11/13/15 vs. Trinity Baptist (39)
Consecutive OPP below 40	Never
OPP scored 10 or less in a half	Never
OPP shot below 30%	11/13/15 vs. Florida Memorial (26.2%) (17-65)
Shot 60%+ FG	11/29/12 vs. Arkansas State (60.4%) (32-53)
Shot 60%+ FG in C-USA	Never
Shot 50%+ FG in C-USA	2/18/16 at North Texas (51.8%) (29-56)
OPP shot 60%+	12/28/13 at Georgetown (60.7%) (34-56)
Shot 70%+ in a half	1/14/16 vs. LA Tech (71.4%) (20-28)

Shot under 30%	2/14/15 at Louisiana Tech (27.8%)
Shot 60%+ from 3PT	1/31/15 at Charlotte (61.9%) (13-21)
Shot 50%+ from 3PT	11/23/16 vs. Ave Maria (52.2%) (12-23)
Shot 95%+ from FT	Never
Shot 85%+ from FT	11/30/16 at Elon (88.9%) (16-18)
Shot 50% or less from FT	vs. UTEP (46.9%) (15-32)
50+ rebounds	11/30/16 at Elon (51)
45+ rebounds	2/27/16 vs. Florida Atlantic (46)
20+ offensive rebounds	Never
20 or less rebounds	Never
OPP less than 20 rebounds	Never
15+ steals	Never
10+ steals	2/14/2015 at LA Tech (12)
30+ assists	Never
20+ assists	1/23/16 at UTEP (21)
5 or less turnovers	11/13/15 vs. Trinity Baptist (5)
20+ turnovers	12/4/16 at South Carolina (23)
OPP 25+ turnovers	2/2/13 vs ULM (25)
Player 40+ points	Never
Player 35+ points	2/25/12 vs. South Alabama (DeJuan Wright, 35)
Player 30+ points	2/20/14 vs North Texas (Tymell Murphy, 31)
3 players 20+ points	Never
2 players 20+ points	11/23/16 vs. Ave Maria (Donte McGill 23; Elmo Stephen 20)
6+ players 10+ points	12/15/16 vs. Georgia Southern (7)
5+ players 10+ points	02/13/14 at UTSA (5)
10 players 10+ minutes	11/29/12 vs Arkansas State
Player 20+ rebounds	11/30/16 at Elon (Mike Kessens) (23)
Player 15+ rebounds	11/18/16 at South Alabama (Mike Kessens, 17)
Player 10+ assists	Never
Player 5+ steals	03/06/14 at FAU (Tymell Murphy) (5)
Player 5+ blocks	3/7/15 vs UAB (Adrian Diaz) (13)
Player Triple-Double	3/7/15 vs UAB (Adrian Diaz) (14 pts., 12, rbs, 13, blks.)

# TEAM NOTES

## FIU ALL-TIME IN OT

■ Overall Record: 24-37 (.407)

■ Home: 11-14 (FIU Arena: 9-12)

■ Away: 9-17, Neutral: 4-5

Date	W/L	Opponent
Nov. 20, 1981	L	at Augusta 67, FIU 66 (2 OT)
Jan. 18, 1982	W	FIU 81, at Florida Memorial 77
Feb. 18, 1982	W	at FIU 81, Florida Tech 73
Jan. 15, 1983	L	at Florida Memorial 114, FIU 107
Dec. 18, 1984	L	Fla. Southern 87, at FIU 84 (2 OT)
Dec. 23, 1985	L	Cheyney 54, at FIU 53
Jan. 21, 1986	W	at FIU 79, St. Thomas 78
Dec. 18, 1986	W	at FIU 94, Dartmouth 89
Jan. 16, 1987	W	at FIU 95, UMES 93 (2 OT)
Jan. 9, 1989	L	Arkansas State 88, at FIU 77
Feb. 7, 1989	W	FIU 105, at UCF 103 (2 OT)
Feb. 25, 1989	L	at Nicholls State 91, FIU 81
Dec. 30, 1991	L	at Louisiana 104, FIU 93 (2 OT)
Jan. 23, 1992	L	at SE Louisiana 81, FIU 79
Feb. 8, 1992	W	FIU 68, at Stetson 65
Jan. 14, 1993	W	FIU 69, at Georgia State 68
Feb. 20, 1993	L	at Centenary 84, FIU 81
March 3, 1994	L	Centenary 69, FIU 67
Dec. 10, 1994	L	VCU 76, at FIU 67
Jan. 21, 1995	L	Mercer 86, at FIU 76
March 3, 1995	W	FIU 65, SE La. 64
Feb. 5, 1996	W	at FIU 90, Jacksonville State 88
Feb. 29, 1996	W	FIU 58, Samford 55
Dec. 17, 1998	L	at Illinois-Chicago 78, FIU 70
Feb. 6, 1999	W	at FIU 73, Louisiana Tech 65
Nov. 20, 1999	L	Northern Illinois 98, at FIU 92
Dec. 18, 1999	L	St. Bonaventure 78, FIU 70
Dec. 23, 1999	L	Brigham Young 83, at FIU 75
Dec. 30, 2000	L	at North Texas 70, FIU 68
Jan. 16, 2001	L	at Arkansas State 57, FIU 56
Jan. 10, 2002	W	FIU 79, at North Texas 78
Nov. 26, 2002	W	FIU 68, at Princeton 65
Dec. 28, 2002	L	Duquesne 71, at FIU 68
Jan. 5, 2003	L	North Texas 94, at FIU 91
March 21, 2004	W	at FIU 63, New Orleans 58
Dec. 28, 2004	W	at FIU 74, Ohio 73
Jan. 11, 2005	L	at La Salle 74, FIU 72
Jan. 30, 2005	W	at FIU 118, UALR 114 (5 OT)
Nov. 29, 2005	W	at FIU 69, USF 64 (2 OT)
Dec. 20, 2005	L	at La Salle 70, FIU 61
Dec. 27, 2005	L	St. Bonaventure 69, FIU 65
Feb. 11, 2006	L	at Arkansas State 85, FIU 84
Feb. 28, 2007	L	at Florida Atlantic 91, FIU 88
Dec. 20, 2008	L	Tennessee-Martin 77, at FIU 76
Feb. 7, 2009	W	at FIU 80, Arkansas State 76
Dec. 20, 2009	W	FIU 80, at North Texas 70
Feb. 11, 2010	L	at South Alabama 69, FIU 65
Jan. 15, 2011	L	at Denver 79, FIU 70
Feb. 3, 2011	W	FIU 81, at Troy 80
Feb. 19, 2011	L	Florida Atlantic 80, at FIU 78
Nov. 14, 2011	W	FIU 79, George Mason
Jan. 14, 2012	L	at Louisiana 87, FIU 81
Feb. 23, 2012	L	Troy 75, FIU 70
Nov. 19, 2013	L	vs. Youngstown State 74, FIU 72
Jan. 2, 2014	L	at Florida A&M 93, FIU 88
Nov. 28, 2014	W	FIU 61, Wright State 59
Jan. 15, 2015	W	FIU 66, Marshall 62
Feb. 12, 2015	W	FIU 73, at Southern Miss 71
Nov. 22, 2015	L	vs. Oral Roberts 76, FIU 70
Dec. 6, 2015	L	vs. FGCU 84, FIU 76
Dec. 19, 2015	L	at Northern Illinois 78, FIU 75 (2 OT)
Nov. 18, 2016	L	at South Alabama 69, FIU 64
Nov. 19, 2016	L	vs. Jacksonville 78, FIU 75
Nov. 30, 2016	L	at Elon 84, FIU 81

## LAST TIME OUT FOR THE PANTHERS

■ The Panthers are coming off a 73-64 loss to Florida Atlantic on Jan. 7 in Boca Raton ... The loss snapped a six-game winning streak in the series for FIU against the Owls ... Michael Kessens paced the way with 21 points and 11 rebounds, both game-highs, marking his seventh double-double of the season, and the 20th of his collegiate career ... Eric Nottage scored 11 points ... *Scan the QR code with your mobile device to see the complete game recap and stats.*



## 50-PLUS

■ Through 16 games this season, the Panthers have hit for 50 percent or better from the field in five of the 16 outings, and just missed 50 percent in a sixth game ... FIU's most recent 50 percent performance was right at that mark (30-of-60) against North Florida on Dec. 21.

■ On Nov. 11 against Florida Memorial, FIU shot 54 percent (27-of-50) from the floor while the Panthers hit at a 51.9 percent clip (28-of-54) at Stetson in the loss to the Hatters on Nov. 14 ... It was the first time that FIU had back-to-back 50-percent performances since hitting 57.7 percent (30-of-52) against UTSA on Feb. 13 and 51.8 percent (29-of-56) at North Texas on Feb. 18, of 2016 ... FIU only had back-to-back 50 percent shooting nights three times last season.

■ In the second game of the Red Diamond Roundball Classic in Mobile, Alabama, the Panthers just missed the 50 percent mark, hitting 49.2 percent (30-of-61) of their shots from the floor.

■ FIU shot a season-best 58.6 percent (34-of-58) from the field against Ave Maria on Nov. 23 ... The Panthers' shooting performance from the field against the Gyrenes was their best since hitting 60.4 percent (32-of-53) from the floor against Arkansas State on Nov. 29, 2012.

## Miscellaneous FIU Statistics

### Double Figure Scorers

Donte McGill	13
Michael Kessens	13
Eric Nottage	7
Elmo Stephen	5
Kimar Williams	4
Anthony Boswell	2
Eric Lockett	1
Richard Bivens	1
Michael Douglas	1

### Double-Doubles

Michael Kessens	7
-----------------	---

### Games Leading (Sharing) Scoring Honors

Donte McGill	8 (2)
Eric Nottage	3
Michael Kessens	2 (1)
Elmo Stephen	1 (1)

### Games Leading (Sharing) Rebounding Honors

Michael Kessens	11 (2)
Eric Nottage	1 (3)
Kimar Williams	1
Elmo Stephen	(1)
Cameron Smith	(1)
Donte McGill	(1)

## FREE LOADERS

■ The Panthers come into the game having shot over 81 percent from the free-throw line in five of the their 16 games, and 75 percent in one other contest ... FIU is shooting 73.1 percent (207-of-283) from the line on the year which is good enough for fourth in Conference USA (through Jan. 7) and **76th in Division I.**

■ FIU shot 81.8 percent (18-of-22) against South Alabama on Nov. 18 and then 85.7 percent (12-of-14) the next day against Jacksonville on Nov. 19 during the Red Diamond Roundball Classic in Mobile, Alabama.

■ The Panthers posted an impressive 88.9 percent (16-of-18) shooting performance from the charity stripe at Elon on Nov. 30 ... That was FIU's best performance from the line on the year, and their best since hitting 94.4 percent (17-of-18) from the line at WKU on Jan. 7, 2016.

■ Most recently, against WKU, the Panthers hit 82.4 percent (14-of-17) from the free-throw line on Jan. 2.

■ FIU shot 80.8 percent (21-of-26) from the charity stripe at Florida Gulf Coast on Dec. 11.

■ Donte McGill comes into tonight's game leading the team in free throw shooting percentage, hitting 92.4 percent (61-of-66) of his shots from the charity stripe ... In addition, through Jan. 7, McGill is tops in Conference USA and 17th in the nation in free throw shooting percentage.

■ Through his last 10 games played, McGill is shooting 94.4 percent (51-of-54) from the free-throw line.

## FIU's Largest in 2016-17

Lead	28 vs. North Florida (71-43)
Deficit	29 vs. Marshall (78-49)
Margin of victory	24 vs. North Florida (78-54)
Margin of defeat	24 vs. Marshall (94-70)
Halftime lead	36-25 vs. Binghamton
Halftime deficit	16 vs. Marshall (43-27)
Deficit in win	4 2X, last vs. Binghamton (6-2)
Halftime deficit in win	-
Lead in loss	9, 2X last vs. WKU (54-45)
Halftime lead in loss	1 vs. Northern Illinois (30-29)

## FIU: Home, Road & Neutral

Category	Home	Road	Neutral
Record	4-4	0-6	0-2
Field Goal%	47.9	40.9	46.1
3-Pt. Field Goal%	38.8	24.8	26.5
Free Throw%	69.6	76.0	77.8
Oppt. Field Goal%	44.8	46.3	48.2
Oppt. 3-Pt. Field Goal%	35.5	36.4	42.1
Oppt. Free Throw%	68.0	63.5	81.0
Rebounding Avg.	36.6	37.0	33.0
Rebounding Margin	+7.6	+3.0	+4.0
Assists/Gm.	13.4	6.8	11.0
Turnovers/Gm.	14.1	15.8	10.0
Blocks/Gm.	2.9	1.5	2.5
Steals/Gm.	6.4	5.3	3.0
Points/Gm.	71.8	65.5	74.0
Points Allowed/Gm.	67.2	76.7	78.0



# TEAM NOTES



## THE BEACH IS BACK!

■ FIU gained lots of national attention during the 2013-14 season after Lime Court at FIU Arena floor was resurfaced with a one-of-a-kind beach themed look ... Due to structural damage to the floor that occurred during the offseason, FIU used a temporary floor during the 2014-15 season covering up the beach themed court ... The floor came from the Honda Center in Anaheim, Calif., which was used for the 2014 NCAA Tournament ... Following the 2014-15 season, the floor was replaced and the beach-themed court has returned, along with brand new lower level seating.

■ McGill recently set the school record for consecutive free throws made with 30 – beginning on Nov. 23 vs. Ave Maria and stretching until Dec. 15 vs. Georgia Southern – when he missed his sixth attempt of the night (went 6-of-7) ... He surpassed the previous mark set by teammate Anthony Boswell (27) during the 2013-14 campaign.

■ McGill is currently in the midst of another free-throw streak, having made his last 16-straight attempts dating back to the North Florida game (Dec. 21) when he went 1-of-2 and hit the second of a two-shot attempt ... He shot 4-of-4 against Marshall, 7-of-7 against WKU and 4-of-4 at FAU.

■ In addition, McGill's 12-of-12 performance from the line at FGCU on Dec. 11 was one shy of tying the school single-game record for consecutive free throws made (13) originally set by Patrick McDonald against Arizona on Dec. 1, 1986 ... McGill had been perfect from the line in six games this season.

## CLEANING THE GLASS

■ FIU has had a clear advantage in rebounding in 13 of its 16 games this season, holding a rebounding margin of +5.6 which is third in Conference USA through Jan. 7 ... The Blue and Gold were only outrebounded twice this season by

## IN THE NCAA STATS

Overall Team Statistics (through January 10, out of 351)

Category	Rank
Scoring Offense	262 (69.7)
Scoring Defense	184 (72.1)
Scoring Margin	250 (-2.4)
Rebound Margin	51 (5.4)
Assists Per Game	327 (10.6)
Blocked Shots Per Game	301 (2.3)
Steals Per Game	255 (5.6)
Turnovers Per Game	242 (14.2)
Turnover Margin	313 (-2.6)
Assist Turnover Ratio	327 (0.75)
Field-Goal Percentage	147 (45.1)
Field-Goal Percentage Defense	278 (45.8)
Three-Point Field Goals Per Game	321 (5.4)
Three-Point Field-Goal Percentage	287 (32.0)
Three-Point Field-Goal Percentage Defense	262 (36.4)
Free-Throw Percentage	76 (73.0)
Won-Lost Percentage	311 (25.0)

## Individual Statistics (through January 10)

(ranked approximately in the Top 100)

Category	Player, Rank (Pct./Avg.)
Points-Per-Game	Donte McGill, 68th (18.8)
Field Goal Percentage	Michael Kessens, 38th (57.1)
Three-Point FG-Per-Game	-
Three-Point FG Percentage	-
Free Throw Percentage	Donte McGill, 17th (91.9)
Rebounds-Per-Game	Michael Kessens, 28th (10.0)
Assists-Per-Game	-
Blocked Shots-Per-Game	-
Steals-Per-Game	-
Total Points	-
Total Rebounds	Michael Kessens, 36th (161)
Assist/Turnover Ratio	-
Double-Doubles	Michael Kessens, 28th (7)
Total Assists	-
Total Blocked Shots	-
Field Goals Made	-
Total Minutes	-
Minutes-Per-Game	-
Three-Point FG Attempts	-
Three-Point FG Made	-
Total Steals	-
Total FG Attempts	Donte McGill, 47th (233)
Free Throws Made	-
Free Throw Attempts	-
Offensive Rebounds	Michael Kessens, 79th (2.87)
Defensive Rebounds	Michael Kessens, 22nd (7.2)

## GETTING SOCIAL WITH THE PANTHERS

■ Fans are encouraged to follow @FIUHoops on Twitter, and "Like" FIU men's basketball on Facebook (www.Facebook.com/FIUMensBBall) for the latest Panther basketball news ... Follow all of FIU's 18 athletic teams on Twitter (@FI-

UAthletics), Facebook (Facebook.com/FIUSports), YouTube (FIUPanthers), and Instagram (FIUathletics).



## 2016-17 @ FIUHOOPS PANTHERS



**Sitting (L-R):** Elmo Stephen, Kimar Williams, Eric Nottage, Donte McGill, Ronald Whitaker, Eric Lockett. **Standing (L-R):** Cameron Smith, Richard Bivens, Osasumwen Osaghae, Hassan Hussein, Michael Kessens, Jay Harvey, Anthony Boswell, Michael Douglas.

# TEAM NOTES

## TOP 25 RANKINGS (As of January 9)

### Associated Press

Rank	Team	Record
1.	Baylor (55)	15-0
2.	Kansas (8)	14-1
3.	Villanova (1)	15-1
4.	UCLA (1)	16-1
5.	Gonzaga	15-0
6.	Kentucky	13-2
7.	Duke	14-2
8.	Creighton	15-1
9.	Florida State	15-1
10.	West Virginia	13-2
11.	North Carolina	14-3
12.	Butler	14-2
13.	Oregon	15-2
14.	Louisville	13-3
15.	Xavier	13-2
16.	Arizona	15-2
17.	Purdue	14-3
18.	Wisconsin	13-3
19.	Virginia	12-3
20.	Notre Dame	14-2
21.	Saint Mary's	14-1
22.	Cincinnati	13-2
23.	Florida	12-3
24.	Minnesota	15-2
25.	USC	15-2
25.	Kansas State	13-2

**Others receiving votes:** Seton Hall 11, **SOUTH CAROLINA** 7, Iowa State 7, Indiana 6, Virginia Tech 6, Maryland 5, SMU 5, Clemson 4, UNC Wilmington 3, VCU 3, Wichita St 2, Dayton 2, Nevada 2

### USA Today

Rank	Team	Record
1.	Baylor (22)	15-0
2.	Kansas (9)	14-1
3.	Villanova (1)	15-1
4.	UCLA	16-1
5.	Gonzaga	15-0
6.	Kentucky	13-2
7.	Duke	14-2
8.	Creighton	15-1
9.	West Virginia	13-2
10.	Florida State	15-1
11.	Oregon	15-2
12.	North Carolina	14-3
13.	Butler	14-2
14.	Xavier	13-2
15.	Louisville	13-3
16.	Arizona	15-2
17.	Wisconsin	13-3
18.	Virginia	12-3
19.	Purdue	14-3
20.	Notre Dame	14-2
21.	Saint Mary's	14-1
22.	Cincinnati	13-2
23.	Florida	12-3
24.	Minnesota	15-2
25.	USC	15-2

**Others receiving votes:** **SOUTH CAROLINA** 18, Kansas State 15, Indiana 15, UNC Wilmington 12, New Mexico State 10, California 7, Virginia Tech 5, SMU 4, Maryland 4, Clemson 4, Seton Hall 3, Wichita St 2, Iowa State 2, Northwestern 2, Dayton 1, Miami 1, Oakland 1

Opponents in **BOLD CAPS**

Florida Gulf Coast on Dec. 11 (39-23, -16) and Marshall on Dec. 31 (35-31, -4) ... The Panthers and Northern Illinois tied with 36 rebounds apiece on Dec. 17.

■ The Panthers have posted a positive double-digit rebounding margin in four of their last 10 games - against Ave Maria (38-24, +14) on Nov. 23, Binghamton (35-21, +14) on Nov. 27, at Elon (51-40, +11) on Nov. 30 and North Florida on Dec. 21 (44-26, +18) - and six times this season.

### CHAIRMAN OF THE BOARDS

■ Michael Kessens has dominated the glass in his 15 games with FIU this year ... He has either led or shared team-high rebounding honors in 13 of the team's 16 games this season and has recorded double-figure rebounds in seven outings this season, en route to his team - and Conference USA-high (through games of Jan. 7) 10.1 rebounds-per-game ... Kessens is also 25th in the nation in rebounds-per-game.

■ Kessens' 23 rebounds at Elon on Nov. 30 was a school single-game record and the fifth most in a single game in C-USA history ... It is also tied for the third most in Division I this season (through games of Jan. 2).

■ Kessens pulled down 17 rebounds on Nov. 18 against South Alabama.

### DONTE'S TEAM

■ The Panthers lost two of their most productive players from last season in Adrian Diaz and Daviyon Draper, however return their leading scorer from last year Donte McGill ... The senior averaged 16.1 points-per-game last season and was one of FIU's most consistent players hitting for better than 50.0 percent from the field 15 times on the year ... He also scored double-figure points in 26 games on the season, which included 11 games of 20 points or more.

■ McGill currently leads the team in scoring, averaging 18.8 points-per-game on the year ... He has produced eight 20-point outings for the Panthers' this season ... He just missed the 20-point mark with 19 points against Youngstown State on Nov. 20 ... He has netted 20-plus points in four of his last seven games played, five of his last nine and six of his last 11 outings.

### DOUBLE DIPPIN'

■ Alabama transfer Michael Kessens recorded the Panthers' first double-double of the season with an 11-point, 13-rebound effort at Stetson on Nov. 14 ... Kessens was 5-of-11 (45.4 percent) from the field and 1-of-4 (25 percent) from the free-throw line against the Hatters in 33 minutes.

■ Kessens followed that up with a 12-point, 17-rebound affair in the Panthers' next game against South Alabama on Nov. 18 in the Red Diamond Roundball Classic.

■ Kessens posted back-to-back double doubles with an 18-point, 10-rebound performance against Binghamton on Nov. 27 ... He followed that up with a 17-point, school single-game record 23-rebound effort at Elon on Nov. 30.

■ Kessens had 12 points and 10 rebounds against Georgia Southern on Dec. 15 after putting up the same totals at No. 20/23 South Carolina on Dec. 4.

■ Most recently, Kessens snapped a four-game streak without a double-double - his longest of the season - when he scored 21 points and grabbed 11 rebounds at FAU on Jan. 7, both game highs ... He has posted seven double-doubles at FIU and 20 career double-doubles spanning Longwood, Alabama and FIU.

### CLOSE BUT NO CIGAR

■ FIU certainly had its share of hard luck games during the 2015-16 season ... Of their 19 losses, 11 of the Panthers' setbacks were by six points or less.

■ During FIU's final 12 games, in which it lost 10 games, the Panthers dropped six of the 10 by no more than five points, and five of the losses by four points or less.

■ This season, of its 12 losses, five of FIU's setbacks have been by five points or less, with two setbacks by seven points ... The Panthers dropped all three of the games in the Red Diamond Roundball Classic by a combined 13 points to South Alabama (69-64, -5) in overtime, Jacksonville (78-75, -3) in overtime and Youngstown State (78-73, -5) ... FIU also dropped a tough 84-81 overtime decision at Elon on Nov. 30 after trailing the Phoenix by as many as 19 points in the second half, and a three-point loss to WKU (69-66) on Jan. 2.

### PANTHERS WELCOME FIVE SEASONED NEWCOMERS

■ FIU welcomes six newcomers, including five transfers, that will also be looked at to contribute immediately ... One of the newcomers, Mike Kessens, has one year of eligibility left after graduating from Alabama and starting during 2015-16.

■ Joining Kessens is Eric Lockett (Chipola C.C.), who began his collegiate career at George Mason, Richard Bivens (East Los Angeles C.C.), Ronald Whitaker (SW Tennessee C.C.), Jay Harvey (Shawnee C.C.) and Osasumwen Osaghae, the lone freshman newcomer on the roster who played his scholastic ball at Southridge Senior H.S. in Miami.

### FIU ADDS ONE DURING EARLY SIGNING PERIOD

■ FIU Head Coach Anthony Evans announced the signing of 6-foot-5, 185-pound guard Joshua Stamps from Chicago, Illinois (Trinity Valley C.C./Curie Metropolitan H.S.) to a National Letter of Intent during the recent early signing period.

■ Stamps, currently a sophomore at Trinity Valley in Athens, Texas, is averaging 12.1 points-per-game for the Cardinals through 15 games this season on 42.8 percent shooting from the field, including 36.1 percent from three-point range, and 74.0 percent from the free throw line ... Stamps is also grabbing 1.9 rebounds- and handing out 1.1 assists-per-outing.

■ During the 2016-17 campaign, Stamps has scored in double figures in 12 of the 15 games, including a season-high 19 points, on 6-of-11 shooting from the field, 2-of-4 from three-point range and 5-of-7 from the charity stripe, in an epic, 161-158, five-overtime game at Daytona State College on Nov. 25 ... So far this season, the Cardinals have poured in over 100 points in 10 games, including eight of their first nine



# TEAM/PLAYER NOTES



## PANTHERS HOST CHILDREN FROM MIAMI LIGHTHOUSE FOR THE BLIND

■ On Jan. 5 the FIU men's basketball team hosted 21 children, ages 5-12, from Miami Lighthouse for the Blind prior to their basketball practice. The event was held in the auxiliary gym on the second floor of FIU Arena. Both groups interacted together, with the goal of engaging the children in the feels and sounds of the game of basketball. **Scan the QR code with your mobile device to see the features that aired on Miami's NBC 6 and WSVN channel 7.**



games after scoring 99 points in the season opener on Nov. 4 ... TVCC is averaging 104.7 points-per-outing this season.

■ As a freshman, Stamps scored at a 12.5 points-per-game clip while shooting 46.7 percent from the field, 38.3 percent from behind the arc and 79 percent from the line ... He also pulled down 3.4 rebounds-per-contest and dished out 1.2 assists-per-game ... For his efforts, Stamps was an All-Texas Eastern Athletic Conference Honorable Mention selection.

## A LOOK AT THE 2016-17 SCHEDULE

■ FIU's 31-game schedule will feature 15 home games on Lime Court at FIU Arena, with six of those games coming against non-conference foes ... In addition, FIU will once again take on non-conference in-state rivals Stetson, Jacksonville, Florida Gulf Coast and North Florida, and will play in the Red Diamond Roundball Classic hosted by the University of South Alabama in Mobile ... The Panthers will also hit the road for a two-game road trip to Elon and Southeastern Conference foe South Carolina to face the Gamecocks and Head Coach Frank Martin a 1993 graduate of FIU.

■ Eight teams on the Panthers' schedule this year – South Carolina (NIT), Florida Gulf Coast (NCAA), Northern Illinois (Vegas 8), North Florida (NIT), Middle Tennessee (NCAA), UAB (NIT), Old Dominion (Vegas 8) and Louisiana Tech (Vegas 8) – advanced to the postseason at the end of the 2015-16 season.

## PANTHERS PICKED 11th IN C-USA PRESEASON POLL

■ The FIU Panthers were picked to finish 11th in the Conference USA preseason poll which was selected by the leagues 14 head coaches.

■ UAB picked up 10-of-14 first place votes claiming the top spot ... Defending Conference USA Tournament champion Middle Tennessee, who received three four first place votes was picked second, while Western Kentucky, Marshall and Old Dominion were slated third through fifth, respectively ... UTEP, Louisiana Tech, Charlotte, Rice and North Texas round out the top 10 ... The rest of the C-USA coaches poll is as follows: 11. FIU, 12. Florida Atlantic, 13. Southern Miss, and 14. UTSA.

## PASTRANA JOINS FIU STAFF

■ FIU Head Coach Anthony Evans hired a veteran assistant coach during the offseason as Florida native Erik Pastrana joined the Panthers' staff.

■ Pastrana returns to the Sunshine State after serving the past three seasons as assistant coach at Stephen F. Austin University (SFA) in Nacogdoches, Texas ... While on the bench for the Lumberjacks, Pastrana helped guide the program to arguably one of its most successful three year stretches in school history, winning three Southland Conference (SLC) Tournament Championships – including NCAA Tournament wins in two of his three seasons – and posting a three-year overall record of 89-14, and a 53-1 mark in conference play (59-1 including games in the Southland Conference Tournament).

■ At SFA, Pastrana worked primarily with the Lumberjacks frontcourt players, with those players enjoying tremendous success under his tutelage. Jacob Parker was a two-time All-SLC selection and SLC Player of the year at the conclusion of the 2013-14 season, while Thomas Walkup earned back-to-back SLC Player of the Year honors in 2014-15 and 2015-16, and was also tabbed a two-time Associated Press Honorable Mention All-America.

## MEDIA INFORMATION

### Interviews - General

ALL INTERVIEWS, both on the local and national levels with the FIU men's basketball team are coordinated by Michael Hogan, men's basketball media relations contact.

The FIU Athletic Media Relations Department has the right to refuse any interview request. Contacting student-athletes, coaches and staff without permission from the FIU Athletic Media Relations Department is not permissible and may result in revocation of credentials.

### Student-Athlete Interviews

Interviews should be scheduled at least 24 hours in advance through the FIU Media Relations Department (305-348-1496). While several interviews are conducted over the phone, the FIU Athletic Media Relations Department will never give out student-athlete's cell phone numbers or private contact information. In-person interviews will take place, either in the FIU Athletic Media Relations Department (FIU Arena Room 211) or after practice. Please contact the FIU Athletic Media Relations Department for ALL interview requests. Other accommodations can be arranged through the Athletic Media Relations Department.

### Coaches and Staff Interviews

Interviews with Head Coach Anthony Evans must come through the FIU Athletic Media Relations Department. Interviews should be scheduled at least 24 hours in advance. No member of the FIU staff may be interviewed without permission by the FIU Athletic Media Relations Department. Personal numbers of both coaches and staff members will not be given out.

### Covering Practice

All practices are closed to the media, as are walk-throughs, at FIU Arena on the day of all home games. Head Coach Anthony Evans and selected student-athletes will be made available after practice. Media members must contact the FIU Athletic Media Relations Department (Michael Hogan - Men's Basketball Contact) if they wish to attend post-practice or to set up interviews. No interview will be granted without the permission of the FIU Athletic Media Relations Department.

### Pre-Game Interviews

FIU players will not be available for any media activities on game day.

### Post-Game Interviews

The athletic media relations staff at FIU is aware of the importance of media coverage and places great importance on the role of the media insofar as it interacts with their respective duties. To ensure the most workable situation for members of both entities, the following procedures must be observed:

1. The FIU men's basketball program will observe a brief NCAA-prescribed cooling off period before beginning post-game interviews.
2. A post-game press conference will be conducted in Room 272 of FIU Arena with Head Coach Anthony Evans and selected student-athletes.
3. Post-game interviews will NOT be held on the court.

Each visiting team will set its own post-game interview policies and procedures, which will be announced on game day. Check with the opposing media relations staff if you have any further questions.

# PLAYER NOTES

■ During the 2015-16 campaign, SFA logged a 28-6 record and an 18-0 slate in conference play for the second time in three seasons ... Among the 28 wins was a first round upset in the NCAA Tournament of No. 3 seeded, and eighth-ranked, West Virginia, 70-56.

## DONTE MCGILL NOTES

■ Donte McGill is currently averaging a team-leading 18.8 points-per-game on the year, while shooting 43.8 percent (102-of-233) from the field.

■ McGill had the second-best scoring performance of his collegiate career, netting 27 points, including 23 in the second half, at Elon on Nov. 30 ... McGill was 9-of-21 (42.9 percent) from the field, 1-of-3 (33.3 percent from three-point range and a perfect 8-of-8 (100 percent) from the charity stripe against the Phoenix ... He also had a then season-high tying five rebounds and two steals.

■ Most recently, McGill poured in 26 points against WKU on Jan. 2 on 9-of-16 shooting (56.3 percent) from the field, including 1-of-3 (33.3 percent) from three-point range, and a perfect 7-of-7 (100 percent) from the free-throw line.

■ Following his 25 points at FGCU on Dec. 11 on 6-of-14 (42.9 percent) shooting from the field, including 1-of-2 (50 percent) from behind the three-point arc, and a perfect 12-of-12 (100 percent) from the charity stripe, McGill netted 21 points against Georgia Southern on Dec. 15.

■ McGill got the season off to a solid start with a 25-point effort against Florida Memorial on Nov. 11 ... At the time it was tied for his second highest point total of his career, at FIU, also accomplishing the feat against Elon on Dec. 4, 2015 ... McGill also fell just shy of his 25-point season-opening performance, twice, with a 23-point outing against Jacksonville on Nov. 19 during the second day of the Red Diamond Roundball Classic and against Ave Maria on Nov. 23.

■ McGill has poured in 20-plus points in 17 of his last 36 games and in 19 of his last 41 outings, dating back to last season.

### McGill's 20-plus point games at FIU

29	Jan. 14, 2016	vs. Louisiana Tech
27	Nov. 30, 2016	at Elon
26	Jan. 2, 2016	vs. WKU
25	Dec. 11, 2016	at FGCU
25	Nov. 11, 2016	vs. Florida Memorial
25	Dec. 4, 2015	vs. Elon
24	March 9, 2016	vs. UTEP
24	Nov. 25, 2015	vs. LIU
23	Nov. 23, 2016	vs. Ave Maria
23	Nov. 19, 2016	vs. Jacksonville
23	Jan. 21, 2016	at UTSA
23	Dec. 19, 2015	at Northern Illinois
22	Jan. 3, 2016	vs. Florida Atlantic
22	Dec. 22, 2015	at Binghamton
21	Dec. 15, 2016	vs. Georgia Southern
21	Feb. 18, 2016	at North Texas
20	Dec. 17, 2016	vs. Northern Illinois
20	Feb. 13, 2016	vs. UTSA
20	Jan. 9, 2016	at Marshall

■ In addition, McGill has scored in double-figures in 39 of his 46 games played for the Panthers, and in 22 of his last 24.

■ McGill set a new school record for consecutive free-throws made connecting on 30-straight before missing on his sixth attempt (6-of-7) against Georgia Southern ... Prior to that, McGill had not missed a shot from the charity stripe since Nov. 20 against Youngstown State when he went 1-of-2 from the line ... He surpassed the previous mark of 27 set by teammate Anthony Boswell during the 2013-14 campaign.

### McGill's consecutive free-throw streak earlier this season

5-of-5 (6-of-7)	Dec. 15, 2016	vs. Georgia Southern
12-of-12	Dec. 11, 2016	at Florida Gulf Coast
8-of-8	Nov. 30, 2016	at Elon
3-of-3	Nov. 27, 2016	vs. Binghamton
2-of-2	Nov. 23, 2016	vs. Ave Maria

■ McGill is currently in the midst of another free-throw shooting streak, having made his last 16-straight attempts dating back to the North Florida game (Dec. 21) when he went 1-of-2 and hit the second of a two-shot attempt.

### McGill's current consecutive free-throw streak

4-of-4	Jan. 7, 2017	at Florida Atlantic
7-of-7	Jan. 2, 2017	vs. WKU
4-of-4	Dec. 31, 2016	vs. Marshall
1-of-1 (1-of-2)	Dec. 21, 2016	vs. North Florida

■ In addition, McGill's 12-of-12 performance from the line at FGCU on Dec. 11 was one shy of tying the school single-game record for consecutive free throws made (13) originally set by Patrick McDonald against Arizona on Dec. 1, 1986.

■ McGill returns to the hardwood for his final collegiate season at FIU after leading the Panthers in scoring during the 2015-16 campaign ... The senior averaged 16.1 points-per-game last season and was one of FIU's most consistent players hitting for better than 50.0 percent from the field 15 times on the year ... He also scored double-figure points in 26-of-31 games played - which included 11 games of 20 points or more - and in 25-of-27 games to end last season.

■ McGill finished last season eighth in Conference USA in scoring and fifth in three-point field goal percentage (42.2 percent).

■ McGill was, surprisingly, third on the team in rebounding last year grabbing 4.6 boards-per-game, which included 1.5 rebounds-per-game on the offensive glass.

■ McGill poured in a career-high 29 points - 23 of which came in the first half - against Louisiana Tech on Jan. 14, 2016 ... He was 10-of-18 (55.6 percent) from the field, including 3-of-5 (60.0 percent) from three-point range, and a perfect 6-of-6 (100.0 percent) from the free-throw line ... McGill's 55.6 percent from the floor marked, a then, career-high.

## MICHAEL KESSENS NOTES

■ Michael Kessens is second on the team in scoring, averaging 14.1 points-per-game and leads the Panthers - and Conference USA (through Jan. 7) - in rebounding, grabbing 10.1 rebounds-per-contest ... His 10.1 boards-per-outing is 25th in the nation through games of Jan. 10.

■ Kessens is leading the team in field goal shooting percentage, hitting 57.1 percent (84-of-147) of his shots from the floor on the year ... He has shot better than 65 percent five times this season, and 50-plus percent in six of his last 10 games played.

### Kessens' games of 60 percent or better from the field at FIU:

100.0 (7-of-7)	vs. Binghamton (Nov. 27, 2016)
88.9 (8-of-9)	vs. Youngstown State (Nov. 20, 2016)
70.0 (7-of-10)	vs. Jacksonville (Nov. 19, 2016)
66.7 (8-of-12)	at Elon (Nov. 30, 2016)
66.7 (2-of-3)	vs. Florida Memorial (Nov. 11, 2016)
63.6 (7-of-11)	vs. WKU (Jan. 2, 2017)
60.0 (6-of-10)	vs. Georgia Southern (Dec. 15, 2016)

■ The Swiss native posted back-to-back double-doubles in two of his first three games this season ... He scored 11 points and 13 rebounds at Stetson on Nov. 14, and followed that up with a 12-point, 17-rebound effort at South Alabama on Nov. 18 ... It was Kessens' 14th and 15th double-doubles, respectively of his collegiate career spanning Longwood, Alabama and now FIU.

■ Kessens has posted five double-doubles in his last 10 games ... Most recently, Kessens had a season-high tying 21 points and grabbed 11 rebounds at Florida Atlantic on Jan. 7 ... Kessens has seven double-doubles for the Panthers and 20 double-doubles during his collegiate career.

### Kessens' career double-double games:

21 pts./11 rbs.	Jan. 7, 2017	at Florida Atlantic (FIU)
12 pts./10 rbs.	Dec. 15, 2016	vs. Georgia Southern (FIU)
12 pts./10 rbs.	Dec. 4, 2016	at South Carolina (FIU)
17 pts./23 rbs.	Nov. 30, 2016	at Elon (FIU)
18 pts./10 rbs.	Nov. 27, 2016	vs. Binghamton (FIU)
12 pts./17 rbs.	Nov. 18, 2016	at South Alabama (FIU)
11 pts./13 rbs.	Nov. 14, 2016	at Stetson (FIU)
12 pts./18 rbs.	Jan. 2, 2015	North Florida (Ala.)
18 pts./12 rbs.	Dec. 21, 2014	Appalachian State (Ala.)
36 pts./16 rbs.	March 2, 2013	vs. VMI (LU)
11 pts./14 rbs.	Feb. 23, 2013	at UT Martin (LU)
14 pts./14 rbs.	Jan. 30, 2013	High Point (LU)
16 pts./11 rbs.	Jan. 19, 2013	at UNC Asheville (LU)
12 pts./10 rbs.	Jan. 5, 2013	Coastal Carolina (LU)
16 pts./11 rbs.	Dec. 13, 2012	Southern Virginia (LU)
18 pts./17 rbs.	Nov. 28, 2012	Central Penn (LU)
20 pts./14 rbs.	Nov. 24, 2012	vs. Cornell (LU)
14 pts./16 rbs.	Nov. 23, 2012	vs. Florida A&M (LU)
17 pts./11 rbs.	Nov. 18, 2012	at Arkansas (LU)
17 pts./15 rbs.	Nov. 15, 2012	Norfolk State (LU)

■ Kessens grabbed a school record - and career-high - 23 rebounds at Elon on Nov. 30 ... He surpassed Carlton Phoenix's previous record of 22 set against Northern Illinois on February 23, 1987.

■ Kessens also grabbed 17 rebounds at South Alabama on Nov. 18, 2016.

# PLAYER NOTES

■ Kessens is a transfer from Alabama where he played in all 33 contests, starting 21 games in his final season with the Crimson Tide ... Connected on 48-of-86 shots on the year to rank third on the team in field goal percentage (.558) ... Averaged 3.7 points-per-game and 3.5 rebounds per outting in 2015-16 ... Played in 65 career games for the Tide with 31 starts.

■ Played his rookie season at Longwood University for current FIU assistant coach Mike Gillian who was head coach of the Lancers ... Earned numerous accolades, including selection to the CollegeInsider.com Mid-Major Freshmen All-America Team and Big South Freshman of the Year ... Voted the Virginia Sports Information Directors Association (VaSID) Rookie of the Year ... Averaged 13.7 points- and 8.8 rebounds-per-game in his one season with the Lancers.

## ERIC NOTTAGE NOTES

■ Eric Nottage is currently averaging 9.8 points-per-game, good enough for third on the team in scoring ... In addition, the Miami native is second on the team in rebounding, grabbing 4.5 boards-per-contest from the guard position.

■ Nottage is shooting 47.6 percent (59-of-124) from the field on the year.

■ Nottage had a career-high 20-point performance at Stetson, on Nov. 14, in which he shot 70 percent (7-of-10) from the field and 3-of-4 (75 percent) from both behind the three-point arc and the free-throw line ... He surpassed his previous career-best of 15 points against LIU on Nov. 15, 2015... Nottage also had five rebounds and had four assists in 25 minutes of action ... In addition, he also had five rebounds in the loss to the Hatters.

■ Most recently, Nottage equaled his career-best at No. 20/23 South Carolina on Dec. 4 when he netted 20 points - all coming in the second half against the Gamecocks - on 7-of-11 (63.6 percent) from the field and 3-of-4 (75 percent) from both behind the three-point arc and the free throw line ... Nottage also had six rebounds, two assists and two steals against South Carolina.

■ Nottage followed up his original career-high against Stetson on Nov. 14 with an 18-point effort at South Alabama on Nov. 18 to go along with his eight rebounds.

■ Nottage had an impressive 16-point scoring performance at Elon on Nov. 30, in addition to a career-high tying nine rebounds ... Nottage scored all 16 points in the second half, including the last 12 points of regulation for FIU in the overtime loss ... He hit the game-tying trey as time expired in regulation, after retrieving the rebound from his initial three-point attempt just seconds before.

■ Nottage saw action in all 32 games last season for the Panthers, and started in nine of the first 10 games ... Nottage averaged 4.3 points-per-game and provided solid backup in the backcourt for FIU.

■ Nottage led the Panthers in total assists (81) and assists-per-game (2.5 apg) during 2015-16 ... He has dished out four assists or more nine times, including a career-high six dimes against Louisiana Tech on Jan. 14, 2016.

## KIMAR WILLIAMS NOTES

■ Kimar Williams is currently averaging 6.3 points-per-game on the year and has scored in double figures in four of his 16 outings, including a career-high 15 points against Georgia Southern on Dec. 15 ... His four double-figure games in the first 11 contests equaled the same amount in 32 games played during his 2015-16 freshman campaign.

■ In netting his career-high against Georgia Southern, Williams shot 5-of-10 (50 percent) from the field, including 1-of-2 (50 percent) from three-point range, and a perfect 4-of-4 (100 percent) from the free-throw line ... He also fell one assist shy of equaling his career-high.

■ Williams' previous season-high was an 11-point effort at South Alabama in Nov. 18.

■ At FGCU on Dec. 11, Williams fell just shy of scoring in double figures with an eight-point effort on 3-of-5 (60 percent) shooting from the field and 2-of-3 (66.7 percent) from the free throw line ... He also had four rebounds, four assists and a career-high tying four steals against the Eagles.

■ Williams netted nine points in back-to-back games against North Florida on Dec. 21 and Marshall on Dec. 31.

■ Although he went scoreless for the first time this season against Northern Illinois on Dec. 17, Williams made his presence felt in other ways on the court ... Williams grabbed a game-high eight rebounds against the Huskies - one shy of his career-high - and dished out career-high tying seven assists.

■ Williams averaged 3.8 points-per-game in 32 games - including 22 starts - and averaged 3.0 rebounds-per-game during the 2015-16 season ... He scored in double figures three times, including a career-high 13 points at Northern Illinois on Dec. 19, 2015.

■ Williams may have averaged just 3.8 points-per-game during his freshman season at FIU, however the Philadelphia native made a significant impact getting his teammates involved on the floor ... The 6-1 sophomore finished tied for fifth in Conference USA among all freshmen in assists, handing out 2.5 per-outting ... In addition, he recorded the second most assists in a season (79) at FIU, second only to former Panther great, and NBA and international standout Carlos Arroyo (135).

## ANTHONY BOSWELL NOTES

■ Anthony Boswell scored a season-high 10 points on 4-of-6 (66.7 percent) shooting from the field and 2-of-3 (66.7 percent) from three-point range against Ave Maria on Nov. 23 ... Boswell equaled that mark with a 10-point effort at No. 20/23 South Carolina ... He was 3-of-6 (50 percent) from the field, 2-of-4 (50 percent) from three-point range and 2-of-2 (100 percent) from the free throw line.

■ Boswell recently netted nine points against Northern Illinois on Dec. 17 on 2-of-4 (50 percent) shooting from the field, 1-of-2 (50 percent) from three-point range and 4-of-4 (100 percent) from the charity stripe.

■ Boswell finished last season fifth on the team in scoring, averaging 5.0 points-per-game ... He was the only player on the Panthers' roster to start in all 32 games.

■ Boswell scored in double-figure points in six games last year, including a career-high 14 points against Oral Roberts on Nov. 22, 2015.

## ELMO STEPHEN NOTES

■ Elmo Stephen comes into tonight's game fourth on the team in scoring, averaging 7.2 points-per-game on the year.

■ Stephen has recorded double-figure scoring performances in four of his last 10 games, including a career-high 20-point night against Ave Maria on Nov. 23 ... Stephen was 8-of-13 (61.5 percent) from the field and 4-of-9 (44.4 percent) from behind the three-point arc in the Panthers' win ... He also shared high rebounding honors with seven ... One game later, Stephen netted 11 points and grabbed a team-high sharing seven rebounds against Binghamton on Nov. 27.

■ Most recently, Stephen shared team-high scoring honors with 16 points against Marshall on Dec. 31 ... Stephen was 5-of-10 (50 percent) from the field, including 5-of-7 (71.4 percent) from three-point range and 1-of-1 (100 percent) from the free-throw line ... He also had three rebounds in 23 minutes of action off the bench.

■ Against North Florida on Dec. 21, Stephen netted a game-high 15 points on 5-of-7 shooting (71.4 percent) from the field, including 2-of-4 (50 percent) from three-point range, and 2-of-2 (100 percent) from the free-throw line ... He also had three rebounds and an assist in 15 minutes of action.

■ Stephen earned his first-career start with the Panthers in the team's season-opener against Florida Memorial on Nov. 11, only to play three minute before spraining his ankle and missing the Stetson game on Nov. 14.

■ Stephen played his first career collegiate game, for FIU on Dec. 14, 2015 against North Florida, after missing the first nine games of the year with a stress fracture in his right leg ... Stephen tallied three points and grabbed two rebounds in his debut.

■ Stephen made a big impact for the Panthers in his 23 games played last year, averaging 7.7 points-per-game, good enough for fourth on the team in scoring.

■ Stephen was third on the team in three-point field goal percentage hitting 37.6 percent of his shots from behind the arc (38-of-101), however his 38 treys made was tops on the team.



# PLAYER NOTES

## CAMERON SMITH NOTES

■ Cameron Smith had a solid outing in the season opener against Florida Memorial on Nov. 11 ... Smith started his third career game and logged eight points on 2-of-2 shooting from the field and 4-of-5 from the free throw line, five rebounds and blocked a shot in 20 minutes of play.

■ Smith recorded a season-high eight rebounds along with four points, a block and a steal at No. 20/23 South Carolina on Dec. 4.

■ The Tallahassee native is currently the Panthers' leading shot blocker with 14 on the year (0.9 bpg) ... He has had three multiple blocked shot games this season.

■ Smith averaged just 3.0 points-per-game last year, however made his impact felt on the defensive end of the floor with 15 blocked shots.

■ Smith is the top returning shot-blocker for the Panthers with the loss of Adrian Diaz, who led Conference USA in blocks the past two seasons ... Smith rejected 15 shots (0.5 bpg) on the year with 12 of the 15 coming in a 14-game stretch.

## ERIC LOCKETT NOTES

■ Eric Lockett is averaging 4.4 points-per-game, sixth on the team, and is tied for second on the team lead in assists-per-outing, dishing out 2.1 per contest.

■ Most recently, Lockett recorded a career-high seven rebounds against Georgia Southern on Dec. 15 ... In his last six games, Lockett has pulled down 17 rebounds, averaging 2.8 rebounds-per-game during that stretch.

■ Lockett netted 12 points on 5-of-8 (62.5 percent) shooting from the field and 2-of-3 (66.7 percent) shooting from the free-throw line in his first career start at Stetson on Nov. 14.

■ Had nine points on 4-of-6 shooting (66.7 percent) from the field, including 1-of-1 (100 percent) from behind the three-point arc to go along with a career-high five assists against Binghamton on Nov. 27.

■ Began his collegiate career at George Mason ... Appeared in the first five games for the Patriots before being sidelined for the remainder of the season due to an injury, earning a medical redshirt.

■ Played last season at Chipola C.C. averaging 7.3 points-, 5.1 rebounds- and 6.2 assists-per-game.

## RICHARD BIVENS NOTES

■ Started in six games for FIU ... Had a career-high 13 points - with 11 coming in the first half - on a near perfect offensive night against Ave Maria on Nov. 23 ... Was 5-of-6 (83.3 percent) from the field and a perfect 100 percent from behind the three-point arc (2-of-2) and the free throw line (1-of-1) ... Bivens surpassed his previous career-best of six points set against Youngstown State on Nov. 20.

■ Is fifth on the team in rebounding, averaging 2.7 boards-per-contest for the Panthers ... Had a career-high seven rebounds against Jacksonville on Nov. 19.

■ A junior college transfer from East Los Angeles C.C. ... Scored four points and grabbed five rebounds in the season-opener against Florida Memorial on Nov. 11 ... Had five points and grabbed two rebounds on Nov. 14 at Stetson.

## RONALD WHITAKER NOTES

■ A transfer from SW Tennessee C.C. ... Netted five points with all five coming from the charity stripe (5-of-6) against Florida Memorial on Nov. 11 ... Also had two rebounds.

■ Grabbed a career-high five rebounds at Florida Atlantic on Jan. 7.

■ Tied his career-high with five points at Florida Gulf Coast on Dec. 11.

■ Had two points and recorded his first steal with FIU, which led to a dunk, at No. 20/23 South Carolina on Dec. 4.

## MICHAEL DOUGLAS NOTES

■ Michael Douglas is averaging 3.0 points-per-game on the year, and 3.8 points-per-outing in his last eight games.

■ Douglas netted a season-high 11 points at Elon on Nov. 30 with all of his points coming from behind the three-point arc (3-of-7, 42.9 percent) and the free throw line (2-of-2, 100 percent).

■ Douglas fell just two points shy of recording his second double-figure performance of the season, with eight points against North Florida on Dec. 21 ... He was a perfect 3-of-3 (100 percent) from the field, including 2-of-2 (100 percent) from three-point range.

■ He had a solid outing on Dec. 15 against Georgia Southern when he logged six points on 2-of-3 shooting (66.7 percent) from the field, all coming from three-point range.

■ Douglas had a career night on Feb. 4, 2016 against UAB off the bench for FIU ... Douglas netted 12 points on 4-of-6 shooting (66.7 percent) from the field and 2-of-4 from behind the three-point line and the charity stripe ... He also grabbed six rebounds against the Blazers, one off his career-high, in 23 minutes.

## HASSAN HUSSEIN NOTES

■ Hassan Hussein had his best outing of the season against Northern Illinois on Dec. 17 ... Hussein scored six points on 3-of-4 (75 percent) shooting from the field to go along with three rebounds and a steal.

■ After not scoring in the three games he played in prior to Dec. 17 versus Northern Illinois, Hussein is averaging 3.5 points-per-outing in his last four games played to go along with 2.0 rebounds-per-outing.

■ Hussein returns this season after missing all but two games in 2015-16 due to season-ending foot surgery ... Hussein played in the first two games last year against Trinity Baptist on Nov. 13, 2015 and Florida Memorial on Nov. 15, 2015 ... Hussein received a medical redshirt as a result of his injury.


# @FIUHOOPS PHOTO ROSTER



**0** MICHAEL KESSENS  
6-9 | 225 | GRAD. | F  
NYON, SWITZERLAND



**1** ELMO STEPHEN  
6-7 | 210 | SR. | F  
AUBURNDALE, FLA.



**2** DONTÉ MCGILL  
6-3 | 190 | SR. | G  
NEWARK, DEL.



**4** KIMAR WILLIAMS  
6-1 | 1750 | SOPH. | G  
PHILADELPHIA, PA.



**5** ERIC LOCKETT  
6-5 | 200 | SOPH. | G  
WARNER ROBINS, GA.



**10** HASSAN HUSSEIN  
6-9 | 225 | R-SOPH. | F  
LORTON, VA.



**11** ANTHONY BOSWELL  
6-6 | 187 | SR. | G  
BRONX, N.Y.



**12** ERIC NOTTAGE  
6-2 | 185 | SR. | G  
MIAMI, FLA.



**20** RICHARD BIVENS  
6-9 | 185 | JR. | F  
BAKERSFIELD, CALIF.



**23** RONALD WHITAKER  
6-7 | 205 | JR. | G/F  
WASHINGTON, D.C.



**24** CAMERON SMITH  
6-7 | 220 | JR. | F  
TALLAHASSEE, FLA.



**31** MICHAEL DOUGLAS  
6-5 | 210 | SOPH. | F  
SACHSE, TEXAS



**32** JAY HARVEY  
6-9 | 255 | JR. | F  
CHICAGO, ILL.



**24** OSASUMWEN OSAGHAE  
6-7 | 250 | FR. | F  
MIAMI, FLA.



# MICHAEL KESSENS

■ Forward • 6-9 • 225 • Graduate Student

■ Nyon, Switzerland • Alabama • Longwood • Lycee Europe

0

## 2016-17 Of Note ...

■ Recorded a season-high tying 21 points and grabbed 11 rebounds at FAU (Jan. 7) for his seventh double-double of the season and the 20th of his career ...

■ Logged 17 points, including 12 in the second half, and grabbed a game-high eight rebounds against WKU (Jan. 2) ... Was 7-of-11 (63.6 percent) from the field against the Hilltoppers.

■ Posted his fourth double-double in the last five games with a 12-point, 10-rebound effort against Georgia Southern (Dec. 15) ... Was 6-of-10 (60 percent) from the field and recorded two steals against the Eagles.

■ Recorded his third-straight double-double at No. 20/23 South Carolina (Dec. 4) with a 12-point, 10-rebound affair.

■ Poured in 17 points and grabbed a school single-game record 23 rebounds against Elon (Nov. 30) ... His 23 boards surpasses the 22, originally hauled down by Carlton Phoenix against Northern Illinois on Feb. 23, 1987 ... The rebound total was also the fifth best in Conference USA history.

■ Recorded his third double-double in an FIU uniform with an 18-point, 10-rebound effort against Binghamton (Nov. 27) ... Had a near perfect night offensively going 7-of-7 from the field (100 percent), including 1-of-1 (100 percent) from behind the three-point arc, and 3-of-4 (75 percent) from the free throw line in 29 minutes.

■ Had a season-high 21 points on 8-of-9 (88.9 percent) shooting from the field and 5-of-6 (83.3 percent) from the free throw line against Youngstown State (Nov. 20) ... Also grabbed eight rebounds in 30 minutes.

■ Had 19 points on 70 percent shooting from the field (7-of-10), and 5-of-6 from the charity stripe, to go along with a game-high eight rebounds and an assist in 30 minutes of play against Jacksonville (Nov. 19).

■ Grabbed a game-high and career-high tying 17 rebounds and netted 13 points for his second-straight double-double, and the 15th of his career.

■ Recorded his first double-double as a Panthers with an 11-point, 13 rebound effort - in his 100th career collegiate game - at Stetson (Nov. 14) ... Was 5-of-11 (45.5 percent) on the night from the field to go along with two steals.

## 2016-17 Game-by-Game

Opponent	M	FG	3FG	FT	O-D-R	PF	A	TO	B	S	PTS
N11 Florida Memorial	27	2-3	0-0	2-5	1-5-6	4	4	3	0	0	6
N14 at Stetson	33	5-11	0-1	1-4	4-9-13	1	0	5	0	2	11
N18 at South Alabama	39	3-8	0-0	6-6	2-15-17	3	1	3	0	1	12
N19 vs. Jacksonville	30	7-10	0-0	5-6	2-6-8	3	1	2	0	0	19
N20 vs. Youngstown State	30	8-9	0-0	5-6	5-3-8	5	0	1	0	0	21
N23 Ave Maria					DNP - INJ						
N27 Binghamton	29	7-7	1-1	3-4	2-8-10	1	0	5	1	1	18
N30 at Elon	40	8-12	0-0	1-1	5-18-23	3	0	3	1	0	17
D4 at South Carolina	26	4-8	0-0	4-6	4-6-10	4	0	5	0	0	12
D11 at Florida Gulf Coast	37	5-9	0-1	4-7	4-3-7	4	3	1	1	0	14
D15 Georgia Southern	31	6-10	0-0	0-2	3-7-10	5	0	3	0	2	12
D17 Northern Illinois	21	4-10	0-1	0-0	1-4-5	5	1	3	2	0	8
D21 North Florida	32	4-9	0-1	2-2	0-6-6	3	2	0	1	0	10
D31 Marshall *	30	6-13	0-0	2-2	3-6-9	4	3	3	1	1	14
J2 Western Kentucky *	30	7-11	0-2	3-6	3-5-8	3	3	2	1	1	17
J7 at Florida Atlantic *	37	8-17	1-1	4-6	4-7-11	3	0	4	0	0	21
J12 at UTEP *											
J14 at UTSA *											
J19 Middle Tennessee *											
J21 UAB *											
J26 Florida Atlantic *											
F2 at Old Dominion *											
F4 at Charlotte *											
F9 Rice *											
F11 North Texas *											
F16 at Southern Miss *											
F18 at Louisiana Tech *											
F23 UTSA *											
F25 UTEP *											
M2 at Middle Tennessee *											
M4 at UAB *											
M8 C-USA First Round											
M9 C-USA Quarterfinals											
M10 C-USA Semifinals											
M11 C-USA Championship											

## Career Highs

Points	36 vs. VMI (3/7/13)*	Field Goals Attempts	21 vs. VMI (3/7/13)*
Rebounds	23 at Elon (11/30/16)	Three-Point Field Goals Made	1 9X, last at FAU (1/7/17)
Assists	4 4X, last vs. Florida Memorial (11/11/16)	Three-Point Field Attempted	3 2X, last vs. Liberty (1/22/13)*
Steals	3 3X, last vs. App. State (12/21/12)*	Free Throws Made	10 vs. VMI (3/7/13)*
Blocked Shots	4 2X, last vs. Dartmouth (12/1/12)*	Free Throw Attempts	12 vs. VMI (3/7/13)*
Minutes	40 2X, last at Elon (11/30/16)	* Career-high set while playing at Longwood; ^ at Alabama	
Field Goals Made	13 vs. VMI (3/7/13)*		





# ELMO STEPHEN

■ Forward • 6-7 • 210 • Senior

■ Auburndale, Fla. • Tallahassee C.C. • Auburndale

# 1

## 2016-17 Of Note ...

■ Poured in a game-high 15 points on 5-of-7 (71.4 percent) shooting from the field, including 2-of-4 (50 percent) from three-point range, and 3-of-5 (60 percent) against North Florida (Dec. 21) ... Did all of his offensive damage in just 15 minutes of action.

■ Scored double figures for the second-straight game, netting 11 against Binghamton (Nov. 27) ... Also had seven rebounds - for the second-consecutive game and a career-high five rebounds.

■ Poured in a career-high 20 points on 8-of-13 shooting (61.5 percent) from the field and 4-of-9 (44.4 percent) from behind the three-point line against Ave Maria (Nov. 23) ... Also shared high rebounding honors with seven.

■ Scored a season-high 11 points on 4-of-10 shooting (40 percent) from the field and 2-of-3 (66.7 percent) from three-point range at South Alabama (Nov. 18).

■ Earned his first career start for the Panthers in the season opener against Florida Memorial (Nov. 11).

## 2016-17 Game-by-Game

Opponent	M	FG	3FG	FT	O-D-R	PF	A	TO	B	S	PTS
N11 Florida Memorial	4	0-0	0-0	3-3	0-0-0	0	0	0	0	0	0
N14 at Stetson					DNP - INJ						
N18 at South Alabama	26	4-10	1-5	2-3	0-0-0	1	0	3	0	0	11
N19 vs. Jacksonville	14	1-3	0-1	0-0	0-1-1	1	0	1	0	0	2
N20 vs. Youngstown State	17	3-9	1-5	2-2	0-2-2	2	0	0	0	0	9
N23 Ave Maria	30	8-13	4-9	0-0	3-4-7	0	2	1	0	2	20
N27 Binghamton	31	4-10	2-4	1-2	0-7-7	0	5	0	0	1	11
N30 at Elon	19	1-7	1-6	0-0	0-2-2	2	1	2	0	0	3
D4 at South Carolina	23	0-4	0-3	0-0	1-1-2	0	2	1	0	0	0
D11 at Florida Gulf Coast	16	0-3	0-3	0-0	0-1-1	2	0	0	0	1	0
D15 Georgia Southern	7	1-3	1-3	0-0	0-0-0	0	0	0	0	0	3
D17 Northern Illinois	7	0-0	0-0	0-0	0-0-0	0	0	0	0	0	0
D21 North Florida	16	5-7	2-4	3-5	0-3-3	1	1	0	0	0	15
D31 Marshall *	23	5-10	5-7	1-1	0-3-3	2	0	3	0	0	16
J2 Western Kentucky *	23	3-8	2-5	0-0	0-0-0	1	1	0	0	0	8
J7 at Florida Atlantic *					DNP - CD						
J12 at UTEP *											
J14 at UTSA *											
J19 Middle Tennessee *											
J21 UAB *											
J26 Florida Atlantic *											
F2 at Old Dominion *											
F4 at Charlotte *											
F9 Rice *											
F11 North Texas *											
F16 at Southern Miss *											
F18 at Louisiana Tech *											
F23 UTSA *											
F25 UTEP *											
M2 at Middle Tennessee *											
M4 at UAB *											
M8 C-USA First Round											
M9 C-USA Quarterfinals											
M10 C-USA Semifinals											
M11 C-USA Championship											

## Career Highs

Points	20 vs. Ave Maria (11/23/16)	Field Goals Made	8 vs. Ave Maria (11/23/16)
Rebounds	8 at Marshall (1/9/16)	Field Goal Attempts	13 vs. Ave Maria (11/23/16)
Assists	5 vs. Binghamton (11/27/16)	Three-Point Field Goals Made	6 vs. Florida A&M (12/29/15)
Steals	2 vs. Ave Maria (11/23/16)	Three-Point Field Goals Attempted	10 vs. Florida A&M (12/29/15)
Blocked Shots	1, 4X last vs. UTEP (3/9/16)	Free Throws Made	5 vs. UTEP (2/11/16)
Minutes	31 vs. Binghamton (11/27/16)	Free Throw Attempts	8 vs. UTEP (2/11/16)



# DONTE MCGILL

■ Guard • 6-3 • 180 • Senior

■ Newark, Del. • Vincennes C.C. • Mont Clare Academy

# 2

## 2016-17 Of Note ...

■ Poured in a game-high 26 points, including 14 points in the second half, on 9-of-16 (56.2 percent) shooting from the field and 7-of-7 (100 percent) from the free-throw line against the Hilltoppers ... Also grabbed a season-high seven rebounds in 37 minutes on the floor.

■ Scored a game-high 21 points, including 14 in the second half, against Georgia Southern ... Had his school-record 30-game consecutive free-throws made streak snapped on his sixth attempt ... Finished 6-of-7 (85.7 percent) from the charity stripe against the Eagles.

■ Poured in a game-high 25 points on 6-of-14 (42.9 percent) shooting from the field, 1-of-2 (50 percent) from behind the three-point arc, and an impressive 12-of-12 (100 percent) from the charity stripe at FGCU (Dec. 11).

■ Scored 27 points at Elon (Nov. 30) falling just two points shy of tying his career-high ... His 27 points was his second highest scoring total in his collegiate career, and was his fourth 20-point game of the season and his third in the last five games ... McGill also tied a season-high with five rebounds.

■ Scored 18 points and grabbed five rebounds against Binghamton (Nov. 27).

■ Poured in a game-high 23 points on 9-of-15 shooting from the field (60 percent), including 75 percent (3-of-4) from behind the three-point arc and 2-of-2 (100 percent) against Ave Maria (Nov. 23).

■ Logged his second 20-point outing of the year, with a 23-point performance against Jacksonville (Nov. 19) ... Was 9-of-20 from the field (45 percent), including 2-of-6 (33.3 percent) from three-point range, and a perfect 3-of-3 (100 percent) from the free throw line.

■ Was 6-of-12 (50 percent) from the field against Stetson (Nov. 14) in the loss to the Hatters en route to 12 points.

■ Got out of the gate quickly for FIU with a 25-point effort in the season-opener against Florida Memorial (Nov. 11) ... Was 11-of-21 (52.4 percent) from the field, including 1-of-4 (25 percent) from behind the three-point arc, and 2-of-3 (66.7) from the charity stripe ... His 25 points ties for the second most of his collegiate career.

## 2016-17 Game-by-Game

Opponent	M	FG	3FG	FT	O-D-R	PF	A	TO	B	S	PTS
N11 Florida Memorial	32	11-21	1-4	2-3	0-1-1	3	0	3	0	2	25
N14 at Stetson	30	6-12	0-1	0-0	0-2-2	1	1	2	0	0	12
N18 at South Alabama	24	2-9	0-1	2-2	1-0-1	4	0	3	0	0	6
N19 vs. Jacksonville	37	9-20	2-6	3-3	1-1-2	2	1	1	0	0	23
N20 vs. Youngstown State	37	8-19	2-5	1-2	2-3-5	4	3	1	1	1	19
N23 Ave Maria	38	9-15	3-4	2-2	3-1-4	1	1	4	0	2	23
N27 Binghamton	37	7-18	1-5	3-3	5-0-5	2	3	3	0	1	18
N30 at Elon	39	9-21	1-3	8-8	5-0-5	3	1	2	0	2	27
D4 at South Carolina				DNP	- INJ						
D11 at Florida Gulf Coast	35	6-14	1-2	12-12	1-2-3	1	0	1	0	1	25
D15 Georgia Southern	34	7-17	1-4	6-7	1-1-2	3	1	2	0	0	21
D17 Northern Illinois	30	6-15	2-5	6-7	3-1-4	3	0	1	0	0	20
D21 North Florida	31	5-15	2-4	1-2	2-4-6	3	3	2	1	1	13
D31 Marshall *	33	6-16	0-1	4-4	2-4-6	3	2	3	0	0	16
J2 Western Kentucky *	37	9-16	1-3	7-7	3-4-7	1	1	1	0	1	26
J7 at Florida Atlantic *	18	2-5	0-1	4-4	0-2-2	4	0	4	0	0	8
J12 at UTEP *											
J14 at UTSA *											
J19 Middle Tennessee *											
J21 UAB *											
J26 Florida Atlantic *											
F2 at Old Dominion *											
F4 at Charlotte *											
F9 Rice *											
F11 North Texas *											
F16 at Southern Miss *											
F18 at Louisiana Tech *											
F23 UTSA *											
F25 UTEP *											
M2 at Middle Tennessee *											
M4 at UAB *											
M8 C-USA First Round											
M9 C-USA Quarterfinals											
M10 C-USA Semifinals											
M11 C-USA Championship											

## Career Highs

Points	29 vs. Louisiana Tech (1/14/16)	Field Goals Made	11 vs. Florida Memorial (11/11/16)
Rebounds	9, 2X last at Middle Tennessee (2/6/16)	Field Goal Attempts	21 2X, last at Elon (11/30/16)
Assists	4 at UTEP (1/23/16)	Three-Point Field Goals Made	4 at Northern Illinois (12/19/15)
Steals	3 vs. Florida A&M (12/29/15)	Three-Point Field Goals Attempted	6 vs. Jacksonville (11/19/16)
Blocked Shots	1, 5X last vs. North Florida (12/21/16)	Free Throws Made	12, 2X last at Florida Gulf Coast (12/11/16)
Minutes	42 vs. FGCU (12/6/15)	Free Throw Attempts	13 vs. LIU Brooklyn (11/25/15)



# KIMAR WILLIAMS

■ Guard • 6-1 • 175 • Sophomore  
■ Philadelphia, Pa. • Constitution

# 4

## 2016-17 Of Note ...

■ Didn't find the scoring column against Northern Illinois (Dec. 17) but did contribute in other ways ... Grabbed a game-high eight rebounds - one off his career-high - and handed out a career-high tying seven assists in 31 minutes of play.

■ Netted a career-high 15 points on 5-of-10 (50 percent) shooting from the field, 1-of-2 (50 percent) from behind the three-point line and a perfect 4-of-4 (100 percent) from the charity stripe ... Also had six assists one off his career-high.

■ Had a season-high 11 points at South Alabama (Nov. 18) on 3-of-7 (42.9 percent) from the field, 1-of-3 (33.3 percent), and 4-of-6 (66.7 percent) from the charity stripe against the Jaguars ... Also had four rebounds, two assists and a steal in 35 minutes.

■ Was 4-of-8 (50 percent) from the field and 2-of-2 (100 percent) from the line, netting 10 points in 31 minutes against Jacksonville (Nov. 19).

■ Scored 10 points in the season-opener on 4-of-8 shooting (50 percent) from the field to go along with six rebounds, three steals and an assist against Florida Memorial (Nov. 11).

## 2016-17 Game-by-Game

Opponent	M	FG	3FG	FT	O-D-R	PF	A	TO	B	S	PTS
N11 Florida Memorial	23	4-8	0-0	2-4	1-5-6	0	1	0	0	3	10
N14 at Stetson	20	1-4	0-1	0-0	0-0-0	2	2	1	0	0	2
N18 at South Alabama	35	3-7	1-3	4-6	1-3-4	3	2	2	0	1	11
N19 vs. Jacksonville	31	4-8	0-0	2-2	1-1-2	3	3	1	0	1	10
N20 vs. Youngstown State	23	1-4	1-2	0-1	0-3-3	1	3	1	0	0	3
N23 Ave Maria	24	1-4	0-1	2-2	0-0-0	1	5	2	0	0	4
N27 Binghamton	15	1-3	0-0	0-0	0-2-2	3	1	1	0	1	2
N30 at Elon	15	2-5	0-1	0-0	0-0-0	1	0	0	0	0	4
D4 at South Carolina	18	2-5	0-1	2-4	0-2-2	3	0	5	0	1	6
D11 at Florida Gulf Coast	29	3-5	0-0	2-3	0-4-4	1	4	2	0	4	8
D15 Georgia Southern	35	5-10	1-2	4-4	1-2-3	2	6	4	0	1	15
D17 Northern Illinois	31	0-6	0-3	0-0	0-8-8	4	7	2	0	0	0
D21 North Florida	26	4-7	1-1	0-0	1-1-2	1	3	0	0	2	9
D31 Marshall *	26	2-4	0-0	5-8	0-1-1	2	4	1	0	1	9
J2 Western Kentucky *	30	1-5	0-2	2-2	1-4-5	3	3	3	0	2	4
J7 at Florida Atlantic *	27	2-7	0-0	0-3	0-1-1	2	1	0	0	1	4
J12 at UTEP *											
J14 at UTSA *											
J19 Middle Tennessee *											
J21 UAB *											
J26 Florida Atlantic *											
F2 at Old Dominion *											
F4 at Charlotte *											
F9 Rice *											
F11 North Texas *											
F16 at Southern Miss *											
F18 at Louisiana Tech *											
F23 UTSA *											
F25 UTEP *											
M2 at Middle Tennessee *											
M4 at UAB *											
M8 C-USA First Round											
M9 C-USA Quarterfinals											
M10 C-USA Semifinals											
M11 C-USA Championship											

## Career Highs

Points	15 vs. Georgia Southern (12/15/16)	Field Goals Made	5 vs. Georgia Southern (12/15/16)
Rebounds	9 at Northern Illinois (12/19/15)	Field Goal Attempts	11 at Northern Illinois (12/19/15)
Assists	7, 3X last vs. Northern Illinois (12/17/16)	Three-Point Field Goals Made	1, 7X last vs. North Florida (12/21/16)
Steals	4, 2X last at Florida Gulf Coast (12/11/16)	Three-Point Field Goals Attempted	3 at South Alabama (11/20/16)
Blocked Shots	1, 2X last at Rice (2/20/16)	Free Throws Made	6 vs. Old Dominion (1/30/16)
Minutes	45 at Northern Illinois (12/19/15)	Free Throw Attempts	8 vs. Marshall (12/31/16)





# ERIC LOCKETT

■ Guard • 6-5 • 200 • Sophomore  
 ■ Warner Robins, Ga. • Chipola C.C. • George Mason

5

## 2016-17 Of Note ...

- Had the second highest point total of his short FIU career, netting nine points on 4-of-6 (66.7 percent) shooting from the field and 1-of-1 from behind the three-point arc against Binghamton (Nov. 27).
- Scored eight points and grabbed a career-high six rebounds against Ave Maria (Nov. 23).
- Poured in a career-high 12 points on 5-of-8 shooting (62.5 percent) from the field, and 2-of-3 (66.7 percent) from the free throw line, to go along with five rebounds, two assists and a blocked shot against Stetson (Nov. 14).
- Had five points, four assists and a rebound in his Panthers' debut against Florida Memorial (Nov. 11).

## 2016-17 Game-by-Game

Opponent	M	FG	3FG	FT	O-D-R	PF	A	TO	B	S	PTS
N11 Florida Memorial	29	2-4	1-1	0-0	0-1-0	3	4	0	0	0	5
N14 at Stetson	31	5-8	0-1	2-3	0-5-5	2	2	4	1	0	12
N18 at South Alabama	30	1-5	0-0	2-2	2-3-5	3	2	3	1	2	4
N19 vs. Jacksonville	20	2-3	0-0	2-3	0-1-1	2	3	1	0	0	6
N20 vs. Youngstown State	15	1-2	0-0	0-0	0-1-1	1	1	3	0	0	2
N23 Ave Maria	23	4-6	0-2	0-1	1-5-6	2	1	2	1	1	8
N27 Binghamton	25	4-6	1-1	0-0	0-1-1	1	3	1	0	0	9
N30 at Elon	30	1-6	0-2	1-2	0-4-4	3	5	0	0	0	3
D4 at South Carolina	14	0-3	0-0	0-0	0-0-0	2	1	2	0	0	0
D11 at Florida Gulf Coast	12	1-3	0-1	0-0	0-1-1	1	0	0	0	0	2
D15 Georgia Southern	35	1-5	1-2	0-0	1-6-7	4	2	1	1	0	3
D17 Northern Illinois	20	0-1	0-1	0-3	0-1-1	2	1	2	1	1	0
D21 North Florida	16	1-1	0-0	0-2	2-2-4	2	2	1	0	0	2
D31 Marshall *	22	2-5	1-2	1-2	2-0-2	0	4	1	2	1	6
J2 Western Kentucky *	10	0-2	0-0	0-0	0-1-1	0	1	1	0	0	0
J7 at Florida Atlantic *	34	1-4	0-2	6-8	0-2-2	2	1	0	0	2	8
J12 at UTEP *											
J14 at UTSA *											
J19 Middle Tennessee *											
J21 UAB *											
J26 Florida Atlantic *											
F2 at Old Dominion *											
F4 at Charlotte *											
F9 Rice *											
F11 North Texas *											
F16 at Southern Miss *											
F18 at Louisiana Tech *											
F23 UTSA *											
F25 UTEP *											
M2 at Middle Tennessee *											
M4 at UAB *											
M8 C-USA First Round											
M9 C-USA Quarterfinals											
M10 C-USA Semifinals											
M11 C-USA Championship											

## Career Highs

Points	12 at Stetson (11/14/16)	Field Goals Made	5 at Stetson (11/14/16)
Rebounds	7 vs. Georgia Southern (12/15/16)	Field Goals Attempts	8 at Stetson (11/14/16)
Assists	5 at Elon (11/30/16)	Three-Point Field Goals Made	1, 4X last vs. Marshall (12/31/16)
Steals	2 at South Alabama (11/18/16)	Three-Point Field Attempted	2, 5X last at FAU (1/7/17)
Blocked Shots	2 vs. Marshall (12/31/16)	Free Throws Made	6 at FAU (1/7/17)
Minutes	35 vs. Georgia Southern (12/15/16)	Free Throw Attempts	8 at FAU (1/7/17)



# HASSAN HUSSEIN

■ Forward • 6-9 • 225 • Redshirt Sophomore  
■ Lorton, Va. • Mt. Zion Prep

# 10

## 2016-17 Of Note ...

- Had his best game of the season logging six points on 3-of-4 (75 percent) shooting from the field to go along with three rebounds and a steal in career-high 15 minutes of play against Northern Illinois (Dec. 17).
- Saw action in the season opener against Florida Memorial (Nov. 11).

## 2016-17 Game-by-Game

Opponent	M	FG	3FG	FT	O-D-R	PF	A	TO	B	S	PTS
N11 Florida Memorial	11	0-0	0-0	0-0	0-1-1	1	0	0	0	0	0
N14 at Stetson					DNP - CD						
N18 at South Alabama					DNP - CD						
N19 vs. Jacksonville					DNP - CD						
N20 vs. Youngstown State					DNP - CD						
N23 Ave Maria	3	0-0	0-0	0-0	0-0-0	0	0	0	0	0	0
N27 Binghamton					DNP - CD						
N30 at Elon					DNP - CD						
D4 at South Carolina					DNP - CD						
D11 at Florida Gulf Coast	3	0-0	0-0	0-0	0-0-0	0	0	0	0	0	0
D15 Georgia Southern					DNP - CD						
D17 Northern Illinois	15	3-4	0-1	0-2	1-2-3	3	0	1	0	1	6
D21 North Florida	8	2-5	0-1	0-0	1-1-2	2	0	1	1	1	4
D31 Marshall *	10	0-0	0-0	0-0	1-1-2	3	0	1	0	1	0
J2 Western Kentucky *	8	2-3	0-0	0-0	0-1-1	1	0	0	0	0	4
J7 at Florida Atlantic *	1	0-0	0-0	0-0	0-0-0	1	0	0	0	0	0
J12 at UTEP *											
J14 at UTSA *											
J19 Middle Tennessee *											
J21 UAB *											
J26 Florida Atlantic *											
F2 at Old Dominion *											
F4 at Charlotte *											
F9 Rice *											
F11 North Texas *											
F16 at Southern Miss *											
F18 at Louisiana Tech *											
F23 UTSA *											
F25 UTEP *											
M2 at Middle Tennessee *											
M4 at UAB *											
M8 C-USA First Round											
M9 C-USA Quarterfinals											
M10 C-USA Semifinals											
M11 C-USA Championship											

## Career Highs

Points	8 at Marshall (2/26/15)	Field Goals Made	4 at Marshall (2/26/15)
Rebounds	4 vs. Trinity Baptist (11/13/15)	Field Goal Attempts	6 at Marshall (2/26/15)
Assists	1 vs. Trinity Baptist (11/13/15)	Three-Point Field Goals Made	0
Steals	1, 3X last vs. Marshall (12/31/16)	Three-Point Field Goals Attempted	1, 2X last vs. North Florida (12/21/16)
Blocked Shots	1, 3X last vs. North Florida (12/21/16)	Free Throws Made	2, 2X last at Louisiana Tech (2/14/15)
Minutes	15 vs. Northern Illinois (12/17/16)	Free Throw Attempts	2, 5X last vs. Northern Illinois (12/17/16)



# ANTHONY BOSWELL

■ Guard • 6-6 • 187 • Senior

■ Bronx, N.Y. • St. Patrick School (N.J.)

# 11

## 2016-17 Of Note ...

- Equaled his season-high with 10 points to go along with four rebounds at No. 20/23 South Carolina (Dec. 4).
- Was one of four players to score in double figures against Ave Maria (Nov. 23), netting 10 ... Was 4-of-6 (66.7 percent) from the field and 2-of-3 66.7 (percent) from behind the three-point arc.
- Scored a season-high seven points on 3-of-8 (37.5 percent) shooting from the field and 1-of-2 (50 percent) from behind the three-point arc against Youngstown State (Nov. 20).
- Saw action in the season opener against Florida Memorial (Nov. 11).

## 2016-17 Game-by-Game

Opponent	M	FG	3FG	FT	O-D-R	PF	A	TO	B	S	PTS
N11 Florida Memorial	6	1-2	0-0	0-0	1-1-2	2	0	1	0	0	2
N14 at Stetson	9	0-0	0-0	0-1	0-0-0	1	0	2	0	0	0
N18 at South Alabama	7	0-0	0-0	0-0	0-0-0	4	1	1	0	0	0
N19 vs. Jacksonville	21	1-2	1-2	0-0	2-0-2	2	0	2	0	2	3
N20 vs. Youngstown State	21	3-8	1-2	0-0	0-2-2	2	0	0	1	0	7
N23 Ave Maria	24	4-6	2-3	0-0	1-3-4	0	0	1	0	1	10
N27 Binghamton	13	0-1	0-1	0-0	0-0-0	1	0	0	0	1	0
N30 at Elon	15	0-4	0-3	0-0	0-0-0	1	0	0	0	0	0
D4 at South Carolina	31	3-6	2-4	2-2	0-4-4	0	0	0	0	0	0
D11 at Florida Gulf Coast					DNP - CD						
D15 Georgia Southern					DNP - CD						
D17 Northern Illinois	24	2-4	1-2	4-4	0-0-0	1	2	0	0	2	0
D21 North Florida	18	0-1	0-0	0-0	0-2-2	2	1	2	0	0	0
D31 Marshall *	14	0-0	0-0	0-0	0-1-1	2	0	2	0	0	0
J2 Western Kentucky *	11	1-4	0-2	0-0	1-0-1	1	1	0	0	0	2
J7 at Florida Atlantic *	13	0-1	0-1	0-0	0-1-1	1	0	1	0	1	0
J12 at UTEP *											
J14 at UTSA *											
J19 Middle Tennessee *											
J21 UAB *											
J26 Florida Atlantic *											
F2 at Old Dominion *											
F4 at Charlotte *											
F9 Rice *											
F11 North Texas *											
F16 at Southern Miss *											
F18 at Louisiana Tech *											
F23 UTSA *											
F25 UTEP *											
M2 at Middle Tennessee *											
M4 at UAB *											
M8 C-USA First Round											
M9 C-USA Quarterfinals											
M10 C-USA Semifinals											
M11 C-USA Championship											

## Career Highs

Points	14 vs. Oral Roberts (11/22/15)	Field Goals Made	5, 2X last vs. FGCU (12/6/15)
Rebounds	6 vs. Charlotte (1/28/16)	Field Goal Attempts	9, 2X last vs. FGCU (12/6/15)
Assists	7 vs. North Texas (2/20/14)	Three-Point Field Goals Made	3 vs. FGCU (12/6/15)
Steals	5 vs. Stetson (11/30/15)	Three-Point Field Goals Attempted	5 vs. FGCU (12/6/15)
Blocked Shots	2 vs. Charlotte (1/26/16)	Free Throws Made	6, 2X last at FAMU (1/2/14)
Minutes	43 vs. Oral Roberts (11/22/15)	Free Throw Attempts	6, 2X last at FAMU (12/29/14)





# ERIC NOTTAGE

■ Guard • 6-2 • 185 • Senior

■ Miami, Fla. • Tallahassee C.C. • Miami Northwestern

# 12

## 2016-17 Of Note ...

■ Was one of just two Panthers in double figures, netting 11 points at FAU (Jan. 7) ... Also grabbed seven rebounds and dished out three assists in 28 minutes of action.

■ Had 11 points to go along with six rebounds, three assists and two steals against North Florida (Dec. 21).

■ Tied his career-high with 20 points - all coming in the second half - at No. 20/23 South Carolina (Dec. 4) on 7-of-11 (63.6 percent) shooting from the field and 3-of-4 (75 percent) from both the three-point arc and free throw line ... Also had six rebounds, two assists and two steals.

■ Netted 16 points and a career-high tying nine rebounds at Elon (Nov. 30) ... Hit the game tying three-point shot at the buzzer - after the Panthers battled back from 19 points down - to send the game into overtime, after missing his original attempt seconds before and getting his own rebound.

■ Scored 12 points on 4-of-5 shooting (80 percent) shooting from the field, including 3-of-4 (75 percent) from three-point range against Binghamton (Nov. 27) ... Also had three rebounds and a steal against the Bearcats.

■ Grabbed eight rebounds for the second time in three games, doing so against Youngstown State (Nov. 20)

■ Netted 18 points on 7-of-13 (53.8 percent) from the field, including 2-of-6 (33.3 percent) from behind the three-point arc, and 2-of-3 (66.7 percent) from the free throw line at South Alabama (Nov. 18) ... Also grabbed eight rebounds, one shy of equaling his career-high.

■ Poured in a career-high 20 points on 70 percent shooting (7-of-10) from the field and 3-of-4 (75 percent) from behind the three-point arc at Stetson (Nov. 14) ... Was also 3-of-4 (75 percent) from the free throw line ... Also had five rebounds, four assists and a steal in the losing effort.

■ Netted eight points and grabbed a team-high seven rebounds in the season-opener against Florida Memorial (Nov. 11).

## 2016-17 Game-by-Game

Opponent	M	FG	3FG	FT	O-D-R	PF	A	TO	B	S	PTS
N11 Florida Memorial	17	3-5	1-2	1-2	2-5-7	1	4	3	0	1	8
N14 at Stetson	25	7-10	3-4	3-4	2-3-5	3	4	3	0	1	20
N18 at South Alabama	41	7-13	2-6	2-3	2-6-8	5	1	2	0	0	18
N19 vs. Jacksonville	24	2-6	0-3	0-0	0-0-0	1	1	1	0	1	4
N20 vs. Youngstown State	31	2-9	0-4	0-0	2-6-8	4	5	2	1	0	4
N23 Ave Maria	23	2-4	0-1	4-6	1-6-7	4	4	6	0	1	8
N27 Binghamton	26	4-5	3-4	1-2	1-2-3	0	0	2	0	1	12
N30 at Elon	33	5-11	2-6	4-5	2-7-9	5	1	1	0	0	16
D4 at South Carolina	27	7-11	3-4	3-4	0-6-6	4	2	5	0	2	20
D11 at Florida Gulf Coast	28	2-7	0-3	0-0	0-0-0	1	0	3	0	1	4
D15 Georgia Southern	23	2-5	0-2	0-1	0-2-2	4	1	3	0	1	4
D17 Northern Illinois	19	3-9	2-5	0-0	0-2-2	2	0	0	0	0	8
D21 North Florida	21	5-10	1-4	0-0	2-4-6	1	3	2	0	2	11
D31 Marshall *	14	3-7	0-1	0-0	0-0-0	4	1	2	0	2	6
J2 Western Kentucky *	26	1-4	1-3	0-0	0-2-2	3	3	2	0	2	3
J7 at Florida Atlantic *	28	4-8	0-1	3-3	0-5-7	3	3	4	0	0	11
J12 at UTEP *											
J14 at UTSA *											
J19 Middle Tennessee *											
J21 UAB *											
J26 Florida Atlantic *											
F2 at Old Dominion *											
F4 at Charlotte *											
F9 Rice *											
F11 North Texas *											
F16 at Southern Miss *											
F18 at Louisiana Tech *											
F23 UTSA *											
F25 UTEP *											
M2 at Middle Tennessee *											
M4 at UAB *											
M8 C-USA First Round											
M9 C-USA Quarterfinals											
M10 C-USA Semifinals											
M11 C-USA Championship											

## Career Highs

Points	20, 2X last at No. 20/23 South Carolina (12/4/16)	Field Goals Made	7, 3X last at No. 20/23 South Carolina (12/4/16)
Rebounds	9, 2X last at Elon (11/30/16)	Field Goal Attempts	13, 2X last at No. 20/23 South Carolina (12/4/16)
Assists	6 vs. Louisiana Tech (1/14/16)	Three-Point Field Goals Made	4 at WKU (1/7/16)
Steals	3, 2X last at North Texas (2/18/16)	Three-Point Field Goals Attempted	6, 4X last at Elon (11/30/16)
Blocked Shots	1, 2X last vs. Youngstown State (11/20/16)	Free Throws Made	6 at Florida Atlantic (2/27/6)
Minutes	33 at Elon (11/30/16)	Free Throw Attempts	8 at Florida Atlantic (2/27/6)



# RICHARD BIVENS

■ Forward • 6-9 • 185 • Junior

■ Bakersfield, Calif. • East Los Angeles C.C. • Ridgeview

# 20

## 2016-17 Of Note ...

■ Poured in a career-high 13 points - including 11 in the first half - on a near perfect offensive night against Ave Maria (Nov. 23) ... Was 5-of-6 (83.3 percent) from the field, including 2-of-2 (100 percent) from three-point range and 1-of-1 (100 percent) from the free throw line.

■ Scored a career-high six points against Youngstown State (Nov. 20) on 2-of-5 (40 percent) shooting from the field and 1-of-1 (100 percent) from the free throw line.

■ Grabbed a career-high seven rebounds against Jacksonville (Nov. 19).

■ Scored five points on 2-of-2 shooting (100 percent) from the field and 1-of-1 (100 percent) from the charity stripe at Stetson (Nov. 14) ... Also grabbed two rebounds.

■ Has a solid debut with for FIU with four points and five rebounds against Florida Memorial (Nov. 11).

## 2016-17 Game-by-Game

Opponent	M	FG	3FG	FT	O-D-R	PF	A	TO	B	S	PTS
N11 Florida Memorial	16	2-3	0-1	0-0	1-4-5	2	0	1	0	0	4
N14 at Stetson	18	2-2	1-1	0-0	1-1-2	1	0	0	0	0	18
N18 at South Alabama	18	1-3	0-1	0-0	1-2-3	4	0	2	2	0	2
N19 vs. Jacksonville	24	1-3	0-0	0-0	1-6-7	2	0	1	0	0	2
N20 vs. Youngstown State	13	2-5	1-1	1-2	1-0-1	1	0	0	0	0	6
N23 Ave Maria	22	5-6	2-2	1-1	2-3-5	2	0	1	0	1	13
N27 Binghamton	11	0-1	0-0	0-0	1-2-3	3	0	0	0	0	0
N30 at Elon	7	0-1	0-1	0-0	0-1-1	0	0	1	0	0	0
D4 at South Carolina	3	0-0	0-0	0-0	0-0-0	0	0	1	0	0	0
D11 at Florida Gulf Coast	6	0-0	0-0	0-0	0-0-0	0	0	0	0	0	0
D15 Georgia Southern											DNP - CD
D17 Northern Illinois											DNP - CD
D21 North Florida											DNP - CD
D31 Marshall *											DNP - CD
J2 Western Kentucky *											DNP - CD
J7 at Florida Atlantic *											DNP - CD
J12 at UTEP *											
J14 at UTSA *											
J19 Middle Tennessee *											
J21 UAB *											
J26 Florida Atlantic *											
F2 at Old Dominion *											
F4 at Charlotte *											
F9 Rice *											
F11 North Texas *											
F16 at Southern Miss *											
F18 at Louisiana Tech *											
F23 UTSA *											
F25 UTEP *											
M2 at Middle Tennessee *											
M4 at UAB *											
M8 C-USA First Round											
M9 C-USA Quarterfinals											
M10 C-USA Semifinals											
M11 C-USA Championship											

## Career Highs

Points	13 vs. Ave Maria (11/23/16)	Field Goals Made	5 vs. Ave Maria (11/23/16)
Rebounds	7 vs. Jacksonville (11/19/16)	Field Goal Attempts	6 vs. Ave Maria (11/23/16)
Assists	0	Three-Point Field Goals Made	2 vs. Ave Maria (11/23/16)
Steals	1 vs. Ave Maria (11/23/16)	Three-Point Field Goals Attempted	2 vs. Ave Maria (11/23/16)
Blocked Shots	2 at South Alabama (11/18/16)	Free Throws Made	1 2X, last vs. Ave Maria (11/23/16)
Minutes	24 vs. Youngstown State (11/20/16)	Free Throw Attempts	2 vs. Youngstown State (11/20/16)



# RONALD WHITAKER

■ Guard/Forward • 6-7 • 205 • Junior

■ Washington, D.C. • SW Tennessee C.C. • Riverdale Baptist

# 23

## 2016-17 Of Note ...

■ Logged career-highs of five rebounds, 17 minutes, two field goals made and five field goals attempted at FAU (Jan. 7) ... Also had four points against the Owls.

■ Played a career-high 14 minutes at FGCU (Dec. 11) and tied his career-high for points with five ... Also had two rebounds - equaling a career-best - and a steal against the Eagles.

■ Scored two points off his first FIU steal and a thunderous breakaway dunk at No. 20/23 South Carolina (Dec. 4).

■ Scored five points in the season-opener with all coming on 5-of-6 shooting (83.3 percent) from the free throw line against Florida Memorial (Nov. 11).

## 2016-17 Game-by-Game

Opponent	M	FG	3FG	FT	O-D-R	PF	A	TO	B	S	PTS
N11 Florida Memorial	5	0-2	0-1	5-6	0-2-2	3	0	0	0	0	5
N14 at Stetson	10	1-3	1-2	0-0	0-1-1	0	0	0	0	0	3
N18 at South Alabama					DNP - CD						
N19 vs. Jacksonville	7	0-2	0-2	0-0	0-0-0	0	0	0	0	0	0
N20 vs. Youngstown State					DNP - CD						
N23 Ave Maria	2	0-1	0-0	0-0	0-0-0	0	0	0	0	0	0
N27 Binghamton					DNP - CD						
N30 at Elon					DNP - CD						
D4 at South Carolina	9	1-3	0-1	0-0	0-0-0	3	0	1	0	1	2
D11 at Florida Gulf Coast	14	1-4	0-2	3-4	2-0-2	5	0	1	0	1	5
D15 Georgia Southern					DNP - CD						
D17 Northern Illinois	4	0-1	0-1	0-0	0-0-0	0	0	0	0	0	0
D21 North Florida					DNP - CD						
D31 Marshall *	8	0-1	0-0	1-2	1-1-2	0	0	0	0	0	1
J2 Western Kentucky *					DNP - CD						
J7 at Florida Atlantic *	17	2-5	0-1	0-0	3-2-5	1	0	1	0	0	4
J12 at UTEP *											
J14 at UTSA *											
J19 Middle Tennessee *											
J21 UAB *											
J26 Florida Atlantic *											
F2 at Old Dominion *											
F4 at Charlotte *											
F9 Rice *											
F11 North Texas *											
F16 at Southern Miss *											
F18 at Louisiana Tech *											
F23 UTSA *											
F25 UTEP *											
M2 at Middle Tennessee *											
M4 at UAB *											
M8 C-USA First Round											
M9 C-USA Quarterfinals											
M10 C-USA Semifinals											
M11 C-USA Championship											

## Career Highs

Points	5, 2X last at Florida Gulf Coast (12/11/16)	Field Goals Made	2 at FAU (1/7/17)
Rebounds	5 at FAU (1/7/17)	Field Goal Attempts	5 at FAU (1/7/17)
Assists	1 vs. Youngstown State (11/20/16)	Three-Point Field Goals Made	1 at Stetson (11/14/16)
Steals	1, 2X last at Florida Gulf Coast (12/11/16)	Three-Point Field Goals Attempted	2, 2X last at Florida Gulf Coast (12/11/16)
Blocked Shots	0	Free Throws Made	5 vs. Florida Memorial (11/11/16)
Minutes	17 at FAU (1/7/17)	Free Throw Attempts	6 vs. Florida Memorial (11/11/16)



# CAMERON SMITH

■ Forward • 6-7 • 220 • Junior

■ Tallahassee, Fla. • Tallahassee C.C. • Leon

# 24

## 2016-17 Of Note ...

■ Pulled down a season-high eight rebounds to go along with four points, one blocked shot and a steal at No. 20/23 South Carolina (Dec. 4).

■ Had eight points on 2-of-2 shooting (100 percent) from the field and 4-of-5 shooting (80 percent) from the charity stripe against Florida Memorial (Nov. 11).

## 2016-17 Game-by-Game

Opponent	M	FG	3FG	FT	O-D-R	PF	A	TO	B	S	PTS
N11 Florida Memorial	20	2-2	0-0	4-5	2-3-5	0	0	3	1	0	8
N14 at Stetson	18	1-2	0-0	0-0	1-2-3	3	0	1	0	1	2
N18 at South Alabama	5	0-2	0-0	0-0	0-3-3	0	0	0	0	0	0
N19 vs. Jacksonville	11	1-1	0-0	0-0	0-1-1	1	0	0	1	0	2
N20 vs. Youngstown State	10	1-1	0-0	0-0	0-1-1	0	0	0	1	1	2
N23 Ave Maria	7	0-2	0-0	0-0	1-2-3	1	0	0	0	0	0
N27 Binghamton	10	2-2	0-0	0-0	1-1-2	1	1	0	2	2	4
N30 at Elon	5	0-0	0-0	0-0	1-0-1	0	0	0	1	0	0
D4 at South Carolina	28	2-3	0-0	0-0	2-6-8	2	0	1	1	1	4
D11 at Florida Gulf Coast					DNP - INJ						
D15 Georgia Southern	17	2-4	0-0	0-0	0-4-4	1	0	0	2	0	4
D17 Northern Illinois	15	1-2	0-0	0-0	0-3-3	2	0	3	1	0	2
D21 North Florida	21	1-2	0-0	4-6	2-4-6	3	1	2	1	0	6
D31 Marshall *	7	0-0	0-0	0-0	0-0-0	0	0	0	1	0	0
J2 Western Kentucky *	18	0-0	0-0	2-2	2-1-3	4	0	1	2	0	2
J7 at Florida Atlantic *	8	0-0	0-0	2-2	1-0-1	3	0	1	0	1	2
J12 at UTEP *											
J14 at UTSA *											
J19 Middle Tennessee *											
J21 UAB *											
J26 Florida Atlantic *											
F2 at Old Dominion *											
F4 at Charlotte *											
F9 Rice *											
F11 North Texas *											
F16 at Southern Miss *											
F18 at Louisiana Tech *											
F23 UTSA *											
F25 UTEP *											
M2 at Middle Tennessee *											
M4 at UAB *											
M8 C-USA First Round											
M9 C-USA Quarterfinals											
M10 C-USA Semifinals											
M11 C-USA Championship											

## Career Highs

Points	14 vs. Oral Roberts (11/22/15)	Field Goals Made	5 vs. Oral Roberts (11/22/15)
Rebounds	12 vs. North Florida (12/14/15)	Field Goal Attempts	12 vs. Oral Roberts (11/22/15)
Assists	2 vs. Oral Roberts (11/22/15)	Three-Point Field Goals Made	0
Steals	2 vs. Binghamton (11/27/16)	Three-Point Field Goals Attempted	0
Blocked Shots	2, 4X last vs. WKU (1/2/16)	Free Throws Made	4, 4X last vs. North Florida (12/21/16)
Minutes	41 vs. Oral Roberts (11/22/15)	Free Throw Attempts	6, 2X last vs. North Florida (12/21/16)





# MICHAEL DOUGLAS

■ Forward • 6-5 • 190 • Sophomore  
■ Sachse, Texas • Sachse

# 31

## 2016-17 Of Note ...

- Tallied 11 points at Elon (Nov. 30), falling one-point shy of tying his career-high ... Was also a career best 3-of-7 (42.9 percent) from three-point range against the Phoenix.
- Scored four points on 2-of-3 (66.7 percent) from the field against Jacksonville (Nov. 19).

## 2016-17 Game-by-Game

Opponent	M	FG	3FG	FT	O-D-R	PF	A	TO	B	S	PTS
N11 Florida Memorial	6	0-0	0-0	0-0	0-0-0	0	0	0	0	0	0
N14 at Stetson	6	0-2	0-1	0-0	0-0-0	0	0	0	0	0	0
N18 at South Alabama					DNP - CD						
N19 vs. Jacksonville	6	2-3	0-1	0-0	0-1-1	1	0	1	0	0	4
N20 vs. Youngstown State	3	0-0	0-0	0-0	0-0-0	1	0	0	0	0	0
N23 Ave Maria	6	1-1	1-1	0-0	0-0-0	0	0	0	0	1	3
N27 Binghamton	3	0-1	0-1	0-0	0-1-1	0	1	0	0	0	0
N30 at Elon	22	3-8	3-7	2-2	0-1-1	3	0	1	0	1	11
D4 at South Carolina	21	0-3	0-2	0-0	0-1-1	0	0	1	0	2	0
D11 at Florida Gulf Coast	20	2-7	1-6	0-0	0-0-0	0	0	1	1	0	5
D15 Georgia Southern	18	2-3	2-3	0-0	0-3-3	2	0	0	0	0	6
D17 Northern Illinois	14	0-2	0-2	0-0	1-2-3	2	1	0	0	0	0
D21 North Florida	12	3-3	2-2	0-0	0-2-2	2	1	1	0	0	8
D31 Marshall *	13	1-4	0-3	0-0	1-0-1	0	1	1	0	2	2
J2 Western Kentucky *	5	0-1	0-0	0-0	0-0-0	0	0	1	0	0	0
J7 at Florida Atlantic *	17	2-6	1-4	1-1	1-3-4	1	0	1	0	1	6
J12 at UTEP *											
J14 at UTSA *											
J19 Middle Tennessee *											
J21 UAB *											
J26 Florida Atlantic *											
F2 at Old Dominion *											
F4 at Charlotte *											
F9 Rice *											
F11 North Texas *											
F16 at Southern Miss *											
F18 at Louisiana Tech *											
F23 UTSA *											
F25 UTEP *											
M2 at Middle Tennessee *											
M4 at UAB *											
M8 C-USA First Round											
M9 C-USA Quarterfinals											
M10 C-USA Semifinals											
M11 C-USA Championship											

## Career Highs

Points	12 at UAB (2/4/16)	Field Goals Made	4 at UAB (2/4/16)
Rebounds	7 vs. James Madison (11/20/15)	Field Goal Attempts	7 at Florida Gulf Coast (12/11/16)
Assists	1, 7X last vs. Marshall (12/31/16)	Three-Point Field Goals Made	3 at Elon (11/30/16)
Steals	2, 2X last vs. Marshall (12/31/16)	Three-Point Field Goals Attempted	7 at Elon (11/30/16)
Blocked Shots	2 vs. Trinity Baptist (11/13/15)	Free Throws Made	2, 3X last at Elon (11/30/16)
Minutes	23 at UAB (2/4/16)	Free Throw Attempts	6 vs. Florida Memorial (11/16/15)



# JAY HARVEY

■ Forward • 6-9 • 255 • Junior

■ Chicago, Ill. • Shawnee C.C. • TF North

# 32

## 2016-17 Of Note ...

- Will sit out the 2016-17 season after undergoing foot surgery.

## 2016-17 Game-by-Game

Opponent	M	FG	3FG	FT	O-D-R	PF	A	TO	B	S	PTS
N11 Florida Memorial						DNP - INJ					
N14 at Stetson						DNP - INJ					
N18 at South Alabama						DNP - INJ					
N19 vs. Jacksonville						DNP - INJ					
N20 vs. Youngstown State						DNP - INJ					
N23 Ave Maria						DNP - INJ					
N27 Binghamton						DNP - INJ					
N30 at Elon						DNP - INJ					
D4 at South Carolina						DNP - INJ					
D11 at Florida Gulf Coast						DNP - INJ					
D15 Georgia Southern						DNP - INJ					
D17 Northern Illinois						DNP - INJ					
D21 North Florida						DNP - INJ					
D31 Marshall *						DNP - INJ					
J2 Western Kentucky *						DNP - INJ					
J7 at Florida Atlantic *						DNP - INJ					
J12 at UTEP *											
J14 at UTSA *											
J19 Middle Tennessee *											
J21 UAB *											
J26 Florida Atlantic *											
F2 at Old Dominion *											
F4 at Charlotte *											
F9 Rice *											
F11 North Texas *											
F16 at Southern Miss *											
F18 at Louisiana Tech *											
F23 UTSA *											
F25 UTEP *											
M2 at Middle Tennessee *											
M4 at UAB *											
M8 C-USA First Round											
M9 C-USA Quarterfinals											
M10 C-USA Semifinals											
M11 C-USA Championship											

## Career Highs

Points	0	Field Goals Made	0
Rebounds	0	Field Goal Attempts	0
Assists	0	Three-Point Field Goals Made	0
Steals	0	Three-Point Field Goals Attempted	0
Blocked Shots	0	Free Throws Made	0
Minutes	0	Free Throw Attempts	0



# OSASUMWEN OSAGHARE

■ Forward • 6-7 • 250 • Junior

■ Miami, Fla. • Robert Morgan (Southridge Senior)

# 34

## 2016-17 Of Note ...

- Saw his first action of his collegiate career against North Florida (Dec. 21).

## 2016-17 Game-by-Game

Opponent	M	FG	3FG	FT	O-D-R	PF	A	TO	B	S	PTS
N11 Florida Memorial					DNP - CD						
N14 at Stetson					DNP - CD						
N18 at South Alabama					DNP - CD						
N19 vs. Jacksonville					DNP - CD						
N20 vs. Youngstown State					DNP - CD						
N23 Ave Maria					DNP - CD						
N27 Binghamton					DNP - CD						
N30 at Elon					DNP - CD						
D4 at South Carolina					DNP - CD						
D11 at Florida Gulf Coast					DNP - CD						
D15 Georgia Southern					DNP - CD						
D17 Northern Illinois					DNP - CD						
D21 North Florida	0+	0-0	0-0	0-0	0-0-0	0	0	0	0	0	0
D31 Marshall *					DNP - CD						
J2 Western Kentucky *					DNP - CD						
J7 at Florida Atlantic *					DNP - CD						
J12 at UTEP *											
J14 at UTSA *											
J19 Middle Tennessee *											
J21 UAB *											
J26 Florida Atlantic *											
F2 at Old Dominion *											
F4 at Charlotte *											
F9 Rice *											
F11 North Texas *											
F16 at Southern Miss *											
F18 at Louisiana Tech *											
F23 UTSA *											
F25 UTEP *											
M2 at Middle Tennessee *											
M4 at UAB *											
M8 C-USA First Round											
M9 C-USA Quarterfinals											
M10 C-USA Semifinals											
M11 C-USA Championship											

## Career Highs

Points	0	Field Goals Made	0
Rebounds	0	Field Goal Attempts	0
Assists	0	Three-Point Field Goals Made	0
Steals	0	Three-Point Field Goals Attempted	0
Blocked Shots	0	Free Throws Made	0
Minutes	0+ vs. North Florida (12/21/16)	Free Throw Attempts	0



# BOX SCORES



## GAME ONE FLORIDA MEMORIAL FIU

NOVEMBER 11, 2016

57  
76

Lime Court at FIU Arena (908)  
Miami, Fla.

Official Basketball Box Score - Game Totals - Final Statistics  
Florida Memorial vs FIU  
11/11/16 p.m. at Lime Court at FIU Arena, Miami, Fla.

Florida Memorial 57 • 0-3

#	Player	Total		3-Ptr		Rebounds		PF	TP	A	T	Blk	Stl	Min
		FG	FGA	FT	FTA	Off	Def							
00	ROMAIN, Rondo	1-1	0-0	0-0	0-0	0	1	5	2	0	1	3	0	15
11	JOHNSON-COSTON, Ja	1-5	0-2	4-6	1	0	1	4	6	0	5	1	1	21
12	NEDD-ARAUJO, Charlie	9-19	4-12	0-0	0-0	1	4	5	1	22	0	1	0	31
13	BRYANT, Aaron	3-6	1-2	1-2	2	2	4	2	8	5	4	0	0	25
30	ENWERAMA, Tymon	1-4	0-2	0-1	2	2	4	3	2	1	1	0	2	21
05	MITCHELL, Travis	1-7	0-2	1-1	1	0	1	2	3	1	0	0	2	26
20	BRAZIEL, Andre	1-5	0-3	0-0	0	1	1	1	2	2	1	0	0	30
44	WILLIAMS, Davon	4-10	0-1	4-6	1	6	7	4	12	0	1	1	2	31
Team		1		3		1		3		1		3		1
Totals		21-57	5-24	10-16	9	19	28	22	57	9	14	5	7	200
FG % 1st Half: 7-27 25.9%		2nd half: 14-30 46.7%		Games: 21-57 36.8%		Deadball		Rebounds		2				
3FG % 1st Half: 2-13 15.4%		2nd half: 3-11 27.3%		Games: 3-24 20.8%										
FT % 1st Half: 4-6 66.7%		2nd half: 6-10 60.0%		Games: 10-16 62.5%										

FIU 76 • 1-0

#	Player	Total		3-Ptr		Rebounds		PF	TP	A	T	Blk	Stl	Min
		FG	FGA	FT	FTA	Off	Def							
00	KESSENS, Michael	2-3	0-0	2-5	1	5	6	4	6	4	3	0	0	27
01	STEPHEN, Elmo	0-0	0-0	3-3	0	0	0	0	3	0	0	0	0	4
02	MCGILL, Dante	11-21	1-4	2-3	0	1	1	3	25	0	3	0	2	32
04	WILLIAMS, Kimar	4-8	0-0	2-4	1	5	6	0	10	1	0	0	3	23
24	SMITH, Cameron	2-2	0-0	4-5	2	3	5	0	8	0	3	1	0	20
05	LOCKETT, Eric	2-4	1-1	0-0	0	1	1	3	5	4	0	0	0	29
10	HUSSEIN, Hassan	0-0	0-0	0-1	0	1	1	0	0	0	0	0	0	6
11	BOSWELL, Anthony	1-2	0-0	0-0	1	1	2	2	0	1	0	0	0	15
12	NOTTAGE, Eric	3-5	1-2	1-2	2	5	7	1	8	4	3	0	1	17
20	BIVENS, Richard	2-3	0-1	0-0	0	4	5	2	4	0	1	0	0	16
23	WHITAKER, Ronald	0-2	0-1	5-6	0	2	2	3	5	0	0	0	0	5
31	DOUGLAS, Michael	0-0	0-0	0-0	0	0	0	0	0	0	0	0	0	6
Team		5		3		8		2		1		6		200
Totals		27-50	3-9	19-29	13	31	44	19	76	13	16	1	6	200
FG % 1st Half: 11-23 47.8%		2nd half: 16-27 59.3%		Games: 27-50 54.0%		Deadball		Rebounds		1				
3FG % 1st Half: 2-5 40.0%		2nd half: 1-4 25.0%		Games: 3-9 33.3%										
FT % 1st Half: 6-10 60.0%		2nd half: 13-19 68.4%		Games: 19-29 65.5%										

Officials: Chase Varden, Andy Nagy, Brandon Hiers  
Technical fouls: Florida Memorial-None, FIU-None.  
Attendance: 908

Score by periods	1st	2nd	Total
Florida Memorial	20	37	57
FIU	30	46	76

Last FG - FIU 2nd-00:15, FIU 2nd-00:22.  
Largest lead - FIU by 3 1st-17:14, FIU by 36 2nd-06:45.  
FIU led for 01:04. FIU led for 37:00. Game was tied for 01:56.

Points	In	Off	2nd	Fast	Bench
FIU	29	11	30	17	17
FMU	19	13	35	10	24

Score tied - 3 times.  
Lead changed - 2 times.



## GAME THREE SOUTH ALABAMA FIU

NOVEMBER 18, 2016

69  
64

USA Mitchell Center (2,255)  
Mobile, Ala.

Official Basketball Box Score - Game Totals - Final Statistics  
Florida International vs South Alabama  
11/18/16 7:05 p.m. at Mitchell Center (Mobile, Ala.)

Florida International 64 • 1-2

#	Player	Total		3-Ptr		Rebounds		PF	TP	A	T	Blk	Stl	Min
		FG	FGA	FT	FTA	Off	Def							
00	KESSENS, Michael	3-8	0-0	6-6	2	15	17	3	12	1	3	0	1	39
20	BIVENS, Richard	1-3	0-1	0-0	1	2	3	4	2	0	2	0	2	18
02	MCGILL, Dante	2-9	0-1	2-2	1	0	1	4	6	0	3	0	0	24
04	WILLIAMS, Kimar	3-7	1-3	4-6	1	3	4	3	11	2	2	0	1	35
12	NOTTAGE, Eric	7-13	2-6	2-3	2	6	8	5	18	1	2	0	0	41
01	STEPHEN, Elmo	4-10	1-5	2-3	0	0	0	1	11	0	3	0	0	26
05	LOCKETT, Eric	1-5	0-0	2-2	2	3	5	3	4	2	3	1	2	30
11	BOSWELL, Anthony	0-0	0-0	0-0	0	0	0	4	0	1	1	0	0	7
24	SMITH, Cameron	0-2	0-0	0-0	0	3	3	0	0	0	0	0	0	5
Team		2		0		2		0		0		0		225
Totals		21-57	4-16	18-22	11	32	43	27	64	7	19	3	4	225
FG % 1st Half: 7-26 26.9%		2nd half: 12-24 50.0%		Games: 21-57 36.8%		Deadball		Rebounds		9				
3FG % 1st Half: 1-5 20.0%		2nd half: 3-7 42.9%		Games: 4-16 25.0%										
FT % 1st Half: 11-12 91.7%		2nd half: 4-4 100.0%		Games: 18-22 81.8%										

South Alabama 69 • 3-0

#	Player	Total		3-Ptr		Rebounds		PF	TP	A	T	Blk	Stl	Min
		FG	FGA	FT	FTA	Off	Def							
26	MuesopKelly, Don	4-5	0-0	3-5	3	3	6	4	11	1	1	2	2	24
33	Ajayi, Josh	9-16	1-1	8-10	3	7	10	2	27	0	0	0	1	38
00	Callabour, Shaq	2-14	1-9	6-7	2	2	4	4	11	1	1	0	2	32
01	Williams, Ken	0-6	0-5	1-2	0	0	0	1	1	3	2	0	0	29
06	Lee, Dedrick	0-1	0-1	0-0	0	0	0	1	0	1	2	0	1	17
05	McGee, Herb	2-3	1-1	0-3	0	2	7	0	5	2	1	0	1	28
10	Boyanoan, Georgi	4-8	3-4	1-2	2	5	7	2	12	0	0	0	0	25
11	Marijan, Nikola	0-0	0-0	0-0	0	0	0	0	0	0	0	0	0	4
20	Morris, Kevin	0-0	0-0	0-0	0	0	0	1	0	0	0	0	0	1
24	Stover, Nick	1-8	0-2	0-0	2	2	4	1	2	0	3	0	1	14
42	Mitchell, Thrice	0-2	0-0	0-2	0	2	2	2	0	2	1	2	0	17
Team		4		5		1		1		1		6		225
Totals		22-63	6-23	19-31	16	24	40	18	69	10	12	4	8	225
FG % 1st Half: 9-21 42.9%		2nd half: 10-26 38.5%		Games: 22-63 34.9%		Deadball		Rebounds		6				
3FG % 1st Half: 4-14 28.6%		2nd half: 0-5 0.0%		Games: 4-16 25.0%										
FT % 1st Half: 4-7 57.1%		2nd half: 11-17 64.7%		Games: 19-31 61.3%										

Officials: Andrew Walton, Bruce Benedict, Frankie Bordeaux  
Technical fouls: Florida International-None, South Alabama-Boyanoan, Georgi.  
Attendance: 2253  
Red Diamond Roundball Classic

Score by periods	1st	2nd	OT	Total
Florida International	26	31	7	64
South Alabama	26	31	12	69

Last FG - FIU 07-05:23, USA 07-01:03.  
Largest lead - FIU by 3 2nd-06:31, USA by 7 07-01:03.  
FIU led for 27:06. USA led for 11:36. Game was tied for 06:26.

Score tied - 6 times.  
Lead changed - 9 times.



## GAME TWO FIU STETSON

NOVEMBER 14, 2016

67  
82

The J. Olie Edmunds Center (682)  
DeLand, Fla.

Official Basketball Box Score - Game Totals - Final Statistics  
FIU vs Stetson  
11/14/16 7:00 p.m. at DeLand, Fla. (Edmunds Center)

FIU 67 • 1-1

#	Player	Total		3-Ptr		Rebounds		PF	TP	A	T	Blk	Stl	Min
		FG	FGA	FT	FTA	Off	Def							
00	KESSENS, Michael	5-11	0-1	1-4	4	9	13	1	11	0	5	0	2	33
24	SMITH, Cameron	1-2	0-0	0-0	1	2	3	3	2	0	1	0	1	18
02	MCGILL, Dante	6-12	0-1	0-0	0	2	2	1	12	1	2	0	0	30
04	WILLIAMS, Kimar	5-14	0-1	0-0	0	0	0	2	2	1	1	0	0	30
05	LOCKETT, Eric	1-8	0-1	2-3	0	5	5	2	12	2	4	1	0	31
10	BOSWELL, Anthony	0-0	0-0	0-1	0	0	0	1	0	0	0	0	0	25
11	STANGE, Eric	3-10	0-2	3-4	2	4	4	2	10	3	3	0	0	19
20	BIVENS, Richard	2-2	1-1	0-0	1	1	2	1	5	0	0	0	0	18
21	WHAITER, Ronald	1-3	1-2	0-0	0	1	1	0	3	0	0	0	0	10
30	DOUGLAS, Michael	0-2	0-1	0-0	0	0	0	0	0	0	0	0	0	6
	TEAM				0	1	1							
Totals		28-54	5-12	6-12	8	24	32	14	67	9	18	1	4	200
FG % 1st Half		14-28	50.0%	2nd Half	14-26	53.8%	Game	28-54	51.9%	Double				
3FG % 1st Half		0-4	0.0%	2nd Half	0-4	0.0%	Game	0-8	0.0%	1				
FT % 1st Half		1-2	50.0%	2nd Half	5-10	50.0%	Game	6-16	37.5%	4.1				

# BOX SCORES



<b>GAME FIVE</b>	<b>NOVEMBER 20, 2016</b>
<b>YOUNGSTOWN STATE</b>	<b>78</b>
<b>FIU</b>	<b>73</b>
<b>USA Mitchell Center (1,823)</b>	
<b>Mobile, Ala.</b>	

Official Basketball Box Score - Game Totals - Final Statistics  
Florida International vs. Youngstown State  
11/20/16 12:30 p.m. at Mitchell Center (Mobile, Ala.)

## Florida International 73 • 1-4

#	Player	Total	FG-FGA	3-PT	FT-FTA	Rebounds	PF	TP	A	T	Bk	Stl	Min
						Off Def Tot							
00	KESSENS, Michael	f	8-9	0-0	5-6	5 3 8	5	21	0	1	0	0	30
20	BIVENS, Richard	f	2-5	1-1	1-2	1 0 1	1	6	0	0	0	0	13
02	MCGLILL, Donte	g	8-19	2-5	1-2	2 3 5	4	19	3	1	1	1	37
04	WILLIAMS, Kimar	g	1-4	1-2	0-1	0 3 3	1	3	3	1	0	0	23
22	NOTTAGE, Eric	g	2-9	0-4	0-0	2 6 8	4	4	5	2	1	0	31
06	STEPHEN, Elmo	g	3-9	1-5	2-2	0 2 2	2	9	0	0	0	0	17
05	LOCKETT, Eric	g	1-2	0-0	0-0	0 1 1	1	2	1	3	0	0	15
11	BOSWELL, Anthony	g	3-8	1-2	0-0	0 2 2	2	7	0	0	1	0	21
23	WHITAKER, Ronald	g	0-1	0-0	0-0	0 0 0	0	0	1	0	0	0	0
24	SMITH, Cameron	g	1-1	0-0	0-0	0 1 1	0	2	0	0	1	1	10
31	DOUGLAS, Michael	g	0-0	0-0	0-0	0 0 0	1	0	0	0	0	0	3
Team						4 2 6							
Totals			29-67	6-19	9-13	14 23 37	21	73	13	8	4	2	200

FG % 1st Half:	11-31	35.5%	2nd half:	18-36	50.0%	Game:	29-67	43.3%	Deadball	
3FG % 1st Half:	3-9	33.3%	2nd half:	3-10	30.0%	Game:	6-19	31.6%	Rebounds	1
FT % 1st Half:	4-6	66.7%	2nd half:	5-7	71.4%	Game:	9-13	69.2%		

## Youngstown State 78 • 2-3

#	Player	Total	FG-FGA	3-PT	FT-FTA	Rebounds	PF	TP	A	T	Bk	Stl	Min
						Off Def Tot							
00	DONLAN, Matt	f	2-8	1-6	6-6	0 6 6	1	11	1	0	1	0	35
24	KAUFMAN, Jordan	c	2-5	0-0	2-4	1 3 4	4	6	3	4	0	0	18
02	FRANTZ, Brett	g	2-8	2-6	1-2	0 1 1	2	7	0	1	1	0	35
23	SANTIAGO, Francisco	g	4-8	0-1	5-6	2 4 6	7	13	6	0	2	3	37
24	MORSE, Cameron	g	11-17	4-6	3-3	0 4 4	0	29	3	1	0	0	40
01	HARTFIELD, Braun	g	0-1	0-0	0-0	1 1 2	0	0	0	0	0	0	5
02	HAYGOOD, Devin	g	2-4	0-0	2-2	1 6 7	4	6	2	1	4	0	21
05	FERGUSON, Jeremiah	g	0-1	0-0	0-0	0 1 1	0	0	1	0	1	0	3
23	ROSTIC, Stefan	g	2-4	2-3	0-0	0 1 1	0	6	0	1	0	1	6
Team						3 0 3							
Totals			25-56	9-22	19-23	8 27 35	13	78	15	9	8	5	200

FG % 1st Half:	11-29	37.9%	2nd half:	14-27	51.9%	Game:	25-56	44.6%	Deadball	
3FG % 1st Half:	6-15	40.0%	2nd half:	3-7	42.9%	Game:	9-22	40.9%	Rebounds	4
FT % 1st Half:	1-2	50.0%	2nd half:	18-21	85.7%	Game:	19-23	82.6%		

Officials: Jose Carrion, Billy Dunlap, T. Jerome Land  
Technical fouls: Florida International-None, Youngstown State-None.  
Attendance: Red Diamond Roundball Classic

Score by periods	1st	2nd	Total
Florida International	29	44	73
Youngstown State	29	49	78

Last FG - FIU 2nd-00:01, YSU 2nd-01:37.  
Largest lead - FIU by 6 1st-12:00, YSU by 8 2nd-00:11.  
FIU led for 21:38. YSU led for 10:20. Game was tied for 07:25.

	In	Off	2nd	Fast
Points	Point	T/O	Chance	Break
FIU	44	16	16	20
YSU	16	4	9	12

Score tied - 11 times.  
Lead changed - 19 times.



<b>GAME SIX</b>	<b>NOVEMBER 23, 2016</b>
<b>AVE MARIA</b>	<b>72</b>
<b>FIU</b>	<b>89</b>
<b>Lime Court at FIU Arena (717)</b>	
<b>Miami, Fla.</b>	

Official Basketball Box Score - Game Totals - Final Statistics  
Ave Maria vs FIU  
11/23/16 7 p.m. at Lime Court at FIU Arena, Miami, Fla.

## Ave Maria 72 • 2-5

#	Player	Total	FG-FGA	3-PT	FT-FTA	Rebounds	PF	TP	A	T	Bk	Stl	Min
						Off Def Tot							
13	Malik Mayeaux	f	5-6	0-0	3-3	1 2 3	2	13	0	3	1	1	36
25	Tejaji Allen	f	4-15	0-4	0-0	1 4 5	2	8	1	3	0	1	33
02	Ekor Torres	g	5-10	1-2	1-2	1 1 2	3	12	1	1	0	2	29
11	Romello Bates	g	7-11	1-3	3-4	3 5 8	1	18	8	2	0	3	34
32	Deonte' Dixon	g	6-15	5-12	2-2	0 0 0	2	19	3	2	0	0	35
01	Travis Scott	g	0-2	0-0	0-0	2 0 2	3	0	0	1	0	0	9
04	Eric Richardson	g	0-0	0-0	0-0	0 0 0	0	0	0	0	1	0	4
08	Ryan Maniadi	g	1-4	0-2	0-0	1 1 2	1	2	1	2	0	0	18
31	Michael O'Donnell	g	0-0	0-0	0-0	0 0 0	0	0	0	1	0	0	2
Team						2 0 2							
Totals			28-63	7-23	9-11	11 13 24	14	72	14	13	1	7	200

FG % 1st Half:	12-31	38.7%	2nd half:	16-32	50.0%	Game:	28-63	44.4%	Deadball	
3FG % 1st Half:	3-12	25.0%	2nd half:	4-11	36.4%	Game:	7-23	30.4%	Rebounds	1
FT % 1st Half:	5-5	100.0	2nd half:	4-6	66.7%	Game:	9-11	81.8%		

## FIU 89 • 2-4

#	Player	Total	FG-FGA	3-PT	FT-FTA	Rebounds	PF	TP	A	T	Bk	Stl	Min
						Off Def Tot							
20	BIVENS, Richard	f	5-6	2-2	1-1	2 3 5	2	13	0	1	0	1	22
24	SMITH, Cameron	f	0-2	0-0	0-0	1 2 3	1	0	0	0	0	0	7
02	MCGLILL, Donte	g	9-15	3-4	2-2	3 1 4	1	23	1	4	0	2	38
04	WILLIAMS, Kimar	g	1-4	0-1	0-0	0 0 0	1	4	5	2	0	0	22
11	BOSWELL, Anthony	g	4-6	2-3	0-0	1 3 4	0	10	0	1	0	1	24
01	STEPHEN, Elmo	g	8-13	4-9	0-0	3 4 7	0	20	2	1	0	2	30
05	LOCKETT, Eric	g	4-6	0-2	0-1	1 5 6	2	8	1	2	1	1	23
10	HUSSEIN, Hassan	g	0-0	0-0	0-0	0 0 0	0	0	0	0	0	0	3
02	NOTTAGE, Eric	g	2-4	0-1	4-6	1 6 7	4	8	4	6	0	1	23
23	WHITAKER, Ronald	g	0-1	0-0	0-0	0 0 0	0	0	0	0	0	0	2
31	DOUGLAS, Michael	g	1-1	1-1	0-0	0 0 0	0	3	0	0	0	1	6
Team						1 1 2							
Totals			34-58	12-23	9-12	13 25 38	11	89	13	18	1	9	200

FG % 1st Half:	12-26	46.2%	2nd half:	22-32	68.8%	Game:	34-58	58.6%	Deadball	
3FG % 1st Half:	5-9	55.6%	2nd half:	7-14	50.0%	Game:	12-23	52.2%	Rebounds	1
FT % 1st Half:	3-3	100.0	2nd half:	6-9	66.7%	Game:	9-12	75.0%		

Officials: Brett Smith, Jacyn Goble, Shane Land  
Technical fouls: Ave Maria-None, FIU-None.  
Attendance: 717

Score by periods	1st	2nd	Total
Ave Maria	32	40	72
FIU	32	57	89

Last FG - AMU 2nd-00:35, FIU 2nd-00:54.  
Largest lead - AMU by 4 1st-15:32, FIU by 17 2nd-09:02.  
AMU led for 09:59. FIU led for 23:18. Game was tied for 06:43.

	In	Off	2nd	Fast
Points	Point	T/O	Chance	Break
AMU	36	18	13	8
FIU	41	23	15	7

Score tied - 14 times.  
Lead changed - 10 times.



<b>GAME SEVEN</b>	<b>NOVEMBER 27, 2016</b>
<b>BINGHAMTON</b>	<b>57</b>
<b>FIU</b>	<b>74</b>
<b>Lime Court at FIU Arena (710)</b>	
<b>Miami, Fla.</b>	

Official Basketball Box Score - Game Totals - Final Statistics  
Binghamton vs FIU  
11/27/16 7 p.m. at Lime Court at FIU Arena, Miami, Fla.

## Binghamton 57 • 4-4

#	Player	Total	FG-FGA	3-PT	FT-FTA	Rebounds	PF	TP	A	T	Bk	Stl	Min
						Off Def Tot							
15	Bobby Ahearn	f	5-7	1-2	2-2	2 4 6	2	13	0	1	1	0	34
41	Dusan Perovic	c	2-5	1-3	0-1	1 1 2	1	5	1	1	0	0	24
04	Timmy Rose	g	0-2	0-1	0-0	0 2 2	0	0	2	0	0	3	21
22	Eversen Davis	g	2-5	0-0	0-3	0 1 1	1	4	0	1	1	0	14
33	J.C. Show	g	8-14	4-9	2-2	1 2 3	2	22	2	2	0	2	37
00	Fard Muhammad	g	1-4	1-3	0-0	0 1 1	1	3	0	2	0	0	15
01	Marlon Beck II	g	0-1	0-1	0-0	0 1 1	0	0	1	0	0	0	11
10	Yusef Jacob	g	1-3	1-2	0-0	0 0 0	1	2	1	2	0	0	22
12	John Rinaldi	g	0-0	0-0	0-0	0 0 0	3	0	0	0	0	0	0
32	Thomas Bruce	g	3-8	0-0	2-2	0 3 3	1	8	1	1	0	0	22
Team						1 1 2							
Totals			22-49	7-21	6-10	5 16 21	15	57	7	12	2	5	200

FG % 1st Half:	9-24	37.5%	2nd half:	13-25	52.0%	Game:	22-49	44.9%	Deadball	
3FG % 1st Half:	4-9	44.4%	2nd half:	3-12	25.0%	Game:	7-21	33.3%	Rebounds	2
FT % 1st Half:	3-4	75.0%	2nd half:	3-6	50.0%	Game:	6-10	60.0%		

## FIU 74 • 3-4

#	Player		Total			3-Ptr			Rebounds			PF	TP	A	T	Bk	Stl	Min
			FG-FGA	FG-FGA	FG-FGA	FT-FTA	FT-FTA	Off	Def	Total								
11	BOSWELL, Anthony	f	0-1	0-1	0-0	0	0	0	1	0	0	0	0	0	0	0	1	13
20	BIVENS, Richard	f	0-1	0-0	0-0	1	2	3	3	0	0	0	0	0	0	0	1	11
00	KESSENS, Michael	c	7-7	1-1	3-4	2	8	10	2	18	0	5	1	1	1	1	1	29
02	MCGLILL, Donte	g	7-18	1-5	3-3	5	0	5	2	18	3	3	0	1	1	1	1	37
04	WILLIAMS, Kimar	g	1-3	0-0	0-0	0	2	2	3	2	1	1	0	1	1	1	15	
01	STEPHEN, Elmo	g	4-10	2-4	1-2	0	7	7	0	11	5	0	0	0	0	1	31	
05	LOCKETT, Eric	g	4-6	1-1	0-0	0	1	1	1	9	3	1	0	0	0	1	25	
12	NOTTAGE, Eric	g	4-5	3-4	1-2	1	2	3	0	12	0	2	0	1	1	1	26	
24	SMITH, Cameron	g	2-2	0-0	0-0	1	1	2	1	4	1	0	2	2	0	2	10	
31	DOUGLAS, Michael	g	0-1	0-1	0-0	0	1	1	0	0	1	0	0	0	0	0	3	
Team						0	1	1										
Totals			29-54	8-17	8-11	10	25	35	12	74	14	13	3	8	20	0	0	0

# BOX SCORES



## GAME NINE

**FIU**  
**NO. 20/23 SOUTH CAROLINA**

**Colonial Life Arena (10,587)**  
**Columbia, S.C.**

**DECEMBER 4, 2016**

**54**  
**70**

Official Basketball Box Score - Game Totals - Final Statistics

**FIU vs South Carolina**

12/4/16 2 p.m. ET at Columbia, S.C. (Colonial Life Arena)

### FIU 54 • 3-6

#	Player	Total		3-Ptr		Rebounds		PF	TP	A	T	Blk	Stl	Min	
		FG	FGA	FG	FGA	FT	FTA								
00	KESSENS, Michael	f	4-8	0-0	4-6	4	6	10	4	12	0	5	0	0	26
24	SMITH, Cameron	r	2-3	0-0	0-0	2	6	8	2	4	0	1	1	1	28
04	WILLIAMS, Kimar	g	2-5	0-1	2-4	2	2	2	3	6	0	5	0	1	18
11	BOSWELL, Anthony	g	3-6	2-4	2-2	0	4	4	10	0	0	0	0	0	31
12	NOTTAGE, Eric	g	7-11	3-4	3-4	0	6	6	4	20	2	5	0	2	27
01	STEPHEN, Elmo	g	0-4	0-3	0-0	1	1	2	0	0	2	1	0	0	23
05	LOCKETT, Eric	g	0-3	0-0	0-0	0	0	0	2	0	1	2	0	0	14
20	BIVENS, Richard	g	0-0	0-0	0-0	0	0	0	0	0	1	0	0	0	3
23	WHITAKER, Ronald	g	1-3	0-1	0-0	0	0	0	3	2	0	1	0	1	9
31	DOUGLAS, Michael	g	0-3	0-2	0-0	0	1	1	0	0	0	0	1	0	21
Team			19-46	5-15	11-16	7	28	35	18	54	5	23	1	7	200

FG % 1st Half: 8-20 40.0% 2nd half: 11-26 42.3% Game: 19-46 41.3%  
3FG % 1st Half: 2-7 28.6% 2nd half: 3-8 37.5% Game: 5-15 33.3%  
FT % 1st Half: 4-4 100.0 2nd half: 7-12 58.3% Game: 11-16 68.8%

### South Carolina 70 • 8-0

#	Player	Total		3-Ptr		Rebounds				PF	TP	A	T	Blk	Stl	Min
		FG	FGA	FG	FGA	FT	FTA	Off	Def							
21	KOTSAR, Maik	r	2-5	0-0	0-0	5	1	6	2	4	3	3	0	4	25	
30	SILVA, Chris	r	2-10	0-0	4-7	2	5	7	2	8	1	3	5	3	25	
10	NOTICE, Duane	g	9-14	6-10	3-4	0	1	1	2	27	1	0	0	0	36	
15	DOZIER, PJ	g	7-13	2-4	4-6	1	6	7	2	20	3	0	0	4	22	
20	MCKIE, Justin	g	0-3	0-2	0-0	0	0	0	3	0	1	0	0	1	13	
02	GRAVETT, Hassani	g	0-5	0-3	1-2	0	3	3	3	1	2	1	0	0	24	
04	FELDER, Rakym	g	2-4	0-2	0-0	1	1	2	1	4	4	0	0	1	25	
12	GUEYE, Khadim	g	0-1	0-0	0-0	0	0	0	2	0	0	1	0	0	8	
24	KEITA, Sedee	g	3-6	0-0	0-0	1	3	4	0	6	0	0	1	0	19	
31	HOLLIMAN, Jarrell	g	0-0	0-0	0-0	0	2	2	0	0	0	1	0	0	3	
Team			25-61	8-21	12-19	11	23	34	17	70	15	9	6	13	200	

FG % 1st Half: 13-31 41.9% 2nd half: 12-30 40.0% Game: 25-61 41.0%  
3FG % 1st Half: 4-11 36.4% 2nd half: 4-10 40.0% Game: 8-21 38.1%  
FT % 1st Half: 6-10 60.0% 2nd half: 6-9 66.7% Game: 12-19 63.2%

Officials: Antinio Petty, Joe Lindsay, A.J. Desai  
Technical fouls: FIU-None, South Carolina-None.  
Attendance: 10587

Score by periods	1st	2nd	Total
FIU	22	32	54
South Carolina	36	34	70

Last FG - FIU 2nd-00:52, SC 2nd-01:05.  
Largest lead - FIU None, SC by 23 2nd-03:21.  
FIU led for 00:00, SC led for 39:41. Game was tied for 00:19.

Points  
FIU  
SC

In  
Paint  
24

Off  
T/O  
17

2nd  
Chance  
13

Fast  
Break  
11

Bench

Score tied - 0 times.  
Lead changed - 0 times.



## GAME 10

**FIU**  
**FLORIDA GULF COAST**

**Alico Arena (3,112)**  
**Fort Myers, Fla.**

**DECEMBER 11, 2016**

**63**  
**82**

Official Basketball Box Score - Game Totals - Final Statistics

**FIU vs FGCU**

12/11/16 8:16 PM at Alico Arena (Fort Myers, FL)

### FIU 63 • 3-7

#	Player	FG	FGA	3-Ptr	FT	FTA	Off	Def	TP	A	T	Blk	Stl	Min		
00	KESSENS, Michael	5	9	0-1	4	7	4	3	7	4	14	3	1	0	37	
01	STEPHEN, Elmo	0	3	0-3	0	0	0	1	2	0	0	0	0	1	16	
02	MC GILL, Donte	6	14	1-2	12	12	1	2	3	1	25	0	1	0	35	
05	LOCKETT, Eric	1	3	0-1	0	0	0	1	1	2	0	0	0	0	12	
12	NOTTAGE, Eric	2	7	0-0	0	0	0	0	1	4	0	3	0	1	28	
04	WILLIAMS, Kimar	3	5	0-0	2	3	4	4	1	8	4	2	0	4	29	
10	HUSSEIN, Hassan	0	0	0-0	0	0	0	0	0	0	0	0	0	0	3	
20	BIVENS, Richard	0	0	0-0	0	0	0	0	0	0	0	0	0	0	6	
23	WHITAKER, Ronald	1	4	0-2	3	4	2	0	2	5	5	0	1	0	14	
31	DOUGLAS, Michael	2	7	1-6	0	0	0	0	0	5	0	1	1	0	20	
	Team						2	3	5							
Totals		20-52		2-18		21-26		9 14		23 15		63 7		9 2		200
FG % High 1st: 39.2% 39.1% 20.5% 11.2% 37.9% Game: 20-52 38.5%																

FG % 1st Half: 9-23 39.1% 2nd half: 11-29 37.9% Game: 20-52 38.5%  
3FG % 1st Half: 1-7 14.3% 2nd half: 1-11 9.1% Game: 2-18 11.1%  
FT % 1st Half: 8-10 80.0% 2nd half: 13-16 81.3% Game: 21-26 80.8%

### FGCU 82 • 7-3

#	Player	Total		3-Ptr		Rebounds		PF	TP	A	T	Blk	Stl	Min		
		FG	FGA	FG	FGA	FT	FTA								Off	Def
21	MORANT, Demetris	r	2-2	0-0	2-2	4	4	8	3	6	1	0	1	0	23	
32	SIMMONS, Antwanious	r	1-5	0-0	0-0	0	4	4	2	1	2	0	0	0	17	
00	GOODWIN, Brandon	g	7-11	3-5	1-2	0	3	3	1	18	3	3	0	1	28	
05	JOHNSON, Zach	g	0-2	0-1	0-0	0	0	0	3	0	3	0	0	1	19	
11	TERRELL, Christian	g	5-6	2-3	2-2	1	2	3	1	14	2	0	0	2	25	
01	REID, Reggie	g	2-5	1-3	0-0	0	2	2	2	5	3	0	1	1	16	
03	TUCKER, Rayjon	g	4-7	2-4	0-1	1	3	4	3	10	2	0	0	0	21	
10	MICKLE, Kevin	g	0-1	0-0	0-0	1	0	1	0	0	1	0	1	0	8	
13	SCOTT Jr, RaySean	g	4-6	0-2	2-4	2	2	4	3	10	0	0	0	0	12	
14	FEIKENS, Rendjis	g	0-0	0-0	0-0	0	0	1	0	0	0	0	0	0	2	
23	CARLYLE, Christian	g	1-2	0-0	2-2	1	0	1	0	4	0	0	0	0	9	
25	NORELIA, Marc-Eddy	g	6-8	0-0	1-3	0	1	1	2	13	0	2	0	0	20	
Team																
Totals		32-55		8-18		10-16		12 27 39		23 82		18 13		2 5		200

FG % 1st Half: 16-28 57.1% 2nd half: 16-27 59.3% Game: 32-55 58.2%  
3FG % 1st Half: 5-9 55.6% 2nd half: 3-9 33.3% Game: 8-18 44.4%  
FT % 1st Half: 4-5 80.0% 2nd half: 6-11 54.5% Game: 10-16 62.5%

Officials: Rick Crawford, Lee Cassell, Glenn Tullt  
Technical fouls: FIU-KESSENS, Michael, FGCU-SIMMONS, Antwanious.  
Attendance: 3112  
FGCU Ranked #16 CollegeInsider.com Mid Major Poll  
At 14:47 of the 2nd half, double technicals and personals were given to H 32 and V 00

Score by periods	1st	2nd	Total
FIU	27	36	63
FGCU	41	41	82

Last FG - FIU 2nd-00:56, FGCU 2nd-00:35.  
Largest lead - FIU None, FGCU by 27 2nd-01:18.  
FIU led for 00:00, FGCU led for 39:45. Game was tied for 00:15.

Points  
FIU  
FGCU

In  
Paint  
46

Off  
T/O  
18

2nd  
Chance  
12

Fast  
Break  
8

Bench

Score tied - 0 times.  
Lead changed - 0 times.



## GAME 11

**GEORGIA SOUTHERN**  
**FIU**

**Lime Court at FIU Arena (639)**  
**Miami, Fla.**

**DECEMBER 15, 2016**

**75**  
**68**

Official Basketball Box Score - Game Totals - Final Statistics

**Georgia Southern vs FIU**

12/15/16 7 p.m. at Lime Court at FIU Arena, Miami, Fla.

### Georgia Southern 75 • 6-5

#	Player	Total		3-Ptr		Rebounds		PF	TP	A	T	Blk	Stl	Min
		FG	FGA	FG	FGA	FT	FTA							
14	Simmons, Coye	r	2-2	0-0	0-0	2	6	8	3	4	0	0	0	20
02	HUGHES, Mike	g	2-7	0-3	1-1	0	3	3	2	5	1	1	0	31
03	Smith, Ike	g	7-15	2-3	3-4	0	6	6	0	19	3	0	0	33
04	Brown, Tookie	g	5-13	3-4	7-8	0	2	2	3	20	4	1	2	33
10	Alsmiller, Jake	g	5-7	5-7	0-0	1	0	1	1	15	2	3	0	26
00	Glenn, Montae	g	2-4	0-0	2-3	2	1	3	3	6	0	1	2	15
01	Boykins, Devonte	g	0-3	0-1	2-2	0	1	1	1	2	2	2	0	18
05	Gladden, B.J.	g	0-2	0-2	2-3	0	3	3	1	2	0	1	0	13
11	O'Connell, Shawn	g	1-2	0-1	2-2	0	3	3	2	0	0	0	0	11
Totals			24-55	10-21	17-21	7	26	33	75	12	10	4	9	200

# BOX SCORES



## GAME 13 NORTH FLORIDA FIU

DECEMBER 21, 2016

54  
78

Lime Court at FIU Arena (635)  
Miami, Fla.

Official Basketball Box Score - Game Totals - Final Statistics  
**North Florida vs FIU**  
12/21/16 7 p.m. at Lime Court at FIU Arena, Miami, Fla.

**North Florida 54 • 4-11**

#	Player	Total		3-Ptr		Rebounds		PF	TP	A	To	Bk	Stl	Min
		FG	FGA	FG	FGA	FT	FTA							
02	AMINU, Wajid	f	1-5	0-1	0-1	3	1	4	1	2	0	2	0	26
33	BANKS, Romelo	c	1-4	0-0	1-6	1	3	4	2	3	0	0	2	17
11	SAMS, Garrett	g	1-6	1-3	2-2	0	0	0	1	5	0	3	0	18
12	BODAGER, Aaron	g	5-9	4-7	0-0	3	3	3	14	0	1	0	0	34
14	MOORE, Dallas	g	4-15	0-6	3-4	0	2	2	0	11	4	2	0	37
00	ODUM, Karlos	g	1-2	0-0	2-3	0	1	1	1	4	0	0	0	15
05	FISHER, CJ	g	0-0	0-0	0-0	0	0	0	0	0	0	0	0	2
10	BLOUNT, Osborn	g	0-0	0-0	0-0	0	0	0	0	0	0	0	0	6
23	MALONGA, Nick	g	1-3	0-2	2-2	1	0	1	1	4	3	0	1	15
24	HORNE, Aaron	g	1-1	1-1	0-0	0	0	0	1	3	1	0	1	7
15	DAVENPORT, Chris	g	3-5	2-3	0-0	0	3	3	2	8	2	6	1	21
50	HAID, Benedikt	g	0-0	0-0	0-0	0	0	0	0	0	0	0	0	2
Team						4	4	8			1			
Totals			18-50	8-23	10-18	9	17	26	12	54	10	15	5	200

Deadball Rebounds 2

**FIU 78 • 4-9**

#	Player	Total		3-Ptr		Rebounds		PF	TP	A	To	Bk	Stl	Min				
		FG	FGA	FG	FGA	FT	FTA											
00	KESSENS, Michael	r	4	9	0	1	2	2	0	6	6	3	10	2	0	1	32	
24	SMITH, Cameron	r	1	2	0	0	4	6	2	4	6	3	6	1	2	1	0	21
02	MCGILL, Donte	g	5	15	2	4	1	2	2	4	6	3	13	3	2	1	1	31
04	WILLIAMS, Kimar	g	4	7	1	1	0	0	1	1	2	1	9	3	0	0	2	26
11	BOSWELL, Anthony	g	0	1	0	0	0	2	2	2	0	1	2	0	0	0	18	
01	STEPHEN, Elmo	g	5	7	2	4	3	5	0	3	3	1	15	1	0	0	15	
05	LOCKETT, Eric	g	1	1	0	0	2	2	2	4	2	2	2	1	0	0	16	
10	HUSSEIN, Hassan	g	2	5	0	1	0	0	1	1	2	2	4	0	1	1	8	
12	NOTTAGE, Eric	g	5	10	1	4	0	0	2	4	6	1	11	3	2	0	21	
31	DOUGLAS, Michael	g	3	3	2	2	0	0	2	2	8	1	1	0	0	0	12	
24	OSAGHAE, Ossumwen	g	0	0	0	0	0	0	0	0	0	0	0	0	0	0	4	
Team																		
Totals		30-60		8-17		10-17		15		29		44		20		78		
FG % 1st Half:		15-29		51.7%		2nd half:		15-31		48.4%		Game:		30-60		50.0%		
3FG % 1st Half:		6-12		50.0%		2nd half:		2-5		40.0%		Game:		8-17		47.1%		
FT % 1st Half:		7-13		53.8%		2nd half:		3-4		75.0%		Game:		10-17		58.8%		

Deadball Rebounds 5

Officials: Rick Randall, John St. Clair, Jonathan Sterling  
Technical fouls: North Florida-None. FIU-None.  
Attendance: 635

Score by periods	1st	2nd	Total
North Florida	26	28	54
FIU	43	35	78

Last FG - UNF 2nd-02:27, FIU 2nd-01:20.  
Largest lead - UNF by 1 1st-19:06, FIU by 28 2nd-06:21.  
UNF led for 00:18. FIU led for 38:56. Game was tied for 00:46.

Points	In	Off	2nd	Fast	Bench
UNF	12	13	7	2	19
FIU	30	18	21	6	40

Score tied - 0 times.  
Lead changed - 2 times.



## GAME 15 WKU FIU

JANUARY 2, 2017 (FOX COLLEGE SPORTS)

69  
66

Lime Court at FIU Arena (644)  
Miami, Fla.

Official Basketball Box Score - Game Totals - Final Statistics  
**WKU vs FIU**  
01/02/17 7 p.m. at Lime Court at FIU Arena

**WKU 69 • 8-7, 2-0 C-USA**

#	Player	Total		3-Ptr		Rebounds		PF	TP	A	T	Bk	Stl	Min	
		FG-FGA	FG-FGA	FT-FTA	FT-FTA	Off	Def								
14	LAWSON, Ben	f	0-0	0-0	2-2	0	2	2	3	2	0	1	1	0	10
23	JOHNSON, Justin	r	4-7	0-1	3-8	2	1	3	1	11	2	1	1	1	28
05	LOMCOMB, Junior	g	2-5	2-2	1-2	0	2	2	3	2	5	0	0	0	29
12	THOMAS, Pancake	g	6-11	2-4	2-2	1	6	7	2	14	3	2	0	0	33
32	JOHNSON, Que	g	3-8	1-5	4-7	0	5	5	2	11	4	1	0	0	33
00	MCGHEE, Jabari	g	1-1	0-0	2-2	0	5	5	4	4	0	1	1	2	19
01	HOWARD, Tobias	g	0-0	0-0	0-0	0	0	0	0	0	0	1	0	0	3
03	PARRIS, Damari	g	2-4	2-2	0-0	0	0	0	0	6	3	0	0	0	12
42	WATERS, Anton	g	7-9	0-1	0-0	0	1	1	2	14	2	1	0	0	23
43	LEAHY, Marty	g	0-0	0-0	0-0	0	0	0	0	0	0	0	0	0	10
Team						3	1	4							
Totals			25-45	7-15	12-23	7	22	29	17	69	16	13	3	4	200

Deadball Rebounds 5

**FIU 66 • 4-11, 0-2 C-USA**

#	Player	Total		3-Ptr		Rebounds		PF	TP	A	T	Bk	Stl	Min	
		FG	FGA	FG	FGA	FT	FTA								
00	KESSENS, Michael	f	7-11	0-2	3-6	3	5	8	3	17	3	2	1	1	30
24	SMITH, Cameron	r	0-0	0-0	2-2	2	1	3	4	2	0	1	2	0	18
02	MCGILL, Donte	g	9-16	1-3	7-7	3-4	7	1	26	1	1	0	1	37	
04	WILLIAMS, Kimar	g	1-5	0-2	2-2	1-4	3	2	3	3	3	0	0	20	
11	BOSWELL, Anthony	g	1-4	0-2	0-0	1	0	1	1	2	1	0	0	0	11
05	STEPHEN, Elmo	g	3-8	2-5	0-0	0	0	0	1	8	1	0	0	0	23
01	LOCKETT, Eric	g	0-2	0-0	0-0	0	1	1	0	0	1	1	0	0	10
10	HUSSEIN, Hassan	g	2-3	0-0	0-0	0	1	1	1	4	0	0	0	0	8
12	NOTTAGE, Eric	g	1-4	1-3	0-0	0	2	2	3	3	3	2	0	2	28
31	DOUGLAS, Michael	g	0-1	0-0	0-0	0	0	0	0	0	1	1	0	0	5
Team						1	1	2							
Totals			24-54	4-17	14-17	11	19	30	17	66	13	3	6	20	



2016-2017 FIU Men's Basketball  
FIU Combined Team Statistics (as of Jan 07, 2017)  
All games

RECORD:	OVERALL	HOME	AWAY	NEUTRAL
ALL GAMES	4-12	4-4	0-6	0-2
CONFERENCE	0-3	0-2	0-1	0-0
NON-CONFERENCE	4-9	4-2	0-5	0-2

#	Player	gp-gs	min	avg	Total		3-Point		F-Throw		Rebounds								a	to	blk	stl	pts	avg
					fg-fga	fg%	3fg-fga	3fg%	ft-fga	ft%	off	def	tot	avg	pf	dq								
02	MCGILL, Donte	15-15	492	32.8	102-233	.438	17-49	.347	61-66	.924	29	26	55	3.7	38	0	17	33	2	11	282	18.8		
00	KESSENS, Michael	15-15	472	31.5	84-147	.571	2-8	.250	42-63	.667	43	108	151	10.1	51	3	18	43	8	8	212	14.1		
12	NOTTAGE, Eric	16-6	408	25.5	59-124	.476	18-53	.340	21-30	.700	16	56	72	4.5	45	2	33	41	1	15	157	9.8		
01	STEPHEN, Elmo	14-2	255	18.2	35-87	.402	19-55	.345	12-16	.750	4	24	28	2.0	12	0	12	11	0	4	101	7.2		
04	WILLIAMS, Kimar	16-14	406	25.4	36-92	.391	4-17	.235	25-39	.641	6	37	43	2.7	32	0	45	25	0	18	101	6.3		
05	LOCKETT, Eric	16-4	366	22.9	26-64	.406	4-15	.267	14-26	.538	8	35	43	2.7	30	0	33	23	7	7	70	4.4		
20	BIVENS, Richard	10-6	138	13.8	13-24	.542	4-7	.571	2-3	.667	8	19	27	2.7	15	0	0	7	2	1	32	3.2		
11	BOSWELL, Anthony	14-8	236	16.9	15-39	.385	7-20	.350	6-7	.857	5	14	19	1.4	20	0	5	12	1	7	43	3.1		
31	DOUGLAS, Michael	15-0	172	11.5	16-44	.364	10-33	.303	3-3	1.000	3	14	17	1.1	12	0	4	8	1	7	45	3.0		
24	SMITH, Cameron	15-10	200	13.3	13-23	.565	0-0	.000	12-15	.800	13	31	44	2.9	21	0	2	12	14	5	38	2.5		
23	WHITAKER, Ronald	9-0	76	8.4	5-22	.227	1-10	.100	9-12	.750	6	6	12	1.3	12	1	0	3	0	2	20	2.2		
10	HUSSEIN, Hassan	8-0	54	6.8	7-12	.583	0-2	.000	0-3	.000	3	6	9	1.1	11	0	0	3	1	3	14	1.8		
34	OSAGHAE, Osasumw	1-0	0	0.0	0-0	.000	0-0	.000	0-0	.000	0	0	0	0.0	0	0	0	0	0	0	0	0.0		
Team											33	29	62				8							
Total.....		16	3275		411-911	.451	86-269	.320	207-283	.731	177	405	582	36.4	299	6	169	229	37	88	1115	69.7		
Opponents.....		16	3275		407-889	.458	126-346	.364	214-315	.679	135	358	493	30.8	270	3	214	185	65	108	1154	72.1		

TEAM STATISTICS	FIU	OPP	Date	Opponent	Score	Att.
SCORING	1115	1154	11/11/16	FLORIDA MEMORIAL	w 76-57	908
Points per game	69.7	72.1	11/14/16	at Stetson	L 67-82	682
Scoring margin	-2.4	-	# 11/18/16	at South Alabama	Lot 64-69	2255
FIELD GOALS-ATT	411-911	407-889	# 11/19/16	vs Jacksonville	Lot 75-78	1948
Field goal pct	.451	.458	# 11/20/16	vs Youngstown State	L 73-78	1823
3 POINT FG-ATT	86-269	126-346	11/23/16	AVE MARIA	w 89-72	717
3-point FG pct	.320	.364	11/27/16	BINGHAMTON	w 74-57	710
3-pt FG made per game	5.4	7.9	11/30/16	at Elon	Lot 81-84	1388
FREE THROWS-ATT	207-283	214-315	12/04/16	at No. 20/23 South Carolina	L 54-70	10587
Free throw pct	.731	.679	12/11/16	at FGCU	L 63-82	3112
F-Throws made per game	12.9	13.4	12/15/16	GEORGIA SOUTHERN	L 68-75	639
REBOUNDS	582	493	12/17/16	NORTHERN ILLINOIS	L 53-60	810
Rebounds per game	36.4	30.8	12/21/16	NORTH FLORIDA	w 78-54	635
Rebounding margin	+5.6	-	* 12/31/16	MARSHALL	L 70-94	598
ASSISTS	169	214	* 01/02/17	WKU	L 66-69	644
Assists per game	10.6	13.4	* 01/07/17	at FAU	L 64-73	1054
TURNOVERS	229	185	# Red Diamond Roundball Classic, Mobile, Alabama			
Turnovers per game	14.3	11.6	* Conference USA game			
Turnover margin	-2.7	-				
Assist/turnover ratio	0.7	1.2				
STEALS	88	108				
Steals per game	5.5	6.8				
BLOCKS	37	65				
Blocks per game	2.3	4.1				
ATTENDANCE	5661	22849				
Home games-Avg/Game	8-708	6-3180				
Neutral site-Avg/Game	-	2-1886				

Score by Periods	1st	2nd	OT	Totals
FIU	485	604	26	1115
Opponents	523	594	37	1154

2016-2017 FIU Men's Basketball  
FIU Combined Team Statistics (as of Jan 07, 2017)  
Conference games

RECORD:	OVERALL	HOME	AWAY	NEUTRAL
ALL GAMES	0-3	0-2	0-1	0-0
CONFERENCE	0-3	0-2	0-1	0-0
NON-CONFERENCE	0-0	0-0	0-0	0-0

#	Player	gp-gs	min	avg	Total		3-Point		F-Throw		Rebounds								a	to	blk	stl	pts	avg
					fg-fga	fg%	3fg-fga	3fg%	ft-fta	ft%	off	def	tot	avg	pf	dq								
00	KESSENS, Michael	3-3	97	32.3	21-41	.512	1-3	.333	9-14	.643	10	18	28	9.3	10	0	6	9	2	2	52	17.3		
02	MCGILL, Donte	3-3	88	29.3	17-37	.459	1-5	.200	15-15	1.000	5	10	15	5.0	8	0	3	8	0	1	50	16.7		
01	STEPHEN, Elmo	2-0	46	23.0	8-18	.444	7-12	.583	1-1	1.000	0	3	3	1.5	3	0	1	3	0	0	24	12.0		
12	NOTTAGE, Eric	3-0	70	23.3	8-19	.421	1-5	.200	3-3	1.000	2	7	9	3.0	10	0	7	8	0	4	20	6.7		
04	WILLIAMS, Kimar	3-3	83	27.7	5-16	.313	0-2	.000	7-13	.538	1	6	7	2.3	7	0	8	4	0	4	17	5.7		
05	LOCKETT, Eric	3-0	66	22.0	3-11	.273	1-4	.250	7-10	.700	2	3	5	1.7	2	0	6	2	2	3	14	4.7		
31	DOUGLAS, Michael	3-0	35	11.7	3-11	.273	1-7	.143	1-1	1.000	2	3	5	1.7	1	0	1	3	0	3	8	2.7		
23	WHITAKER, Ronald	2-0	25	12.5	2-6	.333	0-1	.000	1-2	.500	4	3	7	3.5	1	0	0	1	0	0	5	2.5		
24	SMITH, Cameron	3-3	33	11.0	0-0	.000	0-0	.000	4-4	1.000	3	1	4	1.3	7	0	0	2	3	1	4	1.3		
10	HUSSEIN, Hassan	3-0	19	6.3	2-3	.667	0-0	.000	0-0	.000	1	2	3	1.0	5	0	0	1	0	1	4	1.3		
11	BOSWELL, Anthony	3-3	38	12.7	1-5	.200	0-3	.000	0-0	.000	1	2	3	1.0	4	0	1	3	0	1	2	0.7		
Team											5	5	10											
Total.....		3	600		70-167	.419	12-42	.286	48-63	.762	36	63	99	33.0	58	0	33	44	7	20	200	66.7		
Opponents.....		3	600		84-157	.535	24-60	.400	44-65	.677	24	70	94	31.3	55	1	49	39	13	18	236	78.7		

TEAM STATISTICS	FIU	OPP
SCORING	200	236
Points per game	66.7	78.7
Scoring margin	-12.0	-
FIELD GOALS-ATT	70-167	84-157
Field goal pct	.419	.535
3 POINT FG-ATT	12-42	24-60
3-point FG pct	.286	.400
3-pt FG made per game	4.0	8.0
FREE THROWS-ATT	48-63	44-65
Free throw pct	.762	.677
F-Throws made per game	16.0	14.7
REBOUNDS	99	94
Rebounds per game	33.0	31.3
Rebounding margin	+1.7	-
ASSISTS	33	49
Assists per game	11.0	16.3
TURNOVERS	44	39
Turnovers per game	14.7	13.0
Turnover margin	-1.7	-
Assist/turnover ratio	0.8	1.3
STEALS	20	18
Steals per game	6.7	6.0
BLOCKS	7	13
Blocks per game	2.3	4.3
ATTENDANCE	1242	1054
Home games-Avg/Game	2-621	1-1054
Neutral site-Avg/Game	-	0-0

Date	Opponent		Score	Att.
* 12/31/16	MARSHALL	L	70-94	598
* 01/02/17	WKU	L	66-69	644
* 01/07/17	at FAU	L	64-73	1054

# Red Diamond Roundball Classic, Mobile, Alabama  
\* Conference USA game

Score by Periods	1st	2nd	Totals
FIU	87	113	200
Opponents	115	121	236

2016-2017 FIU Men's Basketball  
FIU Combined Team Statistics (as of Jan 07, 2017)  
Non-conference games

RECORD:	OVERALL	HOME	AWAY	NEUTRAL
ALL GAMES	4-9	4-2	0-5	0-2
CONFERENCE	0-0	0-0	0-0	0-0
NON-CONFERENCE	4-9	4-2	0-5	0-2

#	Player	gp-gs	min	avg	Total		3-Point		F-Throw		Rebounds								a	to	blk	stl	pts	avg
					fg-fga	fg%	3fg-fga	3fg%	ft-fa	ft%	off	def	tot	avg	pf	dq								
02	MCGILL, Donte	12-12	404	33.7	85-196	.434	16-44	.364	46-51	.902	24	16	40	3.3	30	0	14	25	2	10	232	19.3		
00	KESSENS, Michael	12-12	375	31.3	63-106	.594	1-5	.200	33-49	.673	33	90	123	10.3	41	3	12	34	6	6	160	13.3		
12	NOTTAGE, Eric	13-6	338	26.0	51-105	.486	17-48	.354	18-27	.667	14	49	63	4.8	35	2	26	33	1	11	137	10.5		
04	WILLIAMS, Kimar	13-11	323	24.8	31-76	.408	4-15	.267	18-26	.692	5	31	36	2.8	25	0	37	21	0	14	84	6.5		
01	STEPHEN, Elmo	12-2	209	17.4	27-69	.391	12-43	.279	11-15	.733	4	21	25	2.1	9	0	11	8	0	4	77	6.4		
05	LOCKETT, Eric	13-4	300	23.1	23-53	.434	3-11	.273	7-16	.438	6	32	38	2.9	28	0	27	21	5	4	56	4.3		
11	BOSWELL, Anthony	11-5	198	18.0	14-34	.412	7-17	.412	6-7	.857	4	12	16	1.5	16	0	4	9	1	6	41	3.7		
20	BIVENS, Richard	10-6	138	13.8	13-24	.542	4-7	.571	2-3	.667	8	19	27	2.7	15	0	0	7	2	1	32	3.2		
31	DOUGLAS, Michael	12-0	137	11.4	13-33	.394	9-26	.346	2-2	1.000	1	11	12	1.0	11	0	3	5	1	4	37	3.1		
24	SMITH, Cameron	12-7	167	13.9	13-23	.565	0-0	.000	8-11	.727	10	30	40	3.3	14	0	2	10	11	4	34	2.8		
23	WHITAKER, Ronald	7-0	51	7.3	3-16	.188	1-9	.111	8-10	.800	2	3	5	0.7	11	1	0	2	0	2	15	2.1		
10	HUSSEIN, Hassan	5-0	35	7.0	5-9	.556	0-2	.000	0-3	.000	2	4	6	1.2	6	0	0	2	1	2	10	2.0		
34	OSAGHAE, Osasumw	1-0	0	0.0	0-0	.000	0-0	.000	0-0	.000	0	0	0	0.0	0	0	0	0	0	0	0	0.0		
Team											28	24	52				8							
Total.....		13	2675		341-744	.458	74-227	.326	159-220	.723	141	342	483	37.2	241	6	136	185	30	68	915	70.4		
Opponents.....		13	2675		323-732	.441	102-286	.357	170-250	.680	111	288	399	30.7	215	2	165	146	52	90	918	70.6		

TEAM STATISTICS	FIU	OPP
SCORING	915	918
Points per game	70.4	70.6
Scoring margin	-0.2	-
FIELD GOALS-ATT	341-744	323-732
Field goal pct	.458	.441
3 POINT FG-ATT	74-227	102-286
3-point FG pct	.326	.357
3-pt FG made per game	5.7	7.8
FREE THROWS-ATT	159-220	170-250
Free throw pct	.723	.680
F-Throws made per game	12.2	13.1
REBOUNDS	483	399
Rebounds per game	37.2	30.7
Rebounding margin	+6.5	-
ASSISTS	136	165
Assists per game	10.5	12.7
TURNOVERS	185	146
Turnovers per game	14.2	11.2
Turnover margin	-3.0	-
Assist/turnover ratio	0.7	1.1
STEALS	68	90
Steals per game	5.2	6.9
BLOCKS	30	52
Blocks per game	2.3	4.0
ATTENDANCE	4419	21795
Home games-Avg/Game	6-736	5-3605
Neutral site-Avg/Game	-	2-1886

Date	Opponent		Score	Att.
11/11/16	FLORIDA MEMORIAL	w	76-57	908
11/14/16	at Stetson	L	67-82	682
# 11/18/16	at South Alabama	Lot	64-69	2255
# 11/19/16	vs Jacksonville	Lot	75-78	1948
# 11/20/16	vs Youngstown State	L	73-78	1823
11/23/16	AVE MARIA	w	89-72	717
11/27/16	BINGHAMTON	w	74-57	710
11/30/16	at Elon	Lot	81-84	1388
12/04/16	at No. 20/23 South Carolina	L	54-70	10587
12/11/16	at FGCU	L	63-82	3112
12/15/16	GEORGIA SOUTHERN	L	68-75	639
12/17/16	NORTHERN ILLINOIS	L	53-60	810
12/21/16	NORTH FLORIDA	w	78-54	635

# Red Diamond Roundball Classic, Mobile, Alabama  
\* Conference USA game

Score by Periods	1st	2nd	OT	Totals
FIU	398	491	26	915
Opponents	408	473	37	918

2016-2017 FIU Men's Basketball  
FIU Combined Team Statistics (as of Jan 07, 2017)  
Home games

RECORD:	OVERALL	HOME	AWAY	NEUTRAL
ALL GAMES	4-4	4-4	0-0	0-0
CONFERENCE	0-2	0-2	0-0	0-0
NON-CONFERENCE	4-2	4-2	0-0	0-0

#	Player	gp-gs	min	avg	Total		3-Point		F-Throw		Rebounds											
					fg-fga	fg%	3fg-fga	3fg%	ft-fa	ft%	off	def	tot	avg	pf	dq	a	to	blk	stl	pts	avg
02	MCGILL, Donte	8-8	272	34.0	60-133	.451	11-30	.367	31-35	.886	19	16	35	4.4	19	0	11	19	1	7	162	20.3
00	KESSENS, Michael	7-7	200	28.6	36-63	.571	1-5	.200	12-21	.571	13	41	54	7.7	25	2	13	19	6	5	85	12.1
01	STEPHEN, Elmo	8-1	140	17.5	26-51	.510	16-32	.500	8-11	.727	3	17	20	2.5	4	0	9	4	0	3	76	9.5
12	NOTTAGE, Eric	8-1	171	21.4	23-49	.469	8-22	.364	6-11	.545	6	23	29	3.6	19	0	16	20	0	10	60	7.5
04	WILLIAMS, Kimar	8-7	208	26.0	18-47	.383	2-9	.222	15-20	.750	4	23	27	3.4	16	0	30	13	0	10	53	6.6
20	BIVENS, Richard	3-2	49	16.3	7-10	.700	2-3	.667	1-1	1.000	4	9	13	4.3	7	0	0	2	0	1	17	5.7
05	LOCKETT, Eric	8-2	180	22.5	14-30	.467	4-9	.444	1-8	.125	6	17	23	2.9	14	0	18	9	5	3	33	4.1
11	BOSWELL, Anthony	7-5	119	17.0	8-18	.444	3-8	.375	4-4	1.000	3	7	10	1.4	9	0	4	6	0	4	23	3.3
24	SMITH, Cameron	8-7	115	14.4	8-14	.571	0-0	.000	10-13	.769	8	18	26	3.3	12	0	2	9	10	2	26	3.3
31	DOUGLAS, Michael	8-0	77	9.6	7-15	.467	5-12	.417	0-0	.000	2	8	10	1.3	6	0	4	3	0	3	19	2.4
10	HUSSEIN, Hassan	6-0	50	8.3	7-12	.583	0-2	.000	0-3	.000	3	6	9	1.5	10	0	0	3	1	3	14	2.3
23	WHITAKER, Ronald	4-0	19	4.8	0-5	.000	0-2	.000	6-8	.750	1	3	4	1.0	3	0	0	0	0	0	6	1.5
34	OSAGHAE, Osasumw	1-0	0	0.0	0-0	.000	0-0	.000	0-0	.000	0	0	0	0.0	0	0	0	0	0	0	0	0.0
Team											19	14	33				6					
Total.....		8	1600		214-447	.479	52-134	.388	94-135	.696	91	202	293	36.6	144	2	107	113	23	51	574	71.8
Opponents.....		8	1600		190-424	.448	58-165	.352	100-147	.680	66	166	232	29.0	132	2	97	103	32	50	538	67.2

TEAM STATISTICS	FIU	OPP
SCORING	574	538
Points per game	71.8	67.2
Scoring margin	+4.5	-
FIELD GOALS-ATT	214-447	190-424
Field goal pct	.479	.448
3 POINT FG-ATT	52-134	58-165
3-point FG pct	.388	.352
3-pt FG made per game	6.5	7.3
FREE THROWS-ATT	94-135	100-147
Free throw pct	.696	.680
F-Throws made per game	11.8	12.5
REBOUNDS	293	232
Rebounds per game	36.6	29.0
Rebounding margin	+7.6	-
ASSISTS	107	97
Assists per game	13.4	12.1
TURNOVERS	113	103
Turnovers per game	14.1	12.9
Turnover margin	-1.2	-
Assist/turnover ratio	0.9	0.9
STEALS	51	50
Steals per game	6.4	6.3
BLOCKS	23	32
Blocks per game	2.9	4.0
ATTENDANCE	5661	0
Home games-Avg/Game	8-708	0-0
Neutral site-Avg/Game	-	0-0

Date	Opponent		Score	Att.
11/11/16	FLORIDA MEMORIAL	w	76-57	908
11/23/16	AVE MARIA	w	89-72	717
11/27/16	BINGHAMTON	w	74-57	710
12/15/16	GEORGIA SOUTHERN	L	68-75	639
12/17/16	NORTHERN ILLINOIS	L	53-60	810
12/21/16	NORTH FLORIDA	w	78-54	635
* 12/31/16	MARSHALL	L	70-94	598
* 01/02/17	WKU	L	66-69	644

# Red Diamond Roundball Classic, Mobile, Alabama

\* Conference USA game

Score by Periods	1st	2nd	Totals
FIU	263	311	574
Opponents	242	296	538



2016-2017 FIU Men's Basketball  
FIU Combined Team Statistics (as of Jan 07, 2017)  
Away games

RECORD:	OVERALL	HOME	AWAY	NEUTRAL
ALL GAMES	0-6	0-0	0-6	0-0
CONFERENCE	0-1	0-0	0-1	0-0
NON-CONFERENCE	0-5	0-0	0-5	0-0

#	Player	gp-gs	min	avg	Total		3-Point		F-Throw		Rebounds								a	to	blk	stl	pts	avg					
					fg-fga	fg%	3fg-fga	3fg%	ft-fta	ft%	off	def	tot	avg	pf	dq													
02	MCGILL, Donte	5-5	146	29.2	25-61	.410	2-8	.250	26-26	1.000	7	6	13	2.6	13	0	2	12	0	3	78	15.6							
12	NOTTAGE, Eric	6-3	182	30.3	32-60	.533	10-24	.417	15-19	.789	8	27	35	5.8	21	2	11	18	0	4	89	14.8							
00	KESSENS, Michael	6-6	212	35.3	33-65	.508	1-3	.333	20-30	.667	23	58	81	13.5	18	0	4	21	2	3	87	14.5							
04	WILLIAMS, Kimar	6-5	144	24.0	13-33	.394	1-6	.167	8-16	.500	1	10	11	1.8	12	0	9	10	0	7	35	5.8							
05	LOCKETT, Eric	6-2	151	25.2	9-29	.310	0-6	.000	11-15	.733	2	15	17	2.8	13	0	11	9	2	4	29	4.8							
31	DOUGLAS, Michael	5-0	86	17.2	7-26	.269	5-20	.250	3-3	1.000	1	5	6	1.2	4	0	0	4	1	4	22	4.4							
01	STEPHEN, Elmo	4-1	84	21.0	5-24	.208	2-17	.118	2-3	.667	1	4	5	1.3	5	0	3	6	0	1	14	3.5							
23	WHITAKER, Ronald	4-0	50	12.5	5-15	.333	1-6	.167	3-4	.750	5	3	8	2.0	9	1	0	3	0	2	14	3.5							
11	BOSWELL, Anthony	5-3	75	15.0	3-11	.273	2-8	.250	2-3	.667	0	5	5	1.0	7	0	1	4	0	1	10	2.0							
24	SMITH, Cameron	5-3	64	12.8	3-7	.429	0-0	.000	2-2	1.000	5	11	16	3.2	8	0	0	3	2	3	8	1.6							
20	BIVENS, Richard	5-2	52	10.4	3-6	.500	1-3	.333	0-0	.000	2	4	6	1.2	5	0	0	4	2	0	7	1.4							
10	HUSSEIN, Hassan	2-0	4	2.0	0-0	.000	0-0	.000	0-0	.000	0	0	0	0.0	1	0	0	0	0	0	0	0.0							
Team											8	11	19											1					
Total.....		6	1250		138-337	.409	25-101	.248	92-121	.760	63	159	222	37.0	116	3	41	95	9	32	393	65.5							
Opponents.....		6	1250		164-354	.463	52-143	.364	80-126	.635	57	147	204	34.0	111	1	92	64	23	46	460	76.7							

TEAM STATISTICS	FIU	OPP
SCORING	393	460
Points per game	65.5	76.7
Scoring margin	-11.2	-
FIELD GOALS-ATT	138-337	164-354
Field goal pct	.409	.463
3 POINT FG-ATT	25-101	52-143
3-point FG pct	.248	.364
3-pt FG made per game	4.2	8.7
FREE THROWS-ATT	92-121	80-126
Free throw pct	.760	.635
F-Throws made per game	15.3	13.3
REBOUNDS	222	204
Rebounds per game	37.0	34.0
Rebounding margin	+3.0	-
ASSISTS	41	92
Assists per game	6.8	15.3
TURNOVERS	95	64
Turnovers per game	15.8	10.7
Turnover margin	-5.2	-
Assist/turnover ratio	0.4	1.4
STEALS	32	46
Steals per game	5.3	7.7
BLOCKS	9	23
Blocks per game	1.5	3.8
ATTENDANCE	0	19078
Home games-Avg/Game	0-0	6-3180
Neutral site-Avg/Game	-	0-0

Date	Opponent	Score	Att.
11/14/16	at Stetson	L 67-82	682
# 11/18/16	at South Alabama	Lot 64-69	2255
11/30/16	at Elon	Lot 81-84	1388
12/04/16	at No. 20/23 South Carolina	L 54-70	10587
12/11/16	at FGCU	L 63-82	3112
* 01/07/17	at FAU	L 64-73	1054

# Red Diamond Roundball Classic, Mobile, Alabama

\* Conference USA game

Score by Periods	1st	2nd	OT	Totals
FIU	164	208	21	393
Opponents	217	214	29	460

2016-2017 FIU Men's Basketball  
FIU Combined Team Statistics (as of Jan 07, 2017)  
Neutral site games

RECORD:	OVERALL	HOME	AWAY	NEUTRAL
ALL GAMES	0-2	0-0	0-0	0-2
CONFERENCE	0-0	0-0	0-0	0-0
NON-CONFERENCE	0-2	0-0	0-0	0-2

#	Player	gp-gs	min	avg	Total		3-Point		F-Throw		Rebounds								pts	avg			
					fg-fga	fg%	3fg-fga	3fg%	ft-fga	ft%	off	def	tot	avg	pf	dq	a	to			blk	stl	
02	MCGILL, Donte	2-2	74	37.0	17-39	.436	4-11	.364	4-5	.800	3	4	7	3.5	6	0	4	2	1	1	42	21.0	
00	KESSENS, Michael	2-2	60	30.0	15-19	.789	0-0	.000	10-12	.833	7	9	16	8.0	8	1	1	3	0	0	40	20.0	
04	WILLIAMS, Kimar	2-2	54	27.0	5-12	.417	1-2	.500	2-3	.667	1	4	5	2.5	4	0	6	2	0	1	13	6.5	
01	STEPHEN, Elmo	2-0	31	15.5	4-12	.333	1-6	.167	2-2	1.000	0	3	3	1.5	3	0	0	1	0	0	11	5.5	
11	BOSWELL, Anthony	2-0	42	21.0	4-10	.400	2-4	.500	0-0	.000	2	2	4	2.0	4	0	0	2	1	2	10	5.0	
20	BIVENS, Richard	2-2	37	18.5	3-8	.375	1-1	1.000	1-2	.500	2	6	8	4.0	3	0	0	1	0	0	8	4.0	
05	LOCKETT, Eric	2-0	35	17.5	3-5	.600	0-0	.000	2-3	.667	0	3	3	1.5	3	0	4	5	0	0	8	4.0	
12	NOTTAGE, Eric	2-2	55	27.5	4-15	.267	0-7	.000	0-0	.000	2	6	8	4.0	5	0	6	3	1	1	8	4.0	
24	SMITH, Cameron	2-0	21	10.5	2-2	1.000	0-0	.000	0-0	.000	0	2	2	1.0	1	0	0	0	2	0	4	2.0	
31	DOUGLAS, Michael	2-0	9	4.5	2-3	.667	0-1	.000	0-0	.000	0	1	1	0.5	2	0	0	1	0	0	4	2.0	
43	WHITAKER, Ronald	1-0	7	7.0	0-2	.000	0-2	.000	0-0	.000	0	0	0	0.0	0	0	0	0	0	0	0	0.0	
Team											6	4	10										
Total.....		2	425		59-127	.465	9-34	.265	21-27	.778	23	44	67	33.5	39	1	21	21	5	5	148	74.0	
Opponents.....		2	425		53-111	.477	16-38	.421	34-42	.810	12	45	57	28.5	27	0	25	18	10	12	156	78.0	

TEAM STATISTICS	FIU	OPP
SCORING	148	156
Points per game	74.0	78.0
Scoring margin	-4.0	-
FIELD GOALS-ATT	59-127	53-111
Field goal pct	.465	.477
3 POINT FG-ATT	9-34	16-38
3-point FG pct	.265	.421
3-pt FG made per game	4.5	8.0
FREE THROWS-ATT	21-27	34-42
Free throw pct	.778	.810
F-Throws made per game	10.5	17.0
REBOUNDS	67	57
Rebounds per game	33.5	28.5
Rebounding margin	+5.0	-
ASSISTS	21	25
Assists per game	10.5	12.5
TURNOVERS	21	18
Turnovers per game	10.5	9.0
Turnover margin	-1.5	-
Assist/turnover ratio	1.0	1.4
STEALS	5	12
Steals per game	2.5	6.0
BLOCKS	5	10
Blocks per game	2.5	5.0
ATTENDANCE	0	3771
Home games-Avg/Game	0-0	0-0
Neutral site-Avg/Game	-	2-1886

Date	Opponent	Score	Att.
# 11/19/16	vs Jacksonville	Lot 75-78	1948
# 11/20/16	vs Youngstown State	L 73-78	1823
# Red Diamond Roundball Classic, Mobile, Alabama			
* Conference USA game			

Score by Periods	1st	2nd	OT	Totals
FIU	58	85	5	148
Opponents	64	84	8	156

2016-2017 FIU Men's Basketball  
FIU Combined Team Statistics (as of Jan 07, 2017)  
Last five games

RECORD:	OVERALL	HOME	AWAY	NEUTRAL
ALL GAMES	1-4	1-3	0-1	0-0
CONFERENCE	0-3	0-2	0-1	0-0
NON-CONFERENCE	1-1	1-1	0-0	0-0

#	Player	gp-gs	min	avg	Total		3-Point		F-Throw		Rebounds				pf	dq	a	to	blk	stl	pts	avg
					fg-fga	fg%	3fg-fga	3fg%	ft-fa	ft%	off	def	tot	avg								
02	MCGILL, Donte	5-5	149	29.8	28-67	.418	5-14	.357	22-24	.917	10	15	25	5.0	14	0	6	11	1	2	83	16.6
00	KESSENS, Michael	5-5	150	30.0	29-60	.483	1-5	.200	11-16	.688	11	28	39	7.8	18	1	9	12	5	2	70	14.0
01	STEPHEN, Elmo	4-0	68	17.0	13-25	.520	9-16	.563	4-6	.667	0	6	6	1.5	4	0	2	3	0	0	39	9.8
12	NOTTAGE, Eric	5-0	110	22.0	16-38	.421	4-14	.286	3-3	1.000	4	13	17	3.4	13	0	10	10	0	6	39	7.8
04	WILLIAMS, Kimar	5-5	140	28.0	9-29	.310	1-6	.167	7-13	.538	2	15	17	3.4	12	0	18	6	0	6	26	5.2
05	LOCKETT, Eric	5-1	102	20.4	4-13	.308	1-5	.200	7-15	.467	4	6	10	2.0	6	0	9	5	3	4	16	3.2
31	DOUGLAS, Michael	5-0	61	12.2	6-16	.375	3-11	.273	1-1	1.000	3	7	10	2.0	5	0	3	4	0	3	16	3.2
10	HUSSEIN, Hassan	5-0	42	8.4	7-12	.583	0-2	.000	0-2	.000	3	5	8	1.6	10	0	0	3	1	3	14	2.8
24	SMITH, Cameron	5-5	69	13.8	2-4	.500	0-0	.000	8-10	.800	5	8	13	2.6	12	0	1	7	5	1	12	2.4
11	BOSWELL, Anthony	5-4	80	16.0	3-10	.300	1-5	.200	4-4	1.000	1	4	5	1.0	7	0	4	5	0	3	11	2.2
23	WHITAKER, Ronald	3-0	29	9.7	2-7	.286	0-2	.000	1-2	.500	4	3	7	2.3	1	0	0	1	0	0	5	1.7
34	OSAGHAE, Osasumw	1-0	0	0.0	0-0	.000	0-0	.000	0-0	.000	0	0	0	0.0	0	0	0	0	0	0	0	0.0
Team											13	9	22				2					
Total.....		5	1000		119-281	.423	25-80	.313	68-96	.708	60	119	179	35.8	102	1	62	69	15	30	331	66.2
Opponents.....		5	1000		120-253	.474	35-95	.368	75-113	.664	42	114	156	31.2	83	2	67	65	23	29	350	70.0

TEAM STATISTICS	FIU	OPP
SCORING	331	350
Points per game	66.2	70.0
Scoring margin	-3.8	-
FIELD GOALS-ATT	119-281	120-253
Field goal pct	.423	.474
3 POINT FG-ATT	25-80	35-95
3-point FG pct	.313	.368
3-pt FG made per game	5.0	7.0
FREE THROWS-ATT	68-96	75-113
Free throw pct	.708	.664
F-Throws made per game	13.6	15.0
REBOUNDS	179	156
Rebounds per game	35.8	31.2
Rebounding margin	+4.6	-
ASSISTS	62	67
Assists per game	12.4	13.4
TURNOVERS	69	65
Turnovers per game	13.8	13.0
Turnover margin	-0.8	-
Assist/turnover ratio	0.9	1.0
STEALS	30	29
Steals per game	6.0	5.8
BLOCKS	15	23
Blocks per game	3.0	4.6
ATTENDANCE	2687	1054
Home games-Avg/Game	4-672	1-1054
Neutral site-Avg/Game	-	0-0

Date	Opponent		Score	Att.
12/17/16	NORTHERN ILLINOIS	L	53-60	810
12/21/16	NORTH FLORIDA	W	78-54	635
* 12/31/16	MARSHALL	L	70-94	598
* 01/02/17	WKU	L	66-69	644
* 01/07/17	at FAU	L	64-73	1054

# Red Diamond Roundball Classic, Mobile, Alabama

\* Conference USA game

Score by Periods	1st	2nd	Totals
FIU	160	171	331
Opponents	170	180	350

2016-2017 FIU Men's Basketball  
FIU Combined Team Statistics (as of Jan 07, 2017)  
Last 10 games

RECORD:	OVERALL	HOME	AWAY	NEUTRAL
ALL GAMES	2-8	2-4	0-4	0-0
CONFERENCE	0-3	0-2	0-1	0-0
NON-CONFERENCE	2-5	2-2	0-3	0-0

##	Player	gp-gs	min	avg	Total	3-Point	F-Throw	Rebounds		pf	dq	a	to	blk	stl	pts	avg
					fg-fga	fg%	3fg-fga	3fg%	ft-fa	ft%	off	def	tot	avg			
02	MCGILL, Donte	9-9	294	32.7	57-137	.416	9-28	.321	51-54	.944	22	18	40	4.4	23	0	11
00	KESSENS, Michael	10-10	313	31.3	59-106	.557	2-7	.286	23-36	.639	29	70	99	9.9	35	2	12
12	NOTTAGE, Eric	10-3	247	24.7	36-77	.468	12-33	.364	11-15	.733	7	30	37	3.7	27	1	14
01	STEPHEN, Elmo	9-1	164	18.2	19-52	.365	13-35	.371	5-8	.625	1	17	18	2.0	8	0	10
04	WILLIAMS, Kimar	10-8	252	25.2	22-57	.386	2-10	.200	15-24	.625	3	25	28	2.8	22	0	29
31	DOUGLAS, Michael	10-0	145	14.5	13-38	.342	9-30	.300	3-3	1.000	3	13	16	1.6	10	0	4
05	LOCKETT, Eric	10-3	218	21.8	11-36	.306	3-11	.273	8-17	.471	5	18	23	2.3	17	0	20
24	SMITH, Cameron	9-7	129	14.3	8-13	.615	0-0	.000	8-10	.800	9	19	28	3.1	16	0	2
11	BOSWELL, Anthony	8-7	139	17.4	6-21	.286	3-13	.231	6-6	1.000	1	8	9	1.1	9	0	4
23	WHITAKER, Ronald	5-0	52	10.4	4-14	.286	0-5	.000	4-6	.667	6	3	9	1.8	9	1	0
10	HUSSEIN, Hassan	6-0	45	7.5	7-12	.583	0-2	.000	0-2	.000	3	5	8	1.3	10	0	0
34	OSAGHAE, Osasumw	1-0	0	0.0	0-0	.000	0-0	.000	0-0	.000	0	0	0	0.0	0	0	0
20	BIVENS, Richard	4-2	27	6.8	0-2	.000	0-1	.000	0-0	.000	1	3	4	1.0	3	0	0
Team											19	20	39			4	
Total.....		10	2025		242-565	.428	53-175	.303	134-181	.740	109	249	358	35.8	189	4	106
Opponents.....		10	2025		252-539	.468	77-209	.368	137-207	.662	85	238	323	32.3	173	2	136

TEAM STATISTICS	FIU	OPP
SCORING	671	718
Points per game	67.1	71.8
Scoring margin	-4.7	-
FIELD GOALS-ATT	242-565	252-539
Field goal pct	.428	.468
3 POINT FG-ATT	53-175	77-209
3-point FG pct	.303	.368
3-pt FG made per game	5.3	7.7
FREE THROWS-ATT	134-181	137-207
Free throw pct	.740	.662
F-Throws made per game	13.4	13.7
REBOUNDS	358	323
Rebounds per game	35.8	32.3
Rebounding margin	+3.5	-
ASSISTS	106	136
Assists per game	10.6	13.6
TURNOVERS	137	118
Turnovers per game	13.7	11.8
Turnover margin	-1.9	-
Assist/turnover ratio	0.8	1.2
STEALS	60	66
Steals per game	6.0	6.6
BLOCKS	26	42
Blocks per game	2.6	4.2
ATTENDANCE	4036	16141
Home games-Avg/Game	6-673	4-4035
Neutral site-Avg/Game	-	0-0

Date	Opponent		Score	Att.
11/27/16	BINGHAMTON	W	74-57	710
11/30/16	at Elon	Lot	81-84	1388
12/04/16	at No. 20/23 South Carolina	L	54-70	10587
12/11/16	at FGCU	L	63-82	3112
12/15/16	GEORGIA SOUTHERN	L	68-75	639
12/17/16	NORTHERN ILLINOIS	L	53-60	810
12/21/16	NORTH FLORIDA	W	78-54	635
* 12/31/16	MARSHALL	L	70-94	598
* 01/02/17	WKU	L	66-69	644
* 01/07/17	at FAU	L	64-73	1054

# Red Diamond Roundball Classic, Mobile, Alabama  
\* Conference USA game

Score by Periods	1st	2nd	OT	Totals
FIU	310	347	14	671
Opponents	341	360	17	718



2016-2017 FIU Men's Basketball  
FIU Team Game-by-Game (as of Jan 07, 2017)  
All games

TEAM STATISTICS

Opponent	Date	Score		Total		3-Pointers		Free throws		Rebounds											
				fg-fga	pct	3fg-fga	pct	ft-fta	pct	off	def	tot	avg	pf	a	t/o	blk	stl	pts	avg	
FLORIDA MEMORIAL	11/11/16	76-57	W	27-50	.540	3-9	.333	19-29	.655	13	31	44	44.0	19	13	16	1	6	76	76.0	
at Stetson	11/14/16	67-82	L	28-54	.519	5-12	.417	6-12	.500	8	24	32	38.0	14	9	18	1	4	67	71.5	
at South Alabama	11/18/16	64-69	Lot	21-57	.368	4-16	.250	18-22	.818	11	32	43	39.7	27	7	19	3	4	64	69.0	
vs Jacksonville	11/19/16	75-78	Lot	30-61	.492	3-15	.200	12-14	.857	9	20	29	37.0	18	9	12	1	4	75	70.5	
vs Youngstown State	11/20/16	73-78	L	29-66	.439	6-19	.316	9-13	.692	14	24	38	37.2	21	12	9	4	1	73	71.0	
AVE MARIA	11/23/16	89-72	W	34-58	.586	12-23	.522	9-12	.750	13	25	38	37.3	11	13	18	1	9	89	74.0	
BINGHAMTON	11/27/16	74-57	W	29-54	.537	8-17	.471	8-11	.727	10	25	35	37.0	12	14	13	3	8	74	74.0	
at Elon	11/30/16	81-84	Lot	29-75	.387	7-29	.241	16-18	.889	15	36	51	38.8	21	8	10	2	3	81	74.9	
at No. 20/23 South Carolin	12/04/16	54-70	L	19-46	.413	5-15	.333	11-16	.688	7	28	35	38.3	18	5	23	1	7	54	72.6	
at FGCU	12/11/16	63-82	L	20-52	.385	2-18	.111	21-26	.808	9	14	23	36.8	15	7	9	2	8	63	71.6	
GEORGIA SOUTHERN	12/15/16	68-75	L	26-57	.456	6-16	.375	10-14	.714	8	27	35	36.6	21	10	13	3	4	68	71.3	
NORTHERN ILLINOIS	12/17/16	53-60	L	19-54	.352	5-21	.238	10-16	.625	9	27	36	36.6	24	12	12	4	4	53	69.8	
NORTH FLORIDA	12/21/16	78-54	W	30-60	.500	8-17	.471	10-17	.588	15	29	44	37.2	20	17	13	4	6	78	70.4	
MARSHALL	12/31/16	70-94	L	25-60	.417	6-14	.429	14-19	.737	12	19	31	36.7	20	15	17	4	8	70	70.4	
WKU	01/02/17	66-69	L	24-54	.444	4-17	.235	14-17	.824	11	19	30	36.3	17	13	11	3	6	66	70.1	
at FAU	01/07/17	64-73	L	21-53	.396	2-11	.182	20-27	.741	13	25	38	36.4	21	5	16	0	6	64	69.7	
FIU		1115		411-911	.451	86-269	.320	207-283	.731	177	405	582	36.4	299	169	229	37	88	1115	69.7	
Opponents		1154		407-889	.458	126-346	.364	214-315	.679	135	358	493	30.8	270	214	185	65	108	1154	72.1	

Games played: 16  
Points/game: 69.7  
FG Pct: 45.1  
3FG Pct: 32.0  
FT Pct: 73.1

Rebounds/game: 36.4  
Assists/game: 10.6  
Turnovers/game: 14.3  
Assist/turnover ratio: 0.7  
Steals/game: 5.5  
Blocks/game: 2.3

2016-2017 FIU Men's Basketball  
FIU Opponent Game-by-Game (as of Jan 07, 2017)  
All games

OPPONENT STATISTICS

Opponent	Date	Score		Total		3-Pointers		Free throws		Rebounds										
				fg-fga	pct	3fg-fga	pct	ft-fta	pct	off	def	tot	avg	pf	a	t/o	blk	stl	pts	avg
FLORIDA MEMORIAL	11/11/16	76-57	W	21-57	.368	5-24	.208	10-16	.625	9	19	28	28.0	22	9	14	5	7	57	57.0
at Stetson	11/14/16	67-82	L	31-56	.554	15-29	.517	5-8	.625	2	19	21	24.5	16	20	10	3	8	82	69.5
at South Alabama	11/18/16	64-69	Lot	22-63	.349	6-23	.261	19-31	.613	16	24	40	29.7	18	10	12	4	8	69	69.3
vs Jacksonville	11/19/16	75-78	Lot	28-54	.519	7-16	.438	15-19	.789	4	19	23	28.0	14	9	10	2	6	78	71.5
vs Youngstown State	11/20/16	73-78	L	25-57	.439	9-22	.409	19-23	.826	8	26	34	29.2	13	16	8	8	6	78	72.8
AVE MARIA	11/23/16	89-72	W	28-63	.444	7-23	.304	9-11	.818	11	13	24	28.3	14	14	13	1	7	72	72.7
BINGHAMTON	11/27/16	74-57	W	22-49	.449	7-21	.333	6-10	.600	5	16	21	27.3	15	7	12	2	5	57	70.4
at Elon	11/30/16	81-84	Lot	29-66	.439	9-33	.273	17-28	.607	8	32	40	28.9	18	17	9	5	5	84	72.1
at No. 20/23 South Carolin	12/04/16	54-70	L	25-61	.410	8-21	.381	12-19	.632	11	23	34	29.4	17	15	9	6	13	70	71.9
at FGCU	12/11/16	63-82	L	32-55	.582	8-18	.444	10-16	.625	12	27	39	30.4	23	18	13	2	5	82	72.9
GEORGIA SOUTHERN	12/15/16	68-75	L	24-55	.436	10-21	.476	17-21	.810	7	26	33	30.6	17	12	10	4	9	75	73.1
NORTHERN ILLINOIS	12/17/16	53-60	L	18-46	.391	3-12	.250	21-30	.700	9	27	36	31.1	16	8	11	5	6	60	72.0
NORTH FLORIDA	12/21/16	78-54	W	18-50	.360	8-23	.348	10-18	.556	9	17	26	30.7	12	10	15	5	5	54	70.6
MARSHALL	12/31/16	70-94	L	34-59	.576	11-26	.423	15-18	.833	9	26	35	31.0	19	21	15	7	7	94	72.3
WKU	01/02/17	66-69	L	25-45	.556	7-15	.467	12-23	.522	7	22	29	30.9	17	16	13	3	4	69	72.1
at FAU	01/07/17	64-73	L	25-53	.472	6-19	.316	17-24	.708	8	22	30	30.8	19	12	11	3	7	73	72.1
Opponents		1154		407-889	.458	126-346	.364	214-315	.679	135	358	493	30.8	270	214	185	65	108	1154	72.1
FIU		1115		411-911	.451	86-269	.320	207-283	.731	177	405	582	36.4	299	169	229	37	88	1115	69.7

Games played: 16  
Points/game: 72.1  
FG Pct: 45.8  
3FG Pct: 36.4  
FT Pct: 67.9

Rebounds/game: 30.8  
Assists/game: 13.4  
Turnovers/game: 11.6  
Assist/turnover ratio: 1.2  
Steals/game: 6.8  
Blocks/game: 4.1

**2016-2017 FIU Men's Basketball**  
 FIU Team Game-by-Game Comparison (as of Jan 07, 2017)  
**All games**

Opponent	1st	2nd	Score	Mar	Total FG	FG Pct	3-Pointers	3FG Pct	Free Throws	FT Pct	Rebounds	Assist	T/Over	Block	Steal	Fouls
FLORIDA MEMORIAL	30/20	46/37	76-57	+19	27-50/21-57	.540/.368	3-9/5-24	.333/.208	19-29/10-16	.655/.625	44/28 +16	13/9	16/14	1/5	6/7	19/22
Stetson	29/40	38/42	67-82	(15)	28-54/31-56	.519/.554	5-12/15-29	.417/.517	6-12/5-8	.500/.625	32/21 +11	9/20	18/10	1/3	4/8	14/16
South Alabama	26/26	31/31	64-69	(5)	21-57/22-63	.368/.349	4-16/6-23	.250/.261	18-22/19-31	.818/.613	43/40 +3	7/10	19/12	3/4	4/8	27/18
Jacksonville	29/35	41/35	75-78	(3)	30-61/28-54	.492/.519	3-15/7-16	.200/.438	12-14/15-19	.857/.789	29/23 +6	9/9	12/10	1/2	4/6	18/14
Youngstown State	29/29	44/49	73-78	(5)	29-66/25-57	.439/.439	6-19/9-22	.316/.409	9-13/19-23	.692/.826	38/34 +4	12/16	9/8	4/8	1/6	21/13
AVE MARIA	32/32	57/40	89-72	+17	34-58/28-63	.586/.444	12-23/7-23	.522/.304	9-12/9-11	.750/.818	38/24 +14	13/14	18/13	1/1	9/7	11/14
BINGHAMTON	36/25	38/32	74-57	+17	29-54/22-49	.537/.449	8-17/7-21	.471/.333	8-11/6-10	.727/.600	35/21 +14	14/7	13/12	3/2	8/5	12/15
Elon	30/34	37/33	81-84	(3)	29-75/29-66	.387/.439	7-29/9-33	.241/.273	16-18/17-28	.889/.607	51/40 +11	8/17	10/9	2/5	3/5	21/18
No. 20/23 South Carolina	22/36	32/34	54-70	(16)	19-46/25-61	.413/.410	5-15/8-21	.333/.381	11-16/12-19	.688/.632	35/34 +1	5/15	23/9	1/6	7/13	18/17
FGCU	27/41	36/41	63-82	(19)	20-52/32-55	.385/.582	2-18/8-18	.111/.444	21-26/10-16	.808/.625	23/39 (16)	7/18	9/13	2/2	8/5	15/23
GEORGIA SOUTHERN	35/35	33/40	68-75	(7)	26-57/24-55	.456/.436	6-16/10-21	.375/.476	10-14/17-21	.714/.810	35/33 +2	10/12	13/10	3/4	4/9	21/17
NORTHERN ILLINOIS	30/29	23/31	53-60	(7)	19-54/18-46	.352/.391	5-21/3-12	.238/.250	10-16/21-30	.625/.700	36/36 -	12/8	12/11	4/5	4/6	24/16
NORTH FLORIDA	43/26	35/28	78-54	+24	30-60/18-50	.500/.360	8-17/8-23	.471/.348	10-17/10-18	.588/.556	44/26 +18	17/10	13/15	4/5	6/5	20/12
MARSHALL	27/43	43/51	70-94	(24)	25-60/34-59	.417/.576	6-14/11-26	.429/.423	14-19/15-18	.737/.833	31/35 (4)	15/21	17/15	4/7	8/7	20/19
WKU	30/32	36/37	66-69	(3)	24-54/25-45	.444/.556	4-17/7-15	.235/.467	14-17/12-23	.824/.522	30/29 +1	13/16	11/13	3/3	6/4	17/17
FAU	30/40	34/33	64-73	(9)	21-53/25-53	.396/.472	2-11/6-19	.182/.316	20-27/17-24	.741/.708	38/30 +8	5/12	16/11	0/3	6/7	21/19

Note: Game totals are displayed in the format TEAM/OPPONENT for each category

2016-2017 FIU Men's Basketball  
FIU Team High/Low Analysis (as of Jan 07, 2017)  
All games

FIU - TEAM GAME HIGHS

POINTS	89	AVE MARIA (11/23/16)
	81	at Elon (11/30/16)
	78	NORTH FLORIDA (12/21/16)
	76	FLORIDA MEMORIAL (11/11/16)
	75	vs Jacksonville (11/19/16)
FIELD GOALS MADE	34	AVE MARIA (11/23/16)
	30	NORTH FLORIDA (12/21/16)
	30	vs Jacksonville (11/19/16)
FIELD GOAL ATTEMPTS	75	at Elon (11/30/16)
	66	vs Youngstown State (11/20/16)
FIELD GOAL PERCENTAGE	.586 (34-58)	AVE MARIA (11/23/16)
	.540 (27-50)	FLORIDA MEMORIAL (11/11/16)
3 PT FIELD GOALS MADE	12	AVE MARIA (11/23/16)
	8	NORTH FLORIDA (12/21/16)
	8	BINGHAMTON (11/27/16)
3 PT FG ATTEMPTS	29	at Elon (11/30/16)
	23	AVE MARIA (11/23/16)
3 PT FG PERCENTAGE	.522 (12-23)	AVE MARIA (11/23/16)
	.471 (8-17)	NORTH FLORIDA (12/21/16)
	.471 (8-17)	BINGHAMTON (11/27/16)
FREE THROWS MADE	21	at FGCU (12/11/16)
	20	at FAU (01/07/17)
FREE THROW ATTEMPTS	29	FLORIDA MEMORIAL (11/11/16)
	27	at FAU (01/07/17)
FREE THROW PERCENTAGE	.889 (16-18)	at Elon (11/30/16)
	.857 (12-14)	vs Jacksonville (11/19/16)
REBOUNDS	51	at Elon (11/30/16)
	44	NORTH FLORIDA (12/21/16)
	44	FLORIDA MEMORIAL (11/11/16)
ASSISTS	17	NORTH FLORIDA (12/21/16)
	15	MARSHALL (12/31/16)
STEALS	9	AVE MARIA (11/23/16)
	8	MARSHALL (12/31/16)
	8	at FGCU (12/11/16)
	8	BINGHAMTON (11/27/16)
BLOCKED SHOTS	4	MARSHALL (12/31/16)
	4	NORTH FLORIDA (12/21/16)
	4	NORTHERN ILLINOIS (12/17/16)
	4	vs Youngstown State (11/20/16)
TURNOVERS	23	at No. 20/23 South Carolina (12/04/16)
	19	at South Alabama (11/18/16)
FOULS	27	at South Alabama (11/18/16)
	24	NORTHERN ILLINOIS (12/17/16)

2016-2017 FIU Men's Basketball  
FIU High/Low Analysis (as of Jan 07, 2017)  
All games

Opponent - GAME HIGHS

POINTS	94	MARSHALL (12/31/16)
	84	at Elon (11/30/16)
	82	at FGCU (12/11/16)
	82	at Stetson (11/14/16)
	78	vs Youngstown State (11/20/16)
	78	vs Jacksonville (11/19/16)
FIELD GOALS MADE	34	MARSHALL (12/31/16)
	32	at FGCU (12/11/16)
FIELD GOAL ATTEMPTS	66	at Elon (11/30/16)
	63	AVE MARIA (11/23/16)
	63	at South Alabama (11/18/16)
FIELD GOAL PERCENTAGE	.582 (32-55)	at FGCU (12/11/16)
	.576 (34-59)	MARSHALL (12/31/16)
3 PT FIELD GOALS MADE	15	at Stetson (11/14/16)
	11	MARSHALL (12/31/16)
3 PT FG ATTEMPTS	33	at Elon (11/30/16)
	29	at Stetson (11/14/16)
3 PT FG PERCENTAGE	.517 (15-29)	at Stetson (11/14/16)
	.476 (10-21)	GEORGIA SOUTHERN (12/15/16)
FREE THROWS MADE	21	NORTHERN ILLINOIS (12/17/16)
	19	vs Youngstown State (11/20/16)
	19	at South Alabama (11/18/16)
FREE THROW ATTEMPTS	31	at South Alabama (11/18/16)
	30	NORTHERN ILLINOIS (12/17/16)
FREE THROW PERCENTAGE	.833 (15-18)	MARSHALL (12/31/16)
	.826 (19-23)	vs Youngstown State (11/20/16)
REBOUNDS	40	at Elon (11/30/16)
	40	at South Alabama (11/18/16)
ASSISTS	21	MARSHALL (12/31/16)
	20	at Stetson (11/14/16)
STEALS	13	at No. 20/23 South Carolina (12/04/16)
	9	GEORGIA SOUTHERN (12/15/16)
BLOCKED SHOTS	8	vs Youngstown State (11/20/16)
	7	MARSHALL (12/31/16)
TURNOVERS	15	MARSHALL (12/31/16)
	15	NORTH FLORIDA (12/21/16)
FOULS	23	at FGCU (12/11/16)
	22	FLORIDA MEMORIAL (11/11/16)



2016-2017 FIU Men's Basketball  
FIU High/Low Analysis (as of Jan 07, 2017)  
All games

FIU - GAME LOWS

POINTS	53	NORTHERN ILLINOIS (12/17/16)
	54	at No. 20/23 South Carolina (12/04/16)
	63	at FGCU (12/11/16)
	64	at South Alabama (11/18/16)
	64	at FAU (01/07/17)
FIELD GOALS MADE	19	at No. 20/23 South Carolina (12/04/16)
	19	NORTHERN ILLINOIS (12/17/16)
FIELD GOAL ATTEMPTS	46	at No. 20/23 South Carolina (12/04/16)
	50	FLORIDA MEMORIAL (11/11/16)
FIELD GOAL PERCENTAGE	.352 (19-54)	NORTHERN ILLINOIS (12/17/16)
	.368 (21-57)	at South Alabama (11/18/16)
3 PT FIELD GOALS MADE	2	at FGCU (12/11/16)
	2	at FAU (01/07/17)
3 PT FG ATTEMPTS	9	FLORIDA MEMORIAL (11/11/16)
	11	at FAU (01/07/17)
3 PT FG PERCENTAGE	.111 (2-18)	at FGCU (12/11/16)
	.182 (2-11)	at FAU (01/07/17)
FREE THROWS MADE	6	at Stetson (11/14/16)
	8	BINGHAMTON (11/27/16)
FREE THROW ATTEMPTS	11	BINGHAMTON (11/27/16)
	12	at Stetson (11/14/16)
	12	AVE MARIA (11/23/16)
FREE THROW PERCENTAGE	.500 (6-12)	at Stetson (11/14/16)
	.588 (10-17)	NORTH FLORIDA (12/21/16)
REBOUNDS	23	at FGCU (12/11/16)
	29	vs Jacksonville (11/19/16)
ASSISTS	5	at No. 20/23 South Carolina (12/04/16)
	5	at FAU (01/07/17)
STEALS	1	vs Youngstown State (11/20/16)
	3	at Elon (11/30/16)
BLOCKED SHOTS	0	at FAU (01/07/17)
	1	FLORIDA MEMORIAL (11/11/16)
	1	at Stetson (11/14/16)
	1	vs Jacksonville (11/19/16)
	1	AVE MARIA (11/23/16)
	1	at No. 20/23 South Carolina (12/04/16)
TURNOVERS	9	vs Youngstown State (11/20/16)
	9	at FGCU (12/11/16)
FOULS	11	AVE MARIA (11/23/16)
	12	BINGHAMTON (11/27/16)

2016-2017 FIU Men's Basketball  
FIU High/Low Analysis (as of Jan 07, 2017)  
All games

Opponent - GAME LOWS

POINTS	54	NORTH FLORIDA (12/21/16)
	57	FLORIDA MEMORIAL (11/11/16)
	57	BINGHAMTON (11/27/16)
	60	NORTHERN ILLINOIS (12/17/16)
	69	at South Alabama (11/18/16)
	69	WKU (01/02/17)
FIELD GOALS MADE	18	NORTHERN ILLINOIS (12/17/16)
	18	NORTH FLORIDA (12/21/16)
FIELD GOAL ATTEMPTS	45	WKU (01/02/17)
	46	NORTHERN ILLINOIS (12/17/16)
FIELD GOAL PERCENTAGE	.349 (22-63)	at South Alabama (11/18/16)
	.360 (18-50)	NORTH FLORIDA (12/21/16)
3 PT FIELD GOALS MADE	3	NORTHERN ILLINOIS (12/17/16)
	5	FLORIDA MEMORIAL (11/11/16)
3 PT FG ATTEMPTS	12	NORTHERN ILLINOIS (12/17/16)
	15	WKU (01/02/17)
3 PT FG PERCENTAGE	.208 (5-24)	FLORIDA MEMORIAL (11/11/16)
	.250 (3-12)	NORTHERN ILLINOIS (12/17/16)
FREE THROWS MADE	5	at Stetson (11/14/16)
	6	BINGHAMTON (11/27/16)
FREE THROW ATTEMPTS	8	at Stetson (11/14/16)
	10	BINGHAMTON (11/27/16)
FREE THROW PERCENTAGE	.522 (12-23)	WKU (01/02/17)
	.556 (10-18)	NORTH FLORIDA (12/21/16)
REBOUNDS	21	at Stetson (11/14/16)
	21	BINGHAMTON (11/27/16)
ASSISTS	7	BINGHAMTON (11/27/16)
	8	NORTHERN ILLINOIS (12/17/16)
STEALS	4	WKU (01/02/17)
	5	BINGHAMTON (11/27/16)
	5	at Elon (11/30/16)
	5	at FGCU (12/11/16)
	5	NORTH FLORIDA (12/21/16)
BLOCKED SHOTS	1	AVE MARIA (11/23/16)
	2	vs Jacksonville (11/19/16)
	2	BINGHAMTON (11/27/16)
	2	at FGCU (12/11/16)
TURNOVERS	8	vs Youngstown State (11/20/16)
	9	at Elon (11/30/16)
	9	at No. 20/23 South Carolina (12/04/16)
FOULS	12	NORTH FLORIDA (12/21/16)
	13	vs Youngstown State (11/20/16)

2016-2017 FIU Men's Basketball  
FIU Individual Game-by-Game (as of Jan 07, 2017)  
All games

#00 KESSENS, Michael

Opponent	Date	gs	min	Total		3-Pointers		Free throws		Rebounds				pf	a	t/o	blk	stl	pts	avg
				fg-fga	pct	3fg-fga	pct	ft-fga	pct	off	def	tot	avg							
FLORIDA MEMORIAL	11/11/16	*	27	2-3	.667	0-0	.000	2-5	.400	1	5	6	6.0	4	4	3	0	0	6	6.0
at Stetson	11/14/16	*	33	5-11	.455	0-1	.000	1-4	.250	4	9	13	9.5	1	0	5	0	2	11	8.5
at South Alabama	11/18/16	*	39	3-8	.375	0-0	.000	6-6	1.000	2	15	17	12.0	3	1	3	0	1	12	9.7
vs Jacksonville	11/19/16	*	30	7-10	.700	0-0	.000	5-6	.833	2	6	8	11.0	3	1	2	0	0	19	12.0
vs Youngstown State	11/20/16	*	30	8-9	.889	0-0	.000	5-6	.833	5	3	8	10.4	5	0	1	0	0	21	13.8
AVE MARIA	11/23/16	dnp		-	-	-	-	-	-	-	-	-	-	-	-	-	-	-	-	-
BINGHAMTON	11/27/16	*	29	7-7	1.000	1-1	1.000	3-4	.750	2	8	10	10.3	1	0	5	1	1	18	14.5
at Elon	11/30/16	*	40	8-12	.667	0-0	.000	1-1	1.000	5	18	23	12.1	3	0	3	1	0	17	14.9
at No. 20/23 South Carolin	12/04/16	*	26	4-8	.500	0-0	.000	4-6	.667	4	6	10	11.9	4	0	5	0	0	12	14.5
at FGCU	12/11/16	*	37	5-9	.556	0-1	.000	4-7	.571	4	3	7	11.3	4	3	1	1	0	14	14.4
GEORGIA SOUTHERN	12/15/16	*	31	6-10	.600	0-0	.000	0-2	.000	3	7	10	11.2	5	0	3	0	2	12	14.2
NORTHERN ILLINOIS	12/17/16	*	21	4-10	.400	0-1	.000	0-0	.000	1	4	5	10.6	5	1	3	2	0	8	13.6
NORTH FLORIDA	12/21/16	*	32	4-9	.444	0-1	.000	2-2	1.000	0	6	6	10.3	3	2	0	1	0	10	13.3
MARSHALL	12/31/16	*	30	6-13	.462	0-0	.000	2-2	1.000	3	6	9	10.2	4	3	3	1	1	14	13.4
WKU	01/02/17	*	30	7-11	.636	0-2	.000	3-6	.500	3	5	8	10.0	3	3	2	1	1	17	13.6
at FAU	01/07/17	*	37	8-17	.471	1-1	1.000	4-6	.667	4	7	11	10.1	3	0	4	0	0	21	14.1
Totals		15	472	84-147	.571	2-8	.250	42-63	.667	43	108	151	10.1	51	18	43	8	8	212	14.1

Games played: 15  
Minutes/game: 31.5  
Points/game: 14.1  
FG Pct: 57.1  
3FG Pct: 25.0  
FT Pct: 66.7

Rebounds/game: 10.1  
Assists/game: 1.2  
Turnovers/game: 2.9  
Assist/turnover ratio: 0.4  
Steals/game: 0.5  
Blocks/game: 0.5

#01 STEPHEN, Elmo

Opponent	Date	gs	min	Total		3-Pointers		Free throws		Rebounds				pf	a	t/o	blk	stl	pts	avg
				fg-fga	pct	3fg-fga	pct	ft-fga	pct	off	def	tot	avg							
FLORIDA MEMORIAL	11/11/16	*	4	0-0	.000	0-0	.000	3-3	1.000	0	0	0	0.0	0	0	0	0	0	3	3.0
at Stetson	11/14/16	dnp		-	-	-	-	-	-	-	-	-	-	-	-	-	-	-	-	-
at South Alabama	11/18/16		26	4-10	.400	1-5	.200	2-3	.667	0	0	0	0.0	1	0	3	0	0	11	7.0
vs Jacksonville	11/19/16		14	1-3	.333	0-1	.000	0-0	.000	0	1	1	0.3	1	0	1	0	0	2	5.3
vs Youngstown State	11/20/16		17	3-9	.333	1-5	.200	2-2	1.000	0	2	2	0.8	2	0	0	0	0	9	6.3
AVE MARIA	11/23/16		30	8-13	.615	4-9	.444	0-0	.000	3	4	7	2.0	0	2	1	0	2	20	9.0
BINGHAMTON	11/27/16		31	4-10	.400	2-4	.500	1-2	.500	0	7	7	2.8	0	5	0	0	1	11	9.3
at Elon	11/30/16		19	1-7	.143	1-6	.167	0-0	.000	0	2	2	2.7	2	1	2	0	0	3	8.4
at No. 20/23 South Carolin	12/04/16		23	0-4	.000	0-3	.000	0-0	.000	1	1	2	2.6	0	2	1	0	0	0	7.4
at FGCU	12/11/16	*	16	0-3	.000	0-3	.000	0-0	.000	0	1	1	2.4	2	0	0	0	1	0	6.6
GEORGIA SOUTHERN	12/15/16		7	1-3	.333	1-3	.333	0-0	.000	0	0	0	2.2	0	0	0	0	0	3	6.2
NORTHERN ILLINOIS	12/17/16		7	0-0	.000	0-0	.000	0-0	.000	0	0	0	2.0	0	0	0	0	0	0	5.6
NORTH FLORIDA	12/21/16		15	5-7	.714	2-4	.500	3-5	.600	0	3	3	2.1	1	1	0	0	0	15	6.4
MARSHALL	12/31/16		23	5-10	.500	5-7	.714	1-1	1.000	0	3	3	2.2	2	0	3	0	0	16	7.2
WKU	01/02/17		23	3-8	.375	2-5	.400	0-0	.000	0	0	0	2.0	1	1	0	0	0	8	7.2
at FAU	01/07/17	dnp		-	-	-	-	-	-	-	-	-	-	-	-	-	-	-	-	-
Totals		2	255	35-87	.402	19-55	.345	12-16	.750	4	24	28	2.0	12	12	11	0	4	101	7.2

Games played: 14  
Minutes/game: 18.2  
Points/game: 7.2  
FG Pct: 40.2  
3FG Pct: 34.5  
FT Pct: 75.0

Rebounds/game: 2.0  
Assists/game: 0.9  
Turnovers/game: 0.8  
Assist/turnover ratio: 1.1  
Steals/game: 0.3

2016-2017 FIU Men's Basketball  
FIU Individual Game-by-Game (as of Jan 07, 2017)  
All games

#02 MCGILL, Donte

Opponent	Date	gs	min	Total		3-Pointers		Free throws		Rebounds				pf	a	t/o	blk	stl	pts	avg	
				fg-fga	pct	3fg-fga	pct	ft-fa	pct	off	def	tot	avg								
FLORIDA MEMORIAL	11/11/16	*	32	11-21	.524	1-4	.250	2-3	.667	0	1	1	1.0	3	0	3	0	2	25	25.0	
at Stetson	11/14/16	*	30	6-12	.500	0-1	.000	0-0	.000	0	2	2	1.5	1	1	2	0	0	12	18.5	
at South Alabama	11/18/16	*	24	2-9	.222	0-1	.000	2-2	1.000	1	0	1	1.3	4	0	3	0	0	6	14.3	
vs Jacksonville	11/19/16	*	37	9-20	.450	2-6	.333	3-3	1.000	1	1	2	1.5	2	1	1	0	0	23	16.5	
vs Youngstown State	11/20/16	*	37	8-19	.421	2-5	.400	1-2	.500	2	3	5	2.2	4	3	1	1	1	19	17.0	
AVE MARIA	11/23/16	*	38	9-15	.600	3-4	.750	2-2	1.000	3	1	4	2.5	1	1	4	0	2	23	18.0	
BINGHAMTON	11/27/16	*	37	7-18	.389	1-5	.200	3-3	1.000	5	0	5	2.9	2	3	3	0	1	18	18.0	
at Elon	11/30/16	*	39	9-21	.429	1-3	.333	8-8	1.000	5	0	5	3.1	3	1	2	0	2	27	19.1	
at No. 20/23 South Carolin	12/04/16		dnp	-	-	-	-	-	-	-	-	-	-	-	-	-	-	-	-	-	
at FGCU	12/11/16	*	35	6-14	.429	1-2	.500	12-12	1.000	1	2	3	3.1	1	0	1	0	1	25	19.8	
GEORGIA SOUTHERN	12/15/16	*	34	7-17	.412	1-4	.250	6-7	.857	1	1	2	3.0	3	1	2	0	0	21	19.9	
NORTHERN ILLINOIS	12/17/16	*	30	6-15	.400	2-5	.400	6-7	.857	3	1	4	3.1	3	0	1	0	0	20	19.9	
NORTH FLORIDA	12/21/16	*	31	5-15	.333	2-4	.500	1-2	.500	2	4	6	3.3	3	3	2	1	1	13	19.3	
MARSHALL	12/31/16	*	33	6-16	.375	0-1	.000	4-4	1.000	2	4	6	3.5	3	2	3	0	0	16	19.1	
WKU	01/02/17	*	37	9-16	.563	1-3	.333	7-7	1.000	3	4	7	3.8	1	1	1	0	1	26	19.6	
at FAU	01/07/17	*	18	2-5	.400	0-1	.000	4-4	1.000	0	2	2	3.7	4	0	4	0	0	8	18.8	
Totals			15	492	102-233	.438	17-49	.347	61-66	.924	29	26	55	3.7	38	17	33	2	11	282	18.8

Games played: 15  
Minutes/game: 32.8  
Points/game: 18.8  
FG Pct: 43.8  
3FG Pct: 34.7  
FT Pct: 92.4

Rebounds/game: 3.7  
Assists/game: 1.1  
Turnovers/game: 2.2  
Assist/turnover ratio: 0.5  
Steals/game: 0.7  
Blocks/game: 0.1

#04 WILLIAMS, Kimar

Opponent	Date	gs	min	Total		3-Pointers		Free throws		Rebounds				pf	a	t/o	blk	stl	pts	avg	
				fg-fga	pct	3fg-fga	pct	ft-fa	pct	off	def	tot	avg								
FLORIDA MEMORIAL	11/11/16	*	23	4-8	.500	0-0	.000	2-4	.500	1	5	6	6.0	0	1	0	0	3	10	10.0	
at Stetson	11/14/16	*	20	1-4	.250	0-1	.000	0-0	.000	0	0	0	3.0	2	2	1	0	0	2	6.0	
at South Alabama	11/18/16	*	35	3-7	.429	1-3	.333	4-6	.667	1	3	4	3.3	3	2	2	0	1	11	7.7	
vs Jacksonville	11/19/16	*	31	4-8	.500	0-0	.000	2-2	1.000	1	1	2	3.0	3	3	1	0	1	10	8.3	
vs Youngstown State	11/20/16	*	23	1-4	.250	1-2	.500	0-1	.000	0	3	3	3.0	1	3	1	0	0	3	7.2	
AVE MARIA	11/23/16	*	22	1-4	.250	0-1	.000	2-2	1.000	0	0	0	2.5	1	5	2	0	0	4	6.7	
BINGHAMTON	11/27/16	*	15	1-3	.333	0-0	.000	0-0	.000	0	2	2	2.4	3	1	1	0	1	2	6.0	
at Elon	11/30/16	*	15	2-5	.400	0-1	.000	0-0	.000	0	0	0	2.1	1	0	0	0	0	4	5.8	
at No. 20/23 South Carolin	12/04/16	*	18	2-5	.400	0-1	.000	2-4	.500	0	2	2	2.1	3	0	5	0	1	6	5.8	
at FGCU	12/11/16		29	3-5	.600	0-0	.000	2-3	.667	0	4	4	2.3	1	4	2	0	4	8	6.0	
GEORGIA SOUTHERN	12/15/16		35	5-10	.500	1-2	.500	4-4	1.000	1	2	3	2.4	2	6	4	0	1	15	6.8	
NORTHERN ILLINOIS	12/17/16	*	31	0-6	.000	0-3	.000	0-0	.000	0	8	8	2.8	4	7	2	0	0	0	6.3	
NORTH FLORIDA	12/21/16	*	26	4-7	.571	1-1	1.000	0-0	.000	1	1	2	2.8	1	3	0	0	2	9	6.5	
MARSHALL	12/31/16	*	26	2-4	.500	0-0	.000	5-8	.625	0	1	1	2.6	2	4	1	0	1	9	6.6	
WKU	01/02/17	*	30	1-5	.200	0-2	.000	2-2	1.000	1	4	5	2.8	3	3	3	0	2	4	6.5	
at FAU	01/07/17	*	27	2-7	.286	0-0	.000	0-3	.000	0	1	1	2.7	2	1	0	0	1	4	6.3	
Totals			14	406	36-92	.391	4-17	.235	25-39	.641	6	37	43	2.7	32	45	25	0	18	101	6.3

Games played: 16  
Minutes/game: 25.4  
Points/game: 6.3  
FG Pct: 39.1  
3FG Pct: 23.5  
FT Pct: 64.1

Rebounds/game: 2.7  
Assists/game: 2.8  
Turnovers/game: 1.6  
Assist/turnover ratio: 1.8  
Steals/game: 1.1

2016-2017 FIU Men's Basketball  
FIU Individual Game-by-Game (as of Jan 07, 2017)  
All games

#05 LOCKETT, Eric

Opponent	Date	gs	min	Total		3-Pointers		Free throws		Rebounds				pf	a	t/o	blk	stl	pts	avg	
				fg-fga	pct	3fg-fga	pct	ft-fa	pct	off	def	tot	avg								
FLORIDA MEMORIAL	11/11/16		29	2-4	.500	1-1	1.000	0-0	.000	0	1	1	1.0	3	4	0	0	0	5	5.0	
at Stetson	11/14/16	*	31	5-8	.625	0-1	.000	2-3	.667	0	5	5	3.0	2	2	4	1	0	12	8.5	
at South Alabama	11/18/16		30	1-5	.200	0-0	.000	2-2	1.000	2	3	5	3.7	3	2	3	1	2	4	7.0	
vs Jacksonville	11/19/16		20	2-3	.667	0-0	.000	2-3	.667	0	1	1	3.0	2	3	1	0	0	6	6.8	
vs Youngstown State	11/20/16		15	1-2	.500	0-0	.000	0-0	.000	0	2	2	2.8	1	1	4	0	0	2	5.8	
AVE MARIA	11/23/16		23	4-6	.667	0-2	.000	0-1	.000	1	5	6	3.3	2	1	2	1	1	8	6.2	
BINGHAMTON	11/27/16		25	4-6	.667	1-1	1.000	0-0	.000	0	1	1	3.0	1	3	1	0	0	9	6.6	
at Elon	11/30/16		30	1-6	.167	0-2	.000	1-2	.500	0	4	4	3.1	3	5	0	0	0	3	6.1	
at No. 20/23 South Carolin	12/04/16		14	0-3	.000	0-0	.000	0-0	.000	0	0	0	2.8	2	1	2	0	0	0	5.4	
at FGCU	12/11/16	*	12	1-3	.333	0-1	.000	0-0	.000	0	1	1	2.6	1	0	0	0	0	2	5.1	
GEORGIA SOUTHERN	12/15/16	*	35	1-5	.200	1-2	.500	0-0	.000	1	6	7	3.0	4	2	1	1	0	3	4.9	
NORTHERN ILLINOIS	12/17/16	*	20	0-1	.000	0-1	.000	0-3	.000	0	1	1	2.8	2	1	2	1	1	0	4.5	
NORTH FLORIDA	12/21/16		16	1-1	1.000	0-0	.000	0-2	.000	2	2	4	2.9	2	2	1	0	0	2	4.3	
MARSHALL	12/31/16		22	2-5	.400	1-2	.500	1-2	.500	2	0	2	2.9	0	4	1	2	1	6	4.4	
WKU	01/02/17		10	0-2	.000	0-0	.000	0-0	.000	0	1	1	2.7	0	1	1	0	0	0	4.1	
at FAU	01/07/17		34	1-4	.250	0-2	.000	6-8	.750	0	2	2	2.7	2	1	0	0	2	8	4.4	
Totals			4	366	26-64	.406	4-15	.267	14-26	.538	8	35	43	2.7	30	33	23	7	7	70	4.4

Games played: 16  
Minutes/game: 22.9  
Points/game: 4.4  
FG Pct: 40.6  
3FG Pct: 26.7  
FT Pct: 53.8

Rebounds/game: 2.7  
Assists/game: 2.1  
Turnovers/game: 1.4  
Assist/turnover ratio: 1.4  
Steals/game: 0.4  
Blocks/game: 0.4

#10 HUSSEIN, Hassan

Opponent	Date	gs	min	Total		3-Pointers		Free throws		Rebounds				pf	a	t/o	blk	stl	pts	avg	
				fg-fga	pct	3fg-fga	pct	ft-fa	pct	off	def	tot	avg								
FLORIDA MEMORIAL	11/11/16		6	0-0	.000	0-0	.000	0-1	.000	0	1	1	1.0	1	0	0	0	0	0.0		
at Stetson	11/14/16		dnp	-	-	-	-	-	-	-	-	-	-	-	-	-	-	-	-		
at South Alabama	11/18/16		dnp	-	-	-	-	-	-	-	-	-	-	-	-	-	-	-	-		
vs Jacksonville	11/19/16		dnp	-	-	-	-	-	-	-	-	-	-	-	-	-	-	-	-		
vs Youngstown State	11/20/16		dnp	-	-	-	-	-	-	-	-	-	-	-	-	-	-	-	-		
AVE MARIA	11/23/16		3	0-0	.000	0-0	.000	0-0	.000	0	0	0	0.5	0	0	0	0	0	0.0		
BINGHAMTON	11/27/16		dnp	-	-	-	-	-	-	-	-	-	-	-	-	-	-	-	-		
at Elon	11/30/16		dnp	-	-	-	-	-	-	-	-	-	-	-	-	-	-	-	-		
at No. 20/23 South Carolin	12/04/16		dnp	-	-	-	-	-	-	-	-	-	-	-	-	-	-	-	-		
at FGCU	12/11/16		3	0-0	.000	0-0	.000	0-0	.000	0	0	0	0.3	0	0	0	0	0	0.0		
GEORGIA SOUTHERN	12/15/16		dnp	-	-	-	-	-	-	-	-	-	-	-	-	-	-	-	-		
NORTHERN ILLINOIS	12/17/16		15	3-4	.750	0-1	.000	0-2	.000	1	2	3	1.0	3	0	1	0	1	6	1.5	
NORTH FLORIDA	12/21/16		8	2-5	.400	0-1	.000	0-0	.000	1	1	2	1.2	2	0	1	1	1	4	2.0	
MARSHALL	12/31/16		10	0-0	.000	0-0	.000	0-0	.000	1	1	2	1.3	3	0	1	0	1	0	1.7	
WKU	01/02/17		8	2-3	.667	0-0	.000	0-0	.000	0	1	1	1.3	1	0	0	0	0	4	2.0	
at FAU	01/07/17		1	0-0	.000	0-0	.000	0-0	.000	0	0	0	1.1	1	0	0	0	0	0	1.8	
Totals			0	54	7-12	.583	0-2	.000	0-3	.000	3	6	9	1.1	11	0	3	1	3	14	1.8

Games played: 8  
Minutes/game: 6.8  
Points/game: 1.8  
FG Pct: 58.3  
3FG Pct: 0.0  
FT Pct: 0.0

Rebounds/game: 1.1  
Turnovers/game: 0.4  
Steals/game: 0.4  
Blocks/game: 0.1



2016-2017 FIU Men's Basketball  
FIU Individual Game-by-Game (as of Jan 07, 2017)  
All games

#11 BOSWELL, Anthony

Opponent	Date	gs	min	Total		3-Pointers		Free throws		Rebounds				pf	a	t/o	blk	stl	pts	avg	
				fg-fga	pct	3fg-fga	pct	ft-fa	pct	off	def	tot	avg								
FLORIDA MEMORIAL	11/11/16		15	1-2	.500	0-0	.000	0-0	.000	1	1	2	2.0	2	0	1	0	0	2	2.0	
at Stetson	11/14/16		9	0-0	.000	0-0	.000	0-1	.000	0	0	0	1.0	1	0	2	0	0	0	1.0	
at South Alabama	11/18/16		7	0-0	.000	0-0	.000	0-0	.000	0	0	0	0.7	4	1	1	0	0	0	0.7	
vs Jacksonville	11/19/16		21	1-2	.500	1-2	.500	0-0	.000	2	0	2	1.0	2	0	2	0	2	3	1.3	
vs Youngstown State	11/20/16		21	3-8	.375	1-2	.500	0-0	.000	0	2	2	1.2	2	0	0	1	0	7	2.4	
AVE MARIA	11/23/16	*	24	4-6	.667	2-3	.667	0-0	.000	1	3	4	1.7	0	0	1	0	1	10	3.7	
BINGHAMTON	11/27/16	*	13	0-1	.000	0-1	.000	0-0	.000	0	0	0	1.4	1	0	0	0	1	0	3.1	
at Elon	11/30/16	*	15	0-4	.000	0-3	.000	0-0	.000	0	0	0	1.3	1	0	0	0	0	0	2.8	
at No. 20/23 South Carolin	12/04/16	*	31	3-6	.500	2-4	.500	2-2	1.000	0	4	4	1.6	0	0	0	0	0	10	3.6	
at FGCU	12/11/16		dnp	-	-	-	-	-	-	-	-	-	-	-	-	-	-	-	-	-	
GEORGIA SOUTHERN	12/15/16		dnp	-	-	-	-	-	-	-	-	-	-	-	-	-	-	-	-	-	
NORTHERN ILLINOIS	12/17/16		24	2-4	.500	1-2	.500	4-4	1.000	0	0	0	1.4	1	2	0	0	2	9	4.1	
NORTH FLORIDA	12/21/16	*	18	0-1	.000	0-0	.000	0-0	.000	0	2	2	1.5	2	1	2	0	0	0	3.7	
MARSHALL	12/31/16	*	14	0-0	.000	0-0	.000	0-0	.000	0	1	1	1.4	2	0	2	0	0	0	3.4	
WKU	01/02/17	*	11	1-4	.250	0-2	.000	0-0	.000	1	0	1	1.4	1	1	0	0	0	2	3.3	
at FAU	01/07/17	*	13	0-1	.000	0-1	.000	0-0	.000	0	1	1	1.4	1	0	1	0	1	0	3.1	
Totals			8	236	15-39	.385	7-20	.350	6-7	.857	5	14	19	1.4	20	5	12	1	7	43	3.1

Games played: 14  
Minutes/game: 16.9  
Points/game: 3.1  
FG Pct: 38.5  
3FG Pct: 35.0  
FT Pct: 85.7

Rebounds/game: 1.4  
Assists/game: 0.4  
Turnovers/game: 0.9  
Assist/turnover ratio: 0.4  
Steals/game: 0.5  
Blocks/game: 0.1

#12 NOTTAGE, Eric

Opponent	Date	gs	min	Total		3-Pointers		Free throws		Rebounds				pf	a	t/o	blk	stl	pts	avg
				fg-fga	pct	3fg-fga	pct	ft-fa	pct	off	def	tot	avg							
FLORIDA MEMORIAL	11/11/16		17	3-5	.600	1-2	.500	1-2	.500	2	5	7	7.0	1	4	3	0	1	8	8.0
at Stetson	11/14/16		25	7-10	.700	3-4	.750	3-4	.750	2	3	5	6.0	3	4	3	0	1	20	14.0
at South Alabama	11/18/16	*	41	7-13	.538	2-6	.333	2-3	.667	2	6	8	6.7	5	1	2	0	0	18	15.3
vs Jacksonville	11/19/16	*	24	2-6	.333	0-3	.000	0-0	.000	0	0	0	5.0	1	1	1	0	1	4	12.5
vs Youngstown State	11/20/16	*	31	2-9	.222	0-4	.000	0-0	.000	2	6	8	5.6	4	5	2	1	0	4	10.8
AVE MARIA	11/23/16		23	2-4	.500	0-1	.000	4-6	.667	1	6	7	5.8	4	4	6	0	1	8	10.3
BINGHAMTON	11/27/16		26	4-5	.800	3-4	.750	1-2	.500	1	2	3	5.4	0	0	2	0	1	12	10.6
at Elon	11/30/16		33	5-11	.455	2-6	.333	4-5	.800	2	7	9	5.9	5	1	1	0	0	16	11.3
at No. 20/23 South Carolin	12/04/16	*	27	7-11	.636	3-4	.750	3-4	.750	0	6	6	5.9	4	2	5	0	2	20	12.2
at FGCU	12/11/16	*	28	2-7	.286	0-3	.000	0-0	.000	0	0	0	5.3	1	0	3	0	1	4	11.4
GEORGIA SOUTHERN	12/15/16	*	23	2-5	.400	0-2	.000	0-1	.000	0	2	2	5.0	4	1	3	0	1	4	10.7
NORTHERN ILLINOIS	12/17/16		19	3-9	.333	2-5	.400	0-0	.000	0	2	2	4.8	2	0	0	0	0	8	10.5
NORTH FLORIDA	12/21/16		21	5-10	.500	1-4	.250	0-0	.000	2	4	6	4.8	1	3	2	0	2	11	10.5
MARSHALL	12/31/16		14	3-7	.429	0-1	.000	0-0	.000	0	0	0	4.5	4	1	2	0	2	6	10.2
WKU	01/02/17		28	1-4	.250	1-3	.333	0-0	.000	0	2	2	4.3	3	3	2	0	2	3	9.7
at FAU	01/07/17		28	4-8	.500	0-1	.000	3-3	1.000	2	5	7	4.5	3	3	4	0	0	11	9.8
Totals		6	408	59-124	.476	18-53	.340	21-30	.700	16	56	72	4.5	45	33	41	1	15	157	9.8

Games played: 16  
Minutes/game: 25.5  
Points/game: 9.8  
FG Pct: 47.6  
3FG Pct: 34.0  
FT Pct: 70.0

Rebounds/game: 4.5  
Assists/game: 2.1  
Turnovers/game: 2.6  
Assist/turnover ratio: 0.8  
Steals/game: 0.9  
Blocks/game: 0.1

2016-2017 FIU Men's Basketball  
FIU Individual Game-by-Game (as of Jan 07, 2017)  
All games

#20 BIVENS, Richard

Opponent	Date	gs	min	Total		3-Pointers		Free throws		Rebounds				pf	a	t/o	blk	stl	pts	avg
				fg-fga	pct	3fg-fga	pct	ft-fa	pct	off	def	tot	avg							
FLORIDA MEMORIAL	11/11/16		16	2-3	.667	0-1	.000	0-0	.000	1	4	5	5.0	2	0	1	0	0	4	4.0
at Stetson	11/14/16		18	2-2	1.000	1-1	1.000	0-0	.000	1	1	2	3.5	1	0	0	0	0	5	4.5
at South Alabama	11/18/16	*	18	1-3	.333	0-1	.000	0-0	.000	1	2	3	3.3	4	0	2	2	0	2	3.7
vs Jacksonville	11/19/16	*	24	1-3	.333	0-0	.000	0-0	.000	1	6	7	4.3	2	0	1	0	0	2	3.3
vs Youngstown State	11/20/16	*	13	2-5	.400	1-1	1.000	1-2	.500	1	0	1	3.6	1	0	0	0	0	6	3.8
AVE MARIA	11/23/16	*	22	5-6	.833	2-2	1.000	1-1	1.000	2	3	5	3.8	2	0	1	0	1	13	5.3
BINGHAMTON	11/27/16	*	11	0-1	.000	0-0	.000	0-0	.000	1	2	3	3.7	3	0	0	0	0	0	4.6
at Elon	11/30/16	*	7	0-1	.000	0-1	.000	0-0	.000	0	1	1	3.4	0	0	1	0	0	0	4.0
at No. 20/23 South Carolin	12/04/16		3	0-0	.000	0-0	.000	0-0	.000	0	0	0	3.0	0	0	1	0	0	0	3.6
at FGCU	12/11/16		6	0-0	.000	0-0	.000	0-0	.000	0	0	0	2.7	0	0	0	0	0	0	3.2
GEORGIA SOUTHERN	12/15/16		dnp	-	-	-	-	-	-	-	-	-	-	-	-	-	-	-	-	-
NORTHERN ILLINOIS	12/17/16		dnp	-	-	-	-	-	-	-	-	-	-	-	-	-	-	-	-	-
NORTH FLORIDA	12/21/16		dnp	-	-	-	-	-	-	-	-	-	-	-	-	-	-	-	-	-
MARSHALL	12/31/16		dnp	-	-	-	-	-	-	-	-	-	-	-	-	-	-	-	-	-
WKU	01/02/17		dnp	-	-	-	-	-	-	-	-	-	-	-	-	-	-	-	-	-
at FAU	01/07/17		dnp	-	-	-	-	-	-	-	-	-	-	-	-	-	-	-	-	-
Totals		6	138	13-24	.542	4-7	.571	2-3	.667	8	19	27	2.7	15	0	7	2	1	32	3.2

Games played: 10  
Minutes/game: 13.8  
Points/game: 3.2  
FG Pct: 54.2  
3FG Pct: 57.1  
FT Pct: 66.7

Rebounds/game: 2.7  
Turnovers/game: 0.7  
Steals/game: 0.1  
Blocks/game: 0.2

#23 WHITAKER, Ronald

Opponent	Date	gs	min	Total		3-Pointers		Free throws		Rebounds				pf	a	t/o	blk	stl	pts	avg
				fg-fga	pct	3fg-fga	pct	ft-fa	pct	off	def	tot	avg							
FLORIDA MEMORIAL	11/11/16		5	0-2	.000	0-1	.000	5-6	.833	0	2	2	2.0	3	0	0	0	0	5	5.0
at Stetson	11/14/16		10	1-3	.333	1-2	.500	0-0	.000	0	1	1	1.5	0	0	0	0	0	3	4.0
vs Jacksonville	11/19/16		7	0-2	.000	0-2	.000	0-0	.000	0	0	0	1.0	0	0	0	0	0	0	2.7
vs Youngstown State	11/20/16		dnp	-	-	-	-	-	-	-	-	-	-	-	-	-	-	-	-	-
AVE MARIA	11/23/16		2	0-1	.000	0-0	.000	0-0	.000	0	0	0	0.8	0	0	0	0	0	0	2.0
BINGHAMTON	11/27/16		dnp	-	-	-	-	-	-	-	-	-	-	-	-	-	-	-	-	-
at Elon	11/30/16		dnp	-	-	-	-	-	-	-	-	-	-	-	-	-	-	-	-	-
at No. 20/23 South Carolin	12/04/16		9	1-3	.333	0-1	.000	0-0	.000	0	0	0	0.6	3	0	1	0	1	2	2.0
at FGCU	12/11/16		14	1-4	.250	0-2	.000	3-4	.750	2	0	2	0.8	5	0	1	0	1	5	2.5
GEORGIA SOUTHERN	12/15/16		dnp	-	-	-	-	-	-	-	-	-	-	-	-	-	-	-	-	-
NORTHERN ILLINOIS	12/17/16		4	0-1	.000	0-1	.000	0-0	.000	0	0	0	0.7	0	0	0	0	0	0	2.1
NORTH FLORIDA	12/21/16		dnp	-	-	-	-	-	-	-	-	-	-	-	-	-	-	-	-	-
MARSHALL	12/31/16		8	0-1	.000	0-0	.000	1-2	.500	1	1	2	0.9	0	0	0	0	0	1	2.0
WKU	01/02/17		dnp	-	-	-	-	-	-	-	-	-	-	-	-	-	-	-	-	-
at FAU	01/07/17		17	2-5	.400	0-1	.000	0-0	.000	3	2	5	1.3	1	0	1	0	0	4	2.2
Totals		0	76	5-22	.227	1-10	.100	9-12	.750	6	6	12	1.3	12	0	3	0	2	20	2.2

Games played: 9  
Minutes/game: 8.4  
Points/game: 2.2  
FG Pct: 22.7  
3FG Pct: 10.0  
FT Pct: 75.0

Rebounds/game: 1.3  
Turnovers/game: 0.3  
Steals/game: 0.2

2016-2017 FIU Men's Basketball  
FIU Individual Game-by-Game (as of Jan 07, 2017)  
All games

#24 SMITH, Cameron

Opponent	Date	gs	min	Total		3-Pointers		Free throws		Rebounds				pf	a	t/o	blk	stl	pts	avg	
				fg-fga	pct	3fg-fga	pct	ft-fa	pct	off	def	tot	avg								
FLORIDA MEMORIAL	11/11/16	*	20	2-2	1.000	0-0	.000	4-5	.800	2	3	5	5.0	0	0	3	1	0	8	8.0	
at Stetson	11/14/16	*	18	1-2	.500	0-0	.000	0-0	.000	1	2	3	4.0	3	0	1	0	1	2	5.0	
at South Alabama	11/18/16		5	0-2	.000	0-0	.000	0-0	.000	0	3	3	3.7	0	0	0	0	0	0	3.3	
vs Jacksonville	11/19/16		11	1-1	1.000	0-0	.000	0-0	.000	0	1	1	3.0	1	0	0	1	0	2	3.0	
vs Youngstown State	11/20/16		10	1-1	1.000	0-0	.000	0-0	.000	0	1	1	2.6	0	0	0	1	0	2	2.8	
AVE MARIA	11/23/16	*	7	0-2	.000	0-0	.000	0-0	.000	1	2	3	2.7	1	0	0	0	0	0	2.3	
BINGHAMTON	11/27/16		10	2-2	1.000	0-0	.000	0-0	.000	1	1	2	2.6	1	1	0	2	2	4	2.6	
at Elon	11/30/16		5	0-0	.000	0-0	.000	0-0	.000	1	0	1	2.4	0	0	0	1	0	0	2.3	
at No. 20/23 South Carolin	12/04/16	*	28	2-3	.667	0-0	.000	0-0	.000	2	6	8	3.0	2	0	1	1	1	4	2.4	
at FGCU	12/11/16		dnp	-	-	-	-	-	-	-	-	-	-	-	-	-	-	-	-	-	
GEORGIA SOUTHERN	12/15/16	*	17	2-4	.500	0-0	.000	0-0	.000	0	4	4	3.1	1	0	0	2	0	4	2.6	
NORTHERN ILLINOIS	12/17/16	*	15	1-2	.500	0-0	.000	0-0	.000	0	3	3	3.1	2	0	3	1	0	2	2.5	
NORTH FLORIDA	12/21/16	*	21	1-2	.500	0-0	.000	4-6	.667	2	4	6	3.3	3	1	2	1	0	6	2.8	
MARSHALL	12/31/16	*	7	0-0	.000	0-0	.000	0-0	.000	0	0	0	3.1	0	0	0	1	0	0	2.6	
WKU	01/02/17	*	18	0-0	.000	0-0	.000	2-2	1.000	2	1	3	3.1	4	0	1	2	0	2	2.6	
at FAU	01/07/17	*	8	0-0	.000	0-0	.000	2-2	1.000	1	0	1	2.9	3	0	1	0	1	2	2.5	
Totals			10	200	13-23	.565	0-0	.000	12-15	.800	13	31	44	2.9	21	2	12	14	5	38	2.5

Games played: 15  
Minutes/game: 13.3  
Points/game: 2.5  
FG Pct: 56.5  
FT Pct: 80.0

Rebounds/game: 2.9  
Assists/game: 0.1  
Turnovers/game: 0.8  
Assist/turnover ratio: 0.2  
Steals/game: 0.3  
Blocks/game: 0.9

#31 DOUGLAS, Michael

Opponent	Date	gs	min	Total		3-Pointers		Free throws		Rebounds				pf	a	t/o	blk	stl	pts	avg	
				fg-fga	pct	3fg-fga	pct	ft-fa	pct	off	def	tot	avg								
FLORIDA MEMORIAL	11/11/16		6	0-0	.000	0-0	.000	0-0	.000	0	0	0	0.0	0	0	0	0	0	0.0		
at Stetson	11/14/16		6	0-2	.000	0-1	.000	0-0	.000	0	0	0	0.0	0	0	0	0	0	0.0		
at South Alabama	11/18/16		dnp	-	-	-	-	-	-	-	-	-	-	-	-	-	-	-	-		
vs Jacksonville	11/19/16		6	2-3	.667	0-1	.000	0-0	.000	0	1	1	0.3	1	0	1	0	0	4	1.3	
vs Youngstown State	11/20/16		3	0-0	.000	0-0	.000	0-0	.000	0	0	0	0.3	1	0	0	0	0	0	1.0	
AVE MARIA	11/23/16		6	1-1	1.000	1-1	1.000	0-0	.000	0	0	0	0.2	0	0	0	0	1	3	1.4	
BINGHAMTON	11/27/16		3	0-1	.000	0-1	.000	0-0	.000	0	1	1	0.3	0	1	0	0	0	0	1.2	
at Elon	11/30/16		22	3-8	.375	3-7	.429	2-2	1.000	0	1	1	0.4	3	0	1	0	1	11	2.6	
at No. 20/23 South Carolin	12/04/16		21	0-3	.000	0-2	.000	0-0	.000	0	1	1	0.5	0	0	1	0	2	0	2.3	
at FGCU	12/11/16		20	2-7	.286	1-6	.167	0-0	.000	0	0	0	0.4	0	0	1	1	0	5	2.6	
GEORGIA SOUTHERN	12/15/16		18	2-3	.667	2-3	.667	0-0	.000	0	3	3	0.7	2	0	0	0	0	6	2.9	
NORTHERN ILLINOIS	12/17/16		14	0-2	.000	0-2	.000	0-0	.000	1	2	3	0.9	2	1	0	0	0	0	2.6	
NORTH FLORIDA	12/21/16		12	3-3	1.000	2-2	1.000	0-0	.000	0	2	2	1.0	2	1	1	0	0	8	3.1	
MARSHALL	12/31/16		13	1-4	.250	0-3	.000	0-0	.000	1	0	1	1.0	0	1	1	0	2	2	3.0	
WKU	01/02/17		5	0-1	.000	0-0	.000	0-0	.000	0	0	0	0.9	0	0	1	0	0	0	2.8	
at FAU	01/07/17		17	2-6	.333	1-4	.250	1-1	1.000	1	3	4	1.1	1	0	1	0	1	6	3.0	
Totals			0	172	16-44	.364	10-33	.303	3-3	1.000	3	14	17	1.1	12	4	8	1	7	45	3.0

Games played: 15  
Minutes/game: 11.5  
Points/game: 3.0  
FG Pct: 36.4  
3FG Pct: 30.3  
FT Pct: 100.0

Rebounds/game: 1.1  
Assists/game: 0.3  
Turnovers/game: 0.5  
Assist/turnover ratio: 0.5  
Steals/game: 0.5  
Blocks/game: 0.1

2016-2017 FIU Men's Basketball  
FIU Individual Game-by-Game (as of Jan 07, 2017)  
All games

# 34 OSAGHAE, Osasumwen

Opponent	Date	gs	min	Total		3-Pointers		Free throws		Rebounds				pf	a	t/o	blk	stl	pts	avg
				fg-fga	pct	3fg-fga	pct	ft-fa	pct	off	def	tot	avg							
FLORIDA MEMORIAL	11/11/16		dnp	-	-	-	-	-	-	-	-	-	-	-	-	-	-	-	-	-
at Stetson	11/14/16		dnp	-	-	-	-	-	-	-	-	-	-	-	-	-	-	-	-	-
at South Alabama	11/18/16		dnp	-	-	-	-	-	-	-	-	-	-	-	-	-	-	-	-	-
vs Jacksonville	11/19/16		dnp	-	-	-	-	-	-	-	-	-	-	-	-	-	-	-	-	-
vs Youngstown State	11/20/16		dnp	-	-	-	-	-	-	-	-	-	-	-	-	-	-	-	-	-
AVE MARIA	11/23/16		dnp	-	-	-	-	-	-	-	-	-	-	-	-	-	-	-	-	-
BINGHAMTON	11/27/16		dnp	-	-	-	-	-	-	-	-	-	-	-	-	-	-	-	-	-
at Elon	11/30/16		dnp	-	-	-	-	-	-	-	-	-	-	-	-	-	-	-	-	-
at No. 20/23 South Carolin	12/04/16		dnp	-	-	-	-	-	-	-	-	-	-	-	-	-	-	-	-	-
at FGCU	12/11/16		dnp	-	-	-	-	-	-	-	-	-	-	-	-	-	-	-	-	-
GEORGIA SOUTHERN	12/15/16		dnp	-	-	-	-	-	-	-	-	-	-	-	-	-	-	-	-	-
NORTHERN ILLINOIS	12/17/16		dnp	-	-	-	-	-	-	-	-	-	-	-	-	-	-	-	-	-
NORTH FLORIDA	12/21/16		0	0-0	.000	0-0	.000	0-0	.000	0	0	0	0.0	0	0	0	0	0	0	0.0
MARSHALL	12/31/16		dnp	-	-	-	-	-	-	-	-	-	-	-	-	-	-	-	-	-
WKU	01/02/17		dnp	-	-	-	-	-	-	-	-	-	-	-	-	-	-	-	-	-
at FAU	01/07/17		dnp	-	-	-	-	-	-	-	-	-	-	-	-	-	-	-	-	-
Totals		0	0	0-0	.000	0-0	.000	0-0	.000	0	0	0	0.0	0	0	0	0	0	0	0.0

Games played: 1

#TM TEAM

Opponent	Date	gs	min	Total		3-Pointers		Free throws		Rebounds				pf	a	t/o	blk	stl	pts	avg
				fg-fga	pct	3fg-fga	pct	ft-fa	pct	off	def	tot	avg							
FLORIDA MEMORIAL	11/11/16		0	0-0	.000	0-0	.000	0-0	.000	5	3	8	8.0	0	0	2	0	0	0	0.0
at Stetson	11/14/16		0	0-0	.000	0-0	.000	0-0	.000	0	1	1	4.5	0	0	0	0	0	0	0.0
at South Alabama	11/18/16		0	0-0	.000	0-0	.000	0-0	.000	2	0	2	3.7	0	0	0	0	0	0	0.0
vs Jacksonville	11/19/16		0	0-0	.000	0-0	.000	0-0	.000	2	2	4	3.8	0	0	1	0	0	0	0.0
vs Youngstown State	11/20/16		0	0-0	.000	0-0	.000	0-0	.000	4	2	6	4.2	0	0	0	0	0	0	0.0
AVE MARIA	11/23/16		0	0-0	.000	0-0	.000	0-0	.000	1	1	2	3.8	0	0	1	0	0	0	0.0
BINGHAMTON	11/27/16		0	0-0	.000	0-0	.000	0-0	.000	0	1	1	3.4	0	0	1	0	0	0	0.0
at Elon	11/30/16		0	0-0	.000	0-0	.000	0-0	.000	2	3	5	3.6	0	0	0	0	0	0	0.0
at No. 20/23 South Carolin	12/04/16		0	0-0	.000	0-0	.000	0-0	.000	0	2	2	3.4	0	0	1	0	0	0	0.0
at FGCU	12/11/16		0	0-0	.000	0-0	.000	0-0	.000	2	3	5	3.6	0	0	0	0	0	0	0.0
GEORGIA SOUTHERN	12/15/16		0	0-0	.000	0-0	.000	0-0	.000	2	2	4	3.6	0	0	0	0	0	0	0.0
NORTHERN ILLINOIS	12/17/16		0	0-0	.000	0-0	.000	0-0	.000	3	4	7	3.9	0	0	0	0	0	0	0.0
NORTH FLORIDA	12/21/16		0	0-0	.000	0-0	.000	0-0	.000	5	0	5	4.0	0	0	2	0	0	0	0.0
MARSHALL	12/31/16		0	0-0	.000	0-0	.000	0-0	.000	2	2	4	4.0	0	0	0	0	0	0	0.0
WKU	01/02/17		0	0-0	.000	0-0	.000	0-0	.000	1	1	2	3.9	0	0	0	0	0	0	0.0
at FAU	01/07/17		0	0-0	.000	0-0	.000	0-0	.000	2	2	4	3.9	0	0	0	0	0	0	0.0
Totals		0	0	0-0	.000	0-0	.000	0-0	.000	33	29	62	3.9	0	0	8	0	0	0	0.0

Games played: 16

Rebounds/game: 3.9

Turnovers/game: 0.5