



2015-16 @FIUHOOPS GAME NOTES

FIUSports.com



/FIUMensBball



@FIUHoops



fiuathletics

MBB CONTACT: Michael Hogan, Director of Sports Information • Office: (305) 348-1496 • Cell: (813) 469-0616 • Twitter: @mihogan

CONFERENCE USA TOURNAMENT

March 8-12, 2016 • Legacy Arena • Birmingham, Ala.

2015-16 SCHEDULE

Date	Opponent (TV)	Time/Result
N13	Trinity Baptist (C-USA-DN)	W, 71-39
N16	Florida Memorial (C-USA-DN)	W, 67-51

JMU MEN AGAINST BREAST CANCER CLASSIC HARRISONBURG, VA.

N20	at JMU	L, 64-61
N21	vs. UT Martin	W, 69-62
N22	vs. Oral Roberts	L, 76-70 (ot)

N25	LIU Brooklyn (ASN)	W, 80-72
N30	Stetson (C-USA DN)	L, 81-75

D4	Elon (C-USA DN)	L, 77-71
D6	Florida Gulf Coast (ASN)	L, 84-76 (ot)
D14	at North Florida (ESPN3)	L, 94-72
D19	at Northern Illinois	L, 78-75 (2ot)
D22	at Binghamton	W, 66-49
D29	Florida A&M	W, 64-45

J3	Florida Atlantic* (FSN)	W, 76-59
J7	at WKU* (FCS)	W, 75-72
J9	at Marshall* (C-USA DN)	L, 99-81
J14	Louisiana Tech* (C-USA DN)	W, 88-74
J16	Southern Miss* (C-USA DN)	L, 66-60
J21	at UTSA* (C-USA DN)	W, 72-56
J23	at UTEP* (C-USA DN)	W, 79-69
J28	Charlotte* (ASN)	L, 72-69
J30	Old Dominion* (C-USA DN)	L, 64-60

F4	at UAB* (ASN)	L, 74-69
F6	at Middle Tennessee* (C-USA DN)	L, 67-66
F11	UTEP* (C-USA DN)	L, 84-74
F13	UTSA* (C-USA DN)	W, 79-65
F18	at North Texas* (C-USA DN)	L, 77-75
F20	at Rice* (ASN)	L, 86-70
F27	at Florida Atlantic* (ASN)	W, 71-63

M3	UAB* (C-USA DN)	L, 77-60
M5	Middle Tennessee* (ASN)	L, 61-58

CONFERENCE USA TOURNAMENT BIRMINGHAM, ALA.

M8	C-USA First Round	TBD
M9	C-USA Second Round	TBD
M10	C-USA Quarterfinals	TBD
M11	C-USA Semifinals	TBD
M12	C-USA Championship	TBD

* Conference USA Game

\$ Conference USA Tournament, Birmingham, Ala.

C-USA DN - Conference USA Digital Network;

ASN - American Sports Network; FSN - Fox Sports Net;

FCS - Fox College Sports

FIU PANTHERS



Record 13-18, 7-11 C-USA
Last Game L, 61-58 vs. Middle Tennessee
March 5, 2016

Head Coach Anthony Evans
Alma Mater St. Thomas Aquinas, 1994
Career Record 143-145/ninth season
Record at FIU 44-51/third season

Top Players

Daviyon Draper (15.8 ppg, 7.1 rpg)
Donte McGill (15.8 ppg, 4.5 rpg)

UTEP MINERS



Record 18-13, 10-8 C-USA
Last Game W, 81-74 vs. UTSA
March 5, 2016

Head Coach Tim Floyd

MARSHALL THUNDERING HERD



Record 16-15, 12-6 C-USA
Last Game W, 108-106 (ot) vs. Southern Miss
March 5, 2016

Head Coach Dan D'Antoni

GAMEDAY INFORMATION

TV/Video American Sports Network/
Americansportsnet.com
TBA (Play-by-play)
TBA (Color commentary)

Radio/Audio None

Live Stats TBA

Twitter @FIUHoops

Tickets 305-FIU-GAME (348-4263)



QUICK HITS

■ The FIU men's basketball team begins play in the 2016 Conference USA Tournament when it faces UTEP in the second round on Wednesday, March 9 at 9:30 p.m. (ET) ... The Panthers earned the No. 11 seed while the Miners are the No. 6 seed.

■ FIU is 17-20 all-time in postseason conference tournaments, and 0-2 as a No. 11 seed.

■ The Panthers closed out the regular season with a heartbreaking 61-58 loss to Middle Tennessee on March 5 ... The loss was FIU's fourth in its last five games, and ninth in its last 11.

■ Elmo Stephen led FIU in scoring with 14 points while Daviyon Draper added 13 points in the loss ... Donte McGill and Adrian Diaz chipped in with 11 and 10 points, respectively.

■ McGill and Draper are tied for the team lead in the scoring column, through the end of the regular season, netting 15.8 points-per-game each, while Diaz is right behind averaging 15.3 points-per-contest ... Diaz also leads the team in rebounding, grabbing 7.7-per-game, and Draper is second pulling in 7.1 rebounds-per-outing.

■ During FIU's recent nine losses in 11 games skid, FIU has dropped six of the nine by no more than five points.

FIU PROBABLE STARTERS



G • 2 • Jr.	G • 4 • Fr.	G • 1 • Jr.	F • 20 • Sr.	F • 32 • Sr.
DONTE MCGILL	KIMAR WILLIAMS	JASON BOSWELL	ADRIAN DIAZ	DAVIYON DRAPER
Points/Gm 15.8	Points/Gm 3.9	Points/Gm 5.1	Points/Gm 15.3	Points/Gm 15.8
Rebounds/Gm 4.5	Rebounds/Gm 3.0	Rebounds/Gm 2.3	Rebounds/Gm 7.7	Rebounds/Gm 7.1
Assists/Gm 1.2	Assists/Gm 2.5	Assists/Gm 1.7	Assists/Gm 0.9	Assists/Gm 2.2
Steals/Gm 0.8	Steals/Gm 0.9	Steals/Gm 0.5	Blocks/Gm 2.9	Steals/Gm 1.0

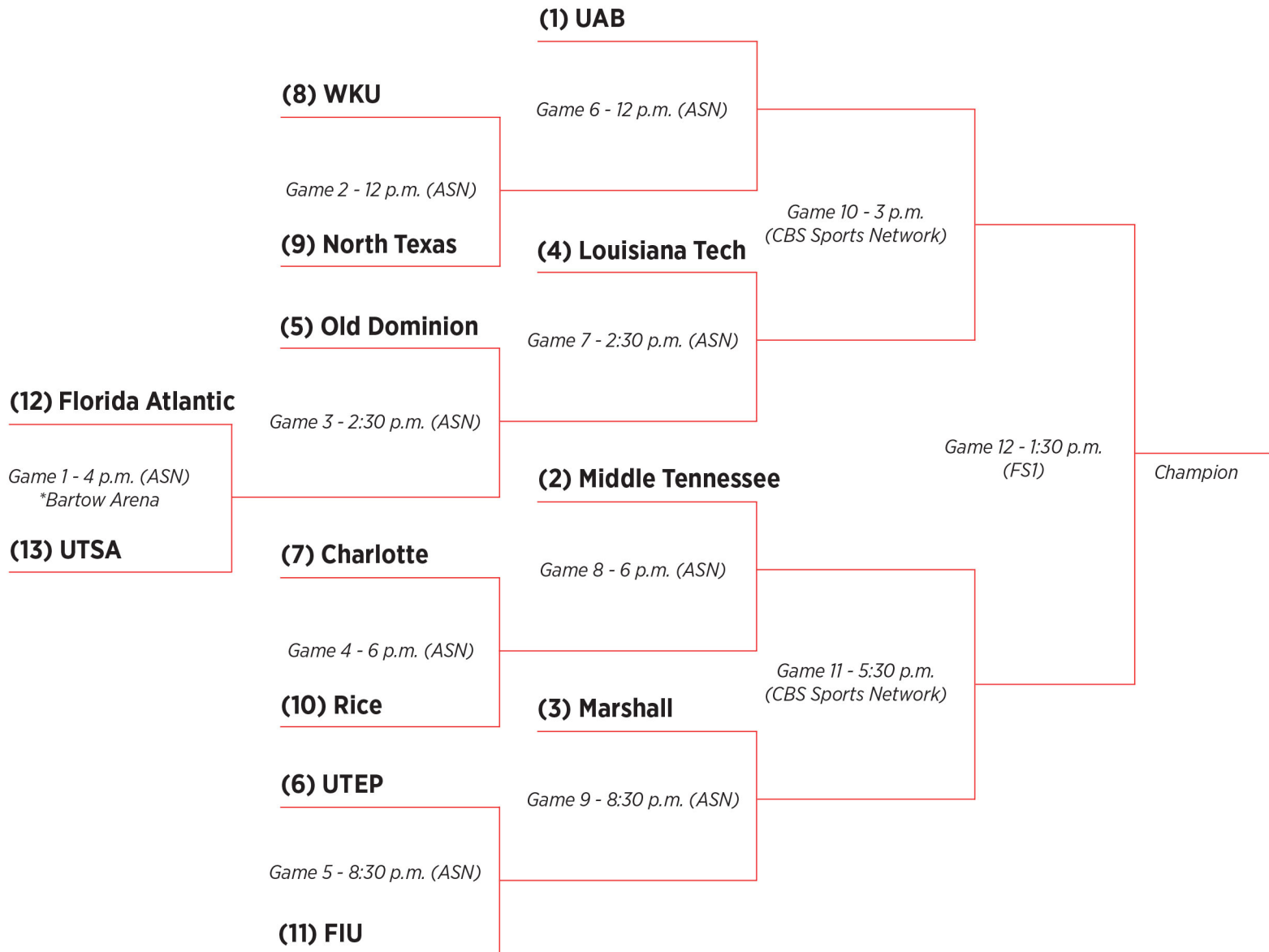
FIUSports.com | @FIUHoops



2016 C-USA MEN'S BASKETBALL BRACKET

#CUSAMBK #BeTheNext

First Round Tuesday, March 8 **Second Round** Wednesday, March 9 **Quarterfinals** Thursday, March 10 **Semifinals** Friday, March 11 **Championship** Saturday, March 12



GAME TIMES ON THE BRACKET ARE CENTRAL TIME

2016 CONFERENCE USA TOURNAMENT

NO. 11 SEED FIU GETS READY FOR BIRMINGHAM AS THE CONFERENCE USA MEN'S TOURNAMENT TIPS OFF ON MARCH 8; PANTHERS DRAW NO. 6 SEED UTEP IN OPENER ON MARCH 9

NO. 11 SEED FIU "PANTHERS" (13-18, 7-11 C-USA) CONFERENCE USA CHAMPIONSHIPS MARCH 8-12, 2016 | LEGACY ARENA | BIRMINGHAM, ALA.

WEDNESDAY'S GAME

■ No. 11 seed FIU will play its first game of the 2016 Conference USA Men's Basketball Championship on Wednesday, March 9 at 9:30 p.m. (ET) against No. 6 seed UTEP.

A LOOK AHEAD

■ The winner of the FIU vs. UTEP game will face the No. 3 seed Marshall on Thursday, March 10 at 9:30 p.m. (ET), with the winner of that contest advancing to the Conference USA semifinals on Friday, March 11 at 5:30 p.m.

TELEVISION (FIRST ROUND, SECOND ROUND & QUARTERFINAL GAMES)

■ All Conference USA Championship first round, second round and quarterfinal games on Tuesday, Wednesday and Thursday, respectively, will be televised live on the American Sports Network (ASN). In addition, games will also be streamed live on the ASN website, Americansportsnet.com.

TELEVISION (SEMIFINALS & CHAMPIONSHIP)

■ Both of Friday's semifinal games (3/5:30 p.m.) will be televised live on the CBS Sports Network, while the championship game can be seen live nationally on Fox Sports 1 (FS1) on Saturday at 1:30 p.m.

THE RECORDS

■ FIU ended the regular season 13-18 overall (7-11 C-USA) after its 61-58 loss to Middle Tennessee on March 5 in Miami. UTEP finished the regular season with a 18-13 record and a 10-8 ledger in the league after its 81-74 win over UTSA. Marshall comes into the tournament with a 16-15 slate and a 12-6 record in C-USA play following its 108-106 overtime win over Southern Miss on March 5.

THE SEEDS

■ FIU is seeded No. 11 for the first time in the 2016 Conference USA Championship. FIU's highest seed in the event was No. 10 in its first year in the tournament last year. The Panthers are seeded No. 11 for the third time in its conference tournament history. FIU's highest seed ever in a conference tournament was No. 2 at the 1997 and 1998 Trans America Athletic Conference Tournament.

TOURNAMENT HISTORY

■ This marks just the second appearance for FIU in the Conference USA Championship. Last year as a No. 10 seed the Panthers defeated No. 7 seed UTSA, 57-54 on a halfcourt shot by former FIU standout Dennis Mavin, before being eliminated by the No. 2 seed UTEP, 83-71, in the quarterfinal round. FIU is 17-20 all-time in conference tournament games ranging from the Trans America Athletic Conference (now Atlantic Sun), Sun Belt, and Conference USA tournaments, and 1-1 all-time in the C-USA Tourney.

TEAM HEADQUARTERS

■ The Panthers, and FIU Director of Sports Information Michael Hogan, will stay at the Hilton Birmingham Hotel in Birmingham, Ala. (phone 205-967-2700) for the duration of their stay in the Conference USA Championship.

MEDIA HEADQUARTERS

■ The championship media headquarters will be at the Westin Hotel, Birmingham, Ala. (phone 205-307-3600).

FIU SPORTS INFORMATION CONTACT

■ Michael Hogan will be traveling with the team and staying at the team hotel, the Hilton Birmingham Perimeter Park. He can be reached on his cell phone at (813) 469-0616.

2016 CONFERENCE USA CHAMPIONSHIP SCHEDULE

■ Tuesday, March 8 - First Round (at UAB, Bartow Arena)

Game 1 (ASN)
No. 12 Florida Atlantic vs. No. 13 UTSA 4:00 p.m.

■ Wednesday, March 9 - Second Round (Legacy Arena)

Game 2 (ASN)
No. 8 Western Kentucky vs. No. 9 North Texas 12:00 p.m.
Game 3 (ASN)
No. 5 Old Dominion vs. Florida Atlantic/UTSA 2:30 p.m.
Game 4 (ASN)
No. 7 Charlotte vs. No. 10 Rice 6:00 p.m.
Game 5 (ASN)
No. 6 UTEP vs. No. 11 FIU 8:30 p.m.

■ Thursday, March 10 - Quarterfinals (Legacy Arena)

Game 6 (ASN)
No. 1 UAB vs. Western Kentucky/North Texas 12:00 p.m.
Game 7 (ASN)
No. 4 Louisiana Tech vs. Old Dominion/Florida Atlantic/UTSA 2:30 p.m.
Game 8 (ASN)
No. 2 Middle Tennessee vs. Charlotte/Rice 6:00 p.m.
Game 9 (ASN)
No. 3 Marshall vs. UTEP/FIU 8:30 p.m.

■ Friday, March 11 - Semifinals (Legacy Arena)

Game 10 (CBS Sports Network)
Semifinal Game One 3:00 p.m.
Game 11 (CBS Sports Network)
Semifinal Game One 5:30 p.m.

■ Saturday, March 12 - Championship (Legacy Arena)

Game 12 (FS1)
Championship Game 1:30 p.m.

2016 CONFERENCE USA TOURNAMENT

THE SERIES AGAINST UTEP

■ UTEP holds a commanding 6-1 series lead, dating back to the 1998-99 season ... The Panthers are 0-3 at home, 1-2 in El Paso, and 0-1 in neutral site games with that contest taking place last season in the Conference USA quarterfinals ... The Miners handed FIU a season-ending 83-71 loss.

FIU all-time against UTEP:

Dec. 20, 1998	A	L, 73-76
Jan. 2, 2000	H	L, 81-88
Feb. 15, 2014	A	L, 71-84 (C-USA)
Feb. 7, 2015	H	L, 64-67 (C-USA)
March 12, 2015	N	L, 71-83 (C-USA)
Jan. 23, 2016	A	W, 79-69 (C-USA)
Feb. 11, 2016	H	L, 84-74 (C-USA)

EARLIER THIS SEASON AGAINST THE MINERS

■ In the first meeting of the season, FIU posted a thrilling 79-69 win at UTEP on Jan. 23 to complete a sweep of the Lone Star state ... FIU led for all but 3:15 of the game, and by as many as 21 points - 64-43 with 10:43 left in the game - before the Miners staged a furious comeback to cut the lead to three, 70-67 with 2:48 left ... Eric Nottage, however, stopped the bleeding and ended a four-plus minute scoring drought, hitting his only field goal of the game, a three-point shot, with 2:22 left in the game to put the Panthers up 73-67 ... Adrian Diaz led three FIU players in double-digits with 20 points ... Daviyon Draper chipped in 17 points and 10 ... Donte McGill also added 16 points.

■ On March 11, FIU suffered a tough 84-74 loss to UTEP on ... The setback marked the Panthers' fifth-straight loss ... Elmo Stephen scored a career-high tying 18 points to lead four

Panthers in double figures ... Donte McGill chipped in with 16 points and Adrian Diaz and Daviyon Draper added 12 points apiece ... Draper also led the team on the glass grabbing seven rebounds ... The Panthers shot 49.1 percent (26-of-53) from the field, however, were snake bit from the free throw line hitting just 46.9 percent (15-of-32) of their shots.

FIU		UTEP
13-18	Overall Record	18-13
47.0	Field Goal%	46.4
36.3	3-Pt. Field Goal%	35.9
66.0	Free Throw%	66.0
40.5	Oppt. Field Goal%	42.3
32.3	Oppt. 3-Pt. Field Goal%	33.6
68.0	Oppt. Free Throw%	67.7
37.2	Rebounding Avg.	36.6
+2.2	Rebounding Margin	-2.4
12.3	Assists/Gm.	15.7
12.8	Turnovers/Gm.	12.8
4.7	Blocks/Gm.	3.5
5.1	Steals/Gm.	5.7
71.0	Points/Gm.	76.9
69.6	Points Allowed/Gm.	74.4

THE SERIES AGAINST MARSHALL

■ Marshall leads the all-time series against FIU, 4-1 ... The Thundering Herd holds a 3-1 the series lead with both schools as members of Conference USA.

FIU ALL-TIME CONFERENCE TOURNAMENT RESULTS

TRANS AMERICA ATHLETIC CONFERENCE (NOW ATLANTIC SUN)

(8-5; Won One Championship: 1995)

1992

March 6 (Quarterfinals)

Mercer 98, FIU 72

1993

No Trans America Athletic Conference
Tournament held

1994

March 3 (Quarterfinals)

Centenary 69, FIU 67

1995

March 2 (Quarterfinals)

FIU 63, Stetson 56

March 3 (Semifinals)

FIU 65, SE Louisiana 64 (OT)

March 4 (Finals)

FIU 68, Mercer 57

1996

Feb. 29 (Quarterfinals)

FIU 58, Samford 55 (OT)

March 1 (Semifinals)

Mercer 101, FIU 76

1997

Feb. 27 (Quarterfinals)

FIU 70, Georgia State 57

Feb. 28 (Semifinals)

FIU 90, Samford 67

March 1 (Finals)

College of Charleston 83, FIU 73

1998

Feb. 26 (Quarterfinals)

FIU 101, Centenary 74

Feb. 27 (Semifinals)

FIU 82, Georgia State 80

Feb. 28 (Finals)

College of Charleston 72, FIU 63

SUN BELT CONFERENCE (8-14)

1999

Feb. 27 (Quarterfinals)

FIU 65, South Alabama 57

Feb. 28 (Semifinals)

Arkansas State 87, FIU 69

2000

March 5 (Quarterfinals)

WKU 79, FIU 60

2001

March 2 (First Round)

FIU 59, Denver 52

March 3 (Quarterfinals)

WKU 68, FIU 51

2002

March 1 (First Round)

North Texas 84, FIU 71

2003

March 7 (First Round)

FIU 62, New Orleans 45

March 8 (Quarterfinals)

WKU 71, FIU 60

2004

Did not qualify for the Sun Belt
Conference Tournament

2005

March 4 (First Round)

FIU 60, South Alabama 57

March 5 (Quarterfinals)

FIU 69, UALR 64

March 7 (Semifinals)

Louisiana 80, FIU 69

2006

March 3 (First Round)

New Orleans 76, FIU 56

2007

February 28 (First Round)

Florida Atlantic 91, FIU 88 (OT)

2008

March 5 (First Round)

Florida Atlantic 91, FIU 64

2009

March 4 (First Round)

FIU 71, Louisiana 69

March 8 (Quarterfinals)

WKU 66, FIU 48

2010

March 6 (First Round)

Denver 71, FIU 64

2011

March 5 (First Round)

FIU 53, Denver 49

March 6 (Quarterfinals)

Middle Tennessee 73, FIU 38

2012

March 3 (First Round)

WKU 67, FIU 63

2013

March 9 (Quarterfinals)

FIU 69, WKU 54

March 10 (Semifinals)

FIU 61, Middle Tennessee 57

March 11 (Finals)

WKU 65, FIU 63

CONFERENCE USA (1-1)

2014

Not eligible for Conference USA
Tournament

2015

March 11 (First Round)

FIU 57, UTSA 54

March 12 (Second Round)

UTEP 83, FIU 71

2016 CONFERENCE USA TOURNAMENT

FIU all-time against Marshall:

Nov. 29, 2010	A	L, 79-88
Jan. 30, 2014	A	L, 60-68 (C-USA)
Jan. 15, 2015	H	W, 66-62 (ot) (C-USA)
Feb. 16, 2015	A	L, 69-87 (C-USA)
Feb. 4, 2016	A	L, 84-74 (C-USA)

FIU		MU
13-18	Overall Record	16-15
47.0	Field Goal%	46.7
36.3	3-Pt. Field Goal%	33.7
66.0	Free Throw%	70.4
40.5	Oppt. Field Goal%	46.4
32.3	Oppt. 3-Pt. Field Goal%	32.7
68.0	Oppt. Free Throw%	69.5
37.2	Rebounding Avg.	37.0
+2.2	Rebounding Margin	-3.9
12.3	Assists/Gm.	16.7
12.8	Turnovers/Gm.	12.7
4.7	Blocks/Gm.	3.2
5.1	Steals/Gm.	6.9
71.0	Points/Gm.	85.8
69.6	Points Allowed/Gm.	84.4

EARLIER THIS SEASON AGAINST MARSHALL

■ FIU suffered a tough 99-81 loss at Marshall on Jan. 9, its first setback of the Conference USA schedule ... The loss also snapped the Panthers' four-game winning streak.

■ Daviyon Draper scored a career-high 25 points, on 11-of-21 shooting from the field and 3-of-4 from the free-throw line, to go along with five rebounds and three assists in 36 minutes of action ... Draper was joined in double-figures by Donte McGill and Adrian Diaz, who scored 20 and 16 points, respectively.

■ FIU shot 46.5 percent (33-of-71) from the field, and 78.6 percent (11-of-14) from the free-throw line ... The Panthers, however, couldn't counter Marshall's 53.4 percent (31-of-58) shooting from the field - including 13 made three-point shots - and an 80.0 percent (24-of-30) performance from the charity stripe.

FIU IN CONFERENCE POSTSEASON TOURNAMENT'S

■ FIU enters its second-consecutive Conference USA Championship looking to take the next step after winning its first game in the C-USA Tournament last season ... The Panthers did not participate in the 2014 tournament - following their first regular season in Conference USA - due to APR sanctions ... FIU is 17-20 all-time in postseason conference tournaments ... FIU has won a game in its conference postseason tournament in two of the past three seasons defeating UTSA, 57-54, on March 11, 2015 in the Conference USA Tournament and Arkansas-Little Rock, 69-54 on March 9, 2013 and Middle Tennessee, 61-57 on March 10, 2013 on its run to the Sun Belt Conference championship game.

■ FIU has advanced to the quarterfinals in 12 of its league tournaments (Trans America Athletic Conference/now Atlantic Sun, Sun Belt Conference and Conference USA) and are 7-5 in quarterfinal games ... In addition, the Panthers have played in six semifinal games (4-2).

■ FIU has played in three championship games, posting a 1-2 record ... The Panthers won the 1995 Trans America Athletic Conference (TAAC) championship with a 68-57 win over Mercer ... They advanced to the title game with a 63-56 win over Stetson in the quarterfinals and a 65-64 overtime win over Southeast Louisiana in the semifinals ... FIU also reached the TAAC championship in 1998, losing to the College of Charleston (72-63), and the Sun Belt Conference title game - in its final season in the league in 2013 - dropping a 65-63 decision to current Conference USA foe Western Kentucky.

■ Last season, FIU, seeded No. 10, stunned No. 7 seed UTSA when Dennis Mavin drained a halfcourt shot to defeat the Roadrunners, 57-54 ... The Panthers would have their season ended the next night when UTEP handed FIU an 83-71 loss.


ALL-TIME FIU CONFERENCE TOURNAMENT SEEDS

2016 (Conference USA)	No. X Seed
2015 (Conference USA)	No. 10 Seed
2014 (Conference USA)	Not in Tournament
2013 (Sun Belt)	No. 4 Seed
2012 (Sun Belt)	No. 10 Seed
2011 (Sun Belt)	No. 6 East Seed
2010 (Sun Belt)	No. 11 Seed
2009 (Sun Belt)	No. 9 Seed
2008 (Sun Belt)	No. 10 Seed
2007 (Sun Belt)	No. 11 Seed
2006 (Sun Belt)	No. 5 East Seed
2005 (Sun Belt)	No. 5 East Seed
2004 (Sun Belt)	Not in Tournament
2003 (Sun Belt)	No. 5 East Seed
2002 (Sun Belt)	No. 5 West Seed
2001 (Sun Belt)	No. 5 East Seed
2000 (Sun Belt)	No. 4 Seed
1999 (Sun Belt)	No. 3 Seed
1998 (TAAC/Atlantic Sun)	No. 2 Seed
1997 (TAAC/Atlantic Sun)	No. 2 East
1996 (TAAC/Atlantic Sun)	No. 8 Seed
1995 (TAAC/Atlantic Sun)	No. 8 Seed
1994 (TAAC/Atlantic Sun)	No. 5 Seed
1993 (TAAC/Atlantic Sun)	No Tournament Held
1992 (TAAC/Atlantic Sun)	No. 3 Seed

FIU'S ALL-TIME RECORDS BY SEED

No. 1 Seed	0-0
No. 2 Seed	4-2
No. 3 Seed	1-2
No. 4 Seed	2-2
No. 5 Seed	3-6
No. 6 Seed	1-1
No. 7 Seed	0-0
No. 8 Seed	4-1
No. 9 Seed	1-1
No. 10 Seed	1-3
No. 11 Seed	0-2
All-Time Record	17-20

TOURNAMENT MEMORIES: FIU PANTHERS 1995 TRANS AMERICA ATHLETIC CONFERENCE CHAMPIONS



A BLAST FROM THE PAST

■ FIU's lone conference championship came during the 1994-95 season when the Panthers won the 1995 Trans America Athletic Conference (now Atlantic Sun Conference) tournament title with a 68-57 win over Mercer. FIU lost in the NCAA Tournament first round to UCLA, 92-56.

THE FIU PANTHERS

QUICK FACTS

The University

Name of School	FIU
City/Zip Code	Miami, Fla. 33199
Founded/Opened	1965/1972
Enrollment	54,000
Nickname	Panthers
Arena	Lime Court at FIU Arena
Capacity	5,000
Affiliation	NCAA Division I
Conference	Conference USA
President	Dr. Mark B. Rosenberg
Faculty Representative	Dr. Pete E.C. Markowitz
Exec. Dir. of Sports & Entertainment	Pete Garcia
Senior Woman Administrator	Julie Berg
Ticket Office Phone	305-FIU-GAME (348-4263)

Basketball History

First Year	1981-82
All-Time Record*	388-592/.396 (35 years)
Actual On-Court Record	404-575/.413
All-Time C-USA Record	22-30/.423 (third season)
All-Time Sun Belt Record**	71-160/.307 ('98-'99 - '12-'13)
Actual On-Court Sun Belt	80-160/.333
All-Time TAAC Record	58-48/.547 ('91-'92 - '97-'98)
All-Time Post-Season	18-21 (.420)***
C-USA Tournament	1-1
Sun Belt Tournament	9-14 (.614)***
TAAC Tournament	8-5
TAAC Champions	1995
NCAA Tournament	0-1
Years in NCAA Tourn./Last	1/1995
Last NCAA opponent	UCLA
Result	Lost, 92-56, NCAA First Round
Post-Season NIT	N/A
All-Time Division I Record	325-497/.395 (292-497/.370)*
All-Time Division II Record	84-77/.522 ('81-'82 - '86-'87)

* Vacated 32 wins from 2002-03 to 2005-06 due to NCAA sanctions.

** Vacated nine conference wins from 2003-04 to 2005-06 due to NCAA sanctions.

*** Vacated three conference tourney wins due to NCAA sanctions.

Coaching Staff

Head Coach	Anthony Evans
Alma Mater, Year	St. Thomas Aquinas '94
Record at FIU (Years)	44-51 (third season)
Career Record	143-145 (ninth seasons)
C-USA Record	22-30 (third season)
Assistant Coaches	Mike Gillian Chris Capko Spencer Wright
Director of Basketball Operations	Jarrett Lockhart
Assist. Dir. of Basketball Ops.	Mike Oliva
Assist Strength & Conditioning	Thomas Carroll
Certified Athletic Trainer	Ben McGrath

Athletic Media Relations

Men's Basketball SID	Michael Hogan
Office Phone	(305) 348-1496
Cell Phone	(813) 469-0616
E-mail	mihogan@fiu.edu
SID Fax	(305) 348-2963
Press Row Phone	(305) 348-3702
Web Site	FIUsports.com
Mailing Address	FIU-Modesto A. Maidique Campus 11200 SW 8 St. Lime Court FIU Arena, Room 211 Miami, Fla. 33199

HEAD COACH ANTHONY EVANS



- **Head Coach • St. Thomas Aquinas (N.Y.) (1994)**
- **143-145 (.496) Overall (Ninth Season) • 44-50 (.468) at FIU (Third Season)**
- **Family • Wife, Kisha; Son, Anthony**
- **Date of Birth • March 25, 1970 in Brooklyn, N.Y.**

■ Named the eighth head basketball coach at FIU on April 16, 2013.

■ Picked up his first win as the head coach at FIU with a 66-58 victory over Kennesaw State on Nov. 10, 2013. The win also marked the 100th-career victory for Evans.

■ In his first season at the helm, led FIU to a 15-win season. FIU picked up a big 72-61 victory over cross-state rival and 2012 Sweet Sixteen squad Florida Gulf Coast on Dec. 7 at FIU Arena. FIU earned seven Conference USA wins in its inaugural season in the league, including two victories over rival Florida Atlantic.

■ During the 2014-15 campaign, Evans saw two of his players earn All-Conference USA honors. Dennis Mavin earned second team honors while Adrian Diaz was named to the All-C-USA Defensive Team. Diaz finished the year as the league leader in blocked shots per game (3.0 bpg), and was sixth in NCAA Division I in total blocked shots (99) and seventh in blocked shots per game.

■ Coached Tymell Murphy to a Second-Team All-C-USA honor for his play during the 2013-14 season. Murphy finished the year averaging 16.6 points-per-game (No. 4 in the conference) on 58.6 percent shooting from the floor (No. 4 in the conference; No. 18 nationally).

■ During his time with the Spartans, Evans amassed a 99-94 record, including back-to-back, 20-win seasons (26-10 in 2011-12 & 21-12 in 2012-13).

■ During the 2012-13 season, led Norfolk State to an undefeated Mid-Eastern Athletic Conference regular season mark (16-0) en route to being named the MEAC Coach of the Year and the team's second-straight post-season berth with an automatic bid to the 2013 National Invitation Tournament (NIT).

■ Was finalist for the Ben Jobe Award for the 2012-13 campaign, presented to the top minority coach in Division I basketball. He was also named a finalist for the Hugh Durham Award, presented to the top mid-major coach in Division I, and the Jim Phelan Award, presented to the top Division I coach.

■ In 2011-12, took the Spartans to new heights with the program's first-ever Mid-Eastern Athletic Conference (MEAC) title and perhaps the biggest upset in NCAA Tournament history. In the 2012 NCAA Tournament, the Evans-led Spartans knocked off the No. 2 seed Missouri Tigers, 86-84, becoming the fifth No. 15 seed (at the time) to defeat a No. 2 seed.



Click to view Anthony Evans' complete bio at FIUsports.com

Anthony Evans Career Coaching Record

Year	School	Over.	Conf.	Postseason
2007-08	Norfolk State (MEAC)	16-15	11-5	
2008-09	Norfolk State (MEAC)	13-18	9-7	
2009-10	Norfolk State (MEAC)	11-19	9-7	
2010-11	Norfolk State (MEAC)	12-20	8-8	
2011-12	Norfolk State (MEAC)	26-10	13-3	NCAA 2nd Rd.
2012-13	Norfolk State (MEAC)	21-12	16-0	NIT 1st Rd.
2013-14	FIU (C-USA)	15-16	7-9	
2014-15	FIU (C-USA)	16-17	8-10	
2015-16	FIU (C-USA)	13-18	7-11	
Totals		143-145	88-59	



THE PANTHERS AT A GLANCE

No.	Name	Ppg.	Rpg.	App.	Noteable
1	Jason Boswell	5.1	2.3	1.7	Had a career-high 14 pts. vs. ORU on 57.1 FG%; 13 pts. vs. FGCU; 11 pts. LA Tech
2	Donte McGill	15.8	4.5	1.2	Career-high 29 pts. vs. LA Tech; 25 pts.; 8 rbs. vs. Elon; 10, 20-pt. games
4	Kimari Williams	3.9	3.0	2.5	Career-high 13 pts., 9 rbs., 7 asts. at Northern Illinois; 11 pts. vs. Oral Roberts
5	Elmo Stephen	7.6	3.0	0.4	Career-high 18 pts. vs. FAMU, UTEP; 15 pts., 3 rbs. at NIU; 9 pts., 8 rbs. at Marshall
10	Hassan Hussein	4.5	2.5	0.5	Had 6 pts. on 3-3 from the field; Grabbed 4 rbs. in 14 minutes played vs. TBC
11	Ray Rodriguez	3.7	1.4	1.2	Season-high 10 pts. vs. UT Martin; Started in 4 games this season
12	Eric Nottage	4.3	3.1	2.5	Career-high 15 pts. vs. LIU; 14 pts. at WKU; Started in 10 games this year
20	Adrian Diaz	15.3	7.7	0.9	23 pts., 15 rbs., 3 blks., 2 asts, 2 stls. vs. FAU; FIU all-time blocked shot leader (190)
24	Cameron Smith	3.0	3.0	0.2	Career-high 14 pts., 9 rbs. vs. ORU; Career-best 12 rbs. vs. UNF
31	Michael Douglas	1.3	1.1	0.1	Career-high 12 pts., 6 asts. in 23 MP at UAB; 7 rbs. vs. JMU in 14 MP
32	Daviyon Draper	15.8	7.1	2.2	Career-high 25 pts. at Marshall, at MT; 24 pts. vs. Charlotte; 7 double-doubles
34	Nate Brown Bull	0.0	0.5	0.0	1 rbd. in 3 minutes vs. FMU; 17 ppg, 12 rpg, 7.1 bpg at Little Wound H.S.

GAMEDAY INFO

THE MATCHUP

UP NEXT

■ The winner of the FIU-UTEP second round game, in the Conference USA Tournament, will face No. 3 seed Marshall in the quarterfinals on Thursday, March 10 at 9:3 p.m. (ET).

LAST TIME OUT FOR THE PANTHERS

■ The Panthers closed out the regular season with a heartbreaking 61-58 loss to Middle Tennessee on March 5 ... Jaqawn Raymond hit a corner three-point shot with 1.8 seconds remaining in the game to win it for the Blue Raiders ... The loss was FIU's fourth in its last five games, and ninth in its last 11.

■ Elmo Stephen led FIU in scoring with 14 points while Daviyon Draper added 13 points in the loss ... Donte McGill and Adrian Diaz chipped in with 11 and 10 points, respectively.

■ FIU finished the game shooting 38.3 percent (19-of-49) from the field while the Blue Raiders hit 40.8 percent (20-of-49) of its shots from the floor.

DEFENDERS OF THE ARC

■ The Panthers have been pretty stingy in allowing their opponents to get open looks at the basket from behind the three-point arc ... Through the regular season, FIU's opposition has hit better than 35 percent just 13 times.

■ FIU has also held its opposition to less than 19.2 per-

cent from behind the three-point arc in eight of its 30 games, against Northern Illinois (3-of-16, 18.8 percent), Binghamton on Dec. 22 (4-of-28, 14.3 percent), Florida A&M on Dec. 29 (3-of-21, 14.3 percent) and UTSA on Jan. 21 (3-of-20, 15.0 percent) and Feb. 13 (3-of-18, 16.7 percent).

■ In addition, the Panthers' foes are averaging 7.4 made three-point shots-per-game on 22.9 attempts-per-outing.

2015-16 FIU opponents' three-point FG percentages of 35 percent or less:

vs. LIU Brooklyn (Nov. 25)	3-of-23 (13.0 percent)
at Binghamton (Dec. 22)	4-of-28 (14.3 percent)
vs. Florida A&M (Dec. 29)	3-of-21 (14.3 percent)
at UTSA (Jan. 21)	3-of-20 (15.0 percent)
vs. Oral Roberts (Nov. 22)	2-of-13 (15.4 percent)
vs. UTSA (Feb. 13)	3-of-18 (16.7 percent)
at Northern Illinois (Dec. 19)	3-of-16 (18.8 percent)
vs. Florida Memorial (Nov. 16)	5-of-26 (19.2 percent)
vs. Louisiana Tech (Jan. 14)	6-of-24 (25.0 percent)
vs. Trinity Baptist (Nov. 13)	7-of-23 (30.4 percent)
at James Madison (Nov. 20)	8-of-26 (30.8 percent)
vs. Old Dominion (Jan. 30)	6-of-18 (33.3 percent)
at UTEP (Jan. 23)	8-of-24 (33.3 percent)
vs. Southern Miss (Jan. 16)	6-of-18 (33.3 percent)
vs. Elon (Dec. 4)	12-of-36 (33.3 percent)
vs. UT Martin (Nov. 21)	9-of-26 (34.6 percent)
vs. UAB (March 3)	8-of-23 (34.8 percent)

2015-16 @ FIUHOOPS ROSTER

No.	Name	P	Ht.	Wt.	Yr.	Hometown/Previous School/High School
1	Jason Boswell	G	6-6	205	Jr.	Bronx, N.Y./Patrick School
2	Donte McGill	G	6-3	185	Jr.	Newark, Del./Vincennes/Mont Clare Academy
4	Kimari Williams	G	6-1	170	Fr.	Philadelphia, Pa./Constitution
5	Elmo Stephen	F	6-7	200	Jr.	Auburndale, Fla./Tallahassee CC/Auburndale
10	Hassan Hussein	F	6-9	205	So.	Lorton, Va./Mt. Zion Prep
11	Ray Rodriguez	G	6-2	195	Jr.	Miami, Fla./North Florida/Hialeah Gardens
12	Eric Nottage	G	6-2	180	So.	Miami, Fla./Tallahassee CC/Miami Northwestern
20	Adrian Diaz	F	6-11	230	Sr.	Miami, Fla./Kansas State/Hialeah-Miami Lakes
24	Cameron Smith	F	6-7	210	So.	Tallahassee, Fla./Tallahassee CC/Leon
31	Michael Douglas	F	6-5	190	Fr.	Sachse, Texas/Sachse
32	Daviyon Draper	F	6-7	217	Sr.	Los Angeles, Calif./Antelope Valley College/Locke
34	Nate Brown Bull	C	7-1	215	Fr.	Kyle, S.D./Little Wound

Head Coach: Anthony Evans (St. Thomas Aquinas '94) - Third Season

Assistant Coach: Chris Capko (USF '07) - First Season

Assistant Coach: Mike Gillian (North Adams State '89) - Third Season

Assistant Coach: Spencer Wright (Oklahoma Baptist '94) - First Season

Director of Basketball Operations: Jarrett Lockhart (Pitt '00)

Assistant Director Of Basketball Ops: Mike Oliva (FIU '12)

Assistant Strength & Conditioning Coach: Thomas Carroll (Miami '05)

Certified Athletic Trainer: Ben McGrath (Capitol '10, UConn '12)

Pro-Nun-See-A-Shuns

Jason Boswell	BOZ-well
Daviyon Draper	DAY-vee-on
Hassan Hussein	HAH-sahn WHO-sane
Donte McGill	DON-tay
Kimari Williams	Ka-MAR

TALE OF THE TAPE

The UTEP Series

Series Record	UTEP leads series, 6-1
FIU at home	UTEP leads series, 2-1
FIU at UTEP	UTEP leads series, 2-1
FIU at neutral site	UTEP leads series, 1-0
First meeting	Dec. 20, 1998 (L, 76-73)
Last meeting	Feb. 11, 2016 (L, 84-74)
Last FIU win	Jan. 23, 2016 (79-69)
Last UTEP win	Feb. 11, 2016 (84-74)
Current streak	UTEP, one win

The Marshall Series

Series Record	Marshall leads 4-1
FIU at home	FIU leads 1-0
FIU at Marshall	Marshall leads 4-0
FIU at neutral site	0-0
First meeting	Nov. 29, 2010 (L, 88-79)
Last meeting	Jan. 9, 2016 (L, 99-81)
Last FIU win	Feb. 15, 2015 (66-62, ot)
Last Marshall win	Jan. 9, 2016 (99-81)
Current streak	Marshall two wins

Panthers' Career Starts

No.	Name	11-12	12-13	13-14	14-15	15-16	Tot	GP
1	Boswell	-	-	11	3	31	45	91
2	McGill	-	-	-	-	27	27	30
4	Williams	-	-	-	-	21	21	31
5	Stephen	-	-	-	-	-	-	21
10	Hussein	-	-	-	1	-	1	12
11	Rodriguez	-	0	-	7	4	11	83*
12	Nottage	-	-	-	-	10	10	31
20	Diaz	0	0	-	33	30	64	113*
24	Smith	-	-	-	-	2	2	27
31	Douglas	-	-	-	-	-	-	25
32	Draper	-	-	-	22	30	52	61
34	Brown Bull	-	-	-	-	-	-	4

* Includes games played at a previous Division I school

FIU Streaks/Records

2015-16 Overall Record	13-18
FIU at home	7-9
FIU on the Road	5-8
Neutral Site	1-1
Won/Loss Streak	Lost two games
2014-15 Overall Record	16-17
2014-15 after 31 games	15-16
2014-15 after 32 games	16-16
2014-15 after 33 games	16-17



@ FIUHOOPS WEEKLY MEDIA PLANNER

MON. 7	TUE. 8	WED. 9	THURS. 10	FRI. 11	SAT. 12	SUN. 13
Travel to C-USA Tourn. Practice, TBA	at C-USA Tourn., TBA	vs. UTEP at C-USA Tourn., 9:30 p.m. (ET)	vs. Marshall* at C-USA Tourn., 9:30 p.m. (E)	at C-USA Tourn., Semifinals* 5:30 p.m.	at C-USA Finals* Tourn., 1:30 p.m.	Off
MON. 14	TUE. 15	WED. 16	THURS. 17	FRI. 18	SAT. 19	SUN. 20
TBA	TBA	TBA	TBA	TBA	TBA	TBA

* If necessary

TEAM NOTABLES

FIU WHEN ...

Leading at halftime	11-7
Trailing at halftime	0-11
Tied at halftime	2-0
Overtime	0-0
FIU shoots 50% or better from field	7-4
FIU shoots 40-49% from field	6-11
FIU shoots under 40% from field	0-3
Opp. shoots 50% or better from field	0-4
Opp. shoots 40-49% from field	4-12
Opp. shoots under 40% from field	9-2
FIU outrebounds opponent	8-6
Opp. outrebounds FIU	5-9
Tied in rebounds	0-3
FIU records 10 or more steals	0-0
FIU records 15 or more assists	5-3
FIU commits less than 15 turnovers	8-11
FIU commits 15 or more turnovers	5-6
FIU commits less turnovers than opp.	4-5
FIU commits more turnovers than opp.	8-13
FIU shoots 70% or better from the line	6-6
FIU shoots under 70% from the line	7-12
FIU scores 59 points or less	0-1
FIU scores between 60-69 points	4-5
FIU scores between 70-79 points	7-7
FIU scores between 80-89 points	2-1
FIU scores between 90-99 points	0-0
FIU scores more than 100 points	0-0
Two or less Panthers score in double figures	0-4
Three Panthers score in double figures	11-4
Four or more Panthers score in double figures	2-10
FIU plays at Lime Court at FIU Arena	7-9
FIU plays on the road	5-8
FIU plays at a neutral site	1-1
Playing in November	4-3
Playing in December	2-4
Playing in January	5-4
Playing in February	2-5
Playing in March	0-2
Playing on Saturday	4-7
Playing on Sunday	1-2
Playing on Monday	1-2
Playing on Tuesday	2-0
Playing on Wednesday	1-0
Playing on Thursday	3-5
Playing on Friday	1-2
Playing during the afternoon	2-5
Playing during the evening	11-13
On television	4-5
In-season tournament/classic games	1-2
Postseason tournament games	0-0
Games decided by three points or less	1-6
Games decided by four to 10 points	4-8
Games decided by 11-20 points	7-3
Games decided by more than 20 points	1-1
Wearing white uniforms	5-8
Wearing blue uniforms	3-7
Wearing gold uniforms	5-3

SCORING MARGINS

Points: Margin of victory

1	2	3	4	5	6	7	8	9	10+
0	0	1	0	0	0	1	2	0	9

Points: Margin of defeat

1	2	3	4	5	6	7	8	9	10+
1	1	4	1	1	4	0	1	0	5

IN THE ZONE

■ The Panthers have been in the zone from the field this season, shooting 50 percent or better 11 times - including in 10 of their last 25 games ... FIU has also shot better than 45 percent nine times during the season.

■ FIU is shooting 46.7 percent (252-of-540) in its last 10 games.

2015-16 FIU games of 50 percent FG shooting or better:

vs. Louisiana Tech (Jan. 14)	33-of-58 (59.6 percent)
vs. UTSA (Feb. 13)	30-of-52 (57.7 percent)
at UTEP (Jan. 23)	31-of-58 (53.4 percent)
at Binghamton (Dec. 22)	27-of-52 (51.9 percent)
at North Texas (Feb. 18)	26-of-56 (51.8 percent)
vs. Trinity Baptist (Nov. 13)	27-of-53 (50.9 percent)
vs. Elon (Dec. 4)	29-of-57 (50.9 percent)
vs. Stetson (Nov. 30)	34-of-67 (50.7 percent)
vs. Florida Atlantic (Jan. 3)	26-of-52 (50.0 percent)
at Western Kentucky (Jan. 7)	26-of-52 (50.0 percent)
at Middle Tennessee (Feb. 6)	26-of-51 (51.0 percent)

FIU HAS BEEN TREY-MENDOUS

■ The Panthers have been pretty impressive so far this season from behind the three-point arc, shooting 36.3 percent (173-of-477) from long-range, which is fourth in C-USA through the end of the regular season ... FIU has hit eight or more three-point shots 10 times this season, including a season-high 10 treys against Louisiana Tech on Jan. 14.

■ The Panthers have hit less than five treys just 11 times this year, with those coming in the season opener against Trinity Baptist (3) on Nov. 13, against North Florida (4) on Dec. 14, at Binghamton (3) on Dec. 22, at Marshall (4) on Jan. 9 versus Southern Miss (3) on Jan. 16 against Old Dominion (1) on Jan. 30, Middle Tennessee (4) on Feb. 6, UTSA (3) on Feb. 13, on Feb. 27 at Florida Atlantic (2), against UAB (4) on March 3 and in the regular season finale against Middle Tennessee (2) on March 5.

CLOSE BUT NO CIGAR

■ FIU has certainly had its share of hard luck games this season ... Of their 18 losses, 11 of the Panthers' setbacks have been by six points or less.

■ During FIU's recent nine losses in 11 games skid, FIU has dropped six of the nine by no more than five points, and four of the losses by four or less.

THE BLOCK PARTY RETURNS

■ The Panthers are currently second in Conference USA, through the end of the regular season, in blocked shots-per-game averaging 4.7 rejections-per-contest.

■ FIU has rejected six-or-more shots in a game 10 times this season, including a season-high 11 against Charlotte on Jan. 28 ... The Panthers' previous season-high was 10 blocked shots against Florida Gulf Coast on Dec. 6 ... FIU has blocked eight shots, twice this season, against Stetson on Nov. 30 and on Feb. 4 at UAB.

LEGACY ARENA | BIRMINGHAM, ALA.



@FIUHOOPS STARTING LINEUPS (W-L)

Forward	Forward	Forward/Guard	Guard	Guard	W-L
Diaz	Draper	Boswell / Guard	Rodriguez	Nottage	2-1
Diaz	Draper	Boswell / Guard	McGill	Nottage	2-4
Diaz	Smith	Boswell / Guard	Rodriguez	Nottage	0-1
Diaz	Draper	Boswell / Guard	McGill	Williams	7-13
Smith	Draper	Boswell / Guard	McGill	Williams	1-0

TEAM NOTABLES

■ The Panthers have also blocked seven shots, four times, against Trinity Baptist (Nov. 13), Oral Roberts (Nov. 22), LIU Brooklyn (Nov. 25) and Florida A&M (Dec. 29).

■ During the 2014-15 season FIU continued its defensive dominance in the paint recording a school single-season record 190 blocked shots, surpassing the old mark of 138 rejected during the 1999-2000 campaign.

■ The Panthers finished third in C-USA, last year, averaging 4.55 blocks-per-contest, and were 49th in Division I in blocked shots-per-game and 54th in total blocks (150).

■ FIU set a single-game record for blocked shots with 14 vs. UAB on March 7, 2015 ... The Panthers tied the previous mark of 10 earlier in the year against UTSA on Feb. 5, 2015.

INCREASED PRESENCE ON THE BOARDS

■ In 14 of its last 22 games, FIU has either outrebounded or tied its opponent on the glass, after only outrebounding - or tying - the opposition three times in the first nine games.

■ FIU recorded a positive double-digit rebounding margin in six of its last 21 games, including a season-high +21 (46-25) versus Florida Atlantic on Jan. 3 ... In the first nine games of the year, FIU had no better than a +5 rebounding margin (vs. Florida Memorial, Nov. 16, 44-39).

■ FIU has recorded double-digit offensive rebounds in seven of the last 21 games, after accomplishing the feat just four times in the first nine games of the year ... The Panthers pulled down a season-high 19 offensive rebounds at North Florida on Dec. 14, 2015.

SHARING THE WEALTH

■ In FIU's 79-69 win over UTEP on Jan. 23, the Panthers handed out a season-high 21 assists on 31 made field goals against the Miners ... That was the highest assist total since dropping 22 dimes against Florida College on Nov. 14, 2013 ... FIU's previous season-high was 17 assists against Louisiana Tech on Jan. 14, 2016.

■ Four or more players handed out three-or-more assists against UTEP, including a career-high six assists from Daviyon Draper ... Eric Nottage had five assists, while Donte McGill and Kimar Williams handed out four and three, respectively.

■ Against UAB on Feb. 4, FIU equaled the second most assists in a game with 16 on 27 made field goals ... The Panthers also dished out 16 assists against Florida Gulf Coast on Dec. 6 and Florida A&M on Dec. 29.

C-USA STANDINGS

(Final regula season standings through March 5, 2015)

	C-USA	Pct.	Over.	Pct.
UAB	16-2	.889	26-5	.839
Middle Tennessee	13-5	.722	21-9	.700
Marshall	12-6	.667	16-15	.516
Louisiana Tech	12-6	.667	23-8	.742
Old Dominion	12-6	.667	19-12	.613
UTEP	10-8	.556	18-13	.581
Charlotte	9-9	.500	13-18	.419
Western Kentucky	8-10	.444	16-15	.516
North Texas	7-11	.389	12-19	.387
Rice	7-11	.389	12-19	.387
FIU	7-11	.389	13-18	.419
Florida Atlantic	5-13	.278	7-24	.226
Southern Miss	5-13	.278	8-21	.276
UTSA	3-15	.167	.161	4-10

PRESEASON POLL

1. UAB (11)	8. North Texas
2. Old Dominion (3)	9. Marshall
3. Middle Tennessee	10. FIU
4. UTEP	11. Charlotte
5. Louisiana Tech	12. Florida Atlantic
6. WKU	13. UTSA
7. Rice	14. Southern Miss

C-USA SCHEDULE

March 8 (C-USA First Round)

No. 12 UTSA vs. No. 13 Florida Atlantic (1st Rd.)

March 9 (C-USA Second Round)

No. 8 Western Kentucky vs. No. 9 North Texas	1 p.m.
No. 5 Old Dominion vs. Florida Atlantic/UTSA	3:30 p.m.
No. 7 Charlotte vs. No. 10 Rice	7 p.m.
No. 6 UTEP vs. No. 11 FIU	9:30 p.m.

March 10 (C-USA Quarterfinals)

No. 1 UAB vs. Western Kentucky/North Texas	1 p.m.
No. 4 Louisiana Tech vs. ODU/ FAU/UTSA	3:30 p.m.
No. 2 Middle Tennessee vs. Charlotte/Rice	7 p.m.
No. 3 Marshall vs. UTEP/FIU	9:30 p.m.

March 11 (C-USA Semifinals)

Conference USA Tourn. Semifinal Game	4 p.m.
Conference USA Tourn. Semifinal Game	6:30 p.m.

March 12 (C-USA Championship)

Conference USA Tourn. Championship Game	2:30 p.m.
---	-----------

All times are Eastern



THE LAST TIME FIU ...

Beat a Top 25 Team	Never
Beat a Top 10 Team	Never
Beat a Top 5 Team	Never
Beat a C-USA Team by +20	3/02/14 vs Tulane (73-47)
Won in overtime	2/12/15 at Southern Miss (73-71)
Lost in overtime	12/19/15 at Northern Illinois (75-78, 2ot)
Played Double overtime	12/19/15 at Northern Illinois (75-78, 2ot)
Came from +10 down to win	1/7/16 at WKU (75-72, -11)
Won non-conf road/neut game	12/22/15 at Binghamton (66-49)
Won C-USA road game	2/23/16 at FAU (71-63)
Lost at home	3/5/16 vs. Middle Tennessee (61-58)
Lost non-conf home	12/6/15 vs. FGCU (76-84)
Scored 100+	1/30/05 vs ULAR (118-114) (5ot)
Allowed 100+	1/30/05 vs ULAR (118-114) (5ot)
Scored 90+	11/12/13 at Warren Wilson (93-56)
Allowed 90+	12/14/15 at North Florida (72-94)
Scored 80+	1/14/16 vs. LA Tech (84-74)
Scored 80+ in C-USA	1/14/16 vs. LA Tech (88-74)
Scored under 50	2/14/15 at LA Tech (42-75)
Scored under 40	1/16/14 vs ODU (36-52)
Scored 60+ in a half	Never
Scored 50+ in a half	1/14/16 vs. LA Tech (52)
Bench scored 50+ points	Never
OPP scored 45 or less	12/29/15 vs. FAMU (65-45)
Consecutive OPP below 45	Never
OPP scored 40 or less	11/13/15 vs. Trinity Baptist (39)
Consecutive OPP below 40	Never
OPP scored 10 or less in a half	Never
OPP shot below 30%	11/13/15 vs. Florida Memorial (26.2%) (17-65)
Shot 60%+ FG	11/29/12 vs. Arkansas State (60.4%)(32-53)
Shot 60%+ FG in C-USA	Never
Shot 50%+ FG in C-USA	2/18/16 at North Texas (51.8%) (29-56)
OPP shot 60%+	12/28/13 at Georgetown (60.7%) (34-56)
Shot 70%+ in a half	1/14/16 vs. LA Tech (71.4%) (20-28)

Shot under 30%	2/14/15 at Louisiana Tech (27.8%)
Shot 60%+ from 3PT	1/31/15 at Charlotte (61.9%) (13-21)
Shot 50%+ from 3PT	2/20/16 at Rice (50.0%) (8-16)
Shot 95%+ from FT	Never
Shot 85%+ from FT	1/7/16 at WKU (94.4%) (17-18)
Shot 50% or less from FT	vs. UTEP (46.9%) (15-32)
50+ rebounds	Never
45+ rebounds	2/27/16 vs. Florida Atlantic (46)
20+ offensive rebounds	Never
20 or less rebounds	Never
OPP less than 20 rebounds	Never
15+ steals	Never
10+ steals	2/14/2015 at LA Tech (12)
30+ assists	Never
20+ assists	1/23/16 at UTEP (21)
5 or less turnovers	11/13/15 vs. Trinity Baptist (5)
20+ turnovers	3/3/16 vs. UAB (22)
OPP 25+ turnovers	2/2/13 vs ULM (25)
Player 40+ points	Never
Player 35+ points	2/25/12 vs. South Alabama (DeJuan Wright, 35)
Player 30+ points	2/20/14 vs North Texas (Tymell Murphy, 31)
3 players 20+ points	Never
2 players 20+ points	2/18/16 at North Texas (Adrian Diaz, 23; Donte McGill 21)
6+ players 10+ points	01/12/13 at UALR
5+ players 10+ points	02/13/14 at UTSA (5)
10 players 10+ minutes	11/29/12 vs Arkansas State
Player 20+ rebounds	Never
Player 15+ rebounds	11/14/11 at George Mason (Dom. Ferguson)
Player 10+ assists	Never
Player 5+ steals	03/06/14 at FAU (Tymell Murphy) (5)
Player 5+ blocks	3/7/15 vs UAB (Adrian Diaz) (13)
Player Triple-Double	3/7/15 vs UAB (Adrian Diaz) (14 pts., 12, rbs, 13, blks.)

TEAM NOTES

FIU ALL-TIME IN OT

■ Overall Record: 24-35 (.407)

■ Home: 11-14 (FIU Arena: 9-12)

■ Away: 9-16, Neutral: 4-4

Date	W/L	Opponent
Nov. 20, 1981	L	at Augusta 67, FIU 66 (2 OT)
Jan. 18, 1982	W	FIU 81, at Florida Memorial 77
Feb. 18, 1982	W	at FIU 81, Florida Tech 73
Jan. 15, 1983	L	at Florida Memorial 114, FIU 107
Dec. 18, 1984	L	Fla. Southern 87, at FIU 84 (2 OT)
Dec. 23, 1985	L	Cheyney 54, at FIU 53
Jan. 21, 1986	W	at FIU 79, St. Thomas 78
Dec. 18, 1986	W	at FIU 94, Dartmouth 89
Jan. 16, 1987	W	at FIU 95, UMES 93 (2 OT)
Jan. 9, 1989	L	Arkansas State 88, at FIU 77
Feb. 7, 1989	W	FIU 105, at UCF 103 (2 OT)
Feb. 25, 1989	L	at Nicholls State 91, FIU 81
Dec. 30, 1991	L	at Louisiana 104, FIU 93 (2 OT)
Jan. 23, 1992	L	at SE Louisiana 81, FIU 79
Feb. 8, 1992	W	FIU 68, at Stetson 65
Jan. 14, 1993	W	FIU 69, at Georgia State 68
Feb. 20, 1993	L	at Centenary 84, FIU 81
March 3, 1994	L	Centenary 69, FIU 67
Dec. 10, 1994	L	VCU 76, at FIU 67
Jan. 21, 1995	L	Mercer 86, at FIU 76
March 3, 1995	W	FIU 65, SE La. 64
Feb. 5, 1996	W	at FIU 90, Jacksonville State 88
Feb. 29, 1996	W	FIU 58, Samford 55
Dec. 17, 1998	L	at Illinois-Chicago 78, FIU 70
Feb. 6, 1999	W	at FIU 73, Louisiana Tech 65
Nov. 20, 1999	L	Northern Illinois 98, at FIU 92
Dec. 18, 1999	L	St. Bonaventure 78, FIU 70
Dec. 23, 1999	L	Brigham Young 83, at FIU 75
Dec. 30, 2000	L	at North Texas 70, FIU 68
Jan. 16, 2001	L	at Arkansas State 57, FIU 56
Jan. 10, 2002	W	FIU 79, at North Texas 78
Nov. 26, 2002	W	FIU 68, at Princeton 65
Dec. 28, 2002	L	Duquesne 71, at FIU 68
Jan. 5, 2003	L	North Texas 94, at FIU 91
March 21, 2004	W	at FIU 63, New Orleans 58
Dec. 28, 2004	W	at FIU 74, Ohio 73
Jan. 11, 2005	L	at La Salle 74, FIU 72
Jan. 30, 2005	W	at FIU 118, UALR 114 (5 OT)
Nov. 29, 2005	W	at FIU 69, USF 64 (2 OT)
Dec. 20, 2005	L	at La Salle 70, FIU 61
Dec. 27, 2005	L	St. Bonaventure 69, FIU 65
Feb. 11, 2006	L	at Arkansas State 85, FIU 84
Feb. 28, 2007	L	at Florida Atlantic 91, FIU 88
Dec. 20, 2008	L	Tennessee-Martin 77, at FIU 76
Feb. 7, 2009	W	at FIU 80, Arkansas State 76
Dec. 20, 2009	W	FIU 80, at North Texas 70
Feb. 11, 2010	L	at South Alabama 69, FIU 65
Jan. 15, 2011	L	at Denver 79, FIU 70
Feb. 3, 2011	W	FIU 81, at Troy 80
Feb. 19, 2011	L	Florida Atlantic 80, at FIU 78
Nov. 14, 2011	W	FIU 79, George Mason
Jan. 14, 2012	L	at Louisiana 87, FIU 81
Feb. 23, 2012	L	Troy 75, FIU 70
Nov. 19, 2013	L	vs. Youngstown State 74, FIU 72
Jan. 2, 2014	L	at Florida A&M 93, FIU 88
Nov. 28, 2014	W	FIU 61, Wright State 59
Jan. 15, 2015	W	FIU 66, Marshall 62
Feb. 12, 2015	W	FIU 73, at Southern Miss 71
Nov. 22, 2015	L	vs. Oral Roberts 76, FIU 70
Dec. 6, 2015	L	vs. FGCU 84, FIU 76
Dec. 19, 2015	L	at Northern Illinois 78, FIU 75 (2 OT)

THE GLASS IS HALF FULL

■ With the Panthers shooting just 66.0 percent from the free-throw line on the year - 12th in Conference USA through the end of the regular season - it's obvious that they haven't been setting the world on fire from the charity stripe; that's why we prefer to look at the positive.

■ FIU's 75 percent (21-of-28) performance from the free-throw line against Southern Miss, on Jan. 16, marked the fifth straight game that the Panthers have shot better than 73 percent from the charity stripe, after shooting just 70 percent or better twice in the first 14 games of the season.

■ During the conference portion of the schedule, FIU is shooting at a 70.3 percent (248-of-353) clip which is eighth in Conference USA in league games.

■ In its second C-USA game of the season, against Western Kentucky on Jan. 7, FIU hit a blistering 94.4 percent (17-of-18) from the free throw line.

■ The Panthers posted their second-highest free throw percentage of the season, 81.0 percent (17-of-21), against Old Dominion on Jan. 30, and equaled that at FAU (17-of-21) on Feb. 27.

PANTHERS PICKED 10th IN C-USA PRESEASON POLL

■ The FIU Panthers were picked to finish 10th in the Conference USA preseason poll which was selected by the leagues 14 head coaches.

■ Defending Conference USA Tournament champion UAB picked up 11-of-14 first place votes claiming the top spot ... Old Dominion, who received three first place votes was picked second, while Middle Tennessee, UTEP and Louisiana Tech were slated third through fifth, respectively ... WKU, Rice, North Texas, Marshall and the Panthers round out the top 10 ... The rest of the C-USA coaches poll is as follows: 11. Charlotte, 12. Florida Atlantic, 13. UTSA, 14. Southern Miss.

DIAZ NAMED TO PRESEASON ALL-C-USA TEAM

■ Senior forward Adrian Diaz was named to the preseason All-Conference USA first team as selected by the league's 14 head coaches.

■ Diaz averaged 13.0 points- and 6.9 rebounds-per-game last season, to go along with a C-USA best 3.0 blocked shots per game ... His blocked shot average was also good enough for seventh in NCAA Division I ... For his efforts on the defensive end of the floor, last season, Diaz was named to the C-USA All-Defensive Team at the conclusion of the season.

WRIGHT AND CAPKO JOIN FIU STAFF

■ FIU Head Coach Anthony Evans added two veteran coaches to his staff during the offseason in Spencer Wright and Chris Capko.

■ Wright spent the last seven seasons as an assistant at Mercer, where he joined the staff in 2008-09 ... He worked in that capacity for two seasons before being promoted to associate head coach in July 2010.

■ Wright was side-by-side with Head Coach Bob Hoffman as the pair presided over the most successful seven-year stretch in program history ... Since his arrival at Mercer, the Bears produced a 146-98 record, including a 27-9 season in

2013-14, highlighted by the NCAA Tournament second round upset of No. 6 Duke ... The win over Duke was the latest in a series of high-major victories claimed by Wright's Mercer teams ... In addition to the Blue Devils, the Bears also topped Ole Miss, Seton Hall, Tennessee, Alabama (twice), Florida State, Georgia Tech and Auburn during his time ... In his final four years at Mercer, Wright was on the sidelines for March wins in the NCAA, NIT, CIT and CBI tournaments.

■ At his previous position with the Rio Grande Vipers of the NBA D-League, Wright worked with NBA first-round draft picks Aaron Brooks, Shannon Brown, C.J. Watson, Steve Novak and Desmond Farmer, as well as second-round pick Cedric Simmons.

■ Capko comes to FIU after spending two seasons as the Director of Basketball Operations for the USC men's basketball program ... During his two seasons at USC, Capko played an integral role in helping guard Jordan McLaughlin earn a spot on the All-Pac 12 Rookie Team ... In addition, he helped oversee the team's academic success in 2014-15 as they set a program record for highest team GPA ... Capko also assisted the rest of the USC staff in establishing strong recruiting classes during his two seasons ... USC's 2015 class was ranked 20th nationally by Rivals, 22nd by Scout and 30th by ESPN ... In 2014, the Trojan class was ranked 12th by Scout, 16th by ESPN and 23rd by Rivals.

■ Before his time at USC, Capko spent the previous two seasons as an assistant men's basketball coach at Georgia Southern, and prior to that at he served as assistant coach at Stetson for two seasons (2010 and 2011) ... During the 2010-11 season, Stetson recorded victories over Wake Forest and Atlantic Sun Conference Champion East Tennessee State.

FIU's Largest in 2015-16

Lead	32 vs. Trinity Baptist (71-39)
Deficit	25 vs. North Florida (94-69)
Margin of victory	32 vs. Trinity Baptist
Margin of defeat	22 vs. North Florida (94-72)
Halftime lead	19 vs. UT Martin (42-23)
Halftime deficit	18 at Rice (52-34)
Deficit in win	11, 2X last at Western Kentucky
Halftime deficit in win	0
Lead in loss	18 vs. Stetson (81-75)
Halftime lead in loss	7 vs. Oral Roberts (71-62)

FIU: Home, Road & Neutral

Category	Home	Road	Neutral
Record	7-9	5-8	1-1
Field Goal%	47.8%	46.6%	44.0
3-Pt. Field Goal%	34.3%	36.6%	47.2
Free Throw%	64.2%	68.6%	66.7
Oppt. Field Goal%	40.2%	41.0%	39.7
Oppt. 3-Pt. Field Goal%	31.9%	33.2%	28.2
Oppt. Free Throw%	65.7%	70.2%	70.5
Rebounding Avg.	36.2	39.2	33.0
Rebounding Margin	+0.9	+4.7	-4.0
Assists/Gm.	12.5	12.1	11.5
Turnovers/Gm.	12.8	12.5	15.5
Blocks/Gm.	5.6	3.4	6.5
Steals/Gm.	6.1	3.8	5.5
Points/Gm.	70.6	71.7	69.5
Points Allowed/Gm.	66.9	72.9	69.0

TEAM NOTES



THE BEACH IS BACK!

■ FIU gained lots of national attention during the 2013-14 season after Lime Court at FIU Arena floor was resurfaced with a one-of-a-kind beach themed look ... Due to structural damage to the floor that occurred during the offseason, FIU used a temporary floor during the 2014-15 season covering up the beach themed court ... The floor came from the Honda Center in Anaheim, Calif., which was used for the 2014 NCAA Tournament ... Following the 2014-15 season, the floor was replaced and the beach-themed court has returned, along with brand new lower level seating.

■ As a player, Capko spent his first semester in the basketball program at the University of Florida under former Gator Head Coach Billy Donovan, before transferring to USF in Tampa where he played for three years ... As a junior he was fifth in the Big East in assists and as a senior he was the Bulls' team captain.

35 YEARS OF ROUND BALL ON THE WEST SIDE

■ The 2015-16 men's basketball season marks the program's 35th year ... FIU began men's basketball during the 1981-82 season ... That year, led by Head Coach Rich Walker, the Panthers finished 11-16 ... Including Walker,

the program has had eight head coaches including Bob Weltlich (1990-95), Shakey Rodriguez (1995-00), Donnie Marsh (2000-04), Sergio Rouco (2004-09), Isiah Thomas (2009-12), Richard Pitino (2012-13) and Anthony Evans (2013-present).

2015-16 HONORS & AWARDS

Adrian Diaz

- Preseason All-Conference USA
- All-Tournament, JMU Men Against Breast Cancer Classic
- Conference USA Player of the Week (Nov. 16-22)

- Conference USA Player of the Week (Nov. 30-Dec. 6)
- HoopsHD Preseason All-Conference USA
- Conference USA Co-Player of the Week (Dec. 28-Jan. 3)
- All-Conference USA (Second Team)

2015-16 @ FIUHOOPS PANTHERS



(L-R): Kimar Williams, Eric Nottage, Jason Boswell, Elmo Stephen, Cameron Smith, Hassan Hussein, Adrian Diaz, Nate Brown Bull, Mike Douglas, Daviyon Draper, Donte McGill, Ray Rodriguez

IN THE C-USA STATS

Overall Team Statistics (through the end of the regular season)

Category	Leader	FIU
Scoring Offense	MAR (85.8)	11th (71.0)
Scoring Defense	ODU (62.4)	4th (69.6)
Scoring Margin	UAB (+10.1)	6th (+1.4)
Free Throw %	Rice (.742)	12th (.660)
Field Goal %	UAB (.483)	2nd (.470)
Field Goal % Def.	ODU (.400)	2nd (.405)
3-pt FG %	MT (.387)	4th (.363)
3-pt FG % Def.	ODU (.308)	4th (.323)
3-pt FG Made	MAR (9.9)	13th (5.6)
Rebounding Offense	ODU (38.8)	5th (37.2)
Rebounding Defense	ODU (33.2)	5th (35.1)
Rebounding Margin	ODU (+5.4)	5th (+2.2)
Blocked Shots	UAB (6.3)	2nd (4.7)
Assists	UAB (18.7)	10th (12.3)
Steals	LA Tech (7.5)	13th (5.1)
Turnover Margin	LA Tech (+2.2)	14th (-2.7)
Assist/TO Ratio	UAB (1.5)	11th (1.0)
Offensive Rebounds	ODU (13.2)	9th (9.9)
Defensive Rebounds	UAB (27.6)	T3rd (27.3)

Individual Statistics (through the end of the regular season)

Category	Player, Rank (Avg./Pct.)
Scoring	Donte McGill, T8th (15.8)
	Daviyon Draper, T8th (15.8)
	Adrian Diaz, 11th (15.3)
Rebounding	Adrian Diaz, 6th (7.7)
	Daviyon Draper, 10th (7.1)
	Adrian Diaz, 1st (.652)
Field Goal %	None
Assists	None
Free Throw %	Donte McGill, 11th (.788)
Steals	None
3-pt FG %	Donte McGill, 5th (.423)
	Daviyon Draper, 13th (.390)
3-pt FG Made	None
Blocked Shots	Adrian Diaz, 2nd (2.9)
Assist/TO Ratio	None
Offensive Rebounds	Adrian Diaz, 6th (3.0)
Defensive Rebounds	Daviyon Draper, 7th (5.6)
	Adrian Diaz, 11th (4.7)
Minutes Played	Daviyon Draper, 1st (35.3)

IN THE NCAA STATS

Overall Team Statistics (through March 5)

Category	Rank
Scoring Offense	232nd (71.0)
Scoring Defense	118th (69.6)
Scoring Margin	173rd (1.4)
Rebound Margin	118th (2.2)
Assists Per Game	248th (12.3)
Blocked Shots Per Game	43rd (4.7)
Steals Per Game	285th (5.1)
Turnovers Per Game	183rd (12.8)
Turnover Margin	322nd (-2.7)
Assist Turnover Ratio	241st (1.0)
Field-Goal Percentage	38th (.470)
Field-Goal Percentage Defense	46th (.405)
Three-Point Field Goals Per Game	305th (5.6)
Three-Point Field-Goal Percentage	99th (.363)
Three-Point Field-Goal Percentage Defense	65th (.323)
Free-Throw Percentage	304th (.660)
Won-Lost Percentage	234th (.419)

Individual Statistics (Approx. in the top 60 through March 5)

Category	Player, Rank (Pct./Avg.)
Field Goal Percentage	Adrian Diaz, 6th (.652)
Blocked Shots Per Game	Adrian Diaz, 8th (2.9)
Total Blocked Shots	Adrian Diaz, 7th (91)
Total Field Goals Made	Daviyon Draper, 66th (190)
Free Throw Attempts	Adrian Diaz, 55th (197)
Offensive Rebounds Per Game	Adrian Diaz, 69th (3.0)

TEAM NOTES



DIAZ BATTLES ON AND OFF THE COURT

■ FIU basketball standout Adrian Diaz sat down with WFOR TV reporter Mike Cugno and talked about his constant battle with fighting diabetes. Scan the QR code, on the right, with your mobile device to see the feature that aired on WFOR CBS Miami on Jan. 15, 2016.



@FIUHOOPS PHOTO ROSTER



JASON BOSWELL
6-6, 205, Junior
Bronx, N.Y.



DONTÉ MCGILL
6-3, 185, Junior
Newark, Del.



KIMAR WILLIAMS
6-1, 170, Freshman
Brooklyn, N.Y.



ELMO STEPHEN
6-7, 200, Junior
Brooklyn, N.Y.



HASSAN HUSSEIN
6-9, 205, Sophomore
Lorton, Va.



RAY RODRIGUEZ
6-2, 195 Junior
Miami, Fla.



ERIC NOTTAGE
6-2, 180, Sophomore
Miami, Fla.



ADRIAN DIAZ
6-10, 230, Senior
Miami, Fla.



CAMERON SMITH
6-7, 210, Sophomore
Tallahassee, Fla.



MICHAEL DOUGLAS
6-5, 190, Freshman
Sachse, Texas



DAVIYON DRAPER
6-7, 217, Senior
Los Angeles, Calif.



Nate Brown Bull
7-1, 215, Freshman
Kyle, S.D.



ANTHONY EVANS
Head Coach
Third Season



MIKE GILLIAN
Assistant Coach
Second Season



SPENCER WRIGHT
Assistant Coach
First Season




CHRIS CAPKO
Assistant Coach
First Season




JARRETT LOCKHART
Director of Operations
Second Season



MIKE OLIVA
Assistant Director of Operations
Fourth Season



BEN MCGRATH
Athletic Trainer
Third Season



THOMAS CARROLL
Strength and Conditioning Coach
Fourth Season

PLAYER NOTES

ONCE AGAIN, DIAZ NAMED C-USA PLAYER OF THE WEEK

■ Adrian Diaz became the league's first three-time recipient, this season, of the Conference USA Player of the Week honor (shared the honor), when he was recognized for the week ending Jan. 3 ... Diaz averaged 18.0 points, 10.0 rebounds and 3.0 blocked shots-per-game in helping FIU to a 2-0 record during the week ... This is the third C-USA Player of the Week honor of the season for Diaz and the fourth of his career (March 9, 2015, Nov. 23, 2015 and Dec. 2, 2015).



■ Diaz earned his second C-USA Player of the Week honor, when he was recognized for the week ending Dec. 6 ... Diaz averaged 19.3 points-per-game, 8.3 rebounds-, 5.0 blocked shots- and 35.0 minutes-per-game during the week.

■ Diaz earned his first honor of the year, when he was tabbed C-USA Player of the Week for the week ending Nov. 22 ... The Miami native averaged 15 points-, 11 rebounds- and 4.3 blocks-per-game in four games during the week, as the Panthers logged a 2-2 record.

DIAZ BECOMES ALL-TIME BLOCKED SHOT LEADER AT FIU

■ Just 40 seconds into the second half against Stetson, on Nov. 30, Adrian Diaz blocked a Brian Pegg layup and in doing so became FIU's all-time leader in blocked shots, surpassing Dwight Stewart (1988-93) and his 126 career rejections ... Diaz had, a then, season-high six blocks against the Hatters to go along with a season-best 24 points.

■ Diaz recorded a season-high eight blocked shots against Charlotte on Jan. 28 ... That equaled his second highest blocks total of his collegiate career ... He currently has 190 rejections for his career at FIU.

FIU Career Shot Block Leaders

1. Adrian Diaz (2014-16)	190
2. Dwight Stewart (1988-93)	126
3. Russell Hicks (2007-08)	90
4. Tymell Murphy (2012-14)	83
5. Taurance Johnson (2001-04)	74

DIAZ REACHES 1,000 CAREER COLLEGIATE POINTS

■ With his first field goal of the game at Rice on Feb. 20, Adrian Diaz reached the 1,000-point plateau for his collegiate career (at both Kansas State and FIU) ... He hit the mark with 12:58 left in the first half on a layup ... He currently has 1,047 points for his collegiate career.

DIAZ CONTINUES TO REACH MILESTONES

■ With his 1,000th career-point (at Kansas State and FIU) behind him, Adrian Diaz is now looking to become just the seventh player in FIU history to score 1,000 career points with the Panthers ... He currently has 903 career points at FIU which is 11th on the school's all-time list.

■ On Feb. 4 at UAB, Diaz pulled down his 500th career-rebound with a five-rebound performance ... He currently has 563 career rebounds, 468 with FIU.

Both of these milestones encompass his time at both Kansas State and FIU unless noted.



ADRIAN DIAZ "THE HIALEAH HAMMER"

2015-16 NCAA LEADERS (THRU MARCH 3): BLOCKED SHOTS PER GAME

1. Tai Odiase, Ill.-Chicago	3.23
2. Chris Boucher, Oregon	3.16
3. Vashil Fernandez, Valparaiso	3.13
4. Jameel Warney, Stony Brook	3.10
T5. William Lee, UAB	3.03
Laron Smith, Bethune-Cookman	3.03
7. Luke Kornet, Vanderbilt	2.96
8. ADRIAN DIAZ, FIU	2.94



■ The Hialeah Hammer: Diaz Among the Nation's Best

After recording just 15 blocked shots total in two seasons at Kansas State, Adrian Diaz elevated himself into the upper echelon of the nation's top shot blockers during the 2014-15 campaign. Now he looks to take advantage of his senior season to continue his upward trajectory.

2015-16 NCAA LEADERS (THRU MARCH 3): TOTAL BLOCKED SHOTS

1. Chris Boucher, Oregon	98
2. Tai Odiase, Ill.-Chicago	97
T3. Vashil Fernandez, Valparaiso	94
William Lee, UAB	94
Laron Smith, Bethune-Cookman	94
6. Jameel Warney, Stony Brook	93
T7. ADRIAN DIAZ, FIU	91
Egidijus Mockevicius, Evansville	91



PLAYER NOTES

ADRIAN DIAZ NOTES

■ Adrian Diaz' play this season has proven that he is one of the top players in Conference USA this year ... The Miami native is currently third on the team in scoring, netting 15.3 points-per-game, and leads the team on the glass grabbing 7.7 rebounds-per-contest ... He is also shooting an impressive 65.5 percent (173-of-264) from the floor.

■ Diaz' 65.2 percent from the field is good enough for sixth in the nation (through games of March 5).

■ Diaz also finds himself among the league leaders, in Conference USA, in several statistical categories, through the end of the regular season, listed below:

Diaz's Top 15 rankings in Conference USA in 2015-16

1.	Field Goal Percentage	65.2 percent
2.	Blocked Shots	2.9 bpg
6.	Rebounding	7.7 rpg
6.	Offensive Rebounds	3.0 rpg
11.	Scoring	15.3 ppg
11.	Defensive Rebounds	4.7 rpg

■ Diaz's presence on the floor is felt in many ways, but not the least of which is on the defensive end of the floor ... Diaz has recorded 91 blocked shots this season for an average of 2.9 blocks per game ... That is second in C-USA and is eighth in NCAA Division I ... Diaz's 91 total blocks on the year is seventh nation (through games of March 5).

■ Diaz' eight rejections against Charlotte, on Jan. 28, matched the second highest blocks total of his career.

■ Diaz has recorded three or more blocks in 16 of the Panthers' 31 games this season, and 32 times in 64 career games played at FIU ... In addition, Diaz has blocked at least one shot in 32 out of 35 games, dating back to last season, and in 43-of-48 games dating back to last year.

■ Diaz' 19-game consecutive blocked shot streak came to an end on Jan. 9 at Marshall ... Prior to that game against the Thundering Herd, Diaz last went without a blocked shot against Western Kentucky on Feb. 28, 2015 ... He seemed to recover nicely, however, rejecting four shots in the next game against Louisiana Tech (Jan. 14).

■ Last year Diaz set a FIU single-season record for blocked shots with 99 ... His blocked shot average (3.0 bpg) led C-USA, and was good enough for seventh in Division I.

■ With his one blocked shot against UTSA on Jan. 21, Diaz moved past Russell Hicks (2007-08) and into sole possession of second on FIU's single season blocked shot list.

FIU Single Season Blocked Shot Leaders

1.	Adrian Diaz (2014-15)	99
2.	Adrian Diaz (2015-16)	91
3.	Russell Hicks (2007-08)	60
4.	Jabari Brown (1999-00)	58
5.	Taurance Johnson (2001-02)	55

■ The Miami native also set a school record for shots blocked in a single game, with 13 versus UAB on March 7, 2015, and tied the C-USA mark with Hassan Whiteside, of Marshall, who accomplished the feat on Feb. 27, 2010 ... For his efforts against UAB, Diaz was named the Conference USA Player of the Week for the week ending March 9, 2015.

■ Offensively, Diaz has shot better than 60 percent from the field in 20-of-31 games this season, including a perfect 100 percent (6-of-6) from the field at Binghamton on Dec. 22, en route to 16 points.

■ Diaz has shot better than 66 percent in 12 of his last 20 games entering the Conference USA Tournament, shooting 67.9 percent (108-of-159) during that stretch.

■ He also shot at an 83.3 percent (5-of-6) clip against James Madison (Nov. 20), 87.5 percent (12-of-14) vs. Stetson on Nov. 30, 85.7 percent (6-of-7) against Florida A&M on Dec. 29 and 80.0 percent (4-of-5) at UTSA on Jan. 21.

Diaz's games of 60 percent or better from the field:

100.0 percent (6-of-6)	at Binghamton (Dec. 22)
87.5 percent (12-of-14)	vs. Stetson (Nov. 30)
85.7 percent (6-of-7)	vs. Florida A&M (Dec. 29)
83.3 percent (5-of-6)	at James Madison (Nov. 20)
80.0 percent (4-of-5)	vs. UTEP (Feb. 11)
80.0 percent (4-of-5)	at UTSA (Jan. 21)
75.0 percent (6-of-8)	vs. Florida Atlantic (Jan. 3)
72.7 percent (8-of-11)	vs. Old Dominion (Jan. 30)
72.2 percent (8-of-11)	at North Texas (Feb. 18)
72.2 percent (8-of-11)	at North Florida (Dec. 16)
70.0 percent (7-of-10)	vs. Charlotte (Jan. 28)
70.0 percent (7-of-10)	at UTEP (Jan. 23)
66.7 percent (8-of-12)	vs. FGCU (Dec. 6)
66.7 percent (6-of-9)	vs. UTSA (Feb. 13)
66.7 percent (6-of-9)	vs. UT Martin (Nov. 21)
66.7 percent (4-of-6)	vs. Louisiana Tech (Jan. 14)
66.7 percent (4-of-6)	at Western Kentucky (Jan. 7)
62.5 percent (5-of-8)	at UAB (Feb. 4)
62.5 percent (5-of-8)	vs. Trinity Baptist (Nov. 13)
60.0 percent (6-of-10)	vs. Florida Memorial (Nov. 16)

Miscellaneous FIU Statistics

Double Figure Scorers

Adrian Diaz	25
Daviyon Draper	25
Donte McGill	22
Jason Boswell	6
Elmo Stephen	6
Kimar Williams	3
Eric Nottage	3
Cameron Smith	2
Ray Rodriguez	1
Michael Douglas	1

Double-Doubles

Ardian Diaz	7
Daviyon Draper	7
Cameron Smith	1

Games Leading (Sharing) Scoring Honors

Dayvion Draper	9
Adrian Diaz	8 (2)
Donte McGill	6 (1)
Elmo Stephen	3
Cameron Smith	(1)
Jason Boswell	(1)

Games Leading (Sharing) Rebounding Honors

Adrian Diaz	11 (6)
Daviyon Draper	7 (3)
Donte McGill	3 (1)
Cameron Smith	2 (1)
Eric Nottage	(2)
Elmo Stephen	(1)
Jason Boswell	(1)

MEDIA INFORMATION

Interviews - General

ALL INTERVIEWS, both on the local and national levels with the FIU men's basketball team are coordinated by Michael Hogan, men's basketball media relations contact.

The FIU Athletic Media Relations Department has the right to refuse any interview request. Contacting student-athletes, coaches and staff without permission from the FIU Athletic Media Relations Department is not permissible and may result in revocation of credentials.

Student-Athlete Interviews

Interviews should be scheduled at least 24 hours in advance through the FIU Media Relations Department (305-348-1496). While several interviews are conducted over the phone, the FIU Athletic Media Relations Department will never give out student-athlete's cell phone numbers or private contact information. In-person interviews will take place, either in the FIU Athletic Media Relations Department (FIU Arena Room 211) or after practice. Please contact the FIU Athletic Media Relations Department for ALL interview requests. Other accommodations can be arranged through the Athletic Media Relations Department.

Coaches and Staff Interviews

Interviews with Head Coach Anthony Evans must come through the FIU Athletic Media Relations Department. Interviews should be scheduled at least 24 hours in advance. No member of the FIU staff may be interviewed without permission by the FIU Athletic Media Relations Department. Personal numbers of both coaches and staff members will not be given out.

Covering Practice

All practices are closed to the media, as are walk-throughs, at FIU Arena on the day of all home games. Head Coach Anthony Evans and selected student-athletes will be made available after practice. Media members must contact the FIU Athletic Media Relations Department (Michael Hogan - Men's Basketball Contact) if they wish to attend post-practice or to set up interviews. No interview will be granted without the permission of the FIU Athletic Media Relations Department.

Pre-Game Interviews

FIU players will not be available for any media activities on game day.

Post-Game Interviews

The athletic media relations staff at FIU is aware of the importance of media coverage and places great importance on the role of the media insofar as it interacts with their respective duties. To ensure the most workable situation for members of both entities, the following procedures must be observed:

1. The FIU men's basketball program will observe a brief NCAA-prescribed cooling off period before beginning post-game interviews.

2. A post-game press conference will be conducted in Room 272 of FIU Arena with Head Coach Anthony Evans and selected student-athletes.

3. Post-game interviews will NOT be held on the court.

Each visiting team will set its own post-game interview policies and procedures, which will be announced on game day. Check with the opposing media relations staff if you have any further questions.

PLAYER NOTES

■ Dating back to last year, Diaz has shot 50 percent or better from the field in 30 of his last 34 games, in 34 of his last 39, and 46 of his last 52 times taking the court.

■ Diaz has recorded 14 double-doubles during his career, with all of them coming during his time playing with FIU ... Diaz started his collegiate career at Kansas State.

Diaz's career double-double games:

17 pts./10 rbs.	Feb. 27, 2016	at Florida Atlantic
12 pts./10 rbs.	Feb. 20, 2016	at Rice
23 pts./15 rbs.	Jan. 3, 2016	vs. Florida Atlantic
16 pts./18 rbs.	Dec. 22, 2015	at Binghamton
14 pts./11 rbs.	Nov. 22, 2015	vs. Oral Roberts
12 pts./10 rbs.	Nov. 20, 2015	at James Madison
17 pts./14 rbs.	Nov. 16, 2015	vs. Florida Memorial
15 pts./11 rbs.	Nov. 13, 2015	vs. Trinity Baptist
11 pts./10 rbs.	Feb. 12, 2015	at Southern Miss
12 pts./11 rbs.	Feb. 7, 2015	vs. UTEP
22 pts./10 rbs.	Feb. 5, 2015	vs. UTSA
12 pts./10 rbs.	Jan. 31, 2015	at Charlotte
27 pts./11 rbs.	Jan. 4, 2015	at FAU
10 pts./11 rbs.	Nov. 21, 2014	vs. Florida Memorial

■ In the Panthers' game against UAB on March 7, 2015, Diaz made school history recording FIU's first ever triple-double, in the 70-66 win over the eventual Conference USA Tournament champions ... Diaz scored 14 points and grabbed 12 rebounds to go along with his record breaking 13 blocked shots ... Diaz was only one of 14 players in Division I to record a triple-double last season ... Diaz also posted six double-doubles on the season.

■ Diaz recorded a career-high 18 rebounds at Binghamton on Dec. 22 ... He surpassed his previous mark of 14 rebounds, set earlier this season against Florida Memorial on Nov. 16.

■ Diaz has recorded double-figure rebounds in seven games this season, and in 15 games during his collegiate career, including his time at Kansas State (14 at FIU).

■ Diaz had his second-highest rebounding total of his career, 15, against Florida Atlantic on Jan. 3 ... Six of those 15 rebounds came on the offensive glass, and tied his season-high.

■ During his first season at FIU, after transferring from Kansas State, Adrian Diaz made his presence felt on the floor and in the record books in 2014-15 ... Diaz is the Panthers top returning leader in points (13.0 ppg), rebounds (6.9 rpg) and blocked shots-per-game (3.0 bpg), from 2014-15 ... He finished last season second on the team in scoring and tied for 18th in Conference USA.

■ Diaz scored in double figures in 22 of the 33 games he played in during 2014-15, and recorded 20 or more points four times, including a career-high 33 points at Georgia Southern (Nov. 24, 2014) ... During a three-game stretch, from Dec. 21, 2014 through Jan. 4, 2015, Diaz averaged 25.0 points per game against Hartford (29), Florida A&M (19) and Florida Atlantic (27).

Diaz's 20-plus point games at FIU

33	Nov. 24, 2014	at Georgia Southern
29	Dec. 21, 2014	at Hartford
27	Jan. 4, 2015	at Florida Atlantic
24	Nov. 30, 2015	vs. Stetson
23	Feb. 18, 2016	at North Texas
23	Jan. 3, 2016	vs. Florida Atlantic
22	Feb. 5, 2015	vs. UTSA
21	Jan. 30, 2015	vs. Old Dominion
20	Jan. 23, 2015	at UTEP

DAVIYON DRAPER NOTES

■ Through the end of the regular season, Daviyon Draper is tied for the team scoring lead, averaging 15.8 points-per-game, and second on team in rebounding, grabbing 7.1 rebounds-per-game ... He is also tied for eighth in scoring in Conference USA, and eighth in scoring in C-USA games, through the end of the regular season, averaging 17.8 points-per-game.

■ Draper started the season scoring in double figures in six-straight games played (missed one game - Oral Roberts on Nov. 22 - due to injury) which was his longest such streak of his career at FIU ... That stretch came to a halt on Dec. 4 versus Elon, when he netted just eight points ... Draper surpassed that six-game double-figure scoring streak with his 17-point effort at UTEP on Jan. 23 ... His double-figure scoring streak is currently at 18 games.

■ Dating back to last year, Draper has scored in double figures in 32 of his last 35 games.

■ Draper has been consistent from the field hitting 45.6 percent (190-of-417) from the floor, through the end of the regular season ... He has shot 50 percent or better in 15 of his 30 games played ... Including last season, Draper has shot 50 percent or better from the field in 29 of his 61 career games for FIU.

■ Draper shot a season-high 72.7 percent (8-of-11) from the field versus UTSA on Feb. 13, including 2-of-2 (100.0 percent) from behind the three-point arc, for 18 points.

■ Draper shot 66.7 percent (10-of-15) from the field against Charlotte on Jan. 28, en route to his 24 points.

■ The Los Angeles native surpassed his career-high of 25 points with a 26-point effort at Rice on Feb. 20 ... Draper shot 64.3 percent (9-of-14) from the field, including 66.7 percent (4-of-6) from behind the three-point arc.

■ Draper's previous career-high was a 25-point effort at Marshall on Jan. 9 ... He was 11-of-21 (52.4 percent) from the field and 3-of-4 (75.0 percent) from the free-throw line ... He then tied his career-high with a 25-point night at Middle Tennessee on Feb. 6 ... He was 11-of-16 from the field (61.1 percent) and 2-of-3 (66.7 percent) from behind the three-point arc.

■ Just one-game prior to setting his previous career scoring mark against Marshall, Draper tied his career-high with a 21-point outing - including 14 points in the first half - versus Western Kentucky on Jan. 7 ... Draper was 10-of-19 (52.6 percent) from the field in helping the Panthers to the win.

■ Draper's most recent double-double came at Florida Atlantic on Feb. 27 with a 21-point, 13-rebound performance ... He has seven double-doubles on the season, and eight for his career.

■ Two times this season, Draper recorded back-to-back double-doubles with a 17-point, 10-rebound effort at UTEP on Jan. 23 ... That came one game after he logged a 11-point, 12-rebound effort at UTSA on Jan. 21.

■ Draper recorded his fourth-career double-double - and his third in a four-game stretch - after logging 15 points and a career-high 15 rebounds against Florida Atlantic on Jan. 3.

■ Draper posted back-to-back double-doubles when he netted 10 points and 10 rebounds against Northern Illinois on Dec. 19, and then with a 13-point, 10-rebound effort at Binghamton on Dec. 22 ... He recorded his first career double-double with a 15-point, 11-rebound outing on Jan. 17, 2015 against Western Kentucky.

DONTE MCGILL NOTES

■ Donte McGill ended the regular season averaging 15.8 points-per-game, which is tied for tops on the team - and is tied for eighth in Conference USA (through games of March 3) ... In addition, McGill is 12th in C-USA in scoring in league games, netting 16.6 points-per-game ... He has poured in double-figure points in 24 of his last 26 games, and 27 of his last 29 games played.

■ McGill is, surprisingly, third on the team in rebounding grabbing 4.5 boards-per-game, which includes 1.4 rebounds-per-game on the offensive glass from the guard position.

■ McGill has poured in 20-plus points in eight of his last 21 games and in 10 of his last 26 outings.

McGill's 20-plus point games at FIU

29	Jan. 14, 2016	vs. Louisiana Tech
25	Dec. 4, 2015	vs. Elon
24	Nov. 25, 2015	vs. LIU

PLAYER NOTES

23	Jan. 21, 2016	at UTSA
23	Dec. 19, 2015	at Northern Illinois
22	Jan. 3, 2016	vs. Florida Atlantic
22	Dec. 22, 2015	at Binghamton
21	Feb. 18, 2016	at North Texas
20	Feb. 13, 2016	vs. UTSA
20	Jan. 9, 2016	at Marshall

■ McGill poured in a career-high 29 points - 23 of which came in the first half - against Louisiana Tech on Jan. 14 ... He was 10-of-18 (55.6 percent) from the field, including 3-of-5 (60.0 percent) from three-point range, and a perfect 6-of-6 (100.0 percent) from the free-throw line ... McGill's 55.6 percent from the floor marked, a then, career-high.

■ McGill's new career-high for points surpassed his previous career-best that was established with a 25-point effort against Elon on Dec. 4 ... He shot 10-of-13 from the field (76.9 percent), including 1-of-1 from behind the three-point arc, and was 4-of-6 (66.7 percent) from the free-throw line in 30 minutes ... His 76.9 percent was a career-high field goal percentage ... He also paced the team - and shared game-high rebounding honors - with eight boards.

■ Against LIU, McGill logged a then career-high 24 points and was an impressive 5-of-8 from the field, including 2-of-3 from three-point range, and 12-of-13 from the free throw line ... Five of McGill's career-high nine rebounds came on the offensive glass.

■ McGill had a 22-point effort against Florida Atlantic, on Jan. 3, shooting 8-of-15 (53.3 percent) from the field, including 1-of-3 (33.3 percent) from three-point range, and 5-of-5 (100.0 percent) from the free-throw line.

■ On Jan. 7 at Western Kentucky, McGill logged 16 points, including the go-ahead - and eventually game-winning - three-point shot with 38 seconds left in the contest, putting the Panthers up 73-72 ... FIU would win the game 75-72.

■ McGill's third 20-point, or better, outing of the season came on Dec. 19, against Northern Illinois, when he posted a game-high 23 points, on 8-of-15 (53.3 percent) shooting from the field, including 4-of-5 (80.0 percent) from behind the three-point arc ... He was also 3-of-4 (75.0 percent) from the free-throw line ... In addition, he grabbed seven rebounds in 41 minutes during the double-overtime affair.

KIMAR WILLIAMS NOTES

■ Kimar Williams is averaging 3.9 points-per-game, through the end of the regular season, including 20 starts.

■ Williams has hit the glass hard this season from the guard position ... He currently is averaging 3.0 rebounds-per-game ... Williams had back-to-back nine- and eight-rebound outings versus Northern Illinois (Dec. 19) and Binghamton (Dec. 22), respectively ... He has grabbed at least three rebounds in 12 of the last 15 games, and 56 total rebounds during that stretch ... Williams fell one-rebound shy of tying his career-high with eight rebounds at Rice on Feb. 20.

■ Williams had the best outing of his short collegiate career, on Dec. 19 against Northern Illinois, when he fell just shy of a triple-double, posting 13 points to go along with nine rebounds and seven assists - all career highs.

■ After three sub-par games, Williams broke out again on Nov. 22 against Oral Roberts ... The Philadelphia native scored 11 points against the Golden Eagles, including the final six points in regulation ... Williams hit a three with 51 seconds left to cut the ORU lead to one, 60-59 ... After the Golden Eagles pushed the lead back to three, Williams sent the game to overtime, hitting the front-end of two free throws with 17 seconds remaining in regulation ... He then got his own rebound, on the missed second attempt, and converted a driving baseline layup with 14 seconds on the clock to knot the game at 62-all.

JASON BOSWELL NOTES

■ Jason Boswell is currently fifth on the team in scoring, averaging 5.1 points-per-game ... He is the only player on the Panthers' roster to start every game this season.

■ Boswell has scored double-figure points in six games this year, including a career-high 14 points against Oral Roberts on Nov. 22 ... Boswell netted 11 points on 57.1 percent (4-of-7)

shooting, from the field and 50.0 percent (2-of-4) shooting from three-point range against Louisiana Tech on Jan. 14.

■ Boswell fell just one-point shy of equaling his career-high, scoring 13 points versus FGCU, on Dec. 6, on 5-of-9 shooting (55.5 percent) from the field and 3-for-5 (60.0 percent) from three-point range ... He also tied his career-high for rebounds with five versus the Eagles.

■ Boswell recorded a career-high five steals on Nov. 30 against Stetson ... His five thefts against the Hatters equaled his season total coming into the contest.

ELMO STEPHEN NOTES

■ Elmo Stephen played his first career collegiate game, for FIU on Dec. 14 against North Florida, after missing the first nine games of the year with a stress fracture in his right leg ... Stephen tallied three points and grabbed two rebounds in his debut.

■ Stephen has made a big impact for the Panthers in his 22 games played ... He comes into the Conference USA Tournament averaging 7.6 points-per-game ... Against Florida A&M, on Dec. 29, Stephen poured in a career-high 18 points, on 6-of-10 (60.0 percent) shooting from the field; all coming from behind the three-point arc ... His six treys made also marked a career-high ... He equaled his career-high for points, with 18, against UTEP on Feb. 11, on 5-of-10 shooting (50.0 percent) from the field, including 3-of-7 (42.8 percent) from behind the arc, and 5-of-8 (62.5 percent) from the free throw line.

■ Stephen had a huge game in just his second outing with the Panthers, dropping in a, then, career-high 15 points on 5-of-11 (45.4 percent) shooting from the field and 4-of-8 (50.0 percent) from three-point range against Northern Illinois of Dec. 19 ... Stephen hit the game-tying three-point shot at the end of regulation that put the game into overtime.

CAMERON SMITH NOTES

■ Cameron Smith poured in a career-high 14 points and grabbed nine rebounds in 41 minutes versus Oral Roberts ... Smith also had two assists and two blocked shots.

■ Smith recorded his first career double-double with an 11-point, 12-rebound effort at North Florida on Dec. 14 ... His rebound total was also a career-high ... Smith shot 66.7 percent (4-of-6) from the field and was 3-of-3 (100.0 percent) from the free throw line against UNF.

■ Smith has made his presence felt this season on the defensive end of the floor ... He is currently tied for third on the team in blocked shots with 14 on the year (0.6 bpg), with seven of the nine coming in a seven game stretch ... He had two blocks in three-straight games against Oral Roberts on Nov. 22, against LIU on Nov. 25, and Stetson on Nov. 30, and one rejection against FGCU on Dec. 6 ... He rejected two shots against Florida A&M on Dec. 29 ... He has also rejected seven shots in his last 12 games.

ERIC NOTTAGE NOTES

■ Eric Nottage has posted double-figure scoring games in three games this season ... Nottage had an 11-point outing against Stetson on Nov. 30, shooting 4-of-10 (40.0 percent) from the field and 3-of-6 from three-point range (50.0 percent) ... That outing followed up a career-high 15-point effort against LIU Brooklyn on Nov. 25, shooting 4-of-4 from the field, including 3-of-3 from three-point range, and 4-of-4 from the free throw line.

■ Nottage fell just one-point shy of tying his career-high with 14 points against WKU on Jan. 7 ... Nottage was 4-of-5 (80.0 percent) from the field, including 4-of-4 from behind the three-point arc against the Hilltoppers.

■ Nottage recorded a career-high for rebounds with nine against Stetson on Nov. 30 ... He also set a career mark with six assists against Louisiana Tech on Jan. 14.

MICHAEL DOUGLAS NOTES

■ Michael Douglas had a career night on Feb. 4 against UAB off the bench for FIU ... Douglas netted 12 points on 4-of-6 shooting (66.7 percent) from the field and 2-of-4 from behind the three-point line and the charity stripe ... He also grabbed six rebounds against the Blazers, one off his career-high, in 23 minutes.

■ Douglas played, a then, career-high 14 minutes against James Madison, on Nov. 20, and recorded a career-best seven rebounds ... That came on the heels of a five-point effort against Florida Memorial on Nov. 16.



JASON BOSWELL

■ Guard • 6-6 • 205 • Junior
■ Bronx, N.Y. • Patrick School

1

Of Note ...

■ Had a perfect shooting night against Florida Memorial (Nov. 16) netting 10 points on 3-of-3 shooting from the field, and 2-of-2 from both the free throw line and behind the three-point arc ... Also tied career-highs with five rebounds and two steals.

■ Recorded his second-straight double-figure scoring game with 10 points against James Madison (Nov. 20) ... Was 4-for-7 from the field.

■ His 14 points against Oral Roberts (Nov. 22) was his highest point total since netting seven against Louisville (Dec. 5, 2014).

■ Logged a career-high five steals against Stetson (Nov. 30). Had 13 points against FGCU (Dec. 6) on 5-of-9 shooting from the field and 3-of-5 shooting from three-point range.

■ Recorded his first double-figure game in seven outings, netting 11 points against Louisiana Tech (Jan. 14) on 4-of-7 shooting from the field, including 2-of-4 from three-point range.

Career Highs

Points
14 vs. Oral Roberts (11/22/15)

Rebounds
5, 4X last vs. FGCU (12/6/15)

Assists
7 vs. North Texas (2/20/14)

Steals
5 vs. Stetson (11/30/15)

Blocked Shots
1, 8X last vs. Louisiana Tech (1/14/16)

Minutes
43 vs. Oral Roberts (11/22/15)

Field Goals
5, 2X last vs. FGCU (12/6/15)

Field Goals Attempts
9, 2X last vs. FGCU (12/6/15)

Three-Point Field Goals Made
3 vs. FGCU (12/6/15)

Three-Point Field Attempted
5 vs. FGCU (12/6/15)

Free Throws
6, 2X last at FAMU (1/2/14)

Free Throw Attempts
6, 2X last at FAMU (12/29/14)

2015-16 Game-by-Game

Opponent	M	FG	3FG	FT	O-D-R	PF	A	TO	B	S	PTS
N13 Trinity Baptist	27	3-7	0-3	1-2	1-1-2	1	3	1	0	0	7
N16 Florida Memorial	29	3-3	2-2	2-2	0-5-5	1	4	0	0	2	10
N20 at James Madison	37	4-7	2-4	0-0	1-0-1	5	2	1	0	2	10
N21 vs. UT Martin	36	3-7	1-3	1-2	1-1-2	4	3	2	1	0	8
N22 vs. Oral Roberts	43	4-7	2-2	4-4	1-2-3	4	3	3	0	0	14
N25 LIU Brooklyn	38	2-9	0-4	2-2	0-3-3	3	5	2	0	1	6
N30 Stetson	37	2-8	1-2	0-0	0-2-2	5	2	1	0	5	5
D4 Elon	15	1-3	1-2	0-0	0-3-3	2	1	2	1	0	3
D6 Florida Gulf Coast	37	5-9	3-5	0-0	1-4-5	3	2	1	0	0	13
D14 at North Florida	31	3-5	2-3	2-2	0-4-4	4	1	2	0	0	10
D19 at Northern Illinois	27	1-4	0-1	1-2	0-4-4	4	0	3	0	0	3
D22 at Binghamton	19	2-6	0-3	0-0	0-2-2	4	1	1	0	0	4
D29 Florida A&M	18	1-3	0-1	1-2	0-1-1	0	1	0	0	0	3
J3 Florida Atlantic	20	1-3	0-0	0-0	0-1-1	3	2	2	1	0	2
J7 at WKU	39	1-3	0-2	0-0	0-1-1	3	4	1	0	0	2
J9 at Marshall	25	0-2	0-1	0-0	0-1-1	3	2	0	0	0	0
J14 Louisiana Tech	33	4-7	2-4	1-2	2-2-4	5	2	1	1	2	11
J16 Southern Miss	30	1-4	1-2	0-2	0-3-3	2	2	0	0	0	3
J21 at UTSA	12	1-3	0-1	0-0	1-0-1	4	2	1	0	0	2
J23 at UTEP	27	2-4	1-3	1-2	0-1-1	3	1	2	0	0	6
J28 Charlotte	23	2-4	1-1	0-0	0-6-6	2	2	0	2	0	5
J30 Old Dominion	24	0-4	0-2	2-2	0-0-0	3	0	1	0	0	2
F4 at UAB	17	0-1	0-1	0-0	0-2-2	2	0	0	0	0	0
F6 at Middle Tennessee	22	0-1	0-1	2-2	0-2-2	0	0	0	0	0	2
F11 UTEP	16	2-3	1-1	0-0	0-2-2	4	1	2	0	0	5
F13 UTSA	25	3-5	0-2	0-3	1-3-4	3	1	0	1	1	6
F18 at North Texas	17	1-3	1-3	0-0	0-0-0	2	2	1	0	0	3
F20 at Rice	29	3-5	1-2	0-0	0-0-0	4	2	0	0	0	7
F27 at Florida Atlantic	24	0-4	0-1	2-2	0-1-1	4	1	0	0	0	2
M3 UAB	17	2-4	1-1	0-0	2-1-3	2	0	1	0	1	5
M5 Middle Tennessee	19	0-1	0-0	0-0	0-1-1	0	0	0	0	0	0
M8 C-USA First Round											
M9 C-USA Second Round											
M10 C-USA Quarterfinals											
M11 C-USA Semifinals											
M12 C-USA Championship											

Career Statistics

Year	GP-GS	Min/Avg	Total FG-FGA	Pct	3-Point FG-FGA	Pct	FT-FTA	Pct	Rebounds Off-Def-Tot	Avg	PF-FO	Ast	TO	Bk	Stl	Pts/Avg
2013-14	31-11	553/17.8	31-73	.425	5-22	.227	31-37	.838	7-29-36	1.2	55-1	56	48	3	13	98/3.2
2014-15	29-3	319/11.0	11-51	.216	3-20	.150	6-9	.667	4-18-22	0.8	38-0	19	32	2	10	31/1.1
2015-16	31-31	817/26.4	57-139	.410	23-63	.365	22-33	.667	11-59-70	2.3	89-3	52	31	7	14	159/5.1
Total	91-45	1689/18.6	99-263	.376	31-105	.295	59-79	.747	22-106-128	1.4	182-4	127	111	12	37	288/3.2



KIMAR WILLIAMS

■ Guard • 6-1 • 170 • Freshman
■ Philadelphia, Pa. • Constitution

4

Of Note

■ Poured in 10 points on 3-of-4 shooting from the field, and 4-of-6 from behind the three-point arc, in his collegiate debut off the bench ... Played just 19 minutes on the opener ... Dished out a game and career-high five assists to go along with five rebounds.

■ Williams tallied a career-high 11 points against Oral Roberts, with six of the 11 coming in the final 51 seconds of regulation to eventually send the game into overtime.

■ Had the best game of his short collegiate career, falling just shy of a triple-double ... Scored a 13 points, grabbed nine rebounds, and handed out seven assists - all career highs - against Northern Illinois (Dec. 19).

■ Had eight points, six rebounds, three steals and an assist in 34 minutes against Old Dominion (Jan. 30).

■ Tied his career-high for assists with seven against UTEP (Feb. 11).

Career Highs

Points
13 at Northern Illinois (12/19/15)

Rebounds
9 at Northern Illinois (12/19/15)

Assists
7, 2X last vs. UTEP (2/11/16)

Steals
4 vs. Trinity Baptist (11/13/15)

Blocked Shots
1 vs. LIU Brooklyn (11/25/15)

Minutes
45 at Northern Illinois (12/19/15)

Field Goals
4, 2X last at Binghamton (12/22/15)

Field Goals Attempts
11 at Northern Illinois (12/19/15)

Three-Point Field Goals Made
2, 3X last at North Texas (2/18/16)

Three-Point Field Attempted
2 at Northern Illinois (12/19/15)

Free Throws
6 vs. Old Dominion (1/30/16)

Free Throw Attempts
7 vs. UTEP (2/11/16)

2015-16 Game-by-Game

Opponent	M	FG	3FG	FT	O-D-R	PF	A	TO	B	S	PTS
N13 Trinity Baptist	19	3-4	0-0	4-6	1-4-5	0	5	0	0	4	10
N16 Florida Memorial	12	0-0	0-0	0-0	0-0-0	4	1	1	0	0	0
N20 at James Madison	16	0-1	0-0	0-0	0-2-2	1	1	4	0	0	0
N21 vs. UT Martin	16	1-2	1-1	0-0	0-0-0	2	4	3	0	1	3
N22 vs. Oral Roberts	27	3-8	1-1	4-6	1-4-5	3	3	0	0	2	11
N25 LIU Brooklyn	19	1-2	0-1	1-4	0-2-2	0	3	0	1	1	3
N30 Stetson	8	0-2	0-0	2-2	0-0-0	1	1	1	0	0	2
D4 Elon	26	3-4	0-1	2-3	0-1-1	2	3	1	0	2	8
D6 Florida Gulf Coast	17	1-2	0-0	2-3	0-1-1	1	5	2	0	1	4
D14 at North Florida	21	3-5	0-0	0-3	0-2-2	2	3	2	0	1	6
D19 at Northern Illinois	45	4-11	0-2	5-6	2-7-9	3	7	2	0	2	13
D22 at Binghamton	36	4-7	0-1	0-0	2-6-8	2	6	2	0	0	8
D29 Florida A&M	23	3-5	0-0	0-0	0-1-1	0	3	3	0	1	4
J3 Florida Atlantic	17	0-2	0-0	0-0	0-1-1	5	1	2	0	0	0
J7 at WKU	11	1-1	0-0	0-0	0-0-0	0	1	1	0	0	2
J9 at Marshall	14	1-3	0-0	0-0	0-3-3	0	1	0	0	1	2
J14 Louisiana Tech	16	2-4	0-1	0-0	0-3-3	1	4	0	0	0	4
J16 Southern Miss	16	0-3	0-0	1-2	1-2-3	1	0	0	0	0	1
J21 at UTSA	8	1-1	0-0	0-1	0-3-3	4	0	1	0	0	2
J23 at UTEP	19	2-6	0-2	1-3	0-3-3	0	3	1	0	1	5
J28 Charlotte	15	0-2	0-0	0-1	0-1-1	2	1	1	0	0	0
J30 Old Dominion	34	1-7	0-0	6-6	2-4-6	2	1	0	0	3	8
F4 at UAB	15	1-4	1-1	0-0	1-4-5	1	4	1	0	1	3
F6 at Middle Tennessee	23	2-3	0-0	0-0	1-3-4	1	1	2	0	0	4
F11 UTEP	30	2-6	0-1	4-7	1-4-5	2	7	0	0	2	8
F13 UTSA	20	0-3	0-1	2-2	0-2-2	4	1	1	0	0	2
F18 at North Texas	14	1-4	0-2	0-1	0-4-4	5	1	2	0	0	2
F20 at Rice	34	1-5	0-0	3-4	2-6-8	2	5	0	1	1	5
F27 at Florida Atlantic	14	0-1	0-0	0-0	1-2-3	3	0	0	0	2	0
M3 UAB	15	1-3	0-0	0-3	0-1-1	0	2	1	0	1	2
M5 Middle Tennessee	16	0-2	0-0	0-0	1-1-2	0	0	0	0	1	0
M8 C-USA First Round											
M9 C-USA Second Round											
M10 C-USA Quarterfinals											
M11 C-USA Semifinals											
M12 C-USA Championship											

Career Statistics

Year	GP-GS	Min/Avg	Total FG-FGA	Pct	3-Point FG-FGA	Pct	FT-FTA	Pct	Rebounds Off-Def-Tot	Avg	PF-FO	Ast	TO	Bk	Stl	Pts/Avg
2015-16	31-21	616/19.9	41-113	.363	3-17	.176	37-63	.587	16-77-93	3.0	54-2	78	34	2	28	122/3.9
Total	31-21	616/19.9	41-113	.363	3-17	.176	37-63	.587	16-77-93	3.0	54-2	78	34	2	28	122/3.9



ELMO STEPHEN

■ Forward • 6-7 • 200 • Junior

■ Auburndale, Fla. • Tallahassee C.C. • Auburndale

5

Of Note

■ Is one of three players on the team that played at Tallahassee Community College, along with Eric Nottage and Cameron Smith ... Was sidelined the first nine games of the season due to a stress fracture in his right leg.

■ Saw his first action in an FIU uniform, against North Florida (Dec. 14) ... Scored three points and grabbed two rebounds - both on the offensive glass - in nine minutes.

■ Had a breakout game in just his second outing with the Panthers ... Poured in a career-high 15 points on 5-of-11 shooting from the field, including 4-of-8 from behind the three-point arc, against Northern Illinois (Dec. 19) ... Hit the game tying trey to send the game into overtime at the end of regulation.

■ Recorded a career-high 18 points on 6-of-10 shooting from the field - all from three-point range against Florida A&M (Dec. 29).

■ Scored nine points and grabbed a career-high nine rebounds in FIU's game at Marshall (Jan. 9).

■ Recorded his third double-digit scoring outing of the season with a 12-point effort at UAB (Feb. 4). Was 5-of-9 from the field and 2-of-4 from behind the three-point arc.

■ Tied his career-high with 18 points against UTEP (Feb. 11) ... Was 5-of-10 from the field and 3-of-7 from behind the three-point arc.

■ Was one of four players in double figures against North Texas (Feb. 18) ... Scored 10 points on 3-of-5 shooting from the field - all coming from behind the three-point arc ... Was also 1-of-2 from the free throw line.

Career Highs

Points

18, 2X last vs. UTEP (2/11/16)

Rebounds

8 at Marshall (1/9/16)

Assists

1, 5X last vs. UTSA (2/13/16)

Steals

1, 6X vs. Middle Tennessee (3/5/16)

Blocked Shots

1, 2X last vs. UTEP (2/11/16)

Minutes

29, 2X at Marshall (1/9/16)

Field Goals

6 vs. Florida A&M (12/29/15)

Field Goals Attempts

11, 2X last at Marshall (1/9/16)

Three-Point Field Goals Made

6 vs. Florida A&M (12/29/15)

Three-Point Field Attempted

10 vs. Florida A&M (12/29/15)

Free Throws

5 vs. UTEP (2/11/16)

Free Throw Attempts

8 vs. UTEP (2/11/16)

2015-16 Game-by-Game

Opponent	M	FG	3FG	FT	O-D-R	PF	A	TO	B	S	PTS
N13 Trinity Baptist											DNP - INJ
N16 Florida Memorial											DNP - INJ
N20 at James Madison											DNP - INJ
N21 vs. UT Martin											DNP - INJ
N22 vs. Oral Roberts											DNP - INJ
N25 LIU Brooklyn											DNP - INJ
N30 Stetson											DNP - INJ
D4 Elon											DNP - INJ
D6 Florida Gulf Coast											DNP - INJ
D14 at North Florida	9	0-8	0-3	1-2	2-0-2	1	0	1	0	0	3
D19 at Northern Illinois	29	5-11	4-8	1-1	2-1-3	4	0	4	0	0	15
D22 at Binghamton	13	0-4	0-3	1-2	0-0-0	0	1	0	0	0	1
D29 Florida A&M	21	6-10	6-10	0-0	0-1-1	3	0	1	1	0	18
J3 Florida Atlantic	21	2-5	2-4	0-0	0-2-2	0	1	0	0	0	6
J7 at WKU	14	1-2	1-2	1-2	1-0-1	4	0	1	0	1	4
J9 at Marshall	29	3-11	3-9	0-1	0-8-8	2	1	0	1	0	9
J14 Louisiana Tech	15	3-7	3-7	0-0	1-2-3	3	0	0	0	0	9
J16 Southern Miss	16	1-4	1-4	2-4	0-4-4	1	0	0	0	1	5
J21 at UTSA	21	2-8	2-8	1-4	0-4-4	0	0	0	0	0	7
J23 at UTEP	14	2-3	2-3	0-0	1-1-2	2	0	0	0	0	6
J28 Charlotte	20	2-6	0-2	0-0	2-1-3	2	0	0	0	1	4
J30 Old Dominion	20	2-7	1-4	2-2	3-1-4	2	0	0	0	0	7
F4 at UAB	23	5-9	2-4	0-0	0-2-2	1	0	0	0	0	12
F6 at Middle Tennessee	21	1-7	1-6	2-2	0-3-3	2	1	0	0	0	6
F11 UTEP	28	5-10	3-7	5-8	3-2-5	1	0	1	1	1	18
F13 UTSA	16	1-5	0-2	4-4	1-5-6	3	1	2	0	0	6
F18 at North Texas	25	3-5	3-5	1-2	0-1-1	1	1	0	0	0	10
F20 at Rice	6	0-2	0-1	0-0	0-0-0	0	1	1	0	0	0
F27 at Florida Atlantic	13	1-4	0-1	0-0	1-2-3	4	1	1	0	1	2
M3 UAB	20	3-6	1-3	0-0	1-3-4	1	0	1	0	0	7
M5 Middle Tennessee	30	5-6	1-1	3-4	1-4-5	2	0	1	0	1	14
M8 C-USA First Round											
M9 C-USA Second Round											
M10 C-USA Quarterfinals											
M11 C-USA Semifinals											
M12 C-USA Championship											

Career Statistics

Year	GP-GS		Total		3-Point		Rebounds									
	GP-GS	Min/Avg	FG-FGA	Pct	FG-FGA	Pct	FT-FTA	Pct	Off-Def -Tot	Avg	PF-FD	Ast	TO	Bk	Stl	Pts/Avg
2015-16	22-0	420/19.1	54-140	.386	36-97	.371	24-38	.632	19-47-66	3.0	39-0	8	14	3	6	168/7.6
Total	22-0	420/19.1	54-140	.386	36-97	.371	24-38	.632	19-47-66	3.0	39-0	8	14	3	6	168/7.6



HASSAN HUSSEIN

■ Forward • 6-9 • 205 • Sophomore
■ Lorton, Va. • Mt. Zion Prep

10

Of Note

■ Played 14 minutes in the season opener against Trinity Baptist (Nov. 13) and scored six points on 3-of-3 shooting from the field ... Also logged career highs with four rebounds and one assist ... Equalled his career-high for minutes played.

Career Highs

Points
8 at Marshall (2/26/15)

Rebounds
4 vs. Trinity Baptist (11/13/15)

Assists
1 vs. Trinity Baptist (11/13/15)

Steals
0

Blocked Shots
1, 2X last at Southern Miss (2/12/15)

Minutes
14 2X vs. Trinity Baptist (11/13/15)

Field Goals
4 at Marshall (2/26/15)

Field Goals Attempts
6 at Marshall (2/26/15)

Three-Point Field Goals Made
2, 2X last at Louisiana Tech (2/14/15)

Three-Point Field Attempted
0

Free Throws
2, 2X last at Louisiana Tech (2/14/15)

Free Throw Attempts
2, 2X last vs. Florida Memorial (11/16/15)

2015-16 Game-by-Game

Opponent	M	FG	3FG	FT	O-D-R	PF	A	TO	B	S	PTS
N13 Trinity Baptist	14	3-3	0-0	0-0	1-3-4	2	1	0	0	0	6
N16 Florida Memorial	12	1-3	0-0	2-2	0-1-1	1	0	1	0	0	3
N20 at James Madison					DNP - INJ						
N21 vs. UT Martin					DNP - INJ						
N22 vs. Oral Roberts					DNP - INJ						
N25 LIU Brooklyn					DNP - INJ						
N30 Stetson					DNP - INJ						
D4 Elon					DNP - INJ						
D6 Florida Gulf Coast					DNP - INJ						
D14 at North Florida					DNP - INJ						
D19 at Northern Illinois					DNP - INJ						
D22 at Binghamton					DNP - INJ						
D29 Florida A&M					DNP - INJ						
J3 Florida Atlantic					DNP - INJ						
J7 at WKU					DNP - INJ						
J9 at Marshall					DNP - INJ						
J14 Louisiana Tech					DNP - INJ						
J16 Southern Miss					DNP - INJ						
J21 at UTSA					DNP - INJ						
J23 at UTEP					DNP - INJ						
J28 Charlotte					DNP - INJ						
J30 Old Dominion					DNP - INJ						
F4 at UAB					DNP - INJ						
F6 at Middle Tennessee					DNP - INJ						
F11 UTEP					DNP - INJ						
F13 UTSA					DNP - INJ						
F18 at North Texas					DNP - INJ						
F20 at Rice					DNP - INJ						
F27 at Florida Atlantic					DNP - INJ						
M3 UAB					DNP - INJ						
M5 Middle Tennessee					DNP - INJ						
M8 C-USA First Round											
M9 C-USA Second Round											
M10 C-USA Quarterfinals											
M11 C-USA Semifinals											
M12 C-USA Championship											

Career Statistics

Year	GP-GS	Min/Avg	Total		3-Point		FT-FTA	Pct	Rebounds		PF	Ast	TO	Blk	Stl	Pts/Avg
			FG-FGA	Pct	FG-FGA	Pct			Off-Def-Tot	Avg						
2014-15	12-1	83/6.91	2-17	.706	0-0	.000	5-6	.833	5-6-11	0.9	10-0	0	3	2	0	29/2.4
2015-16	2-0	26/13.0	4-6	.667	0-0	.000	1-2	.500	1-4-5	2.5	3-0	1	1	0	0	9/4.5
Total	14-1	109/7.8	16-23	.696	0-0	.000	6-8	.750	6-10-16	1.1	13-0	1	4	2	0	38/2.7



RAY RODRIGUEZ

■ Guard • 6-2 • 195 • Junior

■ Miami, Fla. • North Florida • Hialeah Gardens

11

Of Note

■ Transferred to FIU after playing his first freshman season at North Florida (2012-13).

■ Got the starting nod in the season opener against Trinity Baptist (Nov. 13) and scored five points in 23 minutes.

■ Scored a season-high 10 points in FIU's win over UT Martin (Nov. 21) ... Was 3-of-5 from the field, with all of his field goal attempts coming from behind the three-point arc.

■ Followed his performance against UT Martin up with nine points, the next day against Oral Roberts (Nov. 22) ... Was 3-of-7 from the field, and 3-of-6 from three-point range against the Golden Eagles.

■ Had eight points against Florida Atlantic (Jan.3) on 2-of-4 shooting from the field, 1-of-3 from behind the arc, and 3-of-4 from the free-throw line.

Career Highs

Points
16 at Lipscomb (3/2/13)

Rebounds
5, 2X last vs. North Texas (2/21/15)

Assists
6 vs. Florida Memorial (11/21/14)

Steals
2 vs. Oral Roberts (11/22/15)

Blocked Shots
1, 2X last vs. Florida Memorial (11/21/14)

Minutes
34, 3X last vs. North Texas (2/21/15)

Field Goals
5, 2X last at Southern Miss (2/12/15)

Field Goals Attempts
8, 3X last at Southern Miss (2/12/15)

Three-Point Field Goals Made
4, 2X last vs. Rice (2/19/15)

Three-Point Field Attempted
8 at Georgia Southern (11/24/14)

Free Throws
6 vs. Florida Memorial (11/21/14)

Free Throw Attempts
6 vs. Florida Memorial (11/21/14)

2015-16 Game-by-Game

Opponent	M	FG	3FG	FT	O-D-R	PF	A	TO	B	S	PTS
N13 Trinity Baptist	23	1-3	1-2	2-2	0-2-2	2	0	0	0	1	5
N16 Florida Memorial	15	1-4	1-4	0-0	0-1-1	1	3	2	0	1	3
N20 at James Madison	13	1-3	1-3	0-0	0-1-1	0	1	0	0	0	3
N21 vs. UT Martin	18	3-5	3-5	1-3	0-0-0	0	2	0	0	0	10
N22 vs. Oral Roberts	31	3-7	3-6	0-0	0-0-0	2	2	4	0	2	9
N25 LIU Brooklyn	12	1-2	1-2	0-0	0-2-2	1	1	0	0	0	3
N30 Stetson	14	1-4	0-3	0-0	1-0-1	1	0	2	0	0	2
D4 Elon	17	1-3	1-3	0-0	0-0-0	1	1	0	0	0	3
D6 Florida Gulf Coast	13	2-4	0-2	0-0	0-2-2	0	0	0	0	1	4
D14 at North Florida											DNP
D19 at Northern Illinois											DNP - CD
D22 at Binghamton											DNP
D29 Florida A&M	14	1-5	1-5	0-0	1-2-3	1	3	3	0	1	3
J3 Florida Atlantic	21	2-4	1-3	3-4	0-3-3	1	3	2	0	1	8
J7 at WKU	16	0-4	0-4	0-0	0-1-1	1	1	1	0	0	0
J9 at Marshall	19	2-6	1-2	0-0	0-3-3	2	1	1	0	1	5
J14 Louisiana Tech	10	1-1	1-1	1-1	0-2-2	1	1	2	0	0	4
J16 Southern Miss	10	0-1	0-1	0-0	0-2-2	1	1	1	0	0	0
J21 at UTSA	10	1-3	1-2	0-0	0-1-1	1	1	0	0	0	3
J23 at UTEP	13	2-3	2-3	0-0	0-3-3	3	1	0	0	0	6
J28 Charlotte	8	1-3	0-2	0-0	0-0-0	2	0	1	0	0	2
J30 Old Dominion	6	0-1	0-1	0-0	0-0-0	1	0	0	0	0	0
F4 at UAB	12	0-0	0-0	0-0	0-0-0	0	2	3	0	0	0
F6 at Middle Tennessee											DNP - CD
F11 UTEP											DNP - INJ
F13 UTSA											DNP - INJ
F18 at North Texas											DNP - INJ
F20 at Rice											DNP - INJ
F27 at Florida Atlantic											DNP - INJ
M3 UAB											DNP - INJ
M5 Middle Tennessee											DNP - INJ
M8 C-USA First Round											
M9 C-USA Second Round											
M10 C-USA Quarterfinals											
M11 C-USA Semifinals											
M12 C-USA Championship											

Career Statistics

Year	GP-GS	Min/Avg	Total FG-FGA	Pct	3-Point FG-FGA	Pct	FT-FTA	Pct	Rebounds Off-Def -Tot	Avg	PF-FD	Ast	TO	Bk	Stl	Pts/Avg
2012-13 (UNF)	32-0	290/9.1	28-79	.354	20-56	.357	2-3	.667	3-22-25	0.8	21-0	28	45	1	4	78/2.4
2013-14									Sat out the season due to NCAA transfer rules							
2014-15	32-7	675/21.1	48-129	.372	37-103	.359	22-32	.688	8-48-56	1.8	41-0	50	41	1	12	155/4.8
2015-16	20-4	295/14.8	24-67	.358	18-54	.333	7-10	.700	2-25-27	1.4	22-0	24	22	0	8	73/3.7
Total	84-11	1260/15.0	100-275	.364	75-213	.352	31-47	.659	13-95-108	1.3	84-0	102	108	2	24	306/3.6



ERIC NOTTAGE

■ Guard • 6-2 • 180 • Sophomore
■ Miami, Fla. • Tallahassee C.C. • Miami Northwestern

12

Of Note

■ Joins Elmo Stephen and Cameron Smith as current FIU players that played at Tallahassee Community College last season ... Earned the start in his first game with the Panthers and scored three points ... Was one of three players to hand out three assists in the contest.

■ Had a career-high five assists vs. Florida Memorial (Nov. 16).

■ Tallied a, then, career-high eight points vs. Oral Roberts (Nov. 20).

■ Posted a career-high 15 points on a perfect 4-of-4 from the field, including 3-of-3 from three-point range, and 4-of-4 from the charity stripe.

■ Fell one-point shy of tying his career-high when he netted 14 points on 4-of-5 shooting from the field, including 4-of-4 from three-point range, against WKU (Jan. 7) ... Hit two free throws with six seconds left to help secure the win.

■ Dished out a career-high six assists against Louisiana Tech (Jan. 14).

Career Highs

Points
15 vs. LIU Brooklyn (11/25/15)

Rebounds
9 vs. Stetson (11/30/15)

Assists
6 vs. Louisiana Tech (1/14/16)

Steals
3 vs. Trinity Baptist (11/13/15)

Blocked Shots
1 at Northern Illinois (12/19/15)

Minutes
32 vs. Oral Roberts (11/22/15)

Field Goals
4, 3X last at WKU (1/7/16)

Field Goals Attempts
10 vs. Stetson (11/30/15)

Three-Point Field Goals Made
4 at WKU (1/7/16)

Three-Point Field Attempted
6, 2X last vs. Stetson (11/30/15)

Free Throws
6 at Florida Atlantic (2/27/6)

Free Throw Attempts
8 at Florida Atlantic (2/27/6)

2015-16 Game-by-Game

Opponent	M	FG	3FG	FT	O-D-R	PF	A	TO	B	S	PTS
N13 Trinity Baptist	26	1-2	1-2	0-0	0-1-1	2	3	1	0	0	3
N16 Florida Memorial	28	0-1	0-1	1-2	0-3-3	1	5	1	0	2	1
N20 at James Madison	19	2-5	2-4	1-3	0-2-2	4	3	3	0	0	7
N21 vs. UT Martin	31	1-3	1-3	0-0	1-1-2	2	2	2	0	1	3
N22 vs. Oral Roberts	32	3-9	2-6	0-0	1-5-6	4	1	2	0	0	8
N25 LIU Brooklyn	23	4-4	3-3	4-4	0-3-3	3	0	2	0	0	15
N30 Stetson	40	4-10	3-6	0-0	3-6-9	2	4	3	0	2	11
D4 Elon	25	2-8	1-4	0-0	1-2-3	1	3	1	0	1	5
D6 Florida Gulf Coast	28	1-4	1-3	2-3	1-4-5	2	3	0	0	0	5
D14 at North Florida	19	1-3	1-3	0-0	1-3-4	1	3	0	0	0	3
D19 at Northern Illinois	27	0-3	0-3	4-5	0-2-2	4	4	1	1	0	1
D22 at Binghamton	11	1-2	0-1	0-0	0-2-2	1	0	2	0	0	2
D29 Florida A&M	18	1-3	0-1	0-0	1-4-5	1	5	0	0	0	2
J3 Florida Atlantic	11	0-2	0-2	0-0	0-0-0	2	1	1	0	0	0
J7 at WKU	22	4-5	4-4	2-2	1-2-3	1	2	1	0	1	14
J9 at Marshall	13	1-2	0-0	0-0	0-1-1	3	0	3	0	2	2
J14 Louisiana Tech	19	1-1	0-0	0-0	1-3-4	1	6	0	0	0	2
J16 Southern Miss	18	0-2	0-2	0-0	0-0-0	5	2	0	0	0	0
J21 at UTSA	29	2-4	2-4	1-2	0-7-7	1	3	1	0	1	7
J23 at UTEP	20	1-3	1-2	0-0	0-7-7	3	5	3	0	2	3
J28 Charlotte	23	1-3	1-3	1-2	0-3-3	1	0	4	0	1	4
J30 Old Dominion	6	0-0	0-0	0-0	0-2-2	0	0	1	0	0	0
F4 at UAB	13	2-3	0-1	2-2	0-3-3	2	1	4	0	0	6
F6 at Middle Tennessee	17	1-2	0-0	1-2	2-1-3	0	3	0	0	1	3
F11 UTEP	10	0-2	0-0	0-0	0-0-0	1	3	0	0	1	0
F13 UTSA	20	0-1	0-1	2-2	0-3-3	3	2	4	0	3	2
F18 at North Texas	25	1-4	1-2	0-0	0-1-1	4	3	5	0	3	3
F20 at Rice	6	0-1	0-1	0-0	0-0-0	1	0	1	0	0	0
F27 at Florida Atlantic	26	1-2	0-0	6-8	0-6-6	3	4	3	0	0	8
M3 UAB	25	1-3	0-1	1-2	0-1-1	2	4	3	0	0	3
M5 Middle Tennessee	24	2-3	1-1	1-1	0-3-3	2	0	1	0	0	6
M8 C-USA First Round											
M9 C-USA Second Round											
M10 C-USA Quarterfinals											
M11 C-USA Semifinals											
M12 C-USA Championship											

Career Statistics

Year	GP-GS	Min/Avg	Total FG-FGA	Pct	3-Point FG-FGA	Pct	FT-FTA	Pct	Rebounds Off-Def-Tot	Avg	PF-F0	Ast	TO	Blk	Stl	Pts/Avg
2015-16	31-10	635/20.5	39-100	.390	25-64	.391	29-40	.725	13-83-96	3.1	63-1	78	50	1	21	132/4.3
Total	31-10	635/20.5	39-100	.390	25-64	.391	29-40	.725	13-83-96	3.1	63-1	78	50	1	21	132/4.3



ADRIAN DIAZ

■ Forward • 6-11 • 230 • Senior

■ Miami, Fla. • Kansas State • Hialeah-Miami Lakes

20

Of Note

■ Transferred to FIU after playing his first two collegiate seasons at Kansas State (2011-12, 2012-13). ■ Recorded his seventh career double-double in the season-opener against Trinity Baptist (Nov. 13) with 15 points and 11 rebounds ... Was 5-of-8 - for 62.5 percent shooting - from the field and from the free throw line ... Rejected four shots in the game ... Tied his career-high with three steals.

■ Had another big outing with 17-points and a career-high 14 rebounds - six on the offensive boards - against Florida Memorial (Nov. 16), for his second straight double-double, and the eighth of his career ... Shot 60 percent (6-for-10) from the field. ■ Turned in his third consecutive double-double with a 12-point, 10-rebound effort against James Madison (Nov. 20) ... Was 5-for-6 from the field in 28 minutes. ■ Was named the Conference USA Player of the Week for the week ending Nov. 22 ... Averaged 15 points, 11 rebounds and 4.3 blocks per game in four games, as the Panthers logged a 2-2 record. ■ Was also selected to the JMU Men Against Breast Cancer All-Tournament Team ... Averaged 14.3 points, 10.0 rebounds and 4.7 blocked shots-per game during the three-day event, while also shooting 58.1 percent (18-for-31) from the floor.

■ Became FIU's all-time leader in blocked shots against Stetson (Nov. 30) surpassing Dwight Stewart (1988-93) and his 126 career rejections ... Had six blocks against the Hatters to go along with a season-high 24 points. ■ Posted his first double-double since Nov. 22 vs. Oral Roberts (14 pts., 13 rbs.) when he logged 16 points and a career-high 18 rebounds at Binghamton (Dec. 22) ... Was 6-of-6 from the field and 4-of-7 from the free throw line. ■ Poured in 23 points and grabbed 15 rebounds against Florida Atlantic (Jan. 3) in the Conference USA opener ... Had three points in the first half, however started the second half scoring the first 12 points and 18 of the first 20. ■ Diaz became the league's first three-time recipient, this season, of the Conference USA Player of the Week honor (shared the honor), when he was recognized for the week ending Jan. 3 ... Diaz averaged 18.0 points, 10.0 rebounds and 3.0 blocked shots per game in helping FIU to a 2-0 record during the week. ■ Posted his third 20-point outing of the season, with a 20-point performance at UTEP on Jan. 23 ... Was 7-of-10 against the Miners from the field, and 6-of-8 from the free throw line. ■ Poured in a team-high 21 points, on 8-of-11 (72.7 percent) shooting from the field against Old Dominion (Jan. 30) ... Grabbed his 401st career rebound at FIU. ■ Scored a team-high 23 points on 8-of-11 shooting from the field and 7-of-9 from the free throw line at North Texas (Feb. 18) ... Also had eight rebounds and four blocked shots. ■ Recorded his 1,000th career-point (spanning both Kansas State and FIU) with a 12-point effort at Rice (Feb. 20) ... Also had a game-high 10 rebounds for his seventh double-double of the season. ■ Logged his second-straight double-double - and the eighth of the season - with a 17-point, 10-rebound effort at FAU (Feb. 27).

Career Highs

Points
33 at Georgia Southern (11/24/14)

Rebounds
18 at Binghamton (12/22/15)

Assists
4 vs. Florida Memorial (11/21/14)

Steals
3, 4X last vs. FGCU (12/6/15)

Blocked Shots
13 vs. UAB (3/7/15)

Minutes
44 vs. Oral Roberts (11/22/15)

Field Goals
13 at Hartford (12/21/14)

Field Goals Attempts
16, 2X last vs. Oral Roberts (11/22/15)

Three-Point Field Goals Made
0

Three-Point Field Attempted
0

Free Throws
11 vs. Florida Atlantic (1/3/16)

Free Throw Attempts
17 vs. Florida Atlantic (1/3/16)

2015-16 Game-by-Game

Opponent	M	FG	3FG	FT	O-D-R	PF	A	TO	B	S	PTS
N13 Trinity Baptist	27	5-8	0-0	5-8	1-10-11	1	0	0	4	3	15
N16 Florida Memorial	33	6-10	0-0	5-8	6-8-14	2	2	4	3	0	17
N20 at James Madison	28	5-6	0-0	2-6	2-8-10	4	1	2	4	1	12
N21 vs. UT Martin	33	6-9	0-0	5-7	3-4-7	4	0	2	5	2	17
N22 vs. Oral Roberts	44	7-16	0-0	0-2	2-11-13	2	0	3	5	0	14
N25 LIU Brooklyn	22	2-6	0-0	5-8	1-3-4	4	1	4	4	1	9
N30 Stetson	30	12-14	0-0	0-4	5-4-9	4	2	2	6	0	24
D4 Elon	35	7-12	0-0	1-2	3-4-7	2	0	3	2	0	15
D6 Florida Gulf Coast	40	8-12	0-0	3-12	2-7-9	4	1	0	7	3	19
D14 at North Florida	24	8-11	0-0	3-7	6-1-7	3	0	1	1	0	19
D19 at Northern Illinois	17	3-7	0-0	1-2	3-1-4	5	0	3	1	0	7
D22 at Binghamton	37	6-6	0-0	4-7	5-13-18	3	2	3	4	0	16
D29 Florida A&M	19	6-7	0-0	1-2	3-2-5	4	1	0	3	1	13
J3 Florida Atlantic	40	6-8	0-0	11-17	6-9-15	3	2	4	3	2	23
J7 at WKU	25	4-6	0-0	8-8	0-4-4	4	1	2	2	0	16
J9 at Marshall	25	8-11	0-0	0-0	3-5-8	5	0	0	0	0	16
J14 Louisiana Tech	36	4-6	0-0	3-5	1-3-4	3	1	3	4	1	11
J16 Southern Miss	27	5-9	0-0	9-11	4-3-7	4	1	2	2	1	19
J21 at UTSA	17	4-5	0-0	4-5	1-4-5	4	0	1	1	0	12
J23 at UTEP	33	7-10	0-0	6-8	2-3-5	3	1	0	1	0	20
J28 Charlotte	35	7-10	0-0	3-4	2-2-4	5	1	2	8	1	17
J30 Old Dominion	36	8-11	0-0	5-7	3-0-3	4	1	0	2	0	21
F4 at UAB	33	5-8	0-0	4-4	1-5-6	2	2	6	5	2	14
F6 at Middle Tennessee	28	4-7	0-0	0-1	1-4-5	4	2	2	2	0	8
F11 UTEP	27	4-5	0-0	4-12	4-3-7	3	1	3	0	0	12
F13 UTSA	25	6-9	0-0	5-6	6-3-9	5	1	3	2	0	17
F18 at North Texas	35	8-11	0-0	7-9	5-3-8	3	1	2	4	1	23
F20 at Rice	29	5-9	0-0	2-2	4-6-10	3	0	4	0	0	12
F27 at Florida Atlantic	34	5-10	0-0	7-9	3-7-10	2	1	2	3	0	17
M3 UAB	30	2-5	0-0	5-8	2-4-6	5	1	3	1	1	9
M5 Middle Tennessee	13	3-6	0-0	4-6	3-3-6	5	1	1	2	0	10
M8 C-USA First Round											
M9 C-USA Second Round											
M10 C-USA Quarterfinals											
M11 C-USA Semifinals											
M12 C-USA Championship											

Career Statistics

Year	GP-GS	Min/Avg	Total		3-Point		Rebounds		PF	Ft	Ast	TO	Blk	Stl	Pts/Avg
			FG-FGA	Pct	FG-FGA	Pct	Off-Def - Tot	Avg							
2011-12 (KSU)	23-0	231/10.0	31-55	.564	0-0	.000	12-26	.462	34-20-54	2.3	34-0	9	22	10	74/3.2
2012-13 (KSU)	26-0	201/7.7	26-49	.531	0-0	.000	18-28	.643	26-15-41	1.6	35-1	7	15	5	70/2.7
2013-14							Sat out the season due to NCAA transfer rules								
2014-15	33-33	1033/31.3	164-272	.603	0-0	.000	101-176	.574	106-122-228	6.9	126-8	44	85	99	429/13.0
2015-16	31-30	917/29.6	176-270	.652	0-0	.000	122-197	.619	93-147-240	7.7	109-6	28	67	91	474/15.3
Total	113-63	2382/21.1	397-646	.614	0-0	.000	253-427	.592	259-304-563	5.0	304-15	88	189	205	1047/9.3



CAMERON SMITH

■ Forward • 6-7 • 210 • Sophomore

■ Tallahassee, Fla. • Tallahassee C.C. • Leon

24

Of Note

■ Joins Eric Nottage and Elmo Stephen as one of three current players to play at Tallahassee Community College last season ... Played 11 minutes in the season opener against Trinity Baptist (Nov. 13) scoring two points.

■ Posted career-highs in points (14) and rebounds (9) against Oral Roberts (Nov. 22).

■ Recorded his first career double-double with an 11-point, 12-rebound effort at North Florida (Dec. 14) ... Was 4-of-6 from the field and 3-of-3 from the charity stripe in 21 minutes against the Ospreys.

Career Highs

Points

14 vs. Oral Roberts (11/22/15)

Rebounds

12 vs. North Florida (12/14/15)

Assists

2 vs. Oral Roberts (11/22/15)

Steals

0

Blocked Shots

2, 4X last at UTSA (1/21/16)

Minutes

41 vs. Oral Roberts (11/22/15)

Field Goals

5 vs. Oral Roberts (11/22/15)

Field Goals Attempts

12 vs. Oral Roberts (11/22/15)

Three-Point Field Goals Made

0

Three-Point Field Attempted

0

Free Throws

4, 2X last vs. FGCU (12/6/15)

Free Throw Attempts

6 vs. Oral Roberts (11/22/15)

2015-16 Game-by-Game

Opponent	M	FG	3FG	FT	O-D-R	PF	A	TO	B	S	PTS
N13 Trinity Baptist	11	1-2	0-0	0-0	0-2-2	2	0	0	0	0	2
N16 Florida Memorial					DNP - INJ						
N20 at James Madison	9	0-0	0-0	0-0	0-0-0	3	0	1	0	0	0
N21 vs. UT Martin	15	1-1	0-0	0-1	0-0-5	3	0	1	0	2	2
N22 vs. Oral Roberts	41	5-12	0-0	4-6	4-5-9	4	2	2	2	0	14
N25 LIU Brooklyn	13	2-2	0-0	0-0	0-2-2	3	0	1	2	0	4
N30 Stetson	20	2-3	0-0	0-1	2-2-4	2	1	0	2	0	4
D4 Elon	8	2-2	0-0	0-1	2-2-4	0	0	1	0	0	4
D6 Florida Gulf Coast	15	2-4	0-0	4-4	1-1-2	1	0	0	1	0	8
D14 at North Florida	21	4-6	0-0	3-3	5-7-12	2	0	1	0	0	11
D19 at Northern Illinois	12	0-0	0-0	0-0	0-2-2	2	0	1	0	0	0
D22 at Binghamton	3	0-0	0-0	0-0	0-0-0	1	0	0	0	0	0
D29 Florida A&M	22	2-2	0-0	0-0	1-8-9	3	1	3	2	0	4
J3 Florida Atlantic					DNP - INJ						
J7 at WKU					DNP - INJ						
J9 at Marshall					DNP - INJ						
J14 Louisiana Tech	5	0-1	0-0	0-0	0-4-4	0	1	1	0	0	0
J16 Southern Miss	11	0-0	0-0	0-0	0-1-1	1	0	0	1	1	0
J21 at UTSA	23	1-2	0-0	1-2	1-2-3	3	0	1	2	0	3
J23 at UTEP	7	0-0	0-0	0-0	0-1-1	0	0	0	0	0	0
J28 Charlotte	5	0-0	0-0	0-0	0-1-1	0	0	0	1	0	0
J30 Old Dominion	7	0-0	0-0	0-0	0-1-1	0	1	0	0	0	0
F4 at UAB	8	0-2	0-0	0-0	0-2-2	1	0	0	0	0	0
F6 at Middle Tennessee	11	0-0	0-0	0-0	0-0-0	2	0	0	0	0	0
F11 UTEP	12	1-1	0-0	1-1	1-1-2	4	0	1	0	0	3
F13 UTSA	12	4-6	0-0	0-1	0-2-2	3	0	0	1	0	8
F18 at North Texas	5	0-0	0-0	0-0	0-0-0	2	0	0	0	0	0
F20 at Rice	10	1-3	0-0	1-2	1-2-3	3	0	1	0	0	3
F27 at Florida Atlantic	6	1-1	0-0	0-0	1-1-2	1	0	0	1	0	2
M3 UAB	16	2-5	0-0	0-1	0-5-5	3	0	0	0	1	4
M5 Middle Tennessee	18	2-4	0-0	0-1	0-3-3	5	0	0	0	2	4
M8 C-USA First Round											
M9 C-USA Second Round											
M10 C-USA Quarterfinals											
M11 C-USA Semifinals											
M12 C-USA Championship											

Career Statistics

Year	GP-GS	Min/Avg	Total		3-Point		FT-FTA		Rebounds		PF	Ft	Ast	TO	Blk	Stl	Pts/Avg
			FG-FGA	Pct	FG-FGA	Pct	Pct	Pct	Off-Def-Tot	Avg							
2015-16	27-2	351/13.0	33-59	.559	0-0	.000	14-24	.583	19-62-81	3.0	56-1	6	15	15	6		80/3.0
Total	27-2	351/13.0	33-59	.559	0-0	.000	14-24	.583	19-62-81	3.0	56-1	6	15	15	6		80/3.0



MICHAEL DOUGLAS

■ Forward • 6-5 • 190 • Freshman
 ■ Sachse, Texas • Sachse

31

Of Note

■ Scored three points and blocked two shots in nine minutes against Trinity Baptist in the season opener (Nov. 13).

■ Pulled down a career-high seven rebounds against James Madison (Nov. 20) in 14 minutes of action.

■ Had a career night at UAB (Feb. 4) pouring in a career-high 12 points on 4-of-6 shooting from the field, and 2-of-4 from behind the three-point arc and the free throw line ... Also grabbed six rebounds against the Blazers.

Career Highs

Points
 12 at UAB (2/4/16)

Rebounds
 7 vs. James Madison (11/20/15)

Assists
 1, 3X last at Rice (2/20/16)

Steals
 1 at UAB (2/4/16)

Blocked Shots
 2 vs. Trinity Baptist (11/13/15)

Minutes
 23 at UAB (2/4/16)

Field Goals
 4 at UAB (2/4/16)

Field Goals Attempts
 6 at UAB (2/4/16)

Three-Point Field Goals Made
 2 at UAB (2/4/16)

Three-Point Field Attempted
 4, 2X last at UAB (2/4/16)

Free Throws
 2, 2X last at UAB (2/4/16)


Free Throw Attempts
 6 vs. Florida Memorial (11/16/15)

2015-16 Game-by-Game

Opponent	M	FG	3FG	FT	O-D-R	PF	A	TO	B	S	PTS
N13 Trinity Baptist	9	1-2	1-2	0-0	0-1-1	0	0	0	2	0	3
N16 Florida Memorial	10	1-2	1-2	2-6	0-2-2	1	0	0	0	0	5
N20 at James Madison	14	0-1	0-1	0-1	0-7-7	2	0	0	0	0	0
N21 vs. UT Martin	8	0-0	0-0	0-0	0-0-0	0	0	0	0	0	0
N22 vs. Oral Roberts	6	0-2	0-2	0-0	0-1-1	1	0	0	0	0	0
N25 LIU Brooklyn	6	0-1	0-1	0-0	0-0-0	0	1	0	0	0	0
N30 Stetson	4	0-1	0-1	0-0	0-0-0	0	0	0	0	0	0
D4 Elon	7	0-2	0-0	0-0	1-0-1	0	0	2	0	0	0
D6 Florida Gulf Coast					DNP - CD						
D14 at North Florida	15	0-5	0-4	0-0	0-2-2	1	1	0	0	0	0
D19 at Northern Illinois	6	0-1	0-1	0-0	0-1-1	0	0	0	0	1	0
D22 at Binghamton	11	0-1	0-1	0-0	0-0-0	2	0	0	0	0	0
D29 Florida A&M					DNP - INJ						
J3 Florida Atlantic					DNP - INJ						
J7 at WKU	2	0-0	0-0	0-0	0-0-0	0	0	0	0	0	0
J9 at Marshall	2	1-1	0-0	0-0	1-0-1	1	0	0	0	0	2
J14 Louisiana Tech	1	0-0	0-0	0-0	0-0-0	0	0	0	0	0	0
J16 Southern Miss					DNP - INJ						
J21 at UTSA	11	1-3	0-2	0-1	0-1-1	3	0	1	0	0	2
J23 at UTEP	1	0-0	0-0	0-0	0-0-0	0	0	0	0	0	0
J28 Charlotte					DNP - CD						
J30 Old Dominion					DNP - CD						
F4 at UAB	23	4-6	2-4	2-4	3-3-6	1	0	0	1	1	12
F6 at Middle Tennessee	11	2-3	0-0	0-0	0-3-3	0	0	0	0	0	4
F11 UTEP	6	0-1	0-1	0-0	0-0-0	0	0	0	0	0	0
F13 UTSA	7	0-0	0-0	0-0	0-0-0	0	0	0	0	0	0
F18 at North Texas	4	0-0	0-0	0-0	0-1-1	1	0	0	0	0	0
F20 at Rice	16	2-4	1-3	0-2	0-0-0	1	1	0	0	0	5
F27 at Florida Atlantic	3	0-1	0-1	0-0	0-0-0	0	0	0	0	0	0
M3 UAB	4	0-0	0-0	0-0	0-0-0	0	0	0	0	0	0
M5 Middle Tennessee	8	0-1	0-1	0-0	0-0-0	1	0	0	0	0	0
M8 C-USA First Round											
M9 C-USA Second Round											
M10 C-USA Quarterfinals											
M11 C-USA Semifinals											
M12 C-USA Championship											

Career Statistics

Year	GP-GS	Min/Avg	Total FG-FGA	Pct	3-Point FG-FGA	Pct	FT-FTA	Pct	Rebounds Off-Def -Tot	Avg	PF-F0	Ast	TO	Blk	Stl	Pts/Avg
2015-16	25-0	190/7.6	12-38	.316	5-27	.185	4-14	.286	5-22-27	1.1	17-0	3	3	3	2	33/1.3
Total	25-0	190/7.6	12-38	.316	5-27	.185	4-14	.286	5-22-27	1.1	17-0	3	3	3	2	33/1.3



DAVIYON DRAPER

■ Forward • 6-7 • 217 • Senior

■ Los Angeles, Calif. • Antelope Valley College • Locke

32

Of Note

■ Had a big night in the season opener against Trinity Baptist (Nov. 13) scoring 12 points and grabbing four rebounds ... Shot 6-of-11 from the field (54.5 percent) from the field in 23 minutes. ■ Led FIU in scoring with 19 points, on 9-of-17 shooting from the field, and grabbed six rebounds against Florida Memorial (Nov. 16). ■ Found himself in double figures in the scoring column with 17 points against James Madison (Nov. 20) ... Was 6-for-12 from the field, including 1-for-2 from behind the three-point arc, and 4-for-6 from the free-throw line ... Followed that up with a 19-point effort against UT Martin (Nov. 21). ■ Recorded his second career double-double, for FIU, with a 10-point, 10-rebound performance against Northern Illinois (Dec. 19) ... Logged 46 of a possible 40 minutes during the double-overtime tilt. ■ Posted his second straight double-double, and the third of his career with a 13-point, 10-rebound outing at Binghamton (Dec. 22). ■ Recorded his third double-double in four games with 15 points and a career-high 15 rebounds against Florida Atlantic (Jan. 3) ... Was 7-of-13 from the field and 1-of-3 from behind the three-point arc. ■ Tied his career-high with 21 points - including 14 in the first half - on 10-of-19 shooting from the field against WKU (Jan. 7). ■ One game after tying his career-high for points, he surpassed the mark with a 25-point effort at Marshall (Jan. 9) ... Draper was 11-of-21 from the field and 3-of-4 from the free-throw line ... He also grabbed five rebounds and had three assists. ■ Logged his second straight double-double with a 17-point, 10-rebound performance at UTEP on Jan. 23. ■ Scored 19 points - on 9-of-17 (52.9 percent) shooting from the field - and grabbed a team-high eight rebounds against Old Dominion (Jan. 30) ... Also had three assists, two blocked shots and two steals. ■ Tied his career-high with 25 points at Middle Tennessee (Feb. 6) ... Also had eight rebounds against the Blue Raiders. ■ Recorded his sixth double-double of the season, with 13 points and 10 rebounds at North Texas (Feb. 18). ■ Poured in a career-high 26 points at Rice (Feb. 20). ■ Posted his second-straight 20-point game, and the sixth of the season, with a game-high 21-point outing at FAU (Feb. 27) ... Also grabbed a game-best 13 rebounds for his second double-double in his last three games, and the seven of the season.

Career Highs

Points
26 at Rice (2/20/16)

Rebounds
15 vs. Florida Atlantic (1/3/16)

Assists
6, 2X last vs. Middle Tennessee (3/5/16)

Steals
4 vs. Middle Tennessee (3/5/15)

Blocked Shots
2, 8X last at Rice (2/20/16)

Minutes
46 at Northern Illinois (12/19/15)

Field Goals
11, 2X last at Middle Tennessee (2/6/16)

Field Goals Attempts
20 at Florida Atlantic (2/27/16)

Three-Point Field Goals Made
4 at Rice (2/20/16)

Three-Point Field Attempted
6 at Rice (2/20/16)

Free Throws
7, 2X last vs. Southern Miss (1/16/16)

Free Throw Attempts
8 vs. UT Martin (11/21/15)

2015-16 Game-by-Game

Opponent	M	FG	3FG	FT	O-D-R	PF	A	TO	B	S	PTS
N13 Trinity Baptist	23	6-11	0-1	0-0	0-4-4	2	0	3	1	0	12
N16 Florida Memorial	31	9-17	0-2	1-2	2-4-6	0	1	3	1	3	19
N20 at James Madison	31	6-12	1-2	4-6	1-3-4	5	1	0	0	1	17
N21 vs. UT Martin	32	5-13	2-5	7-8	3-4-7	3	1	5	0	1	19
N22 vs. Oral Roberts					DNP						
N25 LIU Brooklyn	36	5-15	2-5	4-6	1-4-5	1	3	3	0	3	16
N30 Stetson	27	7-12	1-1	0-0	0-6-6	2	3	2	0	0	15
D4 Elon	37	3-10	1-2	1-4	0-5-5	3	1	3	1	1	8
D6 Florida Gulf Coast	33	2-9	2-3	4-4	0-4-4	1	3	7	2	2	10
D14 at North Florida	35	3-10	1-2	3-5	2-5-7	4	0	0	0	0	10
D19 at Northern Illinois	46	4-13	0-1	2-4	1-9-10	4	2	2	0	1	10
D22 at Binghamton	35	5-9	1-2	2-2	1-9-10	4	3	1	0	0	13
D29 Florida A&M	31	3-11	0-1	0-0	0-6-6	1	2	0	0	1	6
J3 Florida Atlantic	38	7-13	1-3	0-0	3-12-15	1	0	1	1	0	15
J7 at WKU	40	10-19	0-1	1-1	2-4-6	2	3	0	1	0	21
J9 at Marshall	36	11-21	0-1	3-4	3-2-5	5	3	2	0	0	25
J14 Louisiana Tech	32	8-13	1-2	1-2	1-2-3	2	2	2	1	0	18
J16 Southern Miss	34	3-11	0-3	7-7	2-5-7	2	1	1	1	3	13
J21 at UTSA	36	4-12	0-0	3-3	5-7-12	0	3	2	1	3	11
J23 at UTEP	38	7-16	2-4	1-1	2-8-10	3	6	3	0	3	17
J28 Charlotte	37	10-15	2-3	2-3	2-5-7	2	4	3	0	2	24
J30 Old Dominion	37	9-17	0-2	1-2	0-8-8	3	3	2	2	2	19
F4 at UAB	39	7-14	1-2	1-4	1-6-7	4	3	3	2	2	16
F6 at Middle Tennessee	29	11-18	2-3	1-2	0-8-8	2	1	5	1	0	25
F11 UTEP	38	5-14	1-5	1-4	2-4-6	2	3	5	0	0	12
F13 UTSA	40	8-11	2-2	0-0	3-4-7	1	3	4	0	2	18
F18 at North Texas	39	6-17	1-3	0-0	2-8-10	2	2	2	0	1	13
F20 at Rice	39	9-14	4-6	4-6	1-5-6	4	0	4	2	0	26
F27 at Florida Atlantic	39	9-20	1-4	2-2	2-11-3	0	2	4	1	0	21
M3 UAB	35	5-13	1-3	2-2	2-4-6	1	0	7	2	0	13
M5 Middle Tennessee	40	3-17	0-3	7-8	0-3-3	3	6	2	0	1	13
M8 C-USA First Round											
M9 C-USA Second Round											
M10 C-USA Quarterfinals											
M11 C-USA Semifinals											
M12 C-USA Championship											

Career Statistics

	Total				3-Point						Rebounds							
Year	GP-SS	Min/Avg	FG-FGA	Pct	FG-FGA	Pct	FT-FTA	Pct	Off-Def-Tot	Avg	PF-FO	Ast	TO	Blk	Stl	Pts/Avg		
2014-15	31-22	836/27.0	100-225	.444	9-25	.360	61-85	.718	33-124-157	5.1	85-3	35	63	22	49	270/8.7		
2015-16	30-30	1060/35.3	190-417	.456	30-77	.390	65-92	.707	44-169-213	7.1	72-2	65	81	21	31	475/15.8		
Total	61-52	1896/31.1	290-642	.452	39-102	.382	126-177	.712	77-293-370	6.1	157-5	100	144	43	80	745/12.2		



NATE BROWN BULL

■ Center • 7-1 • 215 • Freshman
■ Kyle, S.D. • Little Wound

34

Of Note

■ Saw the first action of his collegiate career, playing three minutes and grabbing one rebound against Florida Memorial (Nov. 16).

Career Highs

Points	0
Rebounds	1, 2X last vs. Oral Roberts (11/21/15)
Assists	0
Steals	0
Blocked Shots	0
Minutes	3 vs. Florida Memorial (11/16/15)
Field Goals	0
Field Goals Attempts	1 vs. Oral Roberts (11/22/15)
Three-Point Field Goals Made	0
Three-Point Field Attempted	0
Free Throws	0
Free Throw Attempts	0

2015-16 Game-by-Game

Opponent	M	FG	3FG	FT	O-D-R	PF	A	TO	B	S	PTS
N13 Trinity Baptist											DNP - INJ
N16 Florida Memorial	3	0-0	0-0	0-0	0-1-1	1	0	0	0	0	0
N20 at James Madison	0+	0-0	0-0	0-0	0-0-0	0	0	0	0	0	0
N21 vs. UT Martin											DNP - CD
N22 vs. Oral Roberts	1	0-1	0-0	0-0	0-1-1	1	0	0	0	0	0
N25 LIU Brooklyn	2	0-0	0-0	0-0	0-0-0	0	0	0	0	0	0
N30 Stetson											DNP - CD
D4 Elon											DNP - INJ
D6 Florida Gulf Coast											DNP - INJ
D14 at North Florida											DNP - INJ
D19 at Northern Illinois											DNP - INJ
D22 at Binghamton											DNP - INJ
D29 Florida A&M											DNP - INJ
J3 Florida Atlantic											DNP - INJ
J7 at WKU											DNP - INJ
J9 at Marshall											DNP - INJ
J14 Louisiana Tech											DNP - INJ
J16 Southern Miss											DNP - INJ
J21 at UTSA											DNP - INJ
J23 at UTEP											DNP - INJ
J28 Charlotte											DNP - INJ
J30 Old Dominion											DNP - INJ
F4 at UAB											DNP - INJ
F6 at Middle Tennessee											DNP - INJ
F11 UTEP											DNP - INJ
F13 UTSA											DNP - INJ
F18 at North Texas											DNP - INJ
F20 at Rice											DNP - INJ
F27 at Florida Atlantic											DNP - INJ
M3 UAB											DNP - INJ
M5 Middle Tennessee											DNP - INJ
M8 C-USA First Round											
M9 C-USA Second Round											
M10 C-USA Quarterfinals											
M11 C-USA Semifinals											
M12 C-USA Championship											

Career Statistics

Year	GP-GS	Min/Avg	Total FG-FGA	Pct	3-Point FG-FGA	Pct	FT-FTA	Pct	Rebounds Off-Def-Tot	Avg	PF-F0	Ast	TO	Blk	Stl	Pts/Avg
2015-16	4-0	6/1.5	0-1	.000	0-0	.000	0-0	.000	0-2-2	0.7	2-0	0	0	0	0	0/0.0
Total	4-0	6/1.5	0-1	.000	0-0	.000	0-0	.000	0-2-2	0.7	2-0	0	0	0	0	0/0.0

BOX SCORES



GAME ONE TRINITY BAPTIST FIU

NOVEMBER 13, 2015

39
71

Lime Court at FIU Arena (1,090)
Miami, Fla.

Official Basketball Box Score -- Game Totals -- Final Statistics

TBC vs FIU

11/13/15 7:20 PM at FIU Arena (Miami, Fla.)

TBC 39 • 2-2

#	Player	Total		3-Ptr		Rebounds		PF	TP	A	T	Bk	Stl	Min
		FG	FGA	FT	FTA	Off	Def							
00	PERRY, Marquell	2-8	2-6	2-4	0	1	1	2	8	0	0	0	0	32
05	TUCKER, Brandon	0-4	0-0	1-2	1	5	6	3	1	1	3	0	0	26
10	ANTOINE, Darnel	2-10	0-2	0-0	0	0	0	2	4	2	2	0	0	28
11	BUSH, Enrique	3-8	2-4	1-2	1	3	4	1	9	2	3	0	0	37
15	JOHNSON, Ernest	1-3	0-0	1-4	4	2	6	2	3	0	2	0	0	31
01	DIXON, Marcus	0-3	0-1	0-0	0	5	5	3	0	2	0	0	0	6
21	KOSS, Deshaun	1-4	1-3	0-0	0	2	2	2	3	0	1	0	0	10
22	RANDOLPH, Michael	1-2	0-0	0-1	2	3	5	1	2	0	0	0	0	9
23	BURRUS, Shelton	2-7	1-4	1-1	0	1	4	2	6	1	4	0	0	15
30	FISHER, Daries	1-3	1-3	0-0	1	1	2	0	3	0	0	0	0	6
Team														200
Totals		13-52	7-23	6-14	14	25	39	18	39	8	15	2	0	

FG % 1st Half: 6-26 23.1% 2nd half: 7-26 26.9% Games: 13-52 25.0%
3FG % 1st Half: 3-12 25.0% 2nd half: 4-11 36.4% Games: 7-23 30.4%
FT % 1st Half: 4-9 44.4% 2nd half: 2-5 40.0% Games: 6-14 42.9%

Deadball
Rebounds
4

FIU 71 • 1-0

#	Player	Total		3-Ptr		Rebounds		PF	TP	A	T	Bk	Stl	Min
		FG	FGA	FT	FTA	Off	Def							
01	BOSWELL, Jason	3-7	0-3	1-2	1	1	2	7	3	1	0	0	0	27
11	RODRIGUEZ, Ray	1-3	1-2	2-2	0	2	2	5	0	0	0	0	1	23
12	NOTTAGE, Eric	1-2	0-0	0-0	0	1	1	2	3	1	0	0	0	26
20	DIAZ, Adrian	5-8	0-0	0-0	1	10	11	1	15	0	0	4	3	27
32	DRAPER, Daviyon	6-11	0-1	0-0	0	4	2	12	0	3	1	0	23	
02	MCGILL, Donte	3-11	0-3	2-4	1	1	2	0	8	3	0	0	1	21
04	WILLIAMS, Kimar	3-4	0-0	4-6	1	4	5	0	10	5	0	0	4	19
10	HUSSEIN, Hassan	3-3	0-0	0-0	1	3	4	2	6	1	0	0	0	14
24	SMITH, Cameron	1-2	0-0	0-0	0	2	2	2	0	0	0	0	0	11
31	DOUGLAS, Michael	1-2	1-2	0-0	0	1	1	0	3	0	0	2	0	9
	Team				1	2	3							
Totals		27-53	3-13	14-22	6	31	37	12	71	15	5	7	9	200

FG % 1st Half: 12-28 42.9% 2nd half: 15-25 60.0% Games: 27-53 50.9%
3FG % 1st Half: 1-6 16.7% 2nd half: 2-7 28.6% Games: 3-13 23.1%
FT % 1st Half: 9-13 69.2% 2nd half: 5-7 71.4% Games: 14-22 63.6%

Deadball
Rebounds
8

Officials: Clyde Owens, Bryan McFitz, Kyle Regetz

Technical fouls: TBC: None, FIU: None.

Attendance: 1090

Score by periods	1st	2nd	Total
TBC	19	20	39
FIU	34	37	71

Last FG - TBC 2nd-04:00, FIU 2nd-02:12.
Largest lead - TBC None, FIU by 52 2nd-02:12.
TBC led for 00:00, FIU led for 40:00. Game was tied for 00:00.

Score tied - 0 times.
Lead changed - 0 times.



GAME TWO FLORIDA MEMORIAL FIU

NOVEMBER 16, 2015

51
67

Lime Court at FIU Arena (1,178)
Miami, Fla.

Official Basketball Box Score -- Game Totals -- Final Statistics

FMU vs FIU

11/16/15 7:00 PM at FIU Arena (Miami, Fla.)

FMU 51 • 2-2

#	Player	Total		3-Ptr		Rebounds		PF	TP	A	T	Bk	Stl	Min
		FG	FGA	FT	FTA	Off	Def							
00	ROMAIN, Rody	0-2	0-0	0-0	1	3	4	3	0	2	1	0	0	20
13	ADUB, Aluk	4-14	1-4	10-10	1	6	7	1	19	2	2	0	0	31
20	HARDING, Shaquille	3-7	0-0	0-0	6	2	8	4	6	1	3	2	1	21
23	BRAZIL, Andre	2-10	1-7	2-3	3	3	6	4	7	1	1	0	1	29
24	KORISHMOND, Samuel	4-16	2-10	0-2	0	3	3	2	10	0	0	0	2	30
03	JACQUES, Evens	0-0	0-0	0-0	0	0	0	0	0	0	0	0	0	3
06	MITCHELL, Trevis	1-3	0-2	0-0	0	1	1	1	2	0	1	0	0	13
10	REID, Aundre	1-3	1-3	0-0	0	0	0	0	0	0	1	0	0	7
11	BYRD, Davontae	1-3	0-0	0-0	0	3	3	2	2	0	1	0	0	14
22	DIXON, Deontae	0-0	0-0	0-0	0	0	0	1	0	0	1	0	1	7
30	ENWEKANA, Tyron	0-2	0-0	0-0	0	1	1	0	0	1	1	0	0	6
33	SMITH, Clive	1-5	0-0	0-0	2	1	3	2	2	1	3	0	0	19
Team														200
Totals		17-65	5-26	12-15	16	23	39	20	51	8	16	3	8	

FG % 1st Half: 7-35 20.0% 2nd half: 10-30 33.3% Games: 17-65 26.2%
3FG % 1st Half: 2-13 15.4% 2nd half: 3-13 23.1% Games: 5-26 19.2%
FT % 1st Half: 2-3 66.7% 2nd half: 10-12 83.3% Games: 12-15 80.0%

Deadball
Rebounds
8

FIU 67 • 2-0

#	Player	Total		3-Ptr		Rebounds		PF	TP	A	T	Bk	Stl	Min
		FG	FGA	FT	FTA	Off	Def							
01	BOSWELL, Jason	3-3	2-2	2-2	0	5	5	1	10	4	0	0	2	29
02	MCGILL, Donte	3-13	1-5	2-6	3	3	6	2	9	3	3	1	1	27
12	NOTTAGE, Eric	0-1	0-1	1-2	0	3	3	1	1	5	1	0	2	28
20	DIAZ, Adrian	6-10	0-0	5-8	6	8	14	2	17	2	4	3	0	33
32	DRAPER, Daviyon	9-17	0-2	1-2	2	4	6	0	19	1	3	1	3	31
04	WILLIAMS, Kimar	0-0	0-0	0-0	0	0	0	4	0	1	1	0	0	12
10	HUSSEIN, Hassan	1-3	0-0	1-2	0	1	1	1	3	0	1	0	0	12
11	RODRIGUEZ, Ray	1-4	1-4	0-0	0	1	1	1	3	2	0	0	1	15
31	DOUGLAS, Michael	1-2	1-2	2-6	0	2	2	1	5	0	0	0	0	10
34	BROWN BULL, Nate	0-0	0-0	0-0	0	1	1	1	0	0	0	0	0	3
Team														200
Totals		24-53	5-16	14-28	12	32	44	14	67	19	15	5	9	

FG % 1st Half: 14-28 50.0% 2nd half: 10-25 40.0% Games: 24-53 45.3%
3FG % 1st Half: 3-11 27.3% 2nd half: 2-5 40.0% Games: 5-16 31.3%
FT % 1st Half: 4-10 40.0% 2nd half: 10-18 55.6% Games: 14-28 50.0%

Deadball
Rebounds
8

Officials: Rick Crawford, Justin Porterfield, Jonathan Sterling

Technical fouls: FMU: None, FIU: None.

Attendance: 1178

Score by periods	1st	2nd	Total
FMU	18	33	51
FIU	35	32	67

Last FG - FMU 2nd-00:39, FIU 2nd-01:19.
Largest lead - FMU by 1 1st-16:06, FIU by 26 2nd-04:02.
FMU led for 00:15, FIU led for 38:15. Game was tied for 01:26.

Score tied - 0 times.
Lead changed - 2 times.



GAME THREE FIU JAMES MADISON

NOVEMBER 20, 2015

61
64

JMU Convocation Center (2,457)
Harrisonburg, Va.

Official Basketball Box Score -- Game Totals -- Final Statistics

FIU vs James Madison

11/20/15 3:30 p.m. at JMU Convocation Center, Harrisonburg, Va.

FIU 61 • 2-1

#	Player	Total		3-Ptr		Rebounds		PF	TP	A	T	Bk	Stl	Min
		FG	FGA	FT	FTA	Off	Def							
32	DRAPER, Daviyon	6-12	1-2	4-6	1	3	4	5	17	1	0	0	1	31
20	DIAZ, Adrian	5-6	0-0	2-6	2	8	10	4	12	1	2	4	1	28
01	BOSWELL, Jason	4-7	2-4	0-0	1	0	1	5	10	2	1	0	0	37
02	MCGILL, Donte	4-15	2-5	2-3	3	4	7	1	12	1	1	0	0	33
12	NOTTAGE, Eric	2-5	2-4	1-3	0	2	2	4	7	3	3	0	0	19
04	WILLIAMS, Kimar	0-1	0-0	0-0	0	2	2	1	0	1	4	0	0	16
11	RODRIGUEZ, Ray	1-3	1-3	0-0	0	1	1	0	3	1	0	0	0	13
24	SMITH, Cameron	0-0	0-0	0-0	0	0	0	3	0	0	1	0	0	9
31	DOUGLAS, Michael	0-1	0-1	0-1	0	7	7	2	0	0	0	0	0	14
34	BROWN BULL, Nate	0-0	0-0	0-0	0	0	0	0	0	0	0	0	0	0
Team														200
Totals		22-50	8-19	9-19	8	29	37	25	61	10	12	4	4	

FG % 1st Half: 11-21 52.4% 2nd half: 11-29 37.9% Games: 22-50 44.0%
3FG % 1st Half: 4-7 57.1% 2nd half: 4-12 33.3% Games: 8-19 42.1%
FT % 1st Half: 2-8 25.0% 2nd half: 7-11 63.6% Games: 9-19 47.4%

Deadball
Rebounds
4

James Madison 64 • 2-1

#	Player	Total		3-Ptr		Re
---	--------	-------	--	-------	--	----

BOX SCORES



GAME FIVE ORAL ROBERTS FIU

NOVEMBER 22, 2015
76
70 (OT)

JMU Convocation Center (TBA)
Harrisonburg, Va.

Official Basketball Box Score -- Game Totals -- Final Statistics
FIU vs Oral Roberts
11/22/15 1 p.m. at JMU Convocation Center, Harrisonburg, Va

FIU 70 • 3-2

#	Player	Total		3-Ptr		Rebounds		PF	TP	A	T	Bk	Stl	Min
		FG	FGA	FT	FTA	Off	Def							
24	SMITH, Cameron	5	12	0	0	4	5	9	4	14	2	2	2	41
20	DIAZ, Adrian	7	16	0	0	2	11	13	2	14	0	3	5	44
03	BOSWELL, Jason	4	7	2	2	1	2	3	4	14	3	3	0	43
11	RODRIGUEZ, Ray	1	7	3	6	0	0	0	2	9	2	4	0	31
12	NOTTAGE, Eric	3	9	2	6	0	1	5	6	4	1	2	0	32
04	WILLIAMS, Kimar	3	8	1	1	4	4	5	3	11	3	0	0	27
31	DOUGLAS, Michael	0	2	0	2	0	1	1	1	0	0	0	0	6
34	BROWN BULL, Nate	0	1	0	0	0	1	1	1	0	0	0	0	1
Team						1		2		3				
Totals		25	62	8	17	12	18	10	31	41	21	70	11	225
FG % 1st Half: 11-31 35.5%		2nd half: 13-26 50.0%		OT: 1-5 20.0%		Games: 25-62 40.3%		Deadball						
3FG % 1st Half: 4-9 44.4%		2nd half: 3-6 50.0%		OT: 1-2 50.0%		Games: 8-17 47.1%		Rebounds						
FT % 1st Half: 3-4 75.0%		2nd half: 4-8 50.0%		OT: 5-6 83.3%		Games: 12-18 66.7%		2.2						

Oral Roberts 76 • 4-1

#	Player	Total		3-Ptr		Rebounds		PF	TP	A	T	Bk	Stl	Min
		FG	FGA	FT	FTA	Off	Def							
03	DaQuan Jeffries	2	5	0	0	3	3	6	0	4	0	0	1	21
44	Albert Owens	8	18	0	0	5	7	8	1	21	1	2	3	40
02	Aaron Anderson	1	5	0	1	3	2	3	3	5	0	0	0	37
10	Jalen Bradley	3	11	0	4	3	0	1	1	9	1	0	0	35
15	Obi Emegano	8	19	2	6	5	5	6	3	23	1	1	1	45
00	Aaron Young	0	0	0	0	0	0	0	1	0	0	1	0	8
09	Kris Martin	0	3	0	1	0	0	1	1	0	0	0	0	6
05	Brandon Conley	4	7	0	0	4	5	2	5	7	4	12	1	26
11	Chris Crawford	1	1	0	0	1	0	1	0	2	0	0	0	4
20	Tre Vance	0	0	0	0	0	1	1	0	0	0	0	1	1
30	Darrian Harris	0	1	0	1	0	0	1	1	0	0	0	0	2
Team						2		2		4				
Totals		27	70	2	13	20	26	12	29	41	13	76	9	225
FG % 1st Half: 9-34 26.5%		2nd half: 15-31 48.4%		OT: 3-5 60.0%		Games: 27-70 38.6%		Deadball						
3FG % 1st Half: 1-9 11.1%		2nd half: 1-4 25.0%		OT: 0-0 0.0%		Games: 2-13 15.4%		Rebounds						
FT % 1st Half: 3-3 100.0%		2nd half: 9-12 75.0%		OT: 8-11 72.7%		Games: 20-26 76.9%		4.2						

Officials: Alvin Cox; Tom Morrissey; Gary Duda
Technical fouls: FIU-None, Oral Roberts-None.
Attendance: 869

Score by periods	1st	2nd	Total
FIU	29	33	70
Oral Roberts	22	40	76

Last FG - FIU 07:00:34, ORU 07:01:50
Largest lead - FIU by 10 1st-08:35, ORU by 9 07:01:50
FIU led for 23:00, ORU led for 36:55. Game was tied for 04:46.

Points	In	Off	2nd	Fast	Bench
FIU	30	4	12	5	11
ORU	36	18	5	6	34

Score tied - 4 times.
Lead changed - 2 times.



GAME SIX LIU BROOKLYN FIU

NOVEMBER 25, 2015
72
80

Lime Court at FIU Arena (869)
Miami, Fla.

Official Basketball Box Score -- Game Totals -- Final Statistics
LIU vs FIU
11/25/15 7:00 pm at Lime Court at FIU Arena (Miami, Fla.)

LIU 72 • 3-1

#	Player	Total		3-Ptr		Rebounds		PF	TP	A	T	Bk	Stl	Min
		FG	FGA	FT	FTA	Off	Def							
13	ZANNA, Nura	2	8	0	0	2	2	0	2	3	6	0	1	19
33	FRANK, Jerome	7	16	0	5	6	7	10	5	15	3	20	2	40
03	FLEMING, Iverson	0	5	0	3	0	0	0	4	4	3	0	1	0
11	HERNANDEZ, Joel	4	9	2	3	0	0	2	5	7	4	10	0	1
15	HERMANZON, Martin	7	12	0	3	3	5	2	5	7	4	17	1	2
02	WOODS, Trevon	0	3	0	0	0	0	0	0	0	3	0	0	0
04	WOODS, Trevon	1	3	0	2	0	0	0	1	1	2	2	0	0
20	SAINTIL, Aakim	3	10	1	4	6	6	0	0	4	13	9	2	2
22	FRIAS, Raul	0	0	0	0	0	0	0	1	1	0	0	0	0
23	FEIDANGA, Glenn	2	4	0	0	2	2	0	2	2	1	4	0	0
53	van SAUERS, Julius	0	0	0	0	0	0	0	0	0	0	0	1	0
Team						2		0		2				
Totals		26	70	3	23	17	22	18	23	41	27	72	13	111
FG % 1st Half: 9-31 29.0%		2nd half: 17-39 43.6%		Game: 26-70 37.1%		Deadball								
3FG % 1st Half: 0-9 0.0%		2nd half: 3-14 21.4%		Game: 3-23 13.0%		Rebounds								
FT % 1st Half: 4-4 100.0%		2nd half: 13-18 72.2%		Game: 17-22 77.3%		3								

FIU 80 • 4-2

#	Player	Total		3-Ptr		Rebounds		PF	TP	A	T	Bk	Stl	Min
		FG	FGA	FT	FTA	Off	Def							
32	DRAPER, Daviyon	5	15	2	5	1	4	5	1	16	3	3	0	3
20	DIAZ, Adrian	2	6	0	0	4	8	1	3	4	9	1	4	1
01	BOSWELL, Jason	2	9	0	4	2	2	0	3	3	6	5	2	0
11	RODRIGUEZ, Ray	1	2	1	2	0	0	0	2	2	1	3	1	0
12	NOTTAGE, Eric	4	4	3	3	4	4	0	3	3	15	0	2	0
02	MCGLILL, Dontae	5	8	3	12	13	3	5	4	9	4	24	0	3
01	WILLIAMS, Kimar	1	2	0	1	1	4	0	2	2	0	3	3	1
31	SMITH, Cameron	2	2	0	0	0	0	2	2	3	4	0	1	2
30	DOUGLAS, Michael	0	1	0	1	0	0	0	0	0	0	1	0	0
34	BROWN BULL, Nate	0	0	0	0	0	0	0	0	0	0	0	0	0
Team						3		5		8				
Totals		22	49	8	19	28	37	10	28	38	19	80	14	157
FG % 1st Half: 16-30 53.3%		2nd half: 6-19 31.6%		Game: 22-49 44.9%		Deadball								
3FG % 1st Half: 7-13 53.8%		2nd half: 1-6 16.7%		Game: 8-19 42.1%		Rebounds								
FT % 1st Half: 4-4 100.0%		2nd half: 21-28 75.0%		Game: 28-37 75.7%		3								

Officials: Lee Cassell, Mick Fieldbinder, Steven Perry
Technical fouls: LIU-None, FIU-McGILL, Dontae.
Attendance: 869

Score by periods	1st	2nd	Total
LIU	22	50	72
FIU	46	34	80

Last FG - LIU 2nd-02:16, FIU 2nd-02:16.
Largest lead - LIU by 1 1st-16:32, FIU by 25 2nd-19:35.
LIU led for 00:25, FIU led for 36:23. Game was tied for 03:12.

Points	In	Off	2nd	Fast	Bench
LIU	42	17	8	19	31
FIU	24	19	14	6	31

Score tied - 1 time.
Lead changed - 2 times.



GAME SEVEN STETSON FIU

NOVEMBER 30, 2015
81
75

Lime Court at FIU Arena (820)
Miami, Fla.

Official Basketball Box Score -- Game Totals -- Final Statistics
Stetson vs FIU
11/30/15 7:00 p.m. at Lime Court at FIU Arena (Miami, Fla.)

Stetson 81 • 3-4

#	Player	Total		3-Ptr		Rebounds		PF	TP	A	T	Bk	Stl	Min
		FG	FGA	FT	FTA	Off	Def							
02	LOZOYA, Grant	2	5	1	2	0	1	3	5	1	2	0	1	14
04	MYLES, Divine	7	10	0	1	4	5	0	1	18	4	1	1	2
18	HARVEY, Cameron	4	7	2	4	0	1	2	10	0	2	0	0	20
22	NEWTON, Derick	2	5	1	2	3	5	6	0	8	2	3	2	0
41	PEGG, Brian	4	8	0	0	1	4	5	10	4	9	0	1	7
03	COCKFIELD, Ty	0	4	0	0	0	0	0	1	0	2	0	0	0
06	RIVERA, Angel	1	5	0	2	6	1	4	5	1	8	4	1	0
33	DOYLE, Luke	4	8	1	5	2	0	2	2	0	11	0	1	0
36	GOODMAN, Leo	4	6	4	4	0	1	2	3	0	12	0	2	1
	Team					2	2	4						
Totals		28	58	9	22	16	22	13	23	34	12	81	13	13
		5	9	200										
FG % 1st Half: 14-32		43.8%	2nd half: 11-23	52.6%	Games: 28		28	48.3%			Deadball			
3FG % 1st Half: 4-11		36.4%	2nd half: 11-26	42.3%	Games: 28		28	40.0%			Rebounds			
FT % 1st Half: 5-9		55.6%	2nd half: 14-16	84.6%	Games: 15		22	72.7%						

BOX SCORES



GAME NINE
FLORIDA GULF COAST UNIVERSITY
FIU
DECEMBER 6, 2015
84
76 (OT)
Lime Court at FIU Arena (1,156)
Miami, Fla.



GAME 10
FIU
NORTH FLORIDA
DECEMBER 14, 2015
72
94
UNF Arena (1,448)
Jacksonville, Fla.

Official Basketball Box Score -- Game Totals -- Final Statistics
FGCU vs FIU
12/06/15 3:30 p.m. at Lime Court at FIU Arena

FGCU 84 • 5-4

#	Player	Total		3-Ptr		Rebounds		PF	TP	A	TO	Bk	Stl	Min
		FG	FGA	FT	FTA	Off	Def							
03	DEBOSE, Julian	* 4-8	2-3	0-0	0	1	0	1	2	10	0	1	0	34
05	JOHNSON, Zach	* 5-13	0-1	2-2	0	3	3	2	12	6	3	1	0	34
15	CVJETICANIN, Filip	* 1-1	1-1	0-0	0	0	2	2	3	0	0	0	0	12
21	MORANT, Demetris	* 4-7	0-0	3-5	2	5	7	4	11	1	1	3	0	30
25	NORELIA, Marc-Eddy	* 6-12	0-0	1-2	7	4	11	2	13	1	1	0	2	34
01	REID, Reggie	1-3	0-1	0-0	0	0	0	1	2	6	1	0	0	13
04	BLECHER, Max	* 0-0	0-0	0-0	0	1	1	0	0	0	0	0	0	0
11	TURRELL, Christian	7-15	4-6	2-2	1	5	6	1	20	2	1	0	4	29
24	TUCKER, Raylon	3-5	1-1	2-4	1	1	2	2	9	1	1	0	2	17
32	SIMMONS, Antravious	2-9	0-1	0-2	1	4	5	4	4	2	0	0	1	22
	Team				1	2								
Totals		33-73	8-14	10-17	14	26	40	20	84	19	9	4	11	225
FG % 1st Half: 15-34 44.4%		2nd half: 16-32 50.0%		OT: 2-7 28.6%		Game: 33-73 45.2%		Deadball Rebounds 2						
3FG % 1st Half: 3-6 50.0%		2nd half: 3-3 100.0%		OT: 1-2 50.0%		Game: 8-14 57.1%								
FT % 1st Half: 1-4 25.0%		2nd half: 1-3 33.3%		OT: 8-10 80.0%		Game: 10-17 58.8%								

FIU 76 • 4-5

#	Player	FG	FGA	3-PT	FT	FTA	Rebounds	Off	Def	TP	PF	TP	A	TO	Bk	Stl	Min
01	BOSWELL, Jason	* 5-9	3-5	0-0	1	4	5	3	13	2	1	0	37				
02	MCGILL, Donte	* 5-9	0-1	3-4	1	7	8	1	13	2	5	0	1	42			
12	NOTTAGE, Eric	* 1-4	1-3	2-3	1	4	5	2	5	3	0	0	0	28			
20	DIAZ, Adrian	* 8-12	0-0	3-12	2	7	9	4	19	1	0	7	3	40			
32	DRAPER, Daviyon	* 2-9	2-3	4-4	0	4	4	4	10	3	7	2	2	33			
04	WILLIAMS, Kimar	1-2	0-0	2-3	0	1	1	1	4	5	2	0	1	17			
11	RODRIGUEZ, Ray	2-4	0-2	0-0	0	2	2	0	4	0	0	0	1	13			
24	SMITH, Cameron	2-4	0-0	4-4	1	1	2	1	8	0	0	1	0	15			
	Team					1	0	1									
Totals		26-53	6-14	18-30	7	30	37	16	76	16	16	0	8	225			
FG % 1st Half: 14-26 53.8%		2nd half: 10-18 55.6%		OT: 2-9 22.2%		Game: 26-53 49.1%		Deadball Rebounds 6									
3FG % 1st Half: 3-6 50.0%		2nd half: 2-5 40.0%		OT: 1-3 33.3%		Game: 6-14 42.9%											
FT % 1st Half: 9-12 75.0%		2nd half: 9-18 50.0%		OT: 0-0 0.0%		Game: 18-30 60.0%											

Officials: Lee Cassell, Brent Hampton, Ray Acosta
Technical fouls: FGCU-None, FIU-None.
Attendance: 1156

Score by periods	1st	2nd	OT	Total
FGCU	35	36	13	84
FIU	40	31	5	76

Last FG - FGCU OT-00:34, FIU OT-00:05.
Largest lead - FGCU by 10 OT-00:20, FIU by 13 2nd-14:12.
FGCU led for 18:20, FIU led for 21:38. Game was tied for 00:02.

Points	In	Off	2nd	Fast	Bench
FGCU	46	15	16	5	35
FIU	34	10	8	2	16

Score tied - 5 times.
Lead changed - 14 times.



GAME 11
FIU
NORTHERN ILLINOIS
DECEMBER 19, 2015
3 P.M. (ET)
Northern Illinois University Convocation Center
DeKalb, Ill.

Official Basketball Box Score -- Game Totals -- Final Statistics
Florida International vs Northern Illinois
12/19/15 2 p.m. at DeKalb, Ill. (NIU Convocation Center)

Florida International 75 • 4-7

#	Player	Total		3-Ptr		Rebounds		PF	TP	A	TO	Bk	Stl	Min					
		FG	FGA	FT	FTA	Off	Def												
32	DRAPER, Daviyon	4	13	0	1	9	10	4	10	2	2	0	1	46					
20	DIAZ, Adrian	3	7	0	0	1	4	5	7	0	3	1	0	17					
01	BOSWELL, Jason	1	4	0	1	1	2	4	4	3	3	0	0	27					
02	MCGILL, Donte	9	15	4	5	3	4	1	23	0	2	0	2	41					
04	WILLIAMS, Kimar	4	11	0	2	5	6	2	7	9	3	7	2	25					
05	STEPHEN, Elmo	5	11	4	8	1	1	2	1	3	4	15	0	4	0	29			
12	NOTTAGE, Eric	0	3	0	3	4	5	0	2	2	4	4	1	1	0	27			
24	SMITH, Cameron	0	0	0	0	0	0	2	2	2	0	0	1	0	0	12			
31	DOUGLAS, Michael	0	1	0	1	0	0	0	1	1	0	0	0	0	1	6			
Team						3	1	4											
Totals		25	85	8	21	17	34	15	31	46	27	75	13	19	2	6	250		
FG % 1st Half: 11-26 42.3%		2nd half: 11-28 39.3%		OT: 3-12 25.0%		Game: 25-85 30.2%		Deadball Rebounds 3											
3FG % 1st Half: 0-2 0.0%		2nd half: 8-13 61.5%		OT: 2-8 25.0%		Game: 9-21 42.9%													
FT % 1st Half: 5-8 62.5%		2nd half: 3-4 75.0%		OT: 6-12 50.0%		Game: 17-34 50.0%													

Northern Illinois 78 • 8-2

#	Player		Total		3-Ptr		Rebounds		PF	TP	A	TO	Bk	Stl	Min
			FG	FGA	FT	FTA	Off	Def							
15	KEY, Jaylen	c	3-5	0-0	2-2	4	1	5	4	6	0	2	1	25	
34	MARIC, Martin	t	6-15	0-0	5-12	7	4	11	3	17	1	4	3	31	
05	BAKER, Trevon	c	4-8	1-4	3-5	0	3	3	4	12	1	1	0	43	
23	ARMSTEAD, Aaric	g	4-11	2-4	3-6	2	7	9	4	13	2	3	1	44	
24	ORRIS, Michael	g	2-8	0-3	0-0	1	1	2	1	4	4	1	0	36	
04	WILSON, Marshawn	g	2-7	0-1	3-4	0	2	2	1	7	0	1	0	14	
02	PORTER, Laytham	g	0-4	0-2	0-0	0	2	2	0	0	1	1	0	15	
11	IRODOGBU, Chukwu	g	6-7	0-1	3-7	1	2	3	1	15	1	0	1	22	
32	ZELIS, Andrew	g	0-1	0-0	0-0	0	1	1	0	0	0	0	0	3	
42	BRADLEY, Levi	g	1-2	0-1	0-0	1	2	3	2	2	0	1	0	17	
	Team						1	4	5						
Totals			28-68	3-16	19-36	17	29	46	21	78	10	12	7	9	250
FG % 1st Half: 10-20			50.0%	2nd half: 11-24	45.8%	OT: 7-15	46.7%	Game: 28-68		41.2%	Deadball				
3FG % 1st Half: 0-7			0.0%	2nd half: 2-8	25.0%	OT: 1-3	33.3%	Game: 3-16		18.8%	Rebounds				
FT % 1st Half: 6-10			60.0%	2nd half: 8-10	80.0%	OT: 5-8	62.5%	Game: 19-36		52.8%	Points				

Officials: Tim Stewart, John Yorkovich, Greg Webb
Technical fouls: Florida International-None, Northern Illinois-None.
Attendance: 600

Score by periods	1st	2nd	OT	Total
Florida International	27	31	9	75
Northern Illinois	25	33	9	78

Last FG - FIU OT-00:02, NIU OT-02:36.
Largest lead - FIU by 9 1st-12:27, NIU by 3 2nd-10:51.
FIU led for 17:01, NIU led for 20:37. Game was tied for 12:20.

Score tied - 13 times.
Lead changed - 10 times.



GAME 12
FIU
BINGHAMTON
DECEMBER 22
66
49
Binghamton University Events Center (1,602)
Vestal, N.Y.

Official Basketball Box Score -- Game Totals -- Final Statistics
FIU vs Binghamton Univ.
12/22/15 7 p.m. at Bel Lee Court, Events Center, Vestal, NY

FIU 66 • 5-7

#	Player	Totals				3-Pts		Rebounds				PF	TP	A	TO	Bk	Stl	Min
		FG	FGA	FT	FTA	Off	Def											
32	DRAPER, Daviyon	* 5-9	1-2	2-2	1	9	10	4	13	3	1	0	0	35				
20	DIAZ, Adrian	* 6-8	0-0	4-7	5	13	18	3	16	2	3	4	0	37				
01	BOSWELL, Jason	* 2-6	0-3	0-0	0	2	2	4	4	1	1	0	0	19				
02	MCGILL, Donte	* 9-17	2-5	2-2	0	3	3	1	22	0	1	0	0	35				
04	WILLIAMS, Kimar	* 4-7	0-1	0-0	2	6	8	2	6	2	2	0	0	36				
05	STEPHEN, Elmo	0-4	0-3	1-2	0	0	0	0	1	1	0	0	0	13				
12	NOTTAGE, Eric	1-2	0-1	0-0	0	2	2	1	2	0	2	0	0	11				
24	SMITH, Cameron	0-0	0-0	0-0	0	0	0	1	0	0	0	0	0	3				
31	DOUGLAS, Michael	0-1	0-1	0-0	0	0	0	2	0	0	0	0	0	11				
	Team				1	2												
Totals		27-52	3-16	9-13	9	36	45	18	66	13	10	4	0	200				
FG % 1st Half: 15-32		46.9%	2nd half: 12-20	60.0%	Team FG: 27-52		51.9%	Deadball										
3FG % 1st Half: 2-10		20.0%	2nd half: 1-11	18.7%	Team 3FG: 3-10		30.0%	Rebounds										
FT % 1st Half: 2-2		100.0%	2nd half: 7-8	87.5%	Team 3FG: 0-13		0.0%	3										

BOX SCORES



GAME 13 FLORIDA A&M FIU

DECEMBER 29, 2015

45
85

Lime Court at FIU Arena (923)
Miami, Fla.

Official Basketball Box Score -- Game Totals -- Final Statistics
Florida A&M vs FIU
12/29/15 7:00 PM at FIU Arena (Miami, Fla.)

Florida A&M 45 • 4-10

#	Player	Total		3-Ptr		Rebounds		PF	TP	A	T	Blk	Stl	Min
		FG	F-GA	FG	F-GA	Off	Def							
01	LEWIS, Francois	* 1-4	1-4	1-2	0 2 2	0	4	0	1	0	2	23		
02	WARREN, Treavann	* 4-10	0-0	1-4	6 8 14	1	9	0	3	0	0	26		
11	BERNARD, Malcolm	* 6-12	0-3	6-10	0 1 1	2	18	4	1	1	1	32		
21	RAVENAL, Justin	* 0-3	0-3	0-0	0 1 1	0	0	1	1	0	1	14		
32	JOHNSON, K'Ja	* 0-8	0-5	0-0	0 2 2	1	0	1	1	2	0	28		
03	SEVERADO, Nicholas	0-1	0-0	0-0	1 0 1	1	0	0	0	0	0	10		
04	BOWMAN, Craig	1-4	1-3	0-0	0 1 1	0	3	1	3	0	0	11		
05	FOSTER, Jerran	1-2	1-2	0-0	0 1 1	1	3	0	0	0	0	12		
10	SPICER, Johnathan	0-1	0-0	0-0	1 1 2	0	0	0	1	0	0	15		
12	JACKSON, Jordan	0-0	0-0	0-0	0 2 2	1	0	0	0	0	0	3		
13	WISE, Chris	0-0	0-0	0-0	0 0 0	0	0	0	0	0	0	1		
15	KARAILIEV, Mario	0-1	0-0	0-0	0 1 1	1	0	0	1	1	0	13		
36	OMOREGIE, Isaiah	3-6	0-1	2-2	0 2 2	1	8	0	0	0	0	12		
Team					3 0 3									
Totals		16-52	3-21	10-18	11 22 33	9	45	7	13	4	4	200		

FG % 1st Half: 10-27 37.0% 2nd half: 6-25 24.0% Games: 16-52 30.8%
3FG % 1st Half: 2-12 16.7% 2nd half: 1-9 11.1% Games: 3-21 14.3%
FT % 1st Half: 3-4 75.0% 2nd half: 7-14 50.0% Games: 10-18 55.6%

FIU 65 • 6-7

#	Player	Total		3-Ptr		Rebounds		PF	TP	A	T	Blk	Stl	Min
		FG	F-GA	FG	F-GA	Off	Def							
01	BOSWELL, Jason	* 1-3	0-1	1-2	0 1 1	0	3	1	0	0	0	18		
02	MCGILL, Donte	* 5-12	2-5	0-2	3 2 5	1	12	0	0	1	3	29		
04	WILLIAMS, Kimar	* 2-5	0-0	0-0	0 1 1	0	4	1	3	0	1	23		
20	DIAZ, Adrian	* 6-7	0-0	1-2	3 2 5	4	13	1	0	3	1	19		
32	DRAPER, Daviyon	* 3-11	0-1	0-0	0 6 6	1	6	2	0	0	1	31		
05	STEPHEN, Elmo	6-10	6-10	0-0	0 1 1	3	18	0	1	1	0	21		
11	RODRIGUEZ, Ray	1-5	1-5	0-0	1 2 3	1	3	3	3	0	0	14		
12	NOTTAGE, Eric	1-3	0-1	0-0	1 4 5	1	2	5	0	0	0	18		
24	SMITH, Cameron	2-2	0-0	0-0	1 8 9	3	4	1	3	2	0	27		
Totals		27-58	9-23	2-6	12 28 40	14	65	16	11	7	7	200		

FG % 1st Half: 14-32 43.8% 2nd half: 13-26 50.0% Games: 27-58 46.6%
3FG % 1st Half: 5-14 35.7% 2nd half: 4-9 44.4% Games: 9-23 39.1%
FT % 1st Half: 1-4 25.0% 2nd half: 1-2 50.0% Games: 2-6 33.3%

Officials: Nathan Quick, Greg Rensgarth, Bert Smith
Technical fouls: Florida A&M-None, FIU-None.
Attendance: 924

Score by periods		1st	2nd	Total
Florida A&M		25	20	45
FIU		34	31	65

Last FG - FIU 2nd-00:00, FIU 2nd-01:21.
Largest lead - FIU by 5 1st-19:46, FIU by 23 2nd-08:50.
FIU led for 00:30, FIU led for 30:42. Game was tied for 00:40.

Score tied - 1 time.
Lead changed - 1 time.



GAME 15 FIU WESTERN KENTUCKY

JANUARY 7, 2016

75
72

E.A. Diddle Arena (3,394)
Bowling Green, Ky.

Official Basketball Box Score -- Game Totals -- Final Statistics
FIU vs WKU
01/07/16 7:00 PM at Bowling Green, Ky. (E.A. Diddle Arena)

FIU 75 • 8-7, 0-2 C-USA

#	Player	Total		3-Ptr		Rebounds		PF	TP	A	T	Blk	Stl	Min
		FG	F-GA	FG	F-GA	Off	Def							
32	DRAPER, Daviyon	f 10-19	0-1	1-1	2 4 6	2	21	3	0	1	0	40		
20	DIAZ, Adrian	c 4-6	0-0	8-8	0 4 4	4	16	1	2	2	0	25		
01	BOSWELL, Jason	c 1-3	0-2	0-0	0 1 1	3	2	4	1	0	0	39		
02	MCGILL, Donte	c 5-12	1-3	5-5	0 4 4	2	16	1	2	0	0	31		
04	WILLIAMS, Kimar	c 1-1	0-0	0-0	0 0 0	0	2	1	1	0	0	11		
05	STEPHEN, Elmo	1-2	1-2	1-2	1 0 1	4	4	0	1	0	1	14		
11	RODRIGUEZ, Ray	0-4	0-4	0-0	0 1 1	0	1	1	0	1	0	16		
12	NOTTAGE, Eric	4-5	4-4	2-2	1 2 3	1	14	2	1	0	1	22		
31	DOUGLAS, Michael	0-0	0-0	0-0	0 0 0	0	0	0	0	0	0	2		
Team					2 4 6									
Totals		26-52	6-16	17-18	6 20 26	17	75	13	9	3	2	200		

FG % 1st Half: 15-28 53.6% 2nd half: 11-24 45.8% Games: 26-52 50.0%
3FG % 1st Half: 4-8 50.0% 2nd half: 5-8 62.5% Games: 9-16 56.3%
FT % 1st Half: 6-6 100.0 2nd half: 11-12 91.7% Games: 17-18 94.4%

WKU 72 • 8-7, 0-2 C-USA

#	Player	Total		3-Ptr		Rebounds		PF	TP	A	T	Blk	Stl	Min
		FG	F-GA	FG	F-GA	Off	Def							
20	ROSTOV, Aleksiej	f 1-3	0-0	1-2	1 2 3	4	3	1	2	1	0	10		
42	WATERS, Anton	f 1-3	0-0	0-0	2 3 5	2	2	0	1	0	0	13		
01	MCNEAL, Chris	g 2-6	2-5	0-0	1 6 7	1	6	6	2	0	1	30		
02	COSBY, Aaron	g 1-6	1-5	2-2	0 3 3	1	5	2	2	0	0	24		
04	HUNTER, Marlon	g 4-8	0-0	0-0	1 1 2	0	8	1	0	0	0	20		
14	LAWSON, Ben	0-1	0-0	2-2	0 0 0	5	2	0	0	2	0	12		
21	SMITH, Nigel	1-4	1-3	0-0	1 0 1	2	3	0	1	0	1	17		
23	JOHNSON, Justin	7-11	0-1	11-11	4 3 7	1	25	1	2	1	0	31		
25	EDMOND, Fredrick	1-2	0-0	1-2	0 0 0	3	0	0	0	0	0	29		
51	HARRISON-DOCKS, C.	5-12	5-12	0-0	0 1 1	2	15	1	0	0	0	31		
Team					3 2 5									
Totals		23-56	9-26	17-19	13 31 34	18	72	12	10	4	2	200		

FG % 1st Half: 13-26 50.0% 2nd half: 10-30 33.3% Games: 23-56 41.1%
3FG % 1st Half: 4-11 36.4% 2nd half: 3-15 20.0% Games: 9-26 34.6%
FT % 1st Half: 7-8 87.5% 2nd half: 10-11 90.9% Games: 17-19 89.5%

Officials: Doug Simmons, Orlando Poole, James Breeding
Technical fouls: FIU-None, WKU-None.
Attendance: 3394

Score by periods		1st	2nd	Total
FIU		37	38	75
WKU		37	35	72

Last FG - FIU 2nd-00:38, WKU 2nd-05:33.
Largest lead - FIU by 5 1st-05:49, WKU by 11 2nd-08:59.
FIU led for 09:43, WKU led for 27:52. Game was tied for 00:46.

Score tied - 5 times.
Lead changed - 10 times.



GAME 14 FLORIDA ATLANTIC FIU

JANUARY 3, 2016

59
76

Lime Court at FIU Arena (1,007)
Miami, Fla.

Official Basketball Box Score -- Game Totals -- Final Statistics
Florida Atlantic vs FIU
12/3/15 3:00 PM at FIU Arena (Miami, Fla.)

Florida Atlantic 59 • 2-12, 0-1 C-USA

#	Player	Total		3-Ptr		Rebounds		PF	TP	A	T	Blk	Stl	Min
		FG	F-GA	FG	F-GA	Off	Def							
01	Cyllia, Jeantal	* 4-8	2-2	1-1	0 2 2	3	11	1	0	1	0	28		
03	Filer, Adonis	* 2-11	0-4	2-2	0 1 1	0	6	3	2	0	2	29		
10	Rutherford, Nick	* 2-5	1-1	5-9	1 0 1	2	10	5	0	0	3	30		
12	Trapp, Jackson	* 2-3	1-2	0-0	0 6 6	1	5	0	1	1	1	38		
33	Delph, Ronald	* 4-6	0-0	0-3	3 2 5	5	8	0	1	1	0	16		
22	Pool, Solomon	5-15	4-9	1-2	1 1 2	3	15	4	3	0	2	22		
24	Hill, Jesse	1-5	0-2	0-1	1 1 2	2	2	0	0	1	1	21		
50	Reed, Matthew	1-2	0-0	0-0	0 4 4	2	0	1	0	0	0	16		
Team					1 1 2									
Totals		21-55	8-20	9-18	7 18 25	20	59	13	8	4	9	200		

FG % 1st Half: 9-25 36.0% 2nd half: 12-30 40.0% Games: 21-55 38.2%
3FG % 1st Half: 3-10 30.0% 2nd half: 5-10 50.0% Games: 8-20 40.0%
FT % 1st Half: 5-9 55.6% 2nd half: 4-9 44.4% Games: 9-18 50.0%

FIU 76 • 7-7, 1-0 C-USA

#	Player	Total		3-Ptr		Rebounds		PF	TP	A	T	Blk	Stl	Min
		FG-FGA	FG-FGA	FT-FTA	Off	Def	Tot							
01	BOSWELL, Jason	* 1-3	0-0	0-0	0	1	1	3	2	2	1	0	20	
02	MCGILL, Donte	* 8-15	1-3	5-5	1	3	4	2	22	1	2	0	32	
04	WILLIAMS, Kimar	* 0-2	0-0	0-0	0	1	1	5	0	1	2	0	17	
20	DIAZ, Adrian	* 6-8	0-0	11-17	6	9	15	3	23	2	4	3	40	
32	DRAPER, Daviyon	* 7-13	1-3	0-0	3	12	15	1	15	0	1	1	38	
05	STEPHEN, Elmo	2-5	2-4	0-0	0	2	2	0	6	1	0	0	21	
11	RODRIGUEZ, Ray	2-4	1-3	3-4	0	3	3	1	8	3	2	0	21	
12	NOTTAGE, Eric	0-2	0-2	0-0	0	0	0	2	0	1	1	0	11	
					3	2	5							
Totals		26-52	5-15	19-26	13	33	46	17	76	11	16	5	4	200

BOX SCORES



GAME 17 LOUISIANA TECH FIU

JANUARY 14, 2016

74
88

Lime Court at FIU Arena (1,240)
Miami, Fla.

Official Basketball Box Score -- Game Totals -- Final Statistics

Louisiana Tech vs FIU

01/14/16 7 p.m. at Lime Court at FIU Arena, Miami, Fla.

Louisiana Tech 74 • 13-4, 2-2

#	Player	Total		3-Ptr		Rebounds			PF	TP	A TO Blk Stl				Min
		FG	FGA	FT	FTA	Off	Def	Total			A	To	Blk	Stl	
00	HAMILTON, Alex	* 5-14	1-4	2-4	0 1 1	1	13	4 2 0	0	35					
02	MCCREE, Erik	* 4-15	1-6	0-0	2 5 7	1	9	1 1 0	0	29					
10	GRIFFIN, Dayon	* 6-11	2-6	2-2	1 5 6	0	16	1 1 1	1	30					
13	BOYKINS, Jacobi	* 2-11	1-6	4-4	1 1 2	1	9	0 1 0	0	27					
16	SHEPPARD, Brandon	* 2-3	0-0	0-2	4 1 5	2	4	0 0 1	0	19					
01	JEAN, Deric	1-4	0-0	0-2	2 4 6	5	2	1 1 0	1	20					
04	LUCKETT, LeAnwan	2-3	1-2	0-1	0 0 0	2	5	2 1 0	0	12					
21	HOLDEN, Merrill	5-6	0-0	1-1	4 2 6	2	11	0 1 0	0	20					
22	WASHINGTON, Nylan	2-2	0-0	1-1	2 0 2	0	5	1 0 0	0	6					
23	ROBINSON, Da'Shawn	0-1	0-0	0-0	0 2 2	0	0	0 0 0	0	2					
Team					2 0 2										
Totals		29-70	6-24	10-17	18 21 39	14	74	10 8 2	2	200					

FG % 1st Half: 17-39 43.6% 2nd half: 12-31 38.7% Game: 29-70 41.4%
3FG % 1st Half: 4-13 30.8% 2nd half: 2-11 18.2% Game: 6-24 25.0%
FT % 1st Half: 3-6 50.0% 2nd half: 7-11 63.6% Game: 10-17 58.8%

FIU 88 • 9-8, 3-1

#	Player	Total		3-Ptr		Rebounds			PF	TP	A TO Blk Stl				Min
		FG	FGA	FT	FTA	Off	Def	Total			A	To	Blk	Stl	
01	BOSWELL, Jason	* 4-7	2-4	1-2	2 2 4	5	11	2 1 1	2	33					
02	MC GILL, Donte	* 10-18	3-5	6-6	0 4 4	0	29	0 0 0	1	33					
04	WILLIAMS, Kimar	* 2-4	0-1	0-0	0 3 3	1	4	4 0 0	0	16					
20	DIAZ, Adrian	* 4-6	0-0	3-5	1 3 4	3	11	1 3 4	1	36					
22	DRAPER, Daviyon	* 8-13	1-2	1-2	2 2 3	2	9	2 2 1	0	32					
08	STEPHEN, Elmo	3-7	3-7	0-0	1 2 3	3	9	0 0 0	0	15					
11	RODRIGUEZ, Ray	1-1	1-1	1-1	0 2 2	1	4	1 2 0	0	10					
12	NOTTAGE, Eric	1-1	0-0	0-0	1 3 4	1	2	6 0 0	0	19					
24	SMITH, Cameron	0-1	0-0	0-0	0 4 4	0	0	1 1 0	0	5					
31	DOUGLAS, Michael	0-0	0-0	0-0	0 0 0	0	0	0 0 0	0	0					
Team					0 2 2										
Totals		33-58	10-20	12-16	6 27 33	16	88	17 9 6	4	200					

FG % 1st Half: 20-28 71.4% 2nd half: 13-30 43.3% Game: 33-58 56.9%
3FG % 1st Half: 7-11 63.6% 2nd half: 2-9 22.2% Game: 10-20 50.0%
FT % 1st Half: 5-6 83.3% 2nd half: 7-10 70.0% Game: 12-16 75.0%

Officials: Tim Gattis, Terry O'Leary, Ted Valentine

Technical fouls: Louisiana Tech-None. FIU-None.

Attendance: 1240

Score by periods	1st	2nd	Total
Louisiana Tech	41	33	74
FIU	52	36	88

Last FG - TECH 2nd-00:34, FIU 2nd-00:30.

Largest lead - TECH None, FIU by 16 2nd-01:52.

TECH led for 00:00. FIU led for 28:56. Game was tied for 01:05.

Points	In	Off	2nd	Fast	Bench
TECH	98	19	36	2	33
FIU	82	6	11	2	15

Score tied - 3 times.

Lead changed - 3 times.



GAME 19 FIU UTSA

JANUARY 21, 2016

8 P.M. (ET)
79
69

UTSA Convocation Center (966)
San Antonio, Texas

Official Basketball Box Score -- Game Totals -- Final Statistics

FIU vs UTSA

1/21/16 7 pm at San Antonio, Texas (Convocation Center)

FIU 72 • 10-9, 4-2 C-USA

#	Player	Total		3-Ptr		Rebounds			PF	TP	A TO Blk Stl				Min
		FG	FGA	FT	FTA	Off	Def	Total			A	To	Blk	Stl	
22	DRAPER, Daviyon	r 4-12	0-0	3-3	5 7 12	0	11	3 2 1	3	36					
20	DIAZ, Adrian	c 4-5	0-0	4-5	1 4 5	4	12	0 1 1	0	17					
01	BOSWELL, Jason	g 1-3	0-1	0-0	1 0 1	4	2	2 1 0	0	12					
02	MC GILL, Donte	g 8-16	0-0	7-7	3 3 6	1	23	1 2 0	0	33					
04	WILLIAMS, Kimar	g 1-1	0-0	0-1	0 3 3	4	2	0 1 0	0	8					
05	STEPHEN, Elmo	2-8	2-8	1-4	0 4 4	0	7	0 0 0	0	21					
11	RODRIGUEZ, Ray	1-3	1-2	0-0	0 1 1	1	3	1 0 0	0	10					
12	NOTTAGE, Eric	2-4	2-4	1-2	0 7 7	1	7	3 1 0	0	29					
24	SMITH, Cameron	1-2	0-0	1-2	1 2 3	3	3	0 1 2	0	23					
31	DOUGLAS, Michael	1-3	0-2	0-1	0 1 1	3	2	0 1 0	0	11					
Team					0 1 1										
Totals		25-57	5-17	17-25	11 33 44	21	72	10 11 4	4	200					

FG % 1st Half: 11-26 42.3% 2nd half: 14-31 45.2% Game: 25-57 43.9%
3FG % 1st Half: 2-7 28.6% 2nd half: 3-10 30.0% Game: 5-17 29.4%
FT % 1st Half: 6-9 66.7% 2nd half: 11-16 68.8% Game: 17-25 68.0%

UTSA 56 • 4-15, 2-4 C-USA

#	Player	Total		3-Ptr		Rebounds			PF	TP	A TO Blk Stl				Min
		FG	FGA	FT	FTA	Off	Def	Total			A	To	Blk	Stl	
15	O'BRIEN, Lucas	r 4-7	0-1	0-0	2 4 6	4	8	0 1 0	1	32					
32	RINGHOIT, James	c 1-1	1-1	0-0	0 1 1	2	3	0 0 0	0	13					
01	HARRIS, J.R.	g 2-12	1-8	5-5	1 1 2	1	10	2 1 0	1	35					
10	WILSON, Christian	g 4-18	0-4	4-5	0 7 7	1	12	4 3 0	0	33					
14	BOWIE, Ryan	g 4-10	1-5	2-2	0 4 4	11	2	2 2 0	1	36					
11	KARRER, Austin	0-1	0-1	0-2	0 0 0	4	0	0 2 0	0	12					
24	JONES, Phillip	1-4	0-0	2-3	1 2 3	3	4	0 0 0	0	8					
25	ALLEN, Nick	2-2	0-0	0-0	0 2 2	4	4	0 0 0	0	12					
33	COCKRELL, A.J.	0-1	0-0	0-0	0 3 3	1	0	0 1 0	0	8					
34	BILLINGSLEY, Nick	1-2	0-0	2-2	1 1 1	0	4	0 0 0	0	8					
Team					2 1 3										
Totals		19-58	3-20	15-19	7 25 32	24	56	8 10 0	5	200					

FG % 1st Half: 8-25 32.0% 2nd half: 11-33 33.3% Game: 19-58 32.8%
3FG % 1st Half: 2-10 20.0% 2nd half: 1-10 10.0% Game: 3-20 15.0%
FT % 1st Half: 7-9 77.8% 2nd half: 8-10 80.0% Game: 15-19 78.9%

Officials: Gerry Pollard, Darron George, Keith Kimble

Technical fouls: FIU-None. UTSA-None.

Attendance: 966

Score by periods	1st	2nd	Total
FIU	30	42	72
UTSA	25	31	56

Last FG - FIU 2nd-01:01, UTSA 2nd-00:52.

Largest lead - FIU by 17 2nd-08:45, UTSA None.

FIU led for 39:27. UTSA led for 00:00. Game was tied for 00:33.

Points	In	Off	2nd	Fast	Bench
FIU	32	8	14	2	12
UTSA	24	11	6	4	12

Score tied - 0 times.

Lead changed - 0 times.



GAME 18 SOUTHERN MISS FIU

JANUARY 16, 2016

7 P.M.
66
69

Lime Court at FIU Arena (1,258)
Miami, Fla.

Official Basketball Box Score -- Game Totals -- Final Statistics

Southern Miss vs FIU

01/16/16 7 p.m. at Lime Court at FIU Arena, Miami, Fla.

Southern Miss 66 • 5-11, 2-3 C-USA

#	Player	Total		3-Ptr		Rebounds			PF	TP	A TO Blk Stl				Min
		FG	FGA	FT	FTA	Off	Def	Total			A	To	Blk	Stl	
00	WATTS, Raheem	* 3-7	1-3	1-2	0 1 1	5	8	0 0 0	0	20					
02	JACKSON, Kourtlin	* 7-14	2-5	7-9	2 4 6	0	23	2 2 0	0	32					
05	PRICE, Khari	* 1-1	0-0	0-0	0 3 3	5	2	3 1 0	0	25					
10	BLEVINS, Keljin	* 4-10	0-2	1-2	3 2 5	3	9	1 2 1	0	33					
22	CAMPBELL, Quinton	* 1-4	0-3	0-0	0 4 4	1	2	0 1 0	0	21					
01	EDWARDS, Cortez	2-5	2-3	0-0	0 4 4	1	6	2 0 0	0	15					
03	THOMAS III, Robert	2-2	1-1	4-5	0 3 3	2	9	4 2 0	1	19					
11	RAMEY, Michael	0-1	0-1	2-2	0 2 2	0	2	0 0 0	0	11					
12	ROWE, Tim	2-5	0-0	1-2	1 1 2	4	5	0 0 3	2	24					
Team					0 3 3										
Totals		22-49	6-18	16-22	6 27 33	21	66	12 8 4	4	200					

FG % 1st Half: 8-25 32.0% 2nd half: 14-24 58.3% Game: 22-49 44.9%
3FG % 1st Half: 3-10 30.0% 2nd half: 3-8 37.5% Game: 6-18 33.3%
FT % 1st Half: 8-12 66.7% 2nd half: 8-10 80.0% Game: 16-22 72.7%

FIU 60 • 9-9, 3-2 C-USA

#	Player	Total		3-Ptr		Rebounds			PF	TP	A TO Blk Stl				Min
		FG	FGA	FT	FTA	Off	Def	Total			A	To	Blk	Stl	
01	BOSWELL, Jason	*	1-4	1-2	0-2	0	3	3	2	3	2	0	0	0	30
02	MC GILL, Donte	*	8-15	1-5	2-2	0	0	0	1	19	0	3	0	1	38
04	WILLIAMS, KIM	*	0-3	0-0	1-2	2	3	1	1	0	0	0	0	0	16
20	ADRIAN	*	3-9	0-0	9-11	4	3	4	13	1	2	2	1	0	18
23	DRAPER, Daviyon	*	6-11	0-3	7-7	2	5	7	2	19	1	1	1	3	34
05	STEPHEN, Elmo		1-4	1-4	2-4	0	4	1	5	0	0	0	0	1	16
11	RODRIGUEZ, RAY		0-1	0-1	0-0	0	2	2	1	0	1	1	0	0	10
12	NOTTAGE, Eric		0-2	0-2	0-0	0	2	5	0	2	0	0	0	0	18
24	SMITH, Cameron		0-0	0-0	0-0	0	2	1	0	0	0	1	1	0	11
	Team					0	2	5							
	Totals		18-49	3-17	21-28	7	24	31	18	60	7	7	4	7	200

BOX SCORES



GAME 21	JANUARY 28, 2016
CHARLOTTE	72
FIU	69
Lime Court at FIU Arena (1,109)	
Miami, Fla.	

Official Basketball Box Score -- Game Totals -- Final Statistics
Charlotte vs FIU
01/28/16 7 p.m. at Lime Court at FIU Arena

Charlotte 72 • 7-13, 4-4 C-USA

#	Player	Total		3-Ptr		Rebounds		PF	TP	A	T	Bk	Stl	Min
		FG	F-GA	FG	F-GA	Off	Def							
01	OGBUEZE, Braxton	5	13	5	9	0	0	1	1	15	4	1	0	1
02	WHITE, Andrien	2	6	1	5	1	3	4	2	8	1	2	1	1
03	DAVIS, Jon	3	13	1	2	3	5	7	3	9	7	1	0	1
10	SCOTT, Curran	2	7	0	2	3	4	1	0	1	2	7	1	2
10	UCHEBO, Joseph	7	12	0	0	5	7	3	7	10	3	19	0	2
15	VANHOOK, Anthony	3	7	0	0	0	1	3	4	1	6	3	2	0
25	AUBE, Reid	0	0	0	0	2	2	4	0	2	0	0	0	0
31	GRICUNAS, Benas	3	4	0	0	2	0	0	0	2	0	0	0	0
Team						5	1	6						
Totals		25	62	7	18	15	22	16	21	37	14	72	16	10

FG % 1st Half: 13-33 39.4% 2nd half: 12-29 41.4% Game: 25-62 40.3%
3FG % 1st Half: 5-10 50.0% 2nd half: 2-8 25.0% Game: 7-18 38.9%
FT % 1st Half: 6-8 75.0% 2nd half: 9-14 64.3% Game: 15-22 68.2%

FIU 69 • 11-10, 5-3 C-USA

#	Player	Total		3-Ptr		Rebounds		PF	TP	A	T	Bk	Stl	Min
		FG	F-GA	FG	F-GA	Off	Def							
01	BOSWELL, Jason	2	4	1	1	0	6	6	2	5	2	0	2	0
02	MCGILL, Donte	4	12	1	3	4	1	5	6	1	13	3	2	0
04	WILLIAMS, Kimar	0	2	0	0	0	1	1	2	0	1	1	0	0
20	DIAZ, Adrian	7	10	0	0	2	2	2	4	5	17	1	2	8
32	DRAPER, Daviyon	10	15	2	3	2	3	2	7	2	24	4	3	0
05	STEPHEN, Elmo	2	6	0	2	0	0	1	3	2	4	0	0	0
11	RODRIGUEZ, Ray	1	3	0	2	0	0	0	2	2	0	1	0	0
12	NOTTAGE, Eric	1	3	1	3	1	0	3	3	1	4	0	4	0
24	SMITH, Cameron	0	0	0	0	0	1	1	2	0	0	0	1	0
Team						1	1	2						
Totals		27	55	5	14	10	14	8	25	33	19	69	11	13

FG % 1st Half: 14-26 53.8% 2nd half: 13-29 44.8% Game: 27-55 49.1%
3FG % 1st Half: 3-7 42.9% 2nd half: 2-7 28.6% Game: 5-14 35.7%
FT % 1st Half: 5-7 71.4% 2nd half: 5-7 71.4% Game: 10-14 71.4%

Officials: Jeb Hartness, Steve Olson, Olandis Poole
Technical fouls: Charlotte-None. FIU-None.
Attendance: 6664

Score by periods	1st	2nd	Total
Charlotte	37	35	72
FIU	36	33	69

Last FG - CHA 2nd-01:26, FIU 2nd-00:00.
Largest lead - CHA by 7 2nd-06:39, FIU by 2 1st-14:00.
CHA led for 30:54. FIU led for 02:11. Game was tied for 06:55.

Points	In	Off	2nd	Fast	Bench
CHA	30	11	17	2	14
FIU	38	9	11	2	10

Score tied - 12 times.
Lead changed - 12 times.



GAME 22	JANUARY 30, 2016
OLD DOMINION	64
FIU	60
Lime Court at FIU Arena (1,209)	
Miami, Fla.	

Official Basketball Box Score -- Game Totals -- Final Statistics
Old Dominion vs FIU
01/30/16 7 p.m. at Lime Court at FIU Arena

Old Dominion 64 • 12-10, 5-4 C-USA

#	Player	Total		3-Ptr		Rebounds		PF	TP	A	T	Bk	Stl	Min
		FG	F-GA	FG	F-GA	Off	Def							
00	BAKER, Jordan	0	4	0	4	0	0	1	1	2	2	0	1	0
20	FREEMAN, Trey	10	29	2	6	3	4	1	8	9	3	25	1	2
21	TAYLOR, Denzell	0	1	0	0	0	0	7	4	11	2	0	0	1
24	TALLEY, Zoran	3	9	0	1	0	0	1	4	5	2	6	4	1
25	STITTH, Brandon	5	6	0	0	3	7	6	1	7	4	13	2	0
01	BACOTE, Aaron	5	9	3	6	2	2	1	2	3	2	15	3	2
04	CAVER, Ahmad	1	1	1	1	0	0	0	0	0	0	3	1	0
23	VASSOR, Stephen	0	0	0	0	0	1	1	2	1	0	0	1	1
30	BIBERAJ, Nik	1	3	0	0	0	0	0	0	2	2	0	0	0
Team						2	2	4						
Totals		25	62	6	18	8	14	20	23	43	18	64	11	8

FG % 1st Half: 11-33 33.3% 2nd half: 14-29 48.3% Game: 25-62 40.3%
3FG % 1st Half: 3-11 27.3% 2nd half: 3-7 42.9% Game: 6-18 33.3%
FT % 1st Half: 1-3 33.3% 2nd half: 7-11 63.6% Game: 8-14 57.1%

FIU 60 • 11-11, 5-4 C-USA

#	Player	Total		3-Ptr		Rebounds		PF	TP	A	T	Bk	Stl	Min
		FG	F-GA	FG	F-GA	Off	Def							
01	BOSWELL, Jason	0	4	0	2	2	0	0	0	3	2	0	1	0
02	MCGILL, Donte	1	4	0	0	1	2	2	2	1	3	1	2	0
04	WILLIAMS, Kimar	1	7	0	2	6	2	4	6	2	8	1	0	0
20	DIAZ, Adrian	8	11	0	0	5	7	3	0	3	4	21	1	0
32	DRAPER, Daviyon	9	17	2	1	2	0	8	3	19	3	2	2	2
05	STEPHEN, Elmo	2	7	1	4	2	3	1	4	2	7	0	0	0
11	RODRIGUEZ, Ray	0	1	0	1	0	0	0	0	0	1	0	0	0
12	NOTTAGE, Eric	0	0	0	0	0	2	2	0	0	0	1	0	0
24	SMITH, Cameron	0	0	0	0	0	1	1	0	0	1	0	0	0
Team						0	3	3						
Totals		21	51	1	11	17	21	8	21	29	16	60	7	7

FG % 1st Half: 8-22 36.4% 2nd half: 13-29 44.8% Game: 21-51 41.2%
3FG % 1st Half: 1-5 20.0% 2nd half: 0-6 0.0% Game: 1-11 9.1%
FT % 1st Half: 7-9 77.8% 2nd half: 10-12 83.3% Game: 17-21 81.0%

Officials: Jeff Malham, Nathan Quick, Zelton Steed
Technical fouls: Old Dominion-None. FIU-None.
Attendance: 1209

Score by periods	1st	2nd	Total
Old Dominion	26	38	64
FIU	24	36	60

Last FG - ODU 2nd-01:18, FIU 2nd-01:45.
Largest lead - ODU by 10 1st-04:17, FIU by 2 2nd-11:48.
ODU led for 36:37. FIU led for 01:02. Game was tied for 02:21.

Points	In	Off	2nd	Fast	Bench
ODU	14	9	22	0	20
FIU	34	10	10	0	7

Score tied - 3 times.
Lead changed - 4 times.



GAME 23	FEBRUARY 4, 2016
FIU	69
UAB	74
Bartow Arena (6,664)	
Birmingham, Ala.	

Official Basketball Box Score -- Game Totals -- Final Statistics
FIU vs UAB
02/04/16 6:00 p.m. at Birmingham, Ala. - Bartow Arena

FIU 69 • 11-12, 5-5

#	Player	Total		3-Ptr		Rebounds		PF	TP	A	T	Bk	Stl	Min
		FG	F-GA	FG	F-GA	Off	Def							
20	DIAZ, Adrian	5	8	0	0	4	4	1	5	6	2	14	2	6
32	DRAPER, Daviyon	7	14	1	2	1	4	1	6	7	4	16	3	2
01	BOSWELL, Jason	0	1	0	1	0	0	2	2	2	0	0	0	0
02	MCGILL, Donte	3	10	0	0	0	0	1	1	0	6	1	3	0
04	WILLIAMS, Kimar	1	4	1	1	0	0	1	4	5	1	3	4	1
05	STEPHEN, Elmo	5	9	2	4	0	0	2	2	1	12	0	0	0
11	RODRIGUEZ, Ray	0	1	0	0	0	0	0	0	0	2	3	0	0
12	NOTTAGE, Eric	2	3	1	2	2	2	6	4	1	0	4	1	0
24	SMITH, Cameron	0	2	0	0	0	2	2	1	0	0	0	0	0
31	DOUGLAS, Michael	4	6	2	4	3	3	6	1	12	0	0	1	1
Team						2	1	3						
Totals		27	58	6	13	9	14	8	29	37	14	69	16	17

FG % 1st Half: 14-31 45.2% 2nd half: 13-27 48.1% Game: 27-58 46.6%
3FG % 1st Half: 3-4 75.0% 2nd half: 3-9 33.3% Game: 6-13 46.2%
FT % 1st Half: 5-6 83.3% 2nd half: 4-8 50.0% Game: 9-14 64.3%

UAB 74 • 19-4, 9-1

#	Player	Total		3-Ptr		Rebounds		PF	TP	A	T	Bk	Stl	Min
		FG	F-GA	FG	F-GA	Off	Def							
03	COKLEY, Chris	4	10	0	0	2	2	4	6	2	10	1	3	0
21	MEHINTI, Tosin	5	10	0	0	3	4	3	7	2	13	2	2	0
00	BAXTER, Hakeem	0	3	0	1	0	0	1	1	3	0	2	1	1
02	NORTON, Nick	4	7	3	4	4	4	0	2	2	15	4	2	0
04	BROWN, Robert	5	11	4	7	0	0	4	4	0	14	4	1	0
01	WATTS, Denzell	0	3	0	2	0	0	2	2	1	0	2	0	0
11	WILLIAMS, Dirk	3	10	1	5	2	2	1	3	4	0	9	1	1
22	MADISON, Tyler	0	1	0	0	0	0	0	0	1	0	0	0	0
34	LEE, William	5	9	0	2	1	2	3	5	8	3	11	1	2
35	SULLIVAN, Lewis	1	3	0	0	0	0	0	2	2	0	0	0	1
Team						1	1	2						
Totals		27	67	8	21	12	14	11	25	36	15	74	17	12

FG % 1st Half: 16-34 47.1% 2nd half: 11-33 33.3% Game: 27-67 40.3%
3FG % 1st Half: 6-14 42.9% 2nd half: 2-7 28.6% Game: 8-21 38.1%
FT % 1st Half: 3-4 75.0% 2nd half: 9-10 90.0% Game: 12-14 85.7%

Officials: Gary Maxwell, Rick Crawford, Pat Adams
Technical fouls: FIU-None. UAB-None.
Attendance: 6664

Score by periods	1st	2nd	Total
FIU	36	33	69
UAB	41	33	74

BOX SCORES



GAME 25 UTEP FIU

FEBRUARY 11, 2016

84
74

Lime Court at FIU Arena (936)
Miami, Fla.

Official Basketball Box Score -- Game Totals -- Final Statistics

UTEP vs FIU
02/11/16 7 p.m. at Lime Court at FIU Arena

UTEP 84 • 14-11, 6-6 C-USA

#	Player	Total		3-Ptr		Rebounds		PF	TP	A	To	Bk	Stl	Min
		FG	FGA	FG	FGA	FT	FTA							
01	ARTIS, Dominic	* 1-6	1-3	1-2	1	2	3	4	10	3	0	0	0	35
02	HARRIS, Omega	* 5-7	6-11	5-7	3-5	0	0	5	20	1	1	0	1	28
04	MOORE, Lee	* 5-9	4-5	6-8	1	3	4	0	20	3	0	0	0	32
12	WINN, Terry	* 4-7	0-0	3-5	2	6	8	5	11	0	1	1	3	25
20	MORRIS, Earvin	* 6-9	1-4	2-4	1	0	1	2	15	3	3	0	0	29
03	JONES, Brodricks	0-0	0-0	0-0	0	0	1	1	2	0	0	1	0	6
11	FLAGGERT, Jake	0-0	0-0	0-0	0	0	1	2	0	0	0	0	0	10
15	CALDWELL, Tevin	2-3	0-0	4-4	0	6	6	0	8	1	1	0	0	19
21	TOUCHET, Trey	0-0	0-0	0-0	0	0	0	0	0	1	1	0	0	3
23	VINT, Hooper	3-3	0-0	0-2	0	0	0	5	6	1	1	0	0	13
Team							1	4	5					
Totals		27-48	11-19	19-30	6	23	29	24	84	19	12	1	4	200

FG % 1st Half: 14-24 58.3% 2nd half: 13-24 54.2% Game: 27-48 56.3%
3FG % 1st Half: 9-12 75.0% 2nd half: 2-7 28.6% Game: 11-19 57.9%
FT % 1st Half: 8-13 61.5% 2nd half: 11-17 64.7% Game: 19-30 63.3%

FIU 74 • 11-14, 5-7 C-USA

#	Player	Total		3-Ptr		Rebounds		PF	TP	A	TO	Bk	Stl	Min
		FG	FGA	FG	FGA	FT	FTA							
01	BOSWELL, Jason	* 2-3	1-1	0-0	0	2	2	4	5	1	2	0	0	16
02	MCGILL, Donte	* 7-11	2-3	0-0	3	2	5	2	16	0	2	0	1	33
04	WILLIAMS, Kimar	* 2-6	0-1	4-7	1	4	5	2	8	7	0	0	2	30
20	DIAZ, Adrian	* 4-5	0-0	4-12	4	3	7	3	12	1	3	0	0	27
32	DRAPER, Daviyon	* 5-14	1-5	1-4	2	4	6	2	12	3	5	0	0	38
05	STEPHEN, Elmo	5-10	3-7	5-8	3	2	5	1	18	0	1	1	2	28
12	NOTTAGE, Eric	0-2	0-0	0-0	0	0	1	0	3	0	0	0	1	10
24	SMITH, Cameron	1-1	0-0	1-1	1	1	2	4	3	0	1	0	0	12
31	DOUGLAS, Michael	0-1	0-1	0-0	0	0	0	2	0	0	0	0	0	6
Team														
Totals		26-53	7-18	15-32	14	19	33	21	74	15	14	1	5	200

FG % 1st Half: 15-27 55.6% 2nd half: 11-26 42.3% Game: 26-53 49.1%
3FG % 1st Half: 5-9 55.6% 2nd half: 2-9 22.2% Game: 7-18 38.9%
FT % 1st Half: 2-4 50.0% 2nd half: 13-28 46.4% Game: 15-32 46.9%

Officials: Lee Cassell, Paul Janssen, Zeltan Steed
Technical fouls: UTEP-None. FIU-BOSWELL, Jason.
Attendance: 936

Score by periods	1st	2nd	Total
UTEP	45	39	84
FIU	37	37	74

Last FG - UTEP 2nd-01:31, FIU 2nd-01:21.
Largest lead - UTEP by 21 2nd-06:20, FIU by 4 1st-17:56.
UTEP led for 27:12, FIU led for 08:29. Game was tied for 04:19.

Points	In	Off	2nd	Fast	Bench
UTEP	24	16	2	2	14
FIU	32	16	15	2	21

Score tied - 6 times.
Lead changed - 5 times.



GAME 26 UTSA FIU

FEBRUARY 13

65
79

Lime Court at FIU Arena (1,062)
Miami, Fla.

Official Basketball Box Score -- Game Totals -- Final Statistics

UTSA vs FIU
02/13/16 7:00 p.m. at Miami, Fla. (Lime Court at FIU Arena)

UTSA 65 • 4-22, 2-11 C-USA

#	Player	Total		3-Ptr		Rebounds		PF	TP	A	To	Bk	Stl	Min
		FG-FGA	FG-FGA	FT-FTA	Off Def	Off	Def							
02	HARRIS, J.R.	* 2-6	0-3	9-9	1	1	2	13	5	3	0	1	31	
10	WILSON, Christian	* 4-16	0-5	8-12	0	3	3	16	1	2	0	0	40	
14	BOWIE, Ryan	* 6-15	3-10	5-5	4	5	5	20	0	1	0	0	35	
15	O'BRIEN, Lucas	* 1-3	0-0	1-2	0	2	2	5	3	1	1	1	0	23
24	BILLINGSLEY, Nick	* 2-3	0-0	2-2	1	2	3	2	6	0	2	0	0	19
11	KARRER, Austin	0-1	0-0	1-2	2	1	3	3	1	1	1	0	3	17
24	JONES, Phillip	0-0	0-0	0-0	0	0	0	0	0	0	1	0	0	3
25	ALLEN, Nick	2-3	0-0	0-0	0	1	1	4	1	0	0	0	0	20
32	RINGHOLT, James	0-0	0-0	0-0	0	0	0	0	0	0	0	0	0	3
33	COCKRELL, A.J.	1-2	0-0	0-0	0	1	1	3	2	0	0	0	0	9
Team					3	1	4							
Totals		18-49	3-18	26-32	11	13	24	20	65	9	12	1	9	200

FG % 1st Half: 10-24 41.7% 2nd half: 8-25 32.0% Game: 18-49 36.7%
3FG % 1st Half: 4-10 40.0% 2nd half: 1-10 10.0% Game: 3-18 16.7%
FT % 1st Half: 10-11 90.9% 2nd half: 16-21 76.2% Game: 26-32 81.3%

FIU 79 • 12-14, 6-7 C-USA

#	Player	Total		3-Ptr		Rebounds			PF	TP	A	To	Bk	Stl	Min
		FG	FGA	FG	FGA	FT	FTA	Off Def							
01	BOSWELL, Jason	* 3-5	0-2	0-3	1 3	4 3	6	1	0	1	1	25			
02	MCGILL, Donte	* 8-12	1-2	3-4	0 0	0 0	2	3	1	0	0	35			
04	WILLIAMS, Kimar	* 0-3	0-1	2-2	0 2	2 4	2	1	1	0	0	20			
24	SMITH, Cameron	* 4-6	0-0	0-1	0 2	2 3	8	0	0	1	0	12			
32	DRAPER, Daviyon	* 8-11	2-2	0-0	3 4	7 1	18	3	4	0	2	40			
05	STEPHEN, Elmo	1-5	0-2	4-4	1 5	6 3	6	1	2	0	0	16			
12	NOTTAGE, Eric	0-1	0-1	2-2	0 3	3 3	2	4	0	3	20				
24	DIAZ, Adrian	6-9	0-0	5-6	6 3	9 5	17	1	3	2	0	25			
31	DOUGLAS, Michael	0-0	0-0	0-0	0 0	0 0	0	0	0	0	0	7			
	Team				1	0	2								
Totals		30-52	3-10	16-22	12 22	34 24	79	12	17	4	6	200			

FG % 1st Half: 15-27 55.6% 2nd half: 15-25 60.0% Game: 30-52 57.7%
3FG % 1st Half: 1-6 16.7% 2nd half: 2-4 50.0% Game: 3-10 30.0%
FT % 1st Half: 1-2 50.0% 2nd half: 15-20 75.0% Game: 16-22 72.7%

Officials: Jon Campbell, Clyde Owens, Roland Simmons
Technical fouls: UTSA-None. FIU-None.
Attendance: 1062

Score by periods	1st	2nd	Total
UTSA	32	33	65
FIU	32	47	79

Last FG - UTSA 2nd-00:22, FIU 2nd-00:58.
Largest lead - UTSA by 3 1st-13:25, FIU by 17 2nd-03:25.
UTSA led for 03:20, FIU led for 29:06. Game was tied for 07:34.

Score tied - 8 times.
Lead changed - 5 times.



GAME 27 FIU NORTH TEXAS

FEBRUARY 18, 2016

75
77

UNT Coliseum/Super Pit (2,156)
Denton, Texas

Official Basketball Box Score -- Game Totals -- Final Statistics

FIU vs North Texas
2/18/16 7:00 p.m. at Denton, TX (The Super Pit)

FIU 75 • 12-15, 6-8 C-USA

#	Player	Total		3-Ptr		Rebounds		PF	TP	A	TO	BL	STL	Min
		FG	FGA	FG	FGA	FT	FTA							
32	DRAPER, Daviyon	* 6-17	1-3	0-0	2 8	10 2	13	2	2	0	1	39		
20	DIAZ, Adrian	* 8-11	0-0	7-9	5 3	8 3	23	1	2	4	1	35		
01	BOSWELL, Jason	* 1-3	1-3	0-0	0 0	0 2	3	2	1	0	0	17		
02	MCGILL, Donte	* 9-12	3-4	0-0	3 4	7 2	21	2	1	0	0	39		
04	WILLIAMS, Kimar	* 1-4	0-2	0-1	0 4	4 5	2	1	2	0	0	14		
05	STEPHEN, Elmo	3-5	3-5	1-2	0 1	1 1	10	1	0	0	0	21		
12	NOTTAGE, Eric	1-4	1-2	0-0	0 0	1 4	3	3	5	0	3	26		
24	SMITH, Cameron	0-0	0-0	0-0	0 0	0 2	0	0	0	0	0	5		
31	DOUGLAS, Michael	0-0	0-0	0-0	0 0	1 1	0	0	0	0	0	4		
Team		29-56	9-19	8-12	11 22	33 22	75	12	13	4	5	200		

FG % 1st Half: 16-29 55.2% 2nd half: 13-27 48.1% Game: 29-56 51.8%
3FG % 1st Half: 3-9 33.3% 2nd half: 6-10 60.0% Game: 9-19 47.4%
FT % 1st Half: 2-2 100.0 2nd half: 6-10 60.0% Game: 8-12 66.7%

North Texas 77 • 10-16, 5-8 C-USA

#	Player	Total		3-Ptr		Rebounds		PF	TP	A	To	Bk	Stl	Min
		FG	FGA	FG	FGA	FT	FTA							
01	COMBS, Jeremy	6-10	0-0	5-7	7	8	15	4	17	2	2	0	0	40
20	KATENDA, Eric	0-0	0-0	0-1	0	1	1	1	0	0	2	0	0	3
04	BROWN, Ja'Michael	1-7	1-5	0-0	1	2	3	1	3	2	1	0	0	32
10	JOHNSON, Deekie	8-21	8-16	0-0	2	3	5	1	32	1	1	0	2	40
02	REESE, J-Michael	5-13	2-6	4-5	0	1	10	16	4	2	0	0	0	34
00	WARD, Carrington	0-0	0-0	0-0	0	1	0	0	0	0	0	0	0	6
06	HOLSTON, Allante	0-0	0-0	0-0	0	0	0	0	1	0	2	0	0	1
22	FULLER, Khalil	1-2	0-0	0-0	1	0	1	3	2	0	1	0	1	15
23	BRICE JR, Ricky	1-2	0-0	5-6	1	4	5	3	7	0	1	2	0	15
Team					3	3	3							
Total		22-55	11-27	22-30	16	19	75	14	77	11	7	2	8	200

BOX SCORES



GAME 29 FIU FLORIDA ATLANTIC

FEBRUARY 27

71
63

FAU Arena (1,402)
Boca Raton, Fla.

Official Basketball Box Score -- Game Totals -- Final Statistics
FIU vs Florida Atlantic
02/27/16 2 p.m. at FAU Arena, Boca Raton, Fla.

FIU 71 • 13-16, 7-9 C-USA

#	Player	f	Total		3-Ptr		Rebounds		PF	TP	A	TO	Blk	Stl	Min
			FG	FGA	FG	FGA	FT	FTA							
28	DIAZ, Adrian	f	5-10	0-0	7-9		3	7	10	2	17	1	2	3	34
32	DRAPER, Daviyon	f	9-20	1-4	2-2		2	11	13	0	21	2	4	1	39
01	BOSWELL, Jason	f	0-4	0-1	2-2		0	1	1	4	2	1	0	0	28
02	MCGILL, Donte	f	9-19	1-3	0-0		1	4	5	1	19	0	1	0	37
04	WILLIAMS, Kimar	g	0-1	0-0	0-0		1	2	3	3	0	0	0	0	14
05	STEPHEN, Elmo	f	4-4	0-1	0-0		1	2	3	4	2	1	1	0	13
12	NOTTAGE, Eric	f	2-0	0-0	6-8		0	6	6	3	8	4	3	0	26
24	SMITH, Cameron	f	1-1	0-0	0-0		1	1	2	1	2	0	0	1	6
31	DOUGLAS, Michael	f	0-1	0-1	0-0		0	0	0	0	0	0	0	1	3
Team							3	0	3			1			
Totals			26	62	2-10	17-21	12	34	46	18	71	9	12	5	200
FG % 1st Half: 13-34 38.2%			2nd half: 13-28 46.4%			Game: 26-62 41.9%			Deadball						
3FG % 1st Half: 2-7 28.6%			2nd half: 0-3 0.0%			Game: 2-10 20.0%			Rebounds						
FT % 1st Half: 0-0 0.0%			2nd half: 17-21 81.0%			Game: 17-21 81.0%			8						

Florida Atlantic 63 • 7-22, 5-11 C-USA

#	Player	c	Total		3-Ptr		Rebounds		PF	TP	A	TO	Blk	Stl	Min
			FG	FGA	FT	FTA	Off	Def							
01	Cylla, Jearntal	f	3-10	2-5	1-3	0	3	3	1	9	0	0	0	1	28
33	Delph, Ronald	e	2-7	0-0	0-0	3	3	6	5	4	0	3	3	0	25
03	Filler, Adonis	g	4-8	2-3	0-0	1	5	6	2	10	1	1	0	1	26
10	Rutherford, Nick		0-1	0-0	10-12	0	3	3	4	16	5	3	0	5	31
12	Trapp, Jackson		3-6	2-5	1-1	1	2	3	1	9	1	1	2	0	31
22	Bottley, Marquan		1-5	1-2	0-0	0	3	3	1	3	2	1	0	0	20
22	Poole, Solomon		3-12	1-6	3-5	0	1	1	1	10	3	1	1	0	24
24	Hill, Jesse		0-2	0-0	0-0	0	3	3	3	0	0	0	0	0	10
30	Shorten, Connor		1-1	0-0	0-0	0	0	0	1	2	0	0	0	0	5
Team						1	2	3							
Totals			20-57	8-22	15-21	6	25	31	19	63	12	10	6	7	200
FG % 1st Half: 7-26			26.9%	2nd half: 13-31		41.9%	Game: 20-57			35.1%	Deadball				
3FG % 1st Half: 3-10			30.0%	2nd half: 5-12		41.7%	Game: 8-22			36.4%	Rebounds				
FT % 1st Half: 3-4			75.0%	2nd half: 12-17		70.6%	Game: 15-21			71.4%					

Officials: Marques Patisserie, Greg Rensberger, A.J. Desai
Technical fouls: FIU-None, Florida Atlantic-None.
Attendance:

Score by periods	1st	2nd	Total
FIU	28	43	71
Florida Atlantic	20	43	63

Last FG - FIU 2nd-00:43, FAU 2nd-00:19.
Largest lead - FIU by 19 2nd-07:56, FAU by 3 3rd-13:24.
FIU led for 30:23, FAU led for 00:12. Game was tied for 06:05.

Points	In Paint	Off T/O	2nd Chance	Fast Break	Bench
FIU	24	7	15	4	12
FAU	30	18	6	16	15

Score tied - 3 times.
Lead changed - 8 times.



GAME 30 UAB FIU

MARCH 3

77
60

Lime Court at FIU Arena (1,166)
Miami, Fla.

Official Basketball Box Score -- Game Totals -- Final Statistics
UAB vs FIU
03/03/16 7 p.m. at Lime Court at FIU Arena, Miami, Fla.

UAB 77 • 25-5, 15-2 C-USA

#	Player	Total		3-Ptr		Rebounds		PF	TP	A	TO	Blk	Stl	Min	
		FG	FGA	FT	FTA	Off	Def								
00	BAXTER, Hakeem	*	3-7	0-1	2-2	2	4	6	1	8	2	1	0	22	
02	NORTON, Nick	*	1-4	0-3	0-0	0	3	3	2	5	0	0	0	25	
03	COCKLEY, Chris	*	3-7	0-0	0-1	2	1	3	5	6	2	1	0	11	
04	BROWN, Robert	*	4-8	1-4	2-2	0	3	3	1	11	3	3	0	1	29
34	LEE, William	*	6-10	2-4	0-0	1	6	7	0	14	1	0	2	1	28
01	WATTS, Denzell		1-4	1-3	0-0	1	2	3	1	3	0	0	0	1	15
11	WILLIAMS, Darr		6-12	3-7	2-2	1	2	3	3	17	2	2	0	1	22
21	MEHINTI, Tosin		2-6	0-0	3-8	0	1	1	3	7	1	2	2	2	24
22	MADISON, Tyler		0-1	0-0	0-0	1	0	1	2	0	2	0	0	0	6
33	SMALLWOOD, Thomas		1-1	1-1	1-2	0	1	1	0	4	0	0	0	0	1
36	SULLIVAN, Lewis		2-3	0-0	1-1	1	2	3	2	5	0	0	0	2	16
45	LOVE, Lionel		0-0	0-0	0-0	0	0	0	0	0	0	0	0	0	1
Team						2	1	3							
Totals			29-63	8-23	11-18	11	26	37	20	77	18	11	4	13	200
FG % 1st Half: 15-34 44.1%		2nd half: 14-29 48.3%	Game: 29-63 46.0%		Deadball		Rebounds								
3FG % 1st Half: 6-14 42.9%		2nd half: 2-9 22.2%	Game: 8-23 34.8%												
FT % 1st Half: 5-7 71.4%		2nd half: 6-11 54.5%	Game: 11-18 61.1%												

FIU 60 • 13-17, 7-10 CUSA

#	Player	Total				3-Ptr		Rebounds		PF	TP	A	TO	Blk	Stl	Min
		FG	FGA	FT	FTA	Off	Def									
01	BOSWELL, Jason	*	2-4	1-1	0-0	2	1	3	2	5	0	1	0	1	17	
02	MCGILL, Donte	*	6-12	1-3	4-4	2	4	6	2	17	0	6	0	1	38	
12	NOTTAGE, Eric	*	1-3	0-1	1-2	0	1	1	2	3	4	3	0	0	25	
20	DIAZ, Adrian	*	2-5	0-0	5-8	2	4	6	5	9	1	3	1	1	30	
32	DRAPER, Daviyon	*	5-13	1-3	2-2	2	4	6	1	13	0	7	2	0	35	
04	WILLIAMS, Kimar		1-3	0-0	0-3	0	1	1	0	2	2	1	0	1	15	
06	STEPHEN, Elmo		3-6	1-3	0-0	1	3	4	1	7	0	1	0	0	20	
34	SMITH, Cameron		2-5	0-0	0-1	0	5	5	3	4	0	0	0	0	16	
31	DOUGLAS, Michael		0-0	0-0	0-0	0	0	0	0	0	0	0	0	0	4	
Team						1	4	5								
Totals			22-51	4-11	12-20	10	27	37	16	60	7	22	3	5	200	
FG % 1st Half: 10-20 50.0%		2nd half: 12-31 38.7%		Game: 22-51 43.1%		Deadball		Rebounds								
3FG % 1st Half: 2-6 33.3%		2nd half: 2-5 40.0%		Game: 4-11 36.4%												
FT % 1st Half: 6-9 66.7%		2nd half: 6-11 54.5%		Game: 12-20 60.0%												

Officials: Tony Henderson, Mike Stuart, Pete Juarez
Technical fouls: UAB-None, FIU-DIAZ, Adrian.
Attendance: 1166

Score by periods	1st	2nd	Total
UAB	41	36	77
FIU	28	32	60

Last FG - UAB 2nd-00:57, FIU 2nd-00:14.
Largest lead - UAB by 19 2nd-00:57, FIU by 2 1st-19:51.
UAB led for 38:08, FIU led for 00:26. Game was tied for 01:27.

Points	In	Off	2nd	Fast	Bench
UAB	Point	T/O	Chance	Break	Bench
FIU	26	26	9	2	36
	26	4	9	0	13

Score tied - 1 time.
Lead changed - 1 time.



GAME 31 MIDDLE TENNESSEE FIU

MARCH 5

61
58

Lime Court at FIU Arena (2,422)
Miami, Fla.

Official Basketball Box Score -- Game Totals -- Final Statistics
Middle Tennessee vs FIU
03/05/16 6 p.m. at Lime Court at FIU Arena

Middle Tennessee 61 • 21-9, 13-5 C-USA

#	Player	FG-Total		3-Ptr		Rebounds		PF	TP	A	TO	Blk	Stl	Min	
		FG	FGA	FT	FTA	Off	Def								
00	HARRIS, Darnell	*	1-4	1-2	0-0	0	0	0	5	3	0	0	0	0	13
02	BUFORD, Perrin	*	3-5	1-1	4-6	0	5	5	4	11	3	1	3	0	25
10	RAYMOND, Jaqawn	*	3-5	2-4	2-3	0	3	3	1	10	2	0	0	1	28
11	SIMPSON, Edward	*	1-4	1-4	1-2	1	2	3	2	4	1	0	1	1	28
30	UPSHAW, Reggie	*	7-15	1-1	7-10	6	7	13	2	22	0	1	3	0	34
04	HABERSHAM, Xavier		2-5	0-3	1-2	0	3	3	2	5	0	0	1	0	30
15	FOOTE, Aldonis		2-5	0-1	0-0	1	6	7	2	4	1	2	0	0	23
24	COPELAND, Quavious		1-3	0-0	0-0	0	1	1	1	2	2	2	0	0	13
25	GAMBLE, Karl		0-3	0-0	0-0	0	2	2	1	0	0	0	0	0	6
Team						0	0	0							
Totals			20-49	6-16	15-23	8	29	37	20	61	12	9	7	2	200
FG % 1st Half: 13-27 48.1% 2nd half: 7-22 31.8% Game: 20-49 40.8%															
3FG % 1st Half: 3-7 42.9% 2nd half: 3-12 25.0% Game: 3-27 11.1%															
FT % 1st Half: 6-9 66.7% 2nd half: 9-14 64.3% Game: 15-23 65.2%															
Deadball Rebounds 5															

2015-2016 FIU Men's Basketball
FIU Combined Team Statistics (as of Mar 05, 2016)
All games

RECORD:	OVERALL	HOME	AWAY	NEUTRAL
ALL GAMES	13-18	7-9	5-8	1-1
CONFERENCE	7-11	3-6	4-5	0-0
NON-CONFERENCE	6-7	4-3	1-3	1-1

##	Player	gp-gs	min	avg	Total		3-Point		F-Throw		Rebounds				pf	dq	a	to	blk	stl	pts	avg
					fg-fga	fg%	3fg-fga	3fg%	ft-fa	ft%	off	def	tot	avg								
32	DRAPER, Daviyon	30-30	106	35.3	190-417	.45	30-77	.39	65-92	.70	44	169	213	7.1	72	2	65	81	21	31	475	15.8
02	MCGILL, Donte	30-27	967	32.2	180-372	.48	33-78	.42	82-104	.78	43	93	136	4.5	46	1	37	64	3	23	475	15.8
20	DIAZ, Adrian	31-30	917	29.6	176-270	.65	0-0	.00	122-197	.61	93	147	240	7.7	109	6	28	67	91	20	474	15.3
05	STEPHEN, Elmo	22-0	420	19.1	54-140	.38	36-97	.37	24-38	.63	19	47	66	3.0	39	0	8	14	3	6	168	7.6
01	BOSWELL, Jason	31-31	817	26.4	57-139	.41	23-63	.36	22-33	.66	11	59	70	2.3	89	3	52	31	7	14	159	5.1
10	HUSSEIN, Hassan	2-0	26	13.0	4-6	.66	0-0	.00	1-2	.50	1	4	5	2.5	3	0	1	1	0	0	9	4.5
12	NOTTAGE, Eric	31-10	635	20.5	39-100	.39	25-64	.39	29-40	.72	13	83	96	3.1	63	1	78	50	1	21	132	4.3
04	WILLIAMS, Kimar	31-21	616	19.9	41-113	.36	3-17	.17	37-63	.58	16	77	93	3.0	54	2	78	34	2	28	122	3.9
11	RODRIGUEZ, Ray	20-4	295	14.8	24-67	.35	18-54	.33	7-10	.70	2	25	27	1.4	22	0	24	22	0	8	73	3.7
24	SMITH, Cameron	27-2	351	13.0	33-59	.55	0-0	.00	14-24	.58	19	62	81	3.0	56	1	6	15	15	6	80	3.0
31	DOUGLAS, Micha	25-0	190	7.6	12-38	.31	5-27	.18	4-14	.28	5	22	27	1.1	17	0	3	3	3	2	33	1.3
34	BROWN BULL, Na	4-0	6	1.5	0-1	.00	0-0	.00	0-0	.00	0	2	2	0.5	2	0	0	0	0	0	0	0.0
Team											41	57	98				15					
Total.....		31	6300		810-172	.471	73-477	.364	407-617	.66	307	847	115	37.2	572	16	380	397	146	159	220	71.0
Opponents.....		31	6301		749-185	.402	30-712	.324	29-631	.68	359	728	108	35.1	549	13	397	312	98	181	215	69.6

TEAM STATISTICS	FIU	OPP
SCORING	2200	2157
Points per game	71.0	69.6
Scoring margin	+1.4	-
FIELD GOALS-ATT	810-1722	749-1850
Field goal pct	.470	.405
3 POINT FG-ATT	173-477	230-712
3-point FG pct	.363	.323
3-pt FG made per gam	5.6	7.4
FREE THROWS-ATT	407-617	429-631
Free throw pct	.660	.680
F-Throws made per ga	13.1	13.8
REBOUNDS	1154	1087
Rebounds per game	37.2	35.1
Rebounding margin	+2.2	-
ASSISTS	380	397
Assists per game	12.3	12.8
TURNOVERS	397	312
Turnovers per game	12.8	10.1
Turnover margin	-2.7	-
Assist/turnover ratio	1.0	1.3
STEALS	159	181
Steals per game	5.1	5.8
BLOCKS	146	98
Blocks per game	4.7	3.2
ATTENDANCE	18394	47940
Home games-Avg/Gam	16-1150	13-3309
Neutral site-Avg/Game	-	2-2460

Score by Periods	1st	2nd	OT	OT2	Totals
FIU	1065	1105	22	8	2200
Opponents	987	1123	36	11	2157

Date	Opponent		Score	Att.
11/13/15	TRINITY BAPTIST	W	71-39	1090
11/16/15	FLORIDA MEMORIAL	W	67-51	1178
11/20/15	at James Madison	L	61-64	2457
11/21/15	vs UT Martin	W	69-62	2628
11/22/15	vs Oral Roberts	Lot	70-76	2292
11/25/15	LIU	W	80-72	869
11/30/15	STETSON	L	75-81	820
12/04/15	ELON	L	71-77	949
12/06/15	FGCU	Lot	76-84	1156
12/14/15	at North Florida	L	72-94	1448
12/19/15	at Northern Illinois	Lo2	75-78	959
12/22/15	at Binghamton	W	66-49	1602
12/29/15	FLORIDA A&M	W	65-45	923
* 01/03/16	FLORIDA ATLANTIC	W	76-59	1007
* 01/07/16	at WKU	W	75-72	3394
* 01/09/16	at Marshall	L	81-99	5127
* 01/14/16	LOUISIANA TECH	W	88-74	1240
* 01/16/16	SOUTHERN MISS	L	60-66	1258
* 01/21/16	at UTSA	W	72-56	966
* 01/23/16	at UTEP	W	79-69	7688
* 01/28/16	CHARLOTTE	L	69-72	1109
* 01/30/16	OLD DOMINION	L	60-64	1209
* 02/04/16	at UAB	L	69-74	6664
* 02/06/16	at Middle Tennessee	L	66-67	5298
* 02/11/16	UTEP	L	74-84	936
* 02/13/16	UTSA	W	79-65	1062
* 02/18/16	at North Texas	L	75-77	2156
* 02/20/16	at Rice	L	70-86	3859
* 02/27/16	at Florida Atlantic	W	71-63	1402
* 03/03/16	UAB	L	60-77	1166
* 03/05/16	MIDDLE TENNESSEE	L	58-61	2422

* = Conference game

2015-2016 FIU Men's Basketball
FIU Combined Team Statistics (as of Mar 05, 2016)
Conference games

RECORD:	OVERALL	HOME	AWAY	NEUTRAL
ALL GAMES	7-11	3-6	4-5	0-0
CONFERENCE	7-11	3-6	4-5	0-0
NON-CONFERENCE	0-0	0-0	0-0	0-0

##	Player	gp-gs	min	avg	Total		3-Point		F-Throw		Rebounds													
					fg-fga	fg%	3fg-fga	3fg%	ft-fa	ft%	off	def	tot	avg	pf	dq	a	to	blk	stl	pts	avg		
32	DRAPER, Daviyon	18-18	663	36.8	132-275	.48	19-50	.38	37-51	.72	33	106	139	7.7	39	1	45	52	16	18	320	17.8		
02	MCGILL, Donte	18-18	599	33.3	114-228	.50	18-42	.42	52-59	.88	18	52	70	3.9	23	0	24	38	1	12	298	16.6		
20	DIAZ, Adrian	18-17	528	29.3	95-146	.65	0-0	.00	87-122	.71	51	71	122	6.8	67	5	18	40	42	9	277	15.4		
05	STEPHEN, Elmo	18-0	348	19.3	42-107	.39	26-73	.35	21-33	.63	15	45	60	3.3	31	0	7	8	2	6	131	7.3		
12	NOTTAGE, Eric	18-1	328	18.2	18-43	.41	10-24	.41	17-23	.73	4	45	49	2.7	35	1	42	32	0	15	63	3.5		
01	BOSWELL, Jason	18-18	423	23.5	23-61	.37	9-28	.32	8-15	.53	6	27	33	1.8	49	1	24	12	5	4	63	3.5		
11	RODRIGUEZ, Ray	10-0	125	12.5	9-27	.33	6-19	.31	4-5	.80	0	15	15	1.5	13	0	11	11	0	2	28	2.8		
04	WILLIAMS, Kimar	18-17	331	18.4	16-60	.26	1-10	.10	17-30	.56	10	47	57	3.2	33	2	33	13	1	13	50	2.8		
24	SMITH, Cameron	15-1	156	10.4	12-25	.48	0-0	.00	3-8	.37	4	26	30	2.0	30	1	2	4	6	4	27	1.8		
31	DOUGLAS, Micha	14-0	99	7.1	10-20	.50	3-12	.25	2-7	.28	4	8	12	0.9	10	0	1	1	1	1	25	1.8		
Team											22	31	53				11							
Total.....		18	3600		471-992	.47	92-258	.35	248-353	.70	167	473	640	35.6	330	11	207	222	74	84	128	71.2		
Opponents.....		18	3601		441-104	.42	141-399	.35	262-374	.70	188	417	605	33.6	324	13	246	176	54	110	128	71.4		

TEAM STATISTICS	FIU	OPP	Date	Opponent	Score	Att.
SCORING	1282	1285	* 01/03/16	FLORIDA ATLANTIC	w 76-59	1007
Points per game	71.2	71.4	* 01/07/16	at WKU	w 75-72	3394
Scoring margin	-0.2	-	* 01/09/16	at Marshall	L 81-99	5127
FIELD GOALS-ATT	471-992	441-1042	* 01/14/16	LOUISIANA TECH	w 88-74	1240
Field goal pct	.475	.423	* 01/16/16	SOUTHERN MISS	L 60-66	1258
3 POINT FG-ATT	92-258	141-399	* 01/21/16	at UTSA	w 72-56	966
3-point FG pct	.357	.353	* 01/23/16	at UTEP	w 79-69	7688
3-pt FG made per gam	5.1	7.8	* 01/28/16	CHARLOTTE	L 69-72	1109
FREE THROWS-ATT	248-353	262-374	* 01/30/16	OLD DOMINION	L 60-64	1209
Free throw pct	.703	.701	* 02/04/16	at UAB	L 69-74	6664
F-Throws made per ga	13.8	14.6	* 02/06/16	at Middle Tennessee	L 66-67	5298
REBOUNDS	640	605	* 02/11/16	UTEP	L 74-84	936
Rebounds per game	35.6	33.6	* 02/13/16	UTSA	w 79-65	1062
Rebounding margin	+1.9	-	* 02/18/16	at North Texas	L 75-77	2156
ASSISTS	207	246	* 02/20/16	at Rice	L 70-86	3859
Assists per game	11.5	13.7	* 02/27/16	at Florida Atlantic	w 71-63	1402
TURNOVERS	222	176	* 03/03/16	UAB	L 60-77	1166
Turnovers per game	12.3	9.8	* 03/05/16	MIDDLE TENNESSEE	L 58-61	2422
Turnover margin	-2.6	-				
Assist/turnover ratio	0.9	1.4				
STEALS	84	110				
Steals per game	4.7	6.1				
BLOCKS	74	54				
Blocks per game	4.1	3.0				
ATTENDANCE	11409	36554				
Home games-Avg/Gam	9-1268	9-4062				
Neutral site-Avg/Game	-	0-0				

* = Conference game

Score by Periods	1st	2nd	Totals
FIU	608	674	1282
Opponents	624	661	1285

2015-2016 FIU Men's Basketball
FIU Combined Team Statistics (as of Mar 05, 2016)
Non-conference games

RECORD:	OVERALL	HOME	AWAY	NEUTRAL
ALL GAMES	6-7	4-3	1-3	1-1
CONFERENCE	0-0	0-0	0-0	0-0
NON-CONFERENCE	6-7	4-3	1-3	1-1

##	Player	gp-gs	min	avg	Total		3-Point		F-Throw		Rebounds						a	to	blk	stl	pts	avg
					fg-fga	fg%	3fg-fga	3fg%	ft-fta	ft%	off	def	tot	avg	pf	dq						
20	DIAZ, Adrian	13-13	389	29.9	81-124	.65	0-0	.00	35-75	.46	42	76	118	9.1	42	1	10	27	49	11	197	15.2
02	MCGILL, Donte	12-9	368	30.7	66-144	.45	15-36	.41	30-45	.66	25	41	66	5.5	23	1	13	26	2	11	177	14.8
32	DRAPER, Daviyon	12-12	397	33.1	58-142	.40	11-27	.40	28-41	.68	11	63	74	6.2	33	1	20	29	5	13	155	12.9
05	STEPHEN, Elmo	4-0	72	18.0	12-33	.36	10-24	.41	3-5	.60	4	2	6	1.5	8	0	1	6	1	0	37	9.3
01	BOSWELL, Jason	13-13	394	30.3	34-78	.43	14-35	.40	14-18	.77	5	32	37	2.8	40	2	28	19	2	10	96	7.4
04	WILLIAMS, Kimar	13-4	285	21.9	25-53	.47	2-7	.28	20-33	.60	6	30	36	2.8	21	0	45	21	1	15	72	5.5
12	NOTTAGE, Eric	13-9	307	23.6	21-57	.36	15-40	.37	12-17	.70	9	38	47	3.6	28	0	36	18	1	6	69	5.3
10	HUSSEIN, Hassan	2-0	26	13.0	4-6	.66	0-0	.00	1-2	.50	1	4	5	2.5	3	0	1	1	0	0	9	4.5
11	RODRIGUEZ, Ray	10-4	170	17.0	15-40	.37	12-35	.34	3-5	.60	2	10	12	1.2	9	0	13	11	0	6	45	4.5
24	SMITH, Cameron	12-1	195	16.3	21-34	.61	0-0	.00	11-16	.68	15	36	51	4.3	26	0	4	11	9	2	53	4.4
31	DOUGLAS, Micha	11-0	91	8.3	2-18	.11	2-15	.13	2-7	.28	1	14	15	1.4	7	0	2	2	2	1	8	0.7
34	BROWN BULL, Na	4-0	6	1.5	0-1	.00	0-0	.00	0-0	.00	0	2	2	0.5	2	0	0	0	0	0	0	0.0
Team											19	26	45					4				
Total.....		13	2700		339-730	.46	81-219	.37	159-264	.60	140	374	514	39.5	242	5	173	175	72	75	918	70.6
Opponents.....		13	2700		308-808	.38	89-313	.28	167-257	.65	171	311	482	37.1	225	0	151	136	44	71	872	67.1

TEAM STATISTICS	FIU	OPP	Date	Opponent	Score	Att.
SCORING	918	872	11/13/15	TRINITY BAPTIST	w 71-39	1090
Points per game	70.6	67.1	11/16/15	FLORIDA MEMORIAL	w 67-51	1178
Scoring margin	+3.5	-	11/20/15	at James Madison	L 61-64	2457
FIELD GOALS-ATT	339-730	308-808	11/21/15	vs UT Martin	w 69-62	2628
Field goal pct	.464	.381	11/22/15	vs Oral Roberts	Lot 70-76	2292
3 POINT FG-ATT	81-219	89-313	11/25/15	LIU	w 80-72	869
3-point FG pct	.370	.284	11/30/15	STETSON	L 75-81	820
3-pt FG made per gam	6.2	6.8	12/04/15	ELON	L 71-77	949
FREE THROWS-ATT	159-264	167-257	12/06/15	FGCU	Lot 76-84	1156
Free throw pct	.602	.650	12/14/15	at North Florida	L 72-94	1448
F-Throws made per ga	12.2	12.8	12/19/15	at Northern Illinois	Lo2 75-78	959
REBOUNDS	514	482	12/22/15	at Binghamton	w 66-49	1602
Rebounds per game	39.5	37.1	12/29/15	FLORIDA A&M	w 65-45	923
Rebounding margin	+2.5	-				
ASSISTS	173	151				
Assists per game	13.3	11.6				
TURNOVERS	175	136				
Turnovers per game	13.5	10.5				
Turnover margin	-3.0	-				
Assist/turnover ratio	1.0	1.1				
STEALS	75	71				
Steals per game	5.8	5.5				
BLOCKS	72	44				
Blocks per game	5.5	3.4				
ATTENDANCE	6985	11386				
Home games-Avg/Gam	7-998	4-1616				
Neutral site-Avg/Game	-	2-2460				

* = Conference game

Score by Periods	1st	2nd	OT	OT2	Totals
FIU	457	431	22	8	918
Opponents	363	462	36	11	872

2015-2016 FIU Men's Basketball
FIU Combined Team Statistics (as of Mar 05, 2016)
Home games

RECORD:	OVERALL	HOME	AWAY	NEUTRAL
ALL GAMES	7-9	7-9	0-0	0-0
CONFERENCE	3-6	3-6	0-0	0-0
NON-CONFERENCE	4-3	4-3	0-0	0-0

##	Player	gp-gs	min	avg	Total		3-Point		F-Throw		Rebounds				pf	dq	a	to	blk	stl	pts	avg
					fg-fga	fg%	3fg-fga	3fg%	ft-fa	ft%	off	def	tot	avg								
02	MCGILL, Donte	16-13	513	32.1	93-187	.49	16-45	.35	51-69	.73	24	48	72	4.5	28	1	20	37	2	14	253	15.8
20	DIAZ, Adrian	16-15	475	29.7	91-138	.65	0-0	.00	69-120	.57	52	68	120	7.5	58	4	17	34	53	14	251	15.7
32	DRAPER, Daviyon	16-16	549	34.3	93-209	.44	14-41	.34	31-44	.70	18	80	98	6.1	30	0	35	48	13	19	231	14.4
05	STEPHEN, Elmo	10-0	207	20.7	30-66	.45	18-44	.40	16-22	.72	12	25	37	3.7	18	0	2	6	2	4	94	9.4
01	BOSWELL, Jason	16-16	408	25.5	32-77	.41	13-32	.40	9-17	.52	7	38	45	2.8	39	2	28	14	6	12	86	5.4
10	HUSSEIN, Hassan	2-0	26	13.0	4-6	.66	0-0	.00	1-2	.50	1	4	5	2.5	3	0	1	1	0	0	9	4.5
12	NOTTAGE, Eric	16-6	334	20.9	18-49	.36	11-30	.36	12-16	.75	7	40	47	2.9	29	1	41	22	0	10	59	3.7
04	WILLIAMS, Kimar	16-10	303	18.9	16-51	.31	0-7	.00	24-39	.61	6	28	34	2.1	25	1	38	13	1	16	56	3.5
24	SMITH, Cameron	14-1	180	12.9	20-32	.62	0-0	.00	5-10	.50	7	35	42	3.0	29	1	4	7	10	4	45	3.2
11	RODRIGUEZ, Ray	12-3	163	13.6	12-35	.34	7-29	.24	6-7	.85	2	16	18	1.5	13	0	13	13	0	5	37	3.1
31	DOUGLAS, Micha	10-0	62	6.2	2-10	.20	2-8	.25	2-6	.33	1	3	4	0.4	4	0	1	2	2	0	8	0.8
34	BROWN BULL, Na	2-0	5	2.5	0-0	.00	0-0	.00	0-0	.00	0	1	1	0.5	1	0	0	0	0	0	0	0.0
Team											20	36	56				7					
Total.....		16	3225		411-860	.47	81-236	.34	226-352	.64	157	422	579	36.2	277	10	200	204	89	98	112	70.6
Opponents.....		16	3225		379-943	.40	108-339	.31	205-312	.65	196	369	565	35.3	292	10	208	170	48	98	107	66.9

TEAM STATISTICS	FIU	OPP	Date	Opponent	Score	Att.
SCORING	1129	1071	11/13/15	TRINITY BAPTIST	w 71-39	1090
Points per game	70.6	66.9	11/16/15	FLORIDA MEMORIAL	w 67-51	1178
Scoring margin	+3.6	-	11/25/15	LIU	w 80-72	869
FIELD GOALS-ATT	411-860	379-943	11/30/15	STETSON	L 75-81	820
Field goal pct	.478	.402	12/04/15	ELON	L 71-77	949
3 POINT FG-ATT	81-236	108-339	12/06/15	FGCU	Lot 76-84	1156
3-point FG pct	.343	.319	12/29/15	FLORIDA A&M	w 65-45	923
3-pt FG made per gam	5.1	6.8	* 01/03/16	FLORIDA ATLANTIC	w 76-59	1007
FREE THROWS-ATT	226-352	205-312	* 01/14/16	LOUISIANA TECH	w 88-74	1240
Free throw pct	.642	.657	* 01/16/16	SOUTHERN MISS	L 60-66	1258
F-Throws made per ga	14.1	12.8	* 01/28/16	CHARLOTTE	L 69-72	1109
REBOUNDS	579	565	* 01/30/16	OLD DOMINION	L 60-64	1209
Rebounds per game	36.2	35.3	* 02/11/16	UTEP	L 74-84	936
Rebounding margin	+0.9	-	* 02/13/16	UTSA	w 79-65	1062
ASSISTS	200	208	* 03/03/16	UAB	L 60-77	1166
Assists per game	12.5	13.0	* 03/05/16	MIDDLE TENNESSEE	L 58-61	2422
TURNOVERS	204	170	* = Conference game			
Turnovers per game	12.8	10.6				
Turnover margin	-2.1	-				
Assist/turnover ratio	1.0	1.2				
STEALS	98	98				
Steals per game	6.1	6.1				
BLOCKS	89	48				
Blocks per game	5.6	3.0				
ATTENDANCE	18394	0				
Home games-Avg/Gam	16-1150	0-0				
Neutral site-Avg/Game	-	0-0				

Score by Periods	1st	2nd	OT	Totals
FIU	562	562	5	1129
Opponents	502	556	13	1071

2015-2016 FIU Men's Basketball
FIU Combined Team Statistics (as of Mar 05, 2016)
Away games

RECORD:	OVERALL	HOME	AWAY	NEUTRAL
ALL GAMES	5-8	0-0	5-8	0-0
CONFERENCE	4-5	0-0	4-5	0-0
NON-CONFERENCE	1-3	0-0	1-3	0-0

##	Player	gp-gs	min	avg	Total		3-Point		F-Throw		Rebounds				pf	dq	a	to	blk	stl	pts	avg
					fg-fga	fg%	3fg-fga	3fg%	ft-fta	ft%	off	def	tot	avg								
32	DRAPER, Daviyon	13-13	479	36.8	92-195	.47	14-31	.45	27-40	.67	23	85	108	8.3	39	2	29	28	8	11	225	17.3
02	MCGILL, Donte	13-13	428	32.9	84-178	.47	16-31	.51	31-35	.88	19	43	62	4.8	15	0	17	25	1	9	215	16.5
20	DIAZ, Adrian	13-13	365	28.1	72-107	.67	0-0	.00	48-68	.70	36	64	100	7.7	45	2	11	28	28	4	192	14.8
05	STEPHEN, Elmo	12-0	213	17.8	24-74	.32	18-53	.34	8-16	.50	7	22	29	2.4	21	0	6	8	1	2	74	6.2
12	NOTTAGE, Eric	13-2	248	19.1	17-39	.43	11-25	.44	17-24	.70	4	37	41	3.2	28	0	34	24	1	10	62	4.8
04	WILLIAMS, Kimar	13-11	270	20.8	21-52	.40	1-8	.12	9-18	.50	9	45	54	4.2	24	1	33	18	1	9	52	4.0
01	BOSWELL, Jason	13-13	330	25.4	18-48	.37	7-26	.26	8-10	.80	2	18	20	1.5	42	1	18	12	0	2	51	3.9
11	RODRIGUEZ, Ray	6-0	83	13.8	6-20	.30	5-14	.35	0-0	.00	0	9	9	1.5	7	0	7	5	0	1	17	2.8
31	DOUGLAS, Micha	13-0	119	9.2	10-26	.38	3-17	.17	2-8	.25	4	18	22	1.7	12	0	2	1	1	2	25	1.9
24	SMITH, Cameron	11-0	115	10.5	7-14	.50	0-0	.00	5-7	.71	8	17	25	2.3	20	0	0	5	3	0	19	1.7
34	BROWN BULL, Na	1-0	0	0.0	0-0	.00	0-0	.00	0-0	.00	0	0	0	0.0	0	0	0	0	0	0	0	0.0
Team											20	19	39				8					
Total.....		13	2650		351-753	.46	75-205	.36	155-226	.68	132	377	509	39.2	253	6	157	162	44	50	932	71.7
Opponents.....		13	2651		322-786	.41	111-334	.33	193-275	.70	136	312	448	34.5	223	3	173	117	42	77	948	72.9

TEAM STATISTICS	FIU	OPP	Date	Opponent	Score	Att.
SCORING	932	948	11/20/15	at James Madison	L 61-64	2457
Points per game	71.7	72.9	12/14/15	at North Florida	L 72-94	1448
Scoring margin	-1.2	-	12/19/15	at Northern Illinois	Lo2 75-78	959
FIELD GOALS-ATT	351-753	322-786	12/22/15	at Binghamton	W 66-49	1602
Field goal pct	.466	.410	* 01/07/16	at WKU	W 75-72	3394
3 POINT FG-ATT	75-205	111-334	* 01/09/16	at Marshall	L 81-99	5127
3-point FG pct	.366	.332	* 01/21/16	at UTSA	W 72-56	966
3-pt FG made per gam	5.8	8.5	* 01/23/16	at UTEP	W 79-69	7688
FREE THROWS-ATT	155-226	193-275	* 02/04/16	at UAB	L 69-74	6664
Free throw pct	.686	.702	* 02/06/16	at Middle Tennessee	L 66-67	5298
F-Throws made per ga	11.9	14.8	* 02/18/16	at North Texas	L 75-77	2156
REBOUNDS	509	448	* 02/20/16	at Rice	L 70-86	3859
Rebounds per game	39.2	34.5	* 02/27/16	at Florida Atlantic	W 71-63	1402
Rebounding margin	+4.7	-				
ASSISTS	157	173	* = Conference game			
Assists per game	12.1	13.3				
TURNOVERS	162	117				
Turnovers per game	12.5	9.0				
Turnover margin	-3.5	-				
Assist/turnover ratio	1.0	1.5				
STEALS	50	77				
Steals per game	3.8	5.9				
BLOCKS	44	42				
Blocks per game	3.4	3.2				
ATTENDANCE	0	43020				
Home games-Avg/Gam	0-0	13-3309				
Neutral site-Avg/Game	-	0-0				

Score by Periods	1st	2nd	OT	OT2	Totals
FIU	432	483	9	8	932
Opponents	440	488	9	11	948

2015-2016 FIU Men's Basketball
FIU Combined Team Statistics (as of Mar 05, 2016)
Neutral site games

RECORD:	OVERALL	HOME	AWAY	NEUTRAL
ALL GAMES	1-1	0-0	0-0	1-1
CONFERENCE	0-0	0-0	0-0	0-0
NON-CONFERENCE	1-1	0-0	0-0	1-1

##	Player	gp-gs	min	avg	Total		3-Point		F-Throw		Rebounds				pf	dq	a	to	blk	stl	pts	avg
					fg-fga	fg%	3fg-fga	3fg%	ft-fga	ft%	off	def	tot	avg								
32	DRAPER, Daviyon	1-1	32	32.0	5-13	.38	2-5	.40	7-8	.87	3	4	7	7.0	3	0	1	5	0	1	19	19.0
20	DIAZ, Adrian	2-2	77	38.5	13-25	.52	0-0	.00	5-9	.55	5	15	20	10.0	6	0	0	5	10	2	31	15.5
01	BOSWELL, Jason	2-2	79	39.5	7-14	.50	3-5	.60	5-6	.83	2	3	5	2.5	8	0	6	5	1	0	22	11.0
11	RODRIGUEZ, Ray	2-1	49	24.5	6-12	.50	6-11	.54	1-3	.33	0	0	0	0.0	2	0	4	4	0	2	19	9.5
24	SMITH, Cameron	2-1	56	28.0	6-13	.46	0-0	.00	4-7	.57	4	10	14	7.0	7	0	2	3	2	2	16	8.0
02	MCGILL, Donte	1-1	26	26.0	3-7	.42	1-2	.50	0-0	.00	0	2	2	2.0	3	0	0	2	0	0	7	7.0
04	WILLIAMS, Kimar	2-0	43	21.5	4-10	.40	2-2	1.000	4-6	.66	1	4	5	2.5	5	0	7	3	0	3	14	7.0
12	NOTTAGE, Eric	2-2	53	26.5	4-12	.33	3-9	.33	0-0	.00	2	6	8	4.0	6	0	3	4	0	1	11	5.5
34	BROWN BULL, Na	1-0	1	1.0	0-1	.00	0-0	.00	0-0	.00	0	1	1	1.0	1	0	0	0	0	0	0	0.0
31	DOUGLAS, Micha	2-0	9	4.5	0-2	.00	0-2	.00	0-0	.00	0	1	1	0.5	1	0	0	0	0	0	0	0.0
Team											1	2	3									
Total.....		2	425		48-109	.44	17-36	.47	26-39	.66	18	48	66	33.0	42	0	23	31	13	11	139	69.5
Opponents.....		2	425		48-121	.39	11-39	.28	31-44	.70	27	47	74	37.0	34	0	16	25	8	6	138	69.0

TEAM STATISTICS	FIU	OPP	Date	Opponent	Score	Att.
SCORING	139	138	11/21/15	vs UT Martin	W 69-62	2628
Points per game	69.5	69.0	11/22/15	vs Oral Roberts	Lot 70-76	2292
Scoring margin	+0.5	-				
FIELD GOALS-ATT	48-109	48-121	* = Conference game			
Field goal pct	.440	.397				
3 POINT FG-ATT	17-36	11-39				
3-point FG pct	.472	.282				
3-pt FG made per gam	8.5	5.5				
FREE THROWS-ATT	26-39	31-44				
Free throw pct	.667	.705				
F-Throws made per ga	13.0	15.5				
REBOUNDS	66	74				
Rebounds per game	33.0	37.0				
Rebounding margin	-4.0	-				
ASSISTS	23	16				
Assists per game	11.5	8.0				
TURNOVERS	31	25				
Turnovers per game	15.5	12.5				
Turnover margin	-3.0	-				
Assist/turnover ratio	0.7	0.6				
STEALS	11	6				
Steals per game	5.5	3.0				
BLOCKS	13	8				
Blocks per game	6.5	4.0				
ATTENDANCE	0	4920				
Home games-Avg/Gam	0-0	0-0				
Neutral site-Avg/Game	-	2-2460				

Score by Periods	1st	2nd	OT	Totals
FIU	71	60	8	139
Opponents	45	79	14	138

2015-2016 FIU Men's Basketball
FIU Combined Team Statistics (as of Mar 05, 2016)
Last five games

RECORD:	OVERALL	HOME	AWAY	NEUTRAL
ALL GAMES	1-4	0-2	1-2	0-0
CONFERENCE	1-4	0-2	1-2	0-0
NON-CONFERENCE	0-0	0-0	0-0	0-0

##	Player	gp-gs	min	avg	Total		3-Point		F-Throw		Rebounds				pf	dq	a	to	blk	stl	pts	avg
					fg-fga	fg%	3fg-fga	3fg%	ft-fta	ft%	off	def	tot	avg								
32	DRAPER, Daviyon	5-5	189	37.8	32-81	.39	7-19	.36	15-18	.83	7	31	38	7.6	10	0	10	19	6	1	86	17.2
02	MCGILL, Donte	5-5	180	36.0	33-66	.50	7-15	.46	7-10	.70	6	16	22	4.4	7	0	6	12	0	3	80	16.0
20	DIAZ, Adrian	5-5	141	28.2	23-41	.56	0-0	.00	25-34	.73	17	23	40	8.0	18	2	4	12	10	2	71	14.2
05	STEPHEN, Elmo	5-0	90	18.0	12-23	.52	5-11	.45	4-6	.66	3	10	13	2.6	8	0	3	4	0	2	33	6.6
12	NOTTAGE, Eric	5-1	107	21.4	5-13	.38	2-5	.40	8-11	.72	0	11	11	2.2	12	0	11	13	0	3	20	4.0
01	BOSWELL, Jason	5-5	110	22.0	6-17	.35	3-7	.42	2-2	1.000	2	3	5	1.0	12	0	5	2	0	1	17	3.4
24	SMITH, Cameron	5-0	55	11.0	6-13	.46	0-0	.00	1-4	.25	2	11	13	2.6	14	1	0	1	1	3	13	2.6
04	WILLIAMS, Kimar	5-4	93	18.6	3-15	.20	0-2	.00	3-8	.37	4	14	18	3.6	10	1	8	3	1	5	9	1.8
31	DOUGLAS, Micha	5-0	35	7.0	2-6	.33	1-5	.20	0-2	.00	0	1	1	0.2	3	0	1	0	0	0	5	1.0
Team											9	11	20					1				
Total.....		5	1000		122-275	.44	25-64	.39	65-95	.68	50	131	181	36.2	94	4	48	67	18	20	334	66.8
Opponents.....		5	1000		124-287	.43	42-113	.37	74-109	.67	52	124	176	35.2	85	3	69	48	21	41	364	72.8

TEAM STATISTICS	FIU	OPP	Date	Opponent	Score	Att.
SCORING	334	364	* 02/18/16	at North Texas	L 75-77	2156
Points per game	66.8	72.8	* 02/20/16	at Rice	L 70-86	3859
Scoring margin	-6.0	-	* 02/27/16	at Florida Atlantic	W 71-63	1402
FIELD GOALS-ATT	122-275	124-287	* 03/03/16	UAB	L 60-77	1166
Field goal pct	.444	.432	* 03/05/16	MIDDLE TENNESSEE	L 58-61	2422
3 POINT FG-ATT	25-64	42-113	* = Conference game			
3-point FG pct	.391	.372				
3-pt FG made per gam	5.0	8.4				
FREE THROWS-ATT	65-95	74-109				
Free throw pct	.684	.679				
F-Throws made per ga	13.0	14.8				
REBOUNDS	181	176				
Rebounds per game	36.2	35.2				
Rebounding margin	+1.0	-				
ASSISTS	48	69				
Assists per game	9.6	13.8				
TURNOVERS	67	48				
Turnovers per game	13.4	9.6				
Turnover margin	-3.8	-				
Assist/turnover ratio	0.7	1.4				
STEALS	20	41				
Steals per game	4.0	8.2				
BLOCKS	18	21				
Blocks per game	3.6	4.2				
ATTENDANCE	3588	7417				
Home games-Avg/Gam	2-1794	3-2472				
Neutral site-Avg/Game	-	0-0				

Score by Periods	1st	2nd	Totals
FIU	158	176	334
Opponents	183	181	364

2015-2016 FIU Men's Basketball
FIU Combined Team Statistics (as of Mar 05, 2016)
Last 10 games

RECORD:	OVERALL	HOME	AWAY	NEUTRAL
ALL GAMES	2-8	1-4	1-4	0-0
CONFERENCE	2-8	1-4	1-4	0-0
NON-CONFERENCE	0-0	0-0	0-0	0-0

##	Player	gp-gs	min	avg	Total		3-Point		F-Throw		Rebounds				pf	dq	a	to	blk	stl	pts	avg
					fg-fga	fg%	3fg-fga	3fg%	ft-fa	ft%	off	def	tot	avg								
32	DRAPER, Daviyon	10-10	372	37.2	72-155	.46	13-33	.39	19-30	.63	13	61	74	7.4	22	0	23	38	11	7	176	17.6
20	DIAZ, Adrian	10-9	290	29.0	50-81	.61	0-0	.00	43-64	.67	32	38	70	7.0	36	3	11	26	21	4	143	14.3
02	MCGILL, Donte	10-10	333	33.3	57-113	.50	11-21	.52	15-20	.75	11	28	39	3.9	15	0	11	23	1	5	140	14.0
05	STEPHEN, Elmo	10-0	198	19.8	26-61	.42	12-34	.35	17-22	.77	10	23	33	3.3	17	0	5	7	1	3	81	8.1
04	WILLIAMS, Kimar	10-9	215	21.5	9-38	.23	1-7	.14	15-23	.65	9	31	40	4.0	20	1	22	7	1	11	34	3.4
01	BOSWELL, Jason	10-10	214	21.4	11-31	.35	4-14	.28	6-9	.66	3	12	15	1.5	24	0	7	5	1	2	32	3.2
12	NOTTAGE, Eric	10-1	173	17.3	8-21	.38	2-7	.28	13-17	.76	2	20	22	2.2	18	0	23	19	0	8	31	3.1
24	SMITH, Cameron	10-1	105	10.5	11-22	.50	0-0	.00	2-6	.33	3	17	20	2.0	24	1	1	2	2	3	24	2.4
31	DOUGLAS, Micha	9-0	82	9.1	8-16	.50	3-10	.30	2-6	.33	3	7	10	1.1	6	0	1	0	1	1	21	2.3
11	RODRIGUEZ, Ray	2-0	18	9.0	0-2	.00	0-1	.00	0-0	.00	0	0	0	0.0	1	0	2	3	0	0	0	0.0
Team											12	17	29				6					
Total.....		10	2000		252-540	.46	46-127	.36	132-197	.67	98	254	352	35.2	183	5	106	136	39	44	682	68.2
Opponents.....		10	2000		246-573	.42	81-218	.37	145-213	.68	108	229	337	33.7	178	7	140	99	35	74	718	71.8

TEAM STATISTICS	FIU	OPP	Date	Opponent	Score	Att.
SCORING	682	718	* 01/30/16	OLD DOMINION	L 60-64	1209
Points per game	68.2	71.8	* 02/04/16	at UAB	L 69-74	6664
Scoring margin	-3.6	-	* 02/06/16	at Middle Tennessee	L 66-67	5298
FIELD GOALS-ATT	252-540	246-573	* 02/11/16	UTEP	L 74-84	936
Field goal pct	.467	.429	* 02/13/16	UTSA	W 79-65	1062
3 POINT FG-ATT	46-127	81-218	* 02/18/16	at North Texas	L 75-77	2156
3-point FG pct	.362	.372	* 02/20/16	at Rice	L 70-86	3859
3-pt FG made per gam	4.6	8.1	* 02/27/16	at Florida Atlantic	W 71-63	1402
FREE THROWS-ATT	132-197	145-213	* 03/03/16	UAB	L 60-77	1166
Free throw pct	.670	.681	* 03/05/16	MIDDLE TENNESSEE	L 58-61	2422
F-Throws made per ga	13.2	14.5	* = Conference game			
REBOUNDS	352	337				
Rebounds per game	35.2	33.7				
Rebounding margin	+1.5	-				
ASSISTS	106	140				
Assists per game	10.6	14.0				
TURNOVERS	136	99				
Turnovers per game	13.6	9.9				
Turnover margin	-3.7	-				
Assist/turnover ratio	0.8	1.4				
STEALS	44	74				
Steals per game	4.4	7.4				
BLOCKS	39	35				
Blocks per game	3.9	3.5				
ATTENDANCE	6795	19379				
Home games-Avg/Gam	5-1359	5-3876				
Neutral site-Avg/Game	-	0-0				

Score by Periods	1st	2nd	Totals
FIU	317	365	682
Opponents	360	358	718

2015-2016 FIU Men's Basketball
FIU Team Game-by-Game Comparison (as of Mar 05, 2016)
All games

Opponent	1st	2nd	Score	Mar	Total FG	FG Pct	3-Pointers	3FG Pct	Free Throw	FT Pct	Rebounds	Assist	T/Over	Block	Steal	Fouls
TRINITY BAPTIST	34/19	37/20	71-39	+32	27-53/13-52	.509/.250	3-13/7-23	.231/.304	14-22/6-14	.636/.429	37/39 (2)	15/8	5/15	7/2	9/0	12/18
FLORIDA MEMORIAL	35/18	32/33	67-51	+16	24-53/17-65	.453/.262	5-16/5-26	.313/.192	14-28/12-15	.500/.800	44/39 +5	19/8	15/16	5/3	9/8	14/20
James Madison	28/29	33/35	61-64	(3)	22-50/21-57	.440/.368	8-19/8-26	.421/.308	9-19/14-25	.474/.560	37/41 (4)	10/10	12/8	4/1	4/6	25/18
UT Martin	42/23	27/39	69-62	+7	23-47/21-51	.489/.412	9-19/9-26	.474/.346	14-21/11-18	.667/.611	25/33 (8)	12/7	17/20	6/1	7/2	21/21
Oral Roberts	29/22	33/40	70-76	(6)	25-62/27-70	.403/.386	8-17/2-13	.471/.154	12-18/20-26	.667/.769	41/41 -	11/9	14/5	7/7	4/4	21/13
LIU	46/22	34/50	80-72	+8	22-49/26-70	.449/.371	8-19/3-23	.421/.130	28-37/17-22	.757/.773	38/41 (3)	14/13	15/11	7/1	7/8	19/27
STETSON	41/37	34/44	75-81	(6)	34-67/28-58	.507/.483	5-14/9-22	.357/.409	2-8/16-22	.250/.727	38/34 +4	14/13	14/13	8/5	7/9	20/12
ELON	31/36	40/41	71-77	(6)	29-57/30-66	.509/.455	5-13/12-36	.385/.333	8-16/5-8	.500/.625	37/35 +2	11/20	16/7	4/2	5/5	16/15
FGCU	40/35	31/36	76-84	(8)	26-53/33-73	.491/.452	6-14/8-14	.429/.571	18-30/10-17	.600/.588	37/40 (3)	16/19	16/9	10/4	8/11	16/20
North Florida	36/45	36/49	72-94	(22)	28-64/33-69	.438/.478	4-15/16-39	.267/.410	12-22/12-16	.545/.750	49/34 +15	9/19	11/4	1/6	2/3	19/16
Northern Illinois	27/25	31/33	75-78	(3)	25-65/28-68	.385/.412	8-21/3-16	.381/.188	17-24/19-36	.708/.528	46/46 -	13/10	19/12	2/7	6/9	27/21
Binghamton	34/27	32/22	66-49	+17	27-52/15-57	.519/.263	3-16/4-28	.188/.143	9-13/15-20	.692/.750	45/26 +19	13/8	10/3	4/1	0/2	18/15
FLORIDA A&M	34/25	31/20	65-45	+20	27-58/16-52	.466/.308	9-23/3-21	.391/.143	2-6/10-18	.333/.556	40/33 +7	16/7	11/13	7/4	7/4	14/9
FLORIDA ATLANTIC	30/26	46/33	76-59	+17	26-52/21-55	.500/.382	5-15/8-20	.333/.400	19-26/9-18	.731/.500	46/25 +21	11/13	16/8	5/4	4/9	17/20
WKU	37/37	38/35	75-72	+3	26-52/23-56	.500/.411	6-16/9-26	.375/.346	17-18/17-19	.944/.895	26/34 (8)	13/12	9/10	3/4	2/2	17/18
Marshall	34/43	47/56	81-99	(18)	33-71/31-58	.465/.534	4-14/13-31	.286/.419	11-14/24-30	.786/.800	38/33 +5	11/19	9/11	1/1	6/6	22/18
LOUISIANA TECH	52/41	36/33	88-74	+14	33-58/29-70	.569/.414	10-20/6-24	.500/.250	12-16/10-17	.750/.588	33/39 (6)	17/10	9/8	6/2	4/2	16/14
SOUTHERN MISS	31/27	29/39	60-66	(6)	18-49/22-49	.367/.449	3-17/6-18	.176/.333	21-28/16-22	.750/.727	31/33 (2)	7/12	7/8	4/4	7/4	18/21
UTSA	30/25	42/31	72-56	+16	25-57/19-58	.439/.328	5-17/3-20	.294/.150	17-25/15-19	.680/.789	44/32 +12	10/8	11/10	4/0	4/5	21/24
UTEP	41/28	38/41	79-69	+10	31-58/25-61	.534/.410	8-18/8-24	.444/.333	9-15/11-14	.600/.786	37/35 +2	21/16	12/12	1/3	8/2	17/17
CHARLOTTE	36/37	33/35	69-72	(3)	27-55/25-62	.491/.403	5-14/7-18	.357/.389	10-14/15-22	.714/.682	33/37 (4)	11/16	13/10	11/1	5/6	19/14
OLD DOMINION	24/26	36/38	60-64	(4)	21-51/25-62	.412/.403	1-11/6-18	.091/.333	17-21/8-14	.810/.571	29/43 (14)	7/11	7/8	4/3	5/4	16/18
UAB	36/41	33/33	69-74	(5)	27-58/27-67	.466/.403	6-13/8-21	.462/.381	9-14/12-14	.643/.857	37/36 +1	16/17	17/12	8/6	6/9	14/15
Middle Tennessee	30/33	36/34	66-67	(1)	26-51/25-60	.510/.417	4-11/11-29	.364/.379	10-13/6-14	.769/.429	38/29 +9	8/15	14/7	4/3	2/7	14/16
UTEP	37/45	37/39	74-84	(10)	26-53/27-48	.491/.563	7-18/11-19	.389/.579	15-32/19-30	.469/.633	33/29 +4	15/19	14/12	1/1	5/4	21/24
UTSA	32/32	47/33	79-65	+14	30-52/18-49	.577/.367	3-10/3-18	.300/.167	16-22/26-32	.727/.813	34/24 +10	12/9	17/12	4/1	6/9	24/20
North Texas	37/35	38/42	75-77	(2)	29-56/22-55	.518/.400	9-19/11-27	.474/.407	8-12/22-29	.667/.759	33/35 (2)	12/11	13/11	4/2	5/8	22/14
Rice	34/52	36/34	70-86	(16)	26-57/33-63	.456/.524	8-16/9-25	.500/.360	10-16/11-18	.625/.611	33/36 (3)	12/16	13/7	3/2	2/11	19/12
Florida Atlantic	28/20	43/43	71-63	+8	26-62/20-57	.419/.351	2-10/8-22	.200/.364	17-21/15-21	.810/.714	46/31 +15	9/12	12/10	5/6	3/7	18/19
UAB	28/41	32/36	60-77	(17)	22-51/29-63	.431/.460	4-11/8-23	.364/.348	12-20/11-18	.600/.611	37/37 -	7/18	22/11	3/4	5/13	16/20
MIDDLE TENNESSEE	31/35	27/26	58-61	(3)	19-49/20-49	.388/.408	2-8/6-16	.250/.375	18-26/15-23	.692/.652	32/37 (5)	8/12	7/9	3/7	5/2	19/20

Note: Game totals are displayed in the format TEAM/OPPONENT for each category

2015-2016 FIU Men's Basketball
FIU Team Game-by-Game (as of Mar 05, 2016)
All games

TEAM STATISTICS

Opponent	Date	Score		Total		3-Pointers		Free throws		Rebounds				pf	a	t/o	blk	stl	pts	avg
				fg-fga	pct	3fg-fga	pct	ft-fta	pct	off	def	tot	avg							
TRINITY BAPTIST	11/13/	71-39	W	27-53	.50	3-13	.23	14-22	.63	6	31	37	37.0	12	15	5	7	9	71	71.0
FLORIDA MEMORIAL	11/16/	67-51	W	24-53	.45	5-16	.31	14-28	.50	12	32	44	40.5	14	19	15	5	9	67	69.0
at James Madison	11/20/	61-64	L	22-50	.44	8-19	.42	9-19	.47	8	29	37	39.3	25	10	12	4	4	61	66.3
vs UT Martin	11/21/	69-62	W	23-47	.48	9-19	.47	14-21	.66	8	17	25	35.8	21	12	17	6	7	69	67.0
vs Oral Roberts	11/22/	70-76	Lot	25-62	.40	8-17	.47	12-18	.66	10	31	41	36.8	21	11	14	7	4	70	67.6
LIU	11/25/	80-72	W	22-49	.44	8-19	.42	28-37	.75	10	28	38	37.0	19	14	15	7	7	80	69.7
STETSON	11/30/	75-81	L	34-67	.50	5-14	.35	2-8	.25	16	22	38	37.1	20	14	14	8	7	75	70.4
ELON	12/04/	71-77	L	29-57	.50	5-13	.38	8-16	.50	8	29	37	37.1	16	11	16	4	5	71	70.5
FGCU	12/06/	76-84	Lot	26-53	.49	6-14	.42	18-30	.60	7	30	37	37.1	16	16	16	10	8	76	71.1
at North Florida	12/14/	72-94	L	28-64	.43	4-15	.26	12-22	.54	19	30	49	38.3	19	9	11	1	2	72	71.2
at Northern Illinois	12/19/	75-78	Lot	25-65	.38	8-21	.38	17-24	.70	15	31	46	39.0	27	13	19	2	6	75	71.5
at Binghamton	12/22/	66-49	W	27-52	.51	3-16	.18	9-13	.69	9	36	45	39.5	18	13	10	4	0	66	71.1
FLORIDA A&M	12/29/	65-45	W	27-58	.46	9-23	.39	2-6	.33	12	28	40	39.5	14	16	11	7	7	65	70.6
FLORIDA ATLANTIC	01/03/	76-59	W	26-52	.50	5-15	.33	19-26	.73	13	33	46	40.0	17	11	16	5	4	76	71.0
at WKU	01/07/	75-72	W	26-52	.50	6-16	.37	17-18	.94	6	20	26	39.1	17	13	9	3	2	75	71.3
at Marshall	01/09/	81-99	L	33-71	.46	4-14	.28	11-14	.78	12	26	38	39.0	22	11	9	1	6	81	71.9
LOUISIANA TECH	01/14/	88-74	W	33-58	.56	10-20	.50	12-16	.75	6	27	33	38.6	16	17	9	6	4	88	72.8
SOUTHERN MISS	01/16/	60-66	L	18-49	.36	3-17	.17	21-28	.75	7	24	31	38.2	18	7	7	4	7	60	72.1
at UTSA	01/21/	72-56	W	25-57	.43	5-17	.29	17-25	.68	11	33	44	38.5	21	10	11	4	4	72	72.1
at UTEP	01/23/	79-69	W	31-58	.53	8-18	.44	9-15	.60	6	31	37	38.5	17	21	12	1	8	79	72.4
CHARLOTTE	01/28/	69-72	L	27-55	.49	5-14	.35	10-14	.71	8	25	33	38.2	19	11	13	11	5	69	72.3
OLD DOMINION	01/30/	60-64	L	21-51	.41	1-11	.09	17-21	.81	8	21	29	37.8	16	7	7	4	5	60	71.7
at UAB	02/04/	69-74	L	27-58	.46	6-13	.46	9-14	.64	8	29	37	37.7	14	16	17	8	6	69	71.6
at Middle Tennessee	02/06/	66-67	L	26-51	.51	4-11	.36	10-13	.76	6	32	38	37.8	14	8	14	4	2	66	71.4
UTEP	02/11/	74-84	L	26-53	.49	7-18	.38	15-32	.46	14	19	33	37.6	21	15	14	1	5	74	71.5
UTSA	02/13/	79-65	W	30-52	.57	3-10	.30	16-22	.72	12	22	34	37.4	24	12	17	4	6	79	71.8
at North Texas	02/18/	75-77	L	29-56	.51	9-19	.47	8-12	.66	11	22	33	37.3	22	12	13	4	5	75	71.9
at Rice	02/20/	70-86	L	26-57	.45	8-16	.50	10-16	.62	9	24	33	37.1	19	12	13	3	2	70	71.8
at Florida Atlantic	02/27/	71-63	W	26-62	.41	2-10	.20	17-21	.81	12	34	46	37.4	18	9	12	5	3	71	71.8
UAB	03/03/	60-77	L	22-51	.43	4-11	.36	12-20	.60	10	27	37	37.4	16	7	22	3	5	60	71.4
MIDDLE TENNESSEE	03/05/	58-61	L	19-49	.38	2-8	.25	18-26	.69	8	24	32	37.2	19	8	7	3	5	58	71.0
FIU		2200		810-1722	.470	173-477	.363	407-617	.660	307	847	1154	37.2	572	380	397	146	159	2200	71.0
Opponents		2157		749-1850	.405	230-712	.323	429-631	.680	359	728	1087	35.1	549	397	312	98	181	2157	69.6

Games played: 31
Points/game: 71.0
FG Pct: 47.0
3FG Pct: 36.3
FT Pct: 66.0

Rebounds/game: 37.2
Assists/game: 12.3
Turnovers/game: 12.8
Assist/turnover ratio: 1.0
Steals/game: 5.1
Blocks/game: 4.7

2015-2016 FIU Men's Basketball
FIU Team Game-by-Game (as of Mar 05, 2016)
All games

TEAM STATISTICS

Opponent	Date	Score		Total		3-Pointers		Free throws		Rebounds				pf	a	t/o	blk	stl	pts	avg
				fg-fga	pct	3fg-fga	pct	ft-fta	pct	off	def	tot	avg							
TRINITY BAPTIST	11/13/	71-39	W	27-53	.50	3-13	.23	14-22	.63	6	31	37	37.0	12	15	5	7	9	71	71.0
FLORIDA MEMORIAL	11/16/	67-51	W	24-53	.45	5-16	.31	14-28	.50	12	32	44	40.5	14	19	15	5	9	67	69.0
at James Madison	11/20/	61-64	L	22-50	.44	8-19	.42	9-19	.47	8	29	37	39.3	25	10	12	4	4	61	66.3
vs UT Martin	11/21/	69-62	W	23-47	.48	9-19	.47	14-21	.66	8	17	25	35.8	21	12	17	6	7	69	67.0
vs Oral Roberts	11/22/	70-76	Lot	25-62	.40	8-17	.47	12-18	.66	10	31	41	36.8	21	11	14	7	4	70	67.6
LIU	11/25/	80-72	W	22-49	.44	8-19	.42	28-37	.75	10	28	38	37.0	19	14	15	7	7	80	69.7
STETSON	11/30/	75-81	L	34-67	.50	5-14	.35	2-8	.25	16	22	38	37.1	20	14	14	8	7	75	70.4
ELON	12/04/	71-77	L	29-57	.50	5-13	.38	8-16	.50	8	29	37	37.1	16	11	16	4	5	71	70.5
FGCU	12/06/	76-84	Lot	26-53	.49	6-14	.42	18-30	.60	7	30	37	37.1	16	16	16	10	8	76	71.1
at North Florida	12/14/	72-94	L	28-64	.43	4-15	.26	12-22	.54	19	30	49	38.3	19	9	11	1	2	72	71.2
at Northern Illinois	12/19/	75-78	Lot	25-65	.38	8-21	.38	17-24	.70	15	31	46	39.0	27	13	19	2	6	75	71.5
at Binghamton	12/22/	66-49	W	27-52	.51	3-16	.18	9-13	.69	9	36	45	39.5	18	13	10	4	0	66	71.1
FLORIDA A&M	12/29/	65-45	W	27-58	.46	9-23	.39	2-6	.33	12	28	40	39.5	14	16	11	7	7	65	70.6
FLORIDA ATLANTIC	01/03/	76-59	W	26-52	.50	5-15	.33	19-26	.73	13	33	46	40.0	17	11	16	5	4	76	71.0
at WKU	01/07/	75-72	W	26-52	.50	6-16	.37	17-18	.94	6	20	26	39.1	17	13	9	3	2	75	71.3
at Marshall	01/09/	81-99	L	33-71	.46	4-14	.28	11-14	.78	12	26	38	39.0	22	11	9	1	6	81	71.9
LOUISIANA TECH	01/14/	88-74	W	33-58	.56	10-20	.50	12-16	.75	6	27	33	38.6	16	17	9	6	4	88	72.8
SOUTHERN MISS	01/16/	60-66	L	18-49	.36	3-17	.17	21-28	.75	7	24	31	38.2	18	7	7	4	7	60	72.1
at UTSA	01/21/	72-56	W	25-57	.43	5-17	.29	17-25	.68	11	33	44	38.5	21	10	11	4	4	72	72.1
at UTEP	01/23/	79-69	W	31-58	.53	8-18	.44	9-15	.60	6	31	37	38.5	17	21	12	1	8	79	72.4
CHARLOTTE	01/28/	69-72	L	27-55	.49	5-14	.35	10-14	.71	8	25	33	38.2	19	11	13	11	5	69	72.3
OLD DOMINION	01/30/	60-64	L	21-51	.41	1-11	.09	17-21	.81	8	21	29	37.8	16	7	7	4	5	60	71.7
at UAB	02/04/	69-74	L	27-58	.46	6-13	.46	9-14	.64	8	29	37	37.7	14	16	17	8	6	69	71.6
at Middle Tennessee	02/06/	66-67	L	26-51	.51	4-11	.36	10-13	.76	6	32	38	37.8	14	8	14	4	2	66	71.4
UTEP	02/11/	74-84	L	26-53	.49	7-18	.38	15-32	.46	14	19	33	37.6	21	15	14	1	5	74	71.5
UTSA	02/13/	79-65	W	30-52	.57	3-10	.30	16-22	.72	12	22	34	37.4	24	12	17	4	6	79	71.8
at North Texas	02/18/	75-77	L	29-56	.51	9-19	.47	8-12	.66	11	22	33	37.3	22	12	13	4	5	75	71.9
at Rice	02/20/	70-86	L	26-57	.45	8-16	.50	10-16	.62	9	24	33	37.1	19	12	13	3	2	70	71.8
at Florida Atlantic	02/27/	71-63	W	26-62	.41	2-10	.20	17-21	.81	12	34	46	37.4	18	9	12	5	3	71	71.8
UAB	03/03/	60-77	L	22-51	.43	4-11	.36	12-20	.60	10	27	37	37.4	16	7	22	3	5	60	71.4
MIDDLE TENNESSEE	03/05/	58-61	L	19-49	.38	2-8	.25	18-26	.69	8	24	32	37.2	19	8	7	3	5	58	71.0
FIU		2200		810-1722	.470	173-477	.363	407-617	.660	307	847	1154	37.2	572	380	397	146	159	2200	71.0
Opponents		2157		749-1850	.405	230-712	.323	429-631	.680	359	728	1087	35.1	549	397	312	98	181	2157	69.6

Games played: 31
Points/game: 71.0
FG Pct: 47.0
3FG Pct: 36.3
FT Pct: 66.0

Rebounds/game: 37.2
Assists/game: 12.3
Turnovers/game: 12.8
Assist/turnover ratio: 1.0
Steals/game: 5.1
Blocks/game: 4.7

2015-2016 FIU Men's Basketball
FIU Team High/Low Analysis (as of Mar 05, 2016)
All games

FIU - TEAM GAME HIGHS

POINTS	88	LOUISIANA TECH (01/14/16)
	81	at Marshall (01/09/16)
	80	LIU (11/25/15)
	79	UTSA (02/13/16)
	79	at UTEP (01/23/16)
FIELD GOALS MADE	34	STETSON (11/30/15)
	33	LOUISIANA TECH (01/14/16)
	33	at Marshall (01/09/16)
FIELD GOAL ATTEMPTS	71	at Marshall (01/09/16)
	67	STETSON (11/30/15)
FIELD GOAL PERCENTAGE	.577 (30-52)	UTSA (02/13/16)
	.569 (33-58)	LOUISIANA TECH (01/14/16)
3 PT FIELD GOALS MADE	10	LOUISIANA TECH (01/14/16)
	9	at North Texas (02/18/16)
	9	FLORIDA A&M (12/29/15)
	9	vs UT Martin (11/21/15)
3 PT FG ATTEMPTS	23	FLORIDA A&M (12/29/15)
	21	at Northern Illinois (12/19/15)
3 PT FG PERCENTAGE	.500 (10-20)	LOUISIANA TECH (01/14/16)
	.500 (8-16)	at Rice (02/20/16)
FREE THROWS MADE	28	LIU (11/25/15)
	21	SOUTHERN MISS (01/16/16)
FREE THROW ATTEMPTS	37	LIU (11/25/15)
	32	UTEP (02/11/16)
FREE THROW PERCENTAGE	.944 (17-18)	at WKU (01/07/16)
	.810 (17-21)	at Florida Atlantic (02/27/16)
	.810 (17-21)	OLD DOMINION (01/30/16)
REBOUNDS	49	at North Florida (12/14/15)
	46	at Florida Atlantic (02/27/16)
	46	FLORIDA ATLANTIC (01/03/16)
	46	at Northern Illinois (12/19/15)
ASSISTS	21	at UTEP (01/23/16)
	19	FLORIDA MEMORIAL (11/16/15)
STEALS	9	FLORIDA MEMORIAL (11/16/15)
	9	TRINITY BAPTIST (11/13/15)
BLOCKED SHOTS	11	CHARLOTTE (01/28/16)
	10	FGCU (12/06/15)
TURNOVERS	22	UAB (03/03/16)
	19	at Northern Illinois (12/19/15)
FOULS	27	at Northern Illinois (12/19/15)
	25	at James Madison (11/20/15)

2015-2016 FIU Men's Basketball
FIU High/Low Analysis (as of Mar 05, 2016)
All games

Opponent - GAME HIGHS

POINTS	99	at Marshall (01/09/16)
	94	at North Florida (12/14/15)
	86	at Rice (02/20/16)
	84	UTEP (02/11/16)
	84	FGCU (12/06/15)
FIELD GOALS MADE	33	at Rice (02/20/16)
	33	at North Florida (12/14/15)
	33	FGCU (12/06/15)
FIELD GOAL ATTEMPTS	73	FGCU (12/06/15)
	70	LOUISIANA TECH (01/14/16)
	70	LIU (11/25/15)
	70	vs Oral Roberts (11/22/15)
FIELD GOAL PERCENTAGE	.563 (27-48)	UTEP (02/11/16)
	.534 (31-58)	at Marshall (01/09/16)
3 PT FIELD GOALS MADE	16	at North Florida (12/14/15)
	13	at Marshall (01/09/16)
3 PT FG ATTEMPTS	39	at North Florida (12/14/15)
	36	ELON (12/04/15)
3 PT FG PERCENTAGE	.579 (11-19)	UTEP (02/11/16)
	.571 (8-14)	FGCU (12/06/15)
FREE THROWS MADE	26	UTSA (02/13/16)
	24	at Marshall (01/09/16)
FREE THROW ATTEMPTS	36	at Northern Illinois (12/19/15)
	32	UTSA (02/13/16)
FREE THROW PERCENTAGE	.895 (17-19)	at WKU (01/07/16)
	.857 (12-14)	at UAB (02/04/16)
REBOUNDS	46	at Northern Illinois (12/19/15)
	43	OLD DOMINION (01/30/16)
ASSISTS	20	ELON (12/04/15)
	19	UTEP (02/11/16)
	19	at Marshall (01/09/16)
	19	at North Florida (12/14/15)
	19	FGCU (12/06/15)
STEALS	13	UAB (03/03/16)
	11	at Rice (02/20/16)
	11	FGCU (12/06/15)
BLOCKED SHOTS	7	MIDDLE TENNESSEE (03/05/16)
	7	at Northern Illinois (12/19/15)
	7	vs Oral Roberts (11/22/15)
TURNOVERS	20	vs UT Martin (11/21/15)
	16	FLORIDA MEMORIAL (11/16/15)
FOULS	27	LIU (11/25/15)
	24	UTEP (02/11/16)
	24	at UTSA (01/21/16)

2015-2016 FIU Men's Basketball
FIU High/Low Analysis (as of Mar 05, 2016)
All games

FIU - GAME LOWS

POINTS	58	MIDDLE TENNESSEE (03/05/16)
	60	SOUTHERN MISS (01/16/16)
	60	OLD DOMINION (01/30/16)
	60	UAB (03/03/16)
	61	at James Madison (11/20/15)
FIELD GOALS MADE	18	SOUTHERN MISS (01/16/16)
	19	MIDDLE TENNESSEE (03/05/16)
FIELD GOAL ATTEMPTS	47	vs UT Martin (11/21/15)
	49	LIU (11/25/15)
	49	SOUTHERN MISS (01/16/16)
	49	MIDDLE TENNESSEE (03/05/16)
FIELD GOAL PERCENTAGE	.367 (18-49)	SOUTHERN MISS (01/16/16)
	.385 (25-65)	at Northern Illinois (12/19/15)
3 PT FIELD GOALS MADE	1	OLD DOMINION (01/30/16)
	2	at Florida Atlantic (02/27/16)
	2	MIDDLE TENNESSEE (03/05/16)
3 PT FG ATTEMPTS	8	MIDDLE TENNESSEE (03/05/16)
	10	UTSA (02/13/16)
	10	at Florida Atlantic (02/27/16)
3 PT FG PERCENTAGE	.091 (1-11)	OLD DOMINION (01/30/16)
	.176 (3-17)	SOUTHERN MISS (01/16/16)
FREE THROWS MADE	2	STETSON (11/30/15)
	2	FLORIDA A&M (12/29/15)
FREE THROW ATTEMPTS	6	FLORIDA A&M (12/29/15)
	8	STETSON (11/30/15)
FREE THROW PERCENTAGE	.250 (2-8)	STETSON (11/30/15)
	.333 (2-6)	FLORIDA A&M (12/29/15)
REBOUNDS	25	vs UT Martin (11/21/15)
	26	at WKU (01/07/16)
ASSISTS	7	SOUTHERN MISS (01/16/16)
	7	OLD DOMINION (01/30/16)
	7	UAB (03/03/16)
STEALS	0	at Binghamton (12/22/15)
	2	at North Florida (12/14/15)
	2	at WKU (01/07/16)
	2	at Middle Tennessee (02/06/16)
	2	at Rice (02/20/16)
BLOCKED SHOTS	1	at North Florida (12/14/15)
	1	at Marshall (01/09/16)
	1	at UTEP (01/23/16)
	1	UTEP (02/11/16)
TURNOVERS	5	TRINITY BAPTIST (11/13/15)
	7	SOUTHERN MISS (01/16/16)
	7	OLD DOMINION (01/30/16)
	7	MIDDLE TENNESSEE (03/05/16)
FOULS	12	TRINITY BAPTIST (11/13/15)
	14	FLORIDA MEMORIAL (11/16/15)
	14	FLORIDA A&M (12/29/15)
	14	at UAB (02/04/16)
	14	at Middle Tennessee (02/06/16)

2015-2016 FIU Men's Basketball
FIU High/Low Analysis (as of Mar 05, 2016)
All games

Opponent - GAME LOWS

POINTS	39	TRINITY BAPTIST (11/13/15)
	45	FLORIDA A&M (12/29/15)
	49	at Binghamton (12/22/15)
	51	FLORIDA MEMORIAL (11/16/15)
	56	at UTSA (01/21/16)
FIELD GOALS MADE	13	TRINITY BAPTIST (11/13/15)
	15	at Binghamton (12/22/15)
FIELD GOAL ATTEMPTS	48	UTEP (02/11/16)
	49	SOUTHERN MISS (01/16/16)
	49	UTSA (02/13/16)
	49	MIDDLE TENNESSEE (03/05/16)
FIELD GOAL PERCENTAGE	.250 (13-52)	TRINITY BAPTIST (11/13/15)
	.262 (17-65)	FLORIDA MEMORIAL (11/16/15)
3 PT FIELD GOALS MADE	2	vs Oral Roberts (11/22/15)
	3	LIU (11/25/15)
	3	at Northern Illinois (12/19/15)
	3	FLORIDA A&M (12/29/15)
	3	at UTSA (01/21/16)
	3	UTSA (02/13/16)
3 PT FG ATTEMPTS	13	vs Oral Roberts (11/22/15)
	14	FGCU (12/06/15)
3 PT FG PERCENTAGE	.130 (3-23)	LIU (11/25/15)
	.143 (3-21)	FLORIDA A&M (12/29/15)
	.143 (4-28)	at Binghamton (12/22/15)
FREE THROWS MADE	5	ELON (12/04/15)
	6	TRINITY BAPTIST (11/13/15)
	6	at Middle Tennessee (02/06/16)
FREE THROW ATTEMPTS	8	ELON (12/04/15)
	14	TRINITY BAPTIST (11/13/15)
	14	at UTEP (01/23/16)
	14	OLD DOMINION (01/30/16)
	14	at UAB (02/04/16)
	14	at Middle Tennessee (02/06/16)
FREE THROW PERCENTAGE	.429 (6-14)	TRINITY BAPTIST (11/13/15)
	.429 (6-14)	at Middle Tennessee (02/06/16)
REBOUNDS	24	UTSA (02/13/16)
	25	FLORIDA ATLANTIC (01/03/16)
ASSISTS	7	vs UT Martin (11/21/15)
	7	FLORIDA A&M (12/29/15)
STEALS	0	TRINITY BAPTIST (11/13/15)
	2	vs UT Martin (11/21/15)
	2	at Binghamton (12/22/15)
	2	at WKU (01/07/16)
	2	LOUISIANA TECH (01/14/16)
	2	at UTEP (01/23/16)
	2	MIDDLE TENNESSEE (03/05/16)
BLOCKED SHOTS	0	at UTSA (01/21/16)
	1	at James Madison (11/20/15)
	1	vs UT Martin (11/21/15)
	1	LIU (11/25/15)
	1	at Binghamton (12/22/15)
	1	at Marshall (01/09/16)
	1	CHARLOTTE (01/28/16)
	1	UTEP (02/11/16)
	1	UTSA (02/13/16)
TURNOVERS	3	at Binghamton (12/22/15)

2015-2016 FIU Men's Basketball
FIU Player High/Low Analysis (as of Mar 05, 2016)
All games

FIU - INDIVIDUAL GAME HIGHS

Points	29		MCGILL, Donte vs Louisiana Tech (01/14/16)
	26		DRAPER, Daviyon at Rice (02/20/16)
	25		DRAPER, Daviyon at Middle Tennessee (02/06/16)
	25		DRAPER, Daviyon at Marshall (01/09/16)
	25		MCGILL, Donte vs ELON (12/04/15)
Field Goals Made	12		DIAZ, Adrian vs Stetson (11/30/15)
	11		DRAPER, Daviyon at Middle Tennessee (02/06/16)
	11		DRAPER, Daviyon at Marshall (01/09/16)
Field Goal Att.	21		DRAPER, Daviyon at Marshall (01/09/16)
	20		DRAPER, Daviyon at Florida Atlantic (02/27/16)
FG Pct (min 5 made)	1.000	(6-6)	DIAZ, Adrian at Binghamton (12/22/15)
	.857	(12-14)	DIAZ, Adrian vs Stetson (11/30/15)
	.857	(6-7)	DIAZ, Adrian vs Florida A&M (12/29/15)
3-Point FG Made	6		STEPHEN, Elmo vs Florida A&M (12/29/15)
	4		DRAPER, Daviyon at Rice (02/20/16)
	4		NOTTAGE, Eric at WKU (01/07/16)
	4		MCGILL, Donte at Northern Illinois (12/19/15)
	4		STEPHEN, Elmo at Northern Illinois (12/19/15)
3-Point FG Att.	10		STEPHEN, Elmo vs Florida A&M (12/29/15)
	9		STEPHEN, Elmo at Marshall (01/09/16)
3-Pt FG Pct (min 2 made)	1.000	(4-4)	NOTTAGE, Eric at WKU (01/07/16)
	1.000	(3-3)	NOTTAGE, Eric vs LIU (11/25/15)
	1.000	(2-2)	DRAPER, Daviyon vs UTSA (02/13/16)
	1.000	(2-2)	BOSWELL, Jason vs Oral Roberts (11/22/15)
	1.000	(2-2)	BOSWELL, Jason vs Florida Memorial (11/16/15)
Free Throws Made	12		MCGILL, Donte vs LIU (11/25/15)
	11		DIAZ, Adrian vs Florida Atlantic (01/03/16)
Free Throw Att.	17		DIAZ, Adrian vs Florida Atlantic (01/03/16)
	13		MCGILL, Donte vs LIU (11/25/15)
FT Pct (min 3 made)	1.000	(8-8)	DIAZ, Adrian at WKU (01/07/16)
	1.000	(7-7)	MCGILL, Donte at UTSA (01/21/16)
	1.000	(7-7)	DRAPER, Daviyon vs Southern Miss (01/16/16)
	1.000	(6-6)	WILLIAMS, Kimar vs Old Dominion (01/30/16)
	1.000	(6-6)	MCGILL, Donte vs Louisiana Tech (01/14/16)
	1.000	(5-5)	MCGILL, Donte at WKU (01/07/16)
	1.000	(5-5)	MCGILL, Donte vs Florida Atlantic (01/03/16)
	1.000	(4-4)	MCGILL, Donte vs UAB (03/03/16)
	1.000	(4-4)	STEPHEN, Elmo vs UTSA (02/13/16)
	1.000	(4-4)	MCGILL, Donte at Middle Tennessee (02/06/16)
	1.000	(4-4)	DIAZ, Adrian at UAB (02/04/16)
	1.000	(4-4)	MCGILL, Donte vs Charlotte (01/28/16)
	1.000	(4-4)	SMITH, Cameron vs FGCU (12/06/15)
	1.000	(4-4)	DRAPER, Daviyon vs FGCU (12/06/15)
	1.000	(4-4)	NOTTAGE, Eric vs LIU (11/25/15)
	1.000	(4-4)	BOSWELL, Jason vs Oral Roberts (11/22/15)
	1.000	(3-3)	DRAPER, Daviyon at UTSA (01/21/16)
	1.000	(3-3)	SMITH, Cameron at North Florida (12/14/15)
Rebounds	18		DIAZ, Adrian at Binghamton (12/22/15)
	15		DRAPER, Daviyon vs Florida Atlantic (01/03/16)
	15		DIAZ, Adrian vs Florida Atlantic (01/03/16)
Assists	7		WILLIAMS, Kimar vs UTEP (02/11/16)
	7		WILLIAMS, Kimar at Northern Illinois (12/19/15)
Steals	5		BOSWELL, Jason vs Stetson (11/30/15)

	4	WILLIAMS, Kimar vs Trinity Baptist (11/13/15)
Blocked Shots	8	DIAZ, Adrian vs Charlotte (01/28/16)
	7	DIAZ, Adrian vs FGCU (12/06/15)
Turnovers	7	DRAPER, Daviyon vs UAB (03/03/16)
	7	DRAPER, Daviyon vs FGCU (12/06/15)
Fouls	5	DIAZ, Adrian vs Middle Tennessee (03/05/16)
	5	SMITH, Cameron vs Middle Tennessee (03/05/16)
	5	DIAZ, Adrian vs UAB (03/03/16)
	5	WILLIAMS, Kimar at North Texas (02/18/16)
	5	DIAZ, Adrian vs UTSA (02/13/16)
	5	DIAZ, Adrian vs Charlotte (01/28/16)
	5	NOTTAGE, Eric vs Southern Miss (01/16/16)
	5	BOSWELL, Jason vs Louisiana Tech (01/14/16)
	5	DIAZ, Adrian at Marshall (01/09/16)
	5	DRAPER, Daviyon at Marshall (01/09/16)
	5	WILLIAMS, Kimar vs Florida Atlantic (01/03/16)
	5	DIAZ, Adrian at Northern Illinois (12/19/15)
	5	MCGILL, Donte vs ELON (12/04/15)
	5	BOSWELL, Jason vs Stetson (11/30/15)
	5	BOSWELL, Jason at James Madison (11/20/15)
	5	DRAPER, Daviyon at James Madison (11/20/15)
Minutes	46	DRAPER, Daviyon at Northern Illinois (12/19/15)
	45	WILLIAMS, Kimar at Northern Illinois (12/19/15)
	44	DIAZ, Adrian vs Oral Roberts (11/22/15)
	43	BOSWELL, Jason vs Oral Roberts (11/22/15)
	42	MCGILL, Donte vs FGCU (12/06/15)

2015-2016 FIU Men's Basketball
FIU Opponent High/Low Analysis (as of Mar 05, 2016)
All games

OPPONENT INDIVIDUAL GAME HIGHS

Points	33		KELLY, James at Marshall (01/09/16)
	32		JOHNSON, Deckie at North Texas (02/18/16)
	30		EVANS, Marcus at Rice (02/20/16)
	26		ANDERSON, Alex vs UT Martin (11/21/15)
	25		FREEMAN, Trey vs Old Dominion (01/30/16)
	25		ELMORE, Jon at Marshall (01/09/16)
	25		JOHNSON, Justin at WKU (01/07/16)
Field Goals Made	12		KELLY, James at Marshall (01/09/16)
	11		EVANS, Marcus at Rice (02/20/16)
Field Goal Att.	29		FREEMAN, Trey vs Old Dominion (01/30/16)
	21		JOHNSON, Deckie at North Texas (02/18/16)
FG Pct (min 5 made)	.857	(6-7)	IROGBU, Chuks at Northern Illinois (12/19/15)
	.833	(5-6)	STITH, Brandan vs Old Dominion (01/30/16)
	.833	(5-6)	HOLDEN, Merrill vs Louisiana Tech (01/14/16)
3-Point FG Made	8		JOHNSON, Deckie at North Texas (02/18/16)
	8		ANDERSON, Alex vs UT Martin (11/21/15)
3-Point FG Att.	16		JOHNSON, Deckie at North Texas (02/18/16)
	14		ANDERSON, Alex vs UT Martin (11/21/15)
3-Pt FG Pct (min 2 made)	1.000	(4-4)	GOODMAN, Leo vs Stetson (11/30/15)
	1.000	(2-2)	Cylla, Jeantal vs Florida Atlantic (01/03/16)
Free Throws Made	11		JOHNSON, Justin at WKU (01/07/16)
	10		Rutherford, Nick at Florida Atlantic (02/27/16)
	10		ADUB, Aluk vs Florida Memorial (11/16/15)
Free Throw Att.	12		Rutherford, Nick at Florida Atlantic (02/27/16)
	12		WILSON, Christian vs UTSA (02/13/16)
	12		MARIC, Marin at Northern Illinois (12/19/15)
FT Pct (min 3 made)	1.000	(11-11)	JOHNSON, Justin at WKU (01/07/16)
	1.000	(10-10)	ADUB, Aluk vs Florida Memorial (11/16/15)
	1.000	(9-9)	HARRIS, J.R. vs UTSA (02/13/16)
	1.000	(8-8)	JOHNSON, Deckie at North Texas (02/18/16)
	1.000	(7-7)	KELLY, James at Marshall (01/09/16)
	1.000	(6-6)	RIVERA, Angel vs Stetson (11/30/15)
	1.000	(6-6)	SAINTIL, Aakim vs LIU (11/25/15)
	1.000	(5-5)	BOWIE, Ryan vs UTSA (02/13/16)
	1.000	(5-5)	HARRIS, J.R. at UTSA (01/21/16)
	1.000	(5-5)	LOOP, Austin at Marshall (01/09/16)
	1.000	(4-4)	CALDWELL, Tevin vs UTEP (02/11/16)
	1.000	(4-4)	NORTON, Nick at UAB (02/04/16)
	1.000	(4-4)	BOYKINS, Jacobi vs Louisiana Tech (01/14/16)
	1.000	(4-4)	TAYLOR, Ryan at Marshall (01/09/16)
	1.000	(3-3)	IVORY, Jacob at Middle Tennessee (02/06/16)
Rebounds	15		COMBS, Jeremy at North Texas (02/18/16)
	15		KELLY, James at Marshall (01/09/16)
	15		FRINK, Jerome vs LIU (11/25/15)
Assists	10		ARTIS, Dominic vs UTEP (02/11/16)
	9		SAINTIL, Aakim vs LIU (11/25/15)
Steals	6		EVANS, Marcus at Rice (02/20/16)
	5		Rutherford, Nick at Florida Atlantic (02/27/16)
	5		WILSON, Christian vs UTSA (02/13/16)
Blocked Shots	5		DANIELS, Demarcus at North Florida (12/14/15)
	3		BUFORD, Perrin vs Middle Tennessee (03/05/16)
	3		UPSHAW, Reggie vs Middle Tennessee (03/05/16)
	3		Delph, Ronald at Florida Atlantic (02/27/16)

	3	ROWE, Tim vs Southern Miss (01/16/16)
	3	MARIC, Marin at Northern Illinois (12/19/15)
	3	MORANT, Demetris vs FGCU (12/06/15)
	3	Albert Owens vs Oral Roberts (11/22/15)
Turnovers	5	VINT, Hooper at UTEP (01/23/16)
	5	MOBLEY, Jacolby vs UT Martin (11/21/15)
Fouls	5	HARRIS, Darnell vs Middle Tennessee (03/05/16)
	5	COKLEY, Chris vs UAB (03/03/16)
	5	Delph, Ronald at Florida Atlantic (02/27/16)
	5	O'BRIEN, Lucas vs UTSA (02/13/16)
	5	WINN, Terry vs UTEP (02/11/16)
	5	HARRIS, Omega vs UTEP (02/11/16)
	5	VINT, Hooper vs UTEP (02/11/16)
	5	VINT, Hooper at UTEP (01/23/16)
	5	PRICE, Khari vs Southern Miss (01/16/16)
	5	WATTS, Raheem vs Southern Miss (01/16/16)
	5	JEAN, Derric vs Louisiana Tech (01/14/16)
	5	LAWSON, Ben at WKU (01/07/16)
	5	Delph, Ronald vs Florida Atlantic (01/03/16)

2015-2016 FIU Men's Basketball
FIU Individual Game-by-Game (as of Mar 05, 2016)
All games

#01 BOSWELL, Jason

Opponent	Date	gs	min	Total		3-Pointers		Free throws		Rebounds				pf	a	t/o	blk	stl	pts	avg	
				fg-fga	pct	3fg-fga	pct	ft-fa	pct	off	def	tot	avg								
TRINITY BAPTIST	11/13/	*	27	3-7	.42	0-3	.00	1-2	.50	1	1	2	2.0	1	3	1	0	0	7	7.0	
FLORIDA MEMORIAL	11/16/	*	29	3-3	1.00	2-2	1.00	2-2	1.00	0	5	5	3.5	1	4	0	0	2	10	8.5	
at James Madison	11/20/	*	37	4-7	.57	2-4	.50	0-0	.00	1	0	1	2.7	5	2	1	0	2	10	9.0	
vs UT Martin	11/21/	*	36	3-7	.42	1-3	.33	1-2	.50	1	1	2	2.5	4	3	2	1	0	8	8.8	
vs Oral Roberts	11/22/	*	43	4-7	.57	2-2	1.00	4-4	1.00	1	2	3	2.6	4	3	3	0	0	14	9.8	
LIU	11/25/	*	38	2-9	.22	0-4	.00	2-2	1.00	0	3	3	2.7	3	5	2	0	1	6	9.2	
STETSON	11/30/	*	37	2-8	.25	1-2	.50	0-0	.00	0	2	2	2.6	5	2	1	0	5	5	8.6	
ELON	12/04/	*	15	1-3	.33	1-2	.50	0-0	.00	0	3	3	2.6	2	1	2	1	0	3	7.9	
FGCU	12/06/	*	37	5-9	.55	3-5	.60	0-0	.00	1	4	5	2.9	3	2	1	0	0	13	8.4	
at North Florida	12/14/	*	31	3-5	.60	2-3	.66	2-2	1.00	0	4	4	3.0	4	1	2	0	0	10	8.6	
at Northern Illinois	12/19/	*	27	1-4	.25	0-1	.00	1-2	.50	0	4	4	3.1	4	0	3	0	0	3	8.1	
at Binghamton	12/22/	*	19	2-6	.33	0-3	.00	0-0	.00	0	2	2	3.0	4	1	1	0	0	4	7.8	
FLORIDA A&M	12/29/	*	18	1-3	.33	0-1	.00	1-2	.50	0	1	1	2.8	0	1	0	0	0	3	7.4	
FLORIDA ATLANTIC	01/03/	*	20	1-3	.33	0-0	.00	0-0	.00	0	1	1	2.7	3	2	2	1	0	2	7.0	
at WKU	01/07/	*	39	1-3	.33	0-2	.00	0-0	.00	0	1	1	2.6	3	4	1	0	0	2	6.7	
at Marshall	01/09/	*	25	0-2	.00	0-1	.00	0-0	.00	0	1	1	2.5	3	2	0	0	0	0	6.3	
LOUISIANA TECH	01/14/	*	33	4-7	.57	2-4	.50	1-2	.50	2	2	4	2.6	5	2	1	1	2	11	6.5	
SOUTHERN MISS	01/16/	*	30	1-4	.25	1-2	.50	0-2	.00	0	3	3	2.6	2	2	0	0	0	3	6.3	
at UTSA	01/21/	*	12	1-3	.33	0-1	.00	0-0	.00	1	0	1	2.5	4	2	1	0	0	2	6.1	
at UTEP	01/23/	*	27	2-4	.50	1-3	.33	1-2	.50	0	1	1	2.5	3	1	2	0	0	6	6.1	
CHARLOTTE	01/28/	*	23	2-4	.50	1-1	1.00	0-0	.00	0	6	6	2.6	2	2	0	2	0	5	6.0	
OLD DOMINION	01/30/	*	24	0-4	.00	0-2	.00	2-2	1.00	0	0	0	2.5	3	0	1	0	0	2	5.9	
at UAB	02/04/	*	17	0-1	.00	0-1	.00	0-0	.00	0	2	2	2.5	2	0	0	0	0	0	5.6	
at Middle Tennessee	02/06/	*	22	0-1	.00	0-1	.00	2-2	1.00	0	2	2	2.5	0	0	0	0	0	2	5.5	
UTEP	02/11/	*	16	2-3	.66	1-1	1.00	0-0	.00	0	2	2	2.4	4	1	2	0	0	5	5.4	
UTSA	02/13/	*	25	3-5	.60	0-2	.00	0-3	.00	1	3	4	2.5	3	1	0	1	1	6	5.5	
at North Texas	02/18/	*	17	1-3	.33	1-3	.33	0-0	.00	0	0	0	2.4	2	2	1	0	0	3	5.4	
at Rice	02/20/	*	29	3-5	.60	1-2	.50	0-0	.00	0	0	0	2.3	4	2	0	0	0	7	5.4	
at Florida Atlantic	02/27/	*	28	0-4	.00	0-1	.00	2-2	1.00	0	1	1	2.3	4	1	0	0	0	2	5.3	
UAB	03/03/	*	17	2-4	.50	1-1	1.00	0-0	.00	2	1	3	2.3	2	0	1	0	1	5	5.3	
MIDDLE TENNESSEE	03/05/	*	19	0-1	.00	0-0	.00	0-0	.00	0	1	1	2.3	0	0	0	0	0	0	5.1	
Totals			31	817	57-139	.41	23-63	.36	22-33	.66	11	59	70	2.3	89	52	31	7	14	159	5.1

Games played: 31
Minutes/game: 26.4
Points/game: 5.1
FG Pct: 41.0
3FG Pct: 36.5
FT Pct: 66.7

Rebounds/game: 2.3
Assists/game: 1.7
Turnovers/game: 1.0
Assist/turnover ratio: 1.7
Steals/game: 0.5
Blocks/game: 0.2

2015-2016 FIU Men's Basketball
FIU Individual Game-by-Game (as of Mar 05, 2016)
All games

#02 MCGILL, Donte

Opponent	Date	gs	min	Total		3-Pointers		Free throws		Rebounds				pf	a	t/o	blk	stl	pts	avg	
				fg-fga	pct	3fg-fga	pct	ft-fta	pct	off	def	tot	avg								
TRINITY BAPTIST	11/13/		21	3-11	.27	0-3	.00	2-4	.50	1	1	2	2.0	0	3	0	0	1	8	8.0	
FLORIDA MEMORIAL	11/16/	*	27	3-13	.23	1-5	.20	2-6	.33	3	3	6	4.0	2	3	3	1	1	9	8.5	
at James Madison	11/20/	*	33	4-15	.26	2-5	.40	2-3	.66	3	4	7	5.0	1	1	1	0	0	12	9.7	
vs UT Martin	11/21/	*	26	3-7	.42	1-2	.50	0-0	.00	0	2	2	4.3	3	0	2	0	0	7	9.0	
LIU	11/25/		29	5-8	.62	2-3	.66	12-13	.92	5	4	9	5.2	4	0	3	0	1	24	12.0	
STETSON	11/30/		30	6-13	.46	0-1	.00	0-1	.00	3	2	5	5.2	3	1	3	0	0	12	12.0	
ELON	12/04/	*	30	10-13	.76	1-1	1.00	4-6	.66	1	7	8	5.6	5	2	3	0	1	25	13.9	
FGCU	12/06/	*	42	5-9	.55	0-1	.00	3-4	.75	1	7	8	5.9	1	2	5	0	1	13	13.8	
at North Florida	12/14/	*	25	5-11	.45	0-0	.00	0-0	.00	1	3	4	5.7	1	1	3	0	1	10	13.3	
at Northern Illinois	12/19/	*	41	8-15	.53	4-5	.80	3-4	.75	4	3	7	5.8	1	0	2	0	2	23	14.3	
at Binghamton	12/22/	*	35	9-17	.52	2-5	.40	2-2	1.00	0	3	3	5.5	1	0	1	0	0	22	15.0	
FLORIDA A&M	12/29/	*	29	5-12	.41	2-5	.40	0-2	.00	3	2	5	5.5	1	0	0	1	3	12	14.8	
FLORIDA ATLANTIC	01/03/	*	32	8-15	.53	1-3	.33	5-5	1.00	1	3	4	5.4	2	1	2	0	1	22	15.3	
at WKU	01/07/	*	31	5-12	.41	1-3	.33	5-5	1.00	0	4	4	5.3	2	1	2	0	0	16	15.4	
at Marshall	01/09/	*	37	6-14	.42	0-1	.00	8-9	.88	2	2	4	5.2	1	3	3	0	2	20	15.7	
LOUISIANA TECH	01/14/	*	33	10-18	.55	3-5	.60	6-6	1.00	0	4	4	5.1	0	0	0	0	1	29	16.5	
SOUTHERN MISS	01/16/	*	38	8-15	.53	1-5	.20	2-2	1.00	0	0	0	4.8	1	0	3	0	1	19	16.6	
at UTSA	01/21/	*	33	8-16	.50	0-0	.00	7-7	1.00	3	3	6	4.9	1	1	2	0	0	23	17.0	
at UTEP	01/23/	*	28	8-13	.61	0-1	.00	0-1	.00	0	3	3	4.8	0	4	1	0	2	16	16.9	
CHARLOTTE	01/28/	*	34	4-12	.33	1-3	.33	4-4	1.00	1	5	6	4.9	1	3	2	0	0	13	16.8	
OLD DOMINION	01/30/	*	30	1-4	.25	0-0	.00	1-2	.50	0	2	2	4.7	1	1	2	0	0	3	16.1	
at UAB	02/04/	*	17	3-10	.30	0-0	.00	0-0	.00	0	1	1	4.5	0	1	3	0	0	6	15.6	
at Middle Tennessee	02/06/	*	38	5-10	.50	1-1	1.00	4-4	1.00	2	7	9	4.7	3	0	3	1	1	15	15.6	
UTEP	02/11/	*	33	7-11	.63	2-3	.66	0-0	.00	3	2	5	4.8	2	0	2	0	1	16	15.6	
UTSA	02/13/	*	35	8-12	.66	1-2	.50	3-4	.75	0	0	0	4.6	2	3	1	0	0	20	15.8	
at North Texas	02/18/	*	39	9-12	.75	3-4	.75	0-0	.00	3	4	7	4.7	2	2	1	0	0	21	16.0	
at Rice	02/20/	*	34	5-14	.35	2-3	.66	0-0	.00	0	2	2	4.6	1	3	2	0	1	12	15.9	
at Florida Atlantic	02/27/	*	37	9-19	.47	1-3	.33	0-0	.00	1	4	5	4.6	1	0	1	0	0	19	16.0	
UAB	03/03/	*	38	6-12	.50	1-3	.33	4-4	1.00	2	4	6	4.6	2	0	6	0	1	17	16.0	
MIDDLE TENNESSEE	03/05/	*	32	4-9	.44	0-2	.00	3-6	.50	0	2	2	4.5	1	1	2	0	1	11	15.8	
Totals			27	967	180-372	.48	33-78	.42	82-104	.78	43	93	136	4.5	46	37	64	3	23	475	15.8

Games played: 30
Minutes/game: 32.2
Points/game: 15.8
FG Pct: 48.4
3FG Pct: 42.3
FT Pct: 78.8

Rebounds/game: 4.5
Assists/game: 1.2
Turnovers/game: 2.1
Assist/turnover ratio: 0.6
Steals/game: 0.8
Blocks/game: 0.1

2015-2016 FIU Men's Basketball
FIU Individual Game-by-Game (as of Mar 05, 2016)
All games

#04 WILLIAMS, Kimar

Opponent	Date	gs	min	Total		3-Pointers		Free throws		Rebounds				pf	a	t/o	blk	stl	pts	avg	
				fg-fga	pct	3fg-fga	pct	ft-fa	pct	off	def	tot	avg								
TRINITY BAPTIST	11/13/		19	3-4	.75	0-0	.00	4-6	.66	1	4	5	5.0	0	5	0	0	4	10	10.0	
FLORIDA MEMORIAL	11/16/		12	0-0	.00	0-0	.00	0-0	.00	0	0	0	2.5	4	1	1	0	0	0	5.0	
at James Madison	11/20/		16	0-1	.00	0-0	.00	0-0	.00	0	2	2	2.3	1	1	4	0	0	0	3.3	
vs UT Martin	11/21/		16	1-2	.50	1-1	1.00	0-0	.00	0	0	0	1.8	2	4	3	0	1	3	3.3	
vs Oral Roberts	11/22/		27	3-8	.37	1-1	1.00	4-6	.66	1	4	5	2.4	3	3	0	0	2	11	4.8	
LIU	11/25/		19	1-2	.50	0-1	.00	1-4	.25	0	2	2	2.3	0	3	0	1	1	3	4.5	
STETSON	11/30/		8	0-2	.00	0-0	.00	2-2	1.00	0	0	0	2.0	1	1	1	0	0	2	4.1	
ELON	12/04/	*	26	3-4	.75	0-1	.00	2-3	.66	0	1	1	1.9	2	3	1	0	2	8	4.6	
FGCU	12/06/		17	1-2	.50	0-0	.00	2-3	.66	0	1	1	1.8	1	5	2	0	1	4	4.6	
at North Florida	12/14/		21	3-5	.60	0-0	.00	0-3	.00	0	2	2	1.8	2	3	2	0	1	6	4.7	
at Northern Illinois	12/19/	*	45	4-11	.36	0-2	.00	5-6	.83	2	7	9	2.5	3	7	2	0	2	13	5.5	
at Binghamton	12/22/	*	36	4-7	.57	0-1	.00	0-0	.00	2	6	8	2.9	2	6	2	0	0	8	5.7	
FLORIDA A&M	12/29/	*	23	2-5	.40	0-0	.00	0-0	.00	0	1	1	2.8	0	3	3	0	1	4	5.5	
FLORIDA ATLANTIC	01/03/	*	17	0-2	.00	0-0	.00	0-0	.00	0	1	1	2.6	5	1	2	0	0	0	5.1	
at WKU	01/07/	*	11	1-1	1.00	0-0	.00	0-0	.00	0	0	0	2.5	0	1	1	0	0	2	4.9	
at Marshall	01/09/	*	14	1-3	.33	0-0	.00	0-0	.00	0	3	3	2.5	0	1	0	0	1	2	4.8	
LOUISIANA TECH	01/14/	*	16	2-4	.50	0-1	.00	0-0	.00	0	3	3	2.5	1	4	0	0	0	4	4.7	
SOUTHERN MISS	01/16/	*	16	0-3	.00	0-0	.00	1-2	.50	1	2	3	2.6	1	0	0	0	0	1	4.5	
at UTSA	01/21/	*	8	1-1	1.00	0-0	.00	0-1	.00	0	3	3	2.6	4	0	1	0	0	2	4.4	
at UTEP	01/23/	*	19	2-6	.33	0-2	.00	1-3	.33	0	3	3	2.6	0	3	1	0	1	5	4.4	
CHARLOTTE	01/28/	*	15	0-2	.00	0-0	.00	0-1	.00	0	1	1	2.5	2	1	1	0	0	0	4.2	
OLD DOMINION	01/30/	*	34	1-7	.14	0-2	.00	6-6	1.00	2	4	6	2.7	2	1	0	0	3	8	4.4	
at UAB	02/04/	*	15	1-4	.25	1-1	1.00	0-0	.00	1	4	5	2.8	1	4	1	0	1	3	4.3	
at Middle Tennessee	02/06/	*	23	2-3	.66	0-0	.00	0-0	.00	1	3	4	2.8	1	1	2	0	0	4	4.3	
UTEP	02/11/	*	30	2-6	.33	0-1	.00	4-7	.57	1	4	5	2.9	2	7	0	0	2	8	4.4	
UTSA	02/13/	*	20	0-3	.00	0-1	.00	2-2	1.00	0	2	2	2.9	4	1	1	0	0	2	4.3	
at North Texas	02/18/	*	14	1-4	.25	0-2	.00	0-1	.00	0	4	4	2.9	5	1	2	0	0	2	4.3	
at Rice	02/20/	*	34	1-5	.20	0-0	.00	3-4	.75	2	6	8	3.1	2	5	0	1	1	5	4.3	
at Florida Atlantic	02/27/	*	14	0-1	.00	0-0	.00	0-0	.00	1	2	3	3.1	3	0	0	0	2	0	4.1	
UAB	03/03/		15	1-3	.33	0-0	.00	0-3	.00	0	1	1	3.0	0	2	1	0	1	2	4.1	
MIDDLE TENNESSEE	03/05/	*	16	0-2	.00	0-0	.00	0-0	.00	1	1	2	3.0	0	0	0	0	1	0	3.9	
Totals			21	616	41-113	.36	3-17	.17	37-63	.58	16	77	93	3.0	54	78	34	2	28	122	3.9

Games played: 31
Minutes/game: 19.9
Points/game: 3.9
FG Pct: 36.3
3FG Pct: 17.6
FT Pct: 58.7

Rebounds/game: 3.0
Assists/game: 2.5
Turnovers/game: 1.1
Assist/turnover ratio: 2.3
Steals/game: 0.9
Blocks/game: 0.1

2015-2016 FIU Men's Basketball
FIU Individual Game-by-Game (as of Mar 05, 2016)
All games

#05 STEPHEN, Elmo

Opponent	Date	gs	min	Total		3-Pointers		Free throws		Rebounds				pf	a	t/o	blk	stl	pts	avg
				fg-fga	pct	3fg-fga	pct	ft-fta	pct	off	def	tot	avg							
at North Florida	12/14/		9	1-8	.12	0-3	.00	1-2	.50	2	0	2	2.0	1	0	1	0	0	3	3.0
at Northern Illinois	12/19/		29	5-11	.45	4-8	.50	1-1	1.00	2	1	3	2.5	4	0	4	0	0	15	9.0
at Binghamton	12/22/		13	0-4	.00	0-3	.00	1-2	.50	0	0	0	1.7	0	1	0	0	0	1	6.3
FLORIDA A&M	12/29/		21	6-10	.60	6-10	.60	0-0	.00	0	1	1	1.5	3	0	1	1	0	18	9.3
FLORIDA ATLANTIC	01/03/		21	2-5	.40	2-4	.50	0-0	.00	0	2	2	1.6	0	1	0	0	0	6	8.6
at WKU	01/07/		14	1-2	.50	1-2	.50	1-2	.50	1	0	1	1.5	4	0	1	0	1	4	7.8
at Marshall	01/09/		29	3-11	.27	3-9	.33	0-1	.00	0	8	8	2.4	2	1	0	1	0	9	8.0
LOUISIANA TECH	01/14/		15	3-7	.42	3-7	.42	0-0	.00	1	2	3	2.5	3	0	0	0	0	9	8.1
SOUTHERN MISS	01/16/		16	1-4	.25	1-4	.25	2-4	.50	0	4	4	2.7	1	0	0	0	1	5	7.8
at UTSA	01/21/		21	2-8	.25	2-8	.25	1-4	.25	0	4	4	2.8	0	0	0	0	0	7	7.7
at UTEP	01/23/		14	2-3	.66	2-3	.66	0-0	.00	1	1	2	2.7	2	0	0	0	0	6	7.5
CHARLOTTE	01/28/		20	2-6	.33	0-2	.00	0-0	.00	2	1	3	2.8	2	0	0	0	1	4	7.3
OLD DOMINION	01/30/		20	2-7	.28	1-4	.25	2-2	1.00	3	1	4	2.8	2	0	0	0	0	7	7.2
at UAB	02/04/		23	5-9	.55	2-4	.50	0-0	.00	0	2	2	2.8	1	0	0	0	0	12	7.6
at Middle Tennessee	02/06/		21	1-7	.14	1-6	.16	2-2	1.00	0	3	3	2.8	2	1	0	0	0	5	7.4
UTEP	02/11/		28	5-10	.50	3-7	.42	5-8	.62	3	2	5	2.9	1	0	1	1	1	18	8.1
UTSA	02/13/		16	1-5	.20	0-2	.00	4-4	1.00	1	5	6	3.1	3	1	2	0	0	6	7.9
at North Texas	02/18/		21	3-5	.60	3-5	.60	1-2	.50	0	1	1	3.0	1	1	0	0	0	10	8.1
at Rice	02/20/		6	0-2	.00	0-1	.00	0-0	.00	0	0	0	2.8	0	1	1	0	0	0	7.6
at Florida Atlantic	02/27/		13	1-4	.25	0-1	.00	0-0	.00	1	2	3	2.9	4	1	1	0	1	2	7.4
UAB	03/03/		20	3-6	.50	1-3	.33	0-0	.00	1	3	4	2.9	1	0	1	0	0	7	7.3
MIDDLE TENNESSEE	03/05/		30	5-6	.83	1-1	1.00	3-4	.75	1	4	5	3.0	2	0	1	0	1	14	7.6
Totals		0	420	54-140	.38	36-97	.37	24-38	.63	19	47	66	3.0	39	8	14	3	6	168	7.6

Games played: 22
Minutes/game: 19.1
Points/game: 7.6
FG Pct: 38.6
3FG Pct: 37.1
FT Pct: 63.2

Rebounds/game: 3.0
Assists/game: 0.4
Turnovers/game: 0.6
Assist/turnover ratio: 0.6
Steals/game: 0.3
Blocks/game: 0.1

2015-2016 FIU Men's Basketball
FIU Individual Game-by-Game (as of Mar 05, 2016)
All games

#10 HUSSEIN, Hassan

Opponent	Date	gs	min	Total		3-Pointers		Free throws		Rebounds				pf	a	t/o	blk	stl	pts	avg
				fg-fga	pct	3fg-fga	pct	ft-fa	pct	off	def	tot	avg							
TRINITY BAPTIST	11/13/		14	3-3	1.00	0-0	.00	0-0	.00	1	3	4	4.0	2	1	0	0	0	6	6.0
FLORIDA MEMORIAL	11/16/		12	1-3	.33	0-0	.00	1-2	.50	0	1	1	2.5	1	0	1	0	0	3	4.5
Totals		0	26	4-6	.66	0-0	.00	1-2	.50	1	4	5	2.5	3	1	1	0	0	9	4.5

Games played: 2
Minutes/game: 13.0
Points/game: 4.5
FG Pct: 66.7
FT Pct: 50.0

Rebounds/game: 2.5
Assists/game: 0.5
Turnovers/game: 0.5
Assist/turnover ratio: 1.0

#11 RODRIGUEZ, Ray

Opponent	Date	gs	min	Total		3-Pointers		Free throws		Rebounds				pf	a	t/o	blk	stl	pts	avg
				fg-fga	pct	3fg-fga	pct	ft-fa	pct	off	def	tot	avg							
TRINITY BAPTIST	11/13/	*	23	1-3	.33	1-2	.50	2-2	1.00	0	2	2	2.0	2	0	0	0	1	5	5.0
FLORIDA MEMORIAL	11/16/		15	1-4	.25	1-4	.25	0-0	.00	0	1	1	1.5	1	3	2	0	1	3	4.0
at James Madison	11/20/		13	1-3	.33	1-3	.33	0-0	.00	0	1	1	1.3	0	1	0	0	0	3	3.7
vs UT Martin	11/21/		18	3-5	.60	3-5	.60	1-3	.33	0	0	0	1.0	0	2	0	0	0	10	5.3
vs Oral Roberts	11/22/	*	31	3-7	.42	3-6	.50	0-0	.00	0	0	0	0.8	2	2	4	0	2	9	6.0
LIU	11/25/	*	12	1-2	.50	1-2	.50	0-0	.00	0	2	2	1.0	1	1	0	0	0	3	5.5
STETSON	11/30/	*	14	1-4	.25	0-3	.00	0-0	.00	1	0	1	1.0	1	0	2	0	0	2	5.0
ELON	12/04/		17	1-3	.33	1-3	.33	0-0	.00	0	0	0	0.9	1	1	0	0	0	3	4.8
FGCU	12/06/		13	2-4	.50	0-2	.00	0-0	.00	0	2	2	1.0	0	0	0	0	1	4	4.7
FLORIDA A&M	12/29/		14	1-5	.20	1-5	.20	0-0	.00	1	2	3	1.2	1	3	3	0	1	3	4.5
FLORIDA ATLANTIC	01/03/		21	2-4	.50	1-3	.33	3-4	.75	0	3	3	1.4	1	3	2	0	1	8	4.8
at WKU	01/07/		16	0-4	.00	0-4	.00	0-0	.00	0	1	1	1.3	1	1	1	0	0	0	4.4
at Marshall	01/09/		19	2-6	.33	1-2	.50	0-0	.00	0	3	3	1.5	2	1	1	0	1	5	4.5
LOUISIANA TECH	01/14/		10	1-1	1.00	1-1	1.00	1-1	1.00	0	2	2	1.5	1	1	2	0	0	4	4.4
SOUTHERN MISS	01/16/		10	0-1	.00	0-1	.00	0-0	.00	0	2	2	1.5	1	1	1	0	0	0	4.1
at UTSA	01/21/		10	1-3	.33	1-2	.50	0-0	.00	0	1	1	1.5	1	1	0	0	0	3	4.1
at UTEP	01/23/		13	2-3	.66	2-3	.66	0-0	.00	0	3	3	1.6	3	1	0	0	0	6	4.2
CHARLOTTE	01/28/		8	1-3	.33	0-2	.00	0-0	.00	0	0	0	1.5	2	0	1	0	0	2	4.1
OLD DOMINION	01/30/		6	0-1	.00	0-1	.00	0-0	.00	0	0	0	1.4	1	0	0	0	0	0	3.8
at UAB	02/04/		12	0-1	.00	0-0	.00	0-0	.00	0	0	0	1.4	0	2	3	0	0	0	3.7
Totals		4	295	24-67	.35	18-54	.33	7-10	.70	2	25	27	1.4	22	24	22	0	8	73	3.7

Games played: 20
Minutes/game: 14.8
Points/game: 3.7
FG Pct: 35.8
3FG Pct: 33.3
FT Pct: 70.0

Rebounds/game: 1.4
Assists/game: 1.2
Turnovers/game: 1.1
Assist/turnover ratio: 1.1
Steals/game: 0.4

2015-2016 FIU Men's Basketball
FIU Individual Game-by-Game (as of Mar 05, 2016)
All games

#12 NOTTAGE, Eric

Opponent	Date	gs	min	Total		3-Pointers		Free throws		Rebounds				pf	a	t/o	blk	stl	pts	avg	
				fg-fga	pct	3fg-fga	pct	ft-fta	pct	off	def	tot	avg								
TRINITY BAPTIST	11/13/	*	26	1-2	.50	1-2	.50	0-0	.00	0	1	1	1.0	2	3	1	0	0	3	3.0	
FLORIDA MEMORIAL	11/16/	*	28	0-1	.00	0-1	.00	1-2	.50	0	3	3	2.0	1	5	1	0	2	1	2.0	
at James Madison	11/20/	*	19	2-5	.40	2-4	.50	1-3	.33	0	2	2	2.0	4	3	3	0	0	7	3.7	
vs UT Martin	11/21/	*	21	1-3	.33	1-3	.33	0-0	.00	1	1	2	2.0	2	2	2	0	1	3	3.5	
vs Oral Roberts	11/22/	*	32	3-9	.33	2-6	.33	0-0	.00	1	5	6	2.8	4	1	2	0	0	8	4.4	
LIU	11/25/	*	23	4-4	1.00	3-3	1.00	4-4	1.00	0	3	3	2.8	3	0	2	0	0	15	6.2	
STETSON	11/30/	*	30	4-10	.40	3-6	.50	0-0	.00	3	6	9	3.7	2	4	3	0	2	11	6.9	
ELON	12/04/		25	2-8	.25	1-4	.25	0-0	.00	1	2	3	3.6	1	3	1	0	1	5	6.6	
FGCU	12/06/	*	28	1-4	.25	1-3	.33	2-3	.66	1	4	5	3.8	2	3	0	0	0	5	6.4	
at North Florida	12/14/	*	19	1-3	.33	1-3	.33	0-0	.00	1	3	4	3.8	1	3	0	0	0	3	6.1	
at Northern Illinois	12/19/		27	0-3	.00	0-3	.00	4-5	.80	0	2	2	3.6	4	4	1	1	0	4	5.9	
at Binghamton	12/22/		11	1-2	.50	0-1	.00	0-0	.00	0	2	2	3.5	1	0	2	0	0	2	5.6	
FLORIDA A&M	12/29/		18	1-3	.33	0-1	.00	0-0	.00	1	4	5	3.6	1	5	0	0	0	2	5.3	
FLORIDA ATLANTIC	01/03/		11	0-2	.00	0-2	.00	0-0	.00	0	0	0	3.4	2	1	1	0	0	0	4.9	
at WKU	01/07/		22	4-5	.80	4-4	1.00	2-2	1.00	1	2	3	3.3	1	2	1	0	1	14	5.5	
at Marshall	01/09/		13	1-2	.50	0-0	.00	0-0	.00	0	1	1	3.2	3	0	3	0	2	2	5.3	
LOUISIANA TECH	01/14/		19	1-1	1.00	0-0	.00	0-0	.00	1	3	4	3.2	1	6	0	0	0	2	5.1	
SOUTHERN MISS	01/16/		18	0-2	.00	0-2	.00	0-0	.00	0	2	2	3.2	5	2	0	0	0	0	4.8	
at UTSA	01/21/		29	2-4	.50	2-4	.50	1-2	.50	0	7	7	3.4	1	3	1	0	1	7	4.9	
at UTEP	01/23/		20	1-3	.33	1-2	.50	0-0	.00	0	7	7	3.6	3	5	3	0	2	3	4.9	
CHARLOTTE	01/28/		23	1-3	.33	1-3	.33	1-2	.50	0	3	3	3.5	1	0	4	0	1	4	4.8	
OLD DOMINION	01/30/		6	0-0	.00	0-0	.00	0-0	.00	0	2	2	3.5	0	0	1	0	0	0	4.6	
at UAB	02/04/		13	2-3	.66	0-1	.00	2-2	1.00	0	3	3	3.4	2	4	1	0	0	6	4.7	
at Middle Tennessee	02/06/		17	1-2	.50	0-0	.00	1-2	.50	2	1	3	3.4	0	3	0	0	1	3	4.6	
UTEP	02/11/		10	0-2	.00	0-0	.00	0-0	.00	0	0	0	3.3	1	3	0	0	1	0	4.4	
UTSA	02/13/		20	0-1	.00	0-1	.00	2-2	1.00	0	3	3	3.3	3	2	4	0	3	2	4.3	
at North Texas	02/18/		26	1-4	.25	1-2	.50	0-0	.00	0	1	1	3.2	4	3	5	0	3	3	4.3	
at Rice	02/20/		6	0-1	.00	0-1	.00	0-0	.00	0	0	0	3.1	1	0	1	0	0	0	4.1	
at Florida Atlantic	02/27/		26	1-2	.50	0-0	.00	6-8	.75	0	6	6	3.2	3	4	3	0	0	8	4.2	
UAB	03/03/	*	25	1-3	.33	0-1	.00	1-2	.50	0	1	1	3.1	2	4	3	0	0	3	4.2	
MIDDLE TENNESSEE	03/05/		24	2-3	.66	1-1	1.00	1-1	1.00	0	3	3	3.1	2	0	1	0	0	6	4.3	
Totals			10	635	39-100	.39	25-64	.39	29-40	.72	13	83	96	3.1	63	78	50	1	21	132	4.3

Games played: 31
Minutes/game: 20.5
Points/game: 4.3
FG Pct: 39.0
3FG Pct: 39.1
FT Pct: 72.5

Rebounds/game: 3.1
Assists/game: 2.5
Turnovers/game: 1.6
Assist/turnover ratio: 1.6
Steals/game: 0.7
Blocks/game: 0.0

2015-2016 FIU Men's Basketball
FIU Individual Game-by-Game (as of Mar 05, 2016)
All games

#20 DIAZ, Adrian

				Total		3-Pointers		Free throws		Rebounds											
Opponent	Date	gs	min	fg-fga	pct	3fg-fga	pct	ft-fta	pct	off	def	tot	avg	pf	a	t/o	blk	stl	pts	avg	
TRINITY BAPTIST	11/13/	*	27	5-8	.62	0-0	.00	5-8	.62	1	10	11	11.0	1	0	0	4	3	15	15.0	
FLORIDA MEMORIAL	11/16/	*	33	6-10	.60	0-0	.00	5-8	.62	6	8	14	12.5	2	2	4	3	0	17	16.0	
at James Madison	11/20/	*	28	5-6	.83	0-0	.00	2-6	.33	2	8	10	11.7	4	1	2	4	1	12	14.7	
vs UT Martin	11/21/	*	33	6-9	.66	0-0	.00	5-7	.71	3	4	7	10.5	4	0	2	5	2	17	15.3	
vs Oral Roberts	11/22/	*	44	7-16	.43	0-0	.00	0-2	.00	2	11	13	11.0	2	0	3	5	0	14	15.0	
LIU	11/25/	*	22	2-6	.33	0-0	.00	5-8	.62	1	3	4	9.8	4	1	4	4	1	9	14.0	
STETSON	11/30/	*	30	12-14	.85	0-0	.00	0-4	.00	5	4	9	9.7	4	2	2	6	0	24	15.4	
ELON	12/04/	*	35	7-12	.58	0-0	.00	1-2	.50	3	4	7	9.4	2	0	3	2	0	15	15.4	
FGCU	12/06/	*	40	8-12	.66	0-0	.00	3-12	.25	2	7	9	9.3	4	1	0	7	3	19	15.8	
at North Florida	12/14/	*	24	8-11	.72	0-0	.00	3-7	.42	6	1	7	9.1	3	0	1	1	0	19	16.1	
at Northern Illinois	12/19/	*	17	3-7	.42	0-0	.00	1-2	.50	3	1	4	8.6	5	0	3	1	0	7	15.3	
at Binghamton	12/22/	*	37	6-6	1.00	0-0	.00	4-7	.57	5	13	18	9.4	3	2	3	4	0	16	15.3	
FLORIDA A&M	12/29/	*	19	6-7	.85	0-0	.00	1-2	.50	3	2	5	9.1	4	1	0	3	1	13	15.2	
FLORIDA ATLANTIC	01/03/	*	40	6-8	.75	0-0	.00	11-17	.64	6	9	15	9.5	3	2	4	3	2	23	15.7	
at WKU	01/07/	*	25	4-6	.66	0-0	.00	8-8	1.00	0	4	4	9.1	4	1	2	2	0	16	15.7	
at Marshall	01/09/	*	25	8-11	.72	0-0	.00	0-0	.00	3	5	8	9.1	5	0	0	0	0	16	15.8	
LOUISIANA TECH	01/14/	*	36	4-6	.66	0-0	.00	3-5	.60	1	3	4	8.8	3	1	3	4	1	11	15.5	
SOUTHERN MISS	01/16/	*	27	5-9	.55	0-0	.00	9-11	.81	4	3	7	8.7	4	1	2	2	1	19	15.7	
at UTSA	01/21/	*	17	4-5	.80	0-0	.00	4-5	.80	1	4	5	8.5	4	0	1	1	0	12	15.5	
at UTEP	01/23/	*	33	7-10	.70	0-0	.00	6-8	.75	2	3	5	8.3	3	1	0	1	0	20	15.7	
CHARLOTTE	01/28/	*	35	7-10	.70	0-0	.00	3-4	.75	2	2	4	8.1	5	1	2	8	1	17	15.8	
OLD DOMINION	01/30/	*	36	8-11	.72	0-0	.00	5-7	.71	3	0	3	7.9	4	1	0	2	0	21	16.0	
at UAB	02/04/	*	33	5-8	.62	0-0	.00	4-4	1.00	1	5	6	7.8	2	2	6	5	2	14	15.9	
at Middle Tennessee	02/06/	*	28	4-7	.57	0-0	.00	0-1	.00	1	4	5	7.7	4	2	2	2	0	8	15.6	
UTEP	02/11/	*	27	4-5	.80	0-0	.00	4-12	.33	4	3	7	7.6	3	1	3	0	0	12	15.4	
UTSA	02/13/		25	6-9	.66	0-0	.00	5-6	.83	6	3	9	7.7	5	1	3	2	0	17	15.5	
at North Texas	02/18/	*	35	8-11	.72	0-0	.00	7-9	.77	5	3	8	7.7	3	1	2	4	1	23	15.8	
at Rice	02/20/	*	29	5-9	.55	0-0	.00	2-2	1.00	4	6	10	7.8	3	0	4	0	0	12	15.6	
at Florida Atlantic	02/27/	*	34	5-10	.50	0-0	.00	7-9	.77	3	7	10	7.9	2	1	2	3	0	17	15.7	
UAB	03/03/	*	30	2-5	.40	0-0	.00	5-8	.62	2	4	6	7.8	5	1	3	1	1	9	15.5	
MIDDLE TENNESSEE	03/05/	*	13	3-6	.50	0-0	.00	4-6	.66	3	3	6	7.7	5	1	1	2	0	10	15.3	
Totals			30	917	176-270	.65	0-0	.00	122-197	.61	93	147	240	7.7	10	28	67	91	20	474	15.3

Games played: 31
Minutes/game: 29.6
Points/game: 15.3
FG Pct: 65.2
FT Pct: 61.9

Rebounds/game: 7.7
Assists/game: 0.9
Turnovers/game: 2.2
Assist/turnover ratio: 0.4
Steals/game: 0.6
Blocks/game: 2.9

2015-2016 FIU Men's Basketball
FIU Individual Game-by-Game (as of Mar 05, 2016)
All games

#24 SMITH, Cameron

Opponent	Date	gs	min	Total		3-Pointers		Free throws		Rebounds				pf	a	t/o	blk	stl	pts	avg
				fg-fga	pct	3fg-fga	pct	ft-fta	pct	off	def	tot	avg							
TRINITY BAPTIST	11/13/		11	1-2	.50	0-0	.00	0-0	.00	0	2	2	2.0	2	0	0	0	0	2	2.0
at James Madison	11/20/		9	0-0	.00	0-0	.00	0-0	.00	0	0	0	1.0	3	0	1	0	0	0	1.0
vs UT Martin	11/21/		15	1-1	1.00	0-0	.00	0-1	.00	0	5	5	2.3	3	0	1	0	2	2	1.3
vs Oral Roberts	11/22/	*	41	5-12	.41	0-0	.00	4-6	.66	4	5	9	4.0	4	2	2	2	0	14	4.5
LIU	11/25/		13	2-2	1.00	0-0	.00	0-0	.00	0	2	2	3.6	3	0	1	2	0	4	4.4
STETSON	11/30/		20	2-3	.66	0-0	.00	0-1	.00	2	2	4	3.7	2	1	0	2	0	4	4.3
ELON	12/04/		8	2-2	1.00	0-0	.00	0-1	.00	2	2	4	3.7	0	0	1	0	0	4	4.3
FGCU	12/06/		15	2-4	.50	0-0	.00	4-4	1.00	1	1	2	3.5	1	0	0	1	0	8	4.8
at North Florida	12/14/		21	4-6	.66	0-0	.00	3-3	1.00	5	7	12	4.4	2	0	1	0	0	11	5.4
at Northern Illinois	12/19/		12	0-0	.00	0-0	.00	0-0	.00	0	2	2	4.2	2	0	1	0	0	0	4.9
at Binghamton	12/22/		3	0-0	.00	0-0	.00	0-0	.00	0	0	0	3.8	1	0	0	0	0	0	4.5
FLORIDA A&M	12/29/		27	2-2	1.00	0-0	.00	0-0	.00	1	8	9	4.3	3	1	3	2	0	4	4.4
LOUISIANA TECH	01/14/		5	0-1	.00	0-0	.00	0-0	.00	0	4	4	4.2	0	1	1	0	0	0	4.1
SOUTHERN MISS	01/16/		11	0-0	.00	0-0	.00	0-0	.00	0	1	1	4.0	1	0	0	1	1	0	3.8
at UTSA	01/21/		23	1-2	.50	0-0	.00	1-2	.50	1	2	3	3.9	3	0	1	2	0	3	3.7
at UTEP	01/23/		7	0-0	.00	0-0	.00	0-0	.00	0	1	1	3.8	0	0	0	0	0	0	3.5
CHARLOTTE	01/28/		5	0-0	.00	0-0	.00	0-0	.00	0	1	1	3.6	2	0	0	1	0	0	3.3
OLD DOMINION	01/30/		7	0-0	.00	0-0	.00	0-0	.00	0	1	1	3.4	0	1	0	0	0	0	3.1
at UAB	02/04/		8	0-2	.00	0-0	.00	0-0	.00	0	2	2	3.4	1	0	0	0	0	0	2.9
at Middle Tennessee	02/06/		11	0-0	.00	0-0	.00	0-0	.00	0	0	0	3.2	2	0	0	0	0	0	2.8
UTEP	02/11/		12	1-1	1.00	0-0	.00	1-1	1.00	1	1	2	3.1	4	0	1	0	0	3	2.8
UTSA	02/13/	*	12	4-6	.66	0-0	.00	0-1	.00	0	2	2	3.1	3	0	0	1	0	8	3.0
at North Texas	02/18/		5	0-0	.00	0-0	.00	0-0	.00	0	0	0	3.0	2	0	0	0	0	0	2.9
at Rice	02/20/		10	1-3	.33	0-0	.00	1-2	.50	1	2	3	3.0	3	0	1	0	0	3	2.9
at Florida Atlantic	02/27/		6	1-1	1.00	0-0	.00	0-0	.00	1	1	2	2.9	1	0	0	1	0	2	2.9
UAB	03/03/		16	2-5	.40	0-0	.00	0-1	.00	0	5	5	3.0	3	0	0	0	1	4	2.9
MIDDLE TENNESSEE	03/05/		18	2-4	.50	0-0	.00	0-1	.00	0	3	3	3.0	5	0	0	0	2	4	3.0
Totals			2	33-59	.55	0-0	.00	14-24	.58	19	62	81	3.0	56	6	15	15	6	80	3.0

Games played: 27
Minutes/game: 13.0
Points/game: 3.0
FG Pct: 55.9
FT Pct: 58.3

Rebounds/game: 3.0
Assists/game: 0.2
Turnovers/game: 0.6
Assist/turnover ratio: 0.4
Steals/game: 0.2
Blocks/game: 0.6

2015-2016 FIU Men's Basketball
FIU Individual Game-by-Game (as of Mar 05, 2016)
All games

#31 DOUGLAS, Michael

Opponent	Date	gs	min	Total		3-Pointers		Free throws		Rebounds				pf	a	t/o	blk	stl	pts	avg
				fg-fga	pct	3fg-fga	pct	ft-fga	pct	off	def	tot	avg							
TRINITY BAPTIST	11/13/		9	1-2	.50	1-2	.50	0-0	.00	0	1	1	1.0	0	0	0	2	0	3	3.0
FLORIDA MEMORIAL	11/16/		10	1-2	.50	1-2	.50	2-6	.33	0	2	2	1.5	1	0	0	0	0	5	4.0
at James Madison	11/20/		14	0-1	.00	0-1	.00	0-1	.00	0	7	7	3.3	2	0	0	0	0	0	2.7
vs UT Martin	11/21/		3	0-0	.00	0-0	.00	0-0	.00	0	0	0	2.5	0	0	0	0	0	0	2.0
vs Oral Roberts	11/22/		6	0-2	.00	0-2	.00	0-0	.00	0	1	1	2.2	1	0	0	0	0	0	1.6
LIU	11/25/		6	0-1	.00	0-1	.00	0-0	.00	0	0	0	1.8	0	1	0	0	0	0	1.3
STETSON	11/30/		4	0-1	.00	0-1	.00	0-0	.00	0	0	0	1.6	0	0	0	0	0	0	1.1
ELON	12/04/		7	0-2	.00	0-0	.00	0-0	.00	1	0	1	1.5	0	0	2	0	0	0	1.0
at North Florida	12/14/		15	0-5	.00	0-4	.00	0-0	.00	0	2	2	1.6	1	1	0	0	0	0	0.9
at Northern Illinois	12/19/		6	0-1	.00	0-1	.00	0-0	.00	0	1	1	1.5	0	0	0	0	1	0	0.8
at Binghamton	12/22/		11	0-1	.00	0-1	.00	0-0	.00	0	0	0	1.4	2	0	0	0	0	0	0.7
at WKU	01/07/		2	0-0	.00	0-0	.00	0-0	.00	0	0	0	1.3	0	0	0	0	0	0	0.7
at Marshall	01/09/		2	1-1	1.00	0-0	.00	0-0	.00	1	0	1	1.2	1	0	0	0	0	2	0.8
LOUISIANA TECH	01/14/		1	0-0	.00	0-0	.00	0-0	.00	0	0	0	1.1	0	0	0	0	0	0	0.7
at UTSA	01/21/		11	1-3	.33	0-2	.00	0-1	.00	0	1	1	1.1	3	0	1	0	0	2	0.8
at UTEP	01/23/		1	0-0	.00	0-0	.00	0-0	.00	0	0	0	1.1	0	0	0	0	0	0	0.8
at UAB	02/04/		23	4-6	.66	2-4	.50	2-4	.50	3	3	6	1.4	1	0	0	1	1	12	1.4
at Middle Tennessee	02/06/		11	2-3	.66	0-0	.00	0-0	.00	0	3	3	1.4	0	0	0	0	0	4	1.6
UTEP	02/11/		6	0-1	.00	0-1	.00	0-0	.00	0	0	0	1.4	2	0	0	0	0	0	1.5
UTSA	02/13/		7	0-0	.00	0-0	.00	0-0	.00	0	0	0	1.3	0	0	0	0	0	0	1.4
at North Texas	02/18/		4	0-0	.00	0-0	.00	0-0	.00	0	1	1	1.3	1	0	0	0	0	0	1.3
at Rice	02/20/		16	2-4	.50	1-3	.33	0-2	.00	0	0	0	1.2	1	1	0	0	0	5	1.5
at Florida Atlantic	02/27/		3	0-1	.00	0-1	.00	0-0	.00	0	0	0	1.2	0	0	0	0	0	0	1.4
UAB	03/03/		4	0-0	.00	0-0	.00	0-0	.00	0	0	0	1.1	0	0	0	0	0	0	1.4
MIDDLE TENNESSEE	03/05/		8	0-1	.00	0-1	.00	0-0	.00	0	0	0	1.1	1	0	0	0	0	0	1.3
Totals		0	190	12-38	.31	5-27	.18	4-14	.28	5	22	27	1.1	17	3	3	3	2	33	1.3

Games played: 25
Minutes/game: 7.6
Points/game: 1.3
FG Pct: 31.6
3FG Pct: 18.5
FT Pct: 28.6

Rebounds/game: 1.1
Assists/game: 0.1
Turnovers/game: 0.1
Assist/turnover ratio: 1.0
Steals/game: 0.1
Blocks/game: 0.1

2015-2016 FIU Men's Basketball
FIU Individual Game-by-Game (as of Mar 05, 2016)
All games

#32 DRAPER, Daviyon

Opponent	Date	gs	min	Total		3-Pointers		Free throws		Rebounds				pf	a	t/o	blk	stl	pts	avg	
				fg-fga	pct	3fg-fga	pct	ft-fa	pct	off	def	tot	avg								
TRINITY BAPTIST	11/13/	*	23	6-11	.54	0-1	.00	0-0	.00	0	4	4	4.0	2	0	3	1	0	12	12.0	
FLORIDA MEMORIAL	11/16/	*	31	9-17	.52	0-2	.00	1-2	.50	2	4	6	5.0	0	1	3	1	3	19	15.5	
at James Madison	11/20/	*	31	6-12	.50	1-2	.50	4-6	.66	1	3	4	4.7	5	1	0	0	1	17	16.0	
vs UT Martin	11/21/	*	32	5-13	.38	2-5	.40	7-8	.87	3	4	7	5.3	3	1	5	0	1	19	16.8	
LIU	11/25/	*	36	5-15	.33	2-5	.40	4-6	.66	1	4	5	5.2	1	3	3	0	3	16	16.6	
STETSON	11/30/	*	27	7-12	.58	1-1	1.00	0-0	.00	0	6	6	5.3	2	3	2	0	0	15	16.3	
ELON	12/04/	*	37	3-10	.30	1-2	.50	1-4	.25	0	5	5	5.3	3	1	3	1	1	8	15.1	
FGCU	12/06/	*	33	2-9	.22	2-3	.66	4-4	1.00	0	4	4	5.1	4	3	7	2	2	10	14.5	
at North Florida	12/14/	*	35	3-10	.30	1-2	.50	3-5	.60	2	5	7	5.3	4	0	0	0	0	10	14.0	
at Northern Illinois	12/19/	*	46	4-13	.30	0-1	.00	2-4	.50	1	9	10	5.8	4	2	2	0	1	10	13.6	
at Binghamton	12/22/	*	35	5-9	.55	1-2	.50	2-2	1.00	1	9	10	6.2	4	3	1	0	0	13	13.5	
FLORIDA A&M	12/29/	*	31	3-11	.27	0-1	.00	0-0	.00	0	6	6	6.2	1	2	0	0	1	6	12.9	
FLORIDA ATLANTIC	01/03/	*	38	7-13	.53	1-3	.33	0-0	.00	3	12	15	6.8	1	0	1	1	0	15	13.1	
at WKU	01/07/	*	40	10-19	.52	0-1	.00	1-1	1.00	2	4	6	6.8	2	3	0	1	0	21	13.6	
at Marshall	01/09/	*	36	11-21	.52	0-1	.00	3-4	.75	3	2	5	6.7	5	3	2	0	0	25	14.4	
LOUISIANA TECH	01/14/	*	32	8-13	.61	1-2	.50	1-2	.50	1	2	3	6.4	2	2	2	1	0	18	14.6	
SOUTHERN MISS	01/16/	*	34	3-11	.27	0-3	.00	7-7	1.00	2	5	7	6.5	2	1	1	1	3	13	14.5	
at UTSA	01/21/	*	36	4-12	.33	0-0	.00	3-3	1.00	5	7	12	6.8	0	3	2	1	3	11	14.3	
at UTEP	01/23/	*	38	7-16	.43	2-4	.50	1-1	1.00	2	8	10	6.9	3	6	3	0	3	17	14.5	
CHARLOTTE	01/28/	*	37	10-15	.66	2-3	.66	2-3	.66	2	5	7	7.0	2	4	3	0	2	24	15.0	
OLD DOMINION	01/30/	*	37	9-17	.52	0-2	.00	1-2	.50	0	8	8	7.0	3	3	2	2	2	19	15.1	
at UAB	02/04/	*	39	7-14	.50	1-2	.50	1-4	.25	1	6	7	7.0	4	3	3	2	2	16	15.2	
at Middle Tennessee	02/06/	*	29	11-18	.61	2-3	.66	1-2	.50	0	8	8	7.0	2	1	5	1	0	25	15.6	
UTEP	02/11/	*	38	5-14	.35	1-5	.20	1-4	.25	2	4	6	7.0	2	3	5	0	0	12	15.5	
UTSA	02/13/	*	40	8-11	.72	2-2	1.00	0-0	.00	3	4	7	7.0	1	3	4	0	2	18	15.6	
at North Texas	02/18/	*	39	6-17	.35	1-3	.33	0-0	.00	2	8	10	7.1	2	2	2	0	1	13	15.5	
at Rice	02/20/	*	36	9-14	.64	4-6	.66	4-6	.66	1	5	6	7.1	4	0	4	2	0	26	15.9	
at Florida Atlantic	02/27/	*	39	9-20	.45	1-4	.25	2-2	1.00	2	11	13	7.3	0	2	4	1	0	21	16.0	
UAB	03/03/	*	35	5-13	.38	1-3	.33	2-2	1.00	2	4	6	7.2	1	0	7	2	0	13	15.9	
MIDDLE TENNESSEE	03/05/	*	40	3-17	.17	0-3	.00	7-8	.87	0	3	3	7.1	3	6	2	1	0	13	15.8	
Totals			30	1060	190-417	.45	30-77	.39	65-92	.70	44	169	213	7.1	72	65	81	21	31	475	15.8

Games played: 30
Minutes/game: 35.3
Points/game: 15.8
FG Pct: 45.6
3FG Pct: 39.0
FT Pct: 70.7

Rebounds/game: 7.1
Assists/game: 2.2
Turnovers/game: 2.7
Assist/turnover ratio: 0.8
Steals/game: 1.0
Blocks/game: 0.7

2015-2016 FIU Men's Basketball
FIU Individual Game-by-Game (as of Mar 05, 2016)
All games

#34 BROWN BULL, Nate

Opponent	Date	gs	min	Total		3-Pointers		Free throws		Rebounds				pf	a	t/o	blk	stl	pts	avg
				fg-fga	pct	3fg-fga	pct	ft-fta	pct	off	def	tot	avg							
FLORIDA MEMORIAL	11/16/		3	0-0	.00	0-0	.00	0-0	.00	0	1	1	1.0	1	0	0	0	0	0	0.0
at James Madison	11/20/		0	0-0	.00	0-0	.00	0-0	.00	0	0	0	0.5	0	0	0	0	0	0	0.0
vs Oral Roberts	11/22/		1	0-1	.00	0-0	.00	0-0	.00	0	1	1	0.7	1	0	0	0	0	0	0.0
LIU	11/25/		2	0-0	.00	0-0	.00	0-0	.00	0	0	0	0.5	0	0	0	0	0	0	0.0
Totals			0	6	0-1	.00	0-0	.00	0-0	.00	0	2	2	0.5	2	0	0	0	0	0.0

Games played: 4
Minutes/game: 1.5
FG Pct: 0.0

Rebounds/game: 0.5

#TM TEAM

Opponent	Date	gs	min	Total		3-Pointers		Free throws		Rebounds				pf	a	t/o	blk	stl	pts	avg
				fg-fga	pct	3fg-fga	pct	ft-fta	pct	off	def	tot	avg							
TRINITY BAPTIST	11/13/		0	0-0	.00	0-0	.00	0-0	.00	1	2	3	3.0	0	0	0	0	0	0	0.0
FLORIDA MEMORIAL	11/16/		0	0-0	.00	0-0	.00	0-0	.00	1	4	5	4.0	0	0	0	0	0	0	0.0
at James Madison	11/20/		0	0-0	.00	0-0	.00	0-0	.00	1	2	3	3.7	0	0	0	0	0	0	0.0
vs UT Martin	11/21/		0	0-0	.00	0-0	.00	0-0	.00	0	0	0	2.8	0	0	0	0	0	0	0.0
vs Oral Roberts	11/22/		0	0-0	.00	0-0	.00	0-0	.00	1	2	3	2.8	0	0	0	0	0	0	0.0
LIU	11/25/		0	0-0	.00	0-0	.00	0-0	.00	3	5	8	3.7	0	0	0	0	0	0	0.0
STETSON	11/30/		0	0-0	.00	0-0	.00	0-0	.00	2	0	2	3.4	0	0	0	0	0	0	0.0
ELON	12/04/		0	0-0	.00	0-0	.00	0-0	.00	0	5	5	3.6	0	0	0	0	0	0	0.0
FGCU	12/06/		0	0-0	.00	0-0	.00	0-0	.00	1	0	1	3.3	0	0	1	0	0	0	0.0
at North Florida	12/14/		0	0-0	.00	0-0	.00	0-0	.00	2	3	5	3.5	0	0	1	0	0	0	0.0
at Northern Illinois	12/19/		0	0-0	.00	0-0	.00	0-0	.00	3	1	4	3.5	0	0	1	0	0	0	0.0
at Binghamton	12/22/		0	0-0	.00	0-0	.00	0-0	.00	1	1	2	3.4	0	0	0	0	0	0	0.0
FLORIDA A&M	12/29/		0	0-0	.00	0-0	.00	0-0	.00	3	1	4	3.5	0	0	1	0	0	0	0.0
FLORIDA ATLANTIC	01/03/		0	0-0	.00	0-0	.00	0-0	.00	3	2	5	3.6	0	0	2	0	0	0	0.0
at WKU	01/07/		0	0-0	.00	0-0	.00	0-0	.00	2	4	6	3.7	0	0	0	0	0	0	0.0
at Marshall	01/09/		0	0-0	.00	0-0	.00	0-0	.00	3	1	4	3.8	0	0	0	0	0	0	0.0
LOUISIANA TECH	01/14/		0	0-0	.00	0-0	.00	0-0	.00	0	2	2	3.6	0	0	0	0	0	0	0.0
SOUTHERN MISS	01/16/		0	0-0	.00	0-0	.00	0-0	.00	0	2	2	3.6	0	0	0	0	0	0	0.0
at UTSA	01/21/		0	0-0	.00	0-0	.00	0-0	.00	0	1	1	3.4	0	0	1	0	0	0	0.0
at UTEP	01/23/		0	0-0	.00	0-0	.00	0-0	.00	1	1	2	3.4	0	0	2	0	0	0	0.0
CHARLOTTE	01/28/		0	0-0	.00	0-0	.00	0-0	.00	1	1	2	3.3	0	0	0	0	0	0	0.0
OLD DOMINION	01/30/		0	0-0	.00	0-0	.00	0-0	.00	0	3	3	3.3	0	0	1	0	0	0	0.0
at UAB	02/04/		0	0-0	.00	0-0	.00	0-0	.00	2	1	3	3.3	0	0	0	0	0	0	0.0
at Middle Tennessee	02/06/		0	0-0	.00	0-0	.00	0-0	.00	0	1	1	3.2	0	0	2	0	0	0	0.0
UTEP	02/11/		0	0-0	.00	0-0	.00	0-0	.00	0	1	1	3.1	0	0	0	0	0	0	0.0
UTSA	02/13/		0	0-0	.00	0-0	.00	0-0	.00	1	0	1	3.0	0	0	2	0	0	0	0.0
at North Texas	02/18/		0	0-0	.00	0-0	.00	0-0	.00	1	0	1	2.9	0	0	0	0	0	0	0.0
at Rice	02/20/		0	0-0	.00	0-0	.00	0-0	.00	1	3	4	3.0	0	0	0	0	0	0	0.0
at Florida Atlantic	02/27/		0	0-0	.00	0-0	.00	0-0	.00	3	0	3	3.0	0	0	1	0	0	0	0.0
UAB	03/03/		0	0-0	.00	0-0	.00	0-0	.00	1	4	5	3.0	0	0	0	0	0	0	0.0
MIDDLE TENNESSEE	03/05/		0	0-0	.00	0-0	.00	0-0	.00	3	4	7	3.2	0	0	0	0	0	0	0.0
Totals			0	0	0-0	.00	0-0	.00	0-0	.00	41	57	98	3.2	0	0	15	0	0	0.0

Games played: 31

Rebounds/game: 3.2
Turnovers/game: 0.5