



2015-16 @FIUHOOPS GAME NOTES

FIUSports.com



/FIUMensBball



@FIUHoops



fiuathletics

MBB CONTACT: Michael Hogan, Director of Sports Information • Office: (305) 348-1496 • Cell: (813) 469-0616 • Twitter: @mihogan

FIU vs. UTEP

Thursday, Feb. 11, 2016 • 7 p.m. • Lime Court at FIU Arena • Miami, Fla.

2015-16 SCHEDULE

Date	Opponent (TV)	Time/Result
N13	Trinity Baptist (C-USA-DN)	W, 71-39
N16	Florida Memorial (C-USA-DN)	W, 67-51

JMU MEN AGAINST BREAST CANCER CLASSIC HARRISONBURG, VA.

N20	at JMU	L, 64-61
N21	vs. UT Martin	W, 69-62
N22	vs. Oral Roberts	L, 76-70 (ot)

N25	LIU Brooklyn (ASN)	W, 80-72
N30	Stetson (C-USA DN)	L, 81-75

D4	Elon (C-USA DN)	L, 77-71
D6	Florida Gulf Coast (ASN)	L, 84-76 (ot)
D14	at North Florida (ESPN3)	L, 94-72
D19	at Northern Illinois	L, 78-75 (2ot)
D22	at Binghamton	W, 66-49
D29	Florida A&M	W, 64-45

J3	Florida Atlantic* (FSN)	W, 76-59
J7	at WKU* (FCS)	W, 75-72
J9	at Marshall* (C-USA DN)	L, 99-81
J14	Louisiana Tech* (C-USA DN)	W, 88-74
J16	Southern Miss* (C-USA DN)	L, 66-60
J21	at UTSA* (C-USA DN)	W, 72-56
J23	at UTEP* (C-USA DN)	W, 79-69
J28	Charlotte* (ASN)	L, 72-69
J30	Old Dominion* (C-USA DN)	L, 64-60

F4	at UAB* (ASN)	L, 74-69
F6	at Middle Tennessee* (C-USA DN)	L, 67-66
F11	UTEP* (C-USA DN)	7 p.m.
F13	UTSA* (C-USA DN)	7 p.m.
F18	at North Texas* (C-USA DN)	8 p.m.
F20	at Rice* (ASN)	2 p.m.
F27	at Florida Atlantic* (ASN)	2 p.m.

M3	UAB* (C-USA DN)	7 p.m.
M5	Middle Tennessee* (ASN)	6 p.m.

CONFERENCE USA TOURNAMENT BIRMINGHAM, ALA.

M8	C-USA First Round	TBD
M9	C-USA Second Round	TBD
M10	C-USA Quarterfinals	TBD
M11	C-USA Semifinals	TBD
M12	C-USA Championship	TBD

* Conference USA Game

\$ Conference USA Tournament, Birmingham, Ala.

C-USA DN - Conference USA Digital Network;

ASN - American Sports Network; FSN - Fox Sports Net;

FCS - Fox College Sports

GAME NO. 25

FIU

PANTHERS



Record 11-13, 5-6 C-USA

Last Game L, 67-66 at Middle Tennessee
February 6, 2016

Head Coach Anthony Evans

Alma Mater St. Thomas Aquinas, 1994

Career Record 141-140/ninth season

Record at FIU 42-46/third season

Top Players

Adrian Diaz (15.6 ppg, 7.7 rpg, 3.3 bpg)

Donte McGill (15.6 ppg, 4.7 rpg)

UTEP

MINERS



Record 13-11, 5-6 C-USA

Last Game W, 93-89 (ot) vs. WKU
February 6, 2016

Head Coach Tim Floyd

Alma Mater Louisiana Tech, 1977

Career Record 444-254/22nd season

Record at school 116-74/sixth season

Top Players

Lee Moore (14.3 ppg, 5.5 rpg)

Earvin Morris (13.3 ppg, 2.5 rpg)

GAMEDAY INFORMATION

TV/Video PantherVision

Pete Pelegrin (Play-by-play)

Radio/Audio FIU Sports Radio Network

Pete Pelegrin (Play-by-play)

Live Stats FIUSports.com

Series UTEP leads series, 5-1

Twitter @FIUHoops

Tickets 305-FIU-GAME (348-4263)

Single game tickets are \$10 in advance
and \$12 on game day.

QUICK HITS

■ FIU returns home, for two-straight games, looking to end its four-game losing streak against UTEP on Feb. 11 ... The Panthers will close out its short two-game home stretch on Saturday, Feb. 13 against UTSA ... Both games will tipoff at 7 p.m. on Lime Court at FIU Arena.

■ The Panthers look to end their four-game losing streak, their longest skid since dropping five straight from Nov. 30 through Dec. 19 ... Despite its losing streak, FIU is 7-6 in its last 13 games.

■ The Panthers are coming off a tough 67-66 loss at Middle Tennessee on Saturday night ... Daviyon Draper tied his career-high, and scored a game-high 25 points, while Donte

McGill chipped in with 15 points and a career-high tying, and game-high, nine rebounds.

■ FIU is looking for its eighth win in its last 14 games, after starting the season 4-6 ... The Panthers are 11-13 on the year and 5-6 in Conference USA.

■ McGill, Adrian Diaz and Draper are all tied for the team lead in scoring, netting 15.6 points-per-game ... Draper is averaging 21.0 points-per-game in his last four ... Draper paces the team in conference games averaging 18.5 points-per-game ... Diaz and Draper are averaging 7.7 and 7.0 rebounds-per-game, respectively.

FIU PROBABLE STARTERS



G • 2 • Jr.	G • 4 • Fr.	G • 1 • Jr.	F • 20 • Sr.	F • 32 • Sr.
DONTE MCGILL	KIMAR WILLIAMS	JASON BOSWELL	ADRIAN DIAZ	DAVIYON DRAPER
Points/Gm 15.6	Points/Gm 4.3	Points/Gm 5.5	Points/Gm 15.6	Points/Gm 15.6
Rebounds/Gm 4.7	Rebounds/Gm 2.8	Rebounds/Gm 2.5	Rebounds/Gm 7.7	Rebounds/Gm 7.0
Assists/Gm 1.2	Assists/Gm 2.6	Assists/Gm 1.9	Assists/Gm 0.9	Assists/Gm 2.1
Steals/Gm 0.8	Steals/Gm 0.9	Steals/Gm 0.5	Blocks/Gm 3.3	Steals/Gm 1.2

FIUSports.com | @FIUHoops

THE FIU PANTHERS

QUICK FACTS

The University

Name of School	FIU
City/Zip Code	Miami, Fla. 33199
Founded/Opened	1965/1972
Enrollment	54,000
Nickname	Panthers
Arena	Lime Court at FIU Arena
Capacity	5,000
Affiliation	NCAA Division I
Conference	Conference USA
President	Dr. Mark B. Rosenberg
Faculty Representative	Dr. Pete E.C. Markowitz
Exec. Dir. of Sports & Entertainment	Pete Garcia
Senior Woman Administrator	Julie Berg
Ticket Office Phone	305-FIU-GAME (348-4263)

Basketball History

First Year	1981-82
All-Time Record*	386-587/.397 (35 years)
Actual On-Court Record	402-570.413
All-Time C-USA Record	20-25/.444 (third season)
All-Time Sun Belt Record**	71-160/.307 ('98-'99 - '12-'13)
Actual On-Court Sun Belt	80-160/.333
All-Time TAAC Record	58-48/.547 ('91-'92 - '97-'98)
All-Time Post-Season	18-21 (.420)***
C-USA Tournament	1-1
Sun Belt Tournament	9-14 (.614)***
TAAC Tournament	8-5
TAAC Champions	1995
NCAA Tournament	0-1
Years in NCAA Tourn./Last	1/1995
Last NCAA opponent	UCLA
Result	Lost, 92-56, NCAA First Round
Post-Season NIT	N/A
All-Time Division I Record	325-497/.395 (292-497/.370)*
All-Time Division II Record	84-77/.522 ('81-'82 - '86-'87)

* Vacated 32 wins from 2002-03 to 2005-06 due to NCAA sanctions.

** Vacated nine conference wins from 2003-04 to 2005-06 due to NCAA sanctions.

*** Vacated three conference tourney wins due to NCAA sanctions.

Coaching Staff

Head Coach	Anthony Evans
Alma Mater, Year	St. Thomas Aquinas '94
Record at FIU (Years)	42-46 (third season)
Career Record	141-140 (ninth seasons)
C-USA Record	20-25 (third season)
Assistant Coaches	Mike Gillian Chris Capko Spencer Wright
Director of Basketball Operations	Jarrett Lockhart
Assist. Dir. of Basketball Ops.	Mike Oliva
Assist Strength & Conditioning	Thomas Carroll
Certified Athletic Trainer	Ben McGrath

Athletic Media Relations

Men's Basketball SID	Michael Hogan
Office Phone	(305) 348-1496
Cell Phone	(813) 469-0616
E-mail	mihogan@fiu.edu
SID Fax	(305) 348-2963
Press Row Phone	(305) 348-3702
Web Site	FIUSports.com
Mailing Address	FIU-Modesto A. Maidique Campus 11200 SW 8 St. Lime Court FIU Arena, Room 211 Miami, Fla. 33199

HEAD COACH ANTHONY EVANS



- **Head Coach • St. Thomas Aquinas (N.Y.) (1994)**
- **141-140 (.502) Overall (Ninth Season) • 42-46 (.477) at FIU (Third Season)**
- **Family • Wife, Kisha; Son, Anthony**
- **Date of Birth • March 25, 1970 in Brooklyn, N.Y.**

■ Named the eighth head basketball coach at FIU on April 16, 2013.

■ Picked up his first win as the head coach at FIU with a 66-58 victory over Kennesaw State on Nov. 10, 2013. The win also marked the 100th-career victory for Evans.

■ In his first season at the helm, led FIU to a 15-win season. FIU picked up a big 72-61 victory over cross-state rival and 2012 Sweet Sixteen squad Florida Gulf Coast on Dec. 7 at FIU Arena. FIU earned seven Conference USA wins in its inaugural season in the league, including two victories over rival Florida Atlantic.

■ During the 2014-15 campaign, Evans saw two of his players earn All-Conference USA honors. Dennis Mavin earned second team honors while Adrian Diaz was named to the All-C-USA Defensive Team. Diaz finished the year as the league leader in blocked shots per game (3.0 bpg), and was sixth in NCAA Division I in total blocked shots (99) and seventh in blocked shots per game.

■ Coached Tymell Murphy to a Second-Team All-C-USA honor for his play during the 2013-14 season. Murphy finished the year averaging 16.6 points-per-game (No. 4 in the conference) on 58.6 percent shooting from the floor (No. 4 in the conference; No. 18 nationally).

■ During his time with the Spartans, Evans amassed a 99-94 record, including back-to-back, 20-win seasons (26-10 in 2011-12 & 21-12 in 2012-13).

■ During the 2012-13 season, led Norfolk State to an undefeated Mid-Eastern Athletic Conference regular season mark (16-0) en route to being named the MEAC Coach of the Year and the team's second-straight post-season berth with an automatic bid to the 2013 National Invitation Tournament (NIT).

■ Was finalist for the Ben Jobe Award for the 2012-13 campaign, presented to the top minority coach in Division I basketball. He was also named a finalist for the Hugh Durham Award, presented to the top mid-major coach in Division I, and the Jim Phelan Award, presented to the top Division I coach.

■ In 2011-12, took the Spartans to new heights with the program's first-ever Mid-Eastern Athletic Conference (MEAC) title and perhaps the biggest upset in NCAA Tournament history. In the 2012 NCAA Tournament, the Evans-led Spartans knocked off the No. 2 seed Missouri Tigers, 86-84, becoming the fifth No. 15 seed (at the time) to defeat a No. 2 seed.



Click to view Anthony Evans' complete bio at FIUSports.com

Anthony Evans Career Coaching Record

Year	School	Over.	Conf.	Postseason
2007-08	Norfolk State (MEAC)	16-15	11-5	
2008-09	Norfolk State (MEAC)	13-18	9-7	
2009-10	Norfolk State (MEAC)	11-19	9-7	
2010-11	Norfolk State (MEAC)	12-20	8-8	
2011-12	Norfolk State (MEAC)	26-10	13-3	NCAA 2nd Rd.
2012-13	Norfolk State (MEAC)	21-12	16-0	NIT 1st Rd.
2013-14	FIU (C-USA)	15-16	7-9	
2014-15	FIU (C-USA)	16-17	8-10	
2015-16	FIU (C-USA)	11-13	5-6	
Totals		141-140	86-54	



THE PANTHERS AT A GLANCE

No.	Name	Ppg.	Rpg.	App.	Noteable
1	Jason Boswell	5.5	2.5	1.9	Had a career-high 14 pts. vs. ORU on 57.1 FG%; 13 pts. vs. FGCU; 11 pts. LA Tech
2	Donte McGill	15.6	4.7	1.2	Career-high 29 pts. vs. LA Tech; 25 pts.; 8 rbs. vs. Elon; 8, 20-pt. games
4	Kimarr Williams	4.3	2.8	2.6	Career-high 13 pts., 9 rbs., 7 asts. at Northern Illinois; 11 pts. vs. Oral Roberts
5	Elmo Stephen	7.4	2.8	0.3	Career-high 18 pts. vs. FAMU; 15 pts., 3 rbs. at NIU; 9 pts., 8 rbs. at Marshall
10	Hassan Hussein	4.5	2.5	0.5	Had 6 pts. on 3-3 from the field; Grabbed 4 rbs. in 14 minutes played vs. TBC
11	Ray Rodriguez	3.7	1.4	1.2	Season-high 10 pts. vs. UT Martin; Started in 4 games this season
12	Eric Nottage	4.6	3.4	2.6	Career-high 15 pts. vs. LIU; 14 pts. at WKU; Started in 9 games this year
20	Adrian Diaz	15.6	7.7	0.9	23 pts., 15 rbs., 3 blks., 2 asts, 2 stls. vs. FAU; FIU all-time blocked shot leader (178)
24	Cameron Smith	2.8	3.2	0.3	Career-high 14 pts., 9 rbs. vs. ORU; Career-best 12 rbs. vs. UNF
31	Michael Douglas	1.6	1.4	0.1	Career-high 12 pts., 6 asts. in 23 MP at UAB; 7 rbs. vs. JMU in 14 MP
32	Daviyon Draper	15.6	7.0	2.1	Career-high 25 pts. at Marshall, at MT; 24 pts. vs. Charlotte
34	Nate Brown Bull	0.0	0.5	0.0	1 rbd. in 3 minutes vs. FMU; 17 ppg, 12 rpg, 7.1 bpg at Little Wound H.S.

GAMEDAY INFO

THE MATCHUP

FOR TICKET INFO ...

■ For ticket information on FIU men's basketball games call 305-FIU-GAME (348-4263) ... Single game tickets are \$10 in advance and \$12 on game day.

UP NEXT FOR FIU

■ Following its game with UTEP, FIU will welcome UTSA to Lime Court at FIU Arena on Saturday, Feb. 13 ... Tipoff at 7 p.m.

SCOUTING THE MINERS

■ UTEP comes into Thursday's game with the Panthers with a 13-11 record on the season, and a 5-6 mark in Conference USA games ... The Miners are coming off their second-straight win, a 93-89 overtime victory, over Western Kentucky on Saturday ... Despite the second-straight win, UTEP has lost three of its last five - a stretch which started with a loss to FIU - and six of its last nine games.

■ Lee Moore leads four players averaging double figures in the scoring column, netting 14.3 points-per-game, followed by Earvin Morris' 13.3 points-per-outing ... Dominic Artis and Omega Harris round out the double-digit scorers, netting 11.9 and 11.8 points-per-game, respectively ... Terry Winn is the team's leader in rebounding, grabbing 5.9 rebounds-per-game.

THE SERIES AGAINST UTEP

■ UTEP comes into Thursday's game with FIU holding a commanding 5-1 series lead, dating back to the 1998-99 season ... The Panthers are 0-2 at home, 1-2 in El Paso, and 0-1 in neutral site games with that contest taking place last season in the Conference USA quarterfinals ... The Miners handed FIU a season-ending 83-71 loss.

■ In their last meeting, FIU posted a thrilling 79-69 win at UTEP on Jan. 23 to complete a sweep of the Lone Star state ... FIU led for all but 3:15 of the game, and by as many as 21 points - 64-43 with 10:43 left in the game - before the Miners staged a furious comeback to cut the lead to three, 70-67 with 2:48 left ... Eric Nottage, however, stopped the bleeding and ended a four-plus minute scoring drought, hitting his only field goal of the game, a three-point shot, with 2:22 left in the game to put the Panthers up 73-67 ... Adrian Diaz led three FIU players in double-digits with 20 points ... Daviyon Draper chipped in 17 points and 10 rebounds for his fifth double-double of the season - and second straight - and the sixth of his career ... Donte McGill also added 16 points.

FIU all-time against UTEP:

Dec. 20, 1998	A	L, 73-76
Jan. 2, 2000	H	L, 81-88
Feb. 15, 2014	A	L, 71-84 (C-USA)
Feb. 7, 2015	H	L, 64-67 (C-USA)
March 12, 2015	N	L, 71-83 (C-USA)
Jan. 23, 2015	A	W, 79-69 (C-USA)

2015-16 @ FIUHOOPS ROSTER

No.	Name	P	Ht.	Wt.	Yr.	Hometown/Previous School/High School
1	Jason Boswell	G	6-6	205	Jr.	Bronx, N.Y./Patrick School
2	Donte McGill	G	6-3	185	Jr.	Newark, Del./Vincennes/Mont Clare Academy
4	Kimarr Williams	G	6-1	170	Fr.	Philadelphia, Pa./Constitution
5	Elmo Stephen	F	6-7	200	Jr.	Auburndale, Fla./Tallahassee CC/Auburndale
10	Hassan Hussein	F	6-9	205	So.	Lorton, Va./Mt. Zion Prep
11	Ray Rodriguez	G	6-2	195	Jr.	Miami, Fla./North Florida/Hialeah Gardens
12	Eric Nottage	G	6-2	180	So.	Miami, Fla./Tallahassee CC/Miami Northwestern
20	Adrian Diaz	F	6-11	230	Sr.	Miami, Fla./Kansas State/Hialeah-Miami Lakes
24	Cameron Smith	F	6-7	210	So.	Tallahassee, Fla./Tallahassee CC/Leon
31	Michael Douglas	F	6-5	190	Fr.	Sachse, Texas/Sachse
32	Daviyon Draper	F	6-7	217	Sr.	Los Angeles, Calif./Antelope Valley College/Locke
34	Nate Brown Bull	C	7-1	215	Fr.	Kyle, S.D./Little Wound

Head Coach: Anthony Evans (St. Thomas Aquinas '94) - Third Season

Assistant Coach: Chris Capko (USF '07) - First Season

Assistant Coach: Mike Gillian (North Adams State '89) - Third Season

Assistant Coach: Spencer Wright (Oklahoma Baptist '94) - First Season

Director of Basketball Operations: Jarrett Lockhart (Pitt '00)

Assistant Director Of Basketball Ops: Mike Oliva (FIU '12)

Assistant Strength & Conditioning Coach: Thomas Carroll (Miami '05)

Certified Athletic Trainer: Ben McGrath (Capitol '10, UConn '12)

Pro-Nun-See-A-Shuns

Jason Boswell	BOZ-well
Daviyon Draper	DAY-vee-on
Hassan Hussein	HAH-sahn WHO-sane
Donte McGill	DON-tay
Kimarr Williams	Ka-MAR

TALE OF THE TAPE

The UTEP Series

Series Record	UTEP leads series, 5-1
FIU at home	UTEP leads series, 2-0
FIU at UTEP	UTEP leads series, 2-1
FIU at neutral site	UTEP leads series, 1-0
First meeting	Dec. 20, 1998 (L, 76-73)
Last meeting	Jan. 23, 2016 (W, 79-69)
Last FIU win	Jan. 23, 2016 (79-69)
Last UTEP win	March 12, 2015 (83-71)
Current streak	FIU, one win

Statistical Comparison

FIU		UTEP
11-13	Overall Record	13-11
47.1	Field Goal%	44.9
35.8	3-Pt. Field Goal%	34.1
66.5	Free Throw%	66.7
39.6	Oppt. Field Goal%	41.1
31.0	Oppt. 3-Pt. Field Goal%	33.4
67.4	Oppt. Free Throw%	68.2
37.8	Rebounding Avg.	37.5
+2.0	Rebounding Margin	-2.8
12.7	Assists/Gm.	15.5
12.5	Turnovers/Gm.	12.8
5.1	Blocks/Gm.	3.6
5.3	Steals/Gm.	6.0
71.4	Points/Gm.	76.2
68.5	Points Allowed/Gm.	73.4

FIU Career Stats vs. UTEP

No.	Name	G	Ppg	Rpg	App
1	Jason Boswell	4	2.7	0.5	0.5
2	Donte McGill	1	16.0	3.0	4.0
4	Kimarr Williams	1	5.0	3.0	3.0
5	Elmo Stephen	1	6.0	2.0	0.0
10	Hassan Hussein	2	3.5	1.0	0.0
11	Ray Rodriguez	3	5.3	2.3	0.7
12	Eric Nottage	1	3.0	7.0	5.0
20	Adrian Diaz	3	15.0	6.3	2.3
24	Cameron Smith	1	0.0	1.0	0.0
31	Michael Douglas	1	0.0	0.0	0.0
32	Daviyon Draper	3	15.3	7.0	3.0
34	Nate Brown Bull	0	0.0	0.0	0.0

Panthers' Career Starts

No.	Name	11-12	12-13	13-14	14-15	15-16	Tot	GP
1	Boswell	-	-	11	3	24	38	84
2	McGill	-	-	-	-	20	20	23
4	Williams	-	-	-	-	15	15	24
5	Stephen	-	-	-	-	-	-	15
10	Hussein	-	-	-	1	-	1	12
11	Rodriguez	-	0	-	7	4	11	83*
12	Nottage	-	-	-	-	9	9	24
20	Diaz	0	0	-	33	24	58	106*
24	Smith	-	-	-	-	1	1	20
31	Douglas	-	-	-	-	-	-	18
32	Draper	-	-	-	22	23	45	54
34	Brown Bull	-	-	-	-	-	-	4

* Includes games played at a previous Division I school

FIU Streaks/Records

2015-16 Overall Record	11-13
FIU at home	6-6
FIU on the Road	4-6
Neutral Site	1-1
Won/Loss Streak	Lost four games
2014-15 Overall Record	16-17
2014-15 after 24 games	12-12
2014-15 after 25 games	12-13
2014-15 after 26 games	13-13

@ FIUHOOPS WEEKLY MEDIA PLANNER

MON. 8	TUE. 9	WED. 10	THURS. 11	FRI. 12	SAT. 13	SUN. 14
Practice, 4:30 p.m.	Practice, 4:30 p.m.	Practice, 4:30 p.m.	vs. UTEP 7 p.m.	Practice, 4:30 p.m.	vs. UTSA 7 p.m.	Off
MON. 15	TUE. 16	WED. 17	THURS. 18	FRI. 19	SAT. 20	SUN. 21
Practice, 4:30 p.m.	Practice, 4:30 p.m.	Travel to Dallas Practice, TBA	at North Texas 8 p.m. (ET)	Travel to Houston; Practice, TBA	at Rice 2 p.m. (ET)	Off

TEAM NOTABLES

FIU WHEN ...

Leading at halftime	10-6
Trailing at halftime	0-7
Tied at halftime	1-0
Overtime	0-0
FIU shoots 50% or better from field	6-3
FIU shoots 40-49% from field	5-8
FIU shoots under 40% from field	0-2
Opp. shoots 50% or better from field	0-2
Opp. shoots 40-49% from field	4-9
Opp. shoots under 40% from field	7-2
FIU outrebounds opponent	6-6
Opp. outrebounds FIU	5-5
Tied in rebounds	0-2
FIU records 10 or more steals	0-0
FIU records 15 or more assists	5-2
FIU commits less than 15 turnovers	7-8
FIU commits 15 or more turnovers	4-4
FIU commits less turnovers than opp.	4-4
FIU commits more turnovers than opp.	6-9
FIU shoots 70% or better from the line	4-6
FIU shoots under 70% from the line	7-7
FIU scores 59 points or less	0-0
FIU scores between 60-69 points	4-6
FIU scores between 70-79 points	5-4
FIU scores between 80-89 points	2-1
FIU scores between 90-99 points	0-0
FIU scores more than 100 points	0-0
Two or less Panthers score in double figures	0-3
Three Panthers score in double figures	9-3
Four or more Panthers score in double figures	2-7
FIU plays at Lime Court at FIU Arena	6-6
FIU plays on the road	4-6
FIU plays at a neutral site	1-1
Playing in November	4-3
Playing in December	2-4
Playing in January	5-6
Playing in February	0-0
Playing in March	0-0
Playing on Saturday	2-5
Playing on Sunday	1-2
Playing on Monday	1-2
Playing on Tuesday	2-0
Playing on Wednesday	1-0
Playing on Thursday	3-2
Playing on Friday	1-2
Playing during the afternoon	1-4
Playing during the evening	10-9
On television	3-3
In-season tournament/classic games	1-2
Postseason tournament games	0-0
Games decided by three points or less	1-4
Games decided by four to 10 points	3-7
Games decided by 11-20 points	6-1
Games decided by more than 20 points	1-1
Wearing white uniforms	5-5
Wearing blue uniforms	2-6
Wearing gold uniforms	4-2

SCORING MARGINS

Points: Margin of victory

1	2	3	4	5	6	7	8	9	10+
0	0	1	0	0	0	1	1	0	8

Points: Margin of defeat

1	2	3	4	5	6	7	8	9	10+
1	0	3	1	1	4	0	1	0	2

SCOUTING THE ROADRUNNERS

■ UTSA comes into this week's games with a 4-20 record, and a 2-9 ledger in Conference USA games ... The Roadrunners have dropped its last six-straight - which started with a loss to FIU - and eight of their last nine.

■ Christian Wilson is leading UTSA in scoring, averaging 18.1 points-per-game, while Ryan Bowie and J.R. Harris round out the double-figure scorers, netting 17.5 and 12.0 points-per-game, respectively ... Bowie also leads the Roadrunners on the glass, grabbing 7.1 rebounds-per-game.

THE SERIES AGAINST UTSA

■ FIU and UTSA have met just five times all-time, with Panthers leading the all-time series, 3-2 ... The Panthers are 0-2 in the all-time series at home, however won both of their games in San Antonio ... FIU is 1-0 in neutral site games.

■ FIU defeated UTSA, 72-56, in its last meeting with the Roadrunners on Jan. 21 in San Antonio ... Donte McGill led three players in double figures with a game-high 23 points, while Adrian Diaz and Daviyon Draper added 12 and 11 points, respectively ... Draper also grabbed a game-high 12 rebounds for his fourth double-double of the season, and the fifth of his career ... All 10 of the Panthers' players found the scoring column.

■ FIU handed the Roadrunners a heartbreaking loss to end UTSA's season, defeating the Roadrunners, 57-54, in the first round of the Conference USA Tournament in Birmingham on March 1, 2015 ... The Panthers' Dennis Mavin hit the game-winner on a half court buzzer beater.

FIU all-time against UTSA:

Nov. 17, 2001	H	L, 65-71
Feb. 13, 2014	A	W, 80-72 (C-USA)
Feb. 5, 2015	H	L, 63-74 (C-USA)
March 11, 2015	N	W, 57-54 (C-USA)
Jan. 21, 2016	A	W, 72-56 (C-USA)

LAST TIME OUT FOR THE PANTHERS

■ FIU is coming off a tough 67-66 loss at Middle Tennessee on Saturday night ... The setback marked the Panthers' fourth-straight loss.

■ Daviyon Draper scored a career-high tying - and game-high - 25 points in the loss, while Donte McGill added 15 points and a game-high nine rebounds ... McGill's double figures snapped his two-game double-digit scoring drought, his longest stretch since scoring eight and nine points, respectively in the first two games of the season.

■ The Panthers shot 51.0 percent (26-of-51) from the field and outrebounded the Blue Raiders, 38-29. FIU, however, committed 14 turnovers which led to 16 Middle Tennessee points off turnovers.

DEFENDERS OF THE ARC

■ The Panthers have been pretty stingy in allowing their opponents to get open looks at the basket from behind the three-point arc ... In its 24 games this season, FIU's opposition has hit better than 35 percent just eight times.

■ FIU has also held its opposition to less than 19.2 percent from behind the three-point arc in seven of its 24 games, against Northern Illinois (3-of-16, 18.8 percent), Binghamton on Dec. 22 (4-of-28, 14.3 percent), Florida A&M on Dec. 29 (3-of-21, 14.3 percent) and UTSA on Jan. 21 (3-of-20, 15.0 percent).

■ In addition, the Panthers' foes are averaging 7.2 made three-point shots-per-game on 23.4 attempts-per-outing.

2015-16 FIU opponents' three-point FG percentages of 35 percent or less:

vs. LIU Brooklyn (Nov. 25)	3-of-23 (13.0 percent)
at Binghamton (Dec. 22)	4-of-28 (14.3 percent)
vs. Florida A&M (Dec. 29)	3-of-21 (14.3 percent)
at UTSA (Jan. 21)	3-of-20 (15.0 percent)
vs. Oral Roberts (Nov. 22)	2-of-13 (15.4 percent)
at Northern Illinois (Dec. 19)	3-of-16 (18.8 percent)
vs. Florida Memorial (Nov. 16)	5-of-26 (19.2 percent)
vs. Louisiana Tech (Jan. 14)	6-of-24 (25.0 percent)
vs. Trinity Baptist (Nov. 13)	7-of-23 (30.4 percent)
at James Madison (Nov. 20)	8-of-26 (30.8 percent)
vs. Old Dominion (Jan. 30)	6-of-18 (33.3 percent)
at UTEP (Jan. 23)	8-of-24 (33.3 percent)
vs. Southern Miss (Jan. 16)	6-of-18 (33.3 percent)
vs. Elon (Dec. 4)	12-of-36 (33.3 percent)
vs. UT Martin (Nov. 21)	9-of-26 (34.6 percent)

IN THE ZONE

■ The Panthers have been in the zone from the field this season, shooting 50 percent or better nine times - including in eight of their last 18 games ... FIU has also shot better than 45 percent 15 times during the season.

■ FIU is shooting 48.4 percent (132-of-273) in its last five games.

2015-16 FIU games of 50 percent FG shooting or better:

vs. Louisiana Tech (Jan. 14)	33-of-58 (56.9 percent)
at UTEP (Jan. 23)	31-of-58 (53.4 percent)
at Binghamton (Dec. 22)	27-of-52 (51.9 percent)
vs. Trinity Baptist (Nov. 13)	27-of-53 (50.9 percent)
vs. Elon (Dec. 4)	29-of-57 (50.9 percent)
vs. Stetson (Nov. 30)	34-of-67 (50.7 percent)
vs. Florida Atlantic (Jan. 3)	26-of-52 (50.0 percent)
at Western Kentucky (Jan. 7)	26-of-52 (50.0 percent)
at Middle Tennessee (Feb. 6)	26-of-51 (51.0 percent)

FIU HAS BEEN TREY-MENDOUS

■ The Panthers have been pretty impressive so far this season from behind the three-point arc, shooting 35.8 percent (138-of-385) from long-range, which is fifth in C-USA

@FIUHOOPS STARTING LINEUPS (W-L)

Forward	Forward	Forward/Guard	Guard	Guard	W-L
Diaz	Draper	Boswell / Guard	Rodriguez	Nottage	2-1
Diaz	Draper	Boswell / Guard	McGill	Nottage	2-3
Diaz	Smith	Boswell / Guard	Rodriguez	Nottage	0-1
Diaz	Draper	Boswell / Guard	McGill	Williams	7-8

TEAM NOTABLES

(through games of Feb. 6) ... FIU has hit eight or more three-point shots eight times this season, including a season-high 10 treys against Louisiana Tech on Jan. 14.

■ The Panthers have hit less than five treys just seven times this year, with those coming in the season opener against Trinity Baptist (3) on Nov. 13, against North Florida (4) on Dec. 14, at Binghamton (3) on Dec. 22, at Marshall (4) on Jan. 9 versus Southern Miss (3) on Jan. 16 against Old Dominion (1) on Jan. 30 and at Middle Tennessee (4) on Feb. 6.

THE BLOCK PARTY RETURNS

■ The Panthers are currently second in Conference USA (through games of Feb. 6) in blocked shots-per-game averaging 5.1 rejections-per-contest.

■ FIU has rejected six-or-more shots in a game 10 times this season, including a season-high 11 against Charlotte on Jan. 28 ... The Panthers' previous season-high was 10 blocked shots against Florida Gulf Coast on Dec. 6 ... FIU has blocked eight shots, twice this season, against Stetson on Nov. 30 and on Feb. 4 at UAB.

■ The Panthers have also blocked seven shots, four times, against Trinity Baptist (Nov. 13), Oral Roberts (Nov. 22), LIU Brooklyn (Nov. 25) and Florida A&M (Dec. 29).

■ During the 2014-15 season FIU continued its defensive dominance in the paint recording a school single-season record 190 blocked shots, surpassing the old mark of 138 rejected during the 1999-2000 campaign.

■ The Panthers finished third in C-USA, last year, averaging 4.55 blocks-per-contest, and were 49th in Division I in blocked shots-per-game and 54th in total blocks (150).

■ FIU set a single-game record for blocked shots with 14 vs. UAB on March 7, 2015 ... The Panthers tied the previous mark of 10 earlier in the year against UTSA on Feb. 5, 2015.

INCREASED PRESENCE ON THE BOARDS

■ In 10 of its last 15 games, FIU has either outrebounded or tied its opponent on the glass, after only outrebounding - or tying - the opposition three times in the first nine games.

■ FIU recorded a positive double-digit rebounding margin in four of its last 14 games, including a season-high +21 (46-25) versus Florida Atlantic on Jan. 3 ... In the first nine games of the year, FIU had no better than a +5 rebounding margin (vs. Florida Memorial, Nov. 16, 44-39).

■ FIU has recorded double-digit offensive rebounds in six of the last 15 games, after accomplishing the feat just four times in the first nine games of the year ... The Panthers pulled down a season-high 19 offensive rebounds at North Florida on Dec. 14, 2015.

C-USA STANDINGS

(standings through Feb. 6, 2015)

	C-USA	Pct.	Over.	Pct.
UAB	10-1	.909	20-4	.833
Middle Tennessee	9-2	.818	17-6	.739
Marshall	8-3	.727	12-12	.500
Louisiana Tech	6-4	.600	17-6	.739
Old Dominion	6-4	.600	13-10	.565
UTEP	5-6	.455	13-11	.542
FIU	5-6	.455	11-13	.458
North Texas	4-6	.400	9-14	.391
Charlotte	4-6	.400	8-15	.348
Southern Miss	4-6	.400	7-14	.333
Western Kentucky	4-7	.364	12-12	.500
Florida Atlantic	4-7	.364	6-18	.250
Rice	3-7	.300	8-15	.348
UTSA	2-9	.182	4-20	.167

PRESEASON POLL

1. UAB (11)	8. North Texas
2. Old Dominion (3)	9. Marshall
3. Middle Tennessee	10. FIU
4. UTEP	11. Charlotte
5. Louisiana Tech	12. Florida Atlantic
6. WKU	13. UTSA
7. Rice	14. Southern Miss

C-USA SCHEDULE

February 11

Rice at Charlotte	7 p.m.
UTEP at FIU	7 p.m.
UTSA at Florida Atlantic	7 p.m.
North Texas at Old Dominion (ASN)	7 p.m.
UAB at Southern Miss	7 p.m.
Middle Tennessee at Louisiana Tech (ASN)	9 p.m.

February 13

Rice at Old Dominion (ASN)	2 p.m.
UAB at Louisiana Tech (FSN)	2 p.m.
North Texas at Charlotte (ASN)	4 p.m.
UTEP at Florida Atlantic (ASN)	6 p.m.
UTSA at FIU	7 p.m.
Marshall at WKU (FCS)	8 p.m.
Middle Tennessee at Southern Miss	8 p.m.

February 18

Charlotte at Marshall (ASN)	7 p.m.
FIU at North Texas	8 p.m.
Florida Atlantic at Rice	8 p.m.
Old Dominion at WKU (FCS)	8 p.m.
Louisiana Tech at UTSA (ASN)	8 p.m.
Southern Miss at UTEP	9:05 p.m.

February 20

FIU at Rice (ASN)	2 p.m.
Charlotte at WKU (FCS)	3 p.m.
Florida Atlantic at North Texas	8 p.m.
Louisiana Tech at UTEP (CBS SN)	6 p.m.
Old Dominion at Marshall	7 p.m.
Southern Miss at UTSA (ASN)	4 p.m.

February 21

UAB at Middle Tennessee (CBS SN)	6 p.m.
----------------------------------	--------

All times are Eastern

THE LAST TIME FIU ...

Beat a Top 25 Team	Never
Beat a Top 10 Team	Never
Beat a Top 5 Team	Never
Beat a C-USA Team by +20	3/02/14 vs Tulane (73-47)
Won in overtime	2/12/15 at Southern Miss (73-71)
Lost in overtime	12/19/15 at Northern Illinois (75-78, 2ot)
Played Double overtime	12/19/15 at Northern Illinois (75-78, 2ot)
Came from +10 down to win	1/7/16 at WKU (75-72, -11)
Won non-conf road/neut game	12/22/15 at Binghamton (66-49)
Won C-USA road game	1/23/16 at UTEP (79-69)
Lost at home	1/30/16 vs. Old Dominion (64-60)
Lost non-conf home	12/6/15 vs. FGCU (76-84)
Scored 100+	1/30/05 vs ULAR (118-114) (5ot)
Allowed 100+	1/30/05 vs ULAR (118-114) (5ot)
Scored 90+	11/12/13 at Warren Wilson (93-56)
Allowed 90+	12/14/15 at North Florida (72-94)
Scored 80+	1/14/16 vs. LA Tech (88-74)
Scored 80+ in C-USA	1/14/16 vs. LA Tech (88-74)
Scored under 50	2/14/15 at LA Tech (42-75)
Scored under 40	1/16/14 vs ODU (36-52)
Scored 60+ in a half	Never
Scored 50+ in a half	1/14/16 vs. LA Tech (52)
Bench scored 50+ points	Never
OPP scored 45 or less	12/29/15 vs. FAMU (65-45)
Consecutive OPP below 45	Never
OPP scored 40 or less	11/13/15 vs. Trinity Baptist (39)
Consecutive OPP below 40	Never
OPP scored 10 or less in a half	Never
OPP shot below 30%	11/13/15 vs. Florida Memorial (26.2%) (17-65)
Shot 60%+ FG	11/29/12 vs Arkansas State (60.4%)(32-53)
Shot 60%+ FG in C-USA	Never
Shot 50%+ FG in C-USA	2/6/16 at MT (51.0%) (26-51)
OPP shot 60%+	12/28/13 at Georgetown (60.7%) (34-56)
Shot 70%+ in a half	1/14/16 vs. LA Tech (71.4%) (20-28)

Shot under 30%	2/14/15 at Louisiana Tech (27.8%)
Shot 60%+ from 3PT	1/31/15 at Charlotte (61.9%) (13-21)
Shot 50%+ from 3PT	1/14/16 vs. LA Tech (50.0%) (10-20)
Shot 95%+ from FT	Never
Shot 85%+ from FT	1/7/16 at WKU (94.4%) (17-18)
Shot 50% or less from FT	12/29/15 vs. FAMU (33.3%)
50+ rebounds	Never
45+ rebounds	1/3/16 vs. Florida Atlantic (46)
20+ offensive rebounds	Never
20 or less rebounds	Never
OPP less than 20 rebounds	Never
15+ steals	Never
10+ steals	2/14/2015 at LA Tech (12)
30+ assists	Never
20+ assists	1/23/16 at UTEP (21)
5 or less turnovers	11/13/15 vs. Trinity Baptist (5)
20+ turnovers	2/14/15 at LA Tech (28)
OPP 25+ turnovers	2/2/13 vs ULM (25)
Player 40+ points	Never
Player 35+ points	2/25/12 vs. South Alabama (DeJuan Wright, 35)
Player 30+ points	2/20/14 vs North Texas (Tymell Murphy, 31)
3 players 20+ points	Never
2 players 20+ points	1/3/16 vs Florida Atlantic (Adrian Diaz, 23; Donte McGill 22)
6+ players 10+ points	01/12/13 at UALR
5+ players 10+ points	02/13/14 at UTSA (5)
10 players 10+ minutes	11/29/12 vs Arkansas State
Player 20+ rebounds	Never
Player 15+ rebounds	11/14/11 at George Mason (Dom. Ferguson)
Player 10+ assists	Never
Player 5+ steals	03/06/14 at FAU (Tymell Murphy) (5)
Player 5+ blocks	3/7/15 vs UAB (Adrian Diaz) (13)
Player Triple-Double	3/7/15 vs UAB (Adrian Diaz) (14 pts., 12, rbs, 13, blks.)

TEAM NOTES

FIU ALL-TIME IN OT

■ Overall Record: 24-35 (.407)

■ Home: 11-14 (FIU Arena: 9-12)

■ Away: 9-16, Neutral: 4-4

Date	W/L	Opponent
Nov. 20, 1981	L	at Augusta 67, FIU 66 (2 OT)
Jan. 18, 1982	W	FIU 81, at Florida Memorial 77
Feb. 18, 1982	W	at FIU 81, Florida Tech 73
Jan. 15, 1983	L	at Florida Memorial 114, FIU 107
Dec. 18, 1984	L	Fla. Southern 87, at FIU 84 (2 OT)
Dec. 23, 1985	L	Cheyney 54, at FIU 53
Jan. 21, 1986	W	at FIU 79, St. Thomas 78
Dec. 18, 1986	W	at FIU 94, Dartmouth 89
Jan. 16, 1987	W	at FIU 95, UMES 93 (2 OT)
Jan. 9, 1989	L	Arkansas State 88, at FIU 77
Feb. 7, 1989	W	FIU 105, at UCF 103 (2 OT)
Feb. 25, 1989	L	at Nicholls State 91, FIU 81
Dec. 30, 1991	L	at Louisiana 104, FIU 93 (2 OT)
Jan. 23, 1992	L	at SE Louisiana 81, FIU 79
Feb. 8, 1992	W	FIU 68, at Stetson 65
Jan. 14, 1993	W	FIU 69, at Georgia State 68
Feb. 20, 1993	L	at Centenary 84, FIU 81
March 3, 1994	L	Centenary 69, FIU 67
Dec. 10, 1994	L	VCU 76, at FIU 67
Jan. 21, 1995	L	Mercer 86, at FIU 76
March 3, 1995	W	FIU 65, SE La. 64
Feb. 5, 1996	W	at FIU 90, Jacksonville State 88
Feb. 29, 1996	W	FIU 58, Samford 55
Dec. 17, 1998	L	at Illinois-Chicago 78, FIU 70
Feb. 6, 1999	W	at FIU 73, Louisiana Tech 65
Nov. 20, 1999	L	Northern Illinois 98, at FIU 92
Dec. 18, 1999	L	St. Bonaventure 78, FIU 70
Dec. 23, 1999	L	Brigham Young 83, at FIU 75
Dec. 30, 2000	L	at North Texas 70, FIU 68
Jan. 16, 2001	L	at Arkansas State 57, FIU 56
Jan. 10, 2002	W	FIU 79, at North Texas 78
Nov. 26, 2002	W	FIU 68, at Princeton 65
Dec. 28, 2002	L	Duquesne 71, at FIU 68
Jan. 5, 2003	L	North Texas 94, at FIU 91
March 21, 2004	W	at FIU 63, New Orleans 58
Dec. 28, 2004	W	at FIU 74, Ohio 73
Jan. 11, 2005	L	at La Salle 74, FIU 72
Jan. 30, 2005	W	at FIU 118, UALR 114 (5 OT)
Nov. 29, 2005	W	at FIU 69, USF 64 (2 OT)
Dec. 20, 2005	L	at La Salle 70, FIU 61
Dec. 27, 2005	L	St. Bonaventure 69, FIU 65
Feb. 11, 2006	L	at Arkansas State 85, FIU 84
Feb. 28, 2007	L	at Florida Atlantic 91, FIU 88
Dec. 20, 2008	L	Tennessee-Martin 77, at FIU 76
Feb. 7, 2009	W	at FIU 80, Arkansas State 76
Dec. 20, 2009	W	FIU 80, at North Texas 70
Feb. 11, 2010	L	at South Alabama 69, FIU 65
Jan. 15, 2011	L	at Denver 79, FIU 70
Feb. 3, 2011	W	FIU 81, at Troy 80
Feb. 19, 2011	L	Florida Atlantic 80, at FIU 78
Nov. 14, 2011	W	FIU 79, George Mason
Jan. 14, 2012	L	at Louisiana 87, FIU 81
Feb. 23, 2012	L	Troy 75, FIU 70
Nov. 19, 2013	L	vs. Youngstown State 74, FIU 72
Jan. 2, 2014	L	at Florida A&M 93, FIU 88
Nov. 28, 2014	W	FIU 61, Wright State 59
Jan. 15, 2015	W	FIU 66, Marshall 62
Feb. 12, 2015	W	FIU 73, at Southern Miss 71
Nov. 22, 2015	L	vs. Oral Roberts 76, FIU 70
Dec. 6, 2015	L	vs. FGCU 84, FIU 76
Dec. 19, 2015	L	at Northern Illinois 78, FIU 75 (2 OT)

SHARING THE WEALTH

■ In FIU's 79-69 win over UTEP on Jan. 23, the Panthers handed out a season-high 21 assists on 31 made field goals against the Miners ... That was the highest assist total since dropping 22 dimes against Florida College on Nov. 14, 2013 ... FIU's previous season-high was 17 assists against Louisiana Tech on Jan. 14, 2016.

■ Four or more players handed out three-or-more assists against UTEP, including a career-high six assists from Davi- on Draper ... Eric Nottage had five assists, while Donte McGill and Kimar Williams handed out four and three, respectively.

■ Against UAB on Feb. 4, FIU equaled the second most as- sists in a game with 16 on 27 made field goals ... The Pan- thers also dished out 16 assists against Florida Gulf Coast on Dec. 6 and Florida A&M on Dec. 29.

THE GLASS IS HALF FULL

■ With the Panthers shooting just 66.5 percent from the free- throw line on the year - 11th in Conference USA (through Feb. 6) - it's obvious that they haven't been setting the world on fire from the charity stripe; that's why we prefer to look at the positive.

■ FIU's 75 percent (21-of-28) performance from the free- throw line against Southern Miss, on Jan. 16, marked the fifth straight game that the Panthers have shot better than 73 percent from the charity stripe, after shooting just 70 percent or better twice in the first 14 games of the season.

■ During conference portion of the schedule, FIU is shooting at a 74.5 percent (152-of-204) clip which is good enough for third in Conference USA in league games.

■ In its second C-USA game of the season, against Western Kentucky on Jan. 7, FIU hit a blistering 94.4 percent (17-of- 18) from the free throw line.

■ The Panthers posted their second-highest free throw per- centage of the season, 81.0 percent (17-of-21), against Old Dominion on Jan. 30.

PANTHERS PICKED 10th IN C-USA PRESEASON POLL

■ The FIU Panthers were picked to finish 10th in the Confer- ence USA preseason poll which was selected by the leagues 14 head coaches.

■ Defending Conference USA Tournament champion UAB picked up 11-of-14 first place votes claiming the top spot ... Old Dominion, who received three first place votes was picked second, while Middle Tennessee, UTEP and Louisi- ana Tech were slated third through fifth, respectively ... WKU, Rice, North Texas, Marshall and the Panthers round out the top 10 ... The rest of the C-USA coaches poll is as follows: 11. Charlotte, 12. Florida Atlantic, 13. UTSA, 14. Southern Miss.

DIAZ NAMED TO PRESEASON ALL-C-USA TEAM

■ Senior forward Adrian Diaz was named to the preseason All-Conference USA first team as selected by the league's 14 head coaches.

■ Diaz averaged 13.0 points- and 6.9 rebounds-per-game last season, to go along with a C-USA best 3.0 blocked shots per game ... His blocked shot average was also good enough for seventh in NCAA Division I ... For his efforts on the de- fensive end of the floor, last season, Diaz was named to the C-USA All-Defensive Team at the conclusion of the season.

2015-16 SCHEDULE

■ FIU's 31-game schedule will feature 16 homes games on Lime Court at FIU Arena, with six of those games being against non-conference foes ... In addition, FIU will once again take on in-state rivals Stetson, Florida Gulf Coast, North Florida and Florida A&M. and will play in the James Madison University Men Against Breast Cancer Classic in Harrisonburg, Va.

■ FIU's schedule features nine opponents that reached post- season competition last season including: James Madison (CIT), Oral Roberts (CBI), Florida Gulf Coast (CIT) and North Florida (NCAA), and Conference USA foes: Louisiana Tech (NIT), UTEP (NIT), Old Dominion (NIT), UAB (NCAA) and Middle Tennessee (CIT).

WRIGHT AND CAPKO JOIN FIU STAFF

■ FIU Head Coach Anthony Evans added two veteran coaches to his staff during the offseason in Spencer Wright and Chris Capko.

■ Wright spent the last seven seasons as an assistant at Mercer, where he joined the staff in 2008-09 ... He worked in that capacity for two seasons before being promoted to associate head coach in July 2010.

■ Wright was side-by-side with Head Coach Bob Hoffman as the pair presided over the most successful seven-year

FIU's Largest in 2015-16

Lead	32 vs. Trinity Baptist (71-39)
Deficit	25 vs. North Florida (94-69)
Margin of victory	32 vs. Trinity Baptist
Margin of defeat	22 vs. North Florida (94-72)
Halftime lead	19 vs. UT Martin (42-23)
Halftime deficit	9, 2X last at Western Kentucky (43-34)
Deficit in win	11, 2X last at Western Kentucky
Halftime deficit in win	0
Lead in loss	18 vs. Stetson (81-75)
Halftime lead in loss	7 vs. Oral Roberts (71-62)

FIU: Home, Road & Neutral

Category	Home	Road	Neutral
Record	6-6	4-6	1-1
Field Goal%	47.9%	46.7%	44.0
3-Pt. Field Goal%	34.4%	35.0%	47.2
Free Throw%	65.5%	67.8%	66.7
Oppt. Field Goal%	38.8%	40.4%	39.7
Oppt. 3-Pt. Field Goal%	30.4%	31.9%	28.2
Oppt. Free Throw%	64.1%	70.0%	70.5
Rebounding Avg.	36.9	39.7	33.0
Rebounding Margin	+0.4	+5.1	-4.0
Assists/Gm.	13.2	12.4	11.5
Turnovers/Gm.	12.0	12.4	15.5
Blocks/Gm.	6.5	3.2	6.5
Steals/Gm.	6.4	4.0	5.5
Points/Gm.	71.5	71.6	69.5
Points Allowed/Gm.	65.3	72.2	69.0

TEAM NOTES



THE BEACH IS BACK!

■ FIU gained lots of national attention during the 2013-14 season after Lime Court at FIU Arena floor was resurfaced with a one-of-a-kind beach themed look ... Due to structural damage to the floor that occurred during the offseason, FIU used a temporary floor during the 2014-15 season covering up the beach themed court ... The floor came from the Honda Center in Anaheim, Calif., which was used for the 2014 NCAA Tournament ... Following the 2014-15 season, the floor was replaced and the beach-themed court has returned, along with brand new lower level seating.

stretch in program history ... Since his arrival at Mercer, the Bears produced a 146-98 record, including a 27-9 season in 2013-14, highlighted by the NCAA Tournament second round upset of No. 6 Duke ... The win over Duke was the latest in a series of high-major victories claimed by Wright's Mercer teams ... In addition to the Blue Devils, the Bears also topped Ole Miss, Seton Hall, Tennessee, Alabama (twice), Florida State, Georgia Tech and Auburn during his time ... In his final four years at Mercer, Wright was on the sidelines for March wins in the NCAA, NIT, CIT and CBI tournaments.

■ At his previous position with the Rio Grande Vipers of the NBA D-League, Wright worked with NBA first-round draft picks Aaron Brooks, Shannon Brown, C.J. Watson, Steve Novak and Desmond Farmer, as well as second-round pick Cedric Simmons.

■ Capko comes to FIU after spending two seasons as the Director of Basketball Operations for the USC men's basketball program ... During his two seasons at USC, Capko played an integral role in helping guard Jordan McLaughlin earn a spot on the All-Pac 12 Rookie Team ... In addition, he helped oversee the team's academic success in 2014-15 as

2015-16 HONORS & AWARDS

Adrian Diaz

- Preseason All-Conference USA
- All-Tournament, JMU Men Against Breast Cancer Classic
- Conference USA Player of the Week (Nov. 16-22)
- Conference USA Player of the Week (Nov. 30-Dec. 6)

- HoopsHD Preseason All-Conference USA
- Conference USA Co-Player of the Week (Dec. 28-Jan. 3)

2015-16 @ FIUHOOPS PANTHERS



(L-R): Kimar Williams, Eric Nottage, Jason Boswell, Elmo Stephen, Cameron Smith, Hassan Hussein, Adrian Diaz, Nate Brown Bull, Mike Douglas, Daviyon Draper, Donte McGill, Ray Rodriguez

IN THE C-USA STATS

Overall Team Statistics (through Feb. 6)

Category	Leader	FIU
Scoring Offense	MAR (84.5)	11th (71.4)
Scoring Defense	ODU (62.1)	4th (68.5)
Scoring Margin	UAB (+11.7)	5th (+2.9)
Free Throw %	Rice (.744)	11th (.665)
Field Goal %	UAB (.484)	2nd (.471)
Field Goal % Def.	FIU (.396)	1st (.396)
3-pt FG %	UAB (.377)	5th (.358)
3-pt FG % Def.	LA Tech (.308)	3rd (.310)
3-pt FG Made	MAR (9.9)	13th (5.8)
Rebounding Offense	WKU (39.4)	6th (37.8)
Rebounding Defense	ODU (33.4)	6th (35.8)
Rebounding Margin	WKU (+5.4)	5th (+2.0)
Blocked Shots	UAB (6.6)	2nd (5.1)
Assists	UAB (19.0)	10th (12.7)
Steals	LA Tech (7.3)	11th (5.3)
Turnover Margin	LA Tech (+2.3)	13th (-2.5)
Assist/TO Ratio	UAB (1.5)	11th (1.0)
Offensive Rebounds	ODU (12.9)	11th (9.6)
Defensive Rebounds	FIU (28.1)	1st (28.1)

Individual Statistics (through Feb. 6)

Category	Player, Rank (Avg./Pct.)
Scoring	Donte McGill, T9th (15.6)
	Daviyon Draper, T9th (15.6)
	Adrian Diaz, 10th (15.6)
Rebounding	Adrian Diaz, 6th (7.7)
	Daviyon Draper, 11th (7.0)
Field Goal %	Adrian Diaz, 1st (.665)
Assists	None
Free Throw %	Donte McGill, 8th (.800)
Steals	Daviyon Draper, 13th (1.2)
3-pt FG %	Donte McGill, 10th (.397)
3-pt FG Made	None
Blocked Shots	Adrian Diaz, 1st (3.3)
Assist/TO Ratio	None
Offensive Rebounds	Adrian Diaz, 6th (2.8)
Defensive Rebounds	Daviyon Draper, T5th (5.7)
	Adrian Diaz, 9th (4.9)
Minutes Played	Daviyon Draper, 1st (34.5)

IN THE NCAA STATS

Overall Team Statistics (through Feb. 9)

Category	Rank
Scoring Offense	215th (71.4)
Scoring Defense	105th (68.5)
Scoring Margin	152nd (2.9)
Rebound Margin	143rd (1.7)
Assists Per Game	217th (12.7)
Blocked Shots Per Game	33rd (5.1)
Steals Per Game	270th (5.3)
Turnovers Per Game	130th (12.5)
Turnover Margin	319th (-2.5)
Assist Turnover Ratio	190th (1.02)
Field-Goal Percentage	46th (.471)
Field-Goal Percentage Defense	27th (.396)
Three-Point Field Goals Per Game	289th (5.8)
Three-Point Field-Goal Percentage	117th (.358)
Three-Point Field-Goal Percentage Defense	36th (.310)
Free-Throw Percentage	281st (.665)
Won-Lost Percentage	208th (.458)

Individual Statistics (Approx. In the top 50 through Feb. 9)

Category	Player, Rank (Pct./Avg.)
Field Goal Percentage	Adrian Diaz, 4th (.665)
Blocked Shots Per Game	Adrian Diaz, 2nd (3.29)
Total Blocked Shots	Adrian Diaz, 2nd (79)
Total Field Goals Made	Daviyon Draper, 68th (145)

TEAM NOTES



DIAZ BATTLES ON AND OFF THE COURT

■ FIU basketball standout Adrian Diaz sat down with WFOR TV reporter Mike Cugno and talked about his constant battle with fighting diabetes. Scan the QR code, on the right, with your mobile device to see the feature that aired on WFOR CBS Miami on Jan. 15, 2016.



they set a program record for highest team GPA ... Capko also assisted the rest of the USC staff in establishing strong recruiting classes during his two seasons ... USC's 2015 class was ranked 20th nationally by Rivals, 22nd by Scout and 30th by ESPN ... In 2014, the Trojan class was ranked 12th by Scout, 16th by ESPN and 23rd by Rivals.

■ Before his time at USC, Capko spent the previous two seasons as an assistant men's basketball coach at Georgia Southern, and prior to that at he served as assistant coach at Stetson for two seasons (2010 and 2011) ... During the 2010-11 season, Stetson recorded victories over Wake Forest and Atlantic Sun Conference Champion East Tennessee State.

■ As a player, Capko spent his first semester in the basketball program at the University of Florida under former Gator Head Coach Billy Donovan, before transferring to USF in Tampa where he played for three years ... As a junior he was fifth in the Big East in assists and as a senior he was the Bulls' team captain.

For more on Wright and Capko, visit FIUSports.com.

35 YEARS OF ROUNDBALL ON THE WEST SIDE

■ The 2015-16 men's basketball season marks the program's 35th year ... FIU began men's basketball during the 1981-82 season ... That year, led by Head Coach Rich Walker, the Panthers finished 11-16 ... Including Walker, the program has had eight head coaches including Bob Weltlich (1990-95), Shakey Rodriguez (1995-00), Donnie Marsh (2000-04), Sergio Rouco (2004-09), Isiah Thomas (2009-12), Richard Pitino (2012-13) and Anthony Evans (2013-present).

PANTHERS TO APPEAR ON TV EIGHT TIMES

■ The Panthers will appear nine times during the 2015-16 campaign on television with seven being televised live on the American Sports Network (ASN), one by way of Fox Sports Network (FSN), and one on Fox College Sports (FCS).

The following are FIU's 2015-16 TV games (all times are ET):

Nov. 25	7 p.m.	ASN	vs. LIU Brooklyn
Dec. 6	3:30 p.m.	ASN	vs. Florida Gulf Coast
Jan. 3	3 p.m.	FSN	vs. Florida Atlantic
Jan. 7	8 p.m.	FCS	at Western Kentucky
Jan. 28	7 p.m.	ASN	vs. Charlotte
Feb. 4	7 p.m.	ASN	at UAB
Feb. 20	2 p.m.	ASN	at Rice
Feb. 27	2 p.m.	ASN	at Florida Atlantic
March 5	6 p.m.	ASN	Middle Tennessee

@FIUHOOPS PHOTO ROSTER



JASON BOSWELL
6-6, 205, Junior
Bronx, N.Y.



DONTÉ MCGILL
6-3, 185, Junior
Newark, Del.



KIMAR WILLIAMS
6-1, 170, Freshman
Brooklyn, N.Y.



ELMO STEPHEN
6-7, 200, Junior
Brooklyn, N.Y.



HASSAN HUSSEIN
6-9, 205, Sophomore
Lorton, Va.



RAY RODRIGUEZ
6-2, 195 Junior
Miami, Fla.



ERIC NOTTAGE
6-2, 180, Sophomore
Miami, Fla.



ADRIAN DIAZ
6-10, 230, Senior
Miami, Fla.



CAMERON SMITH
6-7, 210, Sophomore
Tallahassee, Fla.



MICHAEL DOUGLAS
6-5, 190, Freshman
Sachse, Texas



DAVIYON DRAPER
6-7, 217, Senior
Los Angeles, Calif.



Nate Brown Bull
7-1, 215, Freshman
Kyle, S.D.



ANTHONY EVANS
Head Coach
Third Season



MIKE GILLIAN
Assistant Coach
Second Season



SPENCER WRIGHT
Assistant Coach
First Season




CHRIS CAPKO
Assistant Coach
First Season




JARRETT LOCKHART
Director of Operations
Second Season



MIKE OLIVA
Assistant Director of Operations
Fourth Season




BEN MCGRATH
Athletic Trainer
Third Season



THOMAS CARROLL
Strength and Conditioning Coach
Fourth Season

PLAYER NOTES

ONCE AGAIN, DIAZ NAMED C-USA PLAYER OF THE WEEK

■ Adrian Diaz became the league's first three-time recipient, this season, of the Conference USA Player of the Week honor (shared the honor), when he was recognized for the week ending Jan. 3 ... Diaz averaged 18.0 points, 10.0 rebounds and 3.0 blocked shots-per-game in helping  FIU to a 2-0 record during the week ... This is the third C-USA Player of the Week honor of the season for Diaz and the fourth of his career (March 9, 2015, Nov. 23, 2015 and Dec. 2, 2015).

■ Diaz earned his second C-USA Player of the Week honor, when he was recognized for the week ending Dec. 6 ... Diaz averaged 19.3 points-per-game, 8.3 rebounds-, 5.0 blocked shots- and 35.0 minutes-per-game during the week.

■ Diaz earned his first honor of the year, when he was tabbed C-USA Player of the Week for the week ending Nov. 22 ... The Miami native averaged 15 points-, 11 rebounds- and 4.3 blocks-per-game in four games during the week, as the Panthers logged a 2-2 record.

DIAZ BECOMES ALL-TIME BLOCKED SHOT LEADER AT FIU

■ Just 40 seconds into the second half against Stetson, on Nov. 30, Adrian Diaz blocked a Brian Pegg layup and in doing so became FIU's all-time leader in blocked shots, surpassing Dwight Stewart (1988-93) and his 126 career rejections ... Diaz had, a then, season-high six blocks against the Hatters to go along with a season-best 24 points.

■ Diaz recorded a season-high eight blocked shots against Charlotte on Jan. 28 ... That equaled his second highest blocks total of his collegiate career ... He currently has 178 rejections for his career at FIU.

FIU Career Shot Block Leaders

1. Adrian Diaz (2014-15)	178
2. Dwight Stewart (1988-93)	126
3. Russell Hicks (2007-08)	90
4. Tymell Murphy (2012-14)	83
5. Taurance Johnson (2001-04)	74

DIAZ CONTINUES TO REACH MILESTONES

■ Adrian Diaz reached another career scoring milestone against Charlotte on Jan. 28 ... With his 17 points, against the 49ers, Diaz recorded his 900th career-point ... Diaz currently has 947 career collegiate points (at both Kansas State and FIU).

■ With his eight points at Middle Tennessee, on Feb. 6, Diaz surpassed the 800-point plateau at FIU ... He currently has 803 career points with the Panthers in 57 games.

■ On Feb. 4 at UAB, Diaz pulled down his 500th career-rebound with a five-rebound performance ... He currently has 507 career rebounds, 412 with FIU.

Both of these milestones encompass his time at both Kansas State and FIU.

ADRIAN DIAZ NOTES

■ Adrian Diaz' play this season has proven that he is one of the top players in Conference USA this year ... The Miami native is currently tied for first on the team in scoring, netting 15.6 points-per-game, and leads the team on the glass grabbing 7.7 rebounds-per-contest ... He is also shooting an impressive 66.5 percent (143-of-215) from the floor, while logging 30.2 minutes-per-game.



ADRIAN DIAZ "THE HIALEAH HAMMER"

2015-16 NCAA LEADERS (THRU FEB. 9): BLOCKED SHOTS PER GAME

1. Chris Boucher, Oregon	3.38
2. ADRIAN DIAZ, FIU	3.29
3. William Lee, UAB	3.25
4. Laron Smith, Bethune-Cookman	3.04
5. Jameel Warney, Stony Brook	2.96



■ The Hialeah Hammer: Diaz Among the Nation's Best

After recording just 15 blocked shots total in two seasons at Kansas State, Adrian Diaz elevated himself into the upper echelon of the nation's top shot blockers during the 2014-15 campaign. Now he looks to take advantage of his senior season to continue his upward trajectory.

2015-16 NCAA LEADERS (THRU FEB. 9): TOTAL BLOCKED SHOTS

1. Chris Boucher, Oregon	81
2. Adrian Diaz, FIU	79
3. William Lee, UAB	78
4. Laron Smith, Bethune-Cookman	73
5. Jameel Warney, Stony Brook	71



PLAYER NOTES

■ Diaz' 66.5 percent from the field is good enough for fourth in the nation (through games of Feb. 9).

■ Diaz also finds himself among the league leaders, in Conference USA, in several statistical categories (through games of Feb. 6) listed below:

Diaz's Top 15 ranking in Conference USA in 2015-16

1.	Field Goal Percentage	66.5 percent
1.	Blocked Shots	3.3 bpg
6.	Rebounding	7.7 rpg
6.	Offensive Rebounds	2.8 rpg
9.	Defensive Rebounds	4.9 rpg
11.	Scoring	15.6 ppg

■ Diaz's presence on the floor is felt in many ways, but not the least of which is on the defensive end of the floor ... Diaz has recorded 79 blocked shots this season for an average of 3.3 blocks per game ... That is tops in C-USA and is second in NCAA Division I ... Diaz's 79 total blocks on the year is also second in the nation (through games of Feb. 9).

■ Diaz' eight rejections against Charlotte matched the second highest blocks total of his career.

■ Diaz has recorded three or more blocks in 14 of the Panthers' 24 games this season, and 29 times in 57 career games played at FIU ... In addition, Diaz has blocked at least one shot in 27 out of 28 games, dating back to last season, and in 38-of-41 games dating back to last year.

■ Diaz' 19-game consecutive blocked shot streak came to an end on Jan. 9 at Marshall ... Prior to that game against the Thundering Herd, Diaz last went without a blocked shot against Western Kentucky on Feb. 28, 2015 ... He seemed to recover nicely, however, rejecting four shots in the next game against Louisiana Tech (Jan. 14).

■ Last year Diaz set a FIU single-season record for blocked shots with 99 ... His blocked shot average (3.0 bpg) led C-USA, and was good enough for seventh in Division I.

■ With his one blocked shot against UTSA on Jan. 21, Diaz moved past Russell Hicks (2007-08) and into sole possession of second on FIU's single season blocked shot list.

FIU Single Season Blocked Shot Leaders

1.	Adrian Diaz (2014-15)	99
2.	Adrian Diaz (2015-16)	79
3.	Russell Hicks (2007-08)	60
4.	Jabbari Brown (1999-00)	58
5.	Taurance Johnson (2001-02)	55

■ The Miami native also set a school record for shots blocked in a single game, with 13 against UAB on March 7, 2015, and tied the C-USA mark with Hassan Whiteside, of Marshall, who accomplished the feat on Feb. 27, 2010 ... For his efforts against the Blazers, Diaz was named the Conference USA Player of the Week for the week ending March 9, 2015.

■ Offensively, Diaz has shot better than 60 percent from the field in 17 of the Panthers' 24 games this season, including a perfect 100 percent (6-of-6) from the field against Binghamton on Dec. 22, en route to 16 points.

■ Diaz has shot better than 66 percent in nine of his last 13 games, shooting 72.1 percent (75-104) during that stretch.

■ He also shot at an 83.3 percent (5-of-6) clip against James Madison (Nov. 20), 87.5 percent (12-of-14) vs. Stetson on Nov. 30, 85.7 percent (6-of-7) against Florida A&M on Dec. 29 and 80.0 percent (4-of-5) at UTSA on Jan. 21.

Diaz's games of 60 percent or better from the field:

100.0 percent (6-of-6)	at Binghamton (Dec. 22)
87.5 percent (12-of-14)	vs. Stetson (Nov. 30)
85.7 percent (6-of-7)	vs. Florida A&M (Dec. 29)
83.3 percent (5-of-6)	at James Madison (Nov. 20)
80.0 percent (4-of-5)	at UTSA (Jan. 21)
75.0 percent (6-of-8)	vs. Florida Atlantic (Jan. 3)
72.7 percent (8-of-11)	vs. Old Dominion (Jan. 30)
72.2 percent (8-of-11)	at North Florida (Dec. 16)
70.0 percent (7-of-10)	vs. Charlotte (Jan. 28)
70.0 percent (7-of-10)	at UTEP (Jan. 23)
66.7 percent (8-of-12)	vs. FGCU (Dec. 6)
66.7 percent (6-of-9)	vs. UT Martin (Nov. 21)
66.7 percent (4-of-6)	vs. Louisiana Tech (Jan. 14)
66.7 percent (4-of-6)	at Western Kentucky (Jan. 7)
62.5 percent (5-of-8)	at UAB (Feb. 4)
62.5 percent (5-of-8)	vs. Trinity Baptist (Nov. 13)
60.0 percent (6-of-10)	vs. Florida Memorial (Nov. 16)

■ Dating back to last year, Diaz has shot 50 percent or better from the field in 24 of his last 27 games, in 28 of his last 32, and 40 of his last 45 times taking the court.

Miscellaneous FIU Statistics

Double Figure Scorers

Adrian Diaz	19
Daviyon Draper	19
Donte McGill	16
Jason Boswell	6
Kimari Williams	3
Eric Nottage	3
Cameron Smith	2
Elmo Stephen	3
Ray Rodriguez	1
Michael Douglas	1

Double-Doubles

Adrian Diaz	6
Daviyon Draper	5
Cameron Smith	1

Games Leading (Sharing) Scoring Honors

Adrian Diaz	7 (2)
Dayvion Draper	7
Donte McGill	5 (1)
Elmo Stephen	1
Cameron Smith	(1)
Jason Boswell	(1)

Games Leading (Sharing) Rebounding Honors

Adrian Diaz	7 (6)
Daviyon Draper	5 (3)
Donte McGill	3 (1)
Cameron Smith	2 (1)
Eric Nottage	(2)
Elmo Stephen	(1)
Jason Boswell	(1)

MEDIA INFORMATION

Interviews - General

ALL INTERVIEWS, both on the local and national levels with the FIU men's basketball team are coordinated by Michael Hogan, men's basketball media relations contact.

The FIU Athletic Media Relations Department has the right to refuse any interview request. Contacting student-athletes, coaches and staff without permission from the FIU Athletic Media Relations Department is not permissible and may result in revocation of credentials.

Student-Athlete Interviews

Interviews should be scheduled at least 24 hours in advance through the FIU Media Relations Department (305-348-1496). While several interviews are conducted over the phone, the FIU Athletic Media Relations Department will never give out student-athlete's cell phone numbers or private contact information. In-person interviews will take place, either in the FIU Athletic Media Relations Department (FIU Arena Room 211) or after practice. Please contact the FIU Athletic Media Relations Department for ALL interview requests. Other accommodations can be arranged through the Athletic Media Relations Department.

Coaches and Staff Interviews

Interviews with Head Coach Anthony Evans must come through the FIU Athletic Media Relations Department. Interviews should be scheduled at least 24 hours in advance. No member of the FIU staff may be interviewed without permission by the FIU Athletic Media Relations Department. Personal numbers of both coaches and staff members will not be given out.

Covering Practice

All practices are closed to the media, as are walk-throughs, at FIU Arena on the day of all home games. Head Coach Anthony Evans and selected student-athletes will be made available after practice. Media members must contact the FIU Athletic Media Relations Department (Michael Hogan - Men's Basketball Contact) if they wish to attend post-practice or to set up interviews. No interview will be granted without the permission of the FIU Athletic Media Relations Department.

Pre-Game Interviews

FIU players will not be available for any media activities on game day.

Post-Game Interviews

The athletic media relations staff at FIU is aware of the importance of media coverage and places great importance on the role of the media insofar as it interacts with their respective duties. To ensure the most workable situation for members of both entities, the following procedures must be observed:

1. The FIU men's basketball program will observe a brief NCAA-prescribed cooling off period before beginning post-game interviews.

2. A post-game press conference will be conducted in Room 272 of FIU Arena with Head Coach Anthony Evans and selected student-athletes.

3. Post-game interviews will NOT be held on the court.

Each visiting team will set its own post-game interview policies and procedures, which will be announced on game day. Check with the opposing media relations staff if you have any further questions.

PLAYER NOTES

■ Diaz has recorded 12 double-doubles during his career, with all of them coming during his time playing with FIU ... Diaz started his collegiate career at Kansas State.

Diaz's career double-double games:

23 pts./15 rbs.	Jan. 3, 2016	vs. Florida Atlantic
16 pts./18 rbs.	Dec. 22, 2015	at Binghamton
14 pts./11 rbs.	Nov. 22, 2015	vs. Oral Roberts
12 pts./10 rbs.	Nov. 20, 2015	at James Madison
17 pts./14 rbs.	Nov. 16, 2015	vs. Florida Memorial
15 pts./11 rbs.	Nov. 13, 2015	vs. Trinity Baptist
11 pts./10 rbs.	Feb. 12, 2015	at Southern Miss
12 pts./11 rbs.	Feb. 7, 2015	vs. UTEP
22 pts./10 rbs.	Feb. 5, 2015	vs. UTSA
12 pts./10 rbs.	Jan. 31, 2015	at Charlotte
27 pts./11 rbs.	Jan. 4, 2015	at FAU
10 pts./11 rbs.	Nov. 21, 2014	vs. Florida Memorial

■ In the Panthers' game against UAB on March 7, 2015, Diaz made school history recording FIU's first ever triple-double, in the 70-66 win over the eventual Conference USA Tournament champions ... Diaz scored 14 points and grabbed 12 rebounds to go along with his record breaking 13 blocked shots ... Diaz was only one of 14 players in Division I to record a triple-double last season ... Diaz also posted six double-doubles on the season.

■ Diaz recorded a career-high 18 rebounds at Binghamton on Dec. 22 ... He surpassed his previous mark of 14 rebounds, set earlier this season against Florida Memorial on Nov. 16.

■ Diaz has recorded double-figure rebounds in six games this season, and in 14 games during his collegiate career, including his time at Kansas State (13 at FIU).

■ Diaz had his second-highest rebounding total of his career, 15, against Florida Atlantic on Jan. 3 ... Six of those 15 rebounds came on the offensive glass, and tied his season-high.

■ During his first season at FIU, after transferring from Kansas State, Adrian Diaz made his presence felt on the floor and in the record books in 2014-15 ... Diaz is the Panthers top returning leader in points (13.0 ppg), rebounds (6.9 rpg) and blocked shots-per-game (3.0 bpg), from 2014-15 ... He finished last season second on the team in scoring and tied for 18th in Conference USA.

■ Diaz scored in double figures in 22 of the 33 games he played in during 2014-15, and recorded 20 or more points four times, including a career-high 33 points at Georgia Southern (Nov. 24, 2014) ... During a three-game stretch, from Dec. 21, 2014 through Jan. 4, 2015, Diaz averaged 25.0 points per game against Hartford (29), Florida A&M (19) and Florida Atlantic (27).

Diaz's 20-plus point games at FIU

33	Nov. 24, 2014	at Georgia Southern
29	Dec. 21, 2014	at Hartford
27	Jan. 4, 2015	at Florida Atlantic
24	Nov. 30, 2015	vs. Stetson
23	Jan. 3, 2016	vs. Florida Atlantic
22	Feb. 5, 2015	vs. UTSA
21	Jan. 30, 2015	vs. Old Dominion
20	Jan. 23, 2015	at UTEP

DAVIYON DRAPER NOTES

■ Daviyon Draper is tied for first in the scoring column, for the Panthers, averaging 15.6 points-per-game, and second on team in rebounding, grabbing 7.0 rebounds-per-game ... He is also tied for ninth in scoring in Conference USA, and seventh in scoring in C-USA games (through games of Feb. 6), averaging 18.5 points-per-game.

■ Draper started the season scoring in double figures in six-consecutive games played (missed one game - Oral Roberts on Nov. 22 - due to injury) which is his longest such streak of his career at FIU ... That stretch came to a halt on Dec. 4 against Elon, when he netted just eight points ... Draper surpassed that six-game double-figure scoring streak with his 17-point effort at UTEP on Jan. 23 ... His double-figure scoring streak is currently at 11 games.

■ Dating back to last year, Draper has scored in double figures in 25 of his last 28 games.

■ Draper has been consistent from the field hitting 46.6 percent (145-of-311) from the floor ... He has shot 50 percent or better in 13 of his 23 games played ... Including last season, Draper has shot 50 percent or better from the field in 27 of his 54 career games for FIU.

■ In his last five games, Draper is averaging 20.2 points-per-game, while shooting 55.0 percent (44-of-80) from the field ... In addition, in his last 10 outings, Draper is scoring at a 18.9 points-per-game clip, and is shooting 51.3 percent (80-of-156) from the floor.

■ Draper shot a season-high 66.7 percent (10-of-15) from the field against Charlotte on Jan. 28, en route to his 24 points.

■ Draper set a new career-high, with a 25-point effort at Marshall on Jan. 9 ... He was 11-of-21 (52.4 percent) from the field and 3-of-4 (75.0 percent) from the free-throw line.

■ Draper ties his career-high with a 25-point night at Middle Tennessee on Feb. 6 ... He was 11-of-16 from the field (61.1 percent) and 2-of-3 (66.7 percent) from behind the three-point arc.

■ Just one-game prior to setting his career scoring mark against Marshall, Draper tied his career-high with a 21-point outing - including 14 points in the first half - versus Western Kentucky on Jan. 7 ... Draper was 10-of-19 (52.6 percent) from the field in helping the Panthers to the win.

■ Two times this season, Draper recorded back-to-back double-doubles with a 17-point, 10-rebound effort at UTEP on Jan. 23 ... That marked his fifth double-double of the year, and sixth of his career ... That came one game after he logged a 11-point, 12-rebound effort at UTSA on Jan. 21.

■ Draper recorded his fourth-career double-double - and his third in a four-game stretch - after logging 15 points and a career-high 15 rebounds against Florida Atlantic on Jan. 3.

■ Draper posted back-to-back double-doubles when he netted 10 points and 10 rebounds against Northern Illinois on Dec. 19, and then with a 13-point, 10-rebound effort at Binghamton on Dec. 22 ... He recorded his first career double-double with a 15-point, 11-rebound outing on Jan. 17, 2015 against Western Kentucky.

DONTE MCGILL NOTES

■ Donte McGill is averaging 15.6 points-per-game, which is tied for first the team - and tied for ninth in Conference USA (through games of Feb. 6) ... In addition, McGill is 11th in C-USA in scoring in league games, netting 16.5 points-per-game ... He has poured in double-figure points in 17 of his last 19 games, and 20 of his last 22 games played.

■ McGill is, surprisingly, third on the team in rebounding grabbing 4.7 boards-per-game on the year, which includes 1.4 rebounds-per-game on the offensive glass from the guard position.

■ McGill has poured in 20-plus points in six of his last 14 games and in eight of his last 19 outings.

McGill's 20-plus point games at FIU

29	Jan. 14, 2016	vs. Louisiana Tech
25	Dec. 4, 2015	vs. Elon
24	Nov. 25, 2015	vs. LIU
23	Jan. 21, 2016	at UTSA
23	Dec. 19, 2015	at Northern Illinois
22	Jan. 3, 2016	vs. Florida Atlantic
22	Dec. 22, 2015	at Binghamton
20	Jan. 9, 2016	at Marshall

■ McGill poured in a career-high 29 points - 23 of which came in the first half - against Louisiana Tech on Jan. 14 ... McGill was 10-of-18 (55.6 percent) from the field, including 3-of-5 (60.0 percent) from three-point range, and a perfect 6-of-6 (100.0 percent) from the free-throw line ... McGill's 55.6 percent from the floor marked a career-high.

PLAYER NOTES

■ McGill's new career-high for points surpassed his previous career-best that was established with a 25-point effort against Elon on Dec. 4 ... He shot 10-of-13 from the field (76.9 percent), including 1-of-1 from behind the three-point arc, and was 4-of-6 (66.7 percent) from the free-throw line in 30 minutes ... He also paced the team - and shared game-high rebounding honors - with eight boards.

■ Against LIU, McGill logged, a then career-high, 24 points and was an impressive 5-of-8 from the field, including 2-of-3 from three-point range, and 12-of-13 from the free throw line ... Five of McGill's career-high nine rebounds came on the offensive glass.

■ McGill had a 22-point effort against Florida Atlantic, on Jan. 3, shooting 8-of-15 (53.3 percent) from the field, including 1-of-3 (33.3 percent) from three-point range, and 5-of-5 (100.0 percent) from the free-throw line.

■ On Jan. 7 at Western Kentucky, McGill logged 16 points, including the go-ahead - and eventually game-winning - three-point shot with 38 seconds left in the contest, putting the Panthers up 73-72 ... FIU would win the game 75-72.

■ McGill's third 20-point, or better, outing of the season came on Dec. 19, against Northern Illinois, when he posted a game-high 23 points, on 8-of-15 (53.3 percent) shooting from the field, including 4-of-5 (80.0 percent) from behind the three-point arc He was also 3-of-4 (75.0 percent) from the free-throw line ... In addition, he grabbed seven rebounds in 41 minutes during the double-overtime affair.

KIMAR WILLIAMS NOTES

■ Kimar Williams is averaging 4.3 points-per-game in 24 games - including 15 starts.

■ Williams has hit the glass hard this season from the guard position ... He currently is averaging 2.8 rebounds-per-game ... Williams had back-to-back nine- and eight-rebound outings versus Northern Illinois (Dec. 19) and Binghamton (Dec. 22), respectively ... He has grabbed at least three rebounds in eight of the last nine games, including 15 in the last three.

■ Williams had the best outing of his short collegiate career, on Dec. 19 against Northern Illinois, when he fell just shy of a triple-double, posting 13 points to go along with nine rebounds and seven assists - all career highs.

■ After three sub-par games, Williams broke out again on Nov. 22 against Oral Roberts ... The Philadelphia native scored 11 points against the Golden Eagles, including the final six points in regulation ... Williams hit a three with 51 seconds left to cut the ORU lead to one, 60-59 ... After the Golden Eagles pushed the lead back to three, Williams sent the game to overtime, hitting the front-end of two free throws with 17 seconds remaining in regulation ... He then got his own rebound, on the missed second attempt, and converted a driving baseline layup with 14 seconds on the clock to knot the game at 62-all.

JASON BOSWELL NOTES

■ Jason Boswell is currently fifth on the team in scoring, averaging 5.5 points-per-game ... He is one of just two players - joining Adrian Diaz - to start every game this season.

■ Boswell has scored double-figure points in six games this year, including a career-high 14 points against Oral Roberts on Nov. 22 ... Boswell netted 11 points on 57.1 percent (4-of-7) shooting, from the field and 50.0 percent (2-of-4) shooting from three-point range against Louisiana Tech on Jan. 14.

■ Boswell fell just one-point shy of equaling his career-high, scoring 13 points versus FGCU, on Dec. 6, on 5-of-9 shooting (55.5 percent) from the field and 3-for-5 (60.0 percent) from three-point range ... He also tied his career-high for rebounds with five versus the Eagles.

■ Boswell recorded a career-high five steals on Nov. 30 against Stetson ... His five thefts against the Hatters equaled his season total coming into the contest.

ELMO STEPHEN NOTES

■ Elmo Stephen played his first career collegiate game, for FIU on Dec. 14 against North Florida, after missing the first nine games of the year with a stress fracture in his right leg ... Stephen tallied three points and grabbed two rebounds in his debut.

■ Stephen has made a big impact already for the Panthers in his 15 games played ... He

comes into the UTEP game averaging 7.4 points-per-game ... Against Florida A&M, on Dec. 29, Stephen poured in a career-high 18 points, on 6-of-10 (60.0 percent) shooting from the field; all coming from behind the three-point arc ... His six treys made also marked a career-high.

■ Stephen had a huge game in just his second outing with the Panthers, dropping in a, then, career-high 15 points on 5-of-11 (45.4 percent) shooting from the field and 4-of-8 (50.0 percent) from three-point range ... Stephen hit the game-tying three-point shot at the end of regulation that put the game into overtime.

■ Most recently, Stephen netted 12 points at UAB on Feb. 4 on 5-of-9 shooting from the field (66.7 percent) and 2-of-4 from three-point range (50.0 percent).

RAY RODRIGUEZ NOTES

■ Ray Rodriguez is currently averaging 3.7 points-per-game on the year, and dishing out 1.2 assists-per-contest.

■ Rodriguez scored eight points on 2-of-4 (50.0 percent) shooting from the field, including 1-of-3 (33.3 percent) from three-point range, and 3-of-4 (75.0 percent) from the charity stripe versus Florida Atlantic on Jan. 3 ... Rodriguez also tied his season-high for assists with three.

■ Rodriguez scored a season-high 10 points against UT Martin, on Nov. 21, on 3-of-5 shooting; all coming from behind the three-point arc.

CAMERON SMITH NOTES

■ Cameron Smith poured in a career-high 14 points and grabbed nine rebounds in 41 minutes versus Oral Roberts ... Smith also had two assists and two blocked shots in the Panthers' overtime loss.

■ Smith recorded his first career double-double with an 11-point, 12-rebound effort at North Florida on Dec. 14 ... His rebound total was also a career-high ... Smith shot 66.7 percent (4-of-6) from the field and was 3-of-3 (100.0 percent) from the free throw line against UNF.

■ Smith has made his presence felt this season on the defensive end of the floor ... He is currently second on the team in blocked shots with 13 on the year (0.8 bpg), with seven of the nine coming in a five game stretch ... He had two blocks in three-straight games against Oral Roberts on Nov. 22, against LIU on Nov. 25, and Stetson on Nov. 30, and one rejection against FGCU on Dec. 6 ... He rejected two shots against Florida A&M on Dec. 29 ... He has also rejected six shots in his last nine games.

ERIC NOTTAGE NOTES

■ Eric Nottage has posted double-figure scoring games in three games this season ... Nottage had an 11-point outing against Stetson on Nov. 30, shooting 4-of-10 (40.0 percent) from the field and 3-of-6 from three-point range (50.0 percent) ... That outing followed up a career-high 15-point effort against LIU Brooklyn on Nov. 25, shooting 4-of-4 from the field, including 3-of-3 from three-point range, and 4-of-4 from the free throw line.

■ Nottage fell just one-point shy of tying his career-high with 14 points against WKU on Jan. 7 ... Nottage was 4-of-5 (80.0 percent) from the field, including 4-of-4 from behind the three-point arc against the Hilltoppers.

■ Nottage recorded a career-high for rebounds with nine against Stetson on Nov. 30 ... He also set a career mark with six assists against Louisiana Tech on Jan. 14.

MICHAEL DOUGLAS NOTES

■ Michael Douglas had a career night on Feb. 4 against UAB off the bench for FIU ... Douglas netted 12 points on 4-of-6 shooting (66.7 percent) from the field and 2-of-4 from behind the three-point line and the charity stripe ... He also grabbed six rebounds against the Blazers, one off his career-high, in 23 minutes.

■ Douglas is averaging eight points-per-game in his last two outings.

■ Douglas played, a then, career-high 14 minutes against James Madison, on Nov. 20, and recorded a career-best seven rebounds ... That came on the heels of a five-point effort against Florida Memorial on Nov. 16.



JASON BOSWELL

■ Guard • 6-6 • 205 • Junior
■ Bronx, N.Y. • Patrick School

1

Of Note ...

■ Had a perfect shooting night against Florida Memorial (Nov. 16) netting 10 points on 3-of-3 shooting from the field, and 2-of-2 from both the free throw line and behind the three-point arc ... Also tied career-highs with five rebounds and two steals.

■ Recorded his second-straight double-figure scoring game with 10 points against James Madison (Nov. 20) ... Was 4-for-7 from the field.

■ His 14 points against Oral Roberts (Nov. 22) was his highest point total since netting seven against Louisville (Dec. 5, 2014).

■ Logged a career-high five steals against Stetson (Nov. 30). Had 13 points against FGCU (Dec. 6) on 5-of-9 shooting from the field and 3-of-5 shooting from three-point range.

■ Recorded his first double-figure game in seven outings, netting 11 points against Louisiana Tech (Jan. 14) on 4-of-7 shooting from the field, including 2-of-4 from three-point range.

Career Highs

Points
14 vs. Oral Roberts (11/22/15)

Rebounds
5, 4X last vs. FGCU (12/6/15)

Assists
7 vs. North Texas (2/20/14)

Steals
5 vs. Stetson (11/30/15)

Blocked Shots
1, 8X last vs. Louisiana Tech (1/14/16)

Minutes
43 vs. Oral Roberts (11/22/15)

Field Goals
5, 2X last vs. FGCU (12/6/15)

Field Goals Attempts
9, 2X last vs. FGCU (12/6/15)

Three-Point Field Goals Made
3 vs. FGCU (12/6/15)

Three-Point Field Attempted
5 vs. FGCU (12/6/15)

Free Throws
6, 2X last at FAMU (1/2/14)

Free Throw Attempts
6, 2X last at FAMU (12/29/14)

2015-16 Game-by-Game

Opponent	M	FG	3FG	FT	O-D-R	PF	A	TO	B	S	PTS
N13 Trinity Baptist	27	3-7	0-3	1-2	1-1-2	1	3	1	0	0	7
N16 Florida Memorial	29	3-3	2-2	2-2	0-5-5	1	4	0	0	2	10
N20 at James Madison	37	4-7	2-4	0-0	1-0-1	5	2	1	0	2	10
N21 vs. UT Martin	36	3-7	1-3	1-2	1-1-2	4	3	2	1	0	8
N22 vs. Oral Roberts	43	4-7	2-2	4-4	1-2-3	4	3	3	0	0	14
N25 LIU Brooklyn	38	2-9	0-4	2-2	0-3-3	3	5	2	0	1	6
N30 Stetson	37	2-8	1-2	0-0	0-2-2	5	2	1	0	5	5
D4 Elon	15	1-3	1-2	0-0	0-3-3	2	1	2	1	0	3
D6 Florida Gulf Coast	37	5-9	3-5	0-0	1-4-5	3	2	1	0	0	13
D14 at North Florida	31	3-5	2-3	2-2	0-4-4	4	1	2	0	0	10
D19 at Northern Illinois	27	1-4	0-1	1-2	0-4-4	4	0	3	0	0	3
D22 at Binghamton	19	2-6	0-3	0-0	0-2-2	4	1	1	0	0	4
D29 Florida A&M	18	1-3	0-1	1-2	0-1-1	0	1	0	0	0	3
J3 Florida Atlantic	20	1-3	0-0	0-0	0-1-1	3	2	2	1	0	2
J7 at WKU	39	1-3	0-2	0-0	0-1-1	3	4	1	0	0	2
J9 at Marshall	25	0-2	0-1	0-0	0-1-1	3	2	0	0	0	0
J14 Louisiana Tech	33	4-7	2-4	1-2	2-2-4	5	2	1	1	2	11
J16 Southern Miss	30	1-4	1-2	0-2	0-3-3	2	2	0	0	0	3
J21 at UTSA	12	1-3	0-1	0-0	1-0-1	4	2	1	0	0	2
J23 at UTEP	27	2-4	1-3	1-2	0-1-1	3	1	2	0	0	6
J28 Charlotte	23	2-4	1-1	0-0	0-6-6	2	2	0	2	0	5
J30 Old Dominion	24	0-4	0-2	2-2	0-0-0	3	0	1	0	0	2
F4 at UAB	17	0-1	0-1	0-0	0-2-2	2	0	0	0	0	0
F6 at Middle Tennessee	22	0-1	0-1	2-2	0-2-2	0	0	0	0	0	2
F11 UTEP											
F13 UTSA											
F18 at North Texas											
F20 at Rice											
F27 at Florida Atlantic											
M3 UAB											
M5 Middle Tennessee											
M8 C-USA First Round											
M9 C-USA Second Round											
M10 C-USA Quarterfinals											
M11 C-USA Semifinals											
M12 C-USA Championship											

Career Statistics

Year	GP-GS	Min/Avg	Total FG-FGA	Pct	3-Point FG-FGA	Pct	FT-FTA	Pct	Rebounds Off-Def-Tot	Avg	PF-F0	Ast	TO	Bk	Stl	Pts/Avg
2013-14	31-11	553/17.8	31-73	.425	5-22	.227	31-37	.838	7-29-36	1.2	55-1	56	48	3	13	98/3.2
2014-15	29-3	319/11.0	11-51	.216	3-20	.150	6-9	.667	4-18-22	0.8	38-0	19	32	2	10	31/1.1
2015-16	24-24	666/27.8	46-114	.404	19-53	.358	20-28	.714	8-51-59	2.5	70-3	45	27	6	12	131/5.5
Total	84-38	1538/18.3	88-238	.370	27-95	.284	57-74	.770	19-98-117	1.4	163-4	120	107	11	35	260/3.1



DONTE MCGILL

■ Guard • 6-3 • 185 • Junior

■ Newark, Del. • Vincennes C.C. • Mont Clare Academy

2

Of Note

■ Poured in eight points in the season opener against Trinity Baptist (Nov. 13), his first game in the Blue and Gold.

■ Had his first career start for the Panthers against Florida Memorial (Nov. 16), and took advantage with nine points, six rebounds, and three assists in 27 minutes.

■ Netted a career-high 12 points and a career-best seven rebounds against James Madison (Nov. 20).

■ Had a career-high 24 points against LIU Brooklyn (Nov. 25) on 5-of-8 shooting from the field, 2-of-3 from behind the arc, and 12-of-13 from the free-throw line ... Also grabbed a career-high nine rebounds.

■ Poured in a career-high 25 points on 10-of-13 shooting from the field, including 1-of-1 from behind the three-point arc, and 4-of-6 from the free-throw line.

■ Had another big outing for the Panthers scoring 23 points on 8-of-15 shooting from the field, including 4-of-5 from three-point range, and 3-of-4 from the line at Northern Illinois (Dec. 19) ... Also had seven rebounds against the Huskies.

■ Recorded his second-straight 20-point outing when he poured in a game-high 22 points against Binghamton (Dec. 22).

■ Had his third 20-point outing in four games netting 22 points against Florida Atlantic (Jan. 3), on 8-of-15 shooting from the field, including 1-of-3 from three-point range, and 5-of-5 from the free-throw line.

■ Scored 16 points, including the go-ahead three-point shot with 38 seconds left, to help secure FIU's 75-72 win over WKU (Jan. 7).

■ Logged his fourth 20-point game, in his last six outings, when he netted 20 points on 6-of-14 (42.8 percent) shooting from the field and 8-of-9 (88.9 percent) shooting from the charity stripe against Marshall (Jan. 9) ... He also grabbed four rebounds, tied his career-high with three assists and had two steals.

■ Poured in a career-high - and team season-high - 29 points on 10-of-18 shooting from the field, including 3-of-5 from three-point range, and 6-of-6 from the free-throw line against Louisiana Tech (Jan. 14).

■ Ended his two-game double-figure scoring drought with 15 points at Middle Tennessee (Feb. 6) ... Also had a game-high - and career-high tying - nine rebounds.

Career Highs

Points

29 vs. Louisiana Tech (1/14/16)

Rebounds

9, 2X last at Middle Tennessee (2/6/16)

Assists

4 at UTEP (1/23/16)

Steals

2, 2X last at UTEP (1/23/16)

Blocked Shots

1 vs. Florida Memorial (11/16/15)

Minutes

42 vs. FGCU (12/6/15)

Field Goals

10, 2X last vs. Louisiana Tech (1/14/16)

Field Goals Attempts

18 at Binghamton (12/22/15)

Three-Point Field Goals Made

4 at Northern Illinois (12/19/15)

Three-Point Field Attempted

5, 5X last vs. Southern Miss (1/16/16)

Free Throws

12 vs. LIU Brooklyn (11/25/15)

Free Throw Attempts

13 vs. LIU Brooklyn (11/25/15)

2015-16 Game-by-Game

Opponent	M	FG	3FG	FT	O-D-R	PF	A	TO	B	S	PTS
N13 Trinity Baptist	21	3-11	0-3	2-4	1-1-2	0	3	0	0	1	8
N16 Florida Memorial	27	3-13	1-5	2-6	3-3-6	2	3	3	1	1	9
N20 at James Madison	33	4-15	2-5	2-3	3-4-7	1	1	1	0	0	12
N21 vs. UT Martin	26	3-7	1-2	0-0	0-2-2	3	0	2	0	0	7
N22 vs. Oral Roberts					DNP - INJ						
N25 LIU Brooklyn	29	5-8	2-3	12-13	5-4-9	4	0	3	0	1	24
N30 Stetson	30	6-13	0-1	0-1	3-2-5	3	1	3	0	0	12
D4 Elon	30	10-13	1-1	4-6	1-7-8	5	2	3	0	1	25
D6 Florida Gulf Coast	42	5-9	0-1	3-4	1-7-8	1	2	5	0	1	13
D14 at North Florida	25	5-11	0-0	0-0	1-3-4	1	1	3	0	1	10
D19 at Northern Illinois	41	8-15	4-5	3-4	4-3-7	1	0	2	0	2	23
D22 at Binghamton	35	9-17	2-5	2-2	0-3-3	1	0	1	0	0	22
D29 Florida A&M	29	5-12	2-5	0-2	3-2-5	1	0	0	1	3	12
J3 Florida Atlantic	32	8-15	1-3	5-5	1-3-4	2	1	2	0	1	22
J7 at WKU	31	5-12	1-3	5-5	0-4-4	2	1	2	0	0	16
J9 at Marshall	37	6-14	0-1	8-9	2-2-4	1	3	3	0	2	20
J14 Louisiana Tech	33	10-18	3-5	6-6	0-4-4	0	0	0	0	1	29
J16 Southern Miss	38	8-15	1-5	2-2	0-0-0	1	0	3	0	1	19
J21 at UTSA	33	8-16	0-0	7-7	3-3-6	1	1	2	0	0	23
J23 at UTEP	28	8-13	0-1	0-1	0-3-3	0	4	1	0	2	16
J28 Charlotte	34	4-12	1-3	4-4	1-5-6	1	3	2	0	0	13
J30 Old Dominion	30	1-4	0-0	1-2	0-2-2	1	1	2	0	0	3
F4 at UAB	17	3-10	0-0	0-0	0-1-1	0	1	3	0	0	6
F6 at Middle Tennessee	38	5-10	1-1	4-4	2-7-9	3	0	3	1	1	15
F11 UTEP											
F13 UTSA											
F18 at North Texas											
F20 at Rice											
F27 at Florida Atlantic											
M3 UAB											
M5 Middle Tennessee											
M8 C-USA First Round											
M9 C-USA Second Round											
M10 C-USA Quarterfinals											
M11 C-USA Semifinals											
M12 C-USA Championship											

Career Statistics

Year	GP-GS		Total		3-Point		FT-FTA		Rebounds		PF-FD	Ast	TO	Blk	Stl	Pts/Avg	
	GP	GS	FG	Pct	FG	Pct	FT	Pct	Off	Def							
2015-16	23-20	719/31.3	132-283	.466	23-58	.397	72-90	.800	34-75	109	4.7	35-1	28	49	3	19	359/15.6
Total	23-20	719/31.3	132-283	.466	23-58	.397	72-90	.800	34-75	109	4.7	35-1	28	49	3	19	359/15.6



KIMAR WILLIAMS

■ Guard • 6-1 • 170 • Freshman
■ Philadelphia, Pa. • Constitution

4

Of Note

■ Poured in 10 points on 3-of-4 shooting from the field, and 4-of-6 from behind the three-point arc, in his collegiate debut off the bench ... Played just 19 minutes on the opener ... Dished out a game and career-high five assists to go along with five rebounds.

■ Williams tallied a career-high 11 points against Oral Roberts, with six of the 11 coming in the final 51 seconds of regulation to eventually send the game into overtime.

■ Had the best game of his short collegiate career, falling just shy of a triple-double ... Scored a 13 points, grabbed nine rebounds, and handed out seven assists - all career highs - against Northern Illinois (Dec. 19).

■ Had eight points, six rebounds, three steals and an assist in 34 minutes against Old Dominion (Jan. 30)

Career Highs

Points
13 at Northern Illinois (12/19/15)

Rebounds
9 at Northern Illinois (12/19/15)

Assists
7 at Northern Illinois (12/19/15)

Steals
4 vs. Trinity Baptist (11/13/15)

Blocked Shots
1 vs. LIU Brooklyn (11/25/15)

Minutes
45 at Northern Illinois (12/19/15)

Field Goals
4, 2X last at Binghamton (12/22/15)

Field Goals Attempts
11 at Northern Illinois (12/19/15)

Three-Point Field Goals Made
1, 2X last vs. Oral Roberts (11/22/15)

Three-Point Field Attempted
2 at Northern Illinois (12/19/15)

Free Throws
6 vs. Old Dominion (1/30/16)

Free Throw Attempts
6, 4X last vs. Old Dominion (1/30/16)

2015-16 Game-by-Game

Opponent	M	FG	3FG	FT	O-D-R	PF	A	TO	B	S	PTS
N13 Trinity Baptist	19	3-4	0-0	4-6	1-4-5	0	5	0	0	4	10
N16 Florida Memorial	12	0-0	0-0	0-0	0-0-0	4	1	1	0	0	0
N20 at James Madison	16	0-1	0-0	0-0	0-2-2	1	1	4	0	0	0
N21 vs. UT Martin	16	1-2	1-1	0-0	0-0-0	2	4	3	0	1	3
N22 vs. Oral Roberts	27	3-8	1-1	4-6	1-4-5	3	3	0	0	2	11
N25 LIU Brooklyn	19	0-2	1-4	1-2	0-2-2	0	3	0	1	1	3
N30 Stetson	8	0-2	0-0	2-2	0-0-0	1	1	1	0	0	2
D4 Elon	26	3-4	0-1	2-3	0-1-1	2	3	1	0	2	8
D6 Florida Gulf Coast	17	1-2	0-0	2-3	0-1-1	1	5	2	0	1	4
D14 at North Florida	21	3-5	0-0	0-3	0-2-2	2	3	2	0	1	6
D19 at Northern Illinois	45	4-11	0-2	5-6	2-7-9	3	7	2	0	2	13
D22 at Binghamton	36	4-7	0-1	0-0	2-6-8	2	6	2	0	0	8
D29 Florida A&M	23	3-5	0-0	0-0	0-1-1	0	3	3	0	1	4
J3 Florida Atlantic	17	0-2	0-0	0-0	0-1-1	5	1	2	0	0	0
J7 at WKU	11	1-1	0-0	0-0	0-0-0	0	1	1	0	0	2
J9 at Marshall	14	1-3	0-0	0-0	0-3-3	0	1	0	0	1	2
J14 Louisiana Tech	16	2-4	0-1	0-0	0-3-3	1	4	0	0	0	4
J16 Southern Miss	16	0-3	0-0	1-2	1-2-3	1	0	0	0	0	1
J21 at UTSA	8	1-1	0-0	0-1	0-3-3	4	0	1	0	0	2
J23 at UTEP	19	2-6	0-2	1-3	0-3-3	0	3	1	0	1	5
J28 Charlotte	15	0-2	0-0	0-1	0-1-1	2	1	1	0	0	0
J30 Old Dominion	34	1-7	0-2	6-6	2-4-6	2	1	0	0	3	8
F4 at UAB	15	1-4	1-1	0-0	1-4-5	1	4	1	0	1	3
F6 at Middle Tennessee	23	2-3	0-0	0-0	1-3-4	1	1	2	0	0	4
F11 UTEP											
F13 UTSA											
F18 at North Texas											
F20 at Rice											
F27 at Florida Atlantic											
M3 UAB											
M5 Middle Tennessee											
M8 C-USA First Round											
M9 C-USA Second Round											
M10 C-USA Quarterfinals											
M11 C-USA Semifinals											
M12 C-USA Championship											

Career Statistics

Year	GP-GS	Min/Avg	Total FG-FGA	Pct	3-Point FG-FGA	Pct	FT-FTA	Pct	Rebounds Off-Def - Tot	Avg	PF-FO	Ast	TO	Bk	Stl	Pts/Avg
2015-16	24-15	473/19.7	36-89	.404	3-13	.231	28-46	.609	11-57-68	2.8	38-1	62	30	1	21	103/4.3
Total	24-15	473/19.7	36-89	.404	3-13	.231	28-46	.609	11-57-68	2.8	38-1	62	30	1	21	103/4.3



ELMO STEPHEN

■ Forward • 6-7 • 200 • Junior

■ Auburndale, Fla. • Tallahassee C.C. • Auburndale

5

Of Note

■ Is one of three players on the team that played at Tallahassee Community College, along with Eric Nottage and Cameron Smith ... Was sidelined the first nine games of the season due to a stress fracture in his right leg.

■ Saw his first action in an FIU uniform, against North Florida (Dec. 14) ... Scored three points and grabbed two rebounds - both on the offensive glass - in nine minutes.

■ Had a breakout game in just his second outing with the Panthers ... Poured in a career-high 15 points on 5-of-11 shooting from the field, including 4-of-8 from behind the three-point arc, against Northern Illinois (Dec. 19) ... Hit the game tying trey to send the game into overtime at the end of regulation.

■ Recorded a career-high 18 points on 6-of-10 shooting from the field - all from three-point range against Florida A&M (Dec. 29).

■ Scored nine points and grabbed a career-high nine rebounds in FIU's game at Marshall (Jan. 9).

■ Recorded his third double-digit scoring outing of the season with a 12-point effort at UAB (Feb. 4). Was 5-of-9 from the field and 2-of-4 from behind the three-point arc.

Career Highs

Points
18 vs. Florida A&M (12/29/15)

Rebounds
8 at Marshall (1/9/16)

Assists
1, 3X last at Marshall (1/9/16)

Steals
0

Blocked Shots
1 at Marshall (1/9/16)

Minutes
29, 2X at Marshall (1/9/16)

Field Goals
6 vs. Florida A&M (12/29/15)

Field Goals Attempts
11, 2X last at Marshall (1/9/16)

Three-Point Field Goals Made
6 vs. Florida A&M (12/29/15)

Three-Point Field Attempted
10 vs. Florida A&M (12/29/15)

Free Throws
1, 2X last at Northern Illinois (12/19/15)

Free Throw Attempts
2 vs. North Florida (12/14/15)

2015-16 Game-by-Game

Opponent	M	FG	3FG	FT	O-D-R	PF	A	TO	B	S	PTS
N13 Trinity Baptist											DNP - INJ
N16 Florida Memorial											DNP - INJ
N20 at James Madison											DNP - INJ
N21 vs. UT Martin											DNP - INJ
N22 vs. Oral Roberts											DNP - INJ
N25 LIU Brooklyn											DNP - INJ
N30 Stetson											DNP - INJ
D4 Elon											DNP - INJ
D6 Florida Gulf Coast											DNP - INJ
D14 at North Florida	9	0-8	0-3	1-2	2-0-2	1	0	1	0	0	3
D19 at Northern Illinois	29	5-11	4-8	1-1	2-1-3	4	0	4	0	0	15
D22 at Binghamton	13	0-4	0-3	1-2	0-0-0	0	1	0	0	0	1
D29 Florida A&M	21	6-10	6-10	0-0	0-1-1	3	0	1	1	0	18
J3 Florida Atlantic	21	2-5	2-4	0-0	0-2-2	0	1	0	0	0	6
J7 at WKU	14	1-2	1-2	1-2	1-0-1	4	0	1	0	1	4
J9 at Marshall	29	3-11	3-9	0-1	0-8-8	2	1	0	1	0	9
J14 Louisiana Tech	15	3-7	3-7	0-0	1-2-3	3	0	0	0	0	9
J16 Southern Miss	16	1-4	1-4	2-4	0-4-4	1	0	0	0	1	5
J21 at UTSA	21	2-8	2-8	1-4	0-4-4	0	0	0	0	0	7
J23 at UTEP	14	2-3	2-3	0-0	1-1-2	2	0	0	0	0	6
J28 Charlotte	20	2-6	0-2	0-0	2-1-3	2	0	0	0	1	4
J30 Old Dominion	20	2-7	1-4	2-2	3-1-4	2	0	0	0	0	7
F4 at UAB	23	5-9	2-4	0-0	0-2-2	1	0	0	0	0	12
F6 at Middle Tennessee	21	1-7	1-6	2-2	0-3-3	2	1	0	0	0	6
F11 UTEP											
F13 UTSA											
F18 at North Texas											
F20 at Rice											
F27 at Florida Atlantic											
M3 UAB											
M5 Middle Tennessee											
M8 C-USA First Round											
M9 C-USA Second Round											
M10 C-USA Quarterfinals											
M11 C-USA Semifinals											
M12 C-USA Championship											

Career Statistics

Year	GP-GS	Min/Avg	Total FG-FGA	Pct	3-Point FG-FGA	Pct	FT-FTA	Pct	Rebounds Off-Def - Tot	Avg	PF-FO	Ast	TO	Blk	Stl	Pts/Avg
2015-16	15-0	286/19.1	36-102	.353	28-77	.364	11-20	.550	12-30-42	2.8	27-0	4	7	2	3	111/7.4
Total	15-0	286/19.1	36-102	.353	28-77	.364	11-20	.550	12-30-42	2.8	27-0	4	7	2	3	111/7.4



HASSAN HUSSEIN

■ Forward • 6-9 • 205 • Sophomore
■ Lorton, Va. • Mt. Zion Prep

10

Of Note

■ Played 14 minutes in the season opener against Trinity Baptist (Nov. 13) and scored six points on 3-of-3 shooting from the field ... Also logged career highs with four rebounds and one assist ... Equalled his career-high for minutes played.

Career Highs

Points
8 at Marshall (2/26/15)

Rebounds
4 vs. Trinity Baptist (11/13/15)

Assists
1 vs. Trinity Baptist (11/13/15)

Steals
0

Blocked Shots
1, 2X last at Southern Miss (2/12/15)

Minutes
14 2X vs. Trinity Baptist (11/13/15)

Field Goals
4 at Marshall (2/26/15)

Field Goals Attempts
6 at Marshall (2/26/15)

Three-Point Field Goals Made
2, 2X last at Louisiana Tech (2/14/15)

Three-Point Field Attempted
0

Free Throws
2, 2X last at Louisiana Tech (2/14/15)

Free Throw Attempts
2, 2X last vs. Florida Memorial (11/16/15)

2015-16 Game-by-Game

Opponent	M	FG	3FG	FT	O-D-R	PF	A	TO	B	S	PTS
N13 Trinity Baptist	14	3-3	0-0	0-0	1-3-4	2	1	0	0	0	6
N16 Florida Memorial	12	1-3	0-0	2-2	0-1-1	1	0	1	0	0	3
N20 at James Madison					DNP - INJ						
N21 vs. UT Martin					DNP - INJ						
N22 vs. Oral Roberts					DNP - INJ						
N25 LIU Brooklyn					DNP - INJ						
N30 Stetson					DNP - INJ						
D4 Elon					DNP - INJ						
D6 Florida Gulf Coast					DNP - INJ						
D14 at North Florida					DNP - INJ						
D19 at Northern Illinois					DNP - INJ						
D22 at Binghamton					DNP - INJ						
D29 Florida A&M					DNP - INJ						
J3 Florida Atlantic					DNP - INJ						
J7 at WKU					DNP - INJ						
J9 at Marshall					DNP - INJ						
J14 Louisiana Tech					DNP - INJ						
J16 Southern Miss					DNP - INJ						
J21 at UTSA					DNP - INJ						
J23 at UTEP					DNP - INJ						
J28 Charlotte					DNP - INJ						
J30 Old Dominion					DNP - INJ						
F4 at UAB					DNP - INJ						
F6 at Middle Tennessee					DNP - INJ						
F11 UTEP											
F13 UTSA											
F18 at North Texas											
F20 at Rice											
F27 at Florida Atlantic											
M3 UAB											
M5 Middle Tennessee											
M8 C-USA First Round											
M9 C-USA Second Round											
M10 C-USA Quarterfinals											
M11 C-USA Semifinals											
M12 C-USA Championship											

Career Statistics

Year	GP-GS	Min/Avg	Total		3-Point		FT-FTA	Pct	Rebounds		PF	Ast	TO	Blk	Stl	Pts/Avg
			FG-FGA	Pct	FG-FGA	Pct			Off-Def-Tot	Avg						
2014-15	12-1	83/6.91	2-17	.706	0-0	.000	5-6	.833	5-6-11	0.9	10-0	0	3	2	0	29/2.4
2015-16	2-0	26/13.0	4-6	.667	0-0	.000	1-2	.500	1-4-5	2.5	3-0	1	1	0	0	9/4.5
Total	14-1	109/7.8	16-23	.696	0-0	.000	6-8	.750	6-10-16	1.1	13-0	1	4	2	0	38/2.7



RAY RODRIGUEZ

■ Guard • 6-2 • 195 • Junior

■ Miami, Fla. • North Florida • Hialeah Gardens

11

Of Note

■ Transferred to FIU after playing his first freshman season at North Florida (2012-13).

■ Got the starting nod in the season opener against Trinity Baptist (Nov. 13) and scored five points in 23 minutes.

■ Scored a season-high 10 points in FIU's win over UT Martin (Nov. 21) ... Was 3-of-5 from the field, with all of his field goal attempts coming from behind the three-point arc.

■ Followed his performance against UT Martin up with nine points, the next day against Oral Roberts (Nov. 22) ... Was 3-of-7 from the field, and 3-of-6 from three-point range against the Golden Eagles.

■ Had eight points against Florida Atlantic (Jan.3) on 2-of-4 shooting from the field, 1-of-3 from behind the arc, and 3-of-4 from the free-throw line.

Career Highs

Points
16 at Lipscomb (3/2/13)

Rebounds
5, 2X last vs. North Texas (2/21/15)

Assists
6 vs. Florida Memorial (11/21/14)

Steals
2 vs. Oral Roberts (11/22/15)

Blocked Shots
1, 2X last vs. Florida Memorial (11/21/14)

Minutes
34, 3X last vs. North Texas (2/21/15)

Field Goals
5, 2X last at Southern Miss (2/12/15)

Field Goals Attempts
8, 3X last at Southern Miss (2/12/15)

Three-Point Field Goals Made
4, 2X last vs. Rice (2/19/15)

Three-Point Field Attempted
8 at Georgia Southern (11/24/14)

Free Throws
6 vs. Florida Memorial (11/21/14)

Free Throw Attempts
6 vs. Florida Memorial (11/21/14)

2015-16 Game-by-Game

Opponent	M	FG	3FG	FT	O-D-R	PF	A	TO	B	S	PTS
N13 Trinity Baptist	23	1-3	1-2	2-2	0-2-2	2	0	0	0	1	5
N16 Florida Memorial	15	1-4	1-4	0-0	0-1-1	1	3	2	0	1	3
N20 at James Madison	13	1-3	1-3	0-0	0-1-1	0	1	0	0	0	3
N21 vs. UT Martin	18	3-5	3-5	1-3	0-0-0	0	2	0	0	0	10
N22 vs. Oral Roberts	31	3-7	3-6	0-0	0-0-0	2	2	4	0	2	9
N25 LIU Brooklyn	12	1-2	1-2	0-0	0-2-2	1	1	0	0	0	3
N30 Stetson	14	1-4	0-3	0-0	1-0-1	1	0	2	0	0	2
D4 Elon	17	1-3	1-3	0-0	0-0-0	1	1	0	0	0	3
D6 Florida Gulf Coast	13	2-4	0-2	0-0	0-2-2	0	0	0	0	1	4
D14 at North Florida											DNP
D19 at Northern Illinois											DNP - CD
D22 at Binghamton											DNP
D29 Florida A&M	14	1-5	1-5	0-0	1-2-3	1	3	3	0	1	3
J3 Florida Atlantic	21	2-4	1-3	3-4	0-3-3	1	3	2	0	1	8
J7 at WKU	16	0-4	0-4	0-0	0-1-1	1	1	1	0	0	0
J9 at Marshall	19	2-6	1-2	0-0	0-3-3	2	1	1	0	1	5
J14 Louisiana Tech	10	1-1	1-1	1-1	0-2-2	1	1	2	0	0	4
J16 Southern Miss	10	0-1	0-1	0-0	0-2-2	1	1	1	0	0	0
J21 at UTSA	10	1-3	1-2	0-0	0-1-1	1	1	0	0	0	3
J23 at UTEP	13	2-3	2-3	0-0	0-3-3	3	1	0	0	0	6
J28 Charlotte	8	1-3	0-2	0-0	0-0-0	2	0	1	0	0	2
J30 Old Dominion	6	0-1	0-1	0-0	0-0-0	1	0	0	0	0	0
F4 at UAB	12	0-0	0-0	0-0	0-0-0	0	2	3	0	0	0
F6 at Middle Tennessee											DNP - CD
F11 UTEP											
F13 UTSA											
F18 at North Texas											
F20 at Rice											
F27 at Florida Atlantic											
M3 UAB											
M5 Middle Tennessee											
M8 C-USA First Round											
M9 C-USA Second Round											
M10 C-USA Quarterfinals											
M11 C-USA Semifinals											
M12 C-USA Championship											

Career Statistics

Year	GP-GS	Min/Avg	Total FG-FGA	Pct	3-Point FG-FGA	Pct	FT-FTA	Pct	Rebounds Off-Def -Tot	Avg	PF-FD	Ast	TO	Bk	Stl	Pts/Avg
2012-13 (UNF)	32-0	290/9.1	28-79	.354	20-56	.357	2-3	.667	3-22-25	0.8	21-0	28	45	1	4	78/2.4
2013-14									Sat out the season due to NCAA transfer rules							
2014-15	32-7	675/21.1	48-129	.372	37-103	.359	22-32	.688	8-48-56	1.8	41-0	50	41	1	12	155/4.8
2015-16	20-4	295/14.8	24-67	.358	18-54	.333	7-10	.700	2-25-27	1.4	22-0	24	22	0	8	73/3.7
Total	84-11	1260/15.0	100-275	.364	75-213	.352	31-47	.659	13-95-108	1.3	84-0	102	108	2	24	306/3.6



ERIC NOTTAGE

■ Guard • 6-2 • 180 • Sophomore

■ Miami, Fla. • Tallahassee C.C. • Miami Northwestern

12

Of Note

■ Joins Elmo Stephen and Cameron Smith as current FIU players that played at Tallahassee Community College last season ... Earned the start in his first game with the Panthers and scored three points ... Was one of three players to hand out three assists in the contest.

■ Had a career-high five assists vs. Florida Memorial (Nov. 16).

■ Tallied a, then, career-high eight points vs. Oral Roberts (Nov. 20).

■ Posted a career-high 15 points on a perfect 4-of-4 from the field, including 3-of-3 from three-point range, and 4-of-4 from the charity stripe.

■ Fell one-point shy of tying his career-high when he netted 14 points on 4-of-5 shooting from the field, including 4-of-4 from three-point range, against WKU (Jan. 7) ... Hit two free throws with six seconds left to help secure the win.

■ Dished out a career-high six assists against Louisiana Tech (Jan. 14).

Career Highs

Points

15 vs. LIU Brooklyn (11/25/15)

Rebounds

9 vs. Stetson (11/30/15)

Assists

6 vs. Louisiana Tech (1/14/16)

Steals

3 vs. Trinity Baptist (11/13/15)

Blocked Shots

1 at Northern Illinois (12/19/15)

Minutes

32 vs. Oral Roberts (11/22/15)

Field Goals

4, 3X last at WKU (1/7/16)

Field Goals Attempts

10 vs. Stetson (11/30/15)

Three-Point Field Goals Made

4 at WKU (1/7/16)

Three-Point Field Attempted

6, 2X last vs. Stetson (11/30/15)

Free Throws

4, 2X last at Northern Illinois (12/19/15)

Free Throw Attempts

5 at Northern Illinois (12/19/15)

2015-16 Game-by-Game

Opponent	M	FG	3FG	FT	O-D-R	PF	A	TO	B	S	PTS
N13 Trinity Baptist	26	1-2	1-2	0-0	0-1-1	2	3	1	0	0	3
N16 Florida Memorial	28	0-1	0-1	1-2	0-3-3	1	5	1	0	2	1
N20 at James Madison	19	2-5	2-4	1-3	0-2-2	4	3	3	0	0	7
N21 vs. UT Martin	31	1-3	1-3	0-0	1-1-2	2	2	2	0	1	3
N22 vs. Oral Roberts	32	3-9	2-6	0-0	1-5-6	4	1	2	0	0	8
N25 LIU Brooklyn	23	4-4	3-3	4-4	0-3-3	3	0	2	0	0	15
N30 Stetson	40	4-10	3-6	0-0	3-6-9	2	4	3	0	2	11
D4 Elon	25	2-8	1-4	0-0	1-2-3	1	3	1	0	1	5
D6 Florida Gulf Coast	28	1-4	1-3	2-3	1-4-5	2	3	0	0	0	5
D14 at North Florida	19	1-3	1-3	0-0	1-3-4	1	3	0	0	0	3
D19 at Northern Illinois	27	0-3	0-3	4-5	0-2-2	4	4	1	1	0	1
D22 at Binghamton	11	1-2	0-1	0-0	0-2-2	1	0	2	0	0	2
D29 Florida A&M	18	1-3	0-1	0-0	1-4-5	1	5	0	0	0	2
J3 Florida Atlantic	11	0-2	0-2	0-0	0-0-0	2	1	1	0	0	0
J7 at WKU	22	4-5	4-4	2-2	1-2-3	1	2	1	0	1	14
J9 at Marshall	13	1-2	0-0	0-0	0-1-1	3	0	3	0	2	2
J14 Louisiana Tech	19	1-1	0-0	0-0	1-3-4	1	6	0	0	0	2
J16 Southern Miss	18	0-2	0-2	0-0	0-0-0	5	2	0	0	0	0
J21 at UTSA	29	2-4	2-4	1-2	0-7-7	1	3	1	0	1	7
J23 at UTEP	20	1-3	1-2	0-0	0-7-7	3	5	3	0	2	3
J28 Charlotte	23	1-3	1-3	1-2	0-3-3	1	0	4	0	1	4
J30 Old Dominion	6	0-0	0-0	0-0	0-2-2	0	0	1	0	0	0
F4 at UAB	13	2-3	0-1	2-2	0-3-3	2	1	4	0	0	6
F6 at Middle Tennessee	17	1-2	0-0	1-2	2-1-3	0	3	0	0	1	3
F11 UTEP											
F13 UTSA											
F18 at North Texas											
F20 at Rice											
F27 at Florida Atlantic											
M3 UAB											
M5 Middle Tennessee											
M8 C-USA First Round											
M9 C-USA Second Round											
M10 C-USA Quarterfinals											
M11 C-USA Semifinals											
M12 C-USA Championship											

Career Statistics

			Total		3-Point				Rebounds							
Year	GP-GS	Min/Avg	FG-FGA	Pct	FG-FGA	Pct	FT-FTA	Pct	Off-Def-Tot	Avg	PF-FD	Ast	TO	Blk	Stl	Pts/Avg
2015-16	24-9	498/20.8	34-84	.405	23-58	.397	19-27	.704	13-69-82	3.4	47-1	62	33	1	14	110/4.6
Total	24-9	498/20.8	34-84	.405	23-58	.397	19-27	.704	13-69-82	3.4	47-1	62	33	1	14	110/4.6



ADRIAN DIAZ

■ Forward • 6-11 • 230 • Senior

■ Miami, Fla. • Kansas State • Hialeah-Miami Lakes

20

Of Note

■ Transferred to FIU after playing his first two collegiate seasons at Kansas State (2011-12, 2012-13). ■ Recorded his seventh career double-double in the season-opener against Trinity Baptist (Nov. 13) with 15 points and 11 rebounds ... Was 5-of-8 - for 62.5 percent shooting - from the field and from the free throw line ... Rejected four shots in the game ... Tied his career-high with three steals. ■ Had another big outing with 17-points and a career-high 14 rebounds - six on the offensive boards - against Florida Memorial (Nov. 16), for his second straight double-double, and the eighth of his career ... Shot 60 percent (6-for-10) from the field. ■ Turned in his third consecutive double-double with a 12-point, 10-rebound effort against James Madison (Nov. 20) ... Was 5-for-6 from the field in 28 minutes. ■ Was named the Conference USA Player of the Week for the week ending Nov. 22 ... Averaged 15 points, 11 rebounds and 4.3 blocks per game in four games, as the Panthers logged a 2-2 record. ■ Was also selected to the JMU Men Against Breast Cancer All-Tournament Team ... Averaged 14.3 points, 10.0 rebounds and 4.7 blocked shots-per- game during the three-day event, while also shooting 58.1 percent (18-for-31) from the floor. ■ Became FIU's all-time leader in blocked shots against Stetson (Nov. 30) surpassing Dwight Stewart (1988-93) and his 126 career rejections ... Had six blocks against the Hatters to go along with a season-high 24 points. ■ Posted his first double-double since Nov. 22 vs. Oral Roberts (14 pts., 13 rbs.) when he logged 16 points and a career-high 18 rebounds at Binghamton (Dec. 22) ... Was 6-of-6 from the field and 4-of-7 from the free throw line. ■ Poured in 23 points and grabbed 15 rebounds against Florida Atlantic (Jan. 3) in the Conference USA opener ... Had three points in the first half, however started the second half scoring the first 12 points and 18 of the first 20. ■ Diaz became the league's first three-time recipient, this season, of the Conference USA Player of the Week honor (shared the honor), when he was recognized for the week ending Jan. 3 ... Diaz averaged 18.0 points, 10.0 rebounds and 3.0 blocked shots per game in helping FIU to a 2-0 record during the week. ■ Posted his third 20-point outing of the season, with a 20-point performance at UTEP on Jan. 23 ... Was 7-of-10 against the Miners from the field, and 6-of-8 from the free throw line. ■ Poured in a team-high 21 points, on 8-of-11 (72.7 percent) shooting from the field against Old Dominion (Jan. 30) ... Grabbed his 401st career rebound at FIU.

Career Highs

Points
33 at Georgia Southern (11/24/14)

Rebounds
18 at Binghamton (12/22/15)

Assists
4 vs. Florida Memorial (11/21/14)

Steals
3, 4X last vs. FGCU (12/6/15)

Blocked Shots
13 vs. UAB (3/7/15)

Minutes
44 vs. Oral Roberts (11/22/15)

Field Goals
13 at Hartford (12/21/14)

Field Goals Attempts
16, 2X last vs. Oral Roberts (11/22/15)

Three-Point Field Goals Made
0

Three-Point Field Attempted
0

Free Throws
11 vs. Florida Atlantic (1/3/16)

Free Throw Attempts
17 vs. Florida Atlantic (1/3/16)

2015-16 Game-by-Game

Opponent	M	FG	3FG	FT	O-D-R	PF	A	TO	B	S	PTS
N13 Trinity Baptist	27	5-8	0-0	5-8	1-10-11	1	0	0	4	3	15
N16 Florida Memorial	33	6-10	0-0	5-8	6-8-14	2	2	4	3	0	17
N20 at James Madison	28	5-6	0-0	2-6	2-8-10	4	1	2	4	1	12
N21 vs. UT Martin	33	6-9	0-0	5-7	3-4-7	4	0	2	5	2	17
N22 vs. Oral Roberts	44	7-16	0-0	0-2	2-11-13	2	0	3	5	0	14
N25 LIU Brooklyn	22	2-6	0-0	5-8	1-3-4	4	1	4	4	1	9
N30 Stetson	30	12-14	0-0	0-4	5-4-9	4	2	2	6	0	24
D4 Elon	35	7-12	0-0	1-2	3-4-7	2	0	3	2	0	15
D6 Florida Gulf Coast	40	8-12	0-0	3-12	2-7-9	4	1	0	7	3	19
D14 at North Florida	24	8-11	0-0	3-7	6-1-7	3	0	1	1	0	19
D19 at Northern Illinois	17	3-7	0-0	1-2	3-1-4	5	0	3	1	0	7
D22 at Binghamton	37	6-6	0-0	4-7	5-13-18	3	2	3	4	0	16
D29 Florida A&M	19	6-7	0-0	1-2	3-2-5	4	1	0	3	1	13
J3 Florida Atlantic	40	6-8	0-0	11-17	6-9-15	3	2	4	3	2	23
J7 at WKU	25	4-6	0-0	8-8	0-4-4	4	1	2	2	0	16
J9 at Marshall	25	8-11	0-0	0-0	3-5-8	5	0	0	0	0	16
J14 Louisiana Tech	36	4-6	0-0	3-5	1-3-4	3	1	3	4	1	11
J16 Southern Miss	27	5-9	0-0	9-11	4-3-7	4	1	2	2	1	19
J21 at UTSA	17	4-5	0-0	4-5	1-4-5	4	0	1	1	0	12
J23 at UTEP	33	7-10	0-0	6-8	2-3-5	3	1	0	1	0	20
J28 Charlotte	35	7-10	0-0	3-4	2-2-4	5	1	2	8	1	17
J30 Old Dominion	36	8-11	0-0	5-7	3-0-3	4	1	0	2	0	21
F4 at UAB	33	5-8	0-0	4-4	1-5-6	2	2	6	5	2	14
F6 at Middle Tennessee	28	4-7	0-0	0-1	1-4-5	4	2	2	2	0	8
F11 UTEP											
F13 UTSA											
F18 at North Texas											
F20 at Rice											
F27 at Florida Atlantic											
M3 UAB											
M5 Middle Tennessee											
M8 C-USA First Round											
M9 C-USA Second Round											
M10 C-USA Quarterfinals											
M11 C-USA Semifinals											
M12 C-USA Championship											

Career Statistics

Year	GP-GS	Min/Avg	Total		3-Point		Rebounds		PF	Ft	Ast	TO	Blk	Stl	Pts/Avg
			FG-FGA	Pct	FG-FGA	Pct	Off-Def-Tot	Avg							
2011-12 (KSU)	23-0	231/10.0	31-55	.564	0-0	.000	12-26	.462	34-20-54	2.3	34-0	9	22	10	74/3.2
2012-13 (KSU)	26-0	201/7.7	26-49	.531	0-0	.000	18-28	.643	26-15-41	1.6	35-1	7	15	5	70/2.7
2013-14							Sat out the season due to NCAA transfer rules								
2014-15	33-33	1033/31.3	164-272	.603	0-0	.000	101-176	.574	106-122-228	6.9	126-8	44	85	99	429/13.0
2015-16	24-24	724/30.2	143-215	.665	0-0	.000	88-145	.607	66-118-184	7.7	83-3	22	49	79	374/15.6
Total	106-57	2289/21.6	364-591	.616	0-0	.000	219-375	.584	232-275-507	4.8	278-12	82	171	193	947/8.9



CAMERON SMITH

■ Forward • 6-7 • 210 • Sophomore

■ Tallahassee, Fla. • Tallahassee C.C. • Leon

24

Of Note

■ Joins Eric Nottage and Elmo Stephen as one of three current players to play at Tallahassee Community College last season ... Played 11 minutes in the season opener against Trinity Baptist (Nov. 13) scoring two points.

■ Posted career-highs in points (14) and rebounds (9) against Oral Roberts (Nov. 22).

■ Recorded his first career double-double with an 11-point, 12-rebound effort at North Florida (Dec. 14) ... Was 4-of-6 from the field and 3-of-3 from the charity stripe in 21 minutes against the Ospreys.

Career Highs

Points

14 vs. Oral Roberts (11/22/15)

Rebounds

12 vs. North Florida (12/14/15)

Assists

2 vs. Oral Roberts (11/22/15)

Steals

0

Blocked Shots

2, 4X last at UTSA (1/21/16)

Minutes

41 vs. Oral Roberts (11/22/15)

Field Goals

5 vs. Oral Roberts (11/22/15)

Field Goals Attempts

12 vs. Oral Roberts (11/22/15)

Three-Point Field Goals Made

0

Three-Point Field Attempted

0

Free Throws

4, 2X last vs. FGCU (12/6/15)

Free Throw Attempts

6 vs. Oral Roberts (11/22/15)

2015-16 Game-by-Game

Opponent	M	FG	3FG	FT	O-D-R	PF	A	TO	B	S	PTS
N13 Trinity Baptist	11	1-2	0-0	0-0	0-2-2	2	0	0	0	0	2
N16 Florida Memorial					DNP - INJ						
N20 at James Madison	9	0-0	0-0	0-0	0-0-0	3	0	1	0	0	0
N21 vs. UT Martin	15	1-1	0-0	0-1	0-0-5	3	0	1	0	2	2
N22 vs. Oral Roberts	41	5-12	0-0	4-6	4-5-9	4	2	2	2	0	14
N25 LIU Brooklyn	13	2-2	0-0	0-0	0-2-2	3	0	1	2	0	4
N30 Stetson	20	2-3	0-0	0-1	2-2-4	2	1	0	2	0	4
D4 Elon	8	2-2	0-0	0-1	2-2-4	0	0	1	0	0	4
D6 Florida Gulf Coast	15	2-4	0-0	4-4	1-1-2	1	0	0	1	0	8
D14 at North Florida	21	4-6	0-0	3-3	5-7-12	2	0	1	0	0	11
D19 at Northern Illinois	12	0-0	0-0	0-0	0-2-2	2	0	1	0	0	0
D22 at Binghamton	3	0-0	0-0	0-0	0-0-0	1	0	0	0	0	0
D29 Florida A&M	22	2-2	0-0	0-0	1-8-9	3	1	3	2	0	4
J3 Florida Atlantic					DNP - INJ						
J7 at WKU					DNP - INJ						
J9 at Marshall					DNP - INJ						
J14 Louisiana Tech	5	0-1	0-0	0-0	0-4-4	0	1	1	0	0	0
J16 Southern Miss	11	0-0	0-0	0-0	0-1-1	1	0	0	1	1	0
J21 at UTSA	23	1-2	0-0	1-2	1-2-3	3	0	1	2	0	3
J23 at UTEP	7	0-0	0-0	0-0	0-1-1	0	0	0	0	0	0
J28 Charlotte	5	0-0	0-0	0-0	0-1-1	0	0	0	1	0	0
J30 Old Dominion	7	0-0	0-0	0-0	0-1-1	0	1	0	0	0	0
F4 at UAB	8	0-2	0-0	0-0	0-2-2	1	0	0	0	0	0
F6 at Middle Tennessee	11	0-0	0-0	0-0	0-0-0	2	0	0	0	0	0
F11 UTEP											
F13 UTSA											
F18 at North Texas											
F20 at Rice											
F27 at Florida Atlantic											
M3 UAB											
M5 Middle Tennessee											
M8 C-USA First Round											
M9 C-USA Second Round											
M10 C-USA Quarterfinals											
M11 C-USA Semifinals											
M12 C-USA Championship											

Career Statistics

Year	GP-GS	Min/Avg	Total		3-Point		FT-FTA		Rebounds		PF	Ast	TO	Blk	Stl	Pts/Avg
			FG-FGA	Pct	FG-FGA	Pct	Pct	Pct	Off-Def-Tot	Avg						
2015-16	20-1	272/13.6	22-39	.564	0-0	.000	12-18	.667	16-48-64	3.2	35-0	6	13	13	3	56/2.8
Total	20-1	272/13.6	22-39	.564	0-0	.000	12-18	.667	16-48-64	3.2	35-0	6	13	13	3	56/2.8



MICHAEL DOUGLAS

■ Forward • 6-5 • 190 • Freshman
■ Sachse, Texas • Sachse

31

Of Note

■ Scored three points and blocked two shots in nine minutes against Trinity Baptist in the season opener (Nov. 13).

■ Pulled down a career-high seven rebounds against James Madison (Nov. 20) in 14 minutes of action.

■ Had a career night at UAB (Feb. 4) pouring in a career-high 12 points on 4-of-6 shooting from the field, and 2-of-4 from behind the three-point arc and the free throw line ... Also grabbed six rebounds against the Blazers.

Career Highs

Points
12 at UAB (2/4/16)

Rebounds
7 vs. James Madison (11/20/15)

Assists
1 vs. LIU Brooklyn (11/25/15)

Steals
1 at UAB (2/4/16)

Blocked Shots
2 vs. Trinity Baptist (11/13/15)

Minutes
23 at UAB (2/4/16)

Field Goals
4 at UAB (2/4/16)

Field Goals Attempts
6 at UAB (2/4/16)

Three-Point Field Goals Made
2 at UAB (2/4/16)

Three-Point Field Attempted
4, 2X last at UAB (2/4/16)

Free Throws
2, 2X last at UAB (2/4/16)

Free Throw Attempts
6 vs. Florida Memorial (11/16/15)

2015-16 Game-by-Game

Opponent	M	FG	3FG	FT	O-D-R	PF	A	TO	B	S	PTS
N13 Trinity Baptist	9	1-2	1-2	0-0	0-1-1	0	0	0	2	0	3
N16 Florida Memorial	10	1-2	1-2	2-6	0-2-2	1	0	0	0	0	5
N20 at James Madison	14	0-1	0-1	0-1	0-7-7	2	0	0	0	0	0
N21 vs. UT Martin	8	0-0	0-0	0-0	0-0-0	0	0	0	0	0	0
N22 vs. Oral Roberts	6	0-2	0-2	0-0	0-1-1	1	0	0	0	0	0
N25 LIU Brooklyn	6	0-1	0-1	0-0	0-0-0	0	1	0	0	0	0
N30 Stetson	4	0-1	0-1	0-0	0-0-0	0	0	0	0	0	0
D4 Elon	7	0-2	0-0	0-0	1-0-1	0	0	2	0	0	0
D6 Florida Gulf Coast					DNP - CD						
D14 at North Florida	15	0-5	0-4	0-0	0-2-2	1	1	0	0	0	0
D19 at Northern Illinois	6	0-1	0-1	0-0	0-1-1	0	0	0	0	1	0
D22 at Binghamton	11	0-1	0-1	0-0	0-0-0	2	0	0	0	0	0
D29 Florida A&M					DNP - INJ						
J3 Florida Atlantic					DNP - INJ						
J7 at WKU	2	0-0	0-0	0-0	0-0-0	0	0	0	0	0	0
J9 at Marshall	2	1-1	0-0	0-0	1-0-1	1	0	0	0	0	2
J14 Louisiana Tech	1	0-0	0-0	0-0	0-0-0	0	0	0	0	0	0
J16 Southern Miss					DNP - INJ						
J21 at UTSA	11	1-3	0-2	0-1	0-1-1	3	0	1	0	0	2
J23 at UTEP	1	0-0	0-0	0-0	0-0-0	0	0	0	0	0	0
J28 Charlotte					DNP - CD						
J30 Old Dominion					DNP - CD						
F4 at UAB	23	4-6	2-4	2-4	3-3-6	1	0	0	1	1	12
F6 at Middle Tennessee	11	2-3	0-0	0-0	0-3-3	0	0	0	0	0	4
F11 UTEP											
F13 UTSA											
F18 at North Texas											
F20 at Rice											
F27 at Florida Atlantic											
M3 UAB											
M5 Middle Tennessee											
M8 C-USA First Round											
M9 C-USA Second Round											
M10 C-USA Quarterfinals											
M11 C-USA Semifinals											
M12 C-USA Championship											

Career Statistics

Year	GP-GS	Min/Avg	Total		3-Point		FT-FTA		Rebounds		PF	Ast	TO	Blk	Stl	Pts/Avg
			FG-FGA	Pct	FG-FGA	Pct	Pct	Pct	Off-Def - Tot	Avg						
2015-16	18-0	142/7.9	10-31	.323	4-21	.190	4-12	.333	5-21-26	1.4	12-0	2	3	3	2	28/1.6
Total	18-0	142/7.9	10-31	.323	4-21	.190	4-12	.333	5-21-26	1.4	12-0	2	3	3	2	28/1.6



DAVIYON DRAPER

■ Forward • 6-7 • 217 • Junior

■ Los Angeles, Calif. • Antelope Valley College • Locke

32

Of Note

■ Had a big night in the season opener against Trinity Baptist (Nov. 13) scoring 12 points and grabbing four rebounds ... Shot 6-of-11 from the field (54.5 percent) from the field in 23 minutes.

■ Led FIU in scoring with 19 points, on 9-of-17 shooting from the field, and grabbed six rebounds against Florida Memorial (Nov. 16).

■ Found himself in double figures in the scoring column with 17 points against James Madison (Nov. 20) ... Was 6-for-12 from the field, including 1-for-2 from behind the three-point arc, and 4-for-6 from the free-throw line ... Followed that up with a 19-point effort against UT Martin (Nov. 21).

■ Recorded his second career double-double, for FIU, with a 10-point, 10-rebound performance against Northern Illinois (Dec. 19) ... Logged 46 of a possible 40 minutes during the double-overtime tilt.

■ Posted his second straight double-double, and the third of his career with a 13-point, 10-rebound outing at Binghamton (Dec. 22).

■ Recorded his third double-double in four games with 15 points and a career-high 15 rebounds against Florida Atlantic (Jan.3) ... Was 7-of-13 from the field and 1-of-3 from behind the three-point arc.

■ Tied his career-high with 21 points - including 14 in the first half - on 10-of-19 shooting from the field against WKU (Jan. 7).

■ One game after tying his career-high for points, he surpassed the mark with a 25-point effort at Marshall (Jan. 9) ... Draper was 11-of-21 from the field and 3-of-4 from the free-throw line ... He also grabbed five rebounds and had three assists.

■ Logged his second straight double-double with a 17-point, 10-rebound performance at UTEP on Jan. 23.

■ Scored 19 points - on 9-of-17 (52.9 percent) shooting from the field - and grabbed a team-high eight rebounds against Old Dominion (Jan. 30) ... Also had three assists, two blocked shots and two steals.

■ Tied his career-high with 25 points at Middle Tennessee (Feb. 6) ... Also had eight rebounds against the Blue Raiders.

Career Highs

Points
25, 2X last at Middle Tennessee (2/6/16)

Rebounds
15 vs. Florida Atlantic (1/3/16)

Assists
6 at UTEP (1/23/16)

Steals
4 vs. Middle Tennessee (3/5/15)

Blocked Shots
2, 7X last vs. FGCU (12/6/15)

Minutes
46 at Northern Illinois (12/19/15)

Field Goals
11, 2X last at Middle Tennessee (2/6/16)

Field Goals Attempts
19 at WKU (1/7/16)

Three-Point Field Goals Made
3 at Southern Miss (2/12/15)

Three-Point Field Attempted
5 vs. UT Martin (11/21/15)

Free Throws
7, 2X last vs. Southern Miss (1/16/16)

Free Throw Attempts
8 vs. UT Martin (11/21/15)

2015-16 Game-by-Game

Opponent	M	FG	3FG	FT	O-D-R	PF	A	TO	B	S	PTS
N13 Trinity Baptist	23	6-11	0-1	0-0	0-4-4	2	0	3	1	0	12
N16 Florida Memorial	31	9-17	0-2	1-2	2-4-6	0	1	3	1	3	19
N20 at James Madison	31	6-12	1-2	4-6	1-3-4	5	1	0	0	1	17
N21 vs. UT Martin	32	5-13	2-5	7-8	3-4-7	3	1	5	0	1	19
N22 vs. Oral Roberts					DNP						
N25 LIU Brooklyn	36	5-15	2-5	4-6	1-4-5	1	3	3	0	3	16
N30 Stetson	27	7-12	1-1	0-0	0-6-6	2	3	2	0	0	15
D4 Elon	37	3-10	1-2	1-4	0-5-5	3	1	3	1	1	8
D6 Florida Gulf Coast	33	2-9	2-3	4-4	0-4-4	1	3	7	2	2	10
D14 at North Florida	35	3-10	1-2	3-5	2-5-7	4	0	0	0	0	10
D19 at Northern Illinois	46	4-13	0-1	2-4	1-9-10	4	2	2	0	1	10
D22 at Binghamton	35	5-9	1-2	2-2	1-9-10	4	3	1	0	0	13
D29 Florida A&M	31	3-11	0-1	0-0	0-6-6	1	2	0	0	1	6
J3 Florida Atlantic	38	7-13	1-3	0-0	3-12-15	1	0	1	1	0	15
J7 at WKU	40	10-19	0-1	1-1	2-4-6	2	3	0	1	0	21
J9 at Marshall	36	11-21	0-1	3-4	3-2-5	5	3	2	0	0	25
J14 Louisiana Tech	32	8-13	1-2	1-2	1-2-3	2	2	2	1	0	18
J16 Southern Miss	34	3-11	0-3	7-7	2-5-7	2	1	1	1	3	13
J21 at UTSA	36	4-12	0-0	3-3	5-7-12	0	3	2	1	3	11
J23 at UTEP	38	7-16	2-4	1-1	2-8-10	3	6	3	0	3	17
J28 Charlotte	37	10-15	2-3	2-3	2-5-7	2	4	3	0	2	24
J30 Old Dominion	37	9-17	0-2	1-2	0-8-8	3	3	2	2	2	19
F4 at UAB	39	7-14	1-2	1-4	1-6-7	4	3	3	2	2	16
F6 at Middle Tennessee	29	11-18	2-3	1-2	0-8-8	2	1	5	1	0	25
F11 UTEP											
F13 UTSA											
F18 at North Texas											
F20 at Rice											
F27 at Florida Atlantic											
M3 UAB											
M5 Middle Tennessee											
M8 C-USA First Round											
M9 C-USA Second Round											
M10 C-USA Quarterfinals											
M11 C-USA Semifinals											
M12 C-USA Championship											

Career Statistics

Year	GP-GS	Min/Avg	Total		3-Point		FT-FTA	Pct	Rebounds		PF	Ast	TO	Blk	Stl	Pts/Avg
			FG-FGA	Pct	FG-FGA	Pct			Off-Def-Tot	Avg						
2014-15	31-22	836/27.0	100-225	.444	9-25	.360	61-85	.718	33-124-157	5.1	85-3	35	63	22	49	270/8.7
2015-16	23-23	793/34.5	145-311	.466	20-51	.392	49-70	.700	32-130-162	7.0	59-2	49	53	15	28	359/15.6
Total	54-45	1629/30.2	245-536	.457	29-76	.382	110-155	.710	65-254-319	5.9	144-5	84	116	37	77	629/11.6



NATE BROWN BULL

■ Center • 7-1 • 215 • Freshman
■ Kyle, S.D. • Little Wound

34

Of Note

■ Saw the first action of his collegiate career, playing three minutes and grabbing one rebound against Florida Memorial (Nov. 16).

Career Highs

Points	0
Rebounds	1, 2X last vs. Oral Roberts (11/21/15)
Assists	0
Steals	0
Blocked Shots	0
Minutes	3 vs. Florida Memorial (11/16/15)
Field Goals	0
Field Goals Attempts	1 vs. Oral Roberts (11/22/15)
Three-Point Field Goals Made	0
Three-Point Field Attempted	0
Free Throws	0
Free Throw Attempts	0

2015-16 Game-by-Game

Opponent	M	FG	3FG	FT	O-D-R	PF	A	TO	B	S	PTS
N13 Trinity Baptist											DNP - INJ
N16 Florida Memorial	3	0-0	0-0	0-0	0-1-1	1	0	0	0	0	0
N20 at James Madison	0+	0-0	0-0	0-0	0-0-0	0	0	0	0	0	0
N21 vs. UT Martin											DNP - CD
N22 vs. Oral Roberts	1	0-1	0-0	0-0	0-1-1	1	0	0	0	0	0
N25 LIU Brooklyn	2	0-0	0-0	0-0	0-0-0	0	0	0	0	0	0
N30 Stetson											DNP - CD
D4 Elon											DNP - INJ
D6 Florida Gulf Coast											DNP - INJ
D14 at North Florida											DNP - INJ
D19 at Northern Illinois											DNP - INJ
D22 at Binghamton											DNP - INJ
D29 Florida A&M											DNP - INJ
J3 Florida Atlantic											DNP - INJ
J7 at WKU											DNP - INJ
J9 at Marshall											DNP - INJ
J14 Louisiana Tech											DNP - INJ
J16 Southern Miss											DNP - INJ
J21 at UTSA											DNP - INJ
J23 at UTEP											DNP - INJ
J28 Charlotte											DNP - INJ
J30 Old Dominion											DNP - INJ
F4 at UAB											DNP - INJ
F6 at Middle Tennessee											DNP - INJ
F11 UTEP											
F13 UTSA											
F18 at North Texas											
F20 at Rice											
F27 at Florida Atlantic											
M3 UAB											
M5 Middle Tennessee											
M8 C-USA First Round											
M9 C-USA Second Round											
M10 C-USA Quarterfinals											
M11 C-USA Semifinals											
M12 C-USA Championship											

Career Statistics

Year	GP-GS	Min/Avg	Total FG-FGA	Pct	3-Point FG-FGA	Pct	FT-FTA	Pct	Rebounds Off-Def-Tot	Avg	PF-F0	Ast	TO	Blk	Stl	Pts/Avg
2015-16	4-0	6/1.5	0-1	.000	0-0	.000	0-0	.000	0-2-2	0.7	2-0	0	0	0	0	0/0.0
Total	4-0	6/1.5	0-1	.000	0-0	.000	0-0	.000	0-2-2	0.7	2-0	0	0	0	0	0/0.0

BOX SCORES



GAME ONE TRINITY BAPTIST FIU

NOVEMBER 13, 2015

39
71

Lime Court at FIU Arena (1,090)
Miami, Fla.

Official Basketball Box Score -- Game Totals -- Final Statistics

TBC vs FIU

11/13/15 7:20 PM at FIU Arena (Miami, Fla.)

TBC 39 • 2-2

#	Player	Total		3-Ptr		Rebounds		PF	TP	A	T	Blk	Stl	Min
		FG	FGA	FT	FTA	Off	Def							
00	PERRY, Marquell	2	8	2	4	0	1	2	8	0	0	0	0	32
05	TUCKER, Brandon	0	4	0	0	1	5	6	3	1	1	0	0	26
10	ANTOINE, Darnel	2	10	0	2	0	0	0	2	4	2	2	0	28
11	BUSH, Enrique	3	8	2	4	1	3	4	1	9	2	3	0	37
15	JOHNSON, Ernest	1	3	0	0	4	2	6	2	3	0	2	0	31
01	DIXON, Marcus	0	3	0	1	0	5	5	3	0	2	0	0	6
21	KOSS, Deshaun	1	4	1	3	0	0	2	2	3	0	1	0	10
22	RANDOLPH, Michael	1	2	0	0	1	2	3	5	1	2	0	0	9
23	BURRUS, Shelton	2	7	1	4	1	0	1	2	6	1	4	0	15
30	FISHER, Daries	1	3	1	3	0	1	2	0	3	0	0	0	6
Team														200
Totals		13	52	7	23	6	14	25	39	18	39	8	15	

FG % 1st Half: 6-26 23.1% 2nd half: 7-26 26.9% Game: 13-52 25.0%
3FG % 1st Half: 3-12 25.0% 2nd half: 4-11 36.4% Game: 7-23 30.4%
FT % 1st Half: 4-9 44.4% 2nd half: 2-5 40.0% Game: 6-14 42.9%

Deadball
Rebounds
4

FIU 71 • 1-0

#	Player	Total		3-Ptr		Rebounds		PF	TP	A	T	Blk	Stl	Min
		FG	FGA	FT	FTA	Off	Def							
01	BOSWELL, Jason	3	7	0	3	1	1	2	7	3	1	0	0	27
11	RODRIGUEZ, Ray	1	3	1	2	0	2	2	5	0	0	0	1	23
12	NOTTAGE, Eric	1	2	1	2	0	1	1	2	3	1	0	0	26
20	DIAZ, Adrian	5	8	0	0	1	10	11	1	15	0	0	4	27
32	DRAPER, Daviyon	6	11	0	0	0	4	4	2	12	3	1	0	23
02	MCGILL, Donte	3	11	0	3	2	1	2	0	8	3	0	0	21
04	WILLIAMS, Kimar	3	4	0	0	4	1	4	5	10	5	0	0	19
10	HUSSEIN, Hassan	3	3	0	0	0	1	3	4	2	6	1	0	14
24	SMITH, Cameron	1	2	0	0	0	2	2	2	0	0	0	0	11
31	DOUGLAS, Michael	1	2	1	2	0	1	1	0	3	0	0	2	9
Team														200
Totals		27	53	3	13	14	22	6	31	37	12	7	15	

FG % 1st Half: 12-28 42.9% 2nd half: 15-25 60.0% Game: 27-53 50.9%
3FG % 1st Half: 1-6 16.7% 2nd half: 2-7 28.6% Game: 3-13 23.1%
FT % 1st Half: 9-13 69.2% 2nd half: 5-7 71.4% Game: 14-22 63.6%

Deadball
Rebounds
8

Officials: Clyde Owens, Bryan McFitz, Kyle Regetz

Technical fouls: TBC: None, FIU: None.

Attendance: 1090

Score by periods	1st	2nd	Total
TBC	19	20	39
FIU	34	37	71

Last FG - TBC 2nd-04:00, FIU 2nd-02:12.
Largest lead - TBC None, FIU by 52 2nd-02:12.
TBC led for 00:00, FIU led for 40:00. Game was tied for 00:00.

Score tied - 0 times.
Lead changed - 0 times.



GAME TWO FLORIDA MEMORIAL FIU

NOVEMBER 16, 2015

51
67

Lime Court at FIU Arena (1,178)
Miami, Fla.

Official Basketball Box Score -- Game Totals -- Final Statistics

FMU vs FIU

11/16/15 7:00 PM at FIU Arena (Miami, Fla.)

FMU 51 • 2-2

#	Player	Total		3-Ptr		Rebounds		PF	TP	A	T	Blk	Stl	Min
		FG	FGA	FT	FTA	Off	Def							
00	ROMAIN, Rody	0	2	0	0	0	1	3	4	3	0	2	1	20
13	ADUB, Aluk	4	14	1	4	10	10	6	7	1	19	2	2	31
20	HARDING, Shaquille	3	7	0	0	6	2	8	4	6	1	3	2	21
23	BRAZIL, Andre	2	10	1	7	2	3	6	4	7	1	1	0	29
24	KORISHMOND, Samuel	4	16	2	10	0	3	3	2	10	0	0	0	30
03	JACQUES, Evens	0	0	0	0	0	0	0	0	0	0	0	0	3
06	MITCHELL, Trevis	1	3	0	2	0	0	1	1	2	0	1	0	13
10	REID, Aundre	1	3	1	3	0	0	0	0	0	0	1	0	7
11	BYRD, Davontae	1	3	0	0	0	3	3	2	2	0	1	0	14
22	DIXON, Deontae	0	0	0	0	0	0	0	0	1	0	0	1	7
30	ENWEKANA, Tyron	0	2	0	0	0	1	1	0	0	1	1	0	6
33	SMITH, Clive	1	5	0	0	2	1	3	2	2	1	3	0	19
Team														200
Totals		17	65	5	26	12	15	23	29	20	51	8	16	

FG % 1st Half: 7-35 20.0% 2nd half: 10-30 33.3% Game: 17-65 25.7%
3FG % 1st Half: 2-13 15.4% 2nd half: 3-13 23.1% Game: 5-26 19.2%
FT % 1st Half: 2-3 66.7% 2nd half: 10-12 83.3% Game: 12-15 80.0%

Deadball
Rebounds
8

FIU 67 • 2-0

#	Player	Total		3-Ptr		Rebounds		PF	TP	A	T	Blk	Stl	Min
		FG	FGA	FT	FTA	Off	Def							
01	BOSWELL, Jason	3	3	2	2	0	5	5	1	10	4	0	0	29
02	MCGILL, Donte	3	13	1	5	2	6	2	9	3	3	1	1	27
12	NOTTAGE, Eric	0	1	0	1	1	2	0	3	1	1	5	1	21
20	DIAZ, Adrian	6	10	0	0	5	8	14	2	17	2	4	3	33
32	DRAPER, Daviyon	9	17	0	2	2	4	6	0	19	1	3	1	31
04	WILLIAMS, Kimar	0	0	0	0	0	0	0	4	0	1	1	0	12
10	HUSSEIN, Hassan	1	3	0	0	0	1	1	1	3	0	1	0	12
11	RODRIGUEZ, Ray	1	4	1	4	0	1	1	1	3	2	0	0	15
31	DOUGLAS, Michael	1	2	2	2	1	2	5	1	5	0	0	0	10
34	BROWN BULL, Nate	0	0	0	0	0	1	1	0	0	0	0	0	3
Team														200
Totals		24	53	5	16	14	28	12	32	44	14	6	17	

FG % 1st Half: 14-28 50.0% 2nd half: 10-25 40.0% Game: 24-53 45.3%
3FG % 1st Half: 3-11 27.3% 2nd half: 2-5 40.0% Game: 5-16 31.3%
FT % 1st Half: 4-10 40.0% 2nd half: 10-18 55.6% Game: 14-28 50.0%

Deadball
Rebounds
8

Officials: Rick Crawford, Justin Porterfield, Jonathan Sterling

Technical fouls: FMU: None, FIU: None.

Attendance: 1178

Score by periods	1st	2nd	Total
FMU	18	33	51
FIU	35	32	67

Last FG - FMU 2nd-00:39, FIU 2nd-01:19.
Largest lead - FMU by 1 1st-16:06, FIU by 26 2nd-04:02.
FMU led for 00:15, FIU led for 38:15. Game was tied for 01:26.

Score tied - 0 times.
Lead changed - 2 times.



GAME THREE FIU JAMES MADISON

NOVEMBER 20, 2015

61
64

JMU Convocation Center (2,457)
Harrisonburg, Va.

Official Basketball Box Score -- Game Totals -- Final Statistics

FIU vs James Madison

11/20/15 3:30 p.m. at JMU Convocation Center, Harrisonburg, Va.

FIU 61 • 2-1

#	Player	Total		3-Ptr		Rebounds		PF	TP	A	T	Blk	Stl	Min
		FG	FGA	FT	FTA	Off	Def							
32	DRAPER, Daviyon	6	12	1	2	4	1	3	4	5	17	1	0	31
20	DIAZ, Adrian	5	6	0	0	2	8	10	4	12	1	2	4	28
01	BOSWELL, Jason	4	7	2	4	0	1	0	1	5	10	2	1	37
02	MCGILL, Donte	4	15	2	5	3	4	7	1	12	1	1	0	33
12	NOTTAGE, Eric	2	5	2	4	1	3	2	4	7	3	3	0	19
04	WILLIAMS, Kimar	0	1	0	0	0	2	2	1	0	1	4	0	16
11	RODRIGUEZ, Ray	1	3	1	3	0	1	1	0	3	1	0	0	13
24	SMITH, Cameron	0	0	0	0	0	0	0	3	0	0	1	0	9
31	DOUGLAS, Michael	0	1	0	1	0	7	7	2	0	0	0	0	14
34	BROWN BULL, Nate	0	0	0	0	0	0	0	0	0	0	0	0	0
Team														200
Totals		22	50	8	19	9	19	29	37	25	61	10	12	

FG % 1st Half: 11-21 52.4% 2nd half: 11-29 37.9% Game: 22-50 44.0%
3FG % 1st Half: 4-7 57.1% 2nd half: 4-12 33.3% Game: 8-19 42.1%
FT % 1st Half: 2-8 25.0% 2nd half: 7-11 63.6% Game: 9-19 47.4%

Deadball
Rebounds
4

James Madison 64 • 2-1

#	Player	Total		3-Ptr		Rebounds		PF	TP	A	T	Blk	Stl	Min
		FG	FGA	FT	FTA	Off	Def							
12	Salkow, Pauline	0	1	0	0	2	2	4	4	2	0	1	0	9

BOX SCORES



GAME FIVE ORAL ROBERTS FIU

NOVEMBER 22, 2015
76
70 (OT)

JMU Convocation Center (TBA)
Harrisonburg, Va.

Official Basketball Box Score -- Game Totals -- Final Statistics
FIU vs Oral Roberts
11/22/15 1 p.m. at JMU Convocation Center, Harrisonburg, Va

FIU 70 • 3-2

#	Player	Total		3-Ptr		Rebounds		PF	TP	A	T	Bk	Stl	Min
		FG	FGA	FT	FTA	Off	Def							
24	SMITH, Cameron	5	12	0	0	4	5	9	4	14	2	2	2	0
20	DIAZ, Adrian	7	16	0	0	2	11	13	2	14	0	3	5	0
03	BOSWELL, Jason	4	7	2	2	1	2	3	4	14	3	3	0	0
11	RODRIGUEZ, Ray	1	7	3	6	0	0	0	2	9	2	4	0	0
12	NOTTAGE, Eric	3	9	2	6	0	1	5	6	4	1	2	0	0
04	WILLIAMS, Kimar	3	8	1	1	4	4	5	3	11	3	0	0	0
31	DOUGLAS, Michael	0	2	0	2	0	1	1	1	0	0	0	0	0
34	BROWN BULL, Nate	0	1	0	0	0	1	1	1	0	0	0	0	0
Team		1		2		3		3		3		3		3
Totals		25	62	8	17	12	18	10	31	41	21	70	11	44
FG % 1st Half:		11-31	35.5%	2nd half:		13-26	50.0%	OT:		1-5	20.0%	Games:		25-62
3FG % 1st Half:		4-9	44.4%	2nd half:		3-6	50.0%	OT:		1-2	50.0%	Games:		8-17
FT % 1st Half:		3-4	75.0%	2nd half:		4-8	50.0%	OT:		5-6	83.3%	Games:		12-18

Oral Roberts 76 • 4-1

#	Player	Total		3-Ptr		Rebounds		PF	TP	A	T	Bk	Stl	Min
		FG	FGA	FT	FTA	Off	Def							
03	DaQuan Jeffries	2	5	0	0	3	3	6	0	4	0	0	1	0
44	Albert Owens	8	18	0	0	5	7	8	1	21	1	2	3	0
02	Aaron Anderson	1	5	0	1	3	4	3	3	5	5	0	0	0
10	Jalen Bradley	3	11	0	4	3	4	0	1	1	9	1	0	0
15	Obi Emegano	8	19	2	6	5	5	6	3	23	1	1	1	2
00	Aaron Young	0	0	0	0	0	0	0	1	0	0	1	0	0
09	Kris Martin	0	3	0	1	0	0	1	1	0	0	0	0	0
05	Brandon Conley	4	7	0	0	4	5	2	5	7	4	12	1	1
11	Chris Crawford	1	1	0	0	1	0	1	0	2	0	0	0	0
20	Tre Vance	0	0	0	0	0	1	1	0	0	0	0	1	0
30	Darrian Harris	0	1	0	1	0	1	1	0	0	0	0	0	0
Team		2		2		2		2		2		2		2
Totals		27	70	2	13	20	26	12	29	41	13	76	9	5
FG % 1st Half:		9-34	26.5%	2nd half:		15-31	48.4%	OT:		3-5	60.0%	Games:		27-70
3FG % 1st Half:		1-9	11.1%	2nd half:		1-4	25.0%	OT:		0-0	0.0%	Games:		2-13
FT % 1st Half:		3-3	100.0	2nd half:		9-12	75.0%	OT:		8-11	72.7%	Games:		20-26

Officials: Alvin Cox; Tom Morrissey; Gary Duda
Technical fouls: FIU-None, Oral Roberts-None.
Attendance: 869

Score by periods	1st	2nd	Total
FIU	29	33	70
Oral Roberts	22	40	76

Last FG - FIU 07:00:34, ORU 07:01:50
Largest lead - FIU by 10 1st-08:35, ORU by 9 07:01:50
FIU led for 23:00, ORU led for 16:55. Game was tied for 04:46.

Points	In	Off	2nd	Fast	Bench
FIU	30	4	12	5	11
ORU	36	18	5	6	34

Score tied - 4 times.
Lead changed - 2 times.



GAME SIX LIU BROOKLYN FIU

NOVEMBER 25, 2015
72
80

Lime Court at FIU Arena (869)
Miami, Fla.

Official Basketball Box Score -- Game Totals -- Final Statistics
LIU vs FIU
11/25/15 7:00 pm at Lime Court at FIU Arena (Miami, Fla.)

LIU 72 • 3-1

#	Player	Total		3-Ptr		Rebounds		PF	TP	A	T	Bk	Stl	Min
		FG	FGA	FT	FTA	Off	Def							
13	ZANNA, Nura	2	8	0	0	2	2	0	2	3	6	0	1	0
33	FRANK, Jerome	7	16	0	5	6	7	10	5	15	3	20	2	4
03	FLEMING, Iverson	0	5	0	3	0	0	0	4	4	3	0	1	0
11	HERNANDEZ, Joel	4	9	2	3	0	0	2	5	7	4	10	0	1
15	HERMANZON, Martin	7	12	0	3	3	5	2	5	7	4	17	1	2
02	WOODS, Trevon	0	3	0	0	0	0	0	0	0	3	0	0	0
04	WOODS, Trevon	1	3	0	2	0	0	0	1	1	2	2	0	0
20	SAINTIL, Aakim	3	10	1	4	6	6	0	0	4	13	9	2	0
22	FRIAS, Raul	0	0	0	0	0	0	0	1	1	0	0	0	0
23	FEIDANGA, Glenn	2	4	0	0	2	2	0	2	2	1	4	0	0
53	van SAUERS, Julius	0	0	0	0	0	0	0	0	0	0	0	1	0
Team		2		0		2		0		0		0		0
Totals		26	70	3	23	17	22	18	23	41	27	72	13	11
FG % 1st Half:		9-31	29.0%	2nd half:		17-39	43.6%	Game:		26-70	37.1%	Deadball		Rebounds
3FG % 1st Half:		0-9	0.0%	2nd half:		3-14	21.4%	Game:		3-23	13.0%	2		
FT % 1st Half:		4-4	100.0	2nd half:		13-18	72.2%	Game:		17-22	77.3%	3		

FIU 80 • 4-2

#	Player	Total		3-Ptr		Rebounds		PF	TP	A	T	Bk	Stl	Min
		FG	FGA	FT	FTA	Off	Def							
32	DRAPER, Daviyon	5	15	2	5	4	4	5	1	16	3	3	0	3
20	DIAZ, Adrian	2	6	0	0	4	8	1	3	4	9	1	4	1
01	BOSWELL, Jason	2	9	0	4	2	2	0	3	3	6	5	2	0
11	RODRIGUEZ, Ray	1	2	1	2	0	0	0	2	2	1	3	1	0
12	NOTTAGE, Eric	4	4	3	3	4	4	0	3	3	15	0	2	0
02	MCGLILL, Donté	5	8	3	12	13	3	5	4	9	4	24	0	3
01	WILLIAMS, Kimar	1	2	0	1	1	4	0	2	2	0	3	3	1
31	SMITH, Cameron	2	2	0	0	0	0	2	2	3	4	0	1	2
30	DOUGLAS, Michael	0	1	0	1	0	0	0	0	0	0	1	0	0
34	BROWN BULL, Nate	0	0	0	0	0	0	0	0	0	0	0	0	0
Team		3		5		8		0		0		0		0
Totals		22	49	8	19	28	37	10	28	38	19	80	14	15
FG % 1st Half:		16-30	53.3%	2nd half:		6-19	31.6%	Game:		22-49	44.9%	Deadball		Rebounds
3FG % 1st Half:		7-13	53.8%	2nd half:		1-6	16.7%	Game:		8-19	42.1%	3		
FT % 1st Half:		7-9	77.8%	2nd half:		21-28	75.0%	Game:		28-37	75.7%			

Officials: Lee Cassell, Mick Fieldbinder, Steven Perry
Technical fouls: LIU-None, FIU-MCGLILL, Donté.
Attendance: 869

Score by periods	1st	2nd	Total
LIU	22	50	72
FIU	46	34	80

Last FG - LIU 2nd-02:16, FIU 2nd-02:16.
Largest lead - LIU by 1 1st-16:32, FIU by 25 2nd-19:35.
LIU led for 00:25, FIU led for 36:23. Game was tied for 03:12.

Points	In	Off	2nd	Fast	Bench
LIU	42	17	8	19	31
FIU	24	19	14	6	31

Score tied - 1 time.
Lead changed - 2 times.



GAME SEVEN STETSON FIU

NOVEMBER 30, 2015
81
75

Lime Court at FIU Arena (820)
Miami, Fla.

Official Basketball Box Score -- Game Totals -- Final Statistics
Stetson vs FIU
11/30/15 7:00 p.m. at Lime Court at FIU Arena (Miami, Fla.)

Stetson 81 • 3-4

#	Player	Total		3-Ptr		Rebounds		PF	TP	A	T	Bk	Stl	Min	
		FG	FGA	FT	FTA	Off	Def								
02	LOZOYA, Grant	* 2-5	1-2	4-0	0	1	1	3	5	1	2	0	1	14	
04	MYLES, Divine	* 7-10	0-1	0-0	0	1	1	1	18	4	1	1	2	30	
18	HARVEY, Cameron	* 4-7	2-4	0-0	5	1	2	6	10	0	2	0	0	20	
22	NEWTON, Derick	* 2-5	1-2	5-5	0	0	0	8	2	3	2	0	0	20	
41	PEGG, Brian	* 4-8	0-0	1-4	5	18	4	9	0	1	7	3	0	33	
03	COCKFIELD, Ty	0	4	0-2	0-0	0	0	0	1	0	2	0	0	0	
06	RIVERA, Angel	1	5	0-2	6-6	1	4	5	1	8	4	1	0	16	
33	DOYLE, Luke	4	8	1-5	2-2	0	2	2	0	11	0	1	0	20	
36	GOODMAN, Leo	4-6	4-4	0-0	1	2	3	0	12	0	2	1	1	19	
Team						2		4							
Totals		28	58	9-22	16-22	11	23	34	12	81	13	13	5	9	200
FG % 1st Half: 14-32		43.8%		2nd half: 11-23		52.6%		Game: 28-58		48.3%				Deadball	
3FG % 1st Half: 4-11		36.4%		2nd half: 1-3		33.3%		Game: 9-22		40.9%				Rebounds	
FT % 1st Half: 5-9		55.6%		2nd half: 14-16		84.6%		Game: 15-22		72.7%					

BOX SCORES



GAME NINE
FLORIDA GULF COAST UNIVERSITY
FIU
DECEMBER 6, 2015
84
76 (OT)
Lime Court at FIU Arena (1,156)
Miami, Fla.



GAME 10
FIU
NORTH FLORIDA
DECEMBER 14, 2015
72
94
UNF Arena (1,448)
Jacksonville, Fla.

Official Basketball Box Score -- Game Totals -- Final Statistics
FGCU vs FIU
12/06/15 3:30 p.m. at Lime Court at FIU Arena

FGCU 84 • 5-4

#	Player	Total		3-Ptr		Rebounds		PF	TP	A	TO	Bk	Stl	Min
		FG	FGA	FT	FTA	Off	Def							
03	DEBOSE, Julian	* 4-8	2-3	0-0	0	1	0	1	2	10	0	1	0	34
05	JOHNSON, Zach	* 5-13	0-1	2-2	0	3	3	2	12	6	3	1	0	34
15	CVJETICANIN, Filip	* 1-1	1-1	0-0	0	0	2	2	3	0	0	0	0	12
21	MORANT, Demetris	* 4-7	0-0	3-5	2	5	7	4	11	1	1	3	0	30
25	NORELIA, Marc-Eddy	* 6-12	0-0	1-2	7	4	11	2	13	1	1	0	2	34
01	REID, Reggie	1-3	0-1	0-0	0	0	0	1	2	6	1	0	0	13
04	BLECHER, Maxx	* 0-0	0-0	0-0	0	1	1	0	0	0	0	0	0	0
11	TURRELL, Christian	7-15	4-6	2-2	1	5	6	1	20	2	1	0	4	29
24	TUCKER, Raylon	3-5	1-1	2-4	1	1	2	2	9	1	1	0	2	17
32	SIMMONS, Antravious	2-9	0-1	0-2	1	4	5	4	4	2	0	0	1	22
	Team					1	2							
Totals		33-73	8-14	10-17	14	26	40	20	84	19	9	4	11	225
FG % 1st Half: 15-34 44.4%		2nd half: 16-32 50.0%		OT: 2-7 28.6%		Game: 33-73 45.2%		Deadball Rebounds 2						
3FG % 1st Half: 4-9 44.4%		2nd half: 3-3 100.0%		OT: 1-2 50.0%		Game: 8-14 57.1%								
FT % 1st Half: 1-4 25.0%		2nd half: 1-3 33.3%		OT: 8-10 80.0%		Game: 10-17 58.8%								

FIU 76 • 4-5

#	Player	FG	FGA	3-PT	FT	FTA	Rebounds	Off	Def	TP	PF	TP	A	TO	Bk	Stl	Min
01	BOSWELL, Jason	* 5-9	3-5	0-0	1	4	5	3	13	2	1	0	37				
02	MCGILL, Donte	* 5-9	0-1	3-4	1	7	8	1	13	2	5	0	1	42			
12	NOTTAGE, Eric	* 1-4	1-3	2-3	1	4	5	2	5	3	0	0	0	28			
20	DIAZ, Adrian	* 8-12	0-0	3-12	2	7	9	4	19	1	0	7	3	40			
32	DRAPER, Daviyon	* 2-9	2-3	4-4	0	4	4	4	10	3	7	2	2	33			
04	WILLIAMS, Kimar	1-2	0-0	2-3	0	1	1	1	4	5	2	0	1	17			
11	RODRIGUEZ, Ray	2-4	0-2	0-0	0	2	2	0	4	0	0	0	1	13			
24	SMITH, Cameron	2-4	0-0	4-4	1	1	2	1	8	0	0	1	0	15			
	Team					1	0	1									
Totals		26-53	6-14	18-30	7	30	37	16	76	16	16	0	8	225			
FG % 1st Half: 14-26 53.8%		2nd half: 10-18 55.6%		OT: 2-9 22.2%		Game: 26-53 49.1%		Deadball Rebounds 6									
3FG % 1st Half: 3-6 50.0%		2nd half: 2-5 40.0%		OT: 1-3 33.3%		Game: 6-14 42.9%											
FT % 1st Half: 9-12 75.0%		2nd half: 9-18 50.0%		OT: 0-0 0.0%		Game: 18-30 60.0%											

Officials: Lee Cassell, Brent Hampton, Ray Acosta
Technical fouls: FGCU-None, FIU-None.
Attendance: 1156

Score by periods	1st	2nd	OT	Total
FGCU	35	36	13	84
FIU	40	31	5	76

Last FG - FGCU OT-00:34, FIU OT-00:05.
Largest lead - FGCU by 10 OT-00:20, FIU by 13 2nd-14:12.
FGCU led for 18:20, FIU led for 21:38. Game was tied for 00:02.

Points	In	Off	2nd	Fast	Bench
FGCU	46	15	16	5	35
FIU	34	10	8	2	16

Score tied - 5 times.
Lead changed - 14 times.



GAME 11
FIU
NORTHERN ILLINOIS
DECEMBER 19, 2015
3 P.M. (ET)
Northern Illinois University Convocation Center
DeKalb, Ill.

Official Basketball Box Score -- Game Totals -- Final Statistics
Florida International vs Northern Illinois
12/19/15 2 p.m. at DeKalb, Ill. (NIU Convocation Center)

Florida International 75 • 4-7

#	Player	Total		3-Ptr		Rebounds		PF	TP	A	TO	Bk	Stl	Min		
		FG	FGA	FT	FTA	Off	Def									
32	DRAPER, Daviyon	1	4-13	0	1	2	1	9	10	4	10	2	2	0	1	46
20	DIAZ, Adrian		3-7	0	0	1-2	3	1	4	5	7	0	3	1	0	17
01	BOSWELL, Jason	1	1-4	0	1	1-2	0	4	4	4	3	3	0	3	0	27
02	MCGILL, Donte	9	15-15	4-5	3-4	4	3	7	1	23	0	2	0	2	41	
04	WILLIAMS, Kimar	4	11-11	0-2	5-8	2	7	9	3	13	7	2	0	4	25	
05	STEPHEN, Elmo	5	11-14	4-8	1-1	2	1	3	4	15	0	4	0	0	29	
12	NOTTAGE, Eric	0	3-3	0-3	4-5	0	2	2	4	4	1	1	0	0	27	
24	SMITH, Cameron	0	0-0	0-0	0-0	0	2	2	2	0	1	0	0	0	12	
31	DOUGLAS, Michael	0	1-1	0-0	0-0	0	1	1	0	0	0	0	0	1	6	
Team						3	1	4		0	1					
Totals			25-85	8-21	17-34	15	31	46	27	75	13	19	2	6	250	
FG % 1st Half: 11-26		42.3%	2nd half: 11-28	39.3%	OT: 3-12	25.0%	Game: 25-85	30.2%	Deadball Rebounds 3							
3FG % 1st Half: 0-2		0.0%	2nd half: 8-13	61.5%	OT: 2-8	25.0%	Game: 9-21	42.9%								
FT % 1st Half: 5-8		62.5%	2nd half: 3-4	75.0%	OT: 6-12	50.0%	Game: 17-34	50.0%								

Northern Illinois 78 • 8-2

#	Player		Total		3-Ptr		Rebounds		PF	TP	A	TO	Bk	Stl	Min
			FG	FGA	FT	FTA	Off	Def							
15	KEY, Jaylen	c	3-5	0-0	2-2	4	1	5	4	6	0	2	1	25	
34	MARIC, Martin	t	6-15	0-0	5-12	7	4	11	3	17	1	4	3	31	
05	BAKER, Trevon	*c	4-8	1-4	3-5	0	3	3	4	12	1	1	0	43	
23	ARMSTEAD, Aaric	g	4-11	2-4	3-6	2	7	9	4	13	2	3	1	44	
24	ORRIS, Michael	g	2-8	0-3	0-0	1	1	2	1	4	4	1	0	36	
04	WILSON, Marshawn		2-7	0-1	3-4	0	2	2	1	7	0	1	0	14	
02	PORTER, Laytham		0-4	0-2	0-0	0	2	2	0	0	1	1	0	15	
11	IRODOGBU, Chukwu		6-7	0-1	3-7	1	2	3	1	15	1	0	1	22	
32	ZELIS, Andrew		0-1	0-0	0-0	0	1	1	0	0	0	0	0	3	
42	BRADLEY, Levi		1-2	0-1	0-0	1	2	3	2	2	0	1	0	17	
	Team						1	4	5						
Totals			28-68	3-16	19-36	17	29	46	21	78	10	12	7	9	250
FG % 1st Half: 10-20			50.0%	2nd half: 11-24	45.8%	OT: 7-15	46.7%	Game: 28-68		41.2%	Deadball				
3FG % 1st Half: 0-7			0.0%	2nd half: 2-8	25.0%	OT: 1-3	33.3%	Game: 3-16		18.8%	Rebounds				
FT % 1st Half: 6-10			60.0%	2nd half: 8-10	80.0%	OT: 5-8	62.5%	Game: 19-36		52.8%					

Officials: Tim Stewart, John Yorkovich, Greg Webb
Technical fouls: Florida International-None, Northern Illinois-None.
Attendance: 600

Score by periods	1st	2nd	OT	Total
Florida International	27	31	9	75
Northern Illinois	25	33	9	78

Last FG - FIU OT-00:02, NIU OT-00:36.
Largest lead - FIU by 9 1st-12:27, NIU by 3 2nd-10:51.
FIU led for 17:01, NIU led for 20:37. Game was tied for 12:20.

Score tied - 13 times.
Lead changed - 10 times.



GAME 12
FIU
BINGHAMTON
DECEMBER 22
66
49
Binghamton University Events Center (1,602)
Vestal, N.Y.

Official Basketball Box Score -- Game Totals -- Final Statistics
FIU vs Binghamton Univ.
12/22/15 7 p.m. at Bel Lee Court, Events Center, Vestal, NY

FIU 66 • 5-7

#	Player	FG	FGA	3-PT	3-PTA	FT	FTA	Off	Def	PF	TP	A	TO	Bk	Stl	Min
32	DRAPER, Daviyon	1	5-9	1-2	2-2	1	9	10	4	13	3	1	0	0	0	35
20	DIAZ, Adrian	* 6	8	0	0	4	7	5	13	18	3	16	2	3	4	37
01	BOSWELL, Jason	* 2	6	0	3	0	0	0	2	2	4	4	1	1	0	19
02	MCGILL, Donte	* 9	17	2-5	2-2	0	0	3	3	1	22	0	1	0	0	35
04	WILLIAMS, Kimar	* 4	7	0-1	0-0	2	6	8	2	6	2	6	2	2	0	36
05	STEPHEN, Elmo	0	4	0-3	1-2	0	0	0	0	0	1	1	0	0	0	13
12	NOTTAGE, Eric	1	2	0-1	0-0	0	0	2	2	1	2	0	2	0	0	11
24	SMITH, Cameron	0	0	0-0	0-0	0	0	0	0	1	0	0	0	0	0	3
31	DOUGLAS, Michael	0	1	0-1	0-0	0	0	0	0	2	0	0	0	0	0	11
	Team							1	2							
Totals			27-52	3-16	9-13	9	36	45	18	66	13	10	4	0	200	
FG % 1st Half: 15-32		46.9%	2nd half: 12-20	60.0%	Game: 27-52		51.9%									Deadball
3FG % 1st Half: 2-10		20.0%	2nd half: 1-11	18.7%	Game: 3-10		18.0%									Rebounds
FT % 1st Half: 2-2		100.0%	2nd half: 7-8	87.5%	Game: 9-13		69.2%									3

BOX SCORES



GAME 13 FLORIDA A&M FIU

DECEMBER 29, 2015

45
85

Lime Court at FIU Arena (923)
Miami, Fla.

Official Basketball Box Score -- Game Totals -- Final Statistics
Florida A&M vs FIU
12/29/15 7:00 PM at FIU Arena (Miami, Fla.)

Florida A&M 45 • 4-10

#	Player	Total		3-Ptr		Rebounds		PF	TP	A	T	Blk	Stl	Min
		FG	FGA	FT	FTA	Off	Def							
01	LEWIS, Francois	* 1-4	1-4	1-2	0 2 2	0	4	0	1	0	2	23		
02	WARREN, Treavann	* 4-10	0-0	1-4	6 8 14	1	9	0	3	0	0	26		
11	BERNARD, Malcolm	* 6-12	0-3	6-10	0 1 1	2	18	4	1	1	1	32		
21	RAVENAL, Justin	* 0-3	0-3	0-0	0 1 1	0	0	1	1	0	1	14		
32	JOHNSON, K'Ja	* 0-8	0-5	0-0	0 2 2	1	0	1	1	2	0	28		
03	SEVERADO, Nicholas	0-1	0-0	0-0	1 0 1	1	0	0	0	0	0	10		
05	BOWMAN, Craig	1-4	1-3	0-0	0 1 1	0	3	1	3	0	0	11		
09	FOSTER, Jerran	1-2	1-2	0-0	0 1 1	1	3	0	0	0	0	12		
30	SPICER, Johnathan	0-1	0-0	0-0	1 1 2	0	0	0	1	0	0	15		
12	JACKSON, Jordan	0-0	0-0	0-0	0 2 2	1	0	0	0	0	0	3		
10	WISE, Chris	0-0	0-0	0-0	0 0 0	0	0	0	0	0	0	1		
15	KARAILIEV, Mario	0-1	0-0	0-0	0 1 1	1	0	0	1	1	0	13		
36	OMOREGIE, Isaiah	3-6	0-1	2-2	0 2 2	1	8	0	0	0	0	12		
Team					3 0 3									
Totals		16-52	3-21	10-18	11 22 33	9	45	7	13	4	4	200		

FG % 1st Half: 10-27 37.0% 2nd half: 6-25 24.0% Games: 16-52 30.8%
3FG % 1st Half: 2-12 16.7% 2nd half: 1-9 11.1% Games: 3-21 14.3%
FT % 1st Half: 3-4 75.0% 2nd half: 7-14 50.0% Games: 10-18 55.6%

FIU 65 • 6-7

#	Player	Total		3-Ptr		Rebounds		PF	TP	A	T	Blk	Stl	Min
		FG	FGA	FT	FTA	Off	Def							
01	BOSWELL, Jason	* 1-3	0-1	1-2	0 1 1	0	3	1	0	0	0	18		
02	MCGILL, Donte	* 5-12	2-5	0-2	3 2 5	1	12	0	0	1	3	29		
04	WILLIAMS, Kimar	* 2-5	0-0	0-0	0 1 1	0	4	1	3	0	1	23		
20	DIAZ, Adrian	* 6-7	0-0	1-2	3 2 5	4	13	1	0	3	1	19		
32	DRAPER, Daviyon	* 3-11	0-1	0-0	0 6 6	1	6	2	0	0	1	31		
05	STEPHEN, Elmo	6-10	6-10	0-0	0 1 1	3	18	0	1	1	0	21		
11	RODRIGUEZ, Ray	1-5	1-5	0-0	1 2 3	1	3	3	3	0	1	14		
12	NOTTAGE, Eric	1-3	0-1	0-0	1 4 5	1	2	5	0	0	0	18		
24	SMITH, Cameron	2-2	0-0	0-0	1 8 9	3	4	1	3	2	0	27		
Totals		27-58	9-23	2-6	12 28 40	14	65	16	11	7	7	200		

FG % 1st Half: 14-32 43.8% 2nd half: 13-26 50.0% Games: 27-58 46.6%
3FG % 1st Half: 5-14 35.7% 2nd half: 4-9 44.4% Games: 9-23 39.1%
FT % 1st Half: 1-4 25.0% 2nd half: 1-2 50.0% Games: 2-6 33.3%

Officials: Nathan Quick, Greg Rensgarber, Bert Smith
Technical fouls: Florida A&M-None, FIU-None.
Attendance: 924

Score by periods		1st	2nd	Total
Florida A&M		25	20	45
FIU		34	31	65

Last FG - FIU 2nd-00:00, FIU 2nd-01:21.
Largest lead - FIU by 11-19:46, FIU by 23-28:06:50.
FIU led for 00:30, FIU led for 30:42. Game was tied for 00:40.

Score tied - 1 time.
Lead changed - 1 time.



GAME 15 FIU WESTERN KENTUCKY

JANUARY 7, 2016

75
72

E.A. Diddle Arena (3,394)
Bowling Green, Ky.

Official Basketball Box Score -- Game Totals -- Final Statistics
FIU vs WKU
01/07/16 7:00 PM at Bowling Green, Ky. (E.A. Diddle Arena)

FIU 75 • 8-7, 0-2 C-USA

#	Player	Total		3-Ptr		Rebounds		PF	TP	A	T	Blk	Stl	Min
		FG	FGA	FT	FTA	Off	Def							
32	DRAPER, Daviyon	f 10-19	0-1	1-1	2 4 6	2	21	3	0	1	0	40		
20	DIAZ, Adrian	c 4-6	0-0	8-8	0 4 4	4	16	1	2	2	0	25		
01	BOSWELL, Jason	c 1-3	0-2	0-0	0 1 1	3	2	4	1	0	0	39		
02	MCGILL, Donte	c 5-12	1-3	5-5	0 4 4	2	16	1	2	0	0	31		
04	WILLIAMS, Kimar	c 1-1	0-0	0-0	0 0 0	0	2	1	1	0	0	11		
05	STEPHEN, Elmo	1-2	1-2	1-2	1 0 1	4	4	0	1	0	1	14		
11	RODRIGUEZ, Ray	0-4	0-4	0-0	0 1 1	0	1	1	0	1	0	16		
12	NOTTAGE, Eric	4-5	4-4	2-2	1 2 3	1	14	2	1	0	1	22		
31	DOUGLAS, Michael	0-0	0-0	0-0	0 0 0	0	0	0	0	0	0	2		
Team					2 4 6									
Totals		26-52	6-16	17-18	6 20 26	17	75	13	9	3	2	200		

FG % 1st Half: 15-28 53.6% 2nd half: 11-24 45.8% Games: 26-52 50.0%
3FG % 1st Half: 1-8 12.5% 2nd half: 5-8 62.5% Games: 6-16 37.5%
FT % 1st Half: 6-6 100.0 2nd half: 11-12 91.7% Games: 17-18 94.4%

WKU 72 • 8-7, 0-2 C-USA

#	Player	Total		3-Ptr		Rebounds		PF	TP	A	T	Blk	Stl	Min
		FG	FGA	FT	FTA	Off	Def							
20	ROSTOV, Aleksiej	f 1-3	0-0	1-2	1 2 3	4	3	1	2	1	0	10		
42	WATERS, Anton	f 1-3	0-0	0-0	2 3 5	2	2	0	1	0	0	13		
01	MCNEAL, Chris	g 2-6	2-5	0-0	1 6 7	1	6	6	2	0	1	30		
02	COSBY, Aaron	g 1-6	1-5	2-2	0 3 3	1	5	2	2	0	0	24		
08	HUNTER, Marlon	g 4-8	0-0	0-0	1 1 2	0	8	1	0	0	0	20		
14	LAWSON, Ben	0-1	0-0	2-2	0 0 0	5	2	0	0	2	0	12		
21	SMITH, Nigel	1-4	1-3	0-0	1 0 1	2	3	0	1	0	1	17		
23	JOHNSON, Justin	7-11	0-1	11-11	4 3 7	1	25	1	2	1	0	31		
25	EDMOND, Fredrick	1-2	0-0	1-2	0 0 0	3	0	0	0	0	0	29		
51	HARRISON-DOCKS, C.	5-12	5-12	0-0	0 1 1	2	15	1	0	0	0	31		
Team					3 2 5									
Totals		23-56	9-26	17-19	13 31 34	18	72	12	10	4	2	200		

FG % 1st Half: 13-26 50.0% 2nd half: 10-30 33.3% Games: 23-56 41.1%
3FG % 1st Half: 4-11 36.4% 2nd half: 3-15 20.0% Games: 9-26 34.6%
FT % 1st Half: 7-8 87.5% 2nd half: 10-11 90.9% Games: 17-19 89.5%

Officials: Doug Simmons, Orlando Poole, James Breeding
Technical fouls: FIU-None, WKU-None.
Attendance: 3394

Score by periods		1st	2nd	Total
FIU		37	38	75
WKU		37	35	72

Last FG - FIU 2nd-00:38, WKU 2nd-05:33.
Largest lead - FIU by 5 1st-05:49, WKU by 11 2nd-00:09.
FIU led for 05:45, WKU led for 27:52. Game was tied for 02:46.

Score tied - 5 times.
Lead changed - 10 times.



GAME 14 FLORIDA ATLANTIC FIU

JANUARY 3, 2016

59
76

Lime Court at FIU Arena (1,007)
Miami, Fla.

Official Basketball Box Score -- Game Totals -- Final Statistics
Florida Atlantic vs FIU
12/3/15 3:00 PM at FIU Arena (Miami, Fla.)

Florida Atlantic 59 • 2-12, 0-1 C-USA

#	Player	Total		3-Ptr		Rebounds		PF	TP	A	T	Blk	Stl	Min
		FG	FGA	FT	FTA	Off	Def							
01	Cyllia, Jeantal	* 4-8	2-2	1-1	0 2 2	3	11	1	0	1	0	28		
03	Filer, Adonis	* 2-11	0-4	2-2	0 1 1	0	6	3	2	0	2	29		
10	Rutherford, Nick	* 2-5	1-1	5-9	1 0 1	2	10	5	0	0	3	30		
12	Trapp, Jackson	* 2-3	1-2	0-0	0 6 6	1	5	0	1	1	1	38		
33	Delph, Ronald	* 4-6	0-0	0-3	3 2 5	5	8	0	1	1	0	16		
22	Pool, Solomon	5-15	4-9	1-2	1 1 2	3	15	4	3	0	2	22		
24	Hill, Jesse	1-5	0-2	0-1	1 1 2	2	2	0	0	1	1	21		
50	Reed, Matthew	1-2	0-0	0-0	0 4 4	2	0	1	0	0	0	16		
Team					1 1 2									
Totals		21-55	8-20	9-18	7 18 25	20	59	13	8	4	9	200		

FG % 1st Half: 9-25 36.0% 2nd half: 12-30 40.0% Games: 21-55 38.2%
3FG % 1st Half: 3-10 30.0% 2nd half: 5-10 50.0% Games: 8-20 40.0%
FT % 1st Half: 5-9 55.6% 2nd half: 4-9 44.4% Games: 9-18 50.0%

FIU 76 • 7-7, 1-0 C-USA

#	Player	Total		3-Ptr		Rebounds		PF	TP	A	T	Blk	Stl	Min
		FG-FGA	FG-FGT	FT-FTA	Off	Def								
01	BOSWELL, Jason	* 1-3	0-0	0-0	0	1	1	3	2	2	1	0	20	
02	MCGILL, Donte	* 8-15	1-3	5-5	1	3	4	2	22	1	2	0	32	
04	WILLIAMS, Kimar	* 0-2	0-0	0-0	0	1	1	5	0	1	2	0	17	
20	DIAZ, Adrian	* 6-8	0-0	11-17	6	9	15	3	23	2	4	3	40	
32	DRAPER, Daviyon	* 7-13	1-3	0-0	3	12	15	1	15	0	1	1	38	
05	STEPHEN, Elmo	2-5	2-4	0-0	0	2	2	0	6	1	0	0	21	
11	RODRIGUEZ, Ray	2-4	1-3	3-4	0	3	3	1	8	3	2	0	21	
12	NOTTAGE, Eric	0-2	0-2	0-0	0	0	0	2	0	1	1	0	11	
Team					3	2	5							
Totals		26-52	5-15	19-26	13	33	46	17	76	11	16	5	4	200

BOX SCORES



GAME 17 LOUISIANA TECH FIU

JANUARY 14, 2016

74
88

Lime Court at FIU Arena (1,240)
Miami, Fla.

Official Basketball Box Score -- Game Totals -- Final Statistics

Louisiana Tech vs FIU

01/14/16 7 p.m. at Lime Court at FIU Arena, Miami, Fla.

Louisiana Tech 74 • 13-4, 2-2

#	Player	Total		3-Ptr		Rebounds			PF	TP	A TO Blk Stl				Min
		FG	FGA	FT	FTA	Off	Def	Tot			A	T	B	S	
00	HAMILTON, Alex	* 5-14	1-4	2-4	0 1 1	1	13	4 2 0	0	35					
02	MCCREE, Erik	* 4-15	1-6	0-0	2 5 7	1	9	1 1 0	0	29					
10	GRIFFIN, Dayon	* 6-11	2-6	2-2	1 5 6	0	16	1 1 1	1	30					
13	BOYKINS, Jacobi	* 2-11	1-6	4-4	1 1 2	1	9	0 1 0	0	27					
16	SHEPPARD, Brandon	* 2-3	0-0	0-2	4 1 5	2	4	0 0 1	0	19					
01	JEAN, Deric	* 1-4	0-0	0-2	2 4 6	5	2	1 1 0	1	20					
04	LUCKETT, LeAnwan	* 2-3	1-2	0-1	0 0 0	2	5	2 1 0	0	12					
21	HOLDEN, Merrill	* 5-6	0-0	1-1	4 2 6	2	11	0 1 0	0	20					
22	WASHINGTON, Nylan	* 2-2	0-0	1-1	2 0 2	0	5	1 0 0	0	6					
23	ROBINSON, Da'Shawn	* 0-1	0-0	0-0	0 2 2	0	0	0 0 0	0	2					
Team					2 0 2										
Totals		29-70	6-24	10-17	18 21 39	14	74	10 8 2	2	200					

FG % 1st Half: 17-39 43.6% 2nd half: 12-31 38.7% Game: 29-70 41.4% Deadball Rebounds 8
3FG % 1st Half: 4-13 30.8% 2nd half: 2-11 18.2% Game: 6-24 25.0%
FT % 1st Half: 3-6 50.0% 2nd half: 7-11 63.6% Game: 10-17 58.8%

FIU 88 • 9-8, 3-1

#	Player	Total		3-Ptr		Rebounds			PF	TP	A TO Blk Stl				Min
		FG	FGA	FT	FTA	Off	Def	Tot			A	T	B	S	
01	BOSWELL, Jason	* 4-7	2-4	1-2	2 2 4	5	11	2 1 1	2	33					
02	MC GILL, Donte	* 10-18	3-5	6-6	0 4 4	0	29	0 0 0	1	33					
04	WILLIAMS, Kimar	* 2-4	0-1	0-0	0 3 3	1	4	4 0 0	0	16					
20	DIAZ, Adrian	* 4-6	0-0	3-5	1 3 4	3	11	1 3 4	1	36					
22	DRAPER, Daviyon	* 8-13	1-2	1-2	2 2 4	3	18	2 2 1	0	32					
08	STEPHEN, Elmo	* 3-7	3-7	0-0	1 2 3	3	9	0 0 0	0	15					
11	RODRIGUEZ, Ray	* 1-1	1-1	1-1	0 2 2	1	4	1 2 0	0	10					
12	NOTTAGE, Eric	* 1-1	0-0	0-0	1 3 4	1	2	6 0 0	0	19					
24	SMITH, Cameron	* 0-1	0-0	0-0	0 4 4	0	0	1 1 0	0	5					
31	DOUGLAS, Michael	* 0-0	0-0	0-0	0 0 0	0	0	0 0 0	0	0					
Team					0 2 2										
Totals		33-58	10-20	12-16	6 27 33	16	88	17 9 6	4	200					

FG % 1st Half: 20-28 71.4% 2nd half: 13-30 43.3% Game: 33-58 56.9% Deadball Rebounds 2
3FG % 1st Half: 7-11 63.6% 2nd half: 3-9 33.3% Game: 10-20 50.0%
FT % 1st Half: 5-6 83.3% 2nd half: 7-10 70.0% Game: 12-16 75.0%

Officials: Tim Gattis, Terry Oglesby, Ted Valentine

Technical fouls: Louisiana Tech-None. FIU-None.

Attendance: 1240

Score by periods	1st	2nd	Total
Louisiana Tech	41	33	74
FIU	52	36	88

Last FG - TECH 2nd-00:34, FIU 2nd-00:30.

Largest lead - TECH None, FIU by 16 2nd-01:52.

TECH led for 00:00. FIU led for 28:56. Game was tied for 01:05.

Points	In	Off	2nd	Fast	Bench
TECH	98	19	36	2	33
FIU	82	6	11	2	15

Score tied - 3 times.

Lead changed - 0 times.



GAME 19 FIU UTSA

JANUARY 21, 2016

8 P.M. (ET)
79
69

UTSA Convocation Center (966)
San Antonio, Texas

Official Basketball Box Score -- Game Totals -- Final Statistics

FIU vs UTSA

1/21/16 7 pm at San Antonio, Texas (Convocation Center)

FIU 72 • 10-9, 4-2 C-USA

#	Player	Total		3-Ptr		Rebounds			PF	TP	A TO Blk Stl				Min
		FG	FGA	FT	FTA	Off	Def	Tot			A	T	B	S	
22	DRAPER, Daviyon	r 4-12	0-0	3-3	5 7 12	0	11	3 2 1	3	36					
20	DIAZ, Adrian	c 4-5	0-0	4-5	1 4 5	4	12	0 1 1	0	17					
01	BOSWELL, Jason	g 1-3	0-1	0-0	1 0 1	4	2	2 1 0	0	12					
02	MC GILL, Donte	g 8-16	0-0	7-7	3 3 6	1	23	1 2 0	0	33					
04	WILLIAMS, Kimar	g 1-1	0-0	0-1	0 3 3	4	2	0 1 0	0	8					
05	STEPHEN, Elmo	g 2-8	2-8	1-4	0 4 4	0	7	0 0 0	0	21					
11	RODRIGUEZ, Ray	g 1-3	1-2	0-0	0 1 1	1	3	1 0 0	0	10					
12	NOTTAGE, Eric	g 2-4	2-4	1-2	0 7 7	1	7	3 1 0	0	29					
24	SMITH, Cameron	g 1-2	0-0	1-2	1 2 3	3	3	0 1 2	0	23					
31	DOUGLAS, Michael	g 1-3	0-2	0-1	0 1 1	3	2	0 1 0	0	11					
Team					0 1 1										
Totals		25-57	5-17	17-25	11 33 44	21	72	10 11 4	4	200					

FG % 1st Half: 11-26 42.3% 2nd half: 14-31 45.2% Game: 25-57 43.9% Deadball Rebounds 41
3FG % 1st Half: 2-7 28.6% 2nd half: 3-10 30.0% Game: 5-17 29.4%
FT % 1st Half: 6-9 66.7% 2nd half: 11-16 68.8% Game: 17-25 68.0%

UTSA 56 • 4-15, 2-4 C-USA

#	Player	Total		3-Ptr		Rebounds			PF	TP	A TO Blk Stl				Min
		FG	FGA	FT	FTA	Off	Def	Tot			A	T	B	S	
15	O'BRIEN, Lucas	r 4-7	0-1	0-0	2 4 6	4	8	0 1 0	1	32					
32	RINGHOIT, James	c 1-1	1-1	0-0	0 1 1	2	3	0 0 0	0	13					
01	HARRIS, J.R.	g 2-12	1-8	5-5	1 1 2	1	10	2 1 0	1	35					
10	WILSON, Christian	g 4-18	0-4	4-5	0 7 7	1	12	4 3 0	0	33					
14	BOWIE, Ryan	g 4-10	1-5	2-2	0 4 4	11	2	2 2 0	1	36					
11	KARRER, Austin	g 0-1	0-1	0-2	0 0 0	4	0	0 2 0	0	12					
24	JONES, Phillip	g 1-4	0-0	2-3	1 2 3	3	4	0 0 0	0	8					
25	ALLEN, Nick	g 2-2	0-0	0-0	0 2 2	4	4	0 0 0	0	12					
33	COCKRELL, A.J.	g 0-1	0-0	0-0	0 3 3	1	0	0 1 0	0	8					
34	BILLINGSLEY, Nick	g 1-2	0-0	2-2	1 1 1	0	4	0 0 0	0	8					
Team					2 1 3										
Totals		19-58	3-20	15-19	7 25 32	24	56	8 10 0	5	200					

FG % 1st Half: 8-25 32.0% 2nd half: 11-33 33.3% Game: 19-58 32.8% Deadball Rebounds 2
3FG % 1st Half: 2-10 20.0% 2nd half: 1-10 10.0% Game: 3-20 15.0%
FT % 1st Half: 7-9 77.8% 2nd half: 8-10 80.0% Game: 15-19 78.9%

Officials: Gerry Pollard, Darron George, Keith Kimble

Technical fouls: FIU-None. UTSA-None.

Attendance: 966

Score by periods	1st	2nd	Total
FIU	30	42	72
UTSA	25	31	56

Last FG - FIU 2nd-01:01, UTSA 2nd-00:52.

Largest lead - FIU by 17 2nd-08:45, UTSA None.

FIU led for 39:27. UTSA led for 00:00. Game was tied for 00:33.

Points	In	Off	2nd	Fast	Bench
FIU	32	8	14	2	12
UTSA	28	11	6	4	12

Score tied - 0 times.

Lead changed - 0 times.



GAME 18 SOUTHERN MISS FIU

JANUARY 16, 2016

7 P.M.
66
69

Lime Court at FIU Arena (1,258)
Miami, Fla.

Official Basketball Box Score -- Game Totals -- Final Statistics

Southern Miss vs FIU

01/16/16 7 p.m. at Lime Court at FIU Arena, Miami, Fla.

Southern Miss 66 • 5-11, 2-3 C-USA

#	Player	Total		3-Ptr		Rebounds			PF	TP	A TO Blk Stl				Min
		FG	FGA	FT	FTA	Off	Def	Tot			A	T	B	S	
00	WATTS, Raheem	* 3-7	1-3	1-2	0 1 1	5	8	0 0 0	0	20					
02	JACKSON, Kourtlin	* 7-14	2-5	7-9	2 4 6	0	23	2 2 0	0	32					
05	PRICE, Khari	* 1-1	0-0	0-0	0 3 3	5	2	3 1 0	0	25					
10	BLEVINS, Keljin	* 4-10	0-2	1-2	3 2 5	3	9	1 2 1	0	33					
22	CAMPBELL, Quinton	* 1-4	0-3	0-0	0 4 4	1	2	0 1 0	0	21					
01	EDWARDS, Cortez	* 2-5	2-3	0-0	0 4 4	1	6	2 0 0	0	15					
03	THOMAS III, Robert	* 2-2	1-1	4-5	0 3 3	2	9	4 2 0	0	19					
11	RAMEY, Michael	* 0-1	0-1	2-2	0 2 2	0	2	0 0 0	0	11					
12	ROWE, Tim	* 2-5	0-0	1-2	1 1 2	4	5	0 0 3	2	24					
Team					0 3 3										
Totals		22-49	6-18	16-22	6 27 33	21	66	12 8 4	4	200					

FG % 1st Half: 8-25 32.0% 2nd half: 14-24 58.3% Game: 22-49 44.9% Deadball Rebounds 3
3FG % 1st Half: 3-10 30.0% 2nd half: 3-8 37.5% Game: 6-18 33.3%
FT % 1st Half: 8-12 66.7% 2nd half: 8-10 80.0% Game: 16-22 72.7%

FIU 60 • 9-9, 3-2 C-USA

#	Player	Total		3-Ptr		Rebounds			PF	TP	A TO Blk Stl				Min
		FG	FGA	FT	FTA	Off	Def	Tot			A	T	B	S	
01	BOSWELL, Jason	*	1-4	1-2	0-2	0	3	3	2	3	2	0	0	0	30
02	MC GILL, Donte	*	8-15	1-5	2-2	0	0	0	1	19	0	3	0	1	38
04	WILLIAMS, KIM	*	0-3	0-0	1-2	2	3	1	1	0	0	0	0	0	16
20	ADRIAN	*	3-9	0-0	9-11	4	3	4	13	1	2	2	1	0	18
23	DRAPER, Daviyon	*	6-11	0-3	7-7	2	5	7	2	19	1	1	1	3	34
05	STEPHEN, Elmo	*	1-4	1-4	2-4	0	4	1	5	0	0	0	0	1	16
11	RODRIGUEZ, RAY	*	0-1	0-1	0-0	0	2	2	1	0	1	1	0	0	10
12	NOTTAGE, Eric	*	0-2	0-2	0-0	0	2	5	0	2	0	0	0	0	18
24	SMITH, Cameron	*	0-0	0-0	0-0	0	1	1	0	0	0	1	1	0	11
	Team					0	2	5							
	Totals		18-49	3-17	21-28	7	24	31	18	60	7	7	4	7	200

BOX SCORES



GAME 21 CHARLOTTE FIU

JANUARY 28, 2016

72
69

Lime Court at FIU Arena (1,109)
Miami, Fla.



GAME 22 OLD DOMINION FIU

JANUARY 30, 2016

64
60

Lime Court at FIU Arena (1,209)
Miami, Fla.

Official Basketball Box Score -- Game Totals -- Final Statistics Charlotte vs FIU 01/28/16 7 p.m. at Lime Court at FIU Arena

Charlotte 72 • 7-13, 4-4 C-USA

#	Player	Total		3-Ptr		Rebounds		PF	TP	A	T	Bk	Stl	Min
		FG	FGA	FG	FGA	FT	FTA							
01	OGBUEZE, Braxton	5	13	5	9	0	0	1	1	15	4	1	0	1
02	WHITE, Andrien	2	6	1	5	2	3	4	2	8	1	2	1	1
03	DAVIS, Jon	3	13	1	2	3	5	7	3	9	7	1	0	1
10	SCOTT, Curran	2	7	0	2	3	4	1	0	1	2	7	1	2
10	UCHEBO, Joseph	7	12	0	0	5	7	3	7	10	3	19	0	2
15	VANHOOK, Anthony	3	7	0	0	0	0	1	3	4	1	6	3	2
25	AUBE, Reid	0	0	0	0	2	2	2	4	0	2	0	0	0
31	GRICUNAS, Benas	3	4	0	0	2	1	0	0	0	2	0	0	0
Team						5	1	6						
Totals		25	62	7	18	15	22	16	21	37	14	72	16	10

FG % 1st Half: 13-33 39.4% 2nd half: 12-29 41.4% Game: 25-62 40.3%
3FG % 1st Half: 5-10 50.0% 2nd half: 2-8 25.0% Game: 7-18 38.9%
FT % 1st Half: 6-8 75.0% 2nd half: 9-14 64.3% Game: 15-22 68.2%

FIU 69 • 11-10, 5-3 C-USA

#	Player	Total		3-Ptr		Rebounds		PF	TP	A	T	Bk	Stl	Min
		FG	FGA	FG	FGA	FT	FTA							
01	BOSWELL, Jason	2	4	1	1	0	0	6	6	2	5	2	0	2
02	MCGILL, Donte	4	12	1	3	4	4	1	5	6	1	13	3	2
04	WILLIAMS, Kimar	0	2	0	0	0	1	1	2	0	1	1	0	0
20	DIAZ, Adrian	7	10	0	0	3	2	2	4	5	17	1	2	8
32	DRAPER, Daviyon	10	15	2	3	2	3	2	7	2	24	4	3	0
05	STEPHEN, Elmo	2	6	0	2	0	0	2	1	3	2	4	0	0
11	RODRIGUEZ, Ray	1	3	0	2	0	0	0	0	0	2	2	0	1
12	NOTTAGE, Eric	1	3	1	3	1	2	0	3	3	1	4	0	4
24	SMITH, Cameron	0	0	0	0	0	1	1	2	0	0	0	1	0
Team						1	1	2						
Totals		27	55	5	14	10	14	8	25	33	19	69	11	13

FG % 1st Half: 14-26 53.8% 2nd half: 13-29 44.8% Game: 27-55 49.1%
3FG % 1st Half: 3-7 42.9% 2nd half: 2-7 28.6% Game: 5-14 35.7%
FT % 1st Half: 5-7 71.4% 2nd half: 5-7 71.4% Game: 10-14 71.4%

Officials: Jeb Hartness, Steve Olson, Olandis Poole
Technical fouls: Charlotte-None. FIU-None.
Attendance: 6664

Score by periods	1st	2nd	Total
Charlotte	37	35	72
FIU	36	33	69

Last FG - CHA 2nd-01:26, FIU 2nd-00:00.
Largest lead - CHA by 7 2nd-06:39, FIU by 2 1st-14:00.
CHA led for 30:54. FIU led for 02:11. Game was tied for 06:55.

Points	In	Off	2nd	Fast	Bench
CHA	30	11	17	2	14
FIU	38	9	11	2	10

Score tied - 12 times.
Lead changed - 12 times.



GAME 23 FIU UAB

FEBRUARY 4, 2016

69
74

Bartow Arena (6,664)
Birmingham, Ala.



GAME 24 FIU MIDDLE TENNESSEE

FEBRUARY 6, 2016

66
67

Murphy Center (5,298)
Murfreesboro, Tenn.

Official Basketball Box Score -- Game Totals -- Final Statistics FIU vs UAB 02/04/16 6:00 p.m. at Birmingham, Ala. - Bartow Arena

FIU 69 • 11-12, 5-5

#	Player	Total		3-Ptr		Rebounds		PF	TP	A	T	Bk	Stl	Min
		FG	FGA	FG	FGA	FT	FTA							
20	DIAZ, Adrian	5	8	0	0	4	4	1	5	6	2	14	2	6
32	DRAPER, Daviyon	7	14	1	2	1	4	1	6	7	4	16	3	2
01	BOSWELL, Jason	0	1	0	1	0	0	2	2	2	0	0	0	0
02	MCGILL, Donte	3	10	0	0	0	0	1	1	0	6	1	3	0
04	WILLIAMS, Kimar	1	4	1	1	0	0	1	4	5	1	3	4	1
05	STEPHEN, Elmo	5	9	2	4	0	0	2	2	1	12	0	0	0
11	RODRIGUEZ, Ray	0	1	0	0	0	0	0	0	0	2	3	0	0
12	NOTTAGE, Eric	2	3	0	1	2	2	6	4	1	0	0	1	0
24	SMITH, Cameron	0	2	0	0	0	2	2	1	0	0	0	0	0
31	DOUGLAS, Michael	4	6	2	4	2	4	3	3	6	1	12	0	1
Team						2	1	3						
Totals		27	58	6	13	9	14	8	29	37	14	69	16	17

FG % 1st Half: 14-31 45.2% 2nd half: 13-27 48.1% Game: 27-58 46.6%
3FG % 1st Half: 3-4 75.0% 2nd half: 3-9 33.3% Game: 6-13 46.2%
FT % 1st Half: 5-6 83.3% 2nd half: 4-8 50.0% Game: 9-14 64.3%

UAB 74 • 19-4, 9-1

#	Player	Total		3-Ptr		Rebounds		PF	TP	A	T	Bk	Stl	Min
		FG	FGA	FG	FGA	FT	FTA							
03	COKLEY, Chris	4	10	0	0	2	2	4	6	2	10	1	3	0
21	MEHINTI, Tosin	5	10	0	0	3	4	3	7	2	13	2	2	0
00	BAXTER, Hakeem	0	3	0	1	0	0	1	1	3	0	2	1	2
02	NORTON, Nick	4	7	3	4	4	4	0	2	2	15	4	2	0
04	BROWN, Robert	5	11	4	7	0	0	4	4	0	14	4	1	0
01	WATTS, Denzell	0	3	0	2	0	0	2	2	1	0	2	0	0
11	WILLIAMS, Dirk	3	10	1	5	2	2	1	3	4	0	9	1	1
22	MADISON, Tyler	0	1	0	0	0	0	0	0	1	0	0	0	0
34	LEE, William	5	9	0	2	1	2	3	5	8	3	11	1	2
35	SULLIVAN, Lewis	1	3	0	0	0	0	2	0	0	2	0	0	1
Team						1	1	2						
Totals		27	67	8	21	12	14	11	25	36	15	74	17	12

FG % 1st Half: 16-34 47.1% 2nd half: 11-33 33.3% Game: 27-67 40.3%
3FG % 1st Half: 6-14 42.9% 2nd half: 2-7 28.6% Game: 8-21 38.1%
FT % 1st Half: 3-4 75.0% 2nd half: 9-10 90.0% Game: 12-14 85.7%

Officials: Gary Maxwell, Rick Crawford, Pat Adams
Technical fouls: FIU-None. UAB-None.
Attendance: 6664

Score by periods	1st	2nd	Total
FIU	36	33	69
UAB	41	33	74

Last FG - FIU 2nd-00:03, UAB 2nd-00:12.
Largest lead - FIU None, UAB by 17 2nd-13:06.
FIU led for 00:00. UAB led for 38:34. Game was tied for 01:26.

Score tied - 3 times.
Lead changed - 0 times.

Official Basketball Box Score -- Game Totals -- Final Statistics FIU vs Middle Tennessee 02/06/16 6:00 p.m. at Murfreesboro, TN

FIU 66 • 11-13, 5-6 C-USA

#	Player	Total		3-Ptr		Rebounds		PF	TP	A	T	Bk	Stl	Min
		FG	FGA	FG	FGA	FT	FTA							
32	DRAPER, Daviyon	11	18	2	3	1	2	0	8	2	25	1	5	1
20	DIAZ, Adrian	4	7	0	0	0	1	1	4	5	4	8	2	2
01	BOSWELL, Jason	0	1	0	1	2	2	0	2	2	0	0	0	0
02	MCGILL, Donte	5	10	1	4	4	2	7	9	3	15	0	3	1
04	WILLIAMS, Kimar	2	3	0	0	0	1	3	4	1	4	1	2	0
05	STEPHEN, Elmo	1	7	1	6	2	0	3	3	2	5	1	0	0
12	NOTTAGE, Eric	1	2	0	0	1	2	1	3	0	3	3	0	0
24	SMITH, Cameron	0	0	0	0	0	0	0	0	0	2	0	0	0
31	DOUGLAS, Michael	2	3	0	0	0	3	0	4	0	0	0	0	0
Team						0	1	1						
Totals		26	51	4	11	10	13	6	32	38	14	66	8	14

FG % 1st Half: 11-27 40.7% 2nd half: 15-24 62.5% Game: 26-51 51.0%
3FG % 1st Half: 1-6 16.7% 2nd half: 3-5 60.0% Game: 4-11 36.4%
FT % 1st Half: 7-9 77.8% 2nd half: 3-4 75.0% Game: 10-13 76.9%

Middle Tennessee 67 • 17-6, 9-2 C-USA

#	Player	Total		3-Ptr		Rebounds		PF	TP	A	T	Bk	Stl	Min
		FG	FGA	FG	FGA	FT	FTA							
00	HARRIS, Darnell	3	8	2	5	1	1	0	1	1	4	9	0	0
02	BUFORD, Perrin	7	14	1	4	1	1	1	4	5	1	16	1	1
30	UPSHAW, Reggie	3	8	0	2	3	5	8	0	6	2	1	0	2
05	IVORY, Jacob	0	2	0	0	0	3	0	2	1	3	3	0	0
20	POTTS, Giddy	5	10	4	7	1	2	2	3	0	15	1	0	0
03	PHILLIPS, Joshua	0	0	0	0	0	2	2	1	0	0	1	0	0
04	HABERSHAM, Xavier	2	4	2	4	0	0	1	1	0	6	0	0	0
10	RAYMOND, Jaqawn	3	5	1	3	0	0	0	3	7	2	2	0	1
11	SIMPSON, Edward	2	7	1	4	0	0	1	2	3	0	5	4	0
24	COPELAND, Quavius	0	2	0	0	0	0	0	0	1	0	2	1	0
25	GAMBLE, Karl	0	0	0	0	0	0	0	0	1	0	0	0	1
Team						1	1	2						
Totals		25	60	11	29	6	14	8	21	29	16	67	15	7

FG % 1st Half: 11-29 37.9% 2nd half: 14-31 45.2% Game: 25-

2015-2016 FIU Men's Basketball
FIU Combined Team Statistics (as of Feb 06, 2016)
All games

RECORD:	OVERALL	HOME	AWAY	NEUTRAL
ALL GAMES	11-13	6-6	4-6	1-1
CONFERENCE	5-6	2-3	3-3	0-0
NON-CONFERENCE	6-7	4-3	1-3	1-1

##	Player	gp-gs	min	avg	Total		3-Point		F-Throw		Rebounds				pf	dq	a	to	blk	stl	pts	avg
					fg-fga	fg%	3fg-fga	3fg%	ft-fa	ft%	off	def	tot	avg								
02	MCGILL, Donte	23-20	719	31.3	132-283	.46	23-58	.39	72-90	.80	34	75	109	4.7	35	1	28	49	3	19	359	15.6
32	DRAPER, Daviyon	23-23	793	34.5	145-311	.46	20-51	.39	49-70	.70	32	130	162	7.0	59	2	49	53	15	28	359	15.6
20	DIAZ, Adrian	24-24	724	30.2	143-215	.66	0-0	.00	88-145	.60	66	118	184	7.7	83	3	22	49	79	18	374	15.6
05	STEPHEN, Elmo	15-0	286	19.1	36-102	.35	28-77	.36	11-20	.55	12	30	42	2.8	27	0	4	7	2	3	111	7.4
01	BOSWELL, Jason	24-24	666	27.8	46-114	.40	19-53	.35	20-28	.71	8	51	59	2.5	70	3	45	27	6	12	131	5.5
12	NOTTAGE, Eric	24-9	498	20.8	34-84	.40	23-58	.39	19-27	.70	13	69	82	3.4	47	1	62	33	1	14	110	4.6
10	HUSSEIN, Hassan	2-0	26	13.0	4-6	.66	0-0	.00	1-2	.50	1	4	5	2.5	3	0	1	1	0	0	9	4.5
04	WILLIAMS, Kimar	24-15	473	19.7	36-89	.40	3-13	.23	28-46	.60	11	57	68	2.8	38	1	62	30	1	21	103	4.3
11	RODRIGUEZ, Ray	20-4	295	14.8	24-67	.35	18-54	.33	7-10	.70	2	25	27	1.4	22	0	24	22	0	8	73	3.7
24	SMITH, Cameron	20-1	272	13.6	22-39	.56	0-0	.00	12-18	.66	16	48	64	3.2	35	0	6	13	13	3	56	2.8
31	DOUGLAS, Micha	18-0	142	7.9	10-31	.32	4-21	.19	4-12	.33	5	21	26	1.4	12	0	2	3	3	2	28	1.6
34	BROWN BULL, Na	4-0	6	1.5	0-1	.00	0-0	.00	0-0	.00	0	2	2	0.5	2	0	0	0	0	0	0	0.0
Team											31	45	76				12					
Total.....		24	4900		632-134	.471	138-385	.353	111-468	.66	231	675	906	37.8	433	11	305	299	123	128	171	71.4
Opponents.....		24	4901		580-146	.391	174-562	.313	110-460	.67	290	568	858	35.8	420	6	300	240	75	127	164	68.5

TEAM STATISTICS	FIU	OPP	Date	Opponent	Score	Att.
SCORING	1713	1644	11/13/15	TRINITY BAPTIST	w 71-39	1090
Points per game	71.4	68.5	11/16/15	FLORIDA MEMORIAL	w 67-51	1178
Scoring margin	+2.9	-	11/20/15	at James Madison	L 61-64	2457
FIELD GOALS-ATT	632-1342	580-1466	11/21/15	vs UT Martin	w 69-62	2628
Field goal pct	.471	.396	11/22/15	vs Oral Roberts	Lot 70-76	2292
3 POINT FG-ATT	138-385	174-562	11/25/15	LIU	w 80-72	869
3-point FG pct	.358	.310	11/30/15	STETSON	L 75-81	820
3-pt FG made per gam	5.8	7.3	12/04/15	ELON	L 71-77	949
FREE THROWS-ATT	311-468	310-460	12/06/15	FGCU	Lot 76-84	1156
Free throw pct	.665	.674	12/14/15	at North Florida	L 72-94	1448
F-Throws made per ga	13.0	12.9	12/19/15	at Northern Illinois	Lo2 75-78	959
REBOUNDS	906	858	12/22/15	at Binghamton	w 66-49	1602
Rebounds per game	37.8	35.8	12/29/15	FLORIDA A&M	w 65-45	923
Rebounding margin	+2.0	-	* 01/03/16	FLORIDA ATLANTIC	w 76-59	1007
ASSISTS	305	300	* 01/07/16	at WKU	w 75-72	3394
Assists per game	12.7	12.5	* 01/09/16	at Marshall	L 81-99	5127
TURNOVERS	299	240	* 01/14/16	LOUISIANA TECH	w 88-74	1240
Turnovers per game	12.5	10.0	* 01/16/16	SOUTHERN MISS	L 60-66	1258
Turnover margin	-2.5	-	* 01/21/16	at UTSA	w 72-56	966
Assist/turnover ratio	1.0	1.3	* 01/23/16	at UTEP	w 79-69	7688
STEALS	128	127	* 01/28/16	CHARLOTTE	L 69-72	1109
Steals per game	5.3	5.3	* 01/30/16	OLD DOMINION	L 60-64	1209
BLOCKS	123	75	* 02/04/16	at UAB	L 69-74	6664
Blocks per game	5.1	3.1	* 02/06/16	at Middle Tennessee	L 66-67	5298
ATTENDANCE	12808	40523				
Home games-Avg/Gam	12-1067	10-3560				
Neutral site-Avg/Game	-	2-2460				

* = Conference game

Score by Periods	1st	2nd	OT	OT2	Totals
FIU	838	845	22	8	1713
Opponents	727	870	36	11	1644

2015-2016 FIU Men's Basketball
FIU Combined Team Statistics (as of Feb 06, 2016)
Conference games

RECORD:	OVERALL	HOME	AWAY	NEUTRAL
ALL GAMES	5-6	2-3	3-3	0-0
CONFERENCE	5-6	2-3	3-3	0-0
NON-CONFERENCE	0-0	0-0	0-0	0-0

##	Player	gp-gs	min	avg	Total		3-Point		F-Throw		Rebounds				pf	dq	a	to	blk	stl	pts	avg
					fg-fga	fg%	3fg-fga	3fg%	ft-fta	ft%	off	def	tot	avg								
32	DRAPER, Daviyon	11-11	396	36.0	87-169	.51	9-24	.37	21-29	.72	21	67	88	8.0	26	1	29	24	10	15	204	18.5
02	MCGILL, Donte	11-11	351	31.9	66-139	.47	8-22	.36	42-45	.93	9	34	43	3.9	12	0	15	23	1	8	182	16.5
20	DIAZ, Adrian	11-11	335	30.5	62-91	.68	0-0	.00	53-70	.75	24	42	66	6.0	41	2	12	22	30	7	177	16.1
05	STEPHEN, Elmo	11-0	214	19.5	24-69	.34	18-53	.34	8-15	.53	8	28	36	3.3	19	0	3	1	1	3	74	6.7
12	NOTTAGE, Eric	11-0	191	17.4	13-27	.48	8-18	.44	7-10	.70	4	31	35	3.2	19	1	26	15	0	8	41	3.7
01	BOSWELL, Jason	11-11	272	24.7	12-36	.33	5-18	.27	6-10	.60	3	19	22	2.0	30	1	17	8	4	2	35	3.2
31	DOUGLAS, Micha	7-0	51	7.3	8-13	.61	2-6	.33	2-5	.40	4	7	11	1.6	5	0	0	1	1	1	20	2.9
04	WILLIAMS, Kimar	11-11	188	17.1	11-36	.30	1-6	.16	8-13	.61	5	27	32	2.9	17	1	17	9	0	6	31	2.8
11	RODRIGUEZ, Ray	10-0	125	12.5	9-27	.33	6-19	.31	4-5	.80	0	15	15	1.5	13	0	11	11	0	2	28	2.8
24	SMITH, Cameron	8-0	77	9.6	1-5	.20	0-0	.00	1-2	.50	1	12	13	1.6	9	0	2	2	4	1	3	0.4
Team											12	19	31					8				
Total.....		11	2200		293-612	.47	57-166	.34	152-204	.74	91	301	392	35.6	191	6	132	124	51	53	795	72.3
Opponents.....		11	2201		272-658	.41	85-249	.34	143-203	.70	119	257	376	34.2	195	6	149	104	31	56	772	70.2

TEAM STATISTICS	FIU	OPP	Date	Opponent	Score	Att.
SCORING	795	772	* 01/03/16	FLORIDA ATLANTIC	w 76-59	1007
Points per game	72.3	70.2	* 01/07/16	at WKU	w 75-72	3394
Scoring margin	+2.1	-	* 01/09/16	at Marshall	L 81-99	5127
FIELD GOALS-ATT	293-612	272-658	* 01/14/16	LOUISIANA TECH	w 88-74	1240
Field goal pct	.479	.413	* 01/16/16	SOUTHERN MISS	L 60-66	1258
3 POINT FG-ATT	57-166	85-249	* 01/21/16	at UTSA	w 72-56	966
3-point FG pct	.343	.341	* 01/23/16	at UTEP	w 79-69	7688
3-pt FG made per gam	5.2	7.7	* 01/28/16	CHARLOTTE	L 69-72	1109
FREE THROWS-ATT	152-204	143-203	* 01/30/16	OLD DOMINION	L 60-64	1209
Free throw pct	.745	.704	* 02/04/16	at UAB	L 69-74	6664
F-Throws made per ga	13.8	13.0	* 02/06/16	at Middle Tennessee	L 66-67	5298
REBOUNDS	392	376	* = Conference game			
Rebounds per game	35.6	34.2				
Rebounding margin	+1.5	-				
ASSISTS	132	149				
Assists per game	12.0	13.5				
TURNOVERS	124	104				
Turnovers per game	11.3	9.5				
Turnover margin	-1.8	-				
Assist/turnover ratio	1.1	1.4				
STEALS	53	56				
Steals per game	4.8	5.1				
BLOCKS	51	31				
Blocks per game	4.6	2.8				
ATTENDANCE	5823	29137				
Home games-Avg/Gam	5-1165	6-4856				
Neutral site-Avg/Game	-	0-0				

Score by Periods	1st	2nd	Totals
FIU	381	414	795
Opponents	364	408	772