

OFFERING SUMMARY

AVAILABLE SF:	2,496 SF	
LEASE RATE:	\$10.00 - 12.00 / RSF (NNN)	
ESTIMATED CAM/TAX	~ \$7.50 / RSF	
BUILDING SIZE:	11,480 SF	
ZONING:	C-2 Neighborhood & Service Center Commercial	

PROPERTY OVERVIEW

This lease space is located in a multi-tenant auto-related building. There is both building and pylon signage opportunities. Great location with excellent visibility on Highway 10, just minutes off I-35W and less than 1 mile from Northtown Mall. Traffic counts are over 23,000 vpd. Building tenants include Car-X, Auto Repair/ Detailing and C & C Automotive.

PROPERTY HIGHLIGHTS

- · Great location with excellent visibility
- 23,000+ VPD on Highway 10
- Building and Pylon signage opportunities
- Ample parking on 3 sides of building and this space
- Rare availability of Showroom / Warehouse
- Batteries Plus Bulbs availability only due to construction of new location
- Variety of potential uses for this space / Very well built out
- Rear Delivery door 10' X 12'

KW COMMERCIAL

2680 Snelling Avenue North, Suite 100 Roseville, MN 55113

CHAD HEER

CCIM I Managing Director 0: 612.963.5147 C: 612.963.5147 chadheer@kwcommercial.com


BRIAN POTRATZ

Commercial Real Estate Consultant 0: 612.269.7401 C: 612.269.7401 brianpotratz@gmail.com MN #40587883











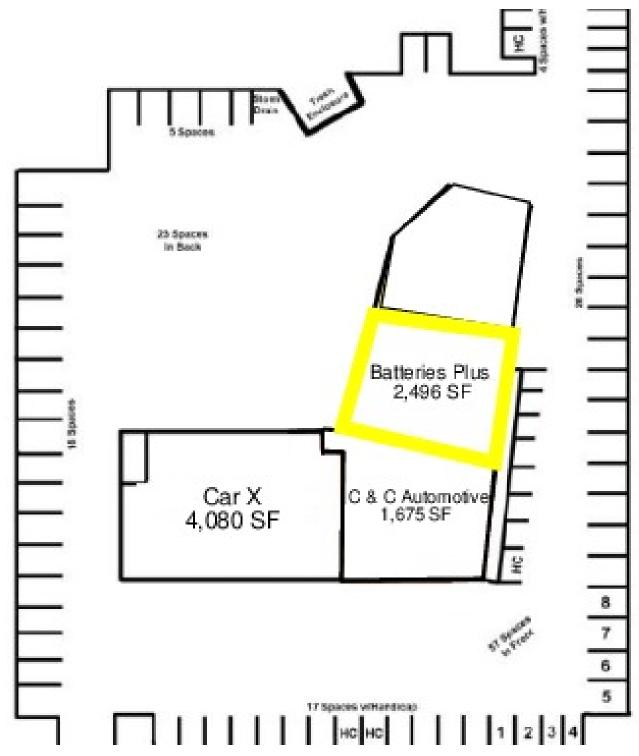
KW COMMERCIAL 2680 Snelling Avenue North, Suite 100 Roseville, MN 55113

CHAD HEER

CCIM | Managing Director 0: 612.963.5147 C: 612.963.5147 chadheer@kwcommercial.com

BRIAN POTRATZ Commercial Real Estate Consultant 0: 612.269.7401 C: 612.269.7401 brianpotratz@gmail.com MN #40587883





KW COMMERCIAL

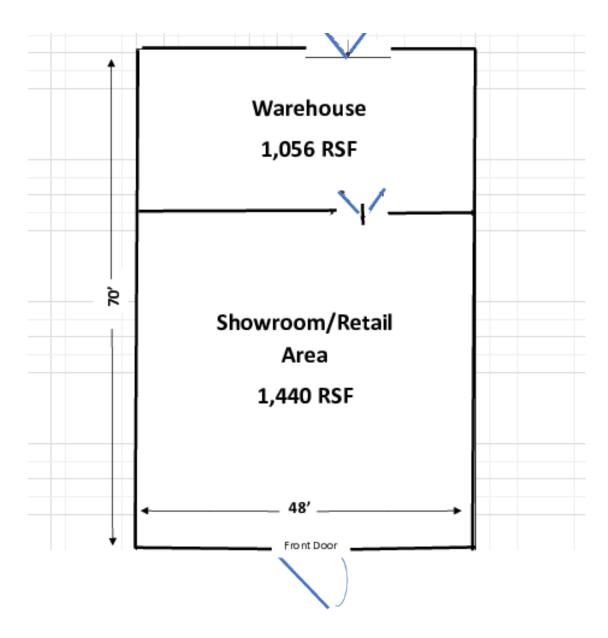
2680 Snelling Avenue North, Suite 100 Roseville, MN 55113

CHAD HEER

CCIM | Managing Director 0: 612.963.5147 C: 612.963.5147 chadheer@kwcommercial.com

BRIAN POTRATZ Commercial Real Estate Consultant 0: 612.269.7401 C: 612.269.7401 brianpotratz@gmail.com MN #40587883





2,496 SF

KW COMMERCIAL

2680 Snelling Avenue North, Suite 100 Roseville, MN 55113

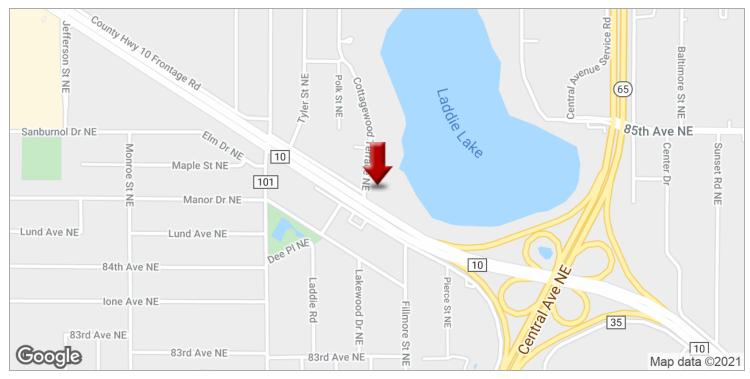
CHAD HEER

CCIM | Managing Director 0: 612.963.5147 C: 612.963.5147 chadheer@kwcommercial.com

BRIAN POTRATZ

Commercial Real Estate Consultant 0: 612.269.7401 0: 612.269.7401 brianpotratz@gmail.com MN #40587883







KW COMMERCIAL

2680 Snelling Avenue North, Suite 100 Roseville, MN 55113

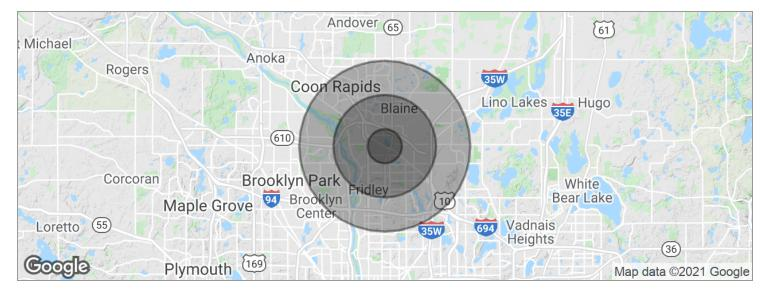
CHAD HEER

CCIM | Managing Director 0: 612.963.5147 C: 612.963.5147 chadheer@kwcommercial.com

BRIAN POTRATZ
Commercial Real Estate Consultant
0: 612.269.7401
C: 612.269.7401
briansetzetz@gmeil.com brianpotratz@gmail.com MN #40587883







POPULATION	1 MILE	3 MILES	5 MILES
Total population	7,639	70,820	197,870
Median age	41.8	38.7	37.2
Median age (male)	37.5	36.9	36.2
Median age (Female)	44.0	39.6	38.0
HOUSEHOLDS & INCOME	1 MILE	3 MILES	5 MILES
Total households	3,329	28,408	77,411
# of persons per HH	2.3	2.5	2.6
Average HH income	\$68,191	\$68,216	\$71,148
Average house value	\$201,542	\$200,771	\$220,668

^{*} Demographic data derived from 2010 US Census

KW COMMERCIAL

2680 Snelling Avenue North, Suite 100 Roseville, MN 55113

CHAD HEER

CCIM | Managing Director 0: 612.963.5147 C: 612.963.5147 chadheer@kwcommercial.com

BRIAN POTRATZ

Commercial Real Estate Consultant 0: 612.269.7401 0: 612.269.7401 brianpotratz@gmail.com MN #40587883