FOR SALE

15635 W 12 MILE RD, SOUTHFIELD, MI 48076



LOUIS J. CIOTTI

Managing Director |ciotti@landmarkcres.com (248) 488-2620

ANTHONY J. VITALE

Senior Associate avitale@landmarkcres.com (248) 488-2620

SCOTT J. SONENBERG

Senior Associate ssonenberg@landmarkcres.com (248) 488-2620

CONTACT US

30500 Northwestern Hwy, Suite 200 Farmington Hills, MI 48334

Phone: (248) 488-2620

landmarkcres.com

FOR SALE

PROPERTY DETAILS

Location: 15635 W 12 Mile Rd

Southfield, MI 48076

Property Type: Freestanding

Date Available: Immediately

Sales Price: \$599,000

Property Taxes: \$12,000

Building Size: 8,000 SF

Lot Size: .57 AC

Zoning: OS

Traffic Count: W 12 Mile Rd (18,300 CPD)

Greenfield Rd (25,900 CPD)

Contact: Louis J. Ciotti

<u>lciotti@landmarkcres.com</u>

Anthony J. Vitale

avitale@landmarkcres.com

Scott J. Sonenberg

ssonenberg@landmarkcres.com

(248) 488-2620

HIGHLIGHTS

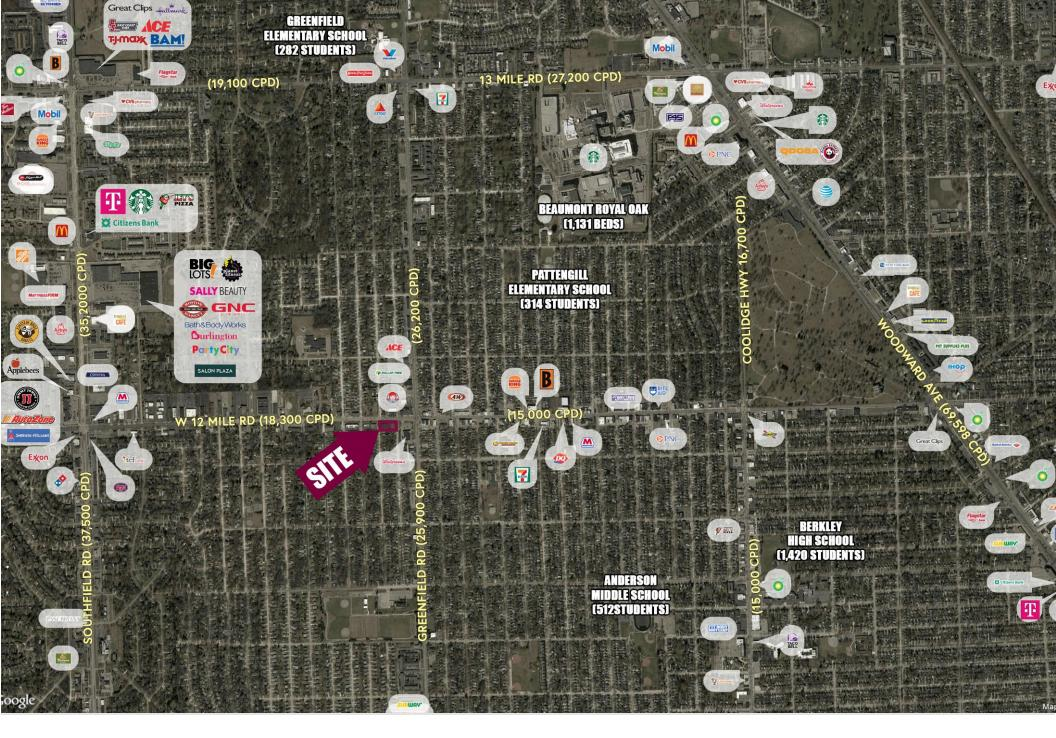
- Freestanding office building for sale at Greenfield Rd & 12
 Mile Rd
- Property includes additional lot to the east
- 25 parking spaces
- Close to major freeways
- Move-in ready offices for an owner/user













SITE PLAN





PLAT |





PICTURES |







PICTURES



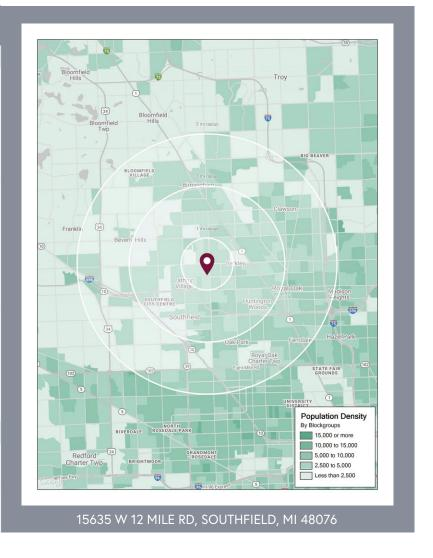







DEMOGRAPHICS

DESCRIPTION		1 MILE	3 MILE	5 MILE
POPULATION	2020 Estimated Population	16,412	124,478	301,737
	2025 Projected Population	16,648	125,079	303,109
	2010 Census Population	16,124	121,886	297,361
	2000 Census Population	17,893	127,787	316,683
	Projected Annual Growth 2020 to 2025	0.3%	-	-
ноиѕеногрѕ	Historical Annual Growth 2000 to 2020	-0.4%	-0.1%	-0.2%
	2020 Estimated Households	6,967	55,611	135,716
	2025 Projected Households	7,193	56,913	138,889
	2010 Census Households	6,683	52,910	130,175
	2000 Census Households	7,184	54,744	135,617
	Projected Annual Growth 2020 to 2025	0.6%	0.5%	0.5%
	Historical Annual Growth 2000 to 2020	-0.2%	-	-
RACE	2020 Est. White	67.4%	63.4%	60.1%
	2020 Est. Black	25.8%	29.7%	31.3%
	2020 Est. Asian or Pacific Islander	3.7%	3.8%	5.3%
	2020 Est. American Indian or Alaska Native	0.2%	0.2%	0.2%
	2020 Est. Other Races	2.9%	2.9%	3.1%
INCOME	2020 Est. Average Household Income	\$89,705	\$109,611	\$108,521
	2020 Est. Median Household Income	\$79,512	\$88,265	\$85,289
	2020 Est. Per Capita Income	\$38,172	\$49,047	\$48,894
BUSI	2020 Est. Total Businesses	1,035	7,834	20,503
	2020 Est. Total Employees	6,321	80,843	243,798







CONTACT US

LOUIS J.

CIOTTI

lciotti@landmarkcres.com
+1 248 488 2620

ANTHONY J.

VITALE

avitale@landmarkcres.com

avitale@landmarkcres.com +1 248 488 2620



LANDMARK COMMERCIAL REAL ESTATE SERVICES — Licensed Real Estate Brokers. The information above has been obtained from sources believed reliable. While we do not doubt its accuracy, we have not verified it and make no guarantee, warranty or representation about it. It is your responsibility to independently confirm its accuracy and completeness. Any projections, opinions, assumptions or estimates are used for example only and do not represent the current or future performance of the property. The value of this transaction to you depends on tax and other factors which should be evaluated by your tax, financial and legal advisors. You and your advisors should conduct a careful, independent investigation of the property to determine to your satisfaction, the suitability of the property for your needs.