

### Industrial Build To Suit/Raw Land or Residential English Farms - 1105 S Pine St, Guthrie, OK 73044



#### **OFFERING SUMMARY**

Sale Price: \$975,000

Lot Size: 90 Acres

Zoning: Agricultural

Market: Guthrie/North OKC

### **PROPERTY OVERVIEW**

This 90 Acre site is offering this Site as Industrial Build-To-Suit, raw land, or residential development with infrastructure.

Located on S Pine St between E Lincoln Ave and E Industrial Rd, east of the highly traveled S Division St, just north Guthrie-Edmond Regional Airport.

#### **PROPERTY HIGHLIGHTS**

Utilities Nearby

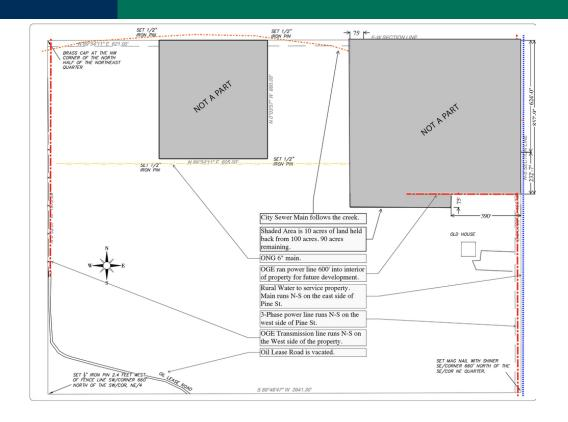
12721

- Water & Sewer adjacent to Site
- Great site for residential lots
  - Seller can provide Build To Suit Commercial
  - Base Civil Engineering & Due Diligence can be purchased
  - Easy Access to I-35
  - Near Airport with 5,001 ft. runway

GIRMA MOANING 405.239.1244 gmoaning@priceedwards.com priceedwards.com



## Industrial Build To Suit/Raw Land or Residential English Farms - 1105 S Pine St, Guthrie, OK 73044



### **Option 1**

Raw Land price

90 acres \$

975,000

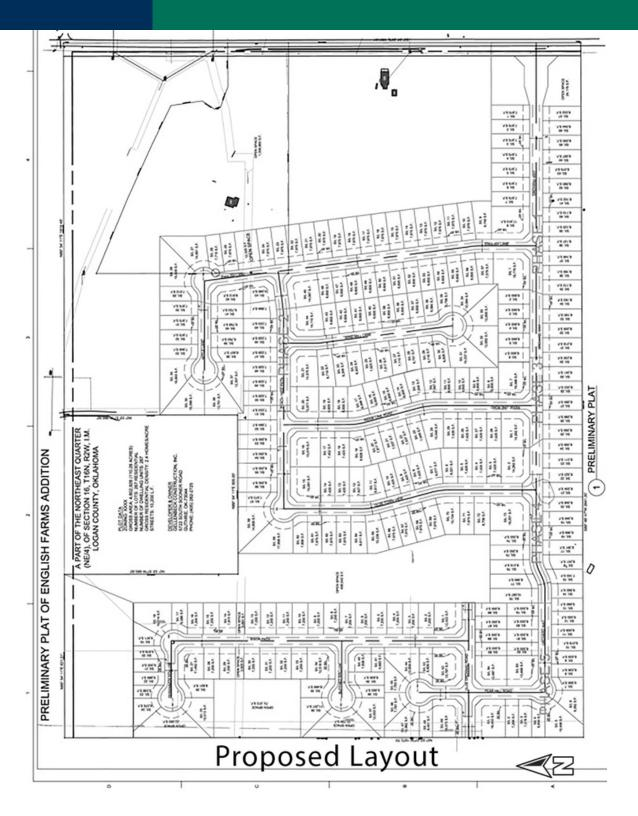
**Build To Suit** 

Cost Plus 15% GC Fee

Minimum take down five (5) acre tract

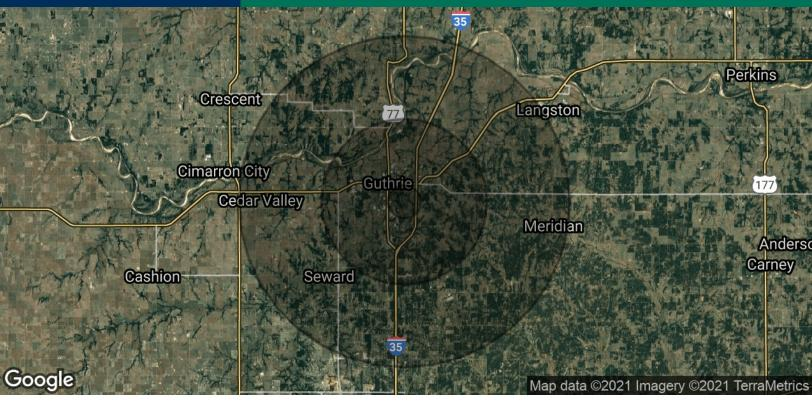


Industrial Build To Suit/Raw Land or Residential English Farms-1105 S Pine St, Guthrie, OK 73044





# Industrial Build To Suit/Raw Land or Residential English Farms-1105 S Pine St, Guthrie, OK 73044



POPULATION	1 MILE	5 MILES	10 MILES
Total Population	1,911	16,686	32,013
Average age	31.6	32.5	35.9
Average age (Male)	31.2	31.5	34.9
Average age (Female)	31.7	33.9	37.4
HOUSEHOLDS & INCOME	1 MILE	5 MILES	10 MILES
Total households	779	6,191	11,688
# of persons per HH	2.5	2.7	2.7
Average HH income	\$44,381	\$52,147	\$64,188
Average house value			\$134,004

<sup>\*</sup> Demographic data derived from 2010 US Census