

For Sale

Industrial Property



2107 Carmel Drive

Lafayette, Louisiana 70501

Property Highlights

- ±21,545 SF of industrial space
- Renovated in 2015 and sits
- ±9.49 acre lot
- Wash bay area on site
- Ample parking
- Large stabilized yard

Sale Price

\$1,399,000

CALL OR EMAIL FOR MORE INFORMATION

NO WARRANTY OR REPRESENTATION, EXPRESS OR IMPLIED, IS MADE AS TO THE ACCURACY OF THE INFORMATION CONTAINED HEREIN, AND THE SAME IS SUBMITTED SUBJECT TO ERRORS, OMISSIONS, CHANGE OF PRICE, RENTAL OR OTHER CONDITIONS, PRIOR SALE, LEASE OR FINANCING, OR WITHDRAWAL WITHOUT NOTICE, AND OF ANY SPECIAL LISTING CONDITIONS IMPOSED BY OUR PRINCIPALS NO WARRANTIES OR REPRESENTATIONS ARE MADE AS TO THE CONDITION OF THE PROPERTY OR ANY HAZARDS CONTAINED THEREIN ARE ANY TO BE IMPLIED. LICENSED IN LOUISIANA.



For more information

Sonny Scruggs

O: 337 233 9541 | C: 337 552 3700 sscruggs@latterblum.com

Jeremy Harson, CCIM

O: 337 233 9541 | C: 337 298 4149 jeremyharson@latterblum.com

Clinton Shepard, CCIM

O: 337 233 9541 C: 318 366 6064 cshepard@latterblum.com

806 E. St. Mary Boulevard Lafayette, LA 70503 337 233 9541 tel latterblum.com



SALE PRICE:	\$1,399,000
LOT SIZE:	9.498 Acres
BUILDING SIZE:	21,545 SF
OFFICE:	10,657 SF
WAREHOUSE:	10,888 SF
PARKING SPACES:	120
OVERHEAD DOORS:	5
EAVE HEIGHT:	18 FT
STABILIZED YARD:	+/- 7.1 acres
ZONING:	Light Industrial

Property Overview

For Sale is a great light industrial facility measuring out at over 21,000 square feet. The building was renovated in 2015 and sits on 9.49 acres with over 450 feet of frontage on Carmel making for easy access for large cargo shipments. It has 10,657 square feet of office space situated on two floors in excellent condition, and 10,888 square feet of warehouse including a wash bay area, 18 foot eaves and 5 overhead doors with levelers. The property also contains a large stabilized yard, approximately 7 acres. There is a total of 120 parking spaces, 55 of which are gated and secured. The site is situated in a convenient location with easy access to Hwy 90 and 1-10 with multiple travel routes through Lafayette and Breaux Bridge.

Location Overview

Subject property is located on the North side of the Breaux Bridge Highway, just outside the city limits of Lafayette. The site sits in Lafayette Parish just west of the St. Martin Parish line. The location of this site provides for easy access to US Hwy 90 and I-10 via the Breaux Bridge exit as well as Louisiana Avenue. This makes the site accessible from all four directions.








806 E. St. Mary Boulevard Lafayette, LA 70503 337 233 9541 tel latterblum.com











806 E. St. Mary Boulevard Lafayette, LA 70503 337 233 9541 tel latterblum.com

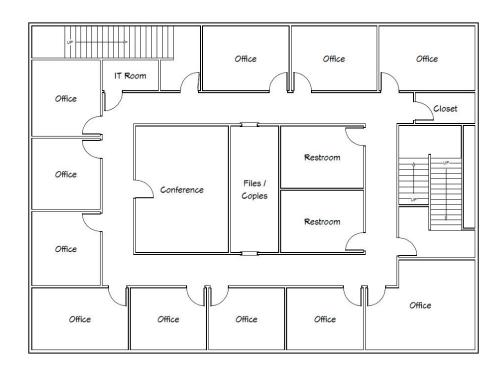
Floor Plan



1

1st Floor

For illustration purposes only, not to scale



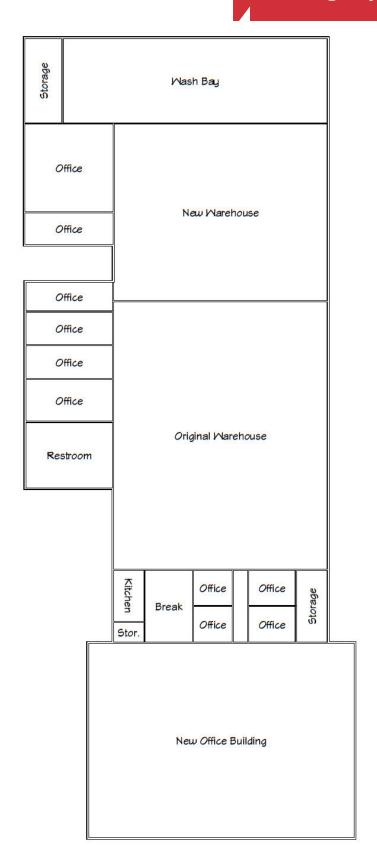


2nd Floor

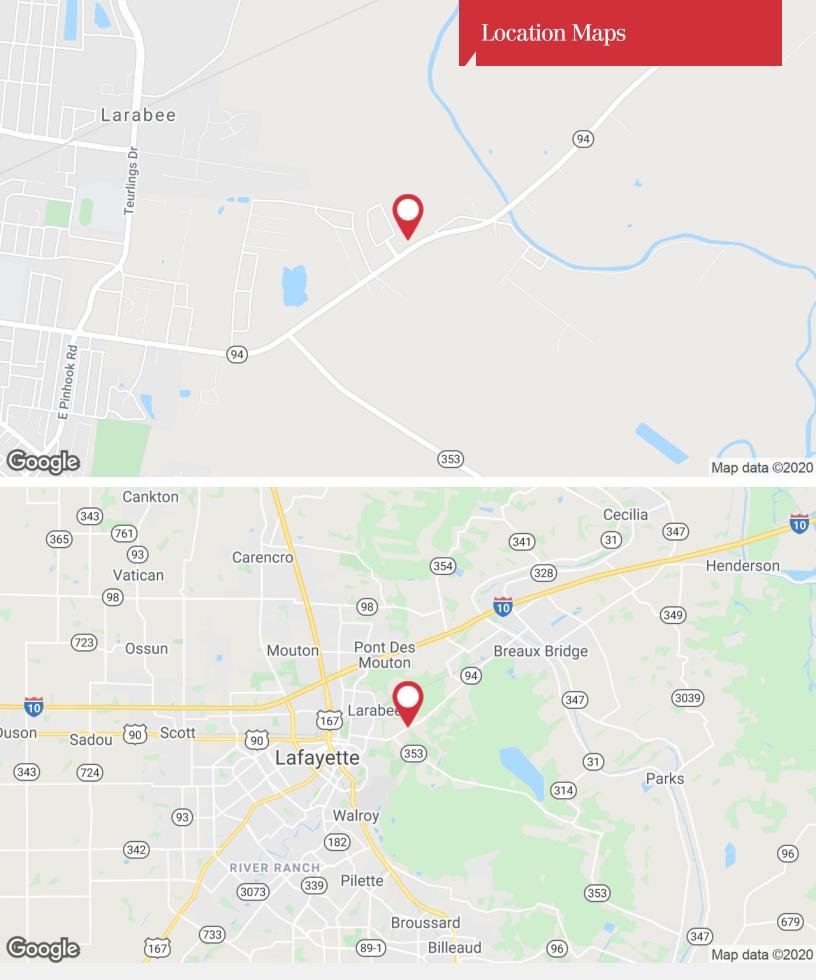
For illustration purposes only, not to scale



Building Layout









806 E. St. Mary Boulevard Lafayette, LA 70503 337 233 9541 tel latterblum.com

Additional Photos











806 E. St. Mary Boulevard Lafayette, LA 70503 337 233 9541 tel latterblum.com