Available For Lease Santa Fe Commons

13621 S Mur-Len Rd

Olathe, Kansas

For more information:

Mark Talley, CCIM +1 913 956 5810 mtalley@nai-heartland.com

Brandon LaSala +1 913 956 5815 brandon@nai-heartland.com

Property Features

- Total building of 9,656 SF available with the ability to subdivide to 2,200 SF
- High-quality finishes: 9' ceilings, perimeter private offices, built-in reception desk
- Great exposure / visibility with greenspace views
- Access to walking trails & retail amenities
- Building signage available

NO WARRANTY OR REPRESENTATION, EXPRESS OR IMPLIED, IS MADE AS TO THE ACCURACY OF THE INFORMATION CONTAINED HEREIN, AND THE SAME IS

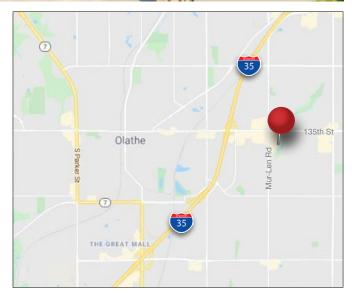
PROPERTY OR ANY HAZARDS CONTAINED THEREIN ARE ANY TO BE IMPLIED

FED SUBJECT TO ERRORS, OMISSIONS, CHANGE OF PRICE, RENTAL OR OTHER CONDITIONS, PRIOR SALE, LEASE OR FINANCING, OR WITHDRAWAL

IT NOTICE, AND OF ANY SPECIAL LISTING CONDITIONS IMPOSED BY OUR PRINCIPALS NO WARRANTIES OR REPRESENTATIONS ARE MADE AS TO THE

• Rent: \$19.50/SF with tenant controlling utility services

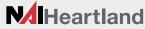
4400 College Boulevard, Suite 170 Overland Park, KS 66211 nai-heartland.com

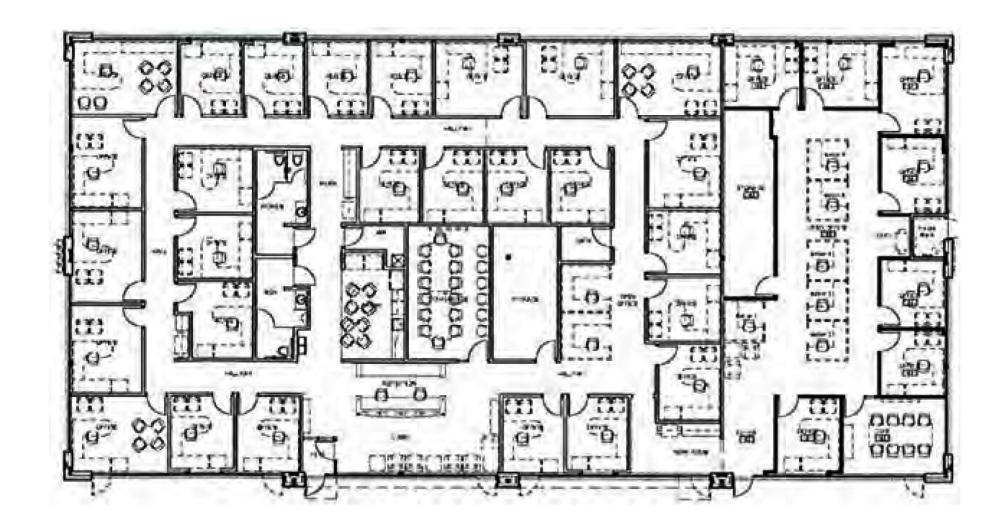


N/Heartland









NHeartland