
kInb

1200 STEUART STREET

BALTIMORE, MD 21230



NEARBY RETAILERS











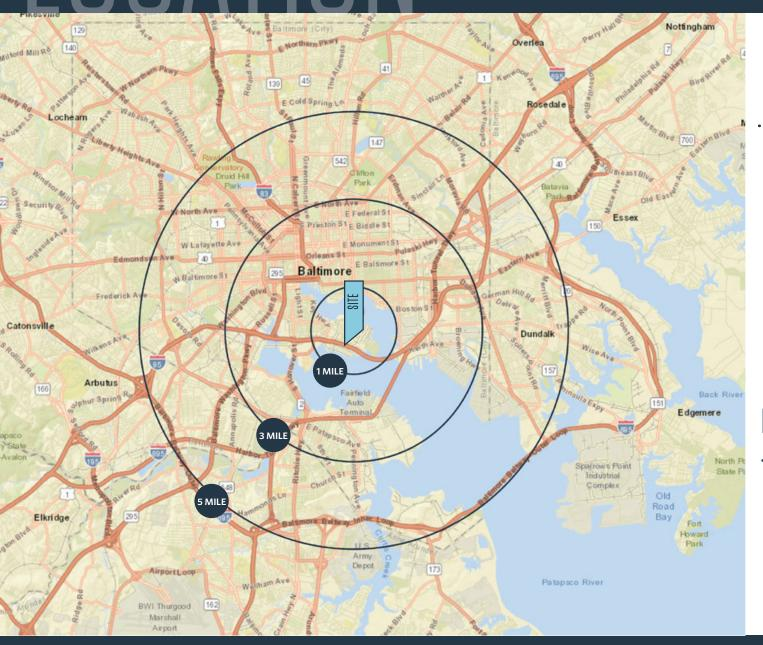


RETAIL FOR LEASE

- 2.142 SF available
- Located in the heart of Locust Point, just minutes from Baltimore's most vibrant neighborhoods and attractions
- Close proximity to Interstate 95 and Baltimore-Washington Parkway
- 109 surface/covered reserved spaces

1200 STEUART STREET

BALTIMORE, MD 21230



AVAILABLE SPACE:

2,142 SF

DEMOGRAPHICS | 2020:

1-MILE 3-MILE 5-MILE

Population

12,884 181,346 447,023

Daytime Population

15,117 198,202 297,583

Households

7,016 77,390 179,824

Average HH Income

\$173,908 \$88,846 \$74,537

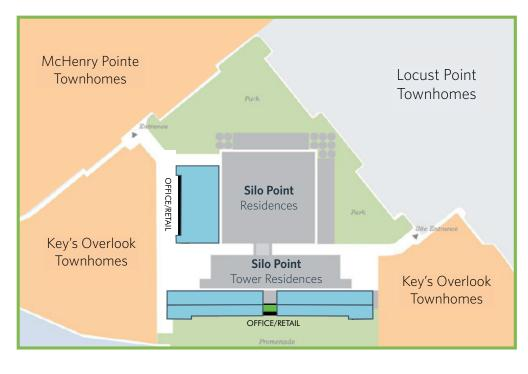
CLICK TO DOWNLOAD DEMOGRAPHIC REPORT

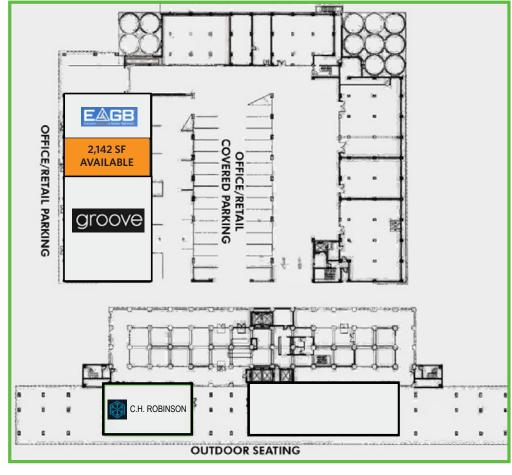
TRAFFIC COUNTS | 2019:

I-95 140,185 ADT



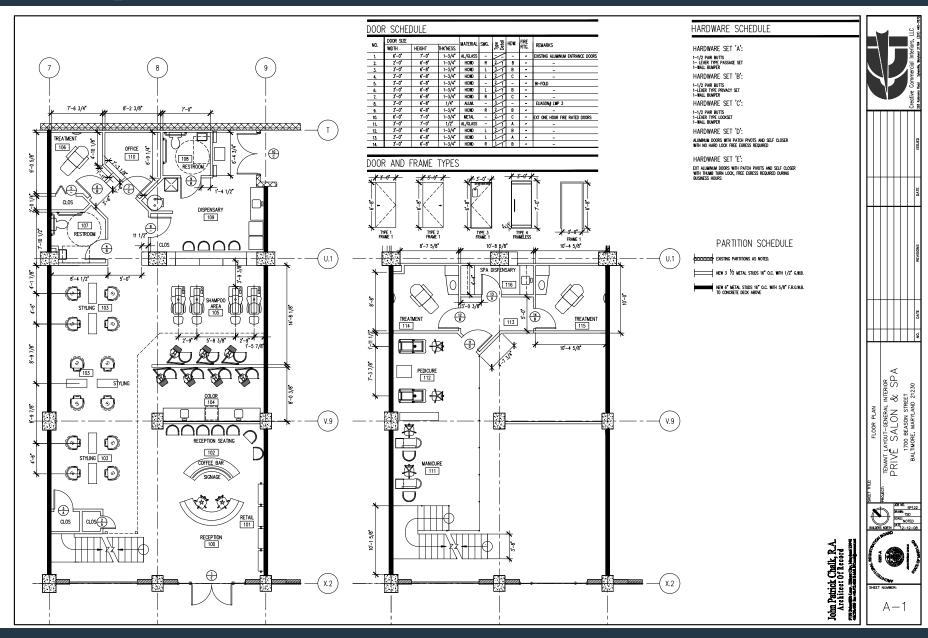
SITE PLAN 1200 STEUART STREET BALTIMORE, MD 21230





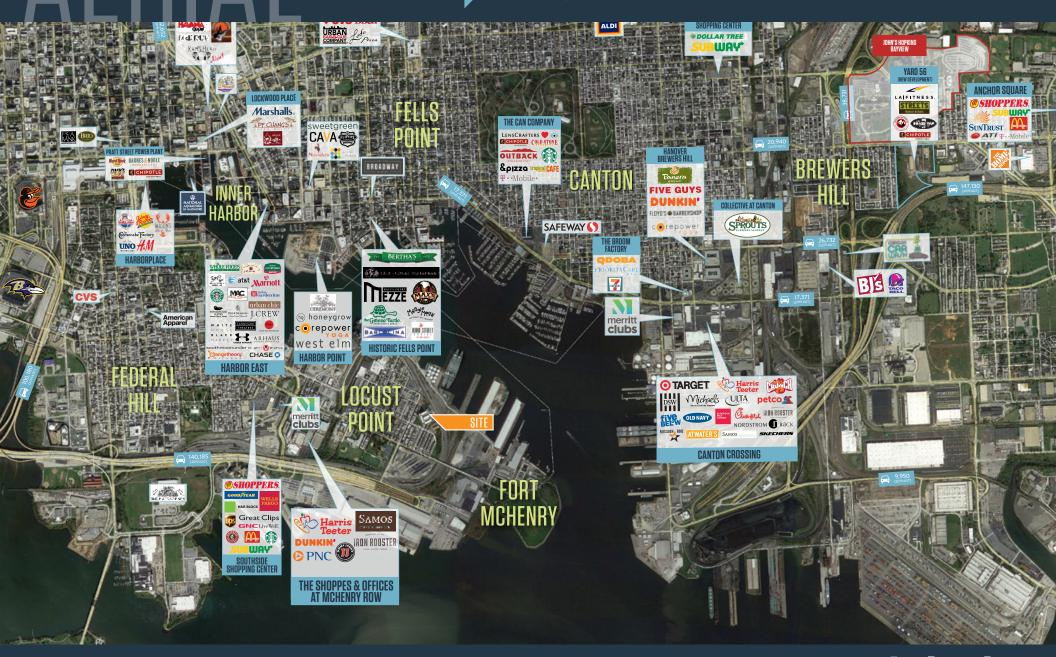


SPACE PI AN 1200 STEUART STREET BALTIMORE, MD 21230



1200 STEUART STREET

BALTIMORE, MD 21230



MATT COPELAND

klnb

1200 STEUART STREET BALTIMORE, MD 21230






kInb


PHOTOS

1200 STEUART STREET

BALTIMORE, MD 21230











1200 STEUART STREET klnb BALTIMORE, MD 21230


FOR MORE INFORMATION, PLEASE CONTACT:

MATT COPELAND

mcopeland@klnb.com 443-632-2051

100 West Road, Suite 505, Towson, MD 21204

kinb.com









CLICK TO VIEW PROPERTY WEBSITE

While we have no reason to doubt the accuracy of any of the information supplied, we cannot, and do not, guarantee its accuracy. All information should be independently verified prior to a purchase or lease of the property. We are not responsible for errors, omissions, misuse, or misinterpretation of information contained herein and make no warranty of any kind, express or implied, with respect to the property or any other matters.