

## 4901 WATERS EDGE DRIVE

**ADDRESS** 4901 Waters Edge Drive, Raleigh, NC 27606

**BUILDING SIZE** Approximately 19,558 RSF

AVAILABLE SPACE Suite 200

3,282 RSF

DATE AVAILABLE Available for immediate occupancy

RENTAL BATE \$19.50/SF, Full Service

PARKING RATIO 5.11 spaces per 1,000 SF

**FEATURES** -Plug and Play - office and training space

-Fully furnished office and large training room

-Training room for 50+ people (table and chairs available)

-3 private offices with desk

-8 work stations

-Abundant file storage


-Separate entries for office and training rooms

-Common restrooms

-Back power/generator on site

CONTACT

MICHAEL WALLACE | 919.219.1112 | mwallace@naicarolantic.com

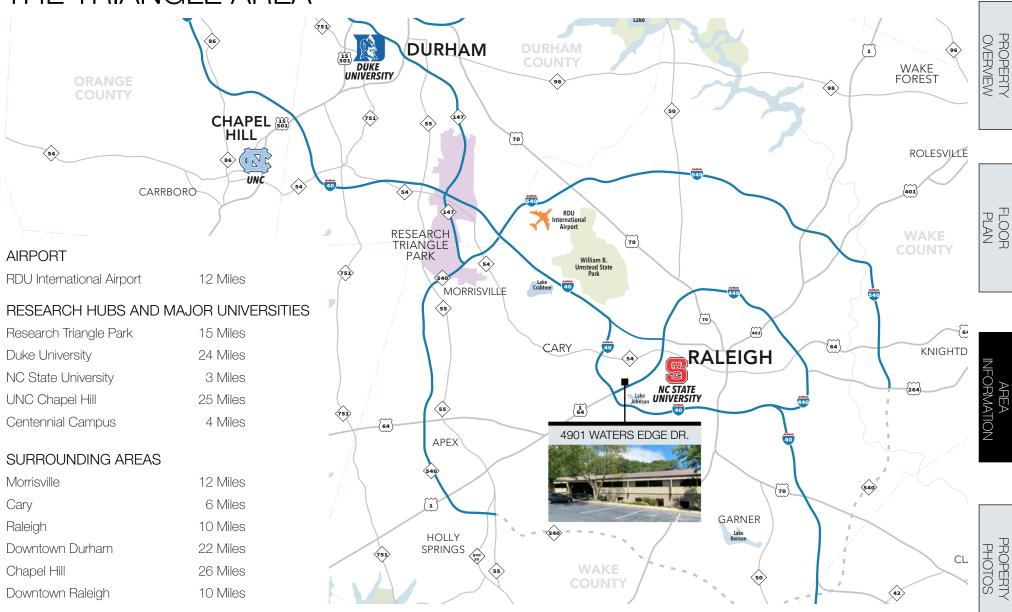












MICHAEL WALLACE | 919.219.1112 | mwallace@naicarolantic.com


Tri Properties



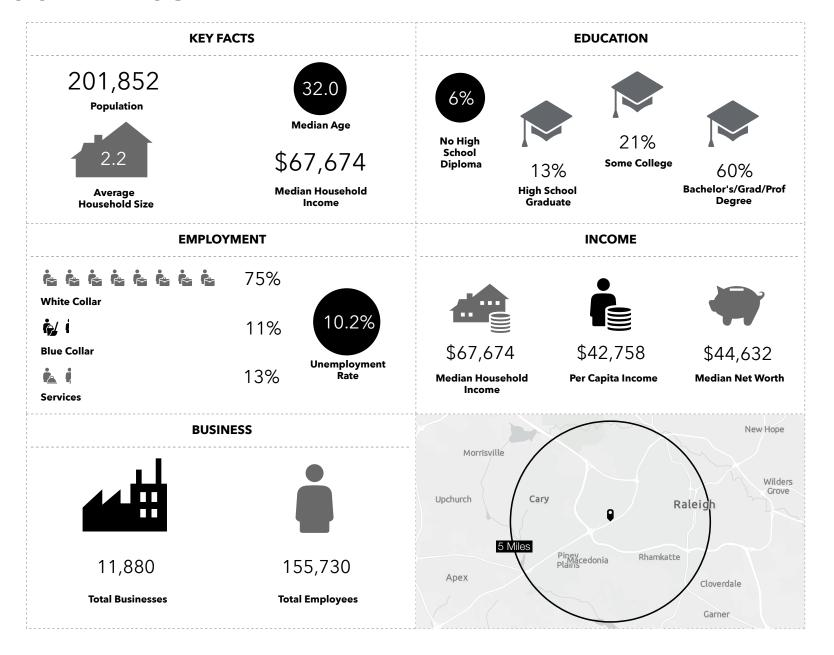
FLOOR

MICHAEL WALLACE | 919.219.1112 | mwallace@naicarolantic.com

TRI PROPERTIES



## **DEMOGRAPHICS**



CONTACT

MICHAEL WALLACE | 919.219.1112 | mwallace@naicarolantic.com











CONTACT

MICHAEL WALLACE | 919.219.1112 | mwallace@naicarolantic.com

TRI PROPERTIES | Malcarolantic Realty








MICHAEL WALLACE | 919.219.1112 | mwallace@naicarolantic.com

Tri Properties

Mal Carolantic Realty







CONTACT
MICHAEL WALLACE | 919.219.1112 | mwallace@naicarolantic.com

Tri Properties

Mal Carolantic Realty