







I know that you have many options when choosing to purchase learning resources so I want to thank you personally for purchasing this from A Dab of Glue Will Do. If you have any questions please email me at adabofgluewilldo@gmail.com. Please remember to leave feedback on this product so you can earn TPT credits that can go towards your next purchase. Please follow my store to be notified of new products.

Jennifer 😓

You May:

- Use this item for your personal use
- Use this item for your classroom and/ or students
- Purchase unlimited licenses for others to use this item at 30% off the original price
- Review this item for the purpose of recommending it to others as long as there is a direct link for it to be purchased from A Dab of Glue Will Do

You May Not:

- Give this item to others
- Copy this item for use by others
- Post this item on a website {Including a personal website, classroom website, or district website}
- Copy or modify any part of this document to offer to others for free or for sale

This item is a paid algital download from my TPT store. As such it is for use in one classroom only. This item is also bound by copyright laws, and redistributing ealting selling or posting this item (or any part thereof) on the internet are all strictly prohibited without first gaining permission from the author. Violations are subject to the penalties of the Digital Millennium Copyright Act. Please contact me if you wish to be granted special permissions! Language Courtesy of: Selling Strategies

Font & Clipart Credits:







JOIN our newsletter for



blog posts & resources

EXCIUSIVE


freebies, sales & coupon codes


Click HERE to have this and more delivered to your inbox.


You might also be interested in

these items from our store!

Click on the picture to learn more about this resource.














A DAB OF WILL do AT A GLANCE

Here is a quick glance at some of the most popular categories in our store. Click on the subject that you are interested in and you will be directed to that category in our Teachers Pay Teachers store.

Fernife [2]**



Science Resources



Literacy Resources



Math Resources



Thematic Resources



Popcorn Words



Summer Reviews











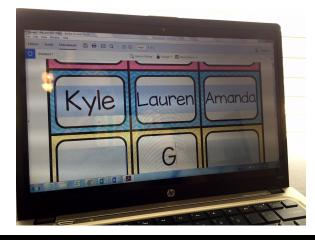







instructions

Type out student names in in editable name cards OR make picture cards that are 1.9×2.5 .



Print, laminate, and all documents...



Tape or glue literacy center labels to tubs and hang up literacy center tubs where the center will be located.



labels poster



Place name cards and rotation cards in pocket chart. If you only do three rotations, use three rotations cards.



pictures name

instructions

Prior to kids arriving, place teacher table cards in the rotation that the students will be meeting with you.




Use the Literacy Station Tracker to keep track of which center students are going to each week. Use abbreviations for each center.




You or your students will choose which center they will go to for each rotation.

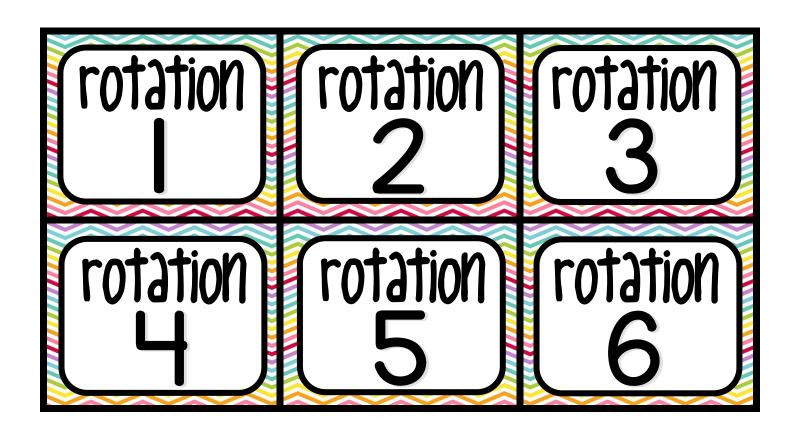


Repeat all of the steps each day that you do literacy centers.





Week of: ___ M T W Th F Name

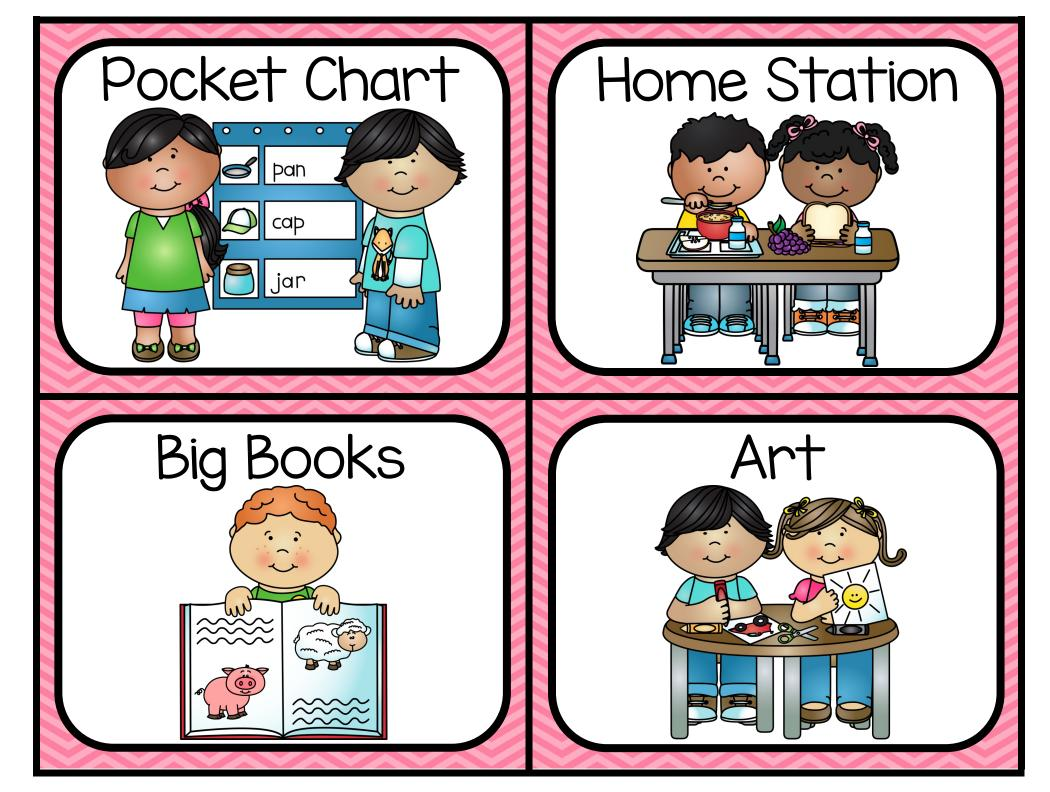
















Listening








Read the Room

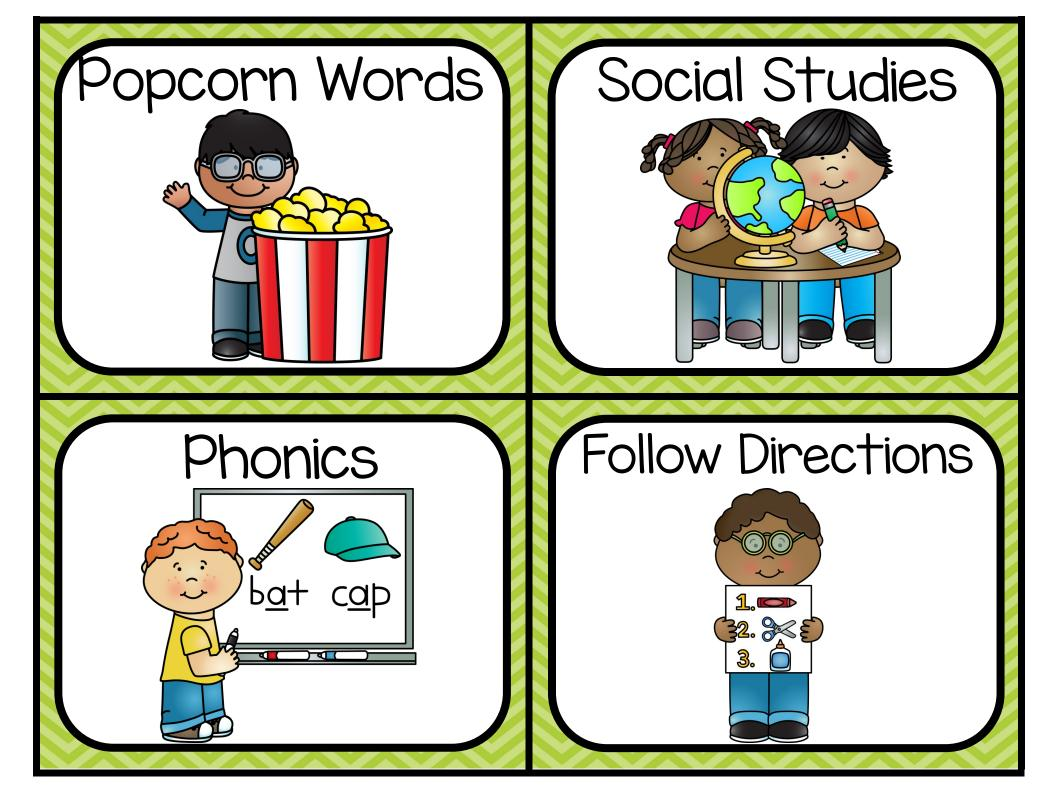



Write the Room













Puzzle Puppets Teacher Table



Home Station



Big Books



BIOCKS

Discovery



-istening


BOOK BOX



Writing



Class Library



Buddy Reading



Popcorn Words




Poetry Poetry

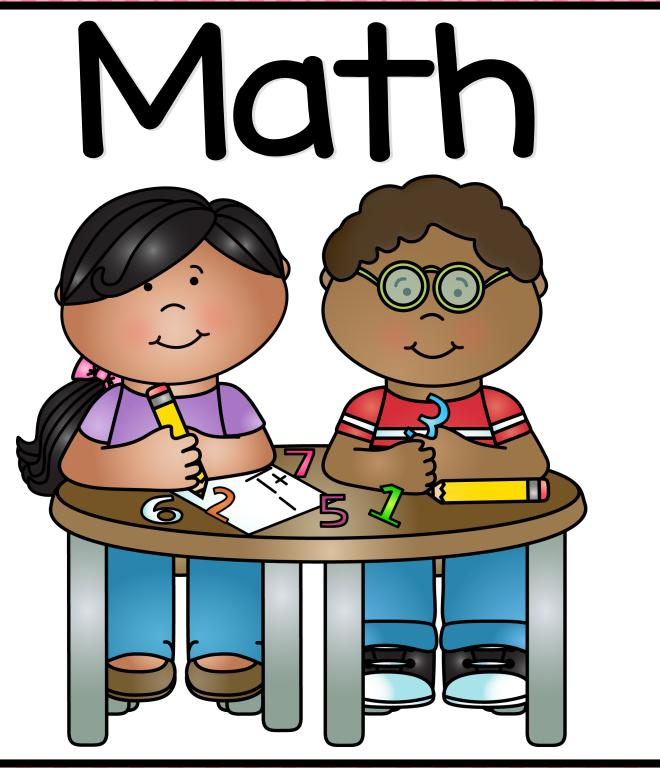
Science

Computer





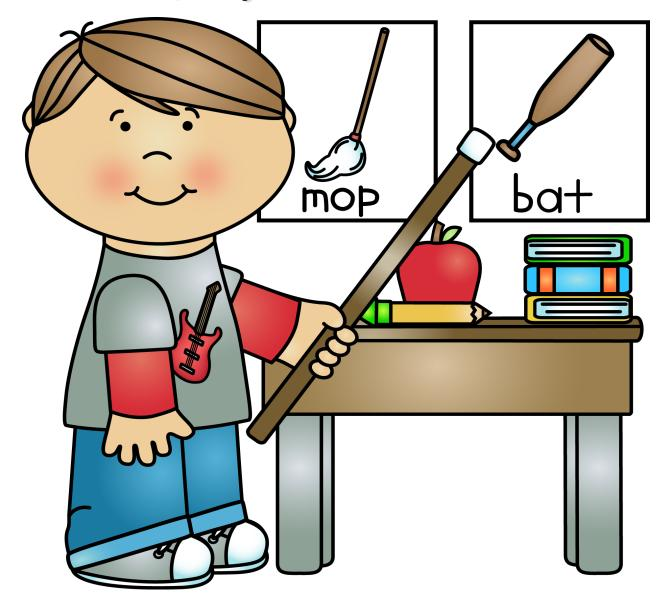




Sight Words



Read the Room



Write the Room



lablet

Word Work




Grammar

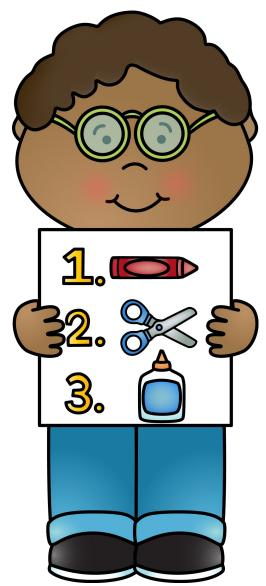
Social Studies



Phonics | The state of the sta



Follow Directions



Fluency



Puzzle

Puppets

